Essays and observations, physiological and medical, on the submersion of animals, and on the resin of the Acoroides resinifera, or yellow resin from Botany Bay. To which are added, select histories of diseases, with remarks / By Charles Kite.

Contributors

Kite, Charles, 1768-1811.

Publication/Creation

London: Printed by G. Woodfall, for C. Dilly, 1795.

Persistent URL

https://wellcomecollection.org/works/zyt46htb


License and attribution

This work has been identified as being free of known restrictions under copyright law, including all related and neighbouring rights and is being made available under the Creative Commons, Public Domain Mark.

You can copy, modify, distribute and perform the work, even for commercial purposes, without asking permission.



Wellcome Collection 183 Euston Road London NW1 2BE UK T +44 (0)20 7611 8722 E library@wellcomecollection.org https://wellcomecollection.org



A. XXXI. Kit 31293/B 8/6

31875.

12/1/10/13







180 Butt by 31815

MMh M. Rites funfit

ESSAYS AND OBSERVATIONS,

PHYSIOLOGICAL AND MEDICAL,

ON THE

SUBMERSION OF ANIMALS,

AND ON THE

RESIN OF THE ACOROIDES RESINIFERA,

OR

YELLOW RESIN FROM BOTANY BAY.

TO WHICH ARE ADDED,

SELECT HISTORIES OF DISEASES;

WITH REMARKS.

By CHARLES KITE.

LONDON:

PRINTED BY G. WOODFALL,

FOR C. DILLY, IN THE POULTRY.

1795.



ADVERTISEMENT.

THE Effays on the Submersion of Animals, and on the Yellow Refin from Botany Bay, have already appeared in the Memoirs of the London Medical Society; but as many applications were made for a separate publication, and as feveral friends were disappointed of copies by the inattention of the printer, it was thought advisable to republish them in the prefent form; -- if, by making them more generally known, they should should become more extensively useful, my intention will be abundantly answered.

I have taken the opportunity of annexing a few select and interesting Histories of Diseases; some of which also have already appeared before the publick; and as recording memorable sacts has at all times been recommended and approved, any apology for so doing, is, I apprehend, unnecessary.

Gravesend, March, 1795.

CONTENTS.

ON the Submersion of Animals	Page I
An Account of the Medicinal Effects of the Resin of the Acoroides Resinifera, or Yellow Resin from Botany Bay	141
Cases of several Women who had the Small Pox during Pregnancy; with an Account of the Manner in which the Children appeared to have been affected	214
An Account of fome Anomalous Appearances confequent to the Inoculation of the Small Pox A Rupture of the Uterus terminating favorably	
Case of an unusually large Abcess, seated between the Peritonaum and Abdominal Muscles, from which	

which the matter appeared to be discharged,	
fometimes by the external opening, and at other	
times by expectoration	205
Account of an extraordinary Diforder, in which the	
Patient, after suffering Amputation of the Thigh	
for a Carious Ulcer on the Leg, was at differ-	
ent times attacked with the same painful sensa-	
tions, and which, as she imagined, occupied	
exactly the fame place as before the Limb was	-A.
removed	305
Recommendation of Electricity for the Cure of the	
Cataract: illustrated by a Case	317
Cases of the Disease which is commonly called	
Paralysis of the Inferior Extremities, in con-	
fequence of a Curvature of the Spine	335
An Account of the beneficial effects of a very	
liberal and long-continued application of cold	
water in Strictured Herniæ, and in violent con-	
stipation of the Bowels	351
personal the thems or missing flowedly or the	
Remarkable Recovery from Drowning	377
of me you had a trace About, for all because a	
Cases of Tetanus, Trismus, and Opisthotonos	389
daliky	
Acc	ount



Account of an uncommonly their Tumor of the

Mercorological Tebles, exhibiting an accurate and comprehenses View of the Variations of the Barometer, Winds and Barometer, mad the Quantiles of Haid and Brapatuses, interest Manth for Nice Verry, from 15th Acres of Barby Manth for Nice Verry,

PARACELET OF SERVICE

The Riching to face of Coldens which are find to fine have the decided with small flowing man to be deposited the Report of the Riching to face for a Page 425.

KO

SUBMERSION OF ANIMALS.

To improve the means of recovering persons apparently dead, a very particular and minute attention to the real state of the vital parts, after respiration has been suspended, seems necessary.

Much has already been faid on this very interesting subject, but authors (even those who have written the most recently concerning it) differ so materially in their opinions, that it is by no means easy to discriminate which may be preferable. The point therefore is not so perfectly and satisfactorily decided, or the subject so completely understood, as to preclude farther investigation.

B

Under

Under these circumstances I venture to address the Society; my inducement for requesting their attention is a persuasion that it may be possible to throw considerable light on the subject by noticing some things not yet sufficiently adverted to, and placing others in a clearer point of view than has hitherto been done.

How far I have fucceeded I leave to their judgment, whose opinion will be held universally decisive; but even if I sail in establishing what appears evident to me, I shall at all times have the satisfaction of knowing that my remarks will meet from them a candid reception. It is unnecessary to prove, what scarce any one at this time doubts, that the sufpension or abolition of life in drowned animals, is effected entirely by the operation of the water upon the lungs: I shall therefore proceed to enquire into the manner in which it operates so as to produce that effect.

The only manner in which it appears to me possible, in these cases, for the water to operate, is either by entering the trachea, or by suspending the action of respiration.

In the experiments which I made fome time fince, and have again lately repeated, in order to determine this point, I have never been able to detect more than a very fmall quantity of the coloured liquor in which the animal was fubmerfed, if examined when the animal had been only a short time under water; and commonly no appearance whatever of the liquor was to be discovered in the lungs.

But from the experiments of others, of very confiderable respectability, particularly those of M. Louis, Dr. D'Haen, and Dr. Goodwyn, it appears that the liquor has sometimes been found in greater abundance. It must, however, be mentioned, that even with those gentlemen this was not a constant occurrence; it therefore still continues a question, how death was occasioned in the other instances.

Dr. Goodwyn has very much elucidated this part of the subject by a very ingenious and well conceived experiment: he first immersed a cat in quick-filver, and, on opening the body, found half an ounce of quickfilver in the lungs,*

^{*} This experiment was performed eight times, but in three instances out of that number no quicksilver

and an ounce of frothy fluid: having by these means found the quantity of fluid in the lungs of one drowned animal, he endeavoured to determine what effect the fame, or a greater quantity of water, would have when introduced into the lungs of a fimilar animal; two ounces of water, therefore, were introduced into the trachea of another cat. It had immediately a difficulty of breathing, and a feeble pulse; but these symptoms were foon abated, and it lived feveral hours afterwards without much inconvenience. It was at length strangled, and two B 3 ounces

was found in the lungs; now it is extremely probable that quickfilver would, on account of its greater specific gravity, be found in the lungs when water would not; which is a farther presumption that water is not often taken in, and never but in a very small quantity; for the quantity of water, equal to the bulk of half an ounce of quickfilver, is only seventeen grains.

ounces and a half of water found in the lungs.

From what has been observed it appears, that although water may sometimes enter the lungs of drowned animals, yet not in a sufficient degree to occasion their death.*

It

* The uncertain occurrence of water in the lungs of animals that have long been in the water, may be thus accounted for. It appears to me that all animals in dying, and I shall particularly shew that those in the act of drowning, make as perfect and complete expiration of all the air in their lungs as they possibly can. In animals who die otherwise than by drowning, the diaphragm and intercoftal muscles will contract to their natural flate, as all the other muscles of the body do, after death has apparently taken place, and then the external air will necessarily rush in: but animals confined in water are under different circumflances; for if, after this complete expiration, the muscles are contracted, water instead of air will get into the lungs. I have, however, in another place thewn

It is evident, therefore that the death of drowned animals is to be attributed entirely to the water intercepting the action of respiration.

In this opinion I believe all parties are now very well agreed, but they differ extremely respecting the manner in which this suspended action operates.

Respiration being an indispensable requisite for the support of life in the more

B 4 perfect

thewn that water will not, at least in any quantity equal to the air displaced, enter the lungs, till the irritability of the parts about the glottis has entirely ceased, the opening into the lungs then becoming free: if the muscles concerned in respiration are stiff and rigid, that is, if they have really lost the vital principle, the vesicles of the lungs being firmly comcompressed, will admit scarcely any water; but if the muscles of the epiglottis lose their power before the respiratory muscles become fixed, the cavity of the thorax will be enlarged, and, in proportion as it is enlarged, water must necessarily enter into the lungs.

perfect amimals, any material impediment to it occasions death. The stoppage of respiration acts powerfully on the system in two ways at the same time: i. e. if the lungs are quite empty of air, the chemical action of the air on the blood immediately ceases; and the blood is also prevented from passing through the lungs.

If respiration be stopped at the end of a common expiration, both these circumstances may continue a short time, as there will be an hundred cubic inches of air in the lungs, in which quantity, it is said, there are about thirty cubic inches of pure air, which is sufficient to carry on the requisite change for a few seconds; with these hundred cubic inches of air in the lungs they must be considered as in a middle state of dilatation, and will consequently allow the circulation to be continued through them for a short time like-

wife.





when this air is respired, it is sound to have undergone a change in the proportion of its constituent parts, the dephlogisticated air being diminished, the fixed air increased. As these changes are constant and uniform, they must be connected with some corresponding changes in the blood that circulates through the lungs.

By repeating the experiment of Vefalius it was found that the blood in the trunks of the pulmonary artery was black, but in those of the pulmonary veins, florid; this change of colour therefore is produced by the chemical action of the air, and the dephlogisticated portion is found to be that which produces the effect.

When the dephlogisticated air is diminished, the blood passing through the lungs does not undergo the change of colour, and the symptoms which follow obstructed respiration are to be attributed to this particular quality of the blood; it having been observed that when the blood which passed into the left auricle was slorid, the auricle and ventricle contracted strongly, but when the blood began to put on a shade of brown the contractions were diminished, and when it was black they ceased, although the auricle was distended with blood, and as the contractions ceased, the functions of the body were suspended; but as soon as the slorid colour began to be restored, the auricle and ventricle resumed their contractions, and all the other functions returned.

Applying these principles to animals in a state of submersion, it is said that the dephlogisticated air, which the animal has in its lungs, is gradually consumed, and consequently that the blood passing through the pulmonary vessels receives less and less of its slorid colour, and the contractions of the heart become proportionally flower until they cease entirely, because the blood which passes into its cavities is an insufficient stimulus.

The blood in the pulmonary vein, the left finus venofus, left auricle, ventricle, and arterial fystem, is therefore of a black colour, and is an infussicient stimulus for exciting the action of the parts that contain it; on account of this defect of stimulus the left sinus venosus and auricle receive it into their cavity and remain at rest. As soon as they cease to contract all the intellectual operations cease, sensation and voluntary motion are suspended, and the external signs of life disappear.

Dr. Goodwyn, aware that the conclufion may "at first appear singular," that the same black blood which is a sufficient stimulus for the right side of the heart, should be insufficient to excite the left, endeavours to obviate the objection that will naturally occur against this theory.

He observes, "that the two sides of the heart do not exactly resemble each other in all their qualities, there being a considerable difference between them, both in respect to the quantity of muscular sibre and the facility of being excited to contraction."

The conclusion does indeed appear fingular at first, for the reason specified; and notwithstanding what is said in its favour, I apprehend it will also appear singular at last.

There certainly is a confiderable difference in respect to the quantity of muscular fibre in the two ventricles, and for a very evident reason,—the right ventricle has only to propel the blood through the lungs, whilst the left must (with a much greater force) drive it over the whole body.

That there is a difference between them in refpect to the facility of being excited to contraction, I am willing to allow, under certain restrictions; for, so far as my observations have extended, the greater facility of contraction does not depend on any peculiarity in the fibres of the right fide of the heart, but on the greater degree of stimulus which is conflantly in animals under the prefent circumftance applied to that fide of the heart; for when, by any means, the quantity of blood in the two fides has been brought to an equality, the irritability or excitability has been nearly equal; and many instances have occurred to me where the contractions of the left fide have been stronger, and continued longer, than those of the right.

It is also added, "that there are several examples in the animal body where muscles of a similar structure are not excited the by same or similar power; some are thrown into contraction by the will, some by particular conceptions of the mind, and some by chemical stimuli: yet none of these different powers will produce a perfect contraction of those muscles to which they are not adapted by nature."

But this is a vague argument. The heart being a muscle of a very peculiar nature, and its offices no less remarkable, it resembles no other muscle in its contraction, or in the direction of its fibres; whilst all other muscles have some considerable affinity to each other, both with respect to the nature and direction of their sibres:—neither is there any muscle, viscus, or other part in the whole body, whose function bears any fort of resem-

blance to the heart, or that has the fame, or even a fimilar, power to excite it to contraction, or to the performance of its office.

These arguments therefore will, I apprehend, be deemed a very indecisive answer to the objection, that the blood which is sufficient to excite the action of one side of the heart should be sufficient to excite the action of the excite the action of the other.

The next circumstance deserving of notice is, that the lest side of the heart ceases to contract as soon as the blood in its cavities becomes black, and that the cessation of the intellectual operations of sensation, voluntary motion, and the external signs of life, arises from this stoppage of the motion of the left side of the beart.

Did the inaction of the heart depend upon this black colour, or phlogisticated state, of the pulmonary blood, it is evident that, as soon as the blood passing through the pulmonary vein has acquired in a great degree this colour, the left sinus venosus, auricle, and ventricle, would immediately cease their action, and that this action could not be renewed in any degree so long as the blood in those cavities continued in the same state, that is, so long as it was kept from the influence of fresh air.

If this therefore be the case, it is evident that when we open the chest of any animal, as soon as the usual external signs of life disappear we shall not perceive any motion in either the left auricle or ventricle.

EXPERIMENT.

To afcertain this circumstance, I drowned an animal under a glass receiver filled with, and inverted into a vessel of, water: as soon as its strugglings ceased, and it appeared to be dead, it was removed from the water, and the heart and lungs exposed to view.

Both auricles and both ventricles were found contracting and dilating with confiderable strength and regularity: the right auricle and right ventricle contracted for thirty minutes; whereas the left auricle and left ventricle continued to contract for one hour and a quarter, after every external sign of life had disappeared.*

C₂ The

* The blood in the left fide of the heart was as black, immediately after the animal appeared dead, and while the contractions of the heart subsisted, as it was two or three hours after, when all motion of the heart had ceased; it cannot with any propriety therefore

The same experiment was repeated on eleven other animals. The event of these experiments was not exactly the same:—
in some the contractions continued longer, in some a shorter time; and an instance or two occured where no motion whatever in either side of the heart could be observed. This difference does not at all however interfere with the general event, for the average length of time, in sive cases wherein the lest auricle contracted after the animal appeared dead, was one hour and twenty-eight minutes; and in the lest ventricle, forty-eight minutes.*

Conceiving

therefore be faid that the heart's motion ceased in confequence of the blood's having acquired a higher degree of phlogistication.

* I take this opportunity of mentioning that, on account of the difficulty, indeed the absolute impossibility,

Conceiving it possible that the air might have some effect on the external parts of the heart, so as to continue its

bility, of procuring other fubjects, my experiments were chiefly made on young animals, fuch as kittens and puppies; what therefore is faid in this place, and indeed in every other part of this paper, is to be confidered as referring to appearances observed in those animals. I have not been able to remark any difference of the least consequence in the length of time required to drown a kitten and a puppy; nor could I observe any difference in the continuance of their convulfive motions, in the contractions of their hearts, or in the irritability of these or of any other parts of their bodies: observations therefore made on one class of these animals refer with strict propriety to the other class also. I have not yet ascertained whether the appearances between the full grown animals correspond fo exactly, although I have reason to believe they do; but I am certain there is a difference between the appearances attending the deaths of young and of old animals, and it is a circumstance that ought to be particularly adverted to.

C 3

motion

motion longer than natural, I varied the experiments in fuch a manner, that it did not appear possible the air could produce any fuch effect.

EXPERIMENT.

With this view, after drowning the animals in the usual manner, and opening the cheft, the pericardium was suffered to remain upon the heart, so that the air could not come in contact with its external surface: but the heart, in all the instances, contracted as usual.

EXPERIMENT.

More effectually to exclude the contact of the air, some animals were drowned in cold, and others in moderately warm water; water: the thorax was then opened, and the sternum removed, while the animal remained under water; but in every instance the heart was found contracting, and it continued to contract, some time after the animal appeared dead,

Recollecting that Dr. Priestley had related, that the colour of the blood was capable of being soon affected through a moist bladder, and having often remarked the familiar appearance which presents itself in bleeding, where the blood is changed from its usual dark brown to a bright florid colour, considerably below the surface of the coagulum, although this was covered with the serum, I thought the continuance of the contraction might, in the present instances, be attributed to some such circumstances: I

attempted therefore to find out whether the heart would contract when the animal was covered with a fluid, through which I found the air could not produce any alteration in the colour of the blood.

EXPERIMENT.

After various devices, I found that oil was extremely well calculated to answer this purpose; for, on receiving some dark venal blood, in a wide mouthed glass vessel, and immediately covering it with a very thin coat of oil, not the least alteration was perceived in the colour of the blood, although the oil was exposed several days to the influence of the air: a kitten was therefore immersed in a vessel of sweet oil, of the temperature of $67\frac{1}{2}$. nine minutes after immersion it was opened while it was entirely covered

covered with the oil; both auricles and both ventricles were found contracting very forcibly, fifty-one strokes in a minute, and continued to do so about three quarters of an hour, but some degree of motion was perceivable upwards of two hours after.*

From the events of these experiments we may conclude, therefore,

That the left sinus venosus, auricle, and ventricle, do not cease to contract in conse-

* The motion here alluded to was confiderable, although by no means fo ftrong as at first; but it was several hours before it ceased entirely. In looking over the notes of my experiments, I find that in some animals, both cats and dogs, that were drowned in the usual manner, and opened after their deaths, some motion was perceivable in the heart after a very considerable length of time; i.e. six, eight, ten, and twelve hours; and in one or two instances, where particular attention was paid, its motion did not entirely cease for almost twenty hours.

quence of the phlogisticated state of the blood in their cavities:

That the intellectual aperations do not cease—that sensation and voluntary motion are not suspended—and that the external signs of life do not disappear in consequence of the sinus and auricle ceasing to contract: for, in the generality of instances, the sinus, auricle, and ventricle, continue to contract with a considerable degree of force for some time after the blood has acquired its black colour and appears fully saturated with phlogiston, and for some time after the external signs of life have disappeared.

Dr. Goodwyn infers from this theory, that the only conditions of the body requisite for the recovery of drowned animals are, that the blood be of a florid co-

lour





We are told that the pulmonary veins, finus venosus, left auricle, left ventricle, and the trunks and fmaller branches of the arteries proceeding from the left ventricle, contain a quantity of this black blood, which is faid to be an insufficient stimulus to excite the contraction of the heart: it is not allowed that this blood is possessed of any noxious power, because " if it diminished or destroyed the faculty of contraction, the heart would not contract again when those means are applied which are necessary to produce the contractions:"-no experiments however are offered in support of this position, and the reason has not even plausibility to recommend it, for furely no one

electrical shock: so that I am not sure, if we adopt this theory, whether we must not give credit to those extraordinary instances of recovery which have long been deemed fabulous. can deny but the faculty of contraction may be materially diminished, and yet it may contract again "when those means are applied which are necessary to produce the contraction;" for any thing that appears to the contrary, therefore, the blood may just as readily exert a noxious or sedative power as be an insufficient stimulus.

In which ever point of view this affair of black blood is regarded, it should feem that all the parts of the body in which this blood is present are equally liable to languish under the same defect—the brain, the source and origin of all the sense—the chylopoetic and abdominal viscera—the muscular system, &c. in short, the animal and natural functions must cease, as well as the vital, for want of the salutary action of the florid blood; and how is it possible that all these organs

can again acquire their power of action, by altering the property of the blood in the pulmonary artery, and perhaps likewife in the pulmonary veins?

But supposing for one moment, and for argument's fake, what is very difficult to conceive, that this alteration does take place; yet it must be evident to every one, at first fight, that it is imposfible the change can take place till inflation of the lungs has produced it: now, of the great number of recoveries mentioned in the reports of the Humane Society, how very few are the cases where artificial respiration was used at all; and many inftances must have been seen, by every one used to make experiments of this kind on animals, that they often recover without any affistance whatever: -how the blood in the lungs, heart, brain, &c. has in these cases undergone the

the necessary change I am unable to comprehend!

The author of this theory fays, "no one can deny that the respiration is sometimes established in this state, in confequence of the application of heat:" but if the cause of the animal's state of apparent death is, as we are taught to believe, black or phlogisticated blood in the left fide of the heart, what effect can heat, or any thing elfe, air excepted, have in changing its property? A proper degree of heat may encrease the irritability of the fibres, and by fuch means the difpofition for action in the fibres of the heart will be encreased, but nothing further: action itself cannot take place till the blood has received its stimulating property, and till its colour is altered; which changes cannot take place without the repeated application of fresh air.

Mr. Hunter, in his paper on the recovery of persons apparently drowned, published several years since, notices a theory very fimilar to that adopted by Dr. Goodwyn; he fays, "the lofs of life in drowned perfons has been accounted for, by supposing that the blood rendered unfit, by want of the action of the air in respiration, is sent in that vitiated state to the brain and other vital parts, by which means the nerves lofe their effect on the heart, and the heart in confequence its motion:" this however, he continues, "I am fully convinced is false; first from the experiments on the dog, in whose case a larger column of bad blood, viz. all that was contained in the heart and pulmonary veins, was pushed forward without any ill effect being produced (Animal Oeconomy, page 118); and next, from the recovery of drowned

persons and still-born children, which under such circumstances never could happen unless a change of the blood could take place in the brain prior to the restoration of the heart's motion: therefore the heart's motion must depend immediately upon the application of such air to the lungs, and not upon the effects which air has upon the blood, and which the blood has upon the vital parts."

As this objection was opposed to a theory so very similar to that which is the subject of our present disquisition, several years I apprehend before Dr. Goodwyn attended to the subject, and by a person of the very first eminence and authority in our profession, it was natural to conclude that Dr. Goodwyn would, at least the second time of publishing his book, pay particular attention to an objection

objection that materially concerned his theory.

But if any notice whatever is taken of it, it is so very distantly and obscurely as scarcely to be perceivable; and as neither arguments nor experiments are brought against this objection, it seemingly was sound altogether unanswerable.

It is faid that the difease under confideration is in the blood, and consists in the presence of this black blood in the left side of the heart and arterial system; and the subsequent appearances, such as the diminution of the action of the heart and arteries, &c. are the consequent symptoms.

Whatever share the state of the blood may have in causing death, it does not appear by any means certain that it is

D 2 owing

owing fo entirely to its black colour as this and many other passages in the Doctor's performance would lead us to conclude, since cases do not unfrequently occur, where, in dissection, black blood has been found in the left side of the heart and arterial system, notwithstanding the person suffered a very different kind of death, and where lividness of the lips, sace, and other parts of the body, to a considerable degree, was found in patients under circumstances seemingly not any way connected with a state of suspended respiration.

In proof of the former part of this affertion I might here relate many inftances which have occurred to my own
observation; but such instances are so
generally known, and so many are to be
found in almost every book of anatomical
collections, that I will only refer to those
related

related by Morgagni, of persons dying in consequence of apoplexy (which apoplexy was evidently induced either by extravasation or great distention), where the face, lips, and neck, were of a blue or livid colour, and where on dissection the blood in the different cavities of the heart was black.

I lately had two cases under my care, and every man of moderate practice must have seen others, where the patients being suddenly and unexpectedly attacked with violent apoplexies, an hour or two before death the sace and neck became very livid, and just before that event took place almost entirely black: in these cases the respiration was, as it always is under similar circumstances, long and laborious; but there was no obstruction to the passage of the air into and out of the lungs; and as, probably, there was ten times the quantity of air taken into and expelled from the lungs than would

be in common respiration, the blood passing through the pulmonary vessels must have been exposed to the influence of a greater quantity of air than when the person was in health.

I am acquainted with a young lady of a healthy, but very delicate conflitution, fubject to no complaint but what occafionally arises from a weak stomach, who observed, the beginning of the winter before last, that she was more than usually affected by the cold; as the winter advanced the inconvenience increased; and it was foon observed, that when she exposed herself to any moderate degree of cold, either in the house or whilst in exercife in the open air, for a very few minutes, it had a visible effect on the colour of her face; the cheeks and nofe became red, the redness would increase, and, if the continued exposed any confiderable

derable length of time, it became quite of a blue colour. The intensity of the colour began to abate as soon as she became in the least warm, and when she was sufficiently so, it entirely disappeared, and her complexion recovered its usual appearance. From that time to the present she suffer the fuffers the same inconvenience whenever she exposes herself to the cold, and it goes off as soon as she becomes warm: it is for obvious reasons more frequent in winter; but if in the summer-time she finds it at all cool, the same appearance readily takes place.

This lady was about twenty years old when this occasional change of colour was first observed, and it came on without any affignable reason whatever. Her state of health, particularly as to respiration, does not vary either before, at the time of its appearance, or after it has subsided; and

the only inconvenience she perceives, is from the sensation of cold, and a kind of pricking in the parts affected.

Can the black colour of this blood be occasioned by the want of the action of the air in respiration? If it can, I would gladly know in what manner its action is impeded.

Dr. Crawford has observed, in his elaborate treatise on animal heat, that the venal blood of animals, which has been kept for some time in a warm medium, approaches in its colour very nearly to that of arterial blood; and that the arterial blood of animals kept in a cold medium, becomes darker than usual. I have been informed that Dr. Crawford confined an animal in a cold medium at about 28°, and allowed him to inspire but a small quantity of air; arterial blood drawn from this animal, although he was perfectly alive and well, was equally dark coloured

coloured as the blood found in the left fide of the heart of an animal that was drowned; fo that the fame coloured blood killed one animal, although it fuffered another of the fame species to live very well.

From these cases and experiments it is evident,

- 1. That in the inflances mentioned, and in many fimilar to them, the black colour of the blood must depend on some other circumstance beside the want of the action of the air. And,
- 2. That the black blood does posses a fusficiently stimulating quality to excite the action of all parts of the heart.

From what has been faid, therefore, it appears,

- 1. That the left auricle and ventricle do not cease to contract in consequence of the black colour or phlogisticated state of the blood in their cavities; because they really do contract, and with a considerable degree of force, for some time after the blood has acquired its black colour.
- 2. That the intellectual operations do not cease; that sensation and voluntary motion are not suspended; and that the external signs of life do not disappear in consequence of the sinus and auricle ceasing to contract because the sinus and auricle continue to contract a considerable time after those changes have taken place.

3. That it does not appear that the blood's being restored to a slorid colour in the left side of the heart, and that side's retaining the faculty of contraction, are the only conditions requisite for the recovery of drowned animals; because animals do not in many instances recover when this colour of the blood is restored, although the contraction of the heart continues.

4. If the black colour, or phlogisticated state of the arterial blood, is the cause of the death of drowned animals, it may just as readily exert a sedative effect, as be an insufficient stimulus; under either circumstance, all the different viscera in which this blood is present, appear liable to be affected by want of the salutary action of the florid blood as much as the

left auricle and ventricle; and it does not appear, when their various functions are in this manner once fuspended, how they can be removed by altering the property of the blood in the pulmonary artery and pulmonary vein.

5. If the death of drowned animals be occasioned by the black blood in the left auricle and ventricle, it would be impossible that any animal should recover till the property of the blood is changed by inflating the lungs; the contrary of which is very generally known.

6. It does not appear that the death of drowned animals is occasioned by "black blood in the left fide of the heart and arterial

arterial fystem," because many instances have occurred where the same appearances have been observed in persons who have suffered a very different kind of death: where, in diseases, the blood has appeared to possess an equal degree of blackness, accompanied with strong action of the heart and arteries, and deep regular and uninterrupted respiration: and where in a state of health, the vital, natural, and animal functions have been continued, notwithstanding there was a considerable alteration in the colour of the blood.

From the whole of these observations I draw the following conclusion.

That the suspension of the action of respiration does not induce a stoppage of the circulation and its necessary consequences, by chemically depriving the blood of certain properties which it should acquire from the air in its passage through the lungs.

We now proceed to inquire, Whether the fuspension of respiration induces a stoppage of the circulation and its necesfary consequences, by mechanically obstructing the passage of the blood through the lungs.

EXPERIMENT.

I find, by repeated experiments, that a person in health, and in a state of perfect rest, usually respires about seventeen cubic inches of air; but, at the end of the expiration, there still continues in the lungs eighty-seven cubic inches; and at the end of each inspiration, the lungs are capable of containing near two hundred additional

additional inches. So that we may reckon, upon an average, that a moderate fized person can take into, and expel from his lungs, three hundred cubic inches of air; the volume of the lungs, therefore must be very materially different at the time of a full inspiration from what it is at the time of complete expiration.

It is very well known, and I believe univerfally understood, that the capacity of the pulmonary blood-vessels must be diminished or enlarged in equal and exact proportion as the volume of the airvessels is diminished or enlarged: consequently, at the time of complete inspiration, the capacity of the pulmonary artery and vein will be enlarged to the utmost extent, so that the blood will circulate

culate with some degree of readiness through them; and, at the time of complete expiration, their extremities in particular will be so much contracted as almost entirely to prevent the passage of any blood through them.

In support of this, I beg leave to mention the following experiments.

EXPERIMENT.

A terrier puppy, about a week old, was placed under the receiver of the air pump, and the air directly exhausted. Notwithstanding the receiver was tolerably capacious, the animal's strugglings ceased in exactly two minutes from the time the machine began to be worked.

E

After

After twenty minutes the air was let into the receiver, the cheft was opened, and the heart and lungs exposed to view. The right side of the heart and veins were enormously distended with blood; the left side was almost empty.

EXPERIMENT.

A puppy of the same litter was placed under a glass magazine of a condensing machine, and as much air forced into it as could be done by means of a common hand condenser. The restlessness of the animal prevented my observing by the gage to what degree the air was condensed; but by subsequent operations I have reason to believe, though I cannot be certain, that between three and four atmospheres were forced into the magazine; notwithstanding this great degree of condensation,

denfation, the animal remained in his confinement a quarter of an hour at a time without any material inconvenience. When the fuper-abundant air was let out, the fudden change feemed to have a momentary effect upon him, but in a few feconds he was as well as ever.

In the first experiment the air was so much rarefied, that the diaphragm, intercostal muscles, and all the other muscles concerned in the action of inspiration, were insufficient to counteract the expansile property of the air; for the usual equilibrium between the external, air, and the air circulating in the sluids in a dissolved or fixed state, was destroyed; the consequence of this must be, that as the pressure of the external air was diminished the fixed air of the sluids began to expand,

and when the former was materially removed, the latter became detached and extricated from the mass of sluids in equal proportion; hence the air in the vesicles of the lungs being exceedingly rarefied, the internal air must become expanded, the muscles concerned in inspiration could not act with sufficient force to overcome these causes, the lungs were therefore necessarily forced into a state of complete expiration, and but a small quantity of blood passed to the left auricle of the heart.

In the fecond experiment the external air acted with a very confiderably increased force upon every part of the body that it could come in contact with; these were the surface of the body and the cavity of the lungs: upon the surface of the body this additional pressure could effect no particular alteration; but

the condensation of the air being very considerable, the muscles of expiration were not sufficiently strong to expel more than a small quantity of air from the lungs, consequently the lungs would be continued in a state nearly approaching to that of complete inspiration; under which circumstances this experiment proves that the blood passes with sufficient readiness through the pulmonary vessels.

To corroborate these experiments I endeavoured to produce a state of complete inspiration, and likewise a state of complete expiration, in the following manner.

EXPERIMENT.

A proper pipe being affixed to an hand air-pump, was introduced into the trachea of a kitten, and the air immediately exhausted from the lungs; the exhaustion was continued until the animal ceased to struggle, which was sifty seconds.

This experiment was repeated on another kitten with this difference, that as foon as the air was exhausted the trachea was immediately tied, the struggles ceased as in the last exactly in sifty seconds; in both cases but a small quantity of blood was found in the lest auricle.

EXPERIMENT.

A proper pipe was inferted into an opening made in the trachea of a kitten about

about a month old, and air was, by means of a common pair of bellows and flexible tube, continually forced into the lungs, fo as to keep them as conftantly as poffible distended; the operation was continued one hour, at the end of which the animal did not appear any ways affected; the pipe was therefore removed, and he immediately appeared as lively as ever.

EXPERIMENT.

A proper pipe was fixed to a strong bladder, which was filled with atmospheric air; the pipe was inferted into an opening made in the trachea of a kitten about three weeks old, and properly fecured there; a very ftrong and uniform pressure was then made on the bladder, fo as to keep the lungs conftantly and regularly distended: in this state the

E 4

animal

animal continued strongly alive eight minutes, its strength then failed, and in four minutes more it loft all the ufual figns of life; a ligature was then made on the trachea fo as to continue the lungs in a state of distention, and the pipe was withdrawn. It was opened; the motion of every part of the heart was uncommonly quick and strong, by far more fo than I had ever observed in any animal killed in any other manner; and fome of the fmaller arteries which were divided bled per faltim. There did not appear by any means that diffention of the cava, or of the right auricle or finus, which is usual in animals that are drowned, or when the air is exhaufted from their lungs. On opening the left auricle a larger quantity of blood was evacuated than I had ever observed before.

To perform this experiment with accuracy confiderable attention is requifite, or it will not always fucceed; it was repeated feveral times, and at one in particular every precaution was taken against all interfering accidents. The fubject was a kitten of the fame age and litter as that just mentioned. After introducing the pipe into the trachea, a very, ftrong, regular and uniform pressure was made on the bladder; the pressue was so hard that I with difficulty could continue it fifteen minutes, my arms were then fo tired I was obliged to remove the pipe; the animal directly turned itself about, respiration immediately commenced, and in a few minutes it perfectly recovered.

EXPERIMENT.

The pipe was introduced into an opening made in the trachea of another animal; mal; as foon as the lungs were fully diftended, a ligature was made on the trachea, and the pipe withdrawn. In two minutes and ten feconds the struggles ceased; in sisteen more it was opened, and the right auricle was found to contain a somewhat smaller quantity of blood than the left. This experiment was repeated on an animal of exactly the same age, and the struggling continued two minutes and forty seconds.

From these experiments it is evident,
That only a very small quantity of
blood can pass through the lungs when
they are in a state of perfect expiration.

That the impediment to the passage of the blood through the lungs is materially lessened by their being in a state of full inspiration. And That the difference in the length of time which an animal will live with colapsed and distended lungs, is in the proportion of fifty to the former, and one hundred and thirty to the latter.

If the capacity of the pulmonary blood vessels be enlarged to the utmost when the cells of the trachea are fully distended, it may be doubted what purpose the alternate motion of the lungs can answer, as in expiration the capacity is so much diminished: to this it may be replied, that, independent of its being the most commodious method of bringing the air in contact with the blood that has served its offices in the constitution, and thus producing a continual supply of fresh heat, it is extremely probable that the motion of the lungs is necessary to promote the circu-

circulation through them; for the quantity of blood that is to pass through the lungs is enormously great, equal to that which passes through the whole arterial system in the same space of time, the impediment to its free circulation through the minute ramifications must therefore be considerable, even when the capacity of the vessels is tolerably enlarged; hence arises the necessity of expiration, which, by reducing the capacity of the vessels, presses the blood through the capillaries, and very much accelerates its passage into the left sinus and auricle.

The idea is rendered more probable by observing that the degree of motion of the lungs is always in proportion to the quantity of blood circulating through them; for instance, when in a state of perfect rest, a person in health usually occasions

occasions but a small alteration in the volume of the lungs, for he then respires about seventeen cubic inches: motion of the body quickens the circulation: the exertion of certain passions produces the same effect; and we all know by experience, that the motion of the lungs is increased likewise: if either one or the other is continued, or materially increased, the respiration is increased in proportion; and if the exertions are violent, we are then compelled to produce the greatest motion in the lungs, by inspiring as much air as they will contain.

The event of the following experiments feems also very much to corroborate this opinion.

EXPERI-

EXPERIMENT.

I made a full inspiration, and took three hundred cubic inches of air into my lungs; I retained it there as long as I was able, which was seventy-two seconds. On examining this air by the test of nitrous air, I found it 31,00 worse than when I inspired it.

EXPERIMENT.

I inspired the same quantity of fresh atmospheric air, and by means of a proper contrivance breathed it into and out of a bladder as long as I could, which was one hundred and thirty seconds; on examining it in the same manner, it was 48,00 worse than when inspired.

A certain





from the receiver in which it had been drowned, and its head placed under another receiver exactly filled with water; in this fituation its cheft was repeatedly preffed, but not one particle of air escaped from the mouth.

EXPERIMENT.

In order to compress the lungs as effectually as possible, after drowning other animals, and placing them in the same situation as in the last experiment, the sternum was removed, the lungs were consequently surrounded with water; but, notwithstanding there was the pressure of sisteen inches of water on their surface, not the smallest portion of air was expelled into the receiver.

From hence we conclude,

That the lungs of drowned animals are in a state of perfect and complete expiration: and, consequently,

That only a small quantity of blood can pass to the left sinus and auricle.

If the stoppage of the circulation first takes place in the pulmonary artery, it follows that the blood returning from the various parts of the body, should, in consequence thereof, be accumulated in the right ventricle and auricle, in the sinus venosus, and in the great veins immediately connected with them. But is this found to be the case?

I speak with moderation when I say, that the number of experiments which I have made on various drowned animals, principally to elucidate the nature of their deaths, has amounted to two hundred;

hundred; and out of this number I can with truth affert, that not one inflance occurred in which the venæ cavæ, right finus, and auricle, were not excessively and enormously distended with blood; but the accumulation did not at all times appear so considerable in the right ventricle,*

F 2 although

* Why the right ventricle is not so much distended as the right auricle, may be readily explained. The contraction of this ventricle, as I may shew in another place, continues longer than in any other part of the heart; its substance is likewise much stronger than that of the auricle, sinus, and great veins: hence no sooner is blood thrown into it from the auricle than it immediately contracts; the contraction is so considerable that some blood is propelled through the lungs, and what remains in the cavity keeps up so constant an irritation that the further entrance of fresh blood is prevented.

If an animal is opened as foon as it appears drowned and a ligature paffed round the pulmonary artery, the diffention will be fomewhat more confiderable; although the pulmonary artery was always very much dilated and filled with blood.

We have now traced the consequences of the suspension of respiration to the mechanical congestion of blood in the right side of the heart and lungs, it only

but while the power of contraction and the irritability are greater than in the parts connected with it, the full effect cannot take place.

Whoever has employed much time in making experiments of this kind, must have remarked, that although the contraction and irritability of the different parts of the heart observe a general rule, yet that particular exceptions now and then occur; when, therefore, an instance is observed where the pulmonary artery has been taken up, that the right ventricle loses its power of contraction some time before the auricle, there the distention is equal in every part of the right side of the heart.

remains



If it operate immediately upon the heart itself, the action of the heart, more especially of the affected side, must cease as soon as the distention is formed.

I have already had occasion to observe that this is by no means the case, for the heart in every inftance continues to pulfate, and with a very confiderable degree of force, fometimes upwards of an hour after the appearances of death have taken place; and the right fide, which should be most immediately affected, almost always continues its action the longest, commonly at least three times as long as the left fide; how, therefore, it is possible that this congestion should operate on the heart fo as to induce the appearance of death in every other part of the body, and yet continue perfectly alive itself, is very much beyond my comprehension.

Can

Can it produce this effect by acting upon the lungs?

The lungs are perfectly passive in respiration, and are destitute of sensation; they moreover do not appear to be further concerned in the vitality of the fystem, than as they facilitate the action of the air on the blood and blood-veffels: to effect this as completely as they do, it is necessary they should have a regular and constant motion, which, while it promotes as much as possible the action of the air on the blood is admirably calculated to propel the blood through the pulmonary veffels; a circumstance that would not be readily effected without some such contrivance, on account of the vast quantity of blood that is to pass through fo fmall a space.

When this motion then is interrupted, an impediment arises to the action of the air on the blood; and the blood is arrested in its passage from one side of the heart to the other.

We fee, therefore, that although the stoppage of the action of the lungs necessarily causes death, yet that it must effect it by the medium of some other vital organ, instead of producing it immediately by itself.

If the congestion does not produce its final effect on the heart or lungs, it follows that the brain is the organ it must operate upon.

But it may not be improper to enquire, whether there be any, and what proof, of the reality of this circumstance.

We will, therefore, first make ourfelves acquainted with the external appearance of the body, and the state of the brain, as it appears on dissection; next trace the consequences that reason teaches us must ensue from the congestion in the great veins; and we will then observe in what manner it is likely the brain should in consequence be affected.

"The face is remarkably fwelled; the eyes violently fuffused with blood, enlarged, prominent, and sometimes so protuberating that the eye-lids seemed insufficient to cover them; the features of the countenance are generally distorted; and the tongue, in part, thrust out of the mouth."

Extravalation does not, in healthy animals, take place in any part of the brain; but there is a confiderable fulnels or diftention of the veins of every part of that organ. The heads of various animals were examined likewise by several friends, at my request, and a certain degree of fulnels, I was informed, always occurred.

The pulmonary artery, right ventricle and auricle, and the venæ cavæ, are distended

distended with blood; in consequence of this an accumulation of blood will take place throughout the whole venal system; but the accumulation will be more considerable in the veins of the brain than in any other part, on account of the greater quantity of blood sent to it, and the weaker contexture of its vessels, which will more readily allow their capacity to be enlarged.

When any material addition is made to the bulk of the brain, fymptoms of what is commonly called compression must necessarily take place, on account of the close connection between it and the cranium, for the bones of the cranium, cannot relax; the pulpy substance of the brain must therefore be compressed, or forced into a smaller compass; every one is acquainted with the symptoms that must in consequence ensue; and every

one knows, when they are violent, how fpeedily they will occasion death.

From the external appearances of the body, from the state of the brain as it appears on dissection, and from the confequences that must ensue from the congestion of the great veins, it is evident that the brain must be in a state of compression; and, from the manner we know the brain to be affected by compression, we may conclude, that those who die by drowning, die in consequence of an apoplexy, or a compression of the brain*. That

* Should any further proof of the reality of this circumstance be required, I beg leave to refer to an Essay on the Recovery of the Apparently Dead, p. 37—58, where the subject is treated at some length and where the symptoms attending persons in the act of drowning, and in their recovery from that state, are particularly noticed; and, likewise, the symptoms in other situations, such as in hanging, in the in-slammatory angina, in the actions of laughing, straining, coughing, &c. all which arise from a greater or

That the suspended action of respiration is the first and original cause, will admit of no doubt; and it is equally evi-

less interruption of respiration, and which confequently produce similar, although sometimes less dangerous effects.

Whoever has any difficulty in conceiving that the pressure on the brain is sufficient to occasion death so suddenly as is here represented, will do well to recollect the numerous instances of apoplexy which have so frequently terminated in sudden and almost instant death, with which the books of Pathologists are crowded; where, after opening the body, no other cause is to be discovered except a distended state of the vessels of the brain.

It may not be improper here to remark also, that very many instances may be recollected where the constitution will permit the greatest changes, provided they be gradually applied; but if too suddenly, the event is frequently very different.

dent,

dent, from what has been faid concerning the appearances on diffection, that the right fide of the heart and venal fystem are very much distended with blood; it is clear also, from dissection and the general collection of observations, that the distended state of the vessels of the brain is the immediate cause of the animal's losing the usual character and appearances of life.

From all this it is extremely plain that our first, principal, and great intention, should be—to remove the compression of the brain, and the distention of the right auricle and ventricle, and of the great veins connected with them. How is this to be affected?

We have feen that the impediment to the passage of the blood from the right side of the heart to the left is owing to the diminished capacity of the pulmonary blood vessels; if, therefore, these vessels are put in the same condition as when the blood usually circulates through them in a state of health, this impediment will be removed.

We have already observed, that when the pulmonary vessels are extended to the utmost, their capacity is not sufficiently large to allow the circulation to be carried on through them, even in a state of health; but that their alternate contraction and expansion is necessary to effect it: this action must therefore now be put in execution, and we must imitate the manner which nature compels us to act in, when from any particular circumstance we retain our breath, fo that a larger quantity of blood than usual is collected in the right fide of the heart; we are then obliged to make feveral deep inspirations and expirations, in order to propel the blood into the left fide of the heart.

. The lungs, therefore, being fully inflated, all the branches of the pulmonary artery will be immediately filled and dilated with blood by the contractions of the right ventricle, which we have feen usually continues a confiderable length of time, and with a force feemingly fufficient to carry on the pulmonary circulation when no obstruction to the passage of the blood exists; some of this passes into the corresponding veins and left sinus, but the contraction of the ventricle not being fo strong as in health, and the blood hefitating in its paffage through the minute ramifications, fome additional power becomes requifite to accelerate its circulation.

If the air is now forced out of the lungs by compressing the cheft, or by any other means, this intention will be accomplished; for the volume of the lungs, will be diminished, and the blood in the pulmonary artery and veins will, by inevitable consequence, be driven into the left sinus, and auricle; for it is well known that it cannot return into the right ventricle, on account of the action of the semilunar valves.

When the lungs are again inflated, the pulmonary vessels will, as before, be immediately filled and distended from the right ventricle, for the blood cannot return from the left sinus, as it is prevented by the valves; some of this will likewise readily pass into the left auricle, and the remainder will, by imitating expiration, be urged forward in the same direction also.

By frequently repeating this operation therefore, the distention of the right auricle and ventricle, and of the great veins connected with them, will be removed, and

and the compression of the brain, which depended upon this distention, will be overcome also.

It is incumbent upon us in this place to enquire, whether bleeding can have any effect in removing the compression of the brain, and the congestion in the right side of the heart and venal system.

If an opening is made in any of the veins of the arm, the greater part of the blood in the veins below the orifice may, by rubbing the extremity, be evacuated; very little, however, can be procured, because the left side of the heart and arterial system being almost destitute of blood, a fresh supply is intercepted: indeed, could any quantity be procured, it would do no good, although it might do harm, by lessening the quantity in the

G

left

left fide of the heart and its appendages, without leffening that in the right fide and great veins, as the valves will effectually prevent the retrograde motion of the blood in the veins.

We cannot procure blood from the right auricle or ventricle, the pulmonary artery or venæ cavæ, by making an immediate opening into either of them; nor is it possible, by opening a vein in any accessible part of the body, to diminish in the least the quantity of blood in any of those cavities, and for the same reason that it could not be done by bleeding in the arm, the action of the valves preventing the blood's paffing in a direction contrary to its natural course. It is therefore impossible to effect any diminution of the quantity of the blood in the right fide of the heart by bleeding:-we will now enquire, whether, by that operation,

we can in any measure remove the compression of the brain, which, as we have seen, is the immediate cause of the animal's losing the usual signs of life.

To afcertain this point, it will be necessary to consider the manner in which the blood returns from the brain and its membranes.

The blood fent to the brain returns from thence more particularly by the internal jugular veins, which are continuations of the lateral finuses; soon after they get out of the cranium they run along the vertebræ of the neck, and pass behind the sterno-mastoidæi, and omohyoidæi, and end in the subclavian veins. The internal jugular veins, therefore, are too deep to attempt the drawing off blood from them.

But

But although the internal jugular veins are the principal conductors of the blood from the infide of the head, yet the blood is in part conveyed from the brain itself into the external jugulars by the orbitary finuses, which communicate with the venæ angulares, frontales, nafales, &c. The posterior external jugulars receive veins which come out of the cranium by the posterior mastoide hole from the lateral finuses; they also receive the occipital veins which have further communication with the lateral finuses, and under the angles of the lower jaw the posterior and anterior external jugular veins communicate. But independent of, and beside these, there are a great variety of communications between the internal and external jugular veins themfelves.

It cannot admit of the smallest doubt, therefore, but that by drawing off blood from the external jugular vein, we shall diminish the quantity of blood in the brain; and, as the compression of the brain, and its consequences the loss of the appearances of life, depend upon that superabundant quantity, it will be advisable in all cases, but particularly in those when the external appearances of distention are violent, to have immediate recourse to that operation.

It is evident, from what has been faid respecting the operation of artificial respiration, that it has the most powerful effect in removing the congestion about the heart and lungs, and consequently the compression of the brain likewise; on this account bleeding may be thought unnecessary, but, as it will materially expedite the removal of the compression, I am of opinion it ought by all means to be employed.

As foon as the blood is thus conveyed into the left finus and auricle, it is thrown into the left ventricle, and is from thence propelled into the aorta, its large branches, and fmall ramifications; the veffels having, however, in a good measure loft their irritability, or power of contraction, which is universally allowed to be the principal cause of promoting the circulation through the smaller order of veffels, an obstruction will begin to take place, and the further progress of the blood into the corresponding veins will be prevented. How is this obstruction to be overcome?

The only method of supplying the defect of the vibratory motion of the small vessels, velfels, will be by alternately compressing and dilating them; and in this manner their contained blood must of necessity be driven towards the heart, as the valves will prevent its retrograde motion. Hence we see the great advantage that is to be obtained from the proper application of frictions, more particularly when they are applied to the extremities.

When the blood is in this way, with fome degree of equality, distributed through the vascular system, we have an opportunity of paying more attention to the support and increase of the heat remaining in the body, which we know, from a variety of circumstances, is very intimately connected with the healthy state of the system, and which, therefore, at this time demands our affistance.

. It does not appear, however, that the constitution at this time, I mean when all the functions are either entirely fufpended, or very much diminished, requires any great degree of heat for its fupport; on the contrary, it appears from many observations, and particularly from Mr. Hunter's experiments, " that the degree of external heat should bear a proportion to the quantity of life," that " warmth causes a greater exertion of the living powers than cold; and that an animal in a weakly state may be obliged to exert a quantity of the action of life fufficient to destroy the powers themfelves."

I am further confirmed in this opinion from the event of the following experiments,

EXPERI-

EXPERIMENT.

An animal was drowned, and the temperature of its body reduced as foon as possible two or three degrees below the temperature of the air, which was fixty-one degrees, by allowing it to remain in the water: fmall electrical shocks were now paffed through the extremities, of fuch a degree of strength as was merely fufficient to excite a contraction; the animal was then plunged into water three degrees warmer than the mufcles of its thigh, and the heat of the water was increased three degrees every five minutes, till it became of the healthy standard; notwithstanding the heat was fo gradually applied, the power of contraction in the muscles diminished at every observation so much, that it was necessary to increase the strength of the shock every time; but some time before the body had acquired the natural standard, the irritability of the muscles was entirely destroyed.

The experiment was repeated with this difference: the heat of the body was reduced in one inftance to feventy degrees, in another to eighty, the animals being kept in the water twenty minutes; the degree of irritability was then accurately afcertained, and the heat of the bodies increased in the same gradual manner as before; but in neither instance, nor in any experiments I afterwards made, did the powers of life increase; on the contrary they evidently diminished, and, as far as I could judge, equally as fast as when no artificial heat was applied.

In whatever point of view this subject is observed, it is evident that the external heat should be applied in the most gradual manner; and even when this is done with every precaution, it will be highly advisable to continue the body at a moderate degree of heat, and never attempt any degree equal to the natural temperature, until the symptoms of life are sufficiently strong to bear so great an exertion.

While I am treating upon this part of the subject, I cannot avoid noticing some directions that have lately been given concerning it, which I should not think it advisable to follow; and I the more readily do it, as they are delivered by a gentleman for whose abilities I entertain a great respect, and to whose opinion the world will ever be inclined to pay much attention.

Dr. Goodwyn, in his book "on the connexion of life with respiration," speaking of the application of heat, after some judicious observations, says it should be applied very gradually and uniformly, and it may be raised to ninety-eight degrees, but not further than one hundred.

"When the body is warmed uniformly, and the heat of the interior part about ninety-eight degrees, we direct our attention to the state of the thorax; and, if the patient makes no attempt to inspire, we proceed to instate the lungs with air."

It is to me a matter of extreme aftonishment, that we are here directed to wait till the body is uniformly warm, and the heat of the interior parts about ninety-eight degrees, before we turn our attention to the state of the thorax, and proceed





the blood in respiration: this is rendered fufficiently evident by the very accurate and elaborate experiments of Dr. Crawford; and from the manner in which that gentleman explains the generation of animal heat, we have reason to apprehend, that the circumstance of artificial respiration is one of the most powerful and effectual means we can employ for producing heat in the body at this time; and this it will be likely to do in proportion to the remaining degree of life. "The pure air," fays Dr. Crawford, " is received into the lungs containing a great quantity of elementary fire; the blood is returned from the extremities impregnated with the inflammable principle; the attraction of pure air to the latter principle is greater than that of the blood. This principle will, therefore, leave, the blood to combine with the air; by this combina-

combination the air is obliged to deposit a part of its elementary fire, and as the capacity of the blood is at the same moment increased, it will instantly absorb that portion of fire which has been detached from the air." Now there is every reason to think that the blood in the lungs of drowned animals is very fully impregnated with the inflammable principle, and confequently, if there be any degree of vitality remaining in the fystem, the repeated application of fresh air to the lungs will be likely to produce effects fimilar to, although in a fmaller degree than in those who have a greater degree of life.

In confirmation of this idea, it fuits my purpose to observe, that I once attended a person who had been some considerable time in the water, and was a still greater length of time exposed in his wet clothes

to the action of the air. When removed on shore there was no opportunity in the house to which he was conveyed, of applying external heat; but all the other means of recovery were employed with unremitting affiduity, in order, if poffible, to compensate for the loss of so powerful a remedy: artificial respiration was, in particular, very constantly and attentively employed, but all to very little purpose; for, although there was evidently fome irritability in the body, yet the vital functions could never be renewed. In the progress of the treatment there was one circumstance which pleased us not a little, and from which I entertained confiderable expectations of a favourable termination; it was, that although no external heat of any confequence had been applied, yet after our remedies had been employed some time,

H

there

over the greater part of the body, and which I attribute to the action of the air on the blood in the lungs.

When the compression of the brain, and the distention of the right auricle and wentricle, and of the great veins connected with them, are removed; and when the irritability of the heart and vascular system is prudently increased by the proper administration of heat, it is from every consideration rendered in the highest degree probable, that we have done every thing in our power; we have removed the original cause,—have diminished the consequent effects,—and have increased the irritability as much as could be done consistently with prudence:—

dence:—in my opinion art can do no more. The event of the case will now depend entirely on the remaining powers of the constitution: if they are considerable, the heart will be enabled to act with force sufficient to propel the blood through the vascular system; but if the power of contraction is materially weakened, the blood will either not circulate at all, or else in so small a degree as to be insufficient to continue the necessary functions of life.

We will take this opportunity, however, of enquiring whether, under any, and what circumstances, other remedies that have been supposed particularly useful may be really so. The principal of these are electricity, particular stimuli adapted to the different organs of sense, and irritating medicines thrown into the stomach and intestines. That shocks of electricity, when sent through the region of the heart, will stimulate it to contraction, is most certainly true; and from this circumstance I some time since entertained very considerable expectations, from its application in the recovery of animals whose respiration had been suspended.

But fince that time I have had better and more frequent opportunities of obferving the real state of the heart, which I have in another place mentioned as continuing its contractions some considerable time after the external characteristics of life have quitted the body; as, therefore, it already possesses not only the power of contraction, but does absolutely continue to contract, and that with apparently sufficient energy to propel the blood

blood through the vessels, if there were no impediment to its passage, any additional stimulating power will be wholly unnecessary; and consequently it does not appear what good effect electricity can produce when applied to the heart.

It is not probable, either from reason or experiment, that it can have any influence on the brain, which is entirely of a pulpy substance; or on the lungs, which are destitute of muscular fibres, and are perfectly passive in respiration.

The next part on which it might operate with advantage, is the diaphragm, as it is so intimately connected with the vital organs, and is so readily excited to contraction; but even here its utility is not very apparent, for the action of the diaphragm can be of no further service than by producing motion of the lungs, and consequently a small degree of respi-

ration, which we know how to produce much more readily and effectually by other means.

If electricity is, therefore, ever admissible in the treatment of cases now under our consideration, it must be when respiration has long been suspended, at which time the action of the heart will necessarily be much diminished.

Although I do not expect any advantage from its application, yet, so far as I am able to judge, if it be prudently and cautiously applied it will not do any harm; if a very strong shock is sent through any muscle, it will lessen its irritability; and if it be frequently repeated, its power of contraction will soon be destroyed: the irritability of the system at large, however, will not suffer in the least, nor even the irritability of those parts that are in immediate contact with the affected muscle.

muscle. I have frequently feat strong shocks through one auricle or ventricle of the heart while both have been beating, till both the motion of the part and its power of contraction have been destroyed, and yet the one that has not been electrified has continued its contraction regularly, even for hours after. Small shocks, I have no doubt, in some degree lessen the irritability of the parts through which they pass, but it is so trifling as to be almost imperceptible; and on this account I would recommend, that the strength of the shock should be no greater than merely fufficient to occasion a contraction; what this precise degree is in the human frame I have not yet had fufficient experience to ascertain, although I can very well judge in various kinds of quadrupeds. I should, however, commence this operation with shocks about two or three tenths of an inch, from a small vial containing not more than ten or twelve inches of coated surface; if these did not produce effect, I would gradually increase both the length of the shocks and size of the vial; and, proceeding in this manner, it will be impossible to do harm, let their strength be ever so great; although I apprehend, if smart shocks from a pint vial do not produce effect, that it will not be possible to do it by any means whatever.

When an animal loses the external characteristics of life, he loses sensation and voluntary motion likewise: this is extremely evident, and very easily proved; for if an animal is covered with water till it appears dead, it may then be opened and cut in every direction, without exhibiting the least motion or sense

of pain from fuch treatment; is is abfurd, therefore, to suppose that remedies applied to parts destitute of feeling, and the power of motion likewife, can be productive of any effect whatever upon the part, either good or bad; as well might we expect to operate upon the feelings of a stone, or any other inanimate substance, as to imagine it is in our power to excite those of animals under these circumstances. Irritating remedies applied to the fkin, and all the other stimuli adapted to the different organs of fense, cannot therefore be of the leaft benefit while fenfation and voluntary motion are fufpended.

From the fympathy that is well known to exist between the stomach and the vital organs, more particularly when in a state both of health and disease, we are led to conceive, that exciting its action

may, be productive of advantage in the present situation; and so most assuredly it would, were we able to effect it; but as the nerves of the stomach are in the same state as those in the other parts of the system, that is, deprived of their power of action, it will not be possible for us, by any means, to produce any sensation or action whatever in the stomach, until the energy of the brain be in some measure restrored.

All this is confirmed by a variety of experiments, for I was never able to obferve that any stimulus applied to the internal surface of the stomach produced a perceptible effect; if a solution of white or blue vitrol, or emet. tartar, were injected, it did not produce vomiting; nor did stimulating medicines increase either the strength or quickness of the heart's motion when respiration and the usual action

tion of the brain were interrupted, and confequently when fenfation and voluntary motion were fuspended, and the usual signs of life had disappeared.

Applications to the internal membrane of the intestines will be attended with no better effect; but even if it were possible to act on their nerves, and excite the peristaltic motion, it does not appear what influence this would have on the vital functions, and the fystem at large; for the peristaltic motion will continue sometimes upwards of two or three hours after the appearance of death has taken place, it will even continue after the brain is removed from the body, nay after the intestines themselves are removed: the reafon of this I apprehend to be, that the fæces are the proper stimulus of the inteftines and the most powerful that can be applied to them; for if any other stimu-

lus, fuch as warm atmospheric air, air loaded with the effluvia of aromatic fubstances, warm water, aromatic decoctions, or electricity, be recurred to, after the motion has once ceafed, it has never happened to me to observe that they were reproduced. The nature of this stimulus is not affected or altered by any change that takes place in the fystem, and therefore it continues to exert its effects on the intestines so long as their irritability remains. So that it does not feem, even if it were in our power to continue or increase the peristaltic motion of the intestines, that it would be in any respect advantageous.

If these remedies are at any time capable of producing good effect, it must be when the principle of fensibility is in some measured returned;—that is, when the body begins to discover some appearances

of life,—at this time it may be judged unnecessary,—but from various considerations I am disposed to believe that they may be of much real benefit. I will not, in this paper, dwell particularly on them as it seems to me that I have already done that sufficiently in another place. I will content myself with observing, generally, that stimulating remedies of every kind, applied to the different organs of sense, will increase the excitement and energy of the brain, and the other vital functions must of necessity be increased also.

In cases of extreme debility arising from other causes, and where all the vital actions are much diminished, a similar mode of treatment is adopted with much success; blisters are applied to irritate the nerves of the skin, the volatile alkali to stimulate those of the nostrils, and a gene-

rous cordial is thrown into the stomach; it is well known that any of these remedies applied individually will rouse the languid powers of life, and increase the action of the heart and arteries; but if they all are had recourse to at the same time, then the effect will be proportionably powerful.

I am still of opinion that the action of vomiting, if excited by such medicines as do not occasion a preceding or consequent nausea, may be productive of much good. Nausea weakens and debilitates the animal powers to a very great degree; it is self-evident, therefore, that it must be extremely prejudicial in such cases as we are now treating of, and ought most particularly to be avoided; but sull vomiting may be effected without inducing any such symptoms: it then produces a strong action in the stomach, diaphragm,

and abdominal muscles; the consequence of this action must necessarily be a stronger propulsion of the blood throughout the whole vascular system, but more particularly through the brain and all the abdominal viscera: stagnations of the blood in the inferior order of vessels will be overcome, and by such means, it is probable, the equable circulation of the blood throughout the whole system will be effected sooner than by any other.

Of what, and how great, importance the establishment of a free circulation must be, is evident to the most ignorant; suffice it to say, that if a perfect recovery does not ensue after such appearances, it must, in my opinion, be attributed to improper treatment.

From what has been faid, therefore, I conclude, that neither stimuli applied to the different organs of sense, or irritating medi-

medicines thrown into the stomach and bowels, can produce any effect while senfation and voluntary motion are suspended; but that they are capable of producing much advantage, if applied when the principle of sensibility is in some measure returned.

APPENDIX.

I have, upon a former occasion, mentioned the electrical shock as being the test or discriminating characteristic of any remains of animal life, and my subsequent observations and experiments have confirmed me in the opinion that it is the only means by which we can distinguish between absolute and apparent death.

It may not be amiss, however, in this place to observe, that as the irritability is different in different parts of the body, and as it is materially diminished in some parts before it is at all affected in others, electricity, applied to a particular part, cannot be considered as an accurate and perfect evidence of the state of the whole

fystem: to determine this, therefore, with precision, it will be necessary to pass small shocks in various directions through the body, when, if they produce contractions, we may be certain the parts through which they were sent are alive; if not, that they are absolutely dead*.

If tolerably strong contractions follow very small shocks, the remaining powers of life may be deemed very considerable;

* The length of time the irritability continues, and the part it continues in, are different in different experiments. Five hours and an half is the shortest, and twenty-three hours and forty minutes is the longest, time I have observed the irritability to continue in the heart; in some it has continued longest in the right auricle, but in at least as many it has continued longest in the less auricle: sometimes I have sound it has quitted almost every part of the heart one, or ever two hours, before it had less the extremities; but I have met with but sew instances where it remained in any other part after it had entirely quitted the heart.

but if strong shocks are requisite to produce trisling motions, the irritability must be almost entirely exhausted.

In this manner, therefore, we may judge with great accuracy concerning the degree of vitality remaining in all the external parts of the body; and may likewife determine, if we observe attentively, the motion of the diaphragm; but I do not know in what manner we can perceive the contraction of the heart, in which organ the irritability most commonly continues the greatest length of time, more especially if respiration has long been fuspended, for then the left ventricle and arterial fystem being almost destitute of blood, we cannot feel any thing like a pulfation in the larger arteries, a circumstance that may indicate when respiration has lately ceased, as at that time the left ventricle, and arteries

proceeding from it, contain a quantity of blood.

An animal body cannot be faid to be positively and absolutely dead, so long as any part of it can by any means be brought into a state of contraction; but it is far from being necessary, when we wish to determine whether the body is in a recoverable state, to be certain that every part has lost its irritability; for I am satisfied, by abundant experiments, that the irritability may, and does continue, in every part of the body, a considerable time, sometimes an hour or two, after the animal could not be recovered.

Upon the whole then, and from the experiments I have made, I am fufficiently convinced,

That, in cases of what is usually called sudden death, a recovery is not to be expected if the irritability of any of the extremi-

extremities is destroyed, or even if it is materially diminished *.

In a late publication on this subject it is faid, with some degree of exultation, that

* Mr. Coleman fays, my opinion that the electrical shock is to be admitted as the test or discriminating characteristic of any remains of animal life-" is fraught with imminent danger and a dangerous prognoffic built merely on hypothefis"-after this, it is reasonable to expect that a man of candor should offer fomething in the shape of an experiment—or state facts in its fupport:-no fuch thing-the only way in which he supports it is, by joining this idea of electricity with an opinion I had elsewhere expressed " that irritability and vital heat appear to be co-equal" " which opinion" he fays, " is incompatible"-now whether the idea of the criterion is correct or erroneous, is not in the least affected by what he fays, but it clearly proves the very high idea he entertains of his own notions, over the fasts and experiments of others.

" whenever the functions of an animal are fuddenly fuspended, and the body puts on the appearance of death, it is always in our power to determine whether it be really dead, by restoring the temperature, and by inflating the lungs with proper air." It does not appear, however, that there is any thing new or important in this observation; for if an animal does not recover from fuch treatment, there are very few who would expect it to recover from any other. Dr. Goodwyn has not stated any particular length of time as being requifite to make the determination; fo that in one fense he is fure to be right, for if thefe means are made use of without effect for several hours, it will not be doubted that absolute death has taken place.

When a kitten, or young puppy, is drowned in the usual manner, all voluntary motion ceases, the senses are abolished, and the animal appears perfectly dead in about one minute and twenty feconds. In a very fhort time, however, from fifteen feconds to one minute, it is affected with a violent and general convulfive motion: this motion is strong, regular, and flow; fometimes remaining near five feconds. It returns in a few feconds, and is repeated two or three times in every minute, fometimes for the space of a quarter of an hour, but more commonly, and at a medium, for about ten minutes after the natural struggling has ceased.

I am perfuaded this convulfive motion is entirely an extraordinary exertion of the remaining powers of life to continue respiration, and for this reason, that the diaphgram and abdominal muscles are more particularly concerned in the action; but all the muscles connected with respiration, both ordinary and extraordinary, are contracted likewise; the convulsion is also attended with a kind of gasping, which is a further corroboration of the opinion: indeed it is placed out of all doubt, for if the animal be removed from the water, it remains perfectly still till the convulsion returns, which is accompanied with a very deep inspiration, and succeeded in a few seconds by an expiration.

Several experiments were made upon the following plan:

EXPERIMENT.

In the space of a minute after the strugglings had ceased, the animal was removed from the receiver and exposed to the open air; inspiration accompanied the

the next convulfive motion, and respira-

The fame event happened when the animal was withdrawn at the end of the fecond, third, and fourth minute; they feldom recovered at the fifth or fixth, and I do not perceive by my notes that any revived after the feventh, although they might make feveral imperfect respirations. after that time.

As far as my experiments upon fuch animals as are here instanced have gone, we may be allowed to conclude, that they will very generally recover their vital functions, after the natural strugglings from drowning have ceased for the space of four minutes,

I made a few experiments with the view of observing the longest general period at which it would be possible to reco-

ver animals that had been immerfed in water, by the fingle remedy of reftoring respiration; the suspension of which was the cause of inducing the appearance of death. I had not an opportunity, however, of purfuing this interesting subject with that accuracy or attention to which it is fo defervedly entitled, on account of the difficulty of procuring a fufficient number of fubjects for experiments. All that I shall therefore, at this time, mention respecting it is, that although I have been able, by imitating natural respiration, to recover fome animals after they had been eight, ten, or twelve minutes under water, I have observed several instances when the operation had been performed with accuracy in which the animal did not recover, notwithstanding it had not been immerfed fo long as fome others that had recovered fpontaneously.

I cannot

I cannot venture to draw any general conclusion from the event of my experiments on this part of the subject. If, however, I might be allowed to form any opinion upon it, it would be this: that restoring suspended respiration will probably not be sufficient to renew the vital functions, if it be not attempted before the convulsive motions of the animal have ceased*.

^{*} I have before remarked, that the continuance of this motion is uncertain; the foonest I observe in my notes is three minutes, the longest twenty; but the medium of many experiments is eleven minutes and thirty-five seconds; the probable time of recovery, therefore, will vary likewise, but the average may perhaps be about eleven minutes and a half also. It is a subject, however, that demands a further investigation,

From the appearances on the diffection of animals that have been hung, it is natural to conclude that their death arises from the same cause as those which are drowned,—a suspension of the action of respiration. I have always, however, had so much difficulty in conceiving how it was possible, that the trachea could be so completely shut by the pressure of the cord, as wholly to intercept the passage of the air, that I could not allow the death of the animal to be owing to that cause only, although I did not hesitate to admit it as the principal one.

Confiderable light may be thrown on this circumstance, by hanging an animal whose trachea is not included in the ligature, or into whose trachea an opening has previously been made, so that the passage of the air into and out of the lungs may not be intercepted; if an animal in this situation should die in the same, or nearly



he struggled for some time, but breathed freely through the aperture in the intervals of struggling: in this kind of way the animal continued for the space of an hour and an half, when he was cut down, and appeared to have received but little inconvenience from the suspension. Early the next morning he escaped from his place of confinement, and became so troublesome to the servants that they turned him away.

If the death of animals that are hung arises from the pressure of the cord preventing the return of the blood from the brain, the animal should die very soon when a tight ligature is made round the blood-vessels of the neck without includding the trachea.

EXPERIMENT.

The trachea of a dog was feparated from

from the contiguous parts, and a cord passed under it and round the vertebræ of the neck, so as to include every blood vessel of the neck, but to leave the opening into the lungs free and pervious. One end of the rope being then fast to a fixed point, the force of three men was exerted to draw it tight, which being continued several minutes, he was left suspended, the cord still drawn moderately tight. In this situation the animal continued alive two hours and ten minutes, and it seemed as if he then died more in consequence of his own exertions than any other cause.

From these experiments it appears,

That the death of animals which perish
from hanging is not occasioned by any
compression of the nerves, arteries, or
veins

veins of the neck, but is owing entirely to the trachea being shut by the pressure of the cord, and thus causing a suspension of respiration.

I cannot omit this opportunity of making some remarks on one or two instruments lately recommended for inflating the lungs.

Dr. Goodwyn intends that his fyringe should inflate the lungs and draw the air out again; and this it appears as if it would do very effectually; but yet, if I understand the construction of the instrument, one half of the air last expired, or what remains between the opening (a) and the lower part of the cylinder, will be again forced into the lungs, because there is no opening at the lower part to permit

permit the escape of the air, as there is at the upper part; and of this the Doctor feems aware when he fays the greater part of the expired air escapes into the atmosphere. If the blood of an animal under the circumstances we suppose our fubject to be, has the power of phlogisticating air thrown into the lungs, the air next expired will of course be worfe than when thrown in: only half of this foul air, however, is thrown out of the instrument, the remainder (half of which is air that has once been in the lungs) is mixed with the fame quantity of fresh air, and thrown into the lungs again; hence it is evident that the air thrown in becomes worfe every time, and that, in every point of view, air from the lungs of an healthy person would be preferable.

I have before remarked, that it would be advisable to introduce as large a quantity of air into the lungs, as they can well contain, and this, whether it be done on the supposition of the air acting chemically or mechanically: one hundred inches is recommended,—but as our lungs will hold three times that quantity without inconvenience, I think it would be advisable to use three times as much.

In giving the description of a sumigator, Dr. Cogan makes this remark, "some have been constructed so as to work with a pistern in the manner of a syringe," but "they are expensive, complicated, and soon out of order, and are worked with great labour and fatigue,"

This instrument is, however, faid to answer the purpose of extracting water from the lungs, as well as of throwing air into them.

When it is intended to answer this purpose, the instrument acts in the manner of a common air-pump, though, as the piftern is drawn but half way up the cylinder, only fifty inches of air can be drawn out. Dr. Goodwyn has shewn in another place, that there are upwards of one hundred inches of air in the lungs of dead persons, so that not half of the air in the lungs will be extracted. The only way in which an instrument of this kind can operate fo as to effect the extraction of water, must be by diminishing the capacity of the air-cells, and in this manner half their contents, whether air or water, will of course be evacuated; for evident reasons the air will first be drawn into the cylinder, and the greater part of the water will remain in the lungs, till, if it could be fo contrived, by repeated exfuctions, the cells of the bronchia are drawn fo close together that their contents must be ex-K 2 pelled.

pelled. In order to explain more correctly the effect of this instrument, let us fuppose a person taken out of the water with a confiderable quantity (fifty inches for instance) of water in his lungs: the instrument being properly applied, fifty inches of fomething are drawn out of the lungs; by far the greater part of this will, of course, be air, because that being lightest will be uppermost; and if any quantity is confined in the bronchia by the water, it, by means of its great elasticity, will force its way through the water when the first exhaustion has taken place. As foon as the instrument is removed, the external air will occupy the place of whatever was drawn out by the first operation; fo that when the instrument is used again, the fresh air, which has just entered, is extracted, but the water must still continue almost the same in the lungs,

and so it must, let the operation be repeated ever so often, and for the same reasons.

From this view, it appears that this instrument possesses no advantage over those
in common use for inflating the lungs;
and that, in the state in which it is here
described, it will not answer the purpose
of extracting water from the lungs, although with some alterations it might be
made to answer that purpose effectually;
but how safely, I will not pretend to say;
of that point I have many doubts.

EXPERIMENT.

I procured an hollow glass globe, capable of containing a few ounces; two openings were made into it opposite each other; in one I fixed a valve of oiled silk, this valve would allow air to pass from

the globe, but not into it; and by means of a screw it was connected with a small exhausting fyringe: in the other opening of the globe I fitteda tube proper to be introduced into the trachea; the instrument was now in effect an air pump, the globe answering the purpose of a receiver, and the valve connected with it allowing every degree of exhaustion that might be required. If the pipe of this instrument be introduced into the trachea of a drowned animal, and the air drawn out of the globe, whatever is in the trachea or lungs, will be brought from thence into the globe. The pipe was therefore introduced into the trachea of a fmall animal, and the piftern gradually drawn up, but, notwithstanding this attention, some of the blood-veffels were ruptured, for as much blood as water was perceived in the globe; the operation, therefore, of extracting


hausting water from the lungs by any exhausting instrument, is, on account of the danger attending it, what I shall never attempt, except in my experiments on brutes.

It is possible, however, that there may not be so large a quantity of water in the lungs as to render it necessary to have recourse to any particular method of removing it: I always concluded so from the event of my own experiments, and my opinion is not altered by the small quantity Dr. Goodwyn mentions to have found in his; for if the water were even in greater abundance, I should not apprehend that it would prove any material impediment to the astion of the air on the blood, for we daily see that the colour of the coagulum changes soon after it is

drawn from the vein when it is confiderably below the furface of the ferum. In certain cases of catarrh likewise, and where, from general relaxation of the vessels of the lungs, a great secretion of mucus takes place, we have reason to think that fometimes, and in particular cases, the whole of the air-cells are occupied with mucus instead of air, and yet the atmosphere exerts its usual influence over the blood in the lungs; fo that if these circumstances are true, and no one can deny them, it does not appear why a very thin furface of water should render it " impossible to apply the fresh air fufficiently near to change the quality of the blood."

A pair of double bellows has lately been made known to the public; they are, are, as well as the instrument last described, intended to imitate expiration as well as inspiration, and, from the account I have seen of them, appear very well calculated to answer those purposes, if they are large enough to contain a sufficient quantity of air. I do not, however, perceive the least advantage these can have over Mr. Hunter's, and their very complicated construction will render them extremely liable to be frequently out of order.

are, as well as the influences laft deferibed, intended to initiate expiration,
as well as inspiration, and, from the account I have seen of them, appear very
well calculated to aniser those purposes,
if they are large enough to contain a fulfictant quantity of air. I do not, however, perceive the least adventage, these
can have over but. Human's, and their
very complicated confirmation will render them extremely liable to be frequent-



AN ACCOUNT

OF THE

MEDICINAL EFFECTS

OF THE

RESIN OF THE ACOROIDES RESINIFERA:

OR

YELLOW RESIN, FROM BOTANY BAY.

I SOMETIME fince received a small piece of a yellow gum * from Botany

* Strictly speaking, it should be called a resin, as will be seen by the experiments I have made with it:

—but, partly to avoid consussion, as it has hitherto been called and described by the name of a gum only,—partly, because its proper name is not yet finally settled—but more particularly, as a great variety of resins, are by universal consent called gums, such as gum elemi,—gum anime—gum hederæ—gum juniper—gum benzoin—gum tacamahac—gum copal—gum labdanum—gum mastich—gum storax—gum sandarac—gum guaiacum, &c.—as well as all the gum resins;—I thought it would be better, at least for the present, to continue the name as I received it.

Bay, and was at the same time informed, that it had been found very useful in many complaints of the stomach.

I happened just at that time to have a patient under my care with a very troublefome complaint in his stomach,—it appeared to be either dyspeptic, or spasmodic, I was not perfectly satisfied which:
—he had been vomited—his bowels been
opened—and he had taken opiates, bitters, and æther, without any apparent
advantage—all the medicines except the
opium seemed to disagree, and they afforded only a temporary relief.

I thought this a fair opportunity of trying the effect of my new gum,—and I gave him ten grains rubbed with a little common water,—with directions to take fuch draught every fix hours, provided he did not find them to difagree.

At the time of his taking the first draught,

draught, he was almost as bad as he had been at any period of the complaint :- it, however remained upon his stomach, and he observed that it did not produce that disturbance which his food or other medicines had been used to do. After the fecond draught, the fickness, fulness, and pain, of the stomach, materially abated; -and when he had taken the third, he thought himself so much better, as to have no occasion for any further medicine: he, however, defired to have a few more that he might fecure against a relapfe; -thefe he took the next day, and the day following, he was fo well as to be able to go about his usual business.

I was very well fatisfied with the event of this case—for although I would not venture to attribute the sudden alteration, altogether to the effect of the medicine, yet it proved that the remedy might in similar

144 ACOROIDES RESINIFERA:

fimilar cases be given not only without the least apprehension of inconvenience, but with very probable expectations of material advantage.

Another case occurred soon after, in which it seemed to produce very good effects;—and this fixed my resolution of examining its chemical properties,—and of attempting to discover its medicinal effects.

All the information I have been able to collect respecting the history of the yellow gum is the following:

"The plant that produces it is low and fmall, with long graffy leaves; but the fructification of it shoots out in a singular manner from the centre of the leaves, on a single strait stem, to the height of twelve or fourteen feet. Of this stem, which is strong and light, like some of the reed class, the natives usually make their spears. The resin is generally dug up out of the soil under the tree, not collected from it, and may perhaps be that which Tasman calls "gum lac of the ground." See Philips's Voyage, p. 59, 60, where an accurate engraving is given of the Plant.

Mr. Bowes, the Surgeon of the Lady Penrhyn gave me a somewhat different account; and as this gentleman appeared to have paid confiderable attention to the tubject, his account may certainly be relied upon.

After describing the tree in precisely the fame manner as above, he observes, that at the top of the trunk of the tree, long graffy leaves grow in great abundance. The gum is found under thefe leaves in confiderable quantities: it commonly exudes in round tears or drops, from the fize of a large pea, to that of a marble, and fometimes much larger. See fpecimen No. I. Thefe are by the heat of the fun, frequently fo much foftened, that they fall on the ground, and, in this foft flate, adhere to whatever they fall upon; hence the gum is frequently found mixed with dirt, wood, the bark of the tree, and various other fubstances. fpecimen No. II. He has feen one lump composed of many small pure pieces

pieces of various fizes, united together, which weighed nearly half an hundred weight. It is produced in fuch abundance, that one man may collect thirty or forty pounds in the space of a few hours. The convicts have another method of collecting it; they dig round the tree, and break off pieces of the roots which always have fome, and frequently confiderable quantities of the gum in them. This gum appears nearly, but not entirely, the fame, as that which exudes from the trunk of the tree: the former is often mixed with a strong fmelling refinous fubstance of a black nature, and is so interwoven in the wood itfelf, that it is with difficulty separated: See specimen No. III. The black substance appears a pure unmixed refin.

The following experiments were made principally with the view of determining what menstruum would dissolve the gum the most readily, and in the greatest quantity.

EXPERIMENT. I.

Thirty grains of the bright yellow gum in powder, was agitated in a vial with one ounce of fpring water; it readily mixed with water, but it did not appear that much was diffolved. In three days, the water was filtred through paper; it retained a strong slavour of the gum, and on evaporation, four grains of matter were encrusted very firmly on the sides of the glass.

II.

Thirty grains of pure yellow gum was boiled feveral minutes in a Florence flask with eight ounces of spring water; while boiling it was passed through fine tow—the liquor was evaporated, and gave five grains and a half of extract.

III.

Thirty grains of the same gum in powder, was added to one ounce of alcohol, they were shaken together till the gum was dissolved. On evaporation it became a beautiful transparent balsam.

IV.

Thirty grains of the same gum in powder, was in the same manner agitated with one ounce of rectified spirits till it was wholly dissolved. On evaporation it became a beautiful transparent balsam.

V.

Thirty grains were treated in the same manner with one ounce of brandy—and the gum was dissolved. On evaporation it yielded an opake gummy resin.

VI.

Thirty grains were added to one ounce of ether; it wholly dissolved.

VII.

The fame quantity was added to one ounce of fpt. æther. vitr.—and also to one ounce of fpt. æther. nitros.—both dissolved all the gum entirely, and only a very small quantity of grit remained on the filter.

VIII.

Thirty grains were added to one ounce of aq. kali pur. and it was entirely diffolved.

IX

Thirty grains were added to one ounce of each of the following wines—port, calcavella, and cyder. On filtring the wines and evaporating them the port gave eight and a half grains:—the calcavella eighteen grains of very tenacious extract:—and the cyder twenty-five grains of tenacious extract.

X.

Thirty grains were added to one ounce of aq. kali---the liquor becomes of a deep yellow colour---the gum floats at top, and very little folution appears to have taken place.

XI.

Thirty grains added to one ounce of aq. ammon, pur. forms a very deep tine-

L 4

ture



XV.

Thirty grains mixed with one ounce of ol. tereb. produced a very pale yellow --- the gum collected into a lump at the bottom of the vial. By boiling it dissolved three parts of the gum.

XVI.

Thirty grains mixed with one ounce of ol. oliv .-- the gum does not appear to be diffolved. On boiling about three fourths of the gum feemed diffolved.

XVII.

Thirty grains of the gum were added to a mixture of one ounce of water, and one dram of quicklime. It produces a high bright coloured tincture, and feemed as if it had diffolved about ten grains of the gum.

XVIII.

XVIII.

Thirty grains of the gum were added to one ounce of lime water—it did not appear to have dissolved fo much as spring water.

XIX.

Thirty grains of the gum were added to a mixture of one ounce of water and ten grains of kali—it produced somewhat of a dark colour, but does not seem to have taken up much of the gum.

XX.

Thirty grains of the gum were added to a mixture of one ounce of water and one scruple of magnesia:—on filtring and evaporating, the liquor gave two grains of extract.

XXI.

Camphor mixed with the gum, diffolved it after some time, but it does not promote its solution in water.

XXII.

Half a dram of gum arabic in powder was made into a mucilage: thirty grains of the yellow gum was then well rubbed with it, and two ounces of fpring water added by degrees: after standing sometime, the greater part of the gum falls to the bottom.

XXIII.

With the view of determining the greatest quantity of gum that rectified spirit will dissolve, I added thirty grains to one ounce of the spirit: as soon as it was dissolved, I added thirty grains more

—and continued to add, fometimes that, fometimes double the quantity, till I found it became of fo thick confiftence, it would not diffolve any more:—in this way, and in the space of about a month, one ounce of rectified spirit dissolved two ounces of the powdered gum—at which time the tincture was of the confistence of treacle. Ether.—Spt. ether. vitr.—Spt. ether. nitr. each took up eleven drams, in one day.

Brandy treated in the fame manner, in the space of a month, was made to suspend seven drams, which were added at eleven different times, I say suspend, for the brandy did not retain the gum in perfect solution—at the top of the vial there was about three drams of a clear, light, yellow sluid: below this, a quantity of light matter, resembling the gum dissolved, and deposited in a light loose state; this, and the yellow yellow fluid, occupied nearly the fame fpace in the vial:—under this, a dark brown liquor, not transparent, in quantity about one ounce; and at the bottom of the vial about twelve or fifteen grains of the gum undissolved.

The transparent yellow liquor was decanted—it contained but a small quantity of spirit, for it would not take fire when a lighted paper was applied to it, till it was heated, when it caught fire, and about one third burnt away: the residuum was like milk: it was evaporated, and only four grains of light gum remained. What remained in the vial was too thick to pass the filter.

XXIV.

Alcohol, rectified spirit, brandy, ether, spt. etheris nitros: spt. ether vitr: and aq: kali pur: dissolved the gum completely

158 ACOROIDES RESINIFERA:

pletely and in confiderable quantities:—
this experiment was made to shew which
of these would dissolve a certain quantity
of the gum the most readily. Thirty
grains of the gum in powder were added
to each of the above; they were then
briskly shaken together, and required the
following time to make the solution.

thillip aire		S.V Rect.			Eth. Nit.		A.Kali.
1ft. 30 grains	h. m.	h. m.	h. m.	h. m.	h. m.	h. m.	The same
required	xm.	Im.	2m.	0 45	1 30	1 30	2 m.
2d. 30	Im.	Im.	4m.	I	1 30	1 30	3m.
3d. 30	Im.	Im.	12m.	1	1 30	1 30	would
4th. 30	1 15	1 15		I	1 30	1 30	not dif-
5th. 30	I 30	Total Control		I	1 30		folve
6th. 30	1 30			1	1 30		any
7th. 30	1 30			I 45			more.
8th. 30	1 30			2 30			
9th. 30	2 15			8	1 30	4	

THE

FOLLOWING TABLE

Shews the quantity of gum that is dissolved by one ounce of various menstrua.

boxim soom mus af	7	3	91	gr.
Alcohol	3 2	3		0
Rectified fpt	2	MAIO		
Ether	I	3		
Spt. eth. Vitr	I	3		
Spt. eth. nitr	1	3 3	177	
Brandy		7		
Lixiv. Sapon		I		
Cyder		1	I	5
Calcavella				18
Calc. viv. et. aqua .				10*
Port	1	1		8 =
Ol. tereb				4*
Water				4
Aq. kali		0.11		3*
Aq. ammon. p				2*
Acid. vitr. dil				2*
Acid. nitr. dil		3000		2*
Acet. dist				2*
Aq. calcis				2*
Ol. oliv		1	-	2*
			1	Where

Where afterifks are placed, it shews that the quantity dissolved is calculated, as it would have been impracticable in many instances to determine the exact quantity by evaporation.

XXV.

Thirty grains of the gum were mixed with eight ounces of water—the infusion was continued feveral days during which time it was frequently shaken. It was afterwards filtred.

One ounce of the filtred liquor was mixed with two drams of aq. kali--no effervescence ensued---the liquor became of a bright yellow colour.

One ounce of the filtred liquor was mixed with two drams of acid. vitr. dil. no effervescence, or change of colour enfued.



162 ACOROIDES RESINIFERA:

with a pint of rectified spirit—the spirit came off pure.

XXVIII.

Half an ounce of the powdered gum, was put into a small glass retort—it was placed in a water bath: at 180 degrees, the powdered particles began to unite, and almost to flow. The retort was then placed in a fand heat, and very soon, about half a dram of insipid water came over—then about one dram of a dark, heavy, empyreumatic oil. About two ounces of water was then added to the residuum—it was distilled, and the liquor that came over, had a very strong smell of the oil.

XXIX.

The gum inflames in the naked fire but if thrown on a red hot iron, it is mostly mostly dissipated in white sumes. On treating one dram of pure yellow gum in this last manner, a cinder remained on the iron, weighing seven grains.

XXX.

Half a dram of the residuum, obtained in the same manner as in the last experiment, was insufed in sour ounces of spring water; in a few days is was siltred, and the lixivium was tasteless.

To one ounce of this lixivium was added one dram of the diluted vitriolic acid—not the least appearance of effervescence.

To half an ounce of this lixivium was added one dram of aq. kali. Not the leaft appearance of effervescence.

To half an ounce of this lixivium was added one dram of fyrup of violets—the colour of the mixture was exactly the M 2 fame

164 ACOROIDES RESINIFERA:

fame as when the fyrup was diluted with the fame quantity of fpring water.

To half an ounce of the lixivium, thirty drops of an infusion of galls were added:—scarce any alteration in the colour ensued:—if any, the mixture became somewhat darker.

To half an ounce of the lixivium, ten drops of a folution of fal. martis. were added:—it did not make any difference in the appearance of the mixture.

I content my felf with merely relating the event of these experiments, and shall leave it to the reader, to draw what conclusions from them he may think proper.

I now proceed to lay before the Society, the cases of several patients in which it has been administered under my own eye: and feveral cases likewise, wherein it has been given under the direction of other medical gentlemen, who have employed it at my request.

CASE I.

Mr. Stables was fuddenly feized with a violent vomiting and purging, which in a very few hours brought him into a dangerous and alarming fituation-by proper management however, and the affiftance of confiderable quantities of opium and aromatics, the violence and feverity of the difease was, in a short time abated, and nearly as foon as this was done he left off his medicines. His constitution in general, and his flomach in particular,

> how-M 3

however, fuffered fo much in confequence of this attack, as to disable him from following his business a considerable time after :--- fickness and sometimes vomiting --- and a constant pain in the stomach, which two or three times a day increased to a violent degree---together with what is called a bilious afpect, and very high coloured water, made me apprehenfive of some serious disease about the stomach or liver. In this flate he had continued a month. He was still unwilling to take medicine, but knowing him to have a piece of the yellow gum by him, I directed him to infuse it in three or four times the quantity of brandy, and to take two tea spoonsfull of the clear tincture, two or three times a day, and as often as the pain was more violent than usual: --- This after fome time was complied with, and he found immediate relief from the very first dose :--- the pain would often return

return in a flighter degree, but he informed me that it always gave way as foon as he had taken the drops.

It may be suspected that the great and immediate relief this patient experienced, might be in a good meafure, if not entirely, owing to the tea spoonsfull of brandy in which the gum was diffolved--but both before and while this plan was pursuing, a large quantity of pure brandy was had recourse to, without any sensible advantage.

CASE II.

Mrs. Brett-a fpafmodic complaint remaining in her stomach after a fever :--the fever was removed-and this fymptom treated with one dram of the tincture of the gum, twice or thrice a day :---by taking eleven doses, this was cured, and her appetite and strength returned.

CASE III.

Mr. Chambers—had an apoplectic fit, from which he was recovered by bleeding:—a great and universal prostration of strength remained without any other concomitant symptom: for this I directed a scruple of the gum to be taken twice a day, and when ten doses had been taken, the debility was so far recovered as to enable him to return to his usual occupation.

CASE IV.

Mr. P—t, about 40 years old, an irregular liver, and subject to violent epileptic sits, on any particular, or long continued excess. On the 4th of August he was attacked with one, different in some respects to those he had been subject to before. When recovered from it, he found a much greater degree of general debility

debility than he had been used to experience before, and likewise a pain and relaxation of the stomach to an unusual degree. The bowels were kept open, and he took quaffia and ether :--- the fame fenfation however continuing, on the evening of the 6th he had draughts, with one fcruple of the powdered gum mixed in water, and one dram of Tr. Cinn. comp: --- the day following he took three---on the 8th the quantity of gum was encreafed to half a dram, which agreed very well, and he was fo much mended as to render any further affiftance unneceffary.

CASE V.

Mr. Webster---aged 70; a great degree of debility from an immoderate flux of blood from the nofe .--- After taking a confiderable quantity of bark without any feemingly good effect, one scruple of the extract.

170 ACOROIDES RESINIFERA:

extract was given thrice a day:—the dose was gradually encreased to double that quantity,—and in three days this patient persuaded himself he had received considerable benefit from this remedy.

CASE VI.

Miss S---s, a young lady about 19, on the 3d of August was taken with hysterics:--she was very well in health before they came upon her, but on leaving her, she had a very severe pain in the stomach and bowels---for which opiates, joined with rhubarb, and antispasmodics were given, without effect. Aperient medicines were then given, but although frequently repeated and affisted by enemas of various kinds, a passage through the bowels could not be procured till the evening of the 7th.---Some

confiderable degree of pain and uneafiness remained, for which the conf. opiat.
with ether was given, but without much
advantage:—on the 9th she took one scruple of the powdered gum, mixed with simple water by the assistance of mucilage of
gum arabic—it agreeing very well, it was
repeated twice that day, and twice the
day following:—she said she gained evident advantage from the medicines—and
she appeared so much better that I recommended her not to take any more,

CASE VII.

Miss H—n, about 22 years old—of a constitution exquisitely irritable, and extremely susceptible of histerical affections. This young lady was at times, excessively harrassed with a very violent and uncommon disturbance of the stomach and bowels—the abdomen would swell

fwell to an enormous degree, and be attended with confiderable pain :--- at other times the fwelling would not be fo great, but then the abdominal muscles would be feized with a convulfive motion, begining at the fcrobiculus cordis and gradually paffing along the muscles, to the pubis:---it would then return in the opposite direction, from the pubis to the fcrobiculus cordis. As there was always fome confiderable quantity of air in the bowels, and as the bowels were necessarily affected by the motion of the mufcles, a very loud and particular noise always attended. I am unable to convey a proper idea of it, but as it evidently arose from the passing of the contents of the bowels from one part to the other, it may readily be conceived. To remove, or abate these complaints, I had given every thing which an attentive confideration of the cafe could fuggest: particular attention was paid to the proper regulation of the state of the bowels; a very fair chance was given to the quaffia, in fubstance and infusion-to the barksteel-zinc-and cold bathing ;--and when the fymptoms were urgent, fœtid medicines, the volatile alkali, ether, and opiates were had recourse to, and in confiderable dofes-but with fo little effect, either as to diminishing the present fymptoms, or preventing a return of them --- that I am in doubt whether she derived any benefit from them. A Physician of very confiderable eminence and respectability, refident in this part of the country faw her:--- fhe had likewise the opinion of two other Physicians in London--their directions were followed with exactness, but without any advantage.

On the 16th of August last, she had a fevere return of hysteric faintings, and its ufual attendant, the convulfive difturbance of the abdominal muscles:---fomething was to be done, and as our former plan had so often failed, I relinquished it, and gave a fcruple of the yellow gum, with the same quantity of gum arabic, in common water--- a draught of this kind was repeated two, three, four or five times a day, according to the feverity of the fymptoms, till she had taken nineteen dofes, when she was so much better, as not to require any further immediate affistance. It was evident in this case, both to the patient as well as myfelf, that greater advantage was gained from this medicine, than from any other she had taken. In about fix weeks the complaints returned, when, as in the last instance, their continuance was very much shortened by the use of the gum.

CASE VIII.

Mr. Ashwood .-- I was not able to ascertain with fatisfaction to myfelf what this patient's complaint really was-he had great shortness of breath, and very confiderable difficulty in breathing, particularly on lying down---his pulfe beat 110 feeble strokes in a minute-his face was very much pinched in-fome degree of ædema in the feet---a short cough, but no expectoration :--- All these symptoms strongly indicated water in the thorax; but as no fluctuation was discoverable, and as the fymptoms pointed out confiderable debility of the fystem, I directed my attention to the removal of that circumstance :--- draughts, with 25 grains of extract, diffolved with mucilage of gum arabic, were given every fix hours, and a grain of opium at bed-time. For two days

days there was no alteration for the better---and I apprehended my patient to be in very confiderable and immediate danger: the quantity of extract was increased to half a drachm :--- on the third morning however, there were fymptoms of amendment, and from this time, he continued in a progreffive state of recovery. It is remarkable in this cafe, that all the fymptoms gradually fubfided without my being able to detect any thing like a critical evacuation, more especially by urine or expectoration. No other medicines were given from the beginning to the end of this cafe, but the gum in extract, and the opium pill.

CASE IX.

Mrs. Prescot,---about 50 years old, near three months since was attacked with a very violent cholera; the vomiting abated

abated, but the purging continued, which in a few hours reduced her amazingly :--this was treated with opiates and stimulants, which always afforded a temporary but never any permanent relief :---bitters and tonics of various kinds were had recourse to, but without any advantage; and at the expiration of three months, the was fo much reduced by this constant diforder in her bowels, that a favourable change was fcarcely to be expected :--- the yellow gum was now however, had recourse to, in doses of half a drachm, mixed in plain water---one to be taken twice a day .--- I was informed that in two days fhe was very materially mended, and had a more distinct ceffation of her complaint than at any time fince she had been taken ill:---from this period her health improved daily, and she has not had any return of the purging fince: fhe took twelve doses

178 ACOROIDES RESINIFERA:

in fix days, and to prevent a return, I directed one to be taken daily for ten days or a fortnight longer.

CASE X.

-----Merrel, a plumber and painter,--had been for upwards of a year, subject at times to pains in the bowels and costiveness, but they had usually given way on the use of purging medicines. cember, however, these complaints came on with unufual feverity and obstinacy, and they were not in the least altered by the use of a vast variety of purging medicines, and the occasional use of opiates. When he had been in this flate a week, I had recourse to the application of cold water to the extremities, which being continued about 15 minutes, produced an immediate and profuse evacuation: --- the next morning, however, the pain in the bowels returned, and it did not give way

to either glyfters or opiates:—one fcruple of the gum in powder was therefore given in plain water, every four hours,—he became eafy after the first dose, and when he had repeated it three times, he was as well as he had been for some considerable time before.

There is a diforder in the cheft—a fpecies of catarrh—which is extremely common among the tide-waiters of the cultoms at this place: this description of men are from their situation necessarily exposed to every vicissitude of weather, and every irregularity in their mode of living. In whatever manner these circumstances may operate, it is not my business in this place to enquire:—it is only necessary for me here to mention, that on the first attack the air vessels of the lungs appear to

be affected with some degree of inflammation; but if that viscus is tolerably found and the conflitution not remarkably athletic, the inflammation very feldom terminates in fuppuration; but in two or three days, the fymptoms indicating that state, begin to abate, and an expectoration of matter or mucus enfues. There is at this time also a troublesome cough, which is particularly urgent at night fo as usually to deprive the patient of rest:a foreness and weakness of the cheft: a pain in the forehead:--very little, if any fever attends; --- and the appetite is tolerably good. If no attention be paid towards the removal of these symptoms, I have found, by experience, that they will continue a very confiderable length of time, I have known them often to remain feveral months, with but little variation. From the general mass of observations,

vations, I am induced to confider the continuance of this complaint, as depending in a very great measure, on a debility of the bronchial glands, or of the innermost membrane of the trachea---and my opinion feems strengthened by the observation that whatever tends to lower, or relax the constitution, invariably does harm; and whatever on the contrary has the effect of encreasing the general ftrength, very generally does good.

In what way it may act, I will not pretend to fay, but I have found in very many instances, that the yellow Gum in tolerably large doses, has, in these cases been productive of very beneficial and powerful effects, infomuch that those patients who have once taken it, have strongly recommended it to their friends --- and instead of asking my opinion as ufual, generally prescribe this medicine

for

for themselves. That the cure of the complaint does here really depend upon the medicine, and not as in many other cases, upon any spontaneous alteration in the constitution, change in the mode of living, or alteration in the state of the air, is rendered extremely probable in the first instance, by what I have said respecting its continuance where no means for its removal is used—and is evident in the second and third, as they are necessarily obliged to be exposed to every vicissitude of weather; and to live on such kind of diet as chance throws in their way.

Besides these cases, there are many other complaints wherein I sound it extremely serviceable, more especially in certain complaints of the stomach and bowels: these complaints were such as arise from a debility, a loss of tone, or a dimi-

diminished action, in the muscular sibres of that organ, such as lose of appetite, sickness, vomiting, slatulency, heart-burn, pains in the stomach, &c. when they were really idiopathic complaints, and not dependent upon any disease in the stomach, or affections of other parts of the body communicated to the stomach.

In debilities and relaxations of the bowels, and the fymptoms from thence arifing, such as purging and flatulency, I have found it of good effect: in certain cases of diarrhæa however, (and it seemed those in which an unusual degree of irritability prevailed,) I think it did not answer so well, unless given in small doses and combined with opiates, when the patient seemed to gain greater advantage, than when opiates only were had recourse to.

In cases of amenorrhæa, depending on (what I believe most of those cases do de-

N 4

pend

pend upon)—a fluggishness, a debility, and flaccidity of the system,—this medicine, when affished by proper exercise and diet, has, by removing the symptoms of dyspepsia, and by restoring the tone and action of the muscular fibres, been found very serviceable.

This medicine does not, in the dofe I have been used to give of it, appear to possess any remarkably sensible operation;—it neither vomits, purges, nor binds the belly, nor does it materially encrease the secretion of urine or perspiration. It has indeed sometimes been said to purge, and at others to occasion sweating, but they are not constant effects, and when they do occur, depend, I believe, on some accidental circumstance. It should seem to possess in a very extensive degree, the property of allaying morbid irritan

irritability, and of reftoring tone, strength, and action, to the debilitated and relaxed fibre.

When the gum itself was given, it was always the pure unmixed part :--- if given in the form of a draught, it was mixed in water with mucilage of gum arabic :--if made into pills, a fmall portion of Castile foap was employed, as I had found the lixv. fapon. disfolved it entirely. It was commonly however made into a tincture by mixing equal parts of the gum and rectified spirit; one drachm of this tincture (containing half a drachm of the pure gum) made into a draught with water and fyrup, by the affiftance of fifteen grains of gum arabic in mucilage, forms an elegant medicine, and at the fame time fo palatable that I do not recollect an objection being made to it by any one patient.

Once or twice I had used all my pure gum and could not get any fresh supply---I therefore collected all the fmall pieces and refuse together, and steeped them in an equal quantity of rectified spirit; after shaking them thoroughly the tincture was firongly preffed through a linen bag :-- the tincture was then weighed to afcertain the quantity of gum it contained; or elfe it was evaporated to nearly a folid confiftence, and given in the fame manner as the gum itself. this manner all the gum may be extracted from the very worst specimen: I believe however that the druggists are now in possession of a large quantity of a very good kind: Messrs. Hopkins and Jackson have supplied me with some at the rate of 3s. 6d. per pound,—which one pound with the other yielded 12 ounces of pure unmixed gum; and from the refiduum about 0 113

about 3 ounces of extract might be ob-

Dr. Beugo of Rochester has employed it in a great variety of cases: I am indebted to him for the following information.

- ' It has been found extremely fervice-
- ' able in diarrhœas; and on repeated occa-
- ' fions, it has very fpeedily relieved both
- the purging and the pain, when opiates
- bad no effect.
 - 'In incipient dysenteries, and in some
- of long standing, it has proved remark-
- ' ably useful: but in inflammatoy dysen-
- 'teries, it was obliged to be omitted till
- the inflammation was removed.
 - 'In one instance of pains in the bowels,
- three doses of the tincture (one dram in
- s each dose) gave more relief than six grains

of opium: this effect it produced not

only once, but on repeated trials.

When the gum was given, it brought

away large quantities of fcybala or

'knotted fæces, which repeated cathartics

both faline and refinous, would not

effect :-- and this it did without the gum

feeming to act as a purgative.

'It was given in many complaints of

the stomach, both of the spasmodic and

'dyspeptic kind, that had continued two

or three months: --- and in fo fhort a

' time as two or three days, the diffur-

' bances in most of them were materially

"abated.

' In what are called spasms of the sto-

" mach, it has been found of great use.

'In spasmodic complaints of various

* parts of the body, fuch more especially

'as stitches in the side and in the abdomi-

' nal muscles, attended sometimes with a

degree 'degree

- degree of fever, it has been productive
- · of confiderable fervice.
 - 'In violently excruciating rheumatic
- * pains, it has often relieved, when opiates
- ' even in large doses did not procure ease.
 - 'In a case of oppression of breathing,
- " which appeared to arise from debility-
- 'it produced a good effect.
 - ' The gum was given in a case of fœtid
- * and ichorous discharge from the vagina,
- * a fortnight after miscarriage, attended
- with a low fever. In two days the dif-
- charge was removed, the fever fubfided,
- and the strength, appetite, and spirits
- began to improve.
 - * It has appeared to have a good effect
- 'in fluor albus. In general it has no ef-
- ' fect when fever attends, either in aba-
- ' ting, or encreasing it.
 - 'The gum in no instance appeared to
- " produce any inconvenience, except once

" during

during the inflammatory stage of the dysentery.

'The mode of administring the gum in the above cases was by infusing two ounces of the gum in one pint of brandy —one dram of this tincture dissolved in mucilage of gum arabic, was the usual doses; and finding that answer so remarkably well, the quantity was not increased.

Mr. Thompson of Rochester has favoured me with the following cases.

CASE I.

'Mr. Dixon, a gentleman of Rochefter, was feized with a violent pain
in his bowels, attended with vomiting
and purging:—his pulse was quick and
his tongue dry.—After several hours he
ap-

* applied for affiftance:--he immediately

'took a draught with ten grains of the

'gum and repeated it every four or fix

hours ;---this foon relieved him, and in

' a few days he got quite well.'

CASE II.

'John Painter was attacked with fimi-

'lar fymptoms while he was in a weak

' and reduced state from a previous illness

" -the same quantity of the gum in pow-

' der was given every four hours, and he

foon recovered.

A. B. had the fame complaint, dif-

fering only in his having a few bloody

' ftools-he took the fame medicine-

' foon found eafe, and recovered fast.

'In fome other fimilar cases it was

' given with equal fuccefs---from the very

beginning of the complaint-but in

others it had not that effect, until a vo-

" mit

- ' mit and fome rhubarb had been given---
- 'it there appeared to activery powerfully
- ' in relieving the purging, and in restor-
- ' ing the patient.
 - 'Mr. Thompson adds, that 'when it
- ' is more known he thinks it will be found
- an useful medicine in what are called
- bilious cases, and in dysenteries:--but
- that as a great deal of gum is foul and
- 'impure---its operation will not always
- be the fame.'

In a fecond communication with which I am favoured by Mr. Thompson, he informs me of two cases in which he says, it almost instantly cured.'

CASE III.

- 'Mafter Anderson applied to me a few
- ' days fince with a violent pain in his
- bowels and purging---he could fcarcely
- fand upright:--- I gave him one dram

" and

and an half of the tincture (containing

'about ten grains of the gum) in an

' ounce of water, and defired to fee him

' in three hours :--- he had had no stool,

' and the pain was still violent. I repeat-

ed the dose :---in three hours more he

' was almost free from pain-and had one

' ftool:-two doses more quite cured

" him.'-

CASE IV.

' A pauper at the workhouse had a vi-

' olent purging, with fome pain:-Mr.

' Smith, my Affistant, faw him and gave

' him two drams of the tincture, and he

' was cured :- he has fince had natural

" ftools daily."

194 ACOROIDES RESINIFERA:

The following cases were communicated by Mr. Andrews of Brompton.

CASE I.

'Mrs. Andrews, of a delicate and irritable habit, is frequently troubled with
cramp in the extremities; and when
free from it, in those parts, she in general has it in her stomach, attended
with griping in the bowels, which almost always terminates in a violent purging; I have frequently given 100
drops of tincture of opium for a dose,
which has fometimes relieved after 200 or
300 drops had been taken: Æther joined
with camphor, has also at times had a
good effect in procuring a temporary
relief.

'In October last the above complaints
'attacked her violently in her stomach,
'and bowels, when I had recourse to the
tincture

* tincture of opium, æther and camphor,

" which at first relieved the spasms a little,

' but did not at all remove the complaint.

' After continuing those medicines about

'three days, I determined to try the ef-

fect of the yellow gum from Botany

Bay:-half a drachm of a tincture, con-

' taining feven grains of the gum, was

s united with water by means of muci-

'lage, and was given four times in the

'day. After taking the above for two

6 days, the spasms and complaint in her

'bowels were very much relieved; the

fame medicine was therefore continued

for fome time after, twice a day, when

the complaint feemed perfectly re-

'moved. However any flight Cold

brings on a return of the cramp, which

' if it attacks the stomach, the bowels

' are immediately affected, but relief is

" always had from the gum as above."

CASE II.

'Miss Howe, of a delicate constitution, in October last had a low fever, 'which she soon got the better of, but ' was followed by a violent burning pain '(as she expressed it) in her stomach, which came on every day about noon, ' continued the remainder of the day and ' great part of the night: her appetite was bad and she was generally worse af-'ter taking any kind of nourishment. I ' gave her a strong infusion of Cort. St. Lucia, to be taken every four hours, and ' every third day an opening draught with ' rhubarb, which plan was followed for 'twelve days, when finding I gained no ' ground, I determined to try the effects of the gum from Botany Bay, which I ' gave in the proportion as mentioned in 'the other case; on the second day she 6 found

found great relief, and continuing it for

about one week, the complaint was en-

' tirely removed, and she had no return

of it fince.

'Her pulse was low, but regular, till

'after taking the gum, when it rose to

'it's usual state; her bowels were not af-

' fected, but she found a pleasing warmth

'in her stomach after taking the medi-

' cine.'

The following Cases were communicated, by Mr. Harris of Gravesend.

CASE I.

'S. B—k, aged 20, subject to a nervous disease, complained to me on the
29th of October last, of violent pain
about the Pylorus, attended with vomitings, particularly after taking the
smallest quantity of nourishment; her
O 3
spirits

'fpirits were much dejected and her 'pulse low, and quick. I ordered a large blifter to be applied to the stomach, and from one drachm to two drachms of e ather every hour till better, this had not 'the defired effect; although more than ' an ounce was taken, it only afforded 'short intervals of ease. ____3oth. The blifter had rifen well, she had had no 'rest. The pains were still violent; vo-" mitings continued and the pulse and · fpirits were lower; I then ordered her ' fmall doses of Tinctura Opii, joined ' with stimulants, the Infus. Ligni Quaf. and other bitters were given, but with no better effect; I then gave her one drachm of the tincture of the yellow 'gum from Botany Bay; disfolved in ' mucilage of gum arabic, every three hours. The first draught gave ber im-" mediate relief and stopped the vomitings; and and



' mach, which would not retain any kind

of nourishment-it being immediately

' rejected. I gave him half a drachm of

'the tincture diffolved as above, which

' stopped the vomitings in 24 hours, and

the stomach was enabled to retain its

' usual food. The medicine was conti-

' nued only three days.'

CASES IV. V. VI. VII.

' Mrs. W---t, aged 57, of a dropfi-

cal habit, applied to me the fixth of

'November last, with vomitings but

" without pain."

'Miss G-e, aged 20, of a delicate

habit, the 22d. of November com-

' plained of reachings, particularly in the

' morning with pain,'

'Mrs. A-d, aged 32, of a delicate

habit, the 6th of December complained

of fickness, with loss of appetite and rest.'

'Mrs. T---- r, aged 32, of a delicate, constitution, the 8th of December complained of being very languid; she had a nausea, and loss of appetite, her spirits were much dejected and her pulse low and quick.

CASE VIII.

'Mrs. E----n, aged 35, complained to me the 6th of December of a quartan fever, attended with loss of appetite, and violent reachings so that her stomach would not bear the cort. Peruv. or any foits preparations; the faline draughts there-

' therefore in a state of effervescence, opi-

ates, cardiacs, preparation of lignum

'quassiæ, and other stomachic bitters

" were given, but without any good ef-

' fect; nor did the tincture of the yellow

gum diffolved with mucilage answer

here fo well as expected; I therefore

' ordered one tea-spoonful of the tincture

to be taken alone, when she found her-

· felf fick, fince which time the fickness

and naufea have been effectually re-

'moved, and the stomach now retains an

' infusion of the cort. angustur. without

" the least uneafiness."

CASE IX.

'Mrs. M----n, aged 28, very much 'afflicted with rheumatism, complained on the 20th of December, of pain in the 'stomach which was so violent that the 'neighbourhood was alarmed with her 'cries:

cries: I gave her one drachm of the

'tincture diffolved at first which abated

'the pain; and fome time after I gave

one drachm of the tincture alone, and

'it immediately carried it off; she has had

another return of the pain fince, at-

' tended with a greater degree of flatu-

· lency, when I gave a dose of the tinc-

ture, with as good fuccefs as before.'

CASE X.

'Miss S. O----m, aged 17, of a delicate constitution, complained the 6th of
December of a very acute gnawing pain
in her stomach, with sickness and at
times a difficulty of respiration. I first
ordered the tincture dissolved, which
was taken for four days successively, and
only afforded a temporary cessation of
pain, for about an hour, when it ge-

'nerally returned:-- I then defired one

drachm.

drachm or more of æther to be taken

every five hours, and that being con-

' tinued for three days, and not even

e giving so much relief as the former me-

dicine, I determined to give one drachm

of the tincture alone, which immediately

released my patient from her pain. The

' medicine has been continued every day

"fince."

CASE XI.

'Mrs. P----n, aged 40, very much afflicted with the gout. She had had pains in the extremities for some weeks past:

'--on the 20th of December I was sent for, when I found her almost distracted with pain in her stomach, during which time she could not feel those in the extremities which she before complained of: I gave her the tincture of the yellow gum dissolved; The first dose abated the pain for half an hour, when it returned 'I gave

I gave a fecond dose which released her

* for two hours and a half: I gave a third

' dose, which again gave ease but it was

only for half an hour: finding the last

'intermission of so short duration, and

'her respiration becoming very quick, I

' gave her two drachms of æther, and re-

' peated it three times in the space of an

' hour, without its affording any relief.

'I had every reason to expect I should

' have loft my patient, as her pulse and

' spirits began to sink very fast, and the

extremities were covered with a cold,

'clammy fweat; I then gave one dram

of the tincture alone, which instantane-

" ously removed the pain from her stomach,

' and it has not been felt there fince; only

'in the extremities as at first, and now

' gets better every day.

'The tincture was made by mixing equal parts of the pure gum and rectified fpirit. One drachm of this was the usual dose.'

Mr. Bowes the Surgeon of the Lady Penrhyn transport from Botany Bay, affured me, he had seen it produce very good effects in various instances of debility in the stomach and bowels, when given in doses of sisteen grains or a scruple.

The chief mate of the Lady Penrhyn, informed me, that in his voyage home, he had been very much troubled with a nausea and sickness of stomach: and it was attended regularly every morning after breakfast, with vomiting:—Having

in many instances witnessed the good effects of the yellow gum in stomach complaints, he was induced to take some of it himself: he did so, and the complaint immediately left him.

In Philips's Voyage to Botany Bay, its effects are thus spoken of;—'In the dysen'tery, the red gum* of the tree which
'principally abound on this coast, was
'found a very powerful remedy. The
'yellow gum has been found to possess
'the same property, but in an inferior
'degree. p. 59.

^{*} This is faid to be 'drawn from the tree by tap'ping, or taking out of the veins of the wood when dry.'

It appears to me, and I have on doubt from the specimen I have seen, it really is the gum rubrum astringens. I transmit a small portion to the society, who will be the better judge.

'We are informed by Dr. Blane, phyifician to St. Thomas's Hospital, that he
has found it remarkably efficacious in the
cure of old fluxes, and this not only in
a few instances, but in many obstinate
cases.' p. 294.

As the yellow gum, the subject of the present paper, must be in a great measure unknown to the generality of practitioners, it having been but very lately introduced into this kingdom, I have thought it necessary to produce before the society, as large a collection of facts respecting it, as I have been able to procure in the short space of time that it has come under my observation; and I have been more particular in the relation of its effects, as no account of its medicinal properties has yet been made public.


From


From what has been faid respecting its effects, I cannot enterain a doubt that it will be found a very ufeful acquisition to the medical practitioner; and in this opinion I am confirmed by the concurrent teftimony of every one of my acquaintance who has employed it. It is not to be expected, that I can yet have had an experience of its effects, fufficiently extenfive, to enable me to point out with confidence, all the diseases in which it is most likely to fucceed: I will for the prefent therefore content myfelf with observing, that independent of the complaints in which it is here related to have fucceeded, fuch as, naufea, ficknefs, vomiting, flatulency, heartburn, pains in the stomach, and all the other fymptoms of dyspepsia,-Diarrhœa, mild degrees of cholera, and dyfentery, pain in the bowels, spafms, in the stomach, in the muscles of the trunk,

210 ACOROIDES RESINIFERA, &c.

and in those of the extremities, the gour in the stomach, and violent pains in the extremities refembling the gout or rheumatifm, --- catarrhous affections, --- and in certain cases of amenorrhoea and fluor albus .-- Exclusive of these complaints I fay, in all cases where debility itself is the idiopathic complaint, where it is independent of, and unconnected with any real organic difeafe--- I should expect whether the affection be local or general, that the yellow gum will be found a very powerful and effectual restorative. In what other cases beside those already mentioned, it may be likely to answer, I will not take upon myfelf, at this time to fay; but from what has here been flated refpecting its general effects, every one will be able to form the opinion for himfelf.

January 1st, 1790.





CASES OF SEVERAL WOMEN

WHO HAD THE

SMALL-POX DURING PREGNANCY;

WITH AN

ACCOUNT OF THE MANNER

IN WHICH THE

CHILDREN APPEARED TO HAVE BEEN AFFECTED.

AS the most eminent physiologists are unsettled in their opinion respecting the operation of the small-pox on the sætus in utero, and as but a small number of cases have been published of women who have undergone that disease during pregnancy, I apprehended the relation of a few instances, which occurred under my own immediate observation, and likewise of some which were communicated to me, will not be unacceptable; and as nothing can be more essentially

P 3

ne

necessary for the elucidation of real circumstances, than a large collection of facts, I have subjoined a concise account of all those cases which have occurred in the course of my reading.

Cases of Children which are said to have been infected with the Small-Pox in Utero.

Mr. Wood, Surgeon to the General Hospital in Chatham Barracks, communicated the following.

CASE I.

"SEVERAL years fince, when the Effex militia were in Chatham Barracks, I was called to fee a woman who was dead of the fmall-pox: on my arrival I found the woman had been dead fomewhat above two hours:—the fmall-pox were

of the confluent kind, and they appeared to be about the turn. She was in the ninth month of her pregnancy, and as no doubt could be entertained of her death, I opened the abdomen and uterus, with the view of faving the child. The child however was dead; but it had numerous puffules all over the face, body, and extremities, which in my opinion were most evidently and undoubtedly variolous eruptions. The pusfules appeared of the same size, as they usually are about the fourth or fifth day."

Mr. Andrews, of Brompton, communicated the following letter from Mr. Robert Sargeant, of Plymouth.

CASE II.

"On the 6th day of December 1782, I inoculated Mrs. Lay, of Plymouth, for the small-pox, who was (unknown to me) in the seventh month of her pregnancy. She had the disease favourably, and was delivered of a boy on the sixth of January following, who had pustules dispersed all over his body. The pustules were very numerous, and exactly resembled variolous eruptions which were in an early stage of maturation; and they appeared to advance until his death, which happened two days after."

Mr. Sargeant concludes his letter by observing, "I have no more doubt that the eruptions were variolous than I have of my own existence,"

Mr.

Mr. Derham relates, that a woman with child being pretty well recovered from a mild fort of the fmall-pox, on the 3d of September took a purge, which worked fo violently, that she fell into faintings and convulfions. She was not delivered till the 8th of September. The child appeared to the midwife to have been dead five or fix days: its belly was burst, the bowels came out, and the whole body tended to putrefaction. The child was fo very full of the fmall-pox, that hardly a pin's head could be put between the blifters, which were very plump and full of matter, like the puftules of an adult, when the small-pox are at the height, only a little depressed in the middle.

Ph. Tr. 337. p. 165.

BARTHOLIN affirms, as an eye witness, that a poor woman, ill of the small-pox, was delivered of a child, whose tender body had as many pocks on it as the mothers, and who died soon after the birth, as the mother herself did, three days after of the disorder.

Van. Swieten, XV. p. 16.

A WOMAN, big with child, having herfelf long ago had the fmall-pox, very affiduously nursed a maid servant during the

the whole process of this difease. At the proper time she brought forth a healthy female child, in whose skin Dr. Watson afferted that he discovered evident marks of the fmall-pox, which she must have gone through in the womb: and the fame physician pronounced that this child would be free from future infection. After four years her brother was inoculated: and Dr. Watfon obtained permiffion of the parents to try the same experiment on the girl. The operation was performed on both children in the fame manner, and the pus used in both cases was taken from the fame patient. The event however was different: for the boy had the regular eruption and got well; but the girl's did not inflame or suppurate. On the tenth day from the infertion of the matter, she turned pale suddenly, was languid for two days, and afterwards

was very well. In the neighbourhood of the incision there appeared a pustule, like those pustules that we sometimes observe in persons, who, having had the disease, attend patients ill of the small-pox."

Ph. Tr. V. 46. p. 235.

MAURICEAU affirms, that he had heard his father and mother often fay, that he came into the world with five or fix pocks upon him: it feems a brother of his, fix years old, whom his mother anxiously attended day and night, during the small-pox, had died of it on the feventh day, and our author was born the next.

Van Swieten, XV. p. 17.

Dr. Mead fays, when a woman in the small-pox suffers abortion, the child most commonly comes into the world with the distemper upon it, but not always. When it does not, the disease generally breaks out a few days after delivery: in proof of which he mentions the following case.

"A lady of quality was, in the feventh month of her pregnancy, feized with fo malignant a fort of the confluent small-pox, that there was no appearance of any one favourable symptom. In this condition she was, on the eleventh day of the distemper, delivered of a son, who brought no marks of the infection into the world, and she died on the sourteenth day. But, in the morning of the fourth day following, the infant was seized with convulsions, the forerunners of the erup-

tion.

tion, which appeared the fame day, and he died in the evening."

"But in case there is no miscarriage, the child will be free from the disease during his whole life, unless he happens to be born before the pustules were come to maturity.

"The infant in the womb fometimes catches the diffemper, without the mother being affected, as I shall prove by this remarkable instance which I well remember."

"A CERTAIN woman, who had formerly had the small-pox and was now
near her reckoning, attended her husband
in the distemper. She went her full time,
and was delivered of a dead child. It
may be needless to observe, that she did
not catch it on this occasion, but the
dead body of the infant was a horrid
sight, being all covered with the pustules:

a manifest sign that it died of the disease before it was brought into the world."

Mead's Works, 8vo. 252. and 253-

MRS. FORD, who looked upon herfelf in the fixth month of her pregnancy, on the 5th of December was feized with the eruptive fever of the fmall-pox. On the eighth they appeared, proved of a mild kind, moderate in quantity, and she pasfed through the difease in great spirits. On the 31st of December she was delivered, that is, twenty-three days after the appearance of the eruptions. The body of the child was covered with an eruption, and feveral of the puftules were filled with matter. Dr. Hunter, Dr. Leake, Mr. John Hunter, Mr. Cruickshanks, and Mr. Falconer, all concurred

curred in opinion that the eruption on the child was the small-pox.

Ph. Tr. V. 70. p. 28.

MR. HUNTER having paid particular attention to this case, I shall subjoin some of his reflections upon it.

In the first place, he observes "there can be no doubt but the mother had the small-pox, and that it went through its regular stages."

"Secondly, the distance of time when she had the small-pox before delivery, joined with the stage of the disease in which the child was born, perfectly agrees with the possibility of the infection being caught from the mother.

"Thirdly, the external appearance of the puffules was perfectly that of the fmall-pox." Not fatisfied with these leading circumstances, and external appearances being
so much in favour of their being the
variolous eruption, Mr. Hunter observes,
"they were not an absolute proof of its
being the genuine small-pox"—he therefore proceeds to investigate "how far
all the circumstances correspond or are
similar to the true small-pox."

He observes, that in the present case we can have no positive information respecting this child having the sever which precedes the small-pox—or the progress and declension of the eruption, which in the small-pox is pretty regular, although both are presumable; but even these, he justly observes, are not absolute proofs of the small-pox.

After mentioning these uncertain signs, he states what he conceives to be the pure characteristic of the small-pox, which

which is—" the formation of a slough, or a part becoming dead by the variolous inflammation."

Applying this to the case under confideration, Mr. Hunter observes—" In the present case, besides the leading circumstances, mentioned in the case of the mother, corresponding with the appearances of the child, and the external appearances themselves, we have in the fullest sense the third and real, or principal character of the small-pox, viz. the slough in every pustule; from all which I think we may conclude, that the child had caught the small-pox in the womb; or at least, a disease, the effects of which were similar to no other known disease."

As Mr. Hunter, in opening the bodies of those who had either died of, or died while under the small-pox, had always examined carefully to see whether any internal cavity, such as the assophagus, trachea,

ritonæum, &c. had eruptions upon them or not, and never finding any in any of those cavities, he saw the most favourable opportunity of clearing up this point in the present case. He therefore very attentively examined most of the internal cavities of this child, "but observed nothing uncommon." In this respect likewise, therefore, the present case exactly agrees with the true small-pox.

DR. WRIGHT relates the case of a negro woman, about twenty-two years of age, and big with child. The eruptive sever was slight, the small-pox were sew, distinct, and large, and she went through the disease with very little trouble, till on the sourceenth day from the Q 2 eruption,

eruption, she was attacked with a fever, which lasted only a few hours. She was however taken in labour the same day, and delivered of a female child, with the small-pox on her whole body, head, and extremities. They were distinct and very large, such as they commonly appear on the eighth or ninth day in favourable cases. The infant died the third day after she was born.

Ph. Tr. V.

A WOMAN who had been inoculated, had a child born nine weeks after inoculation, at the full time, with diftinct marks of the difease, though the mother had very few eruptions.

Dimídale's Present Method of Inoculation, p. 22.

DR. BLAND relates, from the authority of a midwife on whom he can depend, that in July 1781, Mary Gatton, of Princes-street, Westminster, was attacked with the fmall-pox. She was then in the feventh month of her pregnancy. The difease proved to be of the confluent kind, and was attended with confiderable fever. Six days after the turn of the pock, or about eighteen from the first attack of the eruptive fever, she was taken in labour and delivered of a child which feemed to have been dead five or fix days. Its body was covered with confluent fmall-pox. The puftules were white and full of matter, and, from their fize, feemed nearly to have attained their maturity.

Medical Journal, V. 2. p. 205.

MR.

Mr. Roberts inoculated Mary Sticks, near the ninth month of her pregnancy, on the 14th of November 1783. On the 21st the eruptive fever commenced, and the small-pox, which was not very numerous, came out the third, on the 28th she fell into labour, and on the 29th was delivered of a dead child. The body of the child was covered with the small-pox, the bases of which were in a gangrenous state.

Medical Journal, V. 5. p. 400.

MR. JENNER inoculated "Jane Parker, aged 27, on the 25th of May 1785, being then in the eighth month of her pregnancy. On the 1st of June the eruptive fever commenced. The eruptions

tions (few in number) appeared on the third day. She recovered and went about her business as usual. On the 18th of July she felt symptoms that convinced me the child was dead, and on the 23d, she was delivered of a dead child, with about thirty large pustules on its body, the bases of which were in a gangrenous state."

Medical Journal, V. 7. p. 165.

MRS. EVE, then in the eighth month of her pregnancy, was feized with the small-pox, the pustules were distinct, yet uncommonly numerous. On the eleventh day they began to turn; and on the twenty-second day her labour took place, which, according to her reckoning, was a fortnight before the regular period.

Q4 The

The child at the time of its birth was covered with distinct pustules all over the body: they did not appear to be full of matter till three days after; at which time some pus was taken on a lancet, with which a child was on the 2d of December, inoculated on both arms.

The arms inflamed, and the 11th of December the child fickened, and was affected with all the fymptoms which usually precede the eruption. On the 12th the fickness and fever abated, the pustules of the distinct fort of small-pox made their appearance, and the child having regularly gone hrough the several stages of the distemper, was perfectly well in three weeks.

Mr. Lynn thinks it proper to observe that Mr. Findlay and Mr. Holladay, furgeons, were present both at the taking of the

the matter and at the subsequent inoculation of the child.

Singular Case of a lady, by W. Lynn,

Cases in which it appears the Children were not infected with the Small-Pox in Utero.

CASE I.

MRS. SQUIRES, of Northfleet, in the last month of her pregnancy in the year 1780, was on the Thursday or Friday taken with fever and its usual attendants: on the Saturday she was delivered. About two hours after delivery the small-pox appeared;—was very full of the coherent kind. She died on the Friday.

The

The child died the Tuesday week following, having lived nine days: it died unexpectedly. How long it was ill, or in what manner it was affected, I was not able to learn; all the perfons, however, who were prefent, agree that there was not the least appearance of any eruption: it is not impossible, however, but it might have died in one of those fits which frequently precede the eruption of the fmall-pox.

CASE II.

MRS. CLIFTON, of the parish of Northfleet, fometime in the year 1781, was feized with a very mild fort of the fmall-pox, in the feventh month of her pregnancy. She was delivered at the ufual time, and the child was very heal-

thy, it had a few fmall fpots on it, but the midwife, who attended, faid they had not the least resemblance to the smallpox.

This child I inoculated in May 1786; every stage of the disease was distinctly marked. It had about twenty pustules. One or two children inoculated with matter from his arm, was infected as usual.

CASE III.

MRS. LEE, of the parish of Northsleet, in the eighth month of her pregnancy, was in July 1780 attacked with the small-pox: she had the eruption extremely full, and nearly as bad as I ever remember to have seen; she however recovered, but it accelerated her delivery about a month. There was not the least appearance

ance of the fmall-pox or any other eruption on the child.

This girl I inoculated in November 1787; she had about twenty eruptions, but being of a delicate constitution, and having lived too low, they did not suppurate; the arm however had quite the usual appearance.

CASE IV.

I am informed by Mr. Thompson of Rochester, that he attended a lady in the distinct small-pox, who was about five months advanced in her pregnancy. The child was inoculated some time after delivery, and had the small pox*.

A LADY

* It may not be improper to make mention of the following fact. Mrs. Colyer, of Southfleet, had the measses just one week before she was delivered of a daughter.

A LADY of quality, whom Boerhaave had attended with good fuccess, in a very bad and confluent small-pox, and, in the fixth month of her pregnancy, was delivered when her time was up, of a healthy boy, on whom not the least trace of the disorder could be found.

Van Swieten, Vol. XV. p. 17.

A woman was taken ill of the smallpox, in the fourth month of her preg-

daughter. This infant had no appearance of the difease when born, and it was generally expected she never would have it; but some years after the measles were very frequent, and she, among many others, contracted the disease. 238 SMALL-POX DURING PREGNANCY.

nancy, from which she apparently narrowly escaped, and, when her time was out, was delivered of a healthy and pretty stout boy, on which there is no mention made of any eruptions, or marks of them having appeared.

Van Swieten, Vol. XV. p. 212.

"A woman was delivered of a male child at the ordinary time, herfelf as well as the infant being in good health, not-withstanding that, in the fifth month of her pregnancy, she had the small-pox in a severe manner, of which disease, however, there did not appear on the body of the child, any mark which could testify,

tify, that he had been infected in the womb."

Mauriceau's Obser. 576, or Medic. Tr. Vol. II. p. 317.

SIR G. BAKER relates, that—" Two pregnant women having been inoculated, had the small-pox in a very favourable manner, and afterwards brought forth their children perfectly healthy at the usual time. Both these children, when they had attained the age of about three years, were inoculated with effect, and had a moderate eruption."

Medical Transactions, Vol. II. p. 314.

SIR G. BAKER mentions a case which fell under the observation of Dr. Clarke of Epsom. "A woman, towards the end of her pregnancy, had the small pox, from which she narrowly escaped. Five weeks after the criss, she was delivered of a healthy semale child, who having numerous marks on her skin, was judged, by all who saw her, to have undergone the same distemper before her birth. However, at the end of twelve months, she had the small-pox in a very severe manner. Both the mother and child were lately living at Epsom.

Mr. Hunter's Paper, Phil. Tr.

[&]quot; Dr. Hunter thought the eruption fo like the fmall-pox, that he could hardly doubt;

SMALL-POX DURING PREGNANCY, 241

doubt; but faid that, in all other cases of the same kind, that he had met with, the child in utero had escaped the infection."

Mr. Hunter's Account, Ph. Tr. Vol. LXX.

"The infection from an infected mother is conceivable and * common enough"—
yet no particular case is brought forward in support of this opinion. In a note, however, he, says *" yet this is not constantly the case—an ingenious anatomist lately assured me, he opened the body of a woman, far advanced in her pregnancy, who died of the small-pox, without imparting the least visible infection to her fruit."

R

Kirkpatrick. p. 21.

DR.

DR. DIMSDALE has fince his first publication, seen instances in which two pregnant women were inoculated, and each had a plentiful eruption of the small-pox: three or four years afterwards he inoculated the children, and both had a tolerable number of pustules.

Dimídales's Tracts on Inoculation, or Med. Journal, vol. II. page 157.

MR. ROBERTS relates that Eliz. Boon, in the eighth month of her pregnancy, was inoculated on the 15th of November, 1784. On the 20th the eruption appeared, and the fever did not abate. On the

SMALL-POX DURING PREGNANCY. 243

the 27th her pains came on, and she was in a few hours delivered of a living child. There was not the least trace of eruptions on any part of the body of the child, which died in about ten days, with a complaint in its bowels.

Medical Journal, Vol. V. page 400.

MARY JEFFRY, in the eighth month of her pregnancy, was inoculated on the fame day with Eliz. Boon; she passed through all the stages of the disease, with as little disturbance as any person I ever saw: and, three weeks afterwards, was delivered of a living child, without any appearance of the disease upon it.

The fame.

MR. JENNER relates that Mary Ellis, aged 42, in the ninth month of her pregnancy, was inoculated May 25th, 1785. On the 1st of June the eruptive fever came on, together with pains, refembling those of labour. She had few eruptions, and did well. On the 10th of June she fell down stairs: this accident brought on labour, and she was delivered of a dead child, which had no appearance of eruption on any part of its body.

(It should seem that this child might have died before it could have received the infection, or at least before the eruptions could have made their appearance.)

Medical Journal, Vol. VII. page 165.

314

REBECCA GILL, in the ninth month of pregnancy, was inoculated June 6th. On the 13th the eruptive fever commenced, and on the 16th the eruption appeared. On the 18th fine was delivered of a living child, without any appearance of difease upon it.

The fame.

M. Twining, aged 38, was inoculated July ift. in the fifth month of her pregnancy; she had the disease favourably, was delivered of a living child, at the end of the ninth month, without any appearance of disease upon it.

The fame,

THAT

THAT the animal economy should not observe precisely the same law, under the same circumstances, has excited the surprize of many attentive observers: much might be added to what has already been written on this interesting subject, at present, however, I shall content myself with stating a few circumstances that occurred under my own observation, which, although they do not by any means entirely clear up the difficulty, yet I am of opinion, may affist in explaining why a woman, in the small-pox, so seldom communicates the infection to the sectus in utero.

Some time fince, I had occasion frequently to observe, that very young children had been repeatedly inoculated, and

for feveral weeks constantly exposed to the worst kind of natural small-pox, without any effect. Soon after, the measles became unufually rife, of a putrid nature, and much more contagious than I ever observed them before or fince: here again I attended in feveral families, where the young infants (particularly when under two months) were the only part of the family that escaped the disease, although exposed, a confiderable time to the infectious air, and lying all the night close to other children passing through every stage of the complaint, and, confequently, perpetually inhaling into their lungs the very essence of infection; nay, I have been informed of more than one instance, where, in addition, the mother had the difease, and the child, (although constantly in her arms, breathing the air from her lungs reeking with putrid particles, R 4

ticles, and fucking the milk, impregnated ftrongly, as we should think, with the disease,) has for some months withstood the infection!

The perpetual repetition of what I have just related, very much surprised me, and the fubject of this paper being about that time much in my mind, I was ftruck with the fimilarity of the circumstances, and concluded, that nature, for the best and wifest purposes, had ordained, that very young infants should be so extremely unsusceptible of these diseases, which occafion fuch havock among those who are older, even when they feem to have the advantage on their fide of health, ftrength and a vigorous constitution. To me I acknowledge, the appearances in favour of fuch an idea are very ftrong; but wherther this is really the cafe, and whether others have observed the same general exemption





SMALL-POX DURING PREGNANCY. 249

emption of very young infants, future obfervation may determine; if, however, it
fhould generally be found to be fo, it
may, upon the fame principle (that is, the
younger, the weaker the infant is, the
lefs of life it possesses, the lefs susceptibility it has also for these complaints) be explained, why the fœtus in utero so seldom
is affected with the small-pox.

Nov. 9th, 1792.



AN ACCOUNT

OF SOME

ANOMALOUS APPEARANCES

CONSEQUENT TO

THE INOCULATION OF THE SMALL-POX.

CASE I.

Miss Cruden and Miss Henrietta Cruden were inoculated on the 19th of May 1787, with fresh matter from some children who were faid by a furgeon of this place to have paffed through the diforder in the usual manner.

2d. day .-- The incisions were somewhat inflamed.

4th .-- The inflammation increased -- it was more confiderable on the arm of the eldest, and from that circumstance I ventured to fay that she would pass through 254 INOCULATION OF SMALL-POX.

complaint mildly. It is her cafe only that I shall now relate.

5th.—Was taken ill, and appeared as children beginning to ficken usually do: the arm had that kind of appearance it commonly has, when the patient first begins to complain.

6th.—Had a very reftless, feverish night—but grew much better when taken out into the air.

7th.—Paffed an easier night than the last, though but a very indifferent one. The incision on the arm had about one large drop of matter upon it, which was accidentally rubbed off as I was preparing to take some on the points of my lancets. There were two or three spots out, which appeared to the friends to be variolous eruptions; but they never suppurated.

8th.—She appeared quite well—the arm scabbed over—and I did not hesitate to say, she was perfectly secure from any future inconvenience from the small-pox.

In delivering this opinion, I thought myfelf warranted not only from my own experience, (never having been able to communicate the fmall pox to any patient whose arms had inflamed, and who had even a much less degree of fever,) but likewise from the observation of Baron Dimfdale, who has related feveral cases where the disease happened very fuddenly after the infection, and where no eruptions have appeared, or if any have, they have not looked like true pocks, nor maturated like them. He fays, " I have " feen fome cases wherein the disease has "happened fo fuddenly after infection, that,

256 INOCULATION OF SMALL-FOX.

"that the whole affair has been terminat"ed, purges taken, and the patient re"turned home perfectly well in a week's
"time, before others inoculated at the fame
"time, from the fame patient, and under
"the fame circumftances, have begun to
"complain." P. 47. "No eruption
"appears at the time it may be expected,
"but the arm gets well very foon, and
"the difeafe is at an end. There have
"however been fome examples where a
"few eruptions have appeared, and prob"ably in confequence of the inocula"tion; yet the puffules have not looked
"like the true pocks, nor maturated like

" them, nor lasted longer than three days,

" about which they for the most part

" died away." P. 49. " When fub-

" jects of this fort first occurred in my

" practice, I was in doubt whether they

" were quite fecure from any future at-

tacks

INOCULATION OF SMALL-POX. 257

- " tacks of the diftemper; and in order to
- " try whether they were fo or not, I
- " inoculated them a fecond time, and
- " caused them to affociate with persons in
- " every stage of the disease, and to try
- " all other means of catching the infec-
- " tion; and this method has been prac-
- " tised with the generality of such patients
- " ever fince; yet without a fingle instance
- " of its producing any disorder; so that I
- " now make no fcruple of pronouncing
- " them perfectly safe."

Having mentioned these circumstances I now proceed to relate the sequel of the case.

I was so thoroughly satisfied that this young lady had the disease, that I did not inoculate her again, till repeatedly urged to it by some of the family—but to satisfy them, I inoculated her again, on

S

258 INOCULATION OF SMALL-POX.

the 2d of June, 14 days from the time of the first inoculation, when the incisions were quite well. She was now inoculated from a lad under the eruptive fever.

2d day after the second inoculation—
the incisions were somewhat inflamed,
and had the same appearance as after the
first inoculation. The inflammation encreased very little for eight or ten days.

17th.—She became fick and feverish, and appeared to be affected in exactly the same way as with the preceding inoculation.

19th or 20th.—Very full of a rash and a few small-pox among them, but she was as well as those usually are, who pass through the disease mildly.

The rash gradually died away in two or three days, and there were 72 pustules which maturated properly, and turned on the feventh day:—they were most evidently variolous.*

The youngest fister passed through the complaint from the first inoculation in the same slight manner without any eruptions succeeding the fever—she was therefore inoculated a second time, but without effect: and has since been repeatedly exposed among those who have had the small-pox without the least inconvenience.

Several inflances are recorded of anomalous appearances attending the inoculation for the fmall-pox:—The cafe just re-

* On Account of the peculiarity of this case, and to prevent any dispute about it, I was desirous that it might be seen by other medical gentlemen,—a physician of London who was at that time visiting me, accordingly saw her, and immediately pronounced it to be the small-pox; indeed it was so evident there was no possibility of being mistaken.

lated

lated refembles none that I have met with fo much as that of the Duchefs of Boufflers, who was univerfally believed to have had the difease twice, once by inoculation, and again by infection from the natural fmall-pox---indeed Mr. Gatti the celebrated inoculator at Paris repeatedly affured the Duchess that the small-pox had taken effect, and that she had nothing further to fear from that difeafe .-- And it is natural to conclude that he was particularly attentive to the appearances of the arm in a patient of fuch rank and confequence :-- But notwithstanding, it appears to me, that the difease of my patient was more distinctly marked than the disease of M. Gatti's patient---for it should feem that although the arms of both fuppurated very well, yet that the fymptoms of fever were very flight and continued only a few hours in the Duchefs---whereas the

fever

fever was pretty sharp nearly three days on my patient, and during that time she experienced the fame relief that variolous patients always do, on exposure to the air.

CASES II. III. and IV.

The three children of Mr. Colyer of Dundale, one of a year and half, another of three years, and the other of four years old, were on the tenth of February, 1790, inoculated by me with matter from a woman, on the fifteenth day after the eruption of the natural fmall-pox, and who was extremely full of the diffinct fort.

The incisions on the arms inflamed properly, and on the feventh or eighth day they began to have the common febrile fymptoms in a moderate degree-

S 3 .

fatisfied

fatisfied that they bad the difease effectually and that they would get through it safely, I did not as they lived at some distance in the country, see them any more, I was informed, however, that the eldest and the youngest had a few eruptions, and the other a considerable number, which those who were about the children said had every appearance of true variolous pustules.

About one month from the time of the inoculation, the eldest of the children became very severish, and after a few days had an eruption of pustules, which I saw the seventh day of the eruption, and found to be, beyond the possibility of a doubt, the small-pox—the child was very full of the distinct kind, but the disease terminated savourably.

Eight days from the attack of the eldest, one of the others became ill, and had 1NOCULATION OF SMALL-POX. 263 had the small-pox also, but in a milder degree.

And eight days from the attack of the fecond, the third was affected in the fame manner—it had not fo many as either of the others, but they were most evidently the true small-pox.

The mother informed me, that some time after the eldest had recovered from the inoculation, he met a child very sull of the small-pox, from whom she supposes, as indeed is most probable, the second disease was caught.

That the matter with which these children were inoculated was really the true variolous matter, will not admit of the smallest doubt, for independent of the improbability of my mistaking a very full and large species of the small-pox, which

S 4

paffed

passed through every stage in the most distinct and regular manner, for any other eruption,—it was taken from a woman travelling through the country, but who became so very ill as to be unable to continue her journey, and from this individual (for there was no one beside herself that I could learn, had it) the small-pox was, both by natural and artificial infection, propagated more extensively, than I ever recollect to have known on any former occasion.

That the inflammation of the arms made the same progress, and had the appearance inoculated arms usually have, is very certain—but whether it was really the variolous inflammation, I am unable to determine, as I did not inoculate any one from them, a circumstance I should by no means have omitted, if I had entertained the least doubt of the fact.

INOCULATION OF SMALL-POX. 265

The eruptive fever made its appearance at the usual time, the seventh and eighth days; it continued two or three days, and then the eruptions made their appearance; what were the precise appearances of those eruptions, and whether they were really variolous, I cannot determine, as I did not see them, or cause any one to be inoculated from them.

About the latter end of September all these children caught the chicken-pox; (Varicella of Dr. Cullen;) after a slight sever of two days, watery eruptions made their appearance; these continued about two days, never more than three, then scabbed over, and soon became well.

CASE V.

J. Wallis, of the parish of South-sleet, three years and an half old, was inoculated in March 1790—arm instanced, and had the same appearance as many other children that were inoculated at the same time. He sickened rather earlier than the other children; the sever abated on the ninth day; and three or four pustules made their appearance, which were considered by every one as exactly like the small-pox. I was informed that the arm looked much instanced, and that it contained a quantity of matter, as it stained the linen very much.

Exactly feven weeks after inoculation, the natural fmall-pox appeared—I faw the child on the feventh day of the eruption, at which time its face was extremely full of a very fine and distinct fort.

CASE VI.

Mary Miller, thirteen years old, was inoculated at the fame time—the arm rofe very well, but was more inflamed, and contained even a larger quantity of matter than the arm of the child just mentioned; she was not observed to be at all ill, or to have any eruptions.

Seven weeks from the inoculation she was seized with a fever, and in two or three days a very fine fort of small-pox came out upon her, which I saw fully maturated on the seventh day.

The arm must have been very much inflamed with the first infection, for when I saw her eight weeks afterwards, a very large

268 INOCULATION OF SMALL-POX.

large fcab, equal in fize to a shilling, and an eighth of an inch thick, remained upon it, notwithstanding the small-pox had attained their heighth.

CASE VII.

Elizabeth Hart, two years old, was inoculated at the fame time the other children were,—the arm inflamed very well
and had matter in it, she began to sicken
on the seventh day, continued ill two
days, then grew better, and as she grew
better, several eruptions came out, which
were taken to be the small-pox:—feven
weeks afterwards, however, she was
taken with the natural small-pox, and I
saw her when they were at the heighth,

The children which were the subjects of the last three cases were, with a great many more belonging to the parish of South-sleet, inoculated at the same time. They were inoculated indiscriminately with the rest, some of whom had the small-pox to such a degree as to leave no room to doubt the fact.—The natural small-pox has since been much, and in a great degree, in the neighbourhood, so that almost all the inoculated children were constantly exposed to the infection, and must inevitably have caught it, if they had not already passed through the disease.

It is clear in the cases just related, that a disease of some kind was propagated by inoculation—the incisions inflamed as they usually do in the real small-pox—the sever commenced at the most common period—continued the same length of time—and terminated, (except in the first case) in the eruption

eruption of puflules, but few of these pustules indeed, as I understood, have maturated completely, but every one knows that this is frequently the case in the real small-pox when the eruptive symptoms have been moderate.

Such was the real state of these patients -and every one is at liberty to draw fuch conclusions from them, as he may think they will admit of. I will not hazard an opinion upon their cases-but I will with great diffidence venture to ask---whether these anomalous cases may not be in some measure explained in this manner?-That the first diseases were not the true finall-pox, will I imagine be univerfally allowed, as all the patients had it some time after in a manner fo decifive as not to leave the least room for doubt: and I do not believe there ever was a well authenticated inftance of the fmall-pox occurring twice

twice in the fame perfon—the refemblance however between the two difeases is so remarkably striking, that it should seem to point out there was some very intimate connection between them:—so very close indeed do they appear to be connected, that I am disposed to consider the first as arising from a certain degree of variolous infection, but which infection was not sufficiently powerful to propagate the disease fully and completely.

This anomalous complaint then appears to depend upon a certain degree of feebleness or impotency in the infecting matter, which may perhaps be thus accounted for.

So long as the variolous matter continues unaltered and possesses its common properties, it is capable of producing the small-pox, when applied to a body that has not previously had the disease—but

every one knows, that when variolous matter has been kept a length of time, particularly if it has not been thoroughly dried, and the air properly excluded from it, it entirely lofes its property of propagating the difeafe :-- the lofs of this property as I take it, is owing to the spontaneous fermentation which the matter undergoes-if it proceed to a particular degree, its nature is fo entirely altered, that it either does not produce any effect whatever, or elfe a fimple inflammation on the part to which it is applied: but it appears to me, that when the matter is just beginning to change its quality, and before it has made any material progrefs, that it is then capable of producing an effect, not only upon the part to which it is applied, but upon the constitution at large:-this effect will not be exactly the fame as that produced by the pure matter, because

its nature is in some measure altered, but it will still resemble it in a certain degree, and the refemblance will be, in proportion as the matter partakes more or less of its original properties :---hence it may be conceived that the arm should inflame at the ufual time, and have the ufual appearances -that it should be absorbed, and produce its effect on the habit at the common period—that the fever should continue the usual length of time, and terminate in an eruption of the skin; but that this eruption does not partake fo perfectly of the variolous property, but the. conflitution will undergo another and more perfect change, upon the application of a more perfect and powerful caufe.

It still remains to shew how this idea may be applied to the cases under our consideration.

With

274 INOCULATION OF SMALL-POX.

With respect to the cases of the three children related in Cases II. III. and IV. I very well remember inoculating them with matter taken from the only remaining pustule on the body of a woman, on the fifteenth day of eruption, when she appeared perfectly recovered, and all the other pustules were dried away.—Under these circumstances it is natural to conclude, that this matter was somewhat altered in its properties, and consequently liable to produce an irregular disease.

As to the others I could not obtain fufficiently correct information from whence the matter was procured with which they were inoculated.—I will therefore only observe that it is a very frequent practice, particularly when many are to be inoculated, and in the country: to collect a quantity quantity of the matter upon lint, to inclose it in a vial, and to inoculate from this as occasion may require:—in a certain time the matter commences its fermentation—and if any is used at the precise period I have hinted at, the disease in question may then be produced.

It may perhaps be objected to this, that variolous matter with which people are inoculated must be so frequently in a state of fermentation, that the disease about which we have been treating, must, if it depends upon such circumstance, have been much more general than we in reality have reason to believe it has been.—To this I answer it is at one precise period, and then only, that I consider the matter as being able to produce such effect, and that it is probable

T 2

ie



The following case has occurred since the former were written;——as such do not, I believe, by any means frequently happen, and as it is an additional proof of the necessity of attending to the advice just intimated, it may not perhaps be improper to relate it in this place.

CASE VIII.

Elizabeth Brazier, three years old, was inoculated by the same person who inoculated Wallis, Miller, &c. and almost at the same time.

Her arm rose very well, and the sever came on at the usual time, after which T 3 about

278 INOCULATION OF SMALL-POX.

about thirty puffules made their appearance-they continued out fix or feven days.

Her parents afterwards informed me, that in the month of May she caught the natural small-pox from some of the neighbours, and that she was as full as she possibly could be.

CASE IX.

Mrs. Childmaid's child, 14 months old, was inoculated on the twenty-first of September, from a boy extremely full of the confluent small-pox, on the tenth day of the disease. The child's arm instanced considerably, and had exactly the same appear-

appearance as its fifter's, who was inoculated at the fame time, from the fame boy, and who fickened on the ninth day. This infant however, notwithstanding the three incifions, inflamed to the extent at least of a filver three-pence, and suppurated equally as much as those of its fifter; had no eruptions, nor was any feverishness perceived.

From the general event of my own practice, as well as the authority of Baron Dimídale and others, more particularly explained in the first case related in this Memoir, I should have concluded this child was perfectly secure from any suture infection; but the event of that case determined me to inoculate him again; this was accordingly done on the fifth of October with fresh matter from the brother of the boy, I before inoculated him

T 4

from,

280 INOCULATION OF SMALL-POX.

from, on the tenth day of a very full and distinct fort.

I faw him on the eleventh of October—the four incisions were very much inflamed, each to the extent of my thumb nail:—in the afternoon the child was perceived to be ill—he became feverish and passed a very restless night.


12th.—continued in the same state and passed a very restless night.


13th—the child was much better: a few small eruptions perceivable. The incisions scabbed over, but considerable quantity of matter underneath.

The eruptions to the amount of about thirty or forty gradually increased in fize, and on the twentieth began to be incrusted over:—they were beyond the possibility of a doubt, the true small-pox.

INOCULATION OF SMALL-POX. 281

The last scab from the first inoculation was picked off, at the time the eruptions turned, that is one month after the matter was inserted





RUPTURE OF THE UTERUS,

TERMINATING FAVOURABLY.

Ruptures of the uterus fo very generally terminate in death, that I believe, even at the present day, there are many who do not conceive an instance ever occurred that terminated in recovery, that such cases however have really happened, cannot surely be doubted by those who have seen Dr. Douglas's account of Mrs. Manning's case, and Dr. Hamilton's case in his outlines of Midwisery. Perhaps to these may be added the case Dr. Douglas mentions from Heister, and another from Peu;

Peu; but besides these I do not believe there are on record any instances well authenticated, that terminated favourably. As these cases therefore are so very rare and uncommon, I am satisfied the Society will with pleasure receive an account of one which terminated in the most favourable manner. It occurred under the observation of a very particular friend of mine, Dr. Beugo, of Rochester, who was so good as to transmit it to me, and I shall beg leave without further presace to lay it before the Society.

The CASE of MRS. WILLIAMS.

Mr. Stanton's account.

April 29th. 1791. Was defired to vifit Mrs. Williams who was of a relaxed habit bit of body, about twenty-eight years of age, and in the feventh month of her pregnancy.

Nothing material had occurred during the former part of her pregnancy, but a day or two previous to my feeing her, a very profuse hæmorrhage had taken place, and she had slight pains in the region of the uterus.

30th. The pain very materially encreased, the hæmorrhage had been very inconsiderable. A glyster was thrown up, which produced a sufficient evacuation, and a few drops of tr. opij were given in a mixture of nitre and pulv. tragac. c. the pain continued very violent, and towards evening began to bear down.

Upon examination I could not discover the os internum the least dilated.

May

May 1st. On examining at one o'clock in the morning, I found the membranes ruptured, and the os internum fo much dilated, that I clearly discovered the prefentation of the shoulder, the hand and arm being fituated behind the child: The patient appearing much exhaufted, and her attendants extremely anxious about her fafety, I folicited the affiftance of Dr. Beugo; but before his arrival, I endeavoured (during an interval of pain) to bring the arm forward, in order to profecute the turn with the greater facility; which I accomplished much fooner and with greater fuccess than I expected. The fœtus was highly putrid, and from appearance, must have been sometime dead.

Waiting in vain, for a pain to affift in extracting the placenta, I was forced to introduce my hand into the uterus (as

the funis was perfectly rotten) and withdrew the greater part of it. On the fecond attempt, to bring away the remainder, I discovered a very alarming laceration through the posterior and inferior part of the uterus. Dr. Beugo now entering the room and examining, expressed his surprise, feeling distinctly the inteftines and their convolutions.

May 2nd. The patient much better than I expected, notwithstanding severe pain about the uterus and abdomen, which I was pleased to find alleviated by an enema of milk, soft sugar, and oil, she afterwards took a mixture of nitre and opium.

The third day after delivery, the pain great, the discharge highly tinctured with blood.

On the fourth day, the pain very little, the discharge trisling, repeated the medicine as before. The fifth day, entirely free from pain. From that time altered her plan of regimen, when she every day recovered her strength, and at the end of three weeks pursued her usual domestic employment.

Dr. Beugo's Account.

As foon as I introduced my fingers as far as the lower part of the facrum, I met with a large clot of blood, as big as an ordinary egg, which I found, upon the re-introduction of my hand, had lain opposite to an opening, over which hung a loose jagged flap; and behind it I met with several convolutions of intestine, which I took between my fingers and thumb, to be ascertained of what they were; in this manner I traced at least three



must have taken place, or at any subsequent period did she appear to sustain any material inconvenience from the accident. I was, from one circumstance or another always prevented examining the state of the discharge, but I was repeatedly informed, that it was in proper quantity, that it had the usual appearance, and that no matter was at any time to be perceived. She was ordered a low cooling diet, and such medicines as were calculated to avoid general inflammation.

She has fince had another child at the full time without any particular disturbance, trouble or uneafiness, perceptible from the circumstances of the rupture. She thinks the whole process of labour and recovery, with this last child, was in all respects like that with the first child.

She

She always before was subject to a confiderable degree of fluor albus, and has been with no remarkable degree of difference still subject to the same. Sore o adr

Case of an unusually large Abcess, seated between the Peritonœum and Abdominal Muscles, from which the matter appeared to be discharged, sometimes by the external Opening, and at other times by Expectoration.

On the 16th. of August 1784. I was defired to visit Mary Galloway, a married woman, aged thirty-fix years.

Her chief complaint was a prolapfus uteri, which she first perceived on recovering from a very quick labor in the year 1772, from which time it had gradually increased, and was now the largest and most complete I ever saw.

I was informed that the day preceding my visit, she had been attacked with a slight shivering, succeeded by severe pain U 4 and foreness over the whole abdomen; the pain however soon abated, and by the time I saw her had entirely ceased.

As the uterus had been displaced so long, and was swelled so considerably, I prepared for its reduction by repeated gentle aperients and frequent somentations. After using these means a few days, I reduced the uterus, though not without considerable difficulty, and applied a pessary with a stem, secured (as I thought) very properly, with compresses and bandages, but it was equally inessectual.

In a short time the abdomen again became painful and swelled considerably; and the prolapsus increased in proportion. After using somentations, cataplasms, &c. during sour or sive days, a sluctuation was evidently perceptible; a small vesication appeared

peared on the navel, and the next day there was an immoderate discharge of fætid, acrid matter, from a fmall opening in the umbilicus, just large enough to admit the head of a probe. This continued about twelve hours, in which time the quantity of matter evacuated amounted, as nearly as I could guess, to ten or twelve pints. I faw her half an hour after it had burst, and on introducing my probe, as she lay on her back, I paffed it in a perpendicular direction quite to the point, and I likewife was able to pass it under the integuments, and as I thought abdominal muscles, in an oblique direction towards the anterior part of the left crifta Ilii.

Her pulse which beat from 130 to 140 strokes in a minute, was irregular and extremely feeble: her tongue was covered with a thin, dry, brownish fordes; her teeth

teeth were free from moisture, and white like a dead bone; her flesh was greatly emaciated and her whole countenance truly hippocratic.

I observed above that on introducing the probe, it passed immediately and very readily down towards the spine; next morning when between ten and twelve pints were discharged, I found it impossible pass the probe in the same perpendicular to direction, though it went very readily four or five inches towards the left ilium; so that, without exerting a greater degree of force, or examining more minutely, than we thought prudent, we could not determine whether the disease was or was not seated in the cavity of the abdomen.

Notwithstanding the reduced state my patient was in, and the little probability there seemed to be of her recovery, I did not hesitate to advise her to have the opening enlarged, with a view, not only of allowing a free exit to the matter, but likewise to give us an opportunity of ascertaining the nature and seat of the disease, and in consequence, determining what might be proper to be pursued in future: but all the arguments I employed were of no avail, as she obstinately persisted in refusing to permit the use of the scalpel. She was also equally averse to the application of a caustic or seton.

I therefore advised her to be kept as clean as her situation would allow, and the room to be properly ventilated; at the same time recommending such a posture as would facilitate the discharge of the matter; and directing an assistant to press in the course of the sinuses several times in the day.

For some time the patient's stomach had been so irritable, as not to retain the bark in any form, but now she was able to take it together with an anodyne at night. The use of these medicines was sollowed by more rest at night, an abatement of the quickness of the pulse, and some little inclination for nourishment.

It gave me great pleasure to perceive the advantage we gained from this mode of treatment, notwithstanding the immoderate quantity of matter discharged during the first week, after which time the quantity of it daily lessened, the sever abated, her strength, spirits, and appetite, increased; and on the twenty-first day, from the time the abcess burst, the wound was healed.

It was a confiderable time before she compleatly recovered her health, but several

feveral months are now elapfed, and she has had no return of her complaint.

During my attendance, I observed a circumstance which surprized me not a little; it was this: at the time I first faw her, she was troubled with a short cough, which was at first dry, but on the third day after the abcess burst, the matter from the opening almost ceased to flow, and the expectorated a vaft quantity of what appeared to me to be pus, mixed with frothy mucus, equal in measure as was fupposed, to the discharge which ought to have been evacuated from the wound in the fame time. This expectoration, the first time, continued twenty four hours, and it afterwards returned feveral times, lafting from fix to eighteen hours each time: it would then nearly ceafe, and the matter would foon after run as freely as before from the wound. This expectoration of pus alternating with the discharge from the opening, continued till the wound almost healed, and then sinally stopped. The two discharges never occurred, except in a very trivial degree, at the same time.

The circumstances of this case render it very probable, that the tumor was not encyfted, but that it was feated between the peritonœum and abdominal muscles. Supposing this to have been the case, it may feem wonderful, that the discharge should not have made its way into the cavity of the abdomen, rather than by the umbilicus: however, when we recollect that the external lamina, or what may be more properly called the cellular fubstance, of the peritonœum, is in some fubjects a very thick and firm membrane, and that the integuments are much thinner at the umbilicus, than at any other part

part of the abdomen, it will in a great measure relieve us from this difficulty.

About fix months after the date of my former account, the patient began to be affected with fymptoms of pulmonary confumption; and in the latter end of November 1786, when I was again defired to fee her, I found her in the last stage of that disease.

She informed me, that she had not had either pain or swelling in the abdomen since I last saw her; and that the prolapsus utery had occasioned scarcely any inconvenience. On examining the abdomen, which on account of her emaciated state, I was enabled to do very accurately, there appeared for the space of

two inches round the navel, to be a complete opening through the abdominal muscles down to the peritonœum; but the integuments were very sound, and there had never been any tendency to a protrusion of the intestines.

In a few days she died. I lamented I could not ascertain the precise state of the parts that had been so peculiarly affected; but an unlucky concurrence of circumstances prevented my opening the body.

Account of an extraordinary disorder in which the patient after suffering amputation of the thigh for a carious ulcer on the leg, was at different times attacked with the same painful sensations, and which as she imagined occupied exactly the same place as before the limb was removed.

Mrs. Evans, aged 40, corpulent and of a plethoric habit, was thirteen years fince attacked with an inflammation on her left instep, which at first was of small extent, but in a short time it increased considerably. The inflammation spread round the ancle and up to the knee, ulceration foon X

took

took place and the tibia became carious nearly throughout. It was from the beginning attended with excruciating torture, notwithstanding every remedy was made use of which the skill and experience of an eminent Surgeon could fuggeft, -bleedings both topical and general frequently repeated, emollient and anodyne fomentations and cataplasms, with the free use of opium internally, alleviated the pain, while cauterifing, perforating, and rasping the bone, procured several exfoliations.-In this manner did they for feveral months procrastinate the unhappy hour when she was to suffer amputation; but the flame broke out with redoubled violence, occasioning fever with a long lift of dreadful fymptoms that was nearly putting an end to her miferable existence, and in this extremity, that operation was recommended above the knee, as the only probable means of faving her life.

To this operation she most willingly fubmitted, naturally concluding it would either remove her agonizing complaint or put a period to her existence; but even in this expectation, the unhappy woman was wretchedly mistaken, for in a few days after her leg was removed, she was attacked with her old diforder equally excruciating and distressing as before, and in ber imagination occupying exactly the same place, that is, all the space between the ancle and the knee! in this state she continued three or four days, it then went off fuddenly. The furgeons endeavoured to perfuade themselves this was little more than that common fenfation which every one experiences after amputation in a greater or less degree: a very short time

however fully convinced them, there was fomething more extraordinary in this case than is usually observed in others, for in about fix weeks, the same painful symptoms occurred again, and during the space of seven years generally returned once in about two months. Since that time the returns have been far less frequent, not having in general more than one fit in a year: when however they do come, they are commonly more violent and continue a greater length of time.

The pain is preceded by shivering and sickness of the stomach, after which the skin becomes hot, the pulse rather quick and full, and the tongue white. The stump during this painful period is not in the least swelled or inflamed, it may even be pressed very hard with impunity, but when the pains are very strong the slexor muscles

muscles of the thigh sometimes act so suddenly and forcibly that the mutilated member is repeatedly jerked upward with so violent a motion, that she cannot with the assistance of her hands retain it in the usual position.

The complaint fometimes goes off gradually and fometimes it leaves her in an inftant; when it happens in the manner last mentioned, it slies immediately to the throat and stomach, occasioning as nearly as I can comprehend, the same sensations as are experienced by persons who labor under that distressing symptom the globus hystericus.

The mode of treatment which I have by experience found the most serviceable during the fits, is, first to take away about ten oz. of blood, and to repeat the X 3 operation

operation occasionally; afterwards, the following pills, Rj Extr. Thebaic .- Camphor. aa 3-Calomel qr. viij-Tart. Emetic qd. ij-Cons. Cynosb. q. s ut fl. Massa, divid in 20 pils-of these fix are to be taken immediately and three or four every hour, or half hour, till the pain is abated or till they procure fleep-these keep the bowels pretty open, fometimes occasion a little fickness, and when properly persevered in, always procure eafe; but notwithstanding this plan is had recourse to immediately, it is generally three or four days and fometimes fix or eight before she is quite free. The most violent fit she ever experienced threw her into a rheumatic fever, which confined her to the bed feveral months.

A great variety of medicines, particularly the Bark, Extract of hemlock and Calomel, Calomel, have been given in the intervals, but they did not appear to have any influence either in preventing the repetition, or diminishing the severity of the fits. Setons, issues and perpetual blisters have been frequently applied, but no discharge of any importance could ever be procured from either, latterly however, it has been observed that a few days preceding and during the whole time of Menstruation, (which since the Amputation is in general very regular both as to quantity and time) a portion of blood is discharged by the issue, which stops as soon as that period is over.

About feven years fince, she was very much subject to head-achs, for which she took the Gum pills with apparent advantage: these pains afflicted her at times for two or three years, and when they left her, the other leg became frequently af-

X 4

fected with an eryfipelatous inflammation feated just above the outer ancle, and extending about the fize of the palm of the hand; in the middle there is generally a fmall ulcer, which altho' it has not the appearance is often attended with very violent pain, but neither the fibula or its periosteum seem any ways diseased. Medicines of various forts, and applications of almost every nature, have been tried, but in general without fuccess; laudanum on lint, or mixed with a foft poultice, was found to fit eafiest, but she has lately used fomentations and cataplasms prepared with fresh hemlock and has experienced greater advantage from them than from any other application. The iffue was directed to be kept open and a feton was again inferted into the neck with a view of obtaining as great a discharge from the constitution as could readily be procured.

She was likewise sometime since much troubled with an obstinate fore throat, but on inspecting the parts they were no ways altered from an healthy state; frequent blistering and stimulating applications were of the most tho' not of any very great advantage, every thing else seemed to do no good: it continued about two months, then went off spontaneously.

That the whole of this person's complaints, altho' they appear under various forms, proceed from the same cause, appears very evident, and it is equally plain, that the predisponent cause is a very high degree of irritability of the nervous system: but what the proximate cause is, I am unable to determine: thus far however I can with propriety observe, that once immediately after an unusually severe storm of thunder and lightning,

fhe had a very violent attack, and feveral times it has come upon her, at or near the time of the full and change of the moon.

Two or three years after the preceeding account was written, Mrs. Evans was fuddenly attacked with an apoplexy which in less than twenty four hours proved mortal. The next day I opened her head, and from the lest ventricle removed a coagulum of blood weighing I should apprehend about two ounces, which was undoubtedly the cause of her death.

In a case so mysterious and which so nearly resembled what is commonly understood by "nervous affection"—(which in my mind implies a disordered action, rather rather than a difeafe) --- it was not reasonable to expect that much light would be thrown upon the fubject by diffection-I however paid particular attention to every part of the brain, but could not discover any thing remarkable or preternatural except a fmall bone about twice the fize of a barley corn attached to the falciform process of the dura mater-it was rather fmooth than rough, and did not appear to have injured or inflamed that part of the brain upon which it preffed, --- whether it might have irritated the brain or nervous fystem or have had any influence in the production of the above uncommon complaint (fimilar to which I never faw, heard or read of one) I leave others to determine; if my recollection does not fail me however, feveral writers have mentioned extraordinary

dinary and unaccountable fymptoms having fometimes occurred in cases where upon dissection, a deposition of bony matter was found on some part of the falciform process.

Recommendation of Electricity for the cure of the Cataract: illustrated by a case.

Mrs. Bray of Gravesend, a widow, aged sixty, much subject to hypochondriac affection, was, in May, 1785, without any apparent cause, seized with a pain in the fore part of her head, and shortly after with a considerable dimness of sight: in a few days these symptoms became so urgent, that my affistance was requested.

I was then informed the pain occupied the entire fore part of the head, both internally, and externally, but that it was more particularly severe in the space between the temples: it was said to be neither burning, pricking, nor pulsatory, but dull, heavy and constant, neither changing its place,



specks was situated immediately before the pupil, so that it prevented my having a perfect view of the crystalline; and as in some measure it excluded the rays of light from falling on the retina, it probably occasioned the iris to have very little motion. Whether this, however, was really the reason or not, I will not determine; but the fact is, the pupil of this eye was much smaller than that of the other, and it had likewise less motion.

She very readily perceived the light, and was capable of distinguishing bright and luminous objects; but the darker colours made very little impression upon her; and what rather surprised me was, that she appeared to be nearly as sensible of the light, &c. with that eye which had specks before the pupil, and which had little or no motion in it as with the other,

other, which was perfectly free from those circumstances.

A large blifter was applied to the neck, fome æthereal spirit was frequently held to her forehead, and she was directed to take some gentle physic. By these means the pain in the head was very much alleviated, and in a few days, it entirely ceased. The opacity of the crystalline humors, however, did not abate, and her blindness, if there was any alteration, seemed rather to increase. The extraction of the humour was recommended; but she persisted in the determination of ever remaining in her present wretched situation, rather than submit to that operation.

That nothing might be omitted from which even the most distant probability of fuccess

fuccess might arise, I determined to try the effects of electricity, thoroughly perfuaded of the total inefficacy of every other, remedy, and indeed, from this wonderful agent, my expectations were not very fanguine.

The electric fluid, therefore, was, by means of a wooden point, drawn from the cornea, while she sat on the insulated chair, daily for the space of a month. The operation each time was continued about a quarter of an hour. At the expiration of the month I did not perceive the opacity of the humours was at all diminished, nor did my patient think that her fight was in any degree altered for the better. I was unwilling, however, to relinquish the only plan from which I could reasonably expect to derive any benefit, and therefore refolved

to direct fmall fparks through the difeafed humours; this was done about a week, and then very fmall shocks, from a jar containing about an hundred inches of coated furface, were fubflituted in their place. The gentlest shock however, that could be given from this was fo powerful, and irritated her fo much, that a fmall vial, with no more than twelve inches, was used in lieu of the larger one: forty or fifty shocks from this, of not more than one tenth of an inch in length, were daily directed through each eye, and thefe she bore tolerably well; but if either their number or strength were materially increased, it occasioned a fevere pain in the head.

Soon after this course had commenced, she began to see somewhat distinctly; and when it had been continued a month, she was fo much benefited as to be able to read, at one time, ten or twelve pages of very small print, and to hem an handker-chief in a tolerable manner, equally well indeed, I was informed, as she had done two years before.

The crystalline humours were now almost, if not entirely, as clear as is usual in people of her age, and, in short, she was altogether infinitely better than my most fanguine expectations could have allowed me to hope.

I mentioned, in the beginning of this account, that my patient was, at times, fubject to hypochondriac affections: I am extremely concerned to have occasion to add, that about this time, she was again attacked, with that complaint, which now refembled the disease treated of by Sauvages under the title of Hypochondriasis Melancholica.

324 ELECTRICITY FOR THE CURE

This unfortunate occurrence closed our proceedings, and with that, every idea of farther recovery vanished.

I was first induced to make trial of electricity in this case, by reflecting on the great advantage I had in many instances received from its application in obstructions of various parts of the body, but more particularly in inflammations of the external coats of the eyes; and that whether the inflammation was mild or fevere, recent or of long standing: in fhort, whether it was a truly acute inflammation, or merely a relaxation and over diffention of the veffels in confequence of inflammation, I do not recollect a fingle instance in which it did not effectually answer my expectations.

The real causes of these opacities are probably unknown; but when we recollect that the capfula of the crystalline humour is supplied with capillary vessels from fome of the small ramifications of the ocular artery, and that veffels have been feen running from the capfula into the body of the humour itself, we can easily conceive that inflammation and obstruction may, upon the application of certain exciting causes, just as readily occur in these vessels as in those of the cornea, fclerotica, or any other part. Now, as I before mentioned, that in inflammations and obstructions of the external membranes of the eye, I had applied electricity with greater advantage than any other means; and, as I conceived it probable there was fome analogy between those difeafes and the cafe under confideration, I was induced to employ the fame remedy.

And although electricity in the above cafe did not effect a cure, yet the advantages derived from it were fo very evident, and fo infinitely fuperiour to what I ever faw produced by any other means, that I have no doubt but a complete cure would have been accomplished, if our operations had not been prematurely stopped; and I am the more disposed to be of this opinion, fince I have read Dr. Knox's account in the ninth volume of the Medical Commentaries, of cataracts in both eyes removed by electricity. It does not appear, however, that his patient was affected in fo great a degree as the subject of the case I have related; but I am much inclined to think, that if the remedy had been more powerfully employed, the cure would have been confiderably ex--pedited

A variety

A variety of medicines have at different times, been recommended for the removal of cataracts; but now that the nature and feat of the difease are thoroughly afcertained, very little confidence is placed in any of them, even in the most recent cases, and under the most favourable circumstances. Mercury is, I believe, allowed to stand at the head of these remedies; and I have once or twice feen good effects arife from its use in cases which were supposed to be incipient cataracts. I have likewife, in more inflances than one, feen the fame medicine exhibited in cases of some standing, and where the opacity was nearly complete, but it was never attended with any advantage.

The inefficacy of these remedies has induced practitioners to lay them aside,

Y 4 and

328 ELECTRICITY FOR THE CURE

and rely entirely for the cure on the re-

It is with the view of calling the attention of medical gentlemen to a new remedy, that the present case is laid before them; and as it is a fubject extremely interesting to humanity, comprehending nothing less than the happiness or misery of many unfortunate individuals I have not a doubt but it will receive, what it appears in an eminent degree to merit, a fair and candid trial: it is that which will determine its efficacy, and by that it must stand or fall. If, as we have reason to expect, it should, by experience, be found to prove fuccefsful, the fight will be more perfect than when either depreffion or extraction has taken place; as in the former case, the lens is merely rendered transparent, whereas in the latter it is entirely patient cannot have a distinct vision without the assistance of a convex glass, as a substitute for the humour which is lost. If, on the contrary, it should not be found to succeed, we have the satisfaction of knowing that if it be judiciously applied it cannot produce the least inconvenience.

I cannot conclude without observing, that it appears to me, the more powerfully electricity is applied, provided it does not irritate too much, or occasion too great uneasiness, the more likely will it be to hasten the cure. No particular degree of force, can, with propriety, be fixed on as a standard; for a weak, delicate, irritable woman will be as much affected by a moderate spark, as a hearty, strong, robust man will by a smart shock. Its

ftrength, like the dose of an active medicine, must be accommodated to the habit and constitution of the patient.

By beginning moderately, and increafing its strength gradually, we shall be certain to avoid doing any mischief, and shall readily be able to ascertain the bounds beyond which we must not proceed. I would therefore advise, that at first, a ftrong current of electrical aura be directed through the difeafed parts: this may be effected (after placing the patient in an infulated chair) by running a pin through the hair, &c. fo as to be in contact with the hind part of the head immediately opposite the eye we intend to operate upon, and connecting it with the cushion; at the fame time, a director, with a wooden point communicating with the prime conductor of a powerful machine, is to be held

held at a small distance from the eye and, on putting the cylinder in motion, the sluid will pass from one point to the other, and consequently through the diseased humours.

When this has been repeated ten or twelve times, small sparks should be sub-stituted in its place. These may very advantageously be given, by placing the knob of a director, connected with the electrometer, so as to touch the most prominent part of the eye, while the pin, connected with the negative conductor, is fixed as in the last method; and in this manner the strength of the sparks may be determined the same as shocks.

As foon as it is thought proper to have recourse to shocks, it will be necessary, in addition to the last mentioned plan, to suspend

fuspend a small coated vial from the conductor, and to connect the pin with the outside of the vial instead of the cushion.

. There is still another mode of applying our remedy, and it is from this modification of the electric fire I entertain the greatest expectations, as it appears peculiarly adapted to answer our present purpofe. It conveys a fenfation between a fpark and a shock, and is produced by means of a tube inferted into the vial the lower end of which is coated, and in contact with a wire which paffes through a ball on the top of the tube. As no particular management is required for this, farther than that already recommended for the application of the shocks, it will be unnecessary to fay any thing more upon the fubject; and indeed I should think it proper to apologize for having

having already taken up so much time, if I did not think these few hints might save those some trouble who have not previously been in the habit of making the experiments.

the service of the section of Man Den Coments Control Cases of the Disease which is commonly called Paralysis of the inferior extremities in consequence of a curvature of the spine.

CASE I.

A Lad, in the twelfth year of his Age, of a fair complexion and a flender make, was, in September 1780, feized with a cold fhivering, which continued about five minutes. A fever fucceeded and run pretty high the whole night, but towards morning abated. A contraction of his legs enfued, attended with fo much debility that he was unable to walk. He complained of pains all over his body, but more particularly about his flomach and

and the small of his back. These symptoms induced me to treat it as a sever arising from cold and irregularity. An emetic and some antimonial medicines were prescribed, by which he was in some degree relieved.

The fever fometimes remitted and at other times a complete intermission took place, but without observing any regular period. When the paroxysm came on, I was never able to discover, that it attacked with shivering or even chillness. The power of using his legs daily diminished, and about the tenth day he was utterly incapable of moving them in the least off the ground.

It occurred to me, that this paralysis might probably be the consequence of some tumour on the spine. I examined his back carefully, but at this time no swelling was perceptible. The cause, there-

therefore, appeared to me to be hid in impenetrable darknefs. I attempted the use of several medicines; but the boy positively refused to take any of them. All I did therefore was to have the thighs and legs well rubbed with a stimulating embrocation; to apply a blifter to the calf of each leg, and one to the facrum, where the nerves to the lower extremities pass out. This plan on which my whole dependence was placed, did not by any means answer my expectation: but on the contrary, every fymptom was manifeftly aggravated, with the addition of many circumstances which feemed to predict a fpeedy and fatal termination.

I called on him at the end of a month from the time of the attack. He appeared then in a most miserable situation; had a short cough, a quick and weak Z

pulse, a purging, very little appetite, and the facies hippocratica to the greatest degree I ever observed. It was with the utmost difficulty he could sit in his chair a few minutes; and when he did, the muscles of his back were so remarkably weak they could not support his body, but were bent double. It was extremely distressing to him to be moved in bed; and when any one either bent or extended his legs, it was attended with great pain, particularly in the hips.

In the course of my inquiries, I was informed a swelling had within three or four days appeared on the back. On examination I found it to be of the size of a large duck's egg, but neither much inflamed nor very painful, comprehending the third and fourth vertebræ lumborum. The spine was not dissigured; nor could I perceive the spinal processes

any ways affected. Its appearance might very properly be compared to a large abcefs beginning to form.

The boy now observed, he always had felt an uneafiness in that part ever fince he received a blow there with a stone, which, he faid, happened in the morning of the day he was taken ill; and he recollected that it was with difficulty he could walk home, (which was about a mile distant) on account of a pain and weakness in his back. This was the first time he had ever mentioned the circumstance of the blow. I was now perfectly convinced that all his fymptoms proceeded from the injury done to the spinal marrow, or its membranes, by this accident; and immediately recollected the advice given us in fimilar cases by Mr. Pott. But his danger feemed fo great, and the probability of any thing giving him relief so little, that it was with a view to avoid the imputation of inhumanity, and to neglect nothing that seemed to promise even a probability of relief, rather than with any expectation of success, that I determined to try the effect of an issue.

As he lived in the country, and there was no time to lofe, instead of applying a caustic, I immediately made an incision the whole length of the tumour, thro' the skin and adipose membrane down to the fascia lumborum. Into this wound I put two small beans. The parts did not appear much diseased; no matter or any other sluid was evacuated, and the fascia was uninjured, and of a silver hue.

The patient continued in nearly the fame state as before for three or four days, about which time the wound suppurated aroura-

favourably. In the short space of a week the good effect of this discharge became evident; his countenance was more enlivened, his pulse not so quick, and he could move his legs a little in bed. From this period he mended amazingly. At the end of a fortnight his appetite was good; his sever had entirely lest him in the day, and he was but little disturbed by it in the evening.

In three weeks, with a trifling affiftance, he was capable of walking round the room. All this time the iffue difcharged freely; and in proportion as it difcharged, the fwelling gradually diminished, so that in about one month from the time the incision was made, no remains of the tumour could be perceived.

His health every day improved confiderably, and in five weeks he was fo perfectly recovered, that his mother concluding there could be no further occasion for the iffue, fuffered it to heal.

For the first three months he walked a little limping, and before any material alteration in the weather felt a slight uneafiness in the part where he received the blow; but when I met him lately, carrying a load on his shoulders, he said he was stronger than before the accident, and that he now never experiences the least inconvenience in his back, either from working or weather.

Various instances have occurred of palsies, somewhat similar to the present; but I have never heard, or read of one, where the disease so soon arrived at so great a height, where the cure was so quickly completed, or where the remedy was more strongly marked with success. No one, I presume, will hesitate to prononuce the cure to have been entirely effected

effected by the issue, as no other means were pursued, and every symptom assumed a milder aspect as soon as it began to discharge.

CASE II.

Was defired to vifit Sarah Simmonds, about three years old, of a delicate complexion, foft flaccid skin, with light hair and blue eyes, from whose Mother I received the following account.

About fix week or two months fince the child appeared heavy, dull und unwilling to move; in a few days there came on a pain and weakness in the small of the back, extending down the thighs and legs, so as to prevent her either walkright. In a short time after, whenever she attempted to move, her legs crossed each other, and frequently threw her down: the knees and ancles, but more particularly the knees became contracted and rigid, they were not to be straitned but with some pain and inconvenience, and she found considerable difficulty in turning herself in bed.

This was her fituation when I first faw her July 14, 1784.

In every one of these symptoms she agreed perfectly with the accurate history given us by Mr. Pott, of the useless state of the inferiour extremities in consequence of a curvature of the spine, and I was sirmly perfuaded, this proceeded from the same cause; but on having the child undressed and attentively examining the state of the spine I could not perceive

ceive the least protuberance: somewhat furprized at this, and not knowing what other cause to refer it to, was at a loss what plan to purfue: however as an uncertain and innocent remedy, is undoubtedly at all times (but more particularly under fuch distressing circumstances) to be preferred to no remedy at all, I did not hefitate to advise an issue to be applied between the 2d. and 3d. vertebræ lumbarum, that being the place where the child repeatedly faid her pain and weakness was feated. The mother absolutely refused to allow it to be done: but as fhe was willing to fubmit to any thing elfe, I recommended a pretty large blifter to be laid on the fmall of the back, and ordered it to be kept open a confiderable length of time, and took my leave,

Nov. 30. Was fent for again, and informed the blifter was kept running about a month, during which time, the fymptoms were much alleviated and it was allowed to heal: foon after it was healed, all the old fymptoms recurred, and with redoubled violence. When I faw her, she was neither able to move her legs the least when in bed, or suffer the fmallest weight of the body to bear upon them when suported by an affistant: when fitting (which she could bear for fome time tolerably well) they were contracted under her, and drawn across each other; her neck bent confiderably forward, and her head fell backward apparently supported on her shoulders by the back of the chair without any affiftance from the muscles of the neck; she had the free use of her hands and arms, was



and therefore made an issue immediately upon the part.

When I next visited her, the mother informed me that within 48 hours after the iffue was cut and before it discharged properly she was evidently better, that is, when she was fitting in the chair she was able to move her legs a little and when lying in bed, still better: on the 7th day, by the affiftance of a person taking hold of her hands, she was able to crawl across the room, tho' it was with confiderable difficulty she could drag her leg after her. In a month she was able to get out of her chair without any affistance and to walk nearly round the room, by taking hold of the chairs &c. The fever by this time had entirely left her, and her countenance became more healthy. As she grew better it was perceived her left leg was much

much the worst of the two, it was still drawn under her, and she complained of pain in the toes of that foot.

At the end of three months her health was perfectly re-established, she was able to run about as much and as well as before she was taken ill: the curvature however remains much the same, and the left leg is, if any thing, weaker than the right.

sea confession re-established, the was

An Account of the beneficial effects of a very liberal and long continued application of cold water in strictured Hernia, and in violent Constipation of the bowels.

I have in repeated instances of the most dangerously strictured Herniæ, and in some where the operation was determined upon, and prepared for, seen the long continued application of very cold water relieve the patient like magic, and allow the hernia to be returned with the greatest facility, when all the usual powerful remedies have not produced the most trivial advantage. I am well aware that cold applications have been a long time in general

general use in these cases: as they are ufually applied I know them to be inefficacious, or that they will only fucceed in comparatively flight cases; but in order to produce the full effect, it will be necessary to apply it to a much greater extent than is usually done, or than may by many be thought prudent: but if it be not fo done, it will not answer, and the miferable fufferer must perish inevitably, or run the risk of a most painful, dangerous and horrid operation. I might bring forward feveral inflances in fupport of what I have faid, but I think it necessary to state only one, which indeed was the very worst I ever faw.

Case of a violently strictured bernia.

-Everest, about 35 years old, had had a fcrotal hernia feveral years, but as it ufually returned into the abdomen on laying in bed, and as it was feldom materially inconvenient to him, he had never applied a trufs, or paid any particular attention to it. One day however, foon after dinner, he was attacked with a very fevere pain in the part-inflammation and tenfion came on, and a medical gentleman was immmediately fent forthe fymptoms had increased so rapidly, and the man was already in fo alarming a state, that he called in another: not long after I was fent for, and I faw him about fix hours from the first attack.

There was greater tension and inflammation over the whole scrotum than A a I had I had ever feen in any case before—it was so much enlarged that the penis was entirely hid, and, so exquisitly painful that he could scarcely bear it to be touched.

Before I faw him, he had been blooded and had taken feveral strong purgations ---Warm fomentations had been applied, and the tobacco glister had been injected.

I immediately gave him an opiate and placing him almost upon his head, I made a gentle attempt at reduction, but without the least prospect of success.

I was thoroughly fatisfied that no remedies whatever, short of the operation, would be productive of the least advantage except it was a very liberal application of cold water; and from the many instances I had seen of its good effect in herniæ, and in constipated bowels, I determined to give it a fair chance for the space

fpace of three hours, although from the very unufual feverity of the fymptoms, relief was fcarcely to be expected from any thing but the operation, and this we agreed to perform as foon as it should appear that the cold applications did not produce the defired effect.

With this view, sheets were thoroughly wetted with water, artificially cooled by the neutral falts, and dashed over the scrotum, abdomen and thighs—and they were repeated every two minutes for three parts of an hour, without any other effect than that of abating the intensity of the pain.

As this was what might be called a very fair trial, I began to despair—it occurred to me however, that in the most obstinate case of obstructed bowels I had ever witnessed, the patient did not experience relief until he was weakened,

and lowered to fuch a degree by the coldapplications that prudence prevented its further continuance—I refolved therefore in the prefent instance, to pursue the plan to the same extent as in that case.

Five or fix pails full of water, fresh drawn, were ordered into the apartment; the patient was laid on his back over a tub, large enough to receive the water: one or two garden watering pots were filled with the water and the contents of one of them, poured over the fcrotum: as foon as it was emptied, another was used in the same manner, and this process was repeated until the patient was fo much chilled, and the powers of life so much reduced, that it was thought proper to defift: -- at this time the tension of the fcrotum was taken off, the parts became corrugated, and with the most trifling affiftance, the herniæ was reduced.

Case of a violent Constipation of the Bowels.

As the termination of this most obstinate case is decisively and unequivocally in favor of a plan, which does not seem sufficiently regarded, and as it tends in a remarkable manner to confirm the propriety of a practice which is but imperfectly understood, because it has yet scarcely been employed to its full extent, I hope it may prove a means of introducing it more generally into practice. I am also in possession of several cases of a similar, altho' of a slighter nature, which I do not think necessary to recite, as they all terminated in the most savorable manner,

Daniel Donalfon, of a strong, robust constitution, forty eight years old, and A a 3 formerly

formerly a failor, till October, 1785, enjoyed a good state of health; but at that time while he refided in a workhouse in fome part of Lincolnshire, was seized with an irregular intermittent. It continued about three months, and then, by taking a very few medicines, (among which he does not believe there was any . bark) it left him. From this period he dated the origin of his complaint; for foon after he was subject to pains in various parts of the abdomen, but more efpecially in the left hypochondrium, and round the navel. When the pains were violent, the part affected became fwelled, and the bowels were coffive; but on stools being procured, he immediately grew eafy, and the fwelling difappeared. He foon perceived that when a fufficiently large quantity of fæces was accumulated, the fame fymptoms returned, turned, and he was obliged to have recourse to salts, or some other purging medicine, in order to obtain stools. In this manner was he generally attacked once every sour or sive days; but as the remedies he commonly made use of, had always given a temporary relief, I was not desired to see him till the 23rd. of March, 1786, when he was taken much worse, in consequence of the medicine having failed in producing its usual effect.

The pain with some degree of tension was general all over the abdomen, but immediately below the navel it was more severe. At this part there was a considerable swelling, which at first seemed a contraction of the abdominal muscles, but afterwards it appeared more likely to be a collection of air or seces confined in some part of the bowels. He had passed no stools for about a week, and his urine

had been made frequently, and in small quantity; but there was no great appearance of inflammation or fever, for no rigors had attended; the pulse was scarcely altered from a healthy state, and as yet he was not attacked either with sickness or vomiting.

Previous to my feeing him he had taken three ounces of falts, which had produced no effect; a strong dose of jalap and cream of tartar was then given, with no better success. Extract. cathart. and calomel having given relief in a former sit, were now exhibited in large quantities, but with no advantage; at the same time clysters were had recourse to, which sometimes were retained but frequently voided in the same state as when injected. It seems unnecessary to specify every particular remedy which was made use of. It will suffice perhaps, to mention, that

after bleeding, the purging falts, infusion of senna, jalap, extract: cathart: calomel, castor oil, &c. were by turns employed; and as they occasioned neither sickness nor increase of pain, they were all given in much larger doses than I had ever ventured on myself, or than I had known given to others. The clysters were emollient, oily and purgative; sometimes they were formed with a solution of turpentine, and frequently with a strong infusion of tobacco: the usual quantity of each clyster was a pint; this was ordered to be forcibly injected through a pipe with a bore larger than usual.

The state of the inferior part of the rectum had previously been ascertained, but I now thought it adviseable to examine whether any constriction existed in the lower part of the colon. With this intention, a candle nearly a foot in length,

was carefully introduced, but not the least obstruction was perceived: it was, however, suffered to remain till the tallow melted; and conceiving some benefit might arise from a soft substance lying some time in the part, this remedy was again repeated.

The warm bath was used; but it was evident he was in much greater pain while in it than before. As soon as he came out, a clyster of the sumes of to-bacco was blown up the rectum: he was again put into the bath, and while in it another smoke clyster was injected, and one more was repeated when he came from it.

The same day a small quantity of cold water was sprinkled on his legs and arms, while he lay on a blanket in a warm room; but the next he was supported on the cold stones of a washhouse perfectly naked

naked and this during a fevere frost, while a pailful of cold water was, at different times, dashed over his legs and thighs and poured down his arms. This, instead of increasing the pain, as the warm bath had done, made him much easier: the relief, however, was but of short continuance, but it was the only effect it produced.

The day following, after a tobacco fmoke clyfter had been given, he was fick and vomited much. What he brought up tafted powerfully of the tobacco, and bore an exact refemblance, both in appearance and fmell, to the liquid fæces which were forced from him by the violent effort of straining. Trivial as this evacuation was, yet, when the fickness had subsided, he thought himself easier for it; I therefore encouraged the vomiting, by giving half a scruple of vitriol. alb. every half hour

hour till it operated, which it foon did, once or twice, and with fimilar effect.

Every measure had now been employed, from which I could suggest the most distant probability of success; and the writings of the most eminent among the ancient as well as modern practitioners were in vain ransacked for new remedies.*

To those which I had used, a fair and unprejudiced trial had been given. In particular, a liberal and almost unrestrained use had been made of the strongest purgatives, opium, æther, injections of every kind, (amounting, in number, altogether to sifty,) electricity, the warm bath, the

^{*} I must except quicksilver, against which the concurrent testimony of many respectable authorities, as well as common sense, militate so powerfully, that I did not use it.

application of cold water;—remedies fo justly extolled, and fo much relied on in the advanced stages of these complaints, but without the least success.

When I faw him on the fifteenth day of the difease, I found him in the following state:—The bowels continued obstinately constipated; the belly was hard, and immediately below the navel it was swelled somewhat irregularly: the pain was violent, but tensive, at times remitting, and increasing much on pressure. The vomitings were frequent, sometimes of a slimy matter, at others stercoraceous, having both the smell and appearance of liquid stools *. The pulse was soft, weak, and irregular; the tongue brown, but

moift;

^{*} Once being fick after a tobacco smoke clyster, what was brought up, he said, tasted strongly of to-bacco; but I could never learn that any other clyster had a similar effect.

moift; the eyes funk in the fockets, duli and heavy; the breathing fhort, frequent, and attended with conftant motion of the nostrils; the hiccup was frequent and harraffing; his appetite and sleep had almost forsaken him; he had often a subfultus, sometimes a tendency to delirium, and his urine was scantily secreted, and frequently voided with some pain, depositing a copious brown sediment on standing.

The patient had hitherto fustained his complaint with great fortitude and resolution, and had suffered every plan to be put in execution with singular patience; but being now become sensible of his extreme danger, he was anxious and dejected; despair was settled in his countenance, and he requested he might be permitted to die peaceably. This was his situation, and so dreadful did it appear,

that

that an alteration for the better fcarce entered my mind.

I join those in opinion who think it better, in desperate cases, to have recourse to doubtful or even dangerous remedies, than fuffer the patient to be lost without making use of any means to fave him. Were we to observe this as an invariable rule; were we never to relinquish our attempts till they can no longer be employed, it would I am confident, be productive of many extraordinary recoveries. Every practitioner, who is guided by these sentiments, can, doubtless, bring to mind feveral instances wherein his apparently vain and fruitless perseverance has been crowned with the most unexpected fuccess. The termination, however, of the present case is so decifively in point, that it is unnecessary to adduce any farther proof in support of the opinion.

Actuated by this principle, and revolving in my mind the effect of the various articles which had been used, I could but observe, that although no evacuation followed the application of the cold water, yet the patient was evidently easier after it; whereas quite the reverse was the case while he was in the warm bath; for he was then in greater pain than usual. This determined me once more to make trial of that remedy; but in order to derive any material advantage from it, I was perfuaded it would be necessary to urge it to a much greater length than I had hitherto. This was accordingly done, and to fuch a degree, that nothing but the extreme danger of the patient could justify my having recourfe to fuch desperate proceeding.

As he was now much too weak to be removed into the washhouse, he was supported; fitting on the fide of the bed, with his feet in a tub. In this fituation two or three pails full of the coldest water were poured over his legs and thighs, fo that his feet and ancles were of courfe constantly immersed in the liquid. This operation was perpetually repeated for the fpace of ten minutes, when he was fo much affected by the intense cold, that I judged it prudent to defift. He was wiped dry, and put to bed. Within the half hour, being then pretty well recovered, a pint and a half of cold water was injected by clyfter, and almost immediately after wet napkins were applied cold to the whole abdomen, and renewed as foon as they became in the least warm. The effect of this treatment was fo strongly Bb

strongly marked, that it was really aftonishing; for in a few minutes he had a profuse evacuation of uncommonly hard and large fæces, and this was followed by feveral thinner ones. He was now comparatively eafy: the fwelling and hardness of the belly was confiderably abated; he had no farther return of the vomiting or hiccup; and there was every appearance of speedy recovery. The stools, however, notwithstanding they were passed in great abundance, did not feem fufficient to answer the intention completely. Several doses of senna and falts, with warm relaxing and purging clyfters, were then again applied, but with no better fuccess than they had been before. At the expiration of two days I was apprehensive our affairs were getting into the same channel as usual, in confequence

quence of which I ordered the cold water clyfters and wet cloths to be repeated; and allowed him to take half a pint of cold water every hour till he had taken a quart. These again procured a tolerably good stool, and I was in hopes that a proper repetition of purging medicines by the mouth and rectum would now be able to effect their purpose. Still, however, I was mistaken, and at the end of three days more I had the mortification to find his bowels were as obstinately constipated as at first.

Upon attentively confidering the cafe at this period, it occurred to me that the first time the frigid operations were both internally and externally employed, the patient was extremely affected by the cold, and then a profuse evacuation took place; but the second time he seemed

little affected by it, the evacuation was lefs, and it was longer before it was procured. This determined me to proceed exactly in the fame manner as I had done at first, accordingly two pails-full of water were poured over his legs and thighs till such time as he became extremely cold, and then the cold clysters and cold cloths were applied. The event now fully answered my most fanguine wishes, for a profuse evacuation ensued, and I had the pleasure the next morning to find a common purgative had operated freely, and that the intestines were now completely unloaded.

It may not be improper to observe, that, notwithstanding the enormous and uncommonly large quantity of purging medicines which he had taken, so far was a purging from ensuing, that it was necessary

ceffary to continue their use, once in two or three days, for some time after the obstruction was removed.

In about three weeks after the patient had overcome this complaint, he became afcitic. As foon as this was perceived, diuretics of various kinds were had recourse to, particularly squills and foxglove, but without effect. Cream of tartar, in the quantity of an ounce, was given every day; blood and mucus were evacuated by it, but no water. Upon the prefumption that the liver was concerned in the production of the difeafe, large dofes of mercurial ointment, with camphor, were rubbed over the region of that vifcus; and calomel, to the amount of fix grains a day, was for fome time administered; but, at the expiration of three weeks, the fwelling had in-B b 3 creafed

creafed fo much, and was so painful, that it was necessary to draw off the water. Nineteen pints were evacuated; on submitting part of it to a degree of heat sufficient to coagulate the serum, part of it only coagulated, and that in an imperfect degree. The fox-glove was again had recourse to; one grain of the powder was given twice a day for a fortnight: it then occasioned sickness and slight vomiting, but no increase of urine. He was tapped several times; but that, and in short every other remedy, proved merely palliative: he struggled till the beginning of December, and then died.

I very much wished to examine the state of the abdominal viscera after death; but several circumstances concurred in preventing me; I was the less anxious, however, about it, as in the space of near nine

nine months he had no return of the stoppage in the bowels, except such as readily gave away to a mild dose of common physic,

THE BOWELS.

abus months he had no return of aha
Roppings in the borrela encept fuch as
readily gave tway to a midd defe of com-

and the state of t

action had exclude too mice grain with

District of the problems of the problems of the party and

Regist windstreet, belower february of the part

the year restrictions of the case has disk

AND DESCRIPTION OF THE PARTY OF

Married and willed to represent the

that of large brooks - Novelle Brooks -

Mall from the state of the latest state of the

Spirits hip mayor who theretal inclined

Account to the second s

. ad 8

Remarkable Recovery from Drowning.

James Wright, a private in the West Essex Militia, about 35 years old, had had a fever just one week, which as near as I can learn was the typhus mitior of Cullen, or the febris lenta nervosa of Huxham: the regiment early yesterday morning marched from Billericay, and Wright thought himself sufficiently well to be conveyed on the baggage waggon; about five o'clock however he grew much worse and fell into a fit (epilepsia febricosa I apprehend) which continued half an hour, he was delirious half an hour after, then grew better. About ten o'clock he croffed the river with his company and returned again in the boat under a confused idea of bringing over something he had forgot: when he was two thirds across

across the river he fell over board, (as was fuspected and as I think most likely) in another fit---he immediately funk, but rofe again and continued floating, till boats from the shore could get to his affistance---how long he was in this fituation cannot be exactly afcertained: fome who faw the whole fay 15, fome 20 minutes. I think however we may with perfect fafety fay 12 minutes, and lefs it fcarcely feems poffible, when we recollect he was two thirds of a mile distant, that it blew excessively hard and the tide run very strong, besides which something must be allowed for getting the boats ready. The two men, Bray and Wadlow, who first arrived, declare his body was entirely under water, and his head, they fay, was two feet beneath the furface--- his great coat only floated: - whether he lay in this position the whole time is not known,

no one faw his head above water, but his legs were distinctly perceived so perfectly upright that his head must of necessity have been deeply immersed: be it as it may, it seems universally allowed that the body from the moment it was in the water was entirely passive—he made not the least attempt to swim, or even the most trisling exertion.

Wadlow kept his head above water until another boat came to his affiftance—during this time he did not perceive the least appearance of life, his head was bloated and his face black:—he was then removed into the boat, and on loofing his stock and waistcoat, Stewart says a general agitation seemed to take place;—it was only momentary, and neither that returned, or any other symptom of life was observed while he was conveying on shore, which must have taken up at least

least a quarter of an hour:—five of the men who took him up and brought him on shore are now before me, and on strictly questioning them, not one perceived the least degree of respiration—others who carried him to the publick house and were with him at least five minutes before me, say, they did not observe he either breathed or moved.

I found him lying on his belly and face, blood issued from his nostrils in considerable quantity, and the sphineter ani had so far lost the power of contraction, that the faces passed from him on the least pressure.—I had him moved on the back, and his wet clothes immediately taken from him—this was by no means an operation easily accomplished, as he had on at least three coats, but the exertion of removing them, and the rubbing the water off the chest, and upper part of the

the body, feemed to have a good effect, for he foon made the first feeble effort to breathe—no pulse however could be perceived: he was instantly dried and warmed, and such means used as the circumstances of the case seemed to point out—the breathing was repeated; after some time a weak respiration was established, and an irregular fluttering at the wrist was perceived, which by degrees became more distinct and strong.

His whole frame became affected with fpasmodic agitations, the features of his face violently contorted and many of the first attempts at deglutition seemed to threaten a fresh suffocation.

For feveral hours after the respiration and circulation were re-established, very great apprehensions were entertained that he would not survive:—the hemorrhage from the nostrils was sufficient to alarm in

his weak condition, and he lay in a mild epileptic state an hour or more at a time. At ten in the evening I found him perfectly sensible, and without giddiness or confusion in the head: his pulse very quick, large, and soft. The stimulants which had hitherto been administed pretty freely, tho' with proper care, were now omitted, and an anodyne, with antimonial joined, were given in lieu.

He was visited soon after fix this morning:—he had slept very well in the night, and had neither pain or confusion in his head:—he speaks hearty and strong; makes no complaint of any particular organ, and is very clear in his intellects: his fever is very considerable, but it would be wonderful indeed if it should be lessened by such an accident: he however has repeatedly said that he is better this morning, than he was yesterday morn-

morning before he fell overboard: indeed it is extremely evident that he has entirely overcome the effects of the drowning—his prefent symptoms being now merely a continuation of those he had before. * I ought to have mentioned it in the body of this letter, but it will do very well to name here, that yesterday morning was excessively cold and bleak—

* The cold to which this poor foldier, labouring under a bad fever, was exposed, without destroying him, brought to my mind the following, related by Mr. Howard; " some sailors in the phrensy of the plague at Constantinople, have thrown themselves into the sea, and it is said that on being taken out they have recovered," Howard on Lazarettos, p. 38.

"In mentioning the gaol fever, I should have added I was well informed that a prisoner brought out as dead from one of the dungeons, on being washed under the pump, shewed signs of life, and soon after recovered. Since this I have known other instances of the same kind," Howard's appen. p. 125.

a storm from N. W. to the influence of which this poor fellow was exposed from five in the morning till ten—the water of course equally cold, and the waves run so high and short that the men say even if he could have swam, and had used every exertion to keep his head above the water, the waves must of necessity have continually covered him.

The nature and degree of the difease the man previously had upon him—his long exposure to the violent wind and cold—the fits—the great length of time he floated in the water, and that there was reason from the concurrent testimony of those who saw him to believe his head was covered—together with the injury the vessels of the head appeared to have sufficient

fustained by the hemorrhage from the noftrils, and the long obliteration and confusion of the senses—constitute this I think one of the most remarkable cases I ever read or heard of: for this reason it may not be improper to mention that if any further testimony is required I can very readily send the thirteen men who were concerned in the case, some of whom were witnesses of his situation under every circumstance I have related.

Feb. 12. 1793.

for the long obliteration and confustrile, and the long obliteration and confusfion of the femice—conflitute this I think
one of the most remarkable cafes I ever
read or heard of: for this reason it may
not be improper to mention that if any
forther tellimony is required I can very
readily lend the thirteen men who were
concerned in the cafe, forme of whom
were wirnelles of his fithation under

Administra & tax

The Reservoir Age of the Street

No. of the last of

The second district the second second second

A STATE OF THE PARTY OF THE PAR

CARES ...

Or the second se

CARROLLE SERVICE SERVI

.

was very materiall so necessed by the ill

TETANUS, TRISMUS,

AND

OPISTHOTONOS.

CASES TERMINATING SUCCESSFULLY.

extreme, the let off with the intention

CASE I. World bedoner

ELIZABETH WEBB, the subject of the present history, is about twenty five years old, of a short stature, with dark hair and eyebrows, of a brown complexion, soft skin, and of a very irritable constitution, altho' not subject to hysterical affections.—In November 1792 she had a putrid fore throat, and was for some time in an extremely dangerous state; from this she had scarcely recovered when her child died—her distress on this occasion

Cc3

was

BEW

was very materially increased by the ill usage of her husband, who some time after deserted her and lest her destitute;—hearing he was at Chatham, she went there, but sound she had been missinformed:—weak, low, and distressed to the extreme, she set off with the intention of walking to London;—before she had reached the village of Northsleet (nine miles from Chatham) she was overcome with satigue, her sight gradually sailed her, and altho' she was nearly unconscious of what she did, she had some faint recollection that she continued to walk half an hour after she had lost her senses.*

tution, altho' not fubject to hyfterical af-

^{*} It is of importance to remark, as in concurrence with the above circumstances it must have affished considerably in the production of the disorder—that she always used, when in perfect health, to suffer prodigiously from nervous irritation in the head,

On Sunday, March 17, 1793, about noon, she was found in fits on the road—somebody bled her, and attempted to get down remedies of various kinds, but not succeeding, and her complaint appearing of an uncommon nature, she was fent to the parish workhouse, and I saw her about nine o'clock that evening.

She lay perfectly still, without the least apparent motion—and resembled, as nearly as I could imagine, a person who had died in great agonies. The mouth was half open, but the lower jaw was immovably fixed, for with the utmost force I could exert I was not able to move it either one way or the other, even one tenth of inch—her head was drawn round

ftomach, &c. at the time the catamenia were upon her: and they made their appearance previous to her fetting out in the morning.

to the right fide fo that the left ear nearly touched the upper part of the sternum, and the face was turned upwards; this was probably effected by the uncommon action of the left sterno-cleido-mastoidaus, for that and the platisma myoides, were as hard as a stone—the trunk and body were bent forward: the arms were folded about the cheft, and the legs were drawn up towards the nates-in short every. external muscle in the body was instantly rigid and in strong action, and I am fatisfied she might have been suspended by any part of the body, even by the little finger (unless the muscles or tendons had broken) without the least relaxation whatever taking place.

Upon accurate examination, a very fmall pulse was perceivable, and so likewise was a very trivial degree of respiration, but the respiration seemed to be carried on folely by the motion of the diaphragm. She was infensible to every kind of stimulus—pricking and pinching the skin—the volatile alkali applied to the nose, and even dropped into the eye, did not produce the least effect: repeated attempts had been made to get her to swallow, but to no purpose, for not one drop even of water could be got down.

The situation of this poor woman was dreadful beyond the comprehension of any one, who did not see her—I do not recollect that I was ever shocked so much by the appearance of any patient in my life, and I was so thoroughly impressed with the idea of the utter impossibility of her survival, that I thought it unnecessary even to attempt it.

In the morning however I not only found her alive but I found her better, her jaws were closed altho' equally fixed;

the spasms in her throat and stomach were somewhat abated, and her pulse was more distinct, but she did not appear to have the least glimmering of sense.

Trifling as the alteration was, I determined not to lofe one moment, or neglect one remedy from which the most distant advantage might be expected—with this view I began by giving some weak brandy and water, and in the space of twenty minutes she swallowed with infinite disficulty, and apparent danger, a small wine glass full;—she was then placed naked on the sloor, and cold water was sprinkled and dashed over her till she became so chilled that it could not with prudence be longer continued.

As foon as she was removed to her bed, three drams of the strongest mercurial ointment was ordered to be rubbed into various parts of the body, and ten drams the powder of bark with wine was directed to be got down, in large quantities, as often as possible, and sifteen drops of laudanum were to be given every hour. In the morning she began to move one of her legs, towards evening the motion encreased, and some glimmerings of sense were evident.

On the 19th she was comparatively very much better in every respect—had so far recovered her speech and her senses as to be able to give some account of herself—she had taken the bark and wine in tole-rable quantities, and at times without any material inconvenience—the distress in the throat much abated, but she complained greatly of pain in the head and stomach: from some appearance of soreness in the mouth, the mercurial ointment

-smal

was discontinued, but every other part of the plan was to be persevered in.

The 20th. In general she was better that is at particular periods her fenses were more perfect-her deglutition less difficult --- and the rigidity of the mufcles lefs confiderable.-Five or fix times in the day, however, she relapsed into a state fomewhat fimilar to that in which I first faw her-at one time she would lay perfeetly extended and rigid, exhibiting the most perfect idea of a complete tetanus -at another, the contraction of the great muscles of the back and loins would overcome the relistance of their antagonists, and the body would be bent backwards in the form of an arch, the whole weight resting upon the head and the heels-at another time, the abdominal muscles would have the advantage, fo that she would be bent forward in the form of a femicirclefometimes she would be drawn, to one fide, and fometimes to another-in short, exhibiting in the space, perhaps of an hour, all the variety of those dreadful complaints, described by authors under the names of tetanus, trifmus, emphrosthotonos, pleurosthotonos and opisthotonos!--while in thefe fits the jaw was invariably locked, and the power of deglutition entirely fuspended—no human force could move a limb without hazard of fracturing its muscles and tendons--no application however potent had the most inconfiderable effect upon her, and when the revived, the expressed herself utterly infenfible of whatever had occurred during the fit, at sale and anguitous staw works

To describe minutely the particulars of this case, would be an endless task indeed;—a complete history would of it-

felf occupy a space larger than the whole book, and would after all be attended with little real advantage-it will anfwer every good purpose to mention that at different times she was taken with every possible variety of that most dangerous, and diffreffing diforder --- the TETANUS ---not one day elapsed in the space of fifteen weeks, without several of these fits attacking her; fometimes they amounted to twenty in a day, and continued upon her ten or even twenty minutes at a time, nay many days together she could scarcely be faid to be out of them, for the least noise, or the most trivial motion, occafioned a return of the fpasms, and when they were not upon her, she lay in a fainting, infenfible state.

It would be equally tedious and uninteresting to relate particularly and at length,

were

length, the mode of treatment I adopted; I shall therefore content myself merely with stating the general principles upon which I proceeded.

It has already been mentioned, that on the first day cold water was dashed all over her—that thirteen drams of strong mercurial ointment p. æ. had been rubbed in—and that bark, wine, and laudanum, were directed to be got down in large quantities—this plan of treatment, varied according to the prevailing circumstances, was pursued through the whole complaint.

The application of cold water was not repeated after the first day. The mercurial was continued until it induced its febrile effect and soreness of the gums, which it did in two or three days: and when those symptoms had subsided, they

were again excited by a fresh application of the mercury. An ounce of bark, sometimes more, was taken in the day, and at a medium, about a pint and half of wine: the portions of wine and bark however were very uncertain, some days they were taken in large doses, in others scarce any could be taken, on account of the dissiculty of swallowing. The quantity of laudanum was regulated by the severity of the spasms—in common she might take three or four drams in the day, but sometimes between two and three ounces.*

^{*} My affiftant having occasion to attend a person whose thigh I had amputated in the same house, gave in the space of sourteen hours, one thousand drops of laudanum: it was remarked that the laudanum, in whatever quantity she took it, never procured sleep, or impeded the alvine excretion.

I considered her in very imminent danger until the beginning of May, when the disorder began to abate: the middle of the month she could admit of being taken down stairs, but she could not walk across the room for a fortnight after that time—indeed it was not until the latter end of June that she was able to take even moderate exercise; if she fatigued herself she was certain to suffer more or less from the spasms.

Since then her health has very much mended, but she has been obliged to have frequent recourse to the laudanum, on account of the spasms in her stomach, and in various parts of the body; one third of a common wine glass is her usual dose.

Dd

number

commented the followings, an inunite

About

About nine years fince, this unfortunate woman, while she was living at Mrs. Hardwines boarding school at Greenwich, drank by mistake a draught of beer, in which a large quantity of powder of cantharides had been mixed, and which was intended by the coachman as a love potion for his fellow fervant. In half an hour, she was taken with violent pain in the stomach, and bowels; great pain and difficulty of making water came on, and at length a total suppression of stools and urine; the pain was fo intenfe as to render her highly delirious for feveral days. The urine was regularly drawn off by the catheter—but a vast variety of means were used without success, for the removal of the inflammation, and the obftruction of the bowels-among thefe she enumerated the following; an infinite number number of purgative medicines of every kind; glifters in great abundance—the fumigation of tobacco, three times a day for five days, continued fifteen or twenty minutes each time—the frequent use of the warm bath—and a copious application of cold water.-The costiveness notwithstanding continued twenty five days, and she imputed its removal to the use of crude quickfilver given in the dofe of one ounce twice a day. She had not a natural stool for twelve months after. She repeatedly affured me the cantharides did not produce the least tendency towards the effect they were intended to accomplish---that, however, might be owing to the violence of the inflammationa much weaker dose might have produced a different effect.

CASE II.

Elizabeth Wood, about twenty five years old, naturally of a weak conflitution, and much broken down by illnesses of various kinds, was attacked with a low fever:--in a month it abated; and then for a week she was afflicted with fpasms in the bowels; while these were upon her, she was taken with what the affistants called Hysterics, but which in reality was a species of Tetanus, for the head and back were very much retracted, fo as to form the arch, and there was confiderable stiffness in every part, except the jaw, which was never perceived to be locked, although frequently convulfed, and the tongue was often darted fpaffpasmodically out of the mouth. There was considerable difficulty in swallowing when the spasms were upon her, but when they were off, she was capable of taking nourishment without any material inconvenience. She was always so much in her senses as to know those about her, but she had often a certain degree of mild delirium and a wildness in her eyes.

The fits continued upon her the greatest part of the day, and for nine days she had not an interval of ten minutes at one time:—at the expiration of the nine days, however, all her spasmodic and convulsive complaints, quitted her somewhat suddenly; her appetite returned, and she gradually mended. As soon as she began to grow better, a violent itch made its appearance which for a long time withstood the usual remedies.

Dd 3

I did

I did not fee this case until the eighth day of the disorder:—very little had then been done either by diet or medicine, for she had taken only three bottles of wine, and a little hollands, during the whole time, and one vial of drops, composed of one ounce of laudanum and two ounces of aromatic spirit.—I directed that forty or fifty drops of laudanum should be given every two hours, and as much wine and spirits as could be got down:—what quantity that was I cannot say, but soon after the spasms quitted her entirely, and she has not had any return of them since.

donly 3 how apposite returned, and the gradually mended. Wastoon as the began

appearance which for a long time wife-

flood the utual remedies.

Cases terminating fatally.

CASE III.

A young woman twenty years old, employed in getting in the harvest, five or six weeks since run a thorn into her foot, but it healed in a few days without any inconvenience: since then has been exposed to the night air: but it does not appear to have been in a degree any ways uncommon to those kind of people.

On Monday, Sep. 6. in the afternoon, the was taken with a chilliness, and soon after she perceived a foreness, and pain in the mouth, she continued however to pick hops all this day, and by way of proving still further that she was not at Dd 4 this

this time materially affected, I was informed that she sung several songs with considerable spirit.

On Tuesday——she walked to the hop ground, about half a quarter of a mile distant: she there picked hops the greater part of the day. In the afternoon she complained of soreness and pain in her bones; and in the evening, for the first time she mentioned the stifness of the jaw.

Wednesday morning—appeared worse: she now complained much of her jaw, and of the pain in the bones: she had sudden convulsive twitches in her back, but none were observed in any other part. She drank some caudle—some milk—and likewise a little beer, but they were taken with some difficulty. In the evening the contraction in her back, and the stifness in the jaw, were materially increased;

creafed; she was however able to set up, and likewise to stand upon her feet.

Thursday morning—she was faid to be better, her jaw was more opened, and the pains in her limbs were easier—about noon she became much worse, and was convulsed all over, but at four o'clock she was able, by the assistance of two people, to walk a short distance to the cart that was to remove her to the Parish house.

Friday I faw her at two o'clock.—Her jaws were firmly and compleatly locked—the whole muscular system was in a rigid state, but there was likewise a constant contraction in the muscles of the neck, back, and loins, and which in some measure extended to every other part of the body.—Her pulse was quick and feeble, and her senses appeared very correct.

With

With much pains and patience, I introduced two or three grains of opium into the mouth, and afterwards a table fpoonful of wine-on attempting to fwallow it, the most dreadful spasms instantly enfued; the body was rigidly bent backward, forming a most perfect opisthotonus and the action of the muscles of the throat and face was fo intense as to threaten immediate fuffocation: in ten minutes it fubfided, and when the had recovered her usual state we made another attempt---the fame fymptoms enfued, and they returned again on a third trial made a fhort time after-in every one of these attempts a fmall quantity of wine and laudanum was got down, and she appeared more composed afterwards, I defired that no opportunity should be omitted of getting them down as often as possible.

I had made feveral enquiries concerning her having pricked and wounded herfelf, but was conftantly answered in the negative-on repeating the question however feveral times, she recollected what I have already mentioned at the beginning of the case, that five or fix weeks before a thorn had run into her foot-as foon as I had this information I examined the part, and finding the fcar very evident, made feveral deep incisions into and about it, and having nothing better at hand, plugged them with pepper and oil of turpentine, intending to excite as great a degree of inflammation in the part as I could.

Cold water was poured over her feveral times in confiderable quantities, and two ounces of the strongest mercurial ointment was in the course of the afternoon and night night rubbed into the leg of the wounded fide and into the neck and throat:—none of these remedies however produced any good effect, for she died at seven o'clock next morning, having taken from the time I saw her (seventeen hours) eleven grains of opium—sifty drops of laudanum, half a pint of port, and sive glasses of spirits.

CASE IV.

Balfover, a fine flout lad, about eighteen years old, was feen by Mr. Elyard, a young gentleman residing with me, Oct. 10, 1793. He was informed that

that he had had a foreness of the throat three or four days, but that the day before it had increased so much he could scarce swallow—at the same time a disorder in the stomach came on, which increasing with the soreness of the throat, rendered the swallowing much more dissicult.

Mr. Elyard, immediately discovered that he had the Tetanus and Locked Jaw—all the muscles of the body were in a state of rigidity, but those of the trunk, and inferior extremities, were more permanently affected. When he lay still and the spasms were moderate, his teeth might be separated the tenth of an inch—but when from agitation of his mind, exertion of his body, an attempt at swallowing, or any other cause, the spasms came on, the sight was truly distressing—

it appeared as if every muscle in the body was in a state of the most extraordinary exertion-every two or three feconds the body would be bent a little backwards, fo as to rest on the head and the heels-in an instant it would become strait, so that the patient would fometimes for a quarter of an hour together he continually jumped up and down in his bed with confiderable violence. At the fame time the muscles of the face became convulfed to a very confiderable degree, infomuch that the features were entirely altered, and the face, particularly round the eyes, was, from the violent action of the muscles, inflamed fo as to refemble the erifypelas. The jaws were then perfectly closed; and the intercostals, the diaphragm, and the abdominal mufcles, being affected in the fame manner, respiration became

very materially impeded. It was remarkable, but he appeared to have the free use of his tongue, when every other part of the body capable of spasmodic action, but the surrounding parts more particularly, were so powerfully excited. Deglutition was wholly impracticable when the spasms were upon him, and when they were off, it was attended with considerable inconvenience, very frequently inducing a violent return. His senses appeared at all times to be very perfect.

On examination it was found he had run a thorn into the fide of his thumb, and one, half an inch in length, was removed from thence, after having been there a fortnight.

Three drams of strong mercurial ointment were directed to be rubbed in—as much much wine and brandy to be given as possible, and one grain of opium every two hours.

been paid to the directions given yesterday, on account of the difficulty in getting the wine and medicines down; I however got him to take a dose or two of laudanum and some wine, and poured cold water over his body and extremities for three quarters of an hour—I ordered it to be repeated several times in the day, but in the evening sinding neither that or any of the other remedies had been pursued, I had him removed to a house where I was certain every necessary attention would be paid him.

reftly better. The cold water had been used;

used; he had drank a bottle of wine in the night—a pint of milk porridge—and taken three drams of laudanum—his swallowing, at times therefore, was very free.

13th. The fits of spasm, such as were described on the first day, had returned frequently and feverely, but did not continue fo long-once or twice also in the course of the day, it appeared as if he had a mild epileptic fit, joined with the tetanus, for he foamed at the mouth, and exhibited other characteristic appearances, although he fcarcely feemed to have loft his fenses. On coming out of these fits as well as the others, he now began to cry out for air-the windows and door were therefore opened, and he was fanned strongly with a large fan; from this he derived great pleafure, and the cool air refreshed him so much, that he would infift upon being got to the window after

each fit. I proposed to him the application of the cold water at fuch times, to which he readily confented, and the comfort he experienced from it was so considerable, that he always cried out for it afterwards--indeed it became almost inconvenient to the affiftants, for notwithstanding the season, he would remain in the tub half or three quarters of an hour at a time, five or fix times a day, or even oftener, with his legs immerfed to the calves, and large bowls of fresh cold water continually pouring over all parts of the body. In this state he was more foothed and quiet than in any other; his joints became more flexible and he could open his jaw wider than at any other time. Whenever he had occasion to be removed, it was not in his power to afford himself the most trifling affiftance-when he was raifed by his head and shoulders, there was not the least

least motion in the spine or at the pelvis, the body was of consequence perfectly strait—raising him by his heels also, the weight of the whole body rested upon them and his head.

14th. He continued much the same as yesterday-at times the rigidity was abated fo that the jaws could be separated the third of an inch-the arms also could be moved three or four inches from the body, and the motion of other parts were in proportion, but when the fpafms came on, they were nearly as violent as ever, and three or four times he appeared to have a return of the epileptic affection-as this however was but moderate—as his fenfes were extremely perfect-as he fwallowed in the intervals of the spasms freely, and took wine and laudanum in confiderable quantities (about an ounce of laudanum in the day) --- and as very frequent re-Ee 2 courfe course was had to the cold water—I entertained considerable expectations that all would end well. On the

15th. In the morning he appeared manifestly better—the return of the spasms was less frequent, and not so intense in their attack—about noon however, the epileptic paroxysm supervened, and he died suddenly.

The difficulty of fwallowing in every one of these cases, the diffress it sometimes occasioned to the patient when urged so to do, and the utter impossibility of getting one drop down upon many occasions—often induced me to think, that if within a year

a year, or even a longer period, they had been bit by a dog or any other animal, they would univerfally have been fupposed to labour under the hydrophobia—and I should certainly have had the merit of curing that incurable disorder. From these cases therefore, as well as from some peculiar instances of hysteria and epilepsia that I have witnessed, I cannot doubt but that all those cases of hydrophobia recorded to have been cured, were not hydrophobia properly so called, but disorders of the nature I have just mentioned,

From thefe circu therefore, as well as from doubt but that all those cases of hydro-

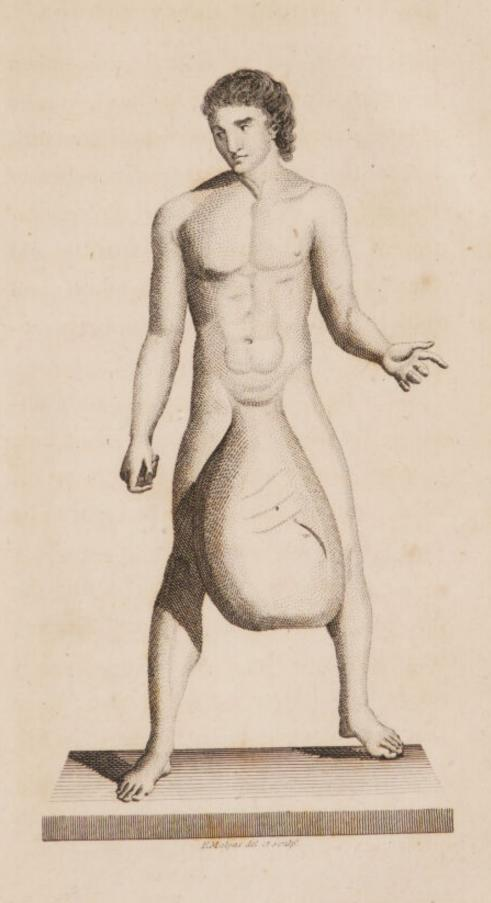
Account of an Uncommonly large Tumour of the Scrotum.

perceived if, but for feveral years, when


Robert Arnold, whose very extraordinary case I now relate, is thirty one years old. The account he gives of the first appearance of his complaint is not so distinct or satisfactory as I could wish-What I learn is, that about fix years ago he received a confiderable blow on the lower part of the belly and fcrotum, and that foon after he perceived a fwelling the fize of an egg in the right fide of the fcrotum. For this he applied to feveral quacks, and trufs-makers, who frequently, he fays, returned it into the abdomen, except a portion equal to the fize of a walnut; and not only when he first Ee 4 perperceived it, but for feveral years, when it was nearly the fize of his head, was he able to return almost the whole contents, but as the tumour was never perfectly reduced, he could not bear the application of the steel truss, all that he did therefore was to use a suspensory, and this I believe was seldom properly applied.

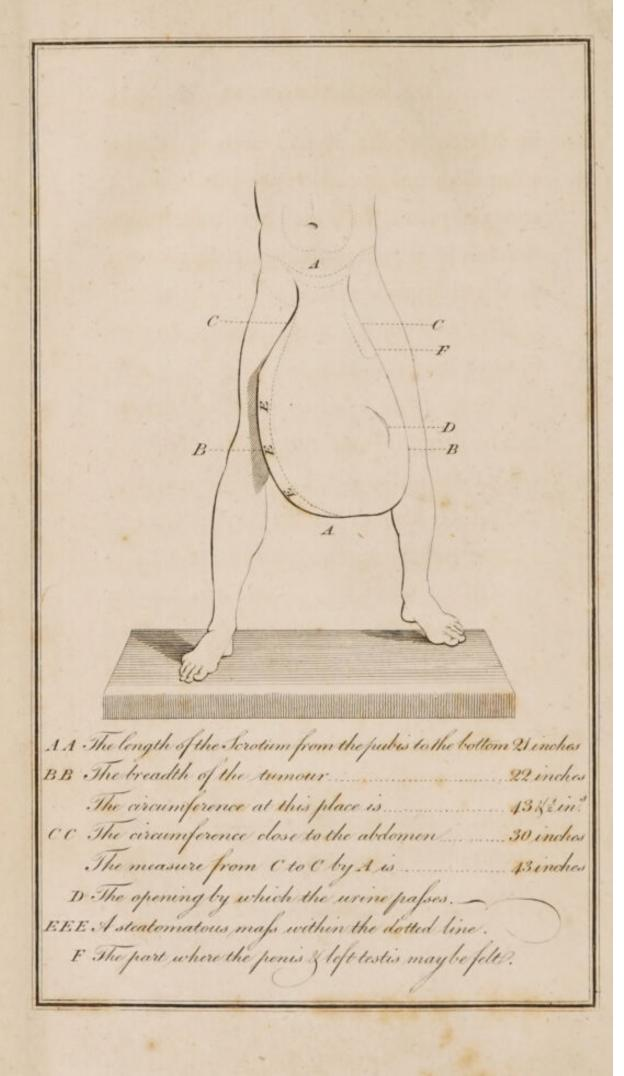
The right testicle was evidently difeased, for when he last felt it, at the time that the tumor was half as large as his head, he could distinctly perceive it to be nearly the size of his sist.

The increase of the tumour during the first four years was not very considerable: he imagines at the end of that period it might be nearly as big as his head: since that time however it has increased in size very rapidly, and when I first saw him









in March 1794, it had arrived at the aftonishing magnitude represented in the annexed plates, in which particular attention has been paid to delineate the parts in their exact proportion.

The following are the prefent dimenfions of the Scrotum,

Inches. The length from the pubis to the botom - - - 21 The breadth at B. B. - 22 The largest circumference at B.B. - - - 43½ The fmallest circumference at C. C. - - - 30 The fegment, or measure from C. to C. by A. - - 43

I was at confiderable pains to get the weight of this tumour, which I at length accomplished by means of a proper fufpenfory

426 UNCOMMONLY LARGE TUMOUR

penfory and steelyard, and found that it required to keep it suspended one inch from the bed on which he was lying, at least SIXTY POUNDS.

The tumour which in appearance is not very much unlike an inverted uterus, is pretty regular in its form: fomewhat harder at the upper, and more elastic at the lower part, affording to the touch very much the fame fenfation with old hernia that are flightly strictured. It may fometimes be lessened by pressing a portion of its contents into the abdomen; there is an evident passage of air from the scrotum, and the fame noise is heard in it which is usual when air is confined in the intestines: as foon as the the air escapes into the abdomen, it appears to purfue the tract of the colon, and is prefently after evacuated.

The parts forming the ferotum, that is the fkin, cellular membrane, and fac, are, as may be imagined, very much thickened; as nearly as I can judge they may be an inch thick. The veffels of the skin particulary the veins are of course very considerably enlarged: the principal trunk is not much less than my little finger. The penis has been hid these two years, but is distinctly to be felt on the upper part of the left fide of the tumour, and near it the left testicle of its usual fize. The urine is evacuated by a large femilunar opening on the left fide, midway between the pubis, and its lower extremity. In making water he stands up and the urine is projected in a full stream immediately from the opening, without running down the tumour, into the pot beneath. On the right fide is a long irregular steatoma amounting to perhaps perhaps fix or eight pounds, which is noticed in the plate by a dotted line: this part he fays is without feeling.

Mr. Arnold is, I imagine, about five feet five inches high, naturally fat, and was for his age particularly fo about the belly: As foon, however, as the tumour began to encrease, he grew less in his belly, and is at this time smaller than natural, altho' the membrana adiposa is there very much loaded with fat: it seems evident therefore that a large share of the contents of the abdomen must have passed into the tumour.—The skin of the lower part of the belly and the perinœum was scarcely drawn at all downwards, and the naval occupied its natural place.

He rifes about the usual time in the morning, and is able with great care and attention to get up and down stairs: he has not used any suspensory, so that the weight

weight of the tumour is extremely inconvenient to be borne more than two minutes at one time, and when he stands he is obliged on account of its size to keep his feet a full yard as afunder. As soon as he gets down stairs he lies upon a sopha, and seldom moves from it until he returns to bed.

He has never experienced any difficulty in regard either to his stools or urine. His general health he informs me has been very good, and he at this time appears as hearty, as healthy, and in as good spirits, as any man breathing.

In April 1793, without any previous pain, inflammation or unufual inconvenience of any kind whatever, the lower part of the scrotum burst, and discharged in the space of a few minutes, a gallon of what he expresses to be "a very thick,

liver

430 UNCOMMONLY LARGE TUMOUR

liver like, half digested matter"—the opening became pretty considerable, but it healed in about six weeks; the discharge, I was informed, had no feculent or ill smell.

What the precise nature of this tumour may be, is impossible at present exactly to ascertain:—it seems however sufficiently evident, that there is a descent of a very large portion of the contents of the abdomen, and there can be no doubt, from the size of his belly formerly, that the omentum and mesentery are loaded with a considerable quantity of fat: these I imagine occupy the superior part, which, as I mentioned before, is the sirmer portion of the tumour: the remainder consists, as I apprehend, of the diseased right testicle, which

which is most probably by this time much enlarged, and a considerable quantity of some sluid similar perhaps to that which was so plentifully evacuated about a year since.

I am favored with the following history by Mr. Cline, the present respected lecturer on Anatomy and Surgery at St. Thomas's Hospital; it is the case of a gentleman of high literary reputation. It is dated April 2d. 1794.

"Mr. G——was fifty-feven years old, of a corpulent habit, and had a tumour in the scrotum which extended from the left groin to his knees: it had been form-

432 UNCOMMONLY LARGE TUMOUR.

ing more than thirty years. The inferior part of the tumour was a hydrocele, and the fuperior a hernia. The hydrocele had been tapt three times, and at the last operation six ale quarts of sluid were discharged: three days after which he died.

In examining the body, the hernial fac was found to contain nearly all the omentum and the greater part of the colon: these were much inflamed, adhering in many parts to each other and also to the hernial fac. The stomach extended from the diaphragm, almost to the abdominal ring of the lest side:—it appeared to have been drawn into this extraordinary situation by the omentum. As the tunica vaginalis had been emptied a short time before his death, it only contained about a quart of sluid. The testicle was without any diseased appearance."

April 15th. 1794.

METEOROLOGICAL TABLES:

EXHIBITING AN

ACCURATE AND COMPREHENSIVE VIEW

OF THE

VARIATIONS

OF THE

BAROMETER, THERMOMETER, HYGROMETER,

WINDS AND WEATHER;

AND THE

QUANTITIES OF RAIN AND EVAPORATION

IN

EVERY MONTH, FOR NINE YEARS,

From 1786 to 1794 inclusive.

EXPLANATION.

THIS account of the weather is an abflract of probably the most accurate and extensive
Journal ever published.—It was undertaken with the
view of observing the influence of the perceptible
properties of the atmosphere on the human constitution, and the share its changes had in the production and continuance of diseases. Apprehending it
might be of material affishance to others who may be
desirous of prosecuting the same subject, I willingly
make it public, hoping those who are in possession of
similar accounts, will, for similar reasons, be induced
to follow my example.

THESE Tables require very little explanation. The Columns for the Barometer, Thermometer and Hygrometer, and for the Rain and Evaporation, are sufficiently clear. The direction of the Wind, as well as all the other circumstances, was observed three times

times a day—at 8 in the morning, 3 in the afternoon, and at 10 at night:—the figures therefore shew
the number of times the Wind was observed to blow
in that particular direction; and all those figures added
together will be found to amount to three times the
number of days in that month. With respect to the
strength of the Wind, I have followed the usual method—1, indicates the lowest degree of wind—4, a violent storm—2, and 3, the intermediate degrees. In
the column of the Weather, the degrees of cloudiness
are marked in a similar way—1, the smallest—4, the
greatest—and 2, and 3, the intermediate degrees.

DIRECTIONS TO THE BINDER.

THE Meteorological Tables to be placed in fuccession according to their dates, inserted at the top of the first column in each; to face each other in pairs; and the superstuous margin at the top and bottom should be cut off, to avoid folding up.



DOM:	Editor College	CHEST STREET	ALIE THE	neronitics		and the latest the lat	emach Marie	CONTRACT	DESCRIPTION OF	Navitari Market	Services.	RA	I N.	EV	APOR	ATIC	N.	DEW
1786	BAROM.	Ther.	Ther. Sun.	Hygr.		WI	1			АТ	HER.		total in				total in	
				0	-	oints.		Streng.		- 1	C1	THE RESIDENCE AND	month.	in 1 day.	I day.	daily.	month.	month
Jan.	H. 30 73 L. 28 48 M. 29 59 V. 02 25	L. 15 M. 39	*	H. 89 L. 40 M. 96 V. 49	W. 14 N. 3 S. 10	S.E. S.W. N.E. N.W	35	No. 2 No. 3 No. 4	Rain Snow Fog	000	Cl. 1 0 Cl. 2 0 Cl. 3 0 Cl. 4 0	*	3.059	*	*	*	*	*
Feb.	H. 29 98 L. 29 16 M. 30 04 V. 00 82	L. 31 M. 39	*	H. 85 L. 51 M. 69 V. 34	W. 47 N. 7	S.E. S.W. N.E. N.E.	22	No. 3	Rain Snow	01	Cl. 2 0 Cl. 3 0 Cl. 4 0	*	0.760	*	*	*	*	*
Mar.	H. 30 02 L. 29 13 M. 29 03 V. 00 89	L. 29 M. 36	*	H. 85 L. 33 M. 47 V. 52	W. 1	S.E. S.W. N.E. N.W	16	No. 2	Rain Snow	0 0	Cl. 1 0 Cl. 2 0 Cl. 3 0 Cl. 4 0	*	1.483	*	*	*	*	*
Apr.	H. 30 06 L. 29 05 M. 29 30 V. 01 01	L. 31 M. 48	*	H. 85 L. 28 M.65 V. 57	E. 10 W. 12 N. 7	S.E. S.W. N.E. N.W	39	No. 2	Rain Snow	0 1	Cl. 1 0 Cl. 2 0 Cl. 3 0 Cl. 4 0	*	1.102	*	*	*	*	*
May	H. 30 30 L. 29 50 M. 28 83 V. 00 80	L. 47 M. 56	*	H. 72 L. 14 M. 63 V. 58	E. 27 W. 15 N. 0	S.E. S.W. N.E. N.E.	32 10	No. 1 No. 2 No. 3	Clear Rain Snow	000	Cl. 1 0 Cl. 2 0 Cl. 3 0 Cl. 4 0	*	2.161	*	*	*	*	*
June	H. 30 14 L. 29 30 M. 29 18 V. 00 84	L. 49 M. 64	*	H. 85 L. 24 M. 67 V. 61	E. 6 W. 12 N. 0	S.E. S.W. N.E. N.W	31	No. 1 No. 2 No. 3	Clear Rain Snow	0 0	Cl. 1 0 Cl. 2 0 Cl. 3 0	*	1.805	*	*	*	*	*
Tolar	H. 30 04 L. 29 54 M. 30 14 V. 00 50	L. 52 M. 60	*	H. 70 L. 20 M. 35 V. 50	E. 0 W. 10 N. 0	S.E. S.W. N.E. N.W.	71	No. 2 o No. 3	Clear Rain Snow	0 0 0	Cl. 1 0 Cl. 2 0 Cl. 3 0 Cl. 4 0	*	0.618	*	*	*	*	*
Aug.	H. 30 20 L. 29 14 M. 29 58 V. 01 06	L. 50 M. 61	JL.	H. 72 L. 18 M. 65 V. 54	E. 9 W. 4 N. 0	S.E. S.W. N.E. N.W	33	No. 2	Rain Snow	00	Cl. 3 0	*	2.389	*	*	*	*	*
Sept.	H. 30 27 L. 29 20 M. 29 96 V. 01 07	L. 45 M. 53	*	H. 78 L. 23 M. 58 V. 45	E. 0 W. 16 N. 0	S.E. S.W. N.E. N.W	45	No. 2 (Rain Snow	0 .	Cl. 3 0	4	2.726	*	*	*	*	*
oa.	H. 30 16 L. 28 90 M. 29 79 V. 01 26	H. 58 L. 30 M. 46	*	H. 89 L. 44 M. 71 V. 45	E. 1 W. 13 N. 12	S.E. S.W. N.E. N.E.	10 24 1 05 1	No. 1 (No. 2 (No. 3 (Clear Rain Snow	000	Cl. I o		3-279	*	*	*	*	*
Nov.	H. 30 40 L. 28 60 M. 29 72 V. 01 80	L. 29 M. 38	*	H. 90 L. 59 M. 76 V. 31	E. 16 W. 0 N. 32	S.E. S.W. N.E. N.W.	81	No. 2 o	Clear Rain Snow	0 0	Cl. 3 0	*	2.948	*	*	*	*	*
Dec.	H. 30 57 L. 28 90 M. 28 44 V. 01 67	L. 30 M. 38	*	H. 94 L. 64 M. 89 V. 30	E. 0 W. 15 N. 0	S.E. S.W. N.E. N.W.	49	No. 1 0 No. 2 0 No. 3 0	Clear Rain Snow	0 0	Cl. 1 0 Cl. 2 0 Cl. 3 0	*	1.466	*	*	*	*	*
The Year	H. 30 73 L. 28 48 M. 28 63 V. 02 25	L. 15 M. 48	*	H. 94 L. 14 M. 66	E. 86 W. 156 N. 87	S.E. S.W. N.E. N.W.	45 1 380 1 132 1	No. 1 0 No. 2 0 No. 3 0	Clear Rain Snow	000	Cl. 1 0 Cl. 2 0 Cl. 3 0		23.796	*	*	*	*	*

-	CONTRACTOR AND ADDRESS OF THE PARTY AND ADDRES	CONTRACTOR OF	e of about or	SECURIOR SEC	THE REAL PROPERTY.	Richmonerle	NAME AND ADDRESS OF THE OWNER, OF THE OWNER, OF THE OWNER,		Drest/ear	saleste.		of the last	-	-	PRINTER PRINTER	united Attraction of	of the State of the London	THE PERSON NAMED IN	Publicaments to	TO SHEW STAND	and-entitleten
1787	BAROM.	Ther. Shade.	Ther. Sun.	Нуя	gr.		W I I	1	S. Stren	gth.	WE	TAS	HER		R A greatest in 1 day.	total in	greatest	APOR leaft in 1 day.	mean		
Ton	H. 30 54 L. 29 39 M. 30 10 V. 01 15	L. 15 M. 37	*	L. M.	27 E. 75 W 93 N. 52 S.	19 1	S.E. S.W. N.E. N.W.	0 27 12	No. No.	1 91 2 2	Clear 2 Rain Snow Fog	5 4 !	Cl. 2 Cl. 3	11 4 13	*	0.676		000	006	0.192	
	H. 30 24 L. 28 42 M. 29 84 V. 01 82	L. 32 M. 43	*	L. M.	65 W 94 N 55 S.	. 3	S.E. S.W. N.E. N.W.	67	No.	2 2 3 19	Clear i Rain i Snow Fog	12:	Cl. 2 Cl. 3	II	*	1.214	085	004	023	0.661	015
Mar.	H. 30 42 L. 29 06 M. 29 49 V. 01 36	L. 32 M. 45	*	L. M. V.	52 W 80 N 58 S.	7. 7	S.E. S.W. N.E. N.W.	55 0	No. No. No.	2 14 3 7 4 1	Clear 2 Rain 1 Snow Fog	0 0	Cl. 2 Cl. 3 Cl. 4	18	*	2.097	104	020	054	1.754	031
Apr.	H. 30 34 L. 28 90 M. 29 75 V. 01 44	L. 37 M. 46	*	H. L. M. V.	96 E 44 W 69 N 52 S.	. 21	N.E.	31	No.	2 27	Clear Rain Snow Fog	91	Cl. 2 Cl. 3	21	*	1.064	134	010	078	2.671	608
May	H. 30 15 L. 29 20 M. 29 76 V. 00 95	L. 36 M. 53		H. L. M. V.	95 E 27 W 56 N 68 S.	7. 13	S.E. S.W. N.E. N.W	7	No.	2 27	Clear: Rain Snow Fog	6:	Cl. 2 Cl. 3	15 16 12	*	1.693	208	037	135	4.793	016
June	H. 30 00 L. 29 35 M. 29 66 V. 00 65	L. 45 M. 59		H. L. M. V.	75 E 13 W 42 N 62 S.	. 18	S.E. S.W. N.E. N.W.	30	No.	3 1	Clear Rain Snow Fog	8	Cl. 3	16 11 12	*	0.731	265	035	162	4.873	009
July	H. 30 25 L. 29 20 M. 29 65 V. 01 05	L. 53 M. 61	*	H. L. M. V.	97 E. 12 W 47 N 85 S.	. 17	S.E. S.W. N.E. N.W	54	No.	3 2	Clear: Rain Snow Fog	13	Cl. 2 Cl. 3	15	*	5.139	231	050	1 53	3.104	007
Aug.	H. 30 26 L. 29 10 M. 29 03 V. 01 16	L. 50 M. 60	*	H. L. M. V.	82 E. 21 W 46 N 61 S.	. 11	S.E. S.W. N.E. N.W	45	No.	3 4	Clear Rain Snow Fog	12	Cl. 2	18	4	1.102	235	073	t 35	4.855	004
Sept.	H. 30 30 L. 29 10 M. 29 79 V. 01 20	L. 44 M. 57		H. L. M. V.	87 E 30 W 53 N 57 S.	7. 7	S.E. S.W. N.E. N.W.	31 41	No.	2 16	Clear Rain Snow Fog	8	Cl. 2	22	*	1.000	129	037	085	2.596	035
Oct.	H. 29 95 L. 29 15 M. 29 47 V. 00 80	L. 36 M. 50	*	H. L. M. V.	37 W 70 N 73 S	7. 19	S.E. S.W. N.E. N.W	58	No.	3 3	Clear Rain Snow Fog	16	Cl. 2 Cl. 3	11	-L	2.774	087	001	052	1.632	018
Nov.	H. 30 20 L. 29 03 M. 29 63 V. 01 17	L. 23 M. 40	*	M.	95 E 55 V 74 N 40 S.	v. 6	N.E.	41	No.	3 10	Clear Rain Snow Fog	6	Cl. 2 Cl. 3	11	*	2.191	111	001	Q26	0.688	000
Dec.	H. 30 27 L. 29 10 M. 30 63 V. 01 17	L. 29 M. 42	*	L. M.	67 V 89 N 43 S	V. o	· N.E.	53	No.	2 14	Clear Rain Snow Fog	7	Cl. 2 Cl. 3	1	1	3-493	036	000	908	0.290	000
	H. 30 54 L. 28 42 M. 29 73 V. 02 12	L. 15 M. 49	*	L. M.	12 V 67 N	V. 150 V. 039	S.W.	471	No. 2	3 80	Ra. 1 Snow	11	Cl. 2 Cl. 3	14	*	23.17	265	000	076	28.109	143

6.

		FIRE								
										(etc)
-				-			105	2 (573)	the world	
		350	000	Res	0.736				o wone	
					Lanciano				5 20,4	
					4.59					
				-						
									a mail	
				5-4					Lain 2	
				Set					o wone	
							82			
	-		-	-	-	-				32
									S. nin S.	
						875.0	100			
									R WORK	
		-	-	15						
								2003		
002	100.5		200		diaz	004.0		. 10	to would	6
									You sol	
	-									
									- ox min Si	
		1000			3.457					
							100		10 203	
-			-		-	la contract	-			
				T men						
				DEC			DE.	2 10	Fig. wrond	
							111			
	-	-	-	-						
									Cleuzz !	
		777								
									, a min	
	208.5				1928.5				17	
									O wood	
	-									
										OI.
						depo				
								1.45	100	
				-						77.
									155 7	
								2010		
								1 1 70		
								CL 2 2		
								CL 2 2	the world	

	-		-	-	-	and colored	CHICAN	MAN AND AND AND AND AND AND AND AND AND A	markers	Mark Care	en en en en	-	РА	IN.	FV	APOR	ATI	O N	D F W
1788	BAROM.	Ther. Shade.	Ther. Sun.	Hygr.	P	W I	1	Stren	gth.	WEA	THE	R.		total in	greatest	Heaft in	mean	total in month.	
Tan	H. 30 63 L. 29 80 M. 29 89 V. 00 83	L. 25 M. 39	474	H. 107 L. 65 M. 86 V. 42	E. c W. 17 N. 8	S.E. S.W. N.E. N.E.	2 37 15	No.	1 28 2 38 3 21	Clear 22 Rain 7 Snow o Fog 5	C1. 2	26	0.155	0.736		000	026	0.794	
Feb.	H. 30 15 L. 28 60 M. 29 54 V. 01 55	L. 32 M. 41 V. 20	*	M. 93 V. 53	W. 0 N. 1 S. 1	S.E. S.W. N.E. N.W	45	No. No.	2 3 4 4 0		Cl. 2 Cl. 3 Cl. 4	16 11 38	0.730	2.598	065	000	020	0.597	000
Mar.	H. 30 03 L. 29 15 M. 29 48 V. 00 88	L. 30 M. 41 V. 28	*	M. 69 V. 71	W. 6 N. 1 S. 6	S.E. S.W. N.E.	27 18 . 16	No.	2 38 3 5 4 0		Cl. 2 Cl. 3 Cl. 4	21 23 28	0.694	1.406	138	018	046	1.432	000
Apr.	H. 30 05 L. 29 58 M. 29 63 V. 00 47	L. 33 M. 50 V. 36	*	M. 54 V. 63	W. 53 N. 53 S.		9 3 . to	No. No.	2 15 3 15 4 3	Clear 15 Rain 2 Snow 2 Fog 0	Cl. 2 Cl. 3 Cl. 4	16 15 20 20	0.278	0.675	215	038	069	2.061	000
May	H. 30 28 L. 29 45 M. 29 90 V. 00 73	L. 45 M. 58 V. 38	*	M. 39 V. 80	W. 16 N. 5		26	No. No. No.	2 21 3 0 4 0	Clear 25 Rain 4 Snow o Fog o	Cl. 2 Cl. 3 Cl. 4	14 12 31 7	0.490	1.246	344	047	161	5.003	002
June	H. 30 18 L. 29 35 M. 29 80 V. 00 83	L. 47 M. 61 V. 21		L. 9 M. 43 V. 76	W. 8 N. 6 S. 1	S.E. S.W. N.E. N.W	26 31 . 13	No. No.	2 15 3 6 4 0	_	Cl. 2 Cl. 3 Cl. 4	20 15 12 12	1.240	3-457	318	032	162	4.863	000
July	H. 30 15 L. 29 60 M. 29 78 V. 00 55	L. 52 M. 59 V. 28		L. 20 M. 47 V. 62	W. 39 N. 6 S. 1	S.E. S.W. N.E.	45	No. No.	2 14 3 4 4 0		Cl. 2 Cl. 3 Cl. 4	26 22 16 14	0.640	2.143	230	086	175	5.421	000
Aug.	V. 01 22	L. 51 M. 61 V. 29		M. 44 V. 63	W. 42 N. 6 S. 2	N.E.	5 17	No. No.	2 16 3 1 4 0	Clear 25 Rain 8 Snow o Fog o	Cl. 2 Cl. 3 Cl. 4	25 17 9	0.905	0.738	296	001	137	4.248	003
Sept.	H. 30 14 L. 29 28 M. 29 87 V. 00 86	L. 47 M. 57 V. 29		L. 29 M. 59 V. 55	W. 12 N. 1 S. 2	N.E.	35	No. No.	2 7 3 9 4 4	Clear 35 Rain 4 Snow 0 Fog 2	Cl. 2 Cl. 3 Cl. 4	13 13 18	0.605	2.859	138	016	080	2.408	053
oa.	H. 30 48 L. 29 50 M. 30 08 V. 00 98	L. 30 M. 50 V. 33		L. 34 M. 56 V. 41	W. 1 N. 13 S.	N.E.	35 12 . 6	No. No. No.	1 62 2 16 3 12 4 3	Clear 26 Rain o Snow o Fog 2	Cl. 1 Cl. 2 Cl. 3 Cl. 4	10 26 21 8	0.048	0.168	125	024	063	1.941	051
Nov.	H. 30 39 L. 29 49 M. 30 15 V. 00 90	L. 25 M. 42 V. 33		L. 34 M. 64 V. 52	W. N. S.	N.E.	34	No. No.	2 14 3 3 4 3	Clear 37 Rain o Snow 3 Fog 3	Cl. 2 Cl. 3 Cl. 4	7 11 10 19	0.322	0.735	076	000	026	0.789	084
Dec.	H. 30 26 L. 29 46 M. 30 14 V. 00 80	L. 11 M. 30		H. 82 L. 44 M. 65 V. 38	E. W. 20 N.	S.E. S.W. N.E.	. 14 21	No. No.	1 49 2 27 3 12	Clear 35 Rain o Snow 13 Fog 3	Cl. 1 Cl. 2	6 5 18 13	0.042	0.049	050	050	001	0.050	010
The Year	H. 30 63 L. 28 60 M. 29 83 V. 02 03	L. 11 M. 49	, and	L. 09	W. 229 N. 5	S.W. N.E.	360	No. 2 No. 3	224	Cle. 254 Rain 53 Snow 18 Fog 15	Cl. 2	184	1.240	16.810	344	000	080	29.607	207

-	-	na sektrada	-	-	-	ni de sado		pdist		-	to be divined	-	-	-	derman transp	The latest designation of	and a second		-
1 - 2 -	RADOM	Ther.	Ther.	T.			wi	NI	S.	W P A	CHER		RA			APOR leaft in			DEW
1709	BAROM.	Shade.	Sun.	my	gr.		Points.		Strength.	WEA	THEF		in 1 day.	month.	in I day.	I day.	daily.	total in month.	total in
Jan.	H. 30 73 L. 28 48 M. 29 55 V. 02 25	L. 15 M. 35		5 H. L. M. V.	40	E. 1 W. 1 N.	4 S.E. 4 S.W. 3 N.E. 0 N.W.	35	No. 1 5: No. 2 2: No. 3 14 No. 4	Clear 44 Rain 7 Snow 8	Cl. 2 Cl. 3	5 9 5		2.521		007	014	0.453	
Feb.	H. 29 98 L. 29 16 M. 30 02 V. 00 82	L. 31 M. 51 V. 21		L. M. V.	85 51 67 34	W. 4 N. S.	o S.E. 7 S.W. 7 N.E. 5 N.W.	22	No. 1 38 No. 2 28 No. 3 1 No. 4	Rain 4 Snow o Fog o	Cl. 2 Cl. 3 Cl. 4	12 26 14	0.456	2.208	057	008	035	0.989	000
Mar.	H. 30 02 L. 29 13 M. 29 76 V. 00 89	L. 29 M. 36 V. 21		L. M. V.	59 52	W. N. 1 S.	3 S.E. 1 S.W. 4 N.E. 0 N.W	41	No. 1 79 No. 2 18 No. 3 6 No. 4	Rain 8 Snow 5 Fog o	Cl. 2 Cl. 3 Cl. 4	22 27 32 2	0.230	1.478	101	020	025	0.792	005
Apr.	H. 30 02 L. 29 05 M. 29 65 V. 00 97	L. 31 M. 47 V. 43		V.	48 57	W. 1 N. S.	o S.E. 2 S.W. 7 N.E. 2 N.W	39	No. 1 74 No. 2 1 No. 3 No. 4	Rain 5 Snow 1 Fog 0	Cl. 2 Cl. 3 Cl. 4	7 24 4 0	0.390	1.708	260	021	147	4.419	000
May	H. 30 30 L. 29 50 M. 29 59 V. 00 80	L. 47 M. 57 V. 30	.71	V.	42 58	W. 1 N. S.	6 N.E. 6 N.W	32 IC	No. 1 5 No. 2 3 No. 3 No. 4	Rain o Snow o' Fog o	Cl. 2 Cl. 3 Cl. 4	39 24 8 2		1.241	180	010	115	3.571	000
June	H. 30 14 L. 29 30 M. 29 40 V. 00 84	L. 49 M. 57 V. 31		V.	47 61	W. 1 N. S.	0 N.E. 5 N.W.	31	No. 2 4 No. 3 No. 4	Rain I Snow o Fog o	Cl. 2 Cl. 3 Cl. 4	30 37 14 0	0.315	2.574	235	010	123	3.719	000
July	H. 30 04 L. 29 54 M. 29 55 V. 00 50	L. 52 M. 60 V. 26		L. M. V.	44 50	W. 1 N. S.	N.E.	71	No. 1 38 No. 2 39 No. 3 11 No. 4	Rain 8 Snow o Fog o	Cl. 2 Cl. 3 Cl. 4	35 38 2		2.563	248	037	150	4.661	000
	H. 30 20 L. 29 14 M. 29 95 V. 01 05	L. 48 M. 64 V. 30		L. M. V.	42 54	W. N. S.	o' N.E.	33	No. 1 54 No. 2 3 No. 3 No. 4	Rain 3 Snow o	Cl. 2	35 39 5		1.459	245	025	169	5-252	000
Sept.	V. 01 07	L. 45 M. 57 V. 33		L. M. V.	78 23 50 55	W. N. 1	6 ! N.E.	. 25	No. 1 51 No. 2 38 No. 3 1 No. 4 0	Rain 9 Snow 0 Fog 0	Cl. 2 Cl. 3 Cl. 4	61 9 2		2.367	177	032	103	3.106	059
oa.	H. 30 16 L. 28 90 M. 29 56 V. 01 26	L. 30 M. 47 V. 28		L. M. V.	66 45	W. 1 N. 1 S. 2	1 ' S.E. 3 ' S.W. 2 ' N.E. 8 ' N.W	. 24	No. 1 62 No. 2 24 No. 3 4 No. 4	Rain 7 Snow 0 Fog 0	Cl. 3 Cl. 4	20 3 7 4	0.760	4.030	190	018	082	2.567	145
Nov.	H. 30 40 L. 28 60 M. 29 74 V. 01 80	L. 29 M. 38 V. 26		L. M. V.	31	W. N. 3 S. 1	the same of the sa	. 15	No. 1 30 No. 2 5 No. 3 No. 4	Rain 8 Snow o Fog o	Cl. 3 Cl. 4	26	0.583	2.705	060	002	026	0.789	035
Dec.	H. 30 57 L. 28 90 M. 29 84 V. 01 67	L. 30 M. 42 V. 30		H. L. M. V.	64 75	W. 1 N.	O . N.E.	49	No. 2 49 No. 3 7 No. 4	Rain 14 Snow o	Cl. 2 Cl. 3	28 11 5 2	0.335	0.791	085	005	037	1.163	034
The Year	H. 30 73 L. 28 48 M. 29 79 V. 02 25	L. 15 M. 49	Н. 8	L. M.	57	W. 14 N. 9	3 . S.W.	387	No. 1 604 No. 2 395 No. 3 72 No. 4 24	Ra. 074 Sno. 014	Cl. 2	299	1.050	25.645	260	002	085	31.481	293

	with the state of
A STATE OF THE PARTY OF THE PAR	The second secon
MINDS	THE THE HORAE STA
	M. to rall sall, gyin, to h.
Par what a sale .W wa	Wan at 12 32 50 at
日 · 日 · 日 · 日 · 日 · 日 · 日 · 日 · 日 · 日 ·	100 M 50 55 M 25 M 72 M.
	204 .V
	the state of the s
P. Briesland and M.R. Low	The But HE HILL BUT
	With the state of the state of
	N. 19 '92 15 'Mes of 19
S. M.W. alto, o Trage of C	Rat Why is Mad on W
2 S.E. spiller a 75 Character F.	Lage of the Still Still Still
The summary of version wave tr	With an interest of the sail.
14 W.E. 41 No. 3 OSmov 3 . C	
ala sala anna Willia	V. 00 80/V. 21 VI 52'S.
to to a.E. E.No. 1 ra Cleres to	IL to call twith bein Still
The state of the state of the state of	Wile all a spool all
	N. 20 6 M. 47 M. 48 N.
at S.E. No. 1 Statement f	He to John Shift Bolt, by
15 . N. To No. 2 of Rain o. A.	Was and college of the sale.
The second of the second of the second	May M. as collector in the W. 42 M.
6 N.W. a No. 8 of top old	V 00 80 V. 10 VI 585.
	H. go zaH. SoH. Will Son.
	Wat il so de de ca de de
	Mot 10 (5 10 0 0 10
A N.W. LINA & AFOF OLL	
A S. S. Lo No. 1 30 Clear a L.	Bot Hes Alley Head or Hi
so . W. Tal No. 2 ap Keln B . C.	Was all is all a wine or all and
a M.M. glas, 7 13 Suor of L	M 20 M 20 M 20 M 44 M. 44 M. COS.
T. N.W. S.No. & s. Free of f.	V. co 5 V at
	A to selft felt. 88 H. 72 K.
A N.W. 15 No. 2 Short of the	
A to will a office of the	
16 W.E. O'Ve. 1 1 mm c . K	
the transfer of the state of th	
The work a side (W.H. St.	Wild all public to Mr. The
A TOTAL TOTAL STATE OF	
A THE PERSON OF THE PERSON OF	William II. all followed by the state of the
The world is with the same of	- Mer - Mills ex - Mil
TO NO. IN NO. IN PROPERTY OF STREET OF STREET	Pic V St N. 31 N. 31 N.
	when the country of the country of
	Wise all or or or also it all and
I s wast g will a line o	- N 2 C - M
	Flor .V 01 V (3 to .V
Marian San Andrew San Late 1 at	
	Wat was a same as a safe
P stounder ; soffer 3.77 10	The C. 23 dies
	THE TOTAL STATE OF THE STATE OF
Branch and the second second second second	
	A THE RESIDENCE OF THE PARTY OF

			100 20			
					150 To 150	
			The Mary			
					The second second	
				4		

1790	BAROM.	Ther. Shade.	Ther Sun.		Hygr			Poir	WII		Stren	-			ГНЕ		R A greatest in 1 day.	total in	greatest			total in month.	
Jan.	H. 30 45 L. 29 10 M. 30 06 V. 01 35	L. 29 M. 38		I	и. 5	3 1 3 1 3 9 5	W.	91	S.E. S.W. N.E. N.W.	49	No.	2 17	Rain	2 1	Cl. 1 Cl. 2 Cl. 3 Cl. 4	36 2 3		0.806	075	005	030	0.934	008
Feb.	H. 30 61 L. 29 87 M. 30 84 V. 00 74	L. 30 M. 54		1	H. S L. A M. (35 1	E. W.	11 ;	S.E. S.W. N.E. N.W.	49	No.	3 2	Rain	2 0	Cl. 1 Cl. 2 Cl. 3 Cl. 4	22 2 2 1		0.032	038	003	047	1.333	038
Mar.	H. 30 60	H. 69 L. 30 M. 44	Н.		H. : L. :	80 30 54 50	E. W. N.	7:	S.E. S.W. N.E. N.W.	9 45	No. No. No.	1 79	Clea Rain Snov	r 58 !	Cl. 1 Cl. 2 Cl. 3 Cl. 4	16 6 5	- 55	0.156	081	005	064	1.985	013
Apr.	H. 30 30	H. 60 L. 3 M. 4	H.		H. L. M.	84	E. W. N.	3 1	S.E. S.W. N.E. N.W	7 18	No. No.	1 4 2 2	Clea Rair Snov	r 62 1	Cl. 3	4 2 5 2	0.710	2.153	204	005	100	3.000	002
May	H. 30 30	H. 7 L. 3 M. 5	н.	77	H.	78 18 46	E. W. N.	5 :	S.E. S.W. N.E.	27	No. No.	1 7	4 Clea 5 Rain 4 Snor	1 12 W O	Cl. 1 Cl. 2 Cl. 3 Cl. 4	15	0.560	1.918	225	015	126	3.922	015
June	H. 30 40	H. 8 5 L. 4 9 M. 5	8 H.		H. L. M. V.	39	W. N.	4 10	S.E. S.W. N.E.	41	No. No. No.	1721	Clea 6 Rain 1 Sno	ur 62 n 4 w 0	Cl. 1 Cl. 2 Cl. 3 Cl. 4	14	0.115	0.509	396	031	196	5.894	005
July	H. 30 6	H. 6 L. 1 M. 5	9 H.		H. L. M.	76	E. W. N.	4	N.E.	60	No.	2 I 3	3 Rai 5 Sno	n 6 w o	Cl. 1 Cl. 2 Cl. 3 Cl. 4	34		2.296	264	039	136	4.217	004
Aug	H. 30 10 L. 29 1 M. 29 8 V. 00 9	6 H. 7 5 L. 5 5 M. 6	8 H.		H.	72 20 45	E. W. N.	15	S.E. S.W. N.E.	57	No. No. No.	1 7 2 1 3	7 Rai 5 Sno	ar 50 n 11 w 0	Cl. 1 Cl. 2 Cl. 3 Cl. 4	14		2.671	212	036	125	3.99	006
Sept	H. 30-2	6 M. 5	1 H.	85		75 22 43	E. W.	3 7 6	S.E. S.W. N.E.	38	No. No. No.	1 7 2 3	8 Cles 8 Rai 4 Sno	ar 31 n 6 w o	Cl. 1 Cl. 2 Cl. 3 Cl. 4	9		0.497	162	050	101	3.032	900
oa.	H. 30 3	o H. 7 2 L. 3 9 M. 6	1 H.			78 30 54	E. W. N.	0 0 2	S.E. S.W. N.E.	2	No.	1 6 2 1	o Cle 8 Rai 2 Sno	ar 50 n 7 w 0	Cl. 1 Cl. 2 Cl. 3 Cl. 4	1	0.325	1.266	150	008	058	1.82	000
Nov	H. 30 3	o H. 7 7 L. 3 1 M. 4	2 H.		_	84 38 63	E. W. N.	4 0 5	S.E. S.W. N.E.	2 2 2 2	8 No. 8 No. 9 No.	1 7 2 1 3 1	o Cle o Rai o Sno	ar 39 n 8 w o	Cl. 1 Cl. 2 Cl. 3 Cl. 4	2.		3.194	072	008	034	1.049	000
Dec.	H. 30 3	o H. 5 o L. 2 6 M. 4	2 H. 8	52	H.	82 45 67	E. W. N.	0 15 4	S.E. S.W N.E.	. 3	No. 8 No. 3 No.	1 5 2 1 3 1	9 Cle 5 Rai 1 Sno	ar 46 n 13 w 3	Cl. 1 Cl. 2 Cl. 3 Cl. 4	1	3	3.223	087	006	023	0.71	035
The	H. 30 6 L. 29 1 M. 29 8 V. 01 5	1 H. 8 c L. 1 g M. 5	8 H.		H. L. M.	94 18 53	E. W.	21 \$3 37	S.E. S.W. N.E.	6: 44 210	No.	1 82	6 Cle 1 Rai 6 Sno	579 n 90 w 3		122	1.29	18.721	396	003	086	31.90	126

-	***************************************	CANGELORIE	-	ALCOHOLD STREET	ensemble	NAME OF THE OWNER.	MINISTER STATE	-	STATISTICS.	distance.	GA AMURINA	er verder		uschi comenia	en and regions	CHARLES THE PERSON	IPATH SALES	-	-	married Co.
1701	BAROM.	Ther.	Ther. Sun.	Hygr.		V	VIN	D			WEA	THE	R.	greatest	I N. total in	greatest	APOR leaft in		O N. [total in	DEW.
						Poin	its.		Streng					in r day.	month.	in 1 day.	I day.	daily.	month.	
Jan.	H. 30 48 L. 28 50 M. 29 58 V. 01 98	L. 31 M. 42		L. 59 M. 72	E. W. N. S.	10 5	s.W.	So	No. 2 No. 3	47	Clear 45 Rain 13 Snow o Fog o	Cl. 2	12		4.442	054	012	028	0.888	003
Feb.	H. 30 40 L. 29 40 M. 29 89 V. 01 00	L. 31 M. 37		H. 76 L. 46 M. 6	E. W. N. S.	31	S.E. S.W. N.E. N.W.	33	No. 2 No. 3	26	Clear 35 Rain 8 Snow 1 Fog o	Cl. 2	8		3.388	668	021	029	0.831	005
Mar.	H. 30 68 L. 29 00 M. 30 16 V. 01 68	L. 28 M. 43		L. 30 M. 49	E. W. N. S.	01]	S.W. N.E.	49	No. 2	16	Clear 54 Rain o Snow o Fog o	Cl. 2	12	0.424	0.986	106	016	059	1.853	005
Apr.	H. 30 07 L. 29 10 M. 29 73 V. 00 97	L. 39 M. 49		L. 21 M. 50	E. W. N. S.	0 1	S.W.	28	No. 2	4	Clear 39 Rain 4 Snow 0 Fog 2	Cl. 2	17	0.002	1.688	155	012	082	2.460	005
May	H. 30 30 L. 29 50 M. 30 09 V. 00 80	H. 65 L. 38 M. 39	H. 78	H. 70 L. 10 M. 30	E. W. N.	01	S.W. N.E.	38	No. 2	39	Clear 48 Rain 5 Snow 0 Fog 1	Cl. 2	13		0.493	250	038	144	4.486	000
June	H. 30 20 L. 29 50 M. 29 90 V. 00 70	L. 40 M. 57		L. 10 M. 20	E. W. N.	5	S.E. S.W. N.E. N.W.	22	No. 2	38	Clear 45 Rain 4 Snow o Fog o	Cl. 2	29	0.473	1.039	277	039	166	5.005	000
July	H. 30 22 L. 29 96 M. 29 86 V. 00 26	L. 51 M. 58		H. 7: L. 2: M. 4:	E. W. N. S.	5	S.E. S.W. N.E. N.W.	70	No.	27	Clear 38 Rain 9 Snow 0 Fog 1	CL 2	16	0.447	2.373	268	016	137	4.274	000
Aug.	H. 30 28 L. 29 58 M. 30 02 V. 00 70	L. 52 M. 62		H. 80 L. 13 M. 43	E. W. N. S.	0 1	S.E. S.W. N.E. N.W.	49	No. 1 No. 2 No.	35 47 311	Clear 54 Rain 4 Snow o Fog o	Cl. 1 Cl. 2 Cl. 3	13	0.205	1.040	234	028	159	4.951	000
Sept.	H. 30 30 L. 29 50 M. 30 06 V. 00 80	L. 48 M. 57		L. 28 M. 48	E. W. N. S.	2 .	S.E. S.W. N.E. N.W.	21	No.	27	Clear 46 Rain 2 Snow 0 Fog 5	Cl. 2	13	0.312	0.419	235	015	131	3.956	064
oa.	H. 30 40 L. 29 15 M. 29 65 V. 01 25	H. 62 L. 32 M. 48	H. 83	H. 71 L. 30 M. 4	E. W. N.	7 !	S.E. S.W. N.E.	8 61 3	No. 2 No. 3 No. 2	36	Clear 35 Rain 9 Snow 0 Fog 1	Cl. 1 Cl. 2 Cl. 3 Cl. 4	14 19 8 7		2.327	136	010	046	1.446	024
	H. 30 30 L. 28 65 M. 29 63 V. 01 65	H. 53 L. 33 M. 43	H. 54	H. 80 L. 30 M. 6:	E. W.	7 :	S.E. S.W. N.E. N.W.	51	No.	47	Clear 54 Rain 21 Snow 0 Fog 1	Cl. 1 Cl. 2 Cl. 3	5 1	0.860	3.600	097	012	041	1.245	010
Dec.	H. 30 20 L. 29 05 M. 29 29 V. 01 15	H. 49 L. 20 M. 36	H. 52	H. 80 L. 40 M. 50 V. 40	E. W.	4 1	S.E. S.W. N.E.	6 52	No. 2 No. 2	32	Clear 59 Rain 10 Snow 0 Fog 0	Cl. 1 Cl. 2 Cl. 3	5	0.522	1.695	053	007	016	0.510	000
The Year	H. 30 68 L. 28 50 M. 29 82 V. 02 18	H. 82 L. 20 M. 47	H. 98	H. 88	E. W.	42 1	S.W. N.E.	554	No. 2 No. 3	377	Cle.552 Ra. 89 Snow 1 Fog 11	Cl. 2	161	1.330	23.490	277	007	086	32.905	116

Hand Market State Time Print State Of S
Table Tabl
Strong S
M. 29 July M. 21 M. 22 M. 21 M. 22 M. 21 M. 22 M. 21 M. 22 M. 22 M. 21 M. 22 M. 22 M. 22 M. 22 M. 22 M. 22 M. 23 M. 23 M. 23 M. 24 M. 24 M. 25
V. or gray and V. o
Feb. M. 29 Aughl 27 M. 65 M. 3 N. 2. M. 2. Ma. 2. Ma. 2. Ma. 3. Jahran 1. 1. V. OI CHE A. 3. M. 45 M. 3 N. 2. Ma. 3. Ma. 3. Ma. 3. Ma. 4. Jahran 1. 1. M. 26 M. 7 M. 26 M. 2. Ma. 3. Ma. 3. Ma. 4.
M. 29 M. 2 M. 65 M. 2 M. 8 M. 8
V. OT CORV. 15 W. 155
H. 25 6551 (6 H. 74 H. 75 E. 2 H. E. 10 No. 2 50 1500 141 141 141 141 141 141 141 141 141 1
Mar.
Mar. M. pa restrict
M. O. M. S. C. M. W. S. C. M. W. S. C. C. M. W. S. C. C. M. W. S. C. C. C. C. M. W. S. C. C. C. C. C. C. C. M. R. S. C.
H. CO SERVED W. J. L. BOLL SO. T. C. M. W. S. L. T. C. L. C.
Apr M. 29 Tolk Sol S
Apr M. 29 74 M. 29 M. 59 M. 0 M. H. 23 Mag 27 100 S 27 100 W O O O O O O O O O O O O O O O O O O
M. 20 M. B. 23 M. C. M. B. 23 M. C. M. B. 25 M. C. 5 42 May W. C. O. W. W. C. M. W.
V co col, a color a co
14 50 50 15 15 15 15 15 15
SER LL SO SOLMARD SER
The Mark and
James M. 20 and M. 50 M. 61 M. 61 M. 62 M. 62 M. 62 M. 62 M. 62 M. 63 M.
The state of the s
The second secon
H. so de H. se H.
Hard Mar of Mar and Ma
The set of
H. S. C. S. H. S.
The state of the s
The second secon
The part of March 19
The part of March 19
Super Man and Mar and
Sept. Sept
Sept. Sept
H 30 06 M 51 W M 10 N 4 2 M 10 M
The state of the cold of the cold of the state of the cold of the
The state of the cold of the cold of the state of the cold of the
The state of the cold of the cold of the state of the cold of the
V. of Edw. so W. at S. a W.W. at No. 4 of og at
I sa at the sale of the sale of S.W. as No. 2 as Raines .
V. of Bellico V. x682 O'N.W. o Na a office
L to cells on L 40W. A W. A W. S Wa a s Rule to .
V. of taken V. 400, a W.W. as No 4 11 Per 10 V
H. 50 35 H. 82 H. 98 H. 88 E. 73 S.E. 57 No. 1 500 Clerkin .
The Last State and Last Will also were and the last and t
Ven M. so L.M. so M. so M. st. M.E. 145 No. 5 139 low 11

					S. Denis III by a. I
	A DESTRI				0 0000
					S wante

WATER STATE	ASSESSMENT OF THE PERSON NAMED IN	PIG. SO ISSNER	-DESKRIPTS	HEATT IN	TET GET	DATE OF THE PARTY	WEIDIN	DOD BANK	SEE A	BANK!	CETOTON	STATISTICS.	No. of Lot,	ALCOHOL:	THE	THE PERSON	POWER TRAIS	STATE STATE OF	MINERAL PROPERTY.	WHEN THE P	THE PERSON NAMED IN	STATE OF THE PERSON NAMED IN
	BAROM.	Ther.	Ther	H	gr.		1	WI	N D	S.		WE	AT	HE	R.	R A		The second second second	APOR		total in	DEW.
1792	DAROM.	Shade.	Sun.	1	5		Point	ts.	- 1	Stren	gth.		-			in 1 day.					month.	
	H. 30 40 L. 28 92 M. 29 39 V. 01 48	L. 18 M. 38		L.	80 50 68 30	W.	0'	S.W.	23	No.	2 40	Clear 2 Rain 1 Snow Fog	3 . (1.3	10 20 12	0.715	2.069	072	040	019	0.604	005
Feb.	H. 30 22 L. 29 40 M. 29 93 V. 00 82	L. 25 M. 38		L. M.	76 50 61 26	W.	13 3 3 3 2	S.W. N.E.	17	No.	2 20	Clear 5 Rain Snow Fog	810	1. 2	2 8 1	0.690	2.360	080	032	039	1.149	000
Mar.	H- 30 20 L- 29 25 M- 29 42 V- 00 95	L. 40 M. 42		L. M.		W. N.	01	S.W. N.E.	41	No.	2 20	Clear 6 Rain Snow Fog	5 1 0	1.3	3 17 0	0.402	2.391	105	027	039	1.224	000
Apr.	H. 30 25 L. 29 40 M. 29 74 V. 00 85	L. 40 M. 51		L. M.		W. N.	01	S.W. N.E.	28	No.	2 54	Clear 5 Rain Snow Fog	8;0	1.3	8 14 9 0	0.830	3.566	308	035	098	2.967	000
	H. 30 45 L. 29 55 M. 29 80 V. 00 90	L. 44 M. 51		L.	12 36	W.	12 1	N.E.	55	No.	2 82	Clear 5 Rain Snow Fog	4 1 (1. 2	11 19 8	0.222	1.358	179	052	090	2.796	000
June	H. 30 25 L. 29 55 M. 30 00 V. 00 70	L. 48 M. 54		L.	16	W.	6	N.E.	38	No.	2 18	Clear 3 Rain Snow Fog	8 (11.2	12 21 10 4	0.300	2.147	270	038	102	3.087	000
fulle	H. 30 15 L. 29 49 M. 28 70 V. 00 66	H. 70 L. 52 M. 59		L.	43	W.	2 1	N.E.	56	No.	2 42	Clear 3 Rain 1 Snow Fog	0 : 0	21.3	21		5.195	270	022	088	2.739	031
Aug.	H. 30 30 L. 29 55 M. 29 15 V. 00 75	L. 54 M. 63		L. M.		E. W. N.	4	N.E.	48	No.	2 55	Clear 5 Rain Snow Fog	8 0	Cl. 2 Cl. 3	18 6 2	1.760	3.940	296	038	178	5.531	000
	H. 30 30 L. 29 00 M. 29 85 V. 01 30	H. 68 L. 35 M. 54	Н.	L. M.	50 40 40	W.	0:	N.E.	67	No. No.	3 10	Clear 4 Rain 1 Snow Fog	0 1	Cl. 2 Cl. 3	8 22 6 2		2.053	143	014	060	1.829	000
oa.	H. 30 48 L. 29 24 M. 29 85 V. 01 24	H. 58 L. 38 M. 49	Н.	55 H. L. M.	50	E. W.	4	N.E.	38	No.	2 68	Clear 2 Rain 1 Snow Fog	0 0	Cl. 2 Cl. 3	19	0.250	2.761	064	008	034	1.164	01
	H. 30 40 L. 29 40 M. 29 96 V. 01 00	H. 56 L. 34 M. 45	н.	56 H. L. M		E. W. N.	7:	S.E. S.W. N.E.	18 47	No. No. No.	1 29	Clear 4 Rain Snow Fog	4 . (Cl. 1 Cl. 2 Cl. 3			0.637	.074	010	036	1.108	00
Dec.	H. 30 22 L. 29 05 M. 29 65 V. 01 17	H. 58 L. 30 M. 40	Н.	58 H. L. M.		E. W.	7:	S.E. S.W. N.E.	9 42 9	No. No. No.	1 12 2 58 3 18	Clear 2 Rain Snow Fog	8 0 1	Cl. 1 Cl. 2 Cl. 3	29	0-	2.197	049	005	018	0.570	000
Year	H. 30 48 L. 28 92 M. 28 78 V. 01 56	H. 81 L. 18 M. 48	Н.	L. M	. 46	W.	46 :	S.W. N.E.	500	No. 2 No. 3	560	Cle. 49 Rain of Snow of Fog	95 1	Cl. 2 Cl. 3	98	1.760	30.674	308	005	666	24.768	06:

adtunic	nistrace entire tro	CN PROPERTY.	OCCUPANT OF THE PARTY OF THE PA	erecase.	and the same	nerndni	Saleman	ADDICATE OF THE PARTY OF THE PA	-	ne we assist	SASTANIA	-	CHARGO	принист	-	PERMITTANE	THE PERSONNEL PROPERTY AND ADDRESS OF THE PERSONNEL PROPERTY AND ADDRESS OF THE PERSONNEL PROPERTY ADDRESS	EN HOUSENING	Pril Straff Strategy	Publication 100	AND COMPANY OF THE PARK OF THE	-
1793	BAROM.	Ther. Shade.	Ther. Sun.	H	gr.			W I	N D	Stren	igth.	w	E A	THE	R.	greatest		greatest	APOF leaft in 1 day.	mean	O.N. [total in month.	
Jan.	H. 30 50 L. 29 00 M. 28 99 V. 01 50	L. 24 M. 37 V. 24		M. V.	30 49 68	W. N. S.	3 1	S.E. S.W. N.E. N.W.	46	No. No.	2 87		7 1	Cl. 2 Cl. 3 Cl. 4	20	2,220	2.864	052	008	012	0.381	000
Feb.	H. 30 15 L. 29 20 M. 29 68 V. 00 95	L. 28 M. 40 V. 20		L. M. V.		W. N.	18	S.E. S.W. N.E. N.W	44	No. No.	2 66 3 5 4 3		5	Cl. 2 Cl. 3 Cl. 4	4 25 7 6	The same of	1.255	050	005	025	0.708	000
Mar.	V. 01 25	L. 32 M. 41 V. 28		L. M. V.	65	W. N. S.	0 0	S.E. S.W. N.E. N.W.	49 27	No. No.	2 33 3 21 4 5	Snow Fog	5	Cl. 2 Cl. 3 Cl. 4	6 21 14 6	0.270	2.041	058	005	025	0.794	000
Apr.	H. 30 20 L. 29 45 M. 29 92 V. 00 75	L. 31 M. 41		5 H. L. M. V.	78 15 51 63	W. N.	5	S.E. S.W. N.E. N.W	10	No.	2 86 3 4	Snow	4	Cl. 2 Cl. 3	7 18 5 4	1.135	2.917	102	012	058	1.746	000
May	H. 30 40 L. 29 30 M. 29 93 V. 01 10	L. 40 M. 48 V. 24		H. L. M. V.	70 15 44 55	W. N.	3	S.E. S.W. N.E. N.W	13	No.	2 89	Snow	0	Cl. 2 Cl. 3	5 24 9 2	0.130	0.635	148	063	085	2.641	000
June	H. 30 10 L. 29 70 M. 29 92 V. 00 40	L. 46 M. 56	H. 8	L. M. V.	60 15 31 45	W. N.	3	S.E. S.W. N.E. N.W.	43	No.	2 83	Snow	2 1	Cl. 2 Cl. 3	8 34 8 2	0.720	1.206	230	055	113	3.418	000
July	H. 30 25 L. 29 80 M. 29 99 V. 00 45	L. 50 M. 64		H. L. M. V.	80 05 39 75	W. N.	2	S.E. S.W. N.E. N.W	50	No.	2 78	Snow	4	Cl. 2 Cl. 3	8 9 11 0	1.200	2.246	375	010	165	5.131	000
	H. 30 30 L. 29 45 M. 29 92 V. 00 85	H. 80 L. 50 M. 60		H. L. M. V.	70	E. W.	8	S.E. S.W. N.E. N.W.	41 2	No.	2 67	Clear Rain Snow Fog	41	Cl. 2 Cl. 3	5 14 8 4	0.665	1.430	300	087	136	4.231	008
	H. 30 30 L. 29 35 M. 29 94 V. 00 95	L. 43 M. 53	H. 74	H. L. M. V.	75 38 49 37	E. W. N.	6	S.E. S.W. N.E. N.W	43	No.	2 42	Clear Rain Snow Fog	14	Cl. 2 Cl. 3	19 20 4 2	0.660	2.902	175	015	076	2.290	035
oa.	H. 30 55 L. 29 15 M. 29 95 V. 01 40	L. 32 M. 51	H. 8	H. L. M. V.	80 50 61 30	W. N.	10	S.E. S.W. N.E. N.W	59	No.	2 71	Snow	6	Cl. 2 Cl. 3	3 14 13 6	1.150	1.504	084	020	052	1.629	036
Nov.	H. 30 34 L. 29 00 M. 29 61 V. 01 34	L. 28 M. 45		H. L. M. V.	90 50 45 40	W.	4 8	S.E. S.W. N.E. N.W.	18	No.	2 87	Snow	7 1	Cl. 2 Cl. 3	6 14 12 9	0.410	2.139	063	010	019	0.591	044
Dec.	H. 30 34 L. 28 45 M. 29 70 V. 01 89	H. 56 L. 28 M. 42	H. 56	H. L. M. V.	90 55 75	E. W. N.	2 .	S.E. S.W. N.E. N.W.	9 46 30	No.	2 86	Clear Rain Snow	13 :	Cl. 1 Cl. 2 Cl. 3	9	0.390	2.402	030	005	008	0.265	000
The Year	H. 30 55 L. 28 45 M. 30 61 V. 02 10	L. 24 M. 48		H.	98	E, W.	71 :	S.E. S.W. N.E. N.W.	462	No. 2 No. 3	875	Ra. Snow	77 :	Cl. 2 Cl. 3	241	2.320	23.541	375	005	064	23.825	123

		6 -93	0 13		E CH			
		5.W. 46	S 3W					
At a wonk							20. 30	COK S
10 5 80 B		M.W. IS					es in	
		A. A.KEAKI.	the service					
		S.E. 3			85 TH			
		SAV. AL	8:0.77					
					20 .H			
	No. 2 33	S.W. 49	West					
			B. 6		H. 75			
		O. W. C.	5 0.W	12-21				
JOHN WOOD	No. 3 W	N.E. SI	2 ,70					
		N.W. SI						
			-					
The wall		S.E. 11						
de nint		ED WEST					00 4	
		N.E. 10	No. 2					
	0 4 07							
	No. 1 .57	2.2.2	= .3					
A Can niss	ES 40 30 M	65 cW 3 45	0 040	10		as adjust		
OF D WORK		N.E. 6		is .Th				
		DE WWW.						
	2 × 4 637							
Clearer !	No I IS	L						
		S. W. 80						
	No. 3 0	N.E. DE						
Sus not		N.W.				Se_V S		
Cleary 3 ! E.	de T Leid	S.E. 20			94 33			
Rain 4	-2 " (24				66 m			
-01-4	10 4 1000	S.W. 41		E - 00				
Snow o ? c.	DI E GOO!	N.E. C	N. I	16 30				
Fog o	D 4 .0%	M.W.	1 2					
	No. I 45				Sec. 13.			
Boln To L								
Snew o' a		N.E. I	E 120	100. 45				
NI A NOT	0 + -0N	N.W.						
Courses	No. 1 17							
San 6		S.W. 5	Q: 370 0	- 1	1		S	
do most	2 2 100		2	4		a when h		mal
		N.E.						
4 2 204	No. 4 c						18.0	
The same	o I .con	S.E. g	0 .88			BALL C		
Heart 7 in	No. a B	is.W.a.	5 - W					
I to most	E 1028	H.H.	A VAL	2 0				
Stephen C Con		12 100 100 1		M. 4				
		I.W.W.						
Library C.	D I VOYS	1 S.E.		o H				
tain 17 min								
		12 50 20	o .V.					
For S	S No. & C		100					
		The state of the state of	9			E. V 98	(O - N)	
	OUT TOUT			To To		18 .H 22 8		
1 360 alg	200 0 70	A 150 A	CE COL	**	AF +93	18.11 73.1		
12.	CA = 1082	S.W. 46:	12 18	0		in allend		
Snow I 'I a		N.E. 16						
		N.W.200	12 13	D V				
All the later of the later of	A STATE OF THE PARTY OF	A CONTRACTOR OF THE PARTY OF TH	olege.	Charles and				-

1. 1

1794	BAROM.	Ther. Shade.	The		Hygr		Poi	W I	1	Stres	ngth		WE	AT	HE	R.		I N. total in month.	greatest	APOR leaft in 1 day.	mean	O N. total in month.	DEW. total in month.
	H. 30 50 L. 28 40 M. 30 09 V. 02 10	L. 20 M. 34			M. 7	o W.	2 1	S.E. S.W. N.E. N.W.	41	No.	2 8	6 F	Clear 3 Rain Snow Fog	3 ;	Cl. 2 Cl. 3	2 13 21 11	425	855	055	010	006	199	000
Fab	H. 30 30 L. 29 40 M. 28 62 V. 00 90	L. 34 M. 47		1	L. 4 M. 7	5 W. 1 N. 5 S.	21	S.E. S.W. N.E. N.W.	68	No.	2 5 3 2	2 F	Clear 4 Rain Snow Fog	6:	Cl. 2 Cl. 3	15 20 2	285	804	135	025	038	1.073	000
IVA dil +	H. 30 50 L. 29 40 M. 29 92 V. 01 10	L. 40 M. 46					2 1	S.E. S.W. N.E. N.W	58 24	No. No. No.	2 7 3 I 4	6 F	Clear 4 Rain 1 Snow Fog	8:	Cl. 2 Cl. 3 Cl. 4	8 8 7	620	1.787	145	005	046	1.453	003
Apr.	H. 30 40 L. 29 05 M. 30 07 V. 01 35	L. 42 M. 51			L. i	2 E. 5 W. 6 N. 7 S.	5 6	S.E. S.W. N.E. N.W	44	No.	2 2 3 I	6 5	Clear 5 Rain 1 Snow Fog	3 1	Cl. 2 Cl. 3	9 13	270	1.528	170	040	094	2.827	000
May	H. 30 60 L. 29 40 M. 29 92 V. 01 20	L. 40 M. 52			L. 2 M. 4	75 E. W. N. S5 S.	4	S.E. S.W. N.E. N.W	29 18	No.	3 1	57 1	Snow	0 !	Cl. 2 Cl. 3	16 15 6	1.300	2.635	205	020	107	3.340	017
June	H. 30 30 L. 29 65 M. 30 00 V. 00 65	L. 45 M. 58			L. 1 M. 4 V. 1	58 E. W. 16 N. 53 S.	9	S.E. S.W. N.E. N.W	25	No.	2 6	9 5	Clear 5 Rain Snow Fog	II	Cl. 2 Cl. 3	16 8 6	250	507	270	040	180	5.400	000
July	H. 30 35 L. 29 15 M. 29 90 V. 01 20	L. 58 M. 66			M.	50 E. 15 W. 34 N. 35 S.	12	S.E. S.W. N.E. N.W	.51	No.	2 4	19 1	Clear 4 Rain Snow Fog	2 .	Cl. 2 Cl. 3	4 26 6 6	200	815	286	110	219	6.809	000
Aug.	H. 30 30 L. 29 55 M. 30 97 V. 00 75	L. 50 M. 61			L. M.	55 E. 15 W 48 N. 40 S.	. 5 1	S.E. S.W. N.E. N.W.	34	No.	2 4	14	Snow	51	Cl. 2 Cl. 3	3 15 15	200	1.331	220	030	141	4.376	000
Sept.	H. 30 30 L. 29 40 M. 29 82 V. 00 90	L. 36 M. 55 V. 30			L M V.	97	. 5	S.E. S.W N.E. N.W	22	No.	3 1	61	Snow	01	Cl. 2 Cl. 3	19	2.391	4-433	095	015	056	1.705	000
oa.	H. 30 30 L. 29 15 M. 29 76 V. 01 15	L. 36 M. 52			L. M.	70 E. 40 W 54 N. 30 S.	. 3	S.E. S.W N.E. N.W	57	No.	3	5	Snow	0 1	Cl. 2 Cl. 3	111	750	4-968	090	010	039	1.228	018
Nov.	H. 30 10 L. 29 10 M. 29 84 V. 01 00	M. 55 V. 30	5		L. M. V.	80 E. 40 W 59 N. 40 S.	. 0	S.E. S.W N.E. N.W	· 45	No. No. No.	3 4	12	Snow Fog	2	Cl. 2 Cl. 3 Cl. 4	23 11 6	0.00	4.525	040	010	016	506	010
Dec.	H. 30 40 L. 29 69 M. 29 89 V- 00 7	M. 38	3		L. M.	75 E. 50 W 57 N. 25 S.	. 2	S.E. S.W N.E. N.E.	. 21	No.	3	64	Snow	41	Cl. 2 Cl. 3	19	11	1.260	060	010	007	237	038
	H. 30 66 L. 28 46 M. 29 96 V. 02 26	M. 5	1		L. M.	15 W	· 42	S.E. S.W. N.E. N.W.	474	No.	2 7	18	Ra. 1 Snow	8	Cl. 2 Cl. 3	152	2.391	25.448	286	010	079	29.153	086

	1786.	17	87.	1 17	83.	17	89.	17	90.	17	91.	17	92.	17	93.	17	94-
	Rain.	Rain.	Evap.	Rain.	Evap.	Rain.	Evap.	Rain.	Evap.	Rain.	Evap.	Rain.	Evap.	Rain.	Evap.	Rain.	Evap.
Jan.	3.059	0.676	0.192	0.736	0.794	2.521	0.403	0.806	0.934	4-442	0.888	2.069	0.604	2.864	0.381	0.855	0.199
Feb.	0.760	1.214	0.661	2.598	0.597	2.208	0.989	0.232	1.333	3.388	0.831	2.360	1.149	1.255	0.708	0.804	1.073
Mar.	1.483	2.097	1.754	1.406	1.432	1.478	0.792							2.041			1.453
April	1.102	1.064	2.671	0.675		the state of the state of	200		3.000					2.917		1.528	2.827
May	2.161	100000000000000000000000000000000000000	4.793	1.246		THE PARTY OF THE P	4.419	The second second	3.922	CONTRACTOR OF THE PARTY.	The state of the s			0.635	1	The second second	3.340
June	1.805		4.873	70 70 0	The state of the s		3.719	10 mm		11 - 2 - 2		The state of the s		1.206		1	5.400
July	0.618	1 26	3.104		5.421		4.661	200	10.10		4.274	The second second		27/22/20	5.131		1
Aug.	2.389		4.855				5.252	CHARLES AND	2 64	1.040		3.940		1 00000	4.231		4.376
Sept.	2.726	1.000	2		0.00		3.106	The second second			3.956			- D. C.	1000	4.433	1.705
Nov.	3-279	2.774	0.688	THE RESERVE OF THE PARTY OF	0.789		The second second	3.194			1.446			2.130		4.968	0.506
Dec.	1.466		0.290	133		-		3.194						2.402	1 7	1.260	
	1.400	3.493	0.290	0.049			1.103	3.223	0./15	1.095	0.510	2.19/	-5/0	2,402		1.200	
Total	23.796	23.174	28.109	18.810	29.607	25.645	31.481	18.721	31.902	23.490	31.905	30.674	24.768	23.541	23.825	25.448	29-153
			Т	he Mea	n of Nin	e Years	, is—of	RAIN,	23.699-	of EV	APORA	TION,	25.638				

The Highest, Lowest, and Mean Height, and the Greatest Variation of the Barometer, Thermometer, and Hygrometer, for Nine Years—1786—1794.

	Barom.	Therm.	Hygrom.
Higheft	30.73	88	127
Lowest	28.40	11	5
Mean	29.66	48	56
Variation	02.33	77	12.2

The Mean Number of Observations of the Direction of the Winds for Nine Years, have been in the following Proportion:

E 63	S. E 70
W107	S. W448
N 43	N. E 159
S48	N.W155

The Mean Number of Observations of the Appearances of the Sky, for Nine Years, have been in the following Proportion:

Clear 380	Cloudy I 140
Rain 78	Cloudy 2 173
Snow 7	Cloudy 3 113
Foggy12	Cloudy 4 68

	policie				
				8-20	
		- Table:			
一百百日日 (1)		NO P			

The Highest American Store Hardelpan de County Statement of

France-1786-179

122	
1.6	

The Mile Marsher of Differentiation of the Directioner the Winds in

and the	103
w.W.g.	Wio7
	24 W
N.W.	5,48

The Alcan Blanter of Object arising of the Apparences of the Sky for

Cloudy N	Clear580
Topics :	Sternich

	Forgria









