### **Publication/Creation**

12 October 1939

## **Persistent URL**

https://wellcomecollection.org/works/kxct4xv3

## License and attribution

Wellcome Library; GB. Conditions of use: it is possible this item is protected by copyright and/or related rights. You are free to use this item in any way that is permitted by the copyright and related rights legislation that applies to your use. For other uses you need to obtain permission from the rights-holder(s).



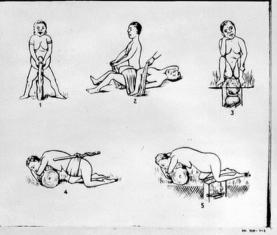
Wellcome Collection 183 Euston Road London NW1 2BE UK T +44 (0)20 7611 8722 E library@wellcomecollection.org https://wellcomecollection.org

# NILOTIC SUDAN AND EAST AFRICA



SITTING POSTURE FRIEND ACTING AS SUPPORT. BARI DISTRICT. SUPPORTED BY A MOUND OF SAND. MADI DISTRICT. FRIEND HELPING BY SUPPORTING, PRESSING AND RUBBING. MADI DISTRICT. NILOTIC SUDAN

.




### EXPRESSION OF THE PLACENTA

- DOLE FOR MAKING RHYTHMICAL PRESSURE ON THE FORDER DANYORO, UGANDA PRESSURE APPLIED BY MEANS OF A CLOTH. DAR FUR, NILOTIC SUDAN. PRESSURE APPLIED BY BANDAGE AND STICK. WANYIKA, KENYA.
- CROUCHING OVER VAPOUR FROM HERBS DURING PROLONGED LABOUR
- 3. REARIE (-KERRERIE?), NILOTIC SUDAN. 5. ACHOLI, UGANDA.



SITTING POSTURE 1. DELIVERY BY A STREAM WHILE ERIENDS PLAY DRUMS, ETC. AZANOR. 2. PROLONGED LABOUR AIDED BY FIXING THE BONY PELVIS AND APPLYING TRACTION. REBRIE (-KERRERIE?) NILOTIC SUDAN



### ERECT POSTURE

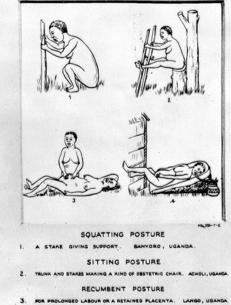
WALL OF HUT GIVING SUPPORT. DAR FUR, HILOTIC SUDAN. Two assistants giving support. Aramba, renya. A horizontal branch giving support. Bongo, Nilotic Sudan. A sloping branch giving support. Lango, Uganda. NILOTIC SUDAN AND EAST AFRICA



CAESARIAN OPERATION

- 1. THE PATIENT READY FOR THE OPERATION, TIED DOWN AND SEMI-INTOXICATED 2. EDGES OF PERITONEUM DRAWN TOGETHER WITH STEEL SPIKES AND STRING.
- 3. KNIFE USED FOR THE OPERATION.

UGANDA, EAST AFRICA



4. DRINKING BEER TO CAUSE SLIGHT INTOXICATION. MORU, HILOTIC SUDAN.