# Census 1961, England and Wales : Commonwealth immigrants in the conurbations.

# Contributors

Great Britain. General Register Office.

# **Publication/Creation**

London : H.M.S.O., 1965.

## **Persistent URL**

https://wellcomecollection.org/works/adbfxfv4

## License and attribution

This work has been identified as being free of known restrictions under copyright law, including all related and neighbouring rights and is being made available under the Creative Commons, Public Domain Mark.

You can copy, modify, distribute and perform the work, even for commercial purposes, without asking permission.



Wellcome Collection 183 Euston Road London NW1 2BE UK T +44 (0)20 7611 8722 E library@wellcomecollection.org https://wellcomecollection.org





THE ROYAL SOULE : for the Promotion OF HEALTH LIBRARY

GENERAL REGISTER OFFICE

CENSUS 1961 ENGLAND AND WALES COMMONWEALTH IMMIGRANTS IN THE CONURBATIONS


> (Laid before Parliament pursuant to Section 4 (1), Census Act, 1920)

LONDON: HER MAJESTY'S STATIONERY OFFICE

PRICE £1 5s. Od. NET

+M

NBA/5



GENERAL REGISTER OFFICE

# CENSUS 1961

ENGLAND AND WALES


COMMONWEALTH IMMIGRANTS IN THE CONURBATIONS

WEL	LCOME INSTITUTE
Coll.	welMOmec
Call	
No.	



(Laid before Parliament pursuant to Section 4 (I), Census Act, 1920)

LONDON: HER MAJESTY'S STATIONERY OFFICE



					CONTR	ENTS					Page
Census	1961:	Programme	of	Census	Report	s and	other	census	info	rmation	v
General	Explana	atory Notes									vii

## TABLES

Table	Subject of table	Areas for which statistics are given	Page
	Persons born in specified Commonwea countries and colonial territories	lth	
A.1	Persons born in specified Commonwealth countries and colonial territories: Sex by Age by Marital Condition	Conurbations (10 per cent sample)	1
A.2	Persons born in specified Commonwealth countries and colonial territories: Sex by Age by Marital Condition by Birthplace	6 Conurbations combined and Greater London Conurbation (10 per cent sample)	Z
A.3	Persons born in specified Commonwealth countries and colonial territories: Industry by Sex by Age by Birthplace	6 Conurbations combined, Greater London Conurbation and Remainder (10 per cent sample)	4
A.4	Persons born in specified Commonwealth countries and colonial territories: Occupation by Sex by Age by Birthplace	6 Conurbations combined, Greater London Conurbation and Remainder (10 per cent sample)	40
A.5	Persons born in specified Commonwealth countries and colonial territories: Socio- economic Group of persons in employment by Sex by Age by Birthplace	6 Conurbations combined, Greater London Conurbation and Remainder (10 per cent sample)	86
A.6	Persons born in specified Commonwealth countries and colonial territories: Industry by Occupation by Sex	6 Conurbations combined (10 per cent sample)	92
A.7	Persons born in specified Commonwealth countries and colonial territories: Industrial Status by Sex by Birthplace	6 conurbations combined (10 per cent sample)	97
A.8	Persons born in specified Commonwealth countries and colonial territories: Out of Employment. Occupation by Sex by reason for being out of employment	6 Conurbations combined, Greater London Conurbation and Remainder (10 per cent sample)	98
A.9	Persons born in specified Commonwealth countries and colonial territories: Persons qualified in Science and Technology by Age, Socio-economic Group and Industry	6 Conurbations combined (10 per cent sample)	101

### TABLES - continued

Table	Subject of table	Areas for which statistics are given	Page	
A.10	Persons born in specified Commonwealth countries and colonial territories: Duration of residence by Sex by Marital Condition by Socio-economic Group	6 Conurbations combined (10 per cent sample)	104	
A.11	Persons born in specified Commonwealth countries and colonial territories: Population aged 15 and over by Terminal Education Age by Sex	6 Conurbations combined (10 per cent sample)	105	
	Persons born in specified Commonwealth countries and colonial territories: Persons enumerated in Non-private Households by Sex by Age by Type of Institution by Birthplace	6 Conurbations combined and Greater London Conurbation (10 per cent sample)	106	
	Households with head or wife of head Commonwealth countries and colonial			
B.1	Households with head or wife of head born in specified Commonwealth countries and colonial territories: Private Households by Size by Rooms Occupied by Sharing of Dwellings by Household Type	6 Conurbations combined (10 per cent sample)	108	
B.2	Households with head or wife of head born in specified Commonwealth countries and colonial territories: Private Households by Size by Household Type by Birthplace of Head or Spouse	6 Conurbations combined and Greater London Conurbation (10 per cent sample)	110	
B.3	Households with head or wife of head born in specified Commonwealth countries and colonial territories: Private Households by Tenure by Density of Occupation (persons per room) by Birthplace of Head or Spouse	6 Conurbations separately (10 per cent sample)	112	
B.4	Households with head or wife of head born in specified Commonwealth countries and colonial territories: Households by number of children and Children by Age by Birthplace of Head or Spouse	6 Conurbations combined and Greater London Conurbation (10 per cent sample)	114	
B.5	Households with head or wife of head born in specified Commonwealth countries and colonial territories: Households with children by Type of Marriage by Birthplace of Head or Spouse and Children by Type of marriage by (child's) birthplace by descent	6 Conurbations combined and Greater London Conurbation (10 per cent sample)	115	

### Programme of Census Reports and other census information

The Census 1961, England and Wales, Preliminary Report, published in June, 1961, contains a general note on the taking of the census, some brief preliminary statistical commentary and provisional figures of the population, private households and private dwellings for all local authority areas (counties, boroughs, urban and rural districts) regions, conurbations and New Towns.

The present series of County Reports comprises the statistics of local interest which were collected on a 100 per cent basis. The subjects covered are population and acreages of local government areas; distribution of the local populations according to sex, age and marital condition; birthplace, citizenship and nationality; private households and their size distribution, the buildings, dwellings and rooms in which they live, the tenure of their accommodation and certain household arrangements possessed by them; institutions of different types, housing various categories of non-private population. This series does not contain any information which was collected on a 10 per cent sample basis and therefore does not include distributions of the population by terminal education age or by social class as were included in the corresponding series of the 1951 Census.

The Report on Scientific and Technological Qualifications gives statistics of persons with those qualifications and the occupations and industries in which they work. This report is on a 10 per cent sample basis and relates to Great Britain.

The Report on the Welsh Speaking Population gives statistics derived from the question about speaking the Welsh language addressed to those enumerated in Wales and Monmouthshire.

The Birthplace and Nationality tables comprise summaries of the information given in the County Reports on birthplace, citizenship and nationality.

The Usual Residence tables compare the enumerated census population in local areas with the population usually resident in those areas and also give the numbers enumerated who are usually resident outside England and Wales classified by country of usual residence and by age.

The Age, Marital Condition and General Tables mainly comprise summaries of the information given in the County Reports on local populations, age and marital condition, with the various categories of non-private population.

The Housing tables Parts I, II and III include summaries of the information on housing and private households given in the County Reports, together with more extensive tabulations for England and Wales. There are tables of buildings, dwellings and households, tables of tenure and household arrangements and summary housing indices.

The Household Composition tables will provide figures on the composition and the social and economic characteristics of households and families and the types of person included in these groups and will be on a 10 per cent sample basis.

The Migration tables will give statistics of the numbers and characteristics of people who changed their usual residence in the year before Census Day; details of their age, marital condition, socio-economic group, occupation and industry will be given together with similar information about the remainder of the population classified by the length of time they have lived at their present usual residence. Numbers of people moving will also be given for local areas with some details for larger areas. These tables will be on a 10 per cent sample basis.

The Workplace tables will show the population resident in one area and working in another, the units of area being boroughs, urban and rural districts and New Towns. This report will be on a 10 per cent sample basis.

The tables on Occupation will give statistics of the occupied population based on their personal occupation (classified according to the *Classification* of Occupations, 1960)\* including statistics for usually resident populations of the larger areas, and with reference to age, marital condition, employment status (manager, employer, etc.) and socio-economic group. These tables will be on a 10 per cent sample basis.

\* H.M. Stationery Office, 1960, price 27s 6d net.

The tables on Industry will give statistics of the occupied population based on the branch of economic activity to which their occupations contribute with identification of employment status categories, age-groups and married women, the branch of economic activity units being those of the Standard Industrial Classificationt. Statistics of local populations will be based on the area containing the place of work. These tables will also include an analysis of each important industry or group of industries showing the principal occupations which contribute to it. These tables will be on a 10 per cent sample basis.

The Education tables will give figures relating to the terminal education age of persons resident in local areas and, for England and Wales and the regions and conurbations, classifications by age and by occupation. These tables will be on a 10 per cent sample basis.

The Fertility tables will give statistics derived from the questions on date of marriage and number of children which were put to women who had ever been married.

The Index of Place Names will give the location and the census population of places with defined boundaries.

Commentaries. These will be compiled and published as soon as time permits. In addition there will be an administrative report on the Census as a whole and a statistical report on the quality of the figures. The latter report will include information on such topics as the post-enumeration survey, sampling errors, bias, and statistical methodology.

#### Note

With regard to census information not presented in the published reports and tables referred to above, Section 4(2) of the Census Act, 1920, empowers the Registrar General, if he so thinks fit, at the request and cost of any local authority or person, to cause abstracts to be prepared containing any such statistical information, being information which is not contained in the census reports made by him, and which in his opinion it is reasonable for that authority or person to require, as can be derived from the census returns.

+ Revised edition, H.M. Stationery Office, 1958, price 2s 6d net.

#### **General Explanatory Notes**

#### General Note

This volume of tables contains demographic, social and economic information about people who gave as their birthplace Jamaica, other Commonwealth territories in the Caribbean, India, Pakistan, Commonwealth countries in Africa (excluding the Union of South Africa), Cyprus or Malta. For the sake of brevity they are described as 'Commonwealth immigrants'. The tables are confined to the Commonwealth immigrants who were resident in the six conurbations in England and Wales. For this limited section of the population they cover almost the full range of census information and these notes provide explanations of all the topics included.

The tables include everyone who gave one of the specified countries as their birthplace, whatever their race or citizenship; as a result the children born in India to former Indian army or civil service staff are included. Tables A1 to A12 exclude all the children of Commonwealth immigrants who were not born in the specified countries. Tables B1 to B5, however, include all the people who were enumerated in households of which the head or the wife of the head was born in one of the specified countries. Tables B1 to B5 therefore include all the children, wherever they were born, of people who were born in the specified countries, provided they spent census night in the same household as their parents; on the other hand Tables B1 to B5 exclude any people who were born in the specified countries but were in households where neither the head of the household nor the wife of the head of the household was born in the specified countries.

#### Population included in Tables A3 to A10

Tables dealing with Occupation give the distribution of the economically active population aged 15 and over, that is those who were in employment during the week before the census and those who though normally working were unemployed (including those who were unemployed because of sickness) at the time of the census. Those in employment include members of the Armed Forces and also people who worked for only a few hours a week (such as a housewife who helped in her husband's shop or did some office cleaning). People at school or university during term time are excluded even if they did paid work during the holidays.

Tables dealing with Industry are restricted to those in employment during the week before the census so that compared with Occupation Tables they exclude people who were "out of employment" at the time of the census. People temporarily laid off by their employer are included among those in employment. People who became unemployed during the week before Census day are included among those "out of employment".

It should be noted that the unemployed are those persons who returned themselves as "out of employment" on the Census schedule. This group consists of those who were not in employment but were looking for work, and those not in employment who were also sick or injured.

In the Industry tables presented in this volume, unlike the general Industry Tables for the whole population, people are allocated to the area where they live instead of the area where they work.

#### Industrial Status, Occupation and Socio-economic Group

These describe the economic activity of the individual - what he or she does at work, regardless of the nature of the business carried on at the place of work. The classifications used are fully set out in *Classification* of Occupations, 1960 (H.M.S.O. 1960).

#### Industry

This is a description of the nature of the business carried on at the individual's place of work, regardless of the occupation he or she performed there. The classification used is the revised edition of the Standard Industrial Classification (H.M.S.O. 1958).

\* In designing these tables the General Register Office has received a great deal of help and advice from the Centre for Urban Studies, University College, London.

#### Persons qualified in Science and Technology

These are people who in response to Question Q on the schedule returned a suitable qualification in science or technology. A copy of the schedule faces page xviii. In "Census 1961, Great Britain, Scientific and Technological Qualifications" (H.M.S.O. 1962), Appendix A lists the qualifications and the subjects in which those qualifications were attained by the people included in this table.

#### Terminal Education Age

The figures on terminal education age are derived from the replies to Question 0 on the schedule. A copy of the schedule faces page xviii.

#### Duration of residence

This is a classification of the people included in these tables into three groups:-

- (1) Those who did not change their address during the year before census date
- (11) Those who did change their address during the year before census date but were living in the United Kingdom on 23rd April, 1960
- (111) Those who did change their address during the year before census date and were living outside the United Kingdom on 23rd April, 1960.

#### Private Households

A private household was defined to the enumerator as follows:-

"A household comprises one person living alone or a group of persons living together, partaking of meals prepared together and benefiting from a common housekeeping.

A person or persons living but not boarding with a household in a house, flat, etc. should be treated as a separate household. But a person living with a household who usually has at least one main meal a day provided by that household while in residence is part of that household. (Breakfast counts as a meal for this purpose).

A household must have exclusive use of at least one room. If two people share one room and do not have exclusive use of at least one other room they should be treated as one household".

The rules for identifying a private household in a hotel, boarding house, hospital or other institution were in general the same as those given above except that a person or group was only treated as a private household if they were living in structurally separate quarters and were either -

a family group doing much of their catering separately from the institution or

a person or group who did not have any meals provided daily by the institution.

#### Households sharing dwellings

Households which did not occupy the whole of a dwelling have been divided into two groups; those which had exclusive use of both a kitchen stove or range and a kitchen sink, and those households which did not have exclusive use of both facilities. The information to make this division was obtained by verbal enquiry by the enumerator who then made entries 'E' (exclusive use) or 'N' (not exclusive use) in the appropriate panel on the schedule.

#### Population included in private households

These households include usually resident members who were absent on Census night, and exclude visitors who were present on Census night. Households where all members were absent on Census night are excluded.

#### Household Type

Within a household, a family is defined as a married couple and their

never-married child(ren) if any (see following section for definition of a child), or a lone parent with his or her never-married child(ren). "Lone parent" means a married parent whose spouse does not reside in the same house-hold, and any single, widowed or divorced parent. Note that a lone parent unaccompanied by children does not constitute a family, while a married couple without children does. Children are defined as persons (of any age) who have never been married and who live in the same household as their parent(s), grandparent(s) or great-grandparent(s). This definition includes step-children and adopted children, but not foster-children.

On these definitions, households may be classified into the following types:-

- 1. No family, one person (and any domestic servants).
- 2. One family comprising a married couple and no others.
- One family (married couple or lone parent) with children but with no others.
- 4. Other one family households.
- 5. Two or more families with or without others.
- 6. No family, two or more related persons, with or without others.
- No family, two or more unrelated persons, or domestic servants only.

The information by which households are allocated to a household type has been based on that provided by column B of the Census schedule.

#### Dependent Children

In Tables B4 and B5, the children are defined as children under 15, or students in full-time education (who may be married).

#### Rooms

The count of rooms was obtained by the enumerator by verbal enquiry from the household. A room was defined to the enumerator as follows:-

"A room is any covered space surrounded by walls, doors, or windows and used by the household for living, eating or sleeping. Rooms available for these purposes but not actually in use e.g. unfurnished spare bedrooms, should be included.

Landings, lobbies, recesses, closets and bathrooms should not be counted as rooms, nor should store rooms, offices, warehouses, shops or any other rooms used for non-domestic purposes.

A kitchen, kitchenette or scullery should be counted if meals are regularly eaten there, otherwise it should not".

#### Tenure of dwellings

The question on tenure was asked of each household. From this information a classification of dwellings by tenure has been derived. When only one household was present at Census the dwelling was assigned the tenure of that household. When there was more than one household present and their tenure categories differed, the dwelling was assigned to the highest ranking tenure category returned by a household present in the dwelling. For this purpose the tenure categories were ranked in the following order:-

- 1. Owner-occupied
- 2. Rented with a farm, shop or other business premises
- 3. Held by virtue of employment
- 4. Rented from a Local Authority or New Town Corporation
- 5. Rented from a private person or company; unfurnished
- 6. Rented from a private person or company; furnished.

#### Non-private Households

The term "Non-private households" covers people who were enumerated in

hotels, boarding houses, or institutions or were otherwise grouped in establishments with some functional purpose other than that of providing food or satisfying other domestic convenience. They also include people in defence establishments, ships at moorings or anchorage or on coastwise voyages, and a small miscellaneous element. A household classified by the enumerator as private was re-classified in the census office as non-private if the number of boarders or the number of inmates, patients or staff, etc., was five or more.

In some institutions, there are private households having separate accommodation and catering, e.g. the medical superintendent of a hospital with his family. These have been excluded from the institution and classified as private households.

For notes on the various types of non-private household see "Census 1961 - Age, Marital Condition and General Tables" (H.M.S.O. 1964) pages (viii) to (x) of the General Explanatory Notes.

#### QUALITY OF FIGURES

#### Sampling

The tables are all based on questionnaires distributed to one private household in ten and to one tenth of the people in hotels, institutions, defence establishments, etc. The procedure designed for selecting the sample of private households was as follows. England and Wales was divided into some 70 thousand enumeration districts. These enumeration districts were listed systematically and a random number between one and ten, taken serially from a table of random numbers, was allocated to each enumeration district. If this number was n then the enumerator was instructed to give a sample schedule to the nth, (10 + n)th, (20 + n)th, etc. households he contacted. The enumerator was issued with a pack of schedules in which the sample schedules were already placed in every tenth position and the random start was obtained by removing schedules from the top of the pack until the first sample schedule was in the nth position. The enumerator was instructed to deliver the schedules from the top of the pack to households in the order in which he contacted them. Unfortunately there is evidence that some enumerators did not follow these instructions so that the sample is biased (See notes on "Bias").

People in institutions, hotels, ships, etc. were not enumerated on the ordinary household schedule but on other special schedules. The size of these institutions varies too much for a sample of the institutions to give reliable figures, and the sample was of individuals. The sample questions were only asked of the person appearing on a specified line on each special schedule. The sample lines were also designated randomly and the person completing the schedule was told to maintain a strict routine when entering the names on the schedule and to avoid any pre-selection of the people for whom the additional sample details were required. Here too there is evidence that the instructions were not strictly followed so that the sample is biased.

The sample of people enumerated in defence establishments was selected at census headquarters; there was no sampling at the enumeration stage.

#### Sampling Errors

The possible error due to sampling (not due to bias) can be expressed as follows.

For any sample figure which is a small proportion (less than one quarter) of the total sample population the odds are approximately

2 to 1 that the error is less than the square root of the figure 20 to 1 that the error is less than twice the square root.

The following table shows for a few selected values the square root expressed as a percentage of the sample item.

Sample Item	Square Root	Square root as percentage of the sample item
$1,000,00 \\ 100,00 \\ 25,00 \\ 11,11 \\ 6,25 \\ 4,00 \\ 2,04 \\ 1,00 \\ 25 \\ 4$	316.2 100 50 33.3 25 20 14.3 10 5 2	0.3 per cent 1 per cent 2 3 4 5 7 10 20 50

For an example of how this information can be used there were 1,69 male carpenters and joiners (occupation 080) born in Jamaica in the sample. The odds are therefore 20 to 1 that the number in the whole population lies in the range  $(169 \pm 2 \times 13) \times 10$  i.e. in the range of 1,430 to 1,950. It is important to remember that all such calculations should be made using the actual sample number and not the estimate obtained by grossing-up the sample.

These estimates of sampling error have been obtained by assuming that the sample is equivalent to a random sample of persons. It is assuming that the tendency for the sampling error to be increased by the effect of clustering with the use of a sample of households is offset by the high degree of stratification involved in a systematic sample which ensures that one in ten households has been selected evenly throughout the country.

#### Bias

After the 1961 Census, the 10% sample was checked for bias by comparing After the 1961 tensus, the 10% sample was checked for bias by comparing certain items of information common to the full census and the sample census. One such comparison showed clearly that the sample of households was biased. Although the total number of households in the sample is almost exactly one tenth of the total in the whole country, the distribution of households by number of persons and number of rooms occupied is distorted. The amount of bias is shown in the table below.

-8

+2

-10

+0

over

+10

+20

-1

+17

COLUMN PL PROVIDE	10194			and a co				In In
5 5 3		Numbe	er of	room	5 000	cupied		
Persons in the Household	1	2	3-4	5	6	7-8	9 and	All households

-8

+0

-14

-1

-7

+1

-10

+0

-4

+5

-9

+3

-2

+9

-7

+8

Percentage Excess in 10% sample when compared with one tenth of the full count figures

-11

-3

-28

-6

-11

-7

-22

-10

1

2-6

7 and over

All households

There is considerable under-representation of one person households and of large households. For any stated size of household there is a clear gradient from too few households occupying few rooms towards too many households with large numbers of rooms.

To allow for this bias, correcting factors have been calculated which users can apply to the 10% census data. It was not a practical proposition to calcu-late such factors for every entry in the tables. Instead they have been obtained for certain of the more important marginal totals. For example, a bias factor has been calculated for each of the 27 Occupation Orders defined in "Classification of Occupations, 1960" (H.M.S.O. 1960).

These bias factors are used by multiplying them into the appropriate Census figure to give a new figure corrected for bias. Thus a bias factor of 0.98000 denotes that the published Census estimate is too high by 2%.

A brief description of the method of calculation of these factors is as follows. The 100% Census count of private households and the 10% Census sample count of private households were each (separately) distributed over a four-way table whose axes were,

six categories of the number of persons in the household, (1) (1, 2, 3, 4, 5, 6 or more)

(111) three categories of sharing status, namely, non-sharing, sharing with exclusive use of stove and sink, sharing without exclusive use of stove and sink. (iv) seven geographical areas, namely, the six conurbations, and all conurbations combined.

Let Xijkl = 100% count of private households in the

ith	persons category	(1	=	1	to	6)	)
Jth	rooms category	(1	=	1	to	6	1
kth	sharing category	(k	=	1	to	3)	)
lth	area	(2	=	1	to	7)	)

Let  $x_{ijkl}$  = corresponding 10% count of private households. A "raising factor" for each cell of this table was calculated as

$$Rijkl = \left(Xijkl \middle| xijkl\right)$$

As an example of the calculation of one bias factor, consider the males in Occupation Order I. This group of males can be distributed over the fourway table of private households from the 10% sample. according to the households in which they were enumerated. Let  $y_{ijkl}$  be the number of males in this group who were enumerated in the  $x_{ijkl}$  households in any one cell of this table. Then the bias factor for males in Occupation Order I who live in the lth area is defined as

$$B_{l} = \left[ \sum_{i=1}^{6} \sum_{j=1}^{6} \sum_{k=1}^{5} \frac{R_{i,jkl}}{k} \quad \forall i,jkl \ / 10 \sum_{i=1}^{6} \sum_{j=1}^{6} \sum_{k=1}^{5} \frac{V_{i,jkl}}{k} \right]$$

Similar bias factors are calculated in exactly the same manner for females in this Occupation Order, and for males and females in the remaining 26 Orders. The same method applied to all the other characteristics for which factors are. listed in the ensuing bias factor tables. The exception is the classification of households by number of persons, by number of rooms, by sharing status (as in Table Bi). The bias factors here are simply the raising factors  $R_{t,jkl}$  divided by 10.

- 1	( )	$\langle \rangle$					·			
Thus	Rijki	10)=	bias	factor	for	the	Jth	rooms ca	category ategory category	
				wit	thin	the		area.		

In fact, the second sharing category in Table Bi corresponds to all sharing households, and bias factors for this group have been obtained by combining sharing households both with and without exclusive use of stove and sink and calculating raising factors in the same fashion for this combined group.

The bias factors listed in this volume have been calculated only for the group of people who were born in Cyprus, Pakistan, Ceylon, and the Caribbean Commonwealth territories and who were resident in conurbations in England and Wales at the time of the Census. This group was originally selected as the result of an exercise aimed at identifying Commonwealth birthplaces which were associated with the highest degree of bias. They do not therefore exactly correspond with the people tabulated in this volume whose birthplaces also include India (but not Ceylon) and African Commonwealth territories. The only bias factors to which this does not apply are those for the households by persons by rooms by sharing classification, which are based on all residents in conurbations in England and Wales regardless of birthplace. This group of factors may possibly be of limited accuracy in relation to Table Bi.

It is important that these bias factors be correctly interpreted. They are only intended to remove that element of bias associated with the classification of households by numbers of persons by number of rooms by sharing status by area. They do not remove other elements of bias which may exist and may be fundamentally associated with some other characteristic such as occupation, socio-economic group, etc. Employment Status

Employment	Comb	ined	Greater London		
Status	Conurb	ations	Conurbation		
Journa	Males	Females	Males	Females	
Employers	1.00200	1.00531	1.00341	1.00822	
Self-employed	1.01707	1.00847	1.01798	1.00847	
Employees	1.05310	1.05185	1.05511	1.05514	
Out of work sick	1.05019	1.06105	1.05445	1.06451	
Out of work other	1.07259	1.09083	1.07191	1.08946	
Total	1.05172	1.05312	1.05336	1.05591	

#### Duration of Residence

Duration of	Combined Conurbations				
Residence	Males	Females			
Under 1 year 1 year 2- 4 years 5-14 years 15 years and over Since birth Not stated	$1 \cdot 05565$ $1 \cdot 05706$ $1 \cdot 04922$ $1 \cdot 02249$ $0 \cdot 99238$ $1 \cdot 00797$ $1 \cdot 05535$	1.05607 1.05042 1.04819 1.02691 0.99684 1.01223 1.05402			
Total	1.04984	1.04896			

#### Terminal Education Age

Terminal	Combined Conurbations				
Education Age	Males	Females			
Under 15 15 years old 16 years old 17-19 years old 20 and over Not applicable Not stated	1.05228 1.06042 1.05857 1.03911 1.02342 1.03940 1.04792	1.05001 1.06219 1.05226 1.03304 1.02524 1.03952 1.04881			
Total	1.04984	1.04896			

Industry	Combined Co	onurbations	Greater London Conurbatio		
Orders	Males	Females	Males	Females	
I	1.03398	1.07680	1.02622	1.09049	
ÎI	0.99927	-	0.98814	-	
ÎÎI	1.06332	1.05698	1.06140	1.05685	
IV	1.05153	1.04773	1.05486	1.05847	
v	1.05694	1.05263	1.07810	1.11181	
VI	1.04356	1.06551	1.04680	1.06945	
VII	1.04677		1.08133	-	
VIII	1.06162	1.05961	1.05460	1.00559	
IX	1.06387	1.05976	1.06037	1.06909	
X	1.04313	1.04435	1.05731	1.02510	
XI	1.07765	1.06149	1.06563	1.07043	
XII	1.03429	1.04583	1.03426	1.04868	
XIII	1.04017	1.02761	1.03877	1.03241	
XIV	1.05695	1.09117	1.05982	1.08920	
XV	1.04117	1.05881	1.04292	1.05581	
XVI	1.05955	1.06875	1.05859	1.07730	
XVII	1.06491	1.04333	1.07116	1.05869	
XVIII XIX	1.06482	1.05845	1.07069	1.05780	
XX	1.05396	1.05048	1.05647	1.05669	
XXI	1.04954	1.04203	1.05628	1.04526	
XXII	1.04031	1.04706	1.04204	1.01020	
XXIII	1.04055	1.05729	1.04154	1.06220	
XXIV	1.05222	1.03286	1.05600	1.03307	
XXXV	1.04619	1.04402	1.04442	1.04586	
XXVI	1.06077	1.01785	1.05511	1.01870	
Total	1.05070	1.05103	1.05249	1.05418	

#### Industry Orders

#### Occupation Orders

Occupation	Combined Co	onurbations	Greater Londo	on Conurbatic
Orders	Males	Females	Males	Females
I	1.05066	1.07680	1.04386	1.09049
ÎI	1.06744	-	1.14173	_
ÎÎI	1.05942	1.09255	1.07213	1.11438
IV	1.02115	1.07330	1.00931	1.07588
v.	1.05228	1.05142	1.07080	1.10603
VI	1.04128	1.06618	1.03762	1.06322
VTT	1.05067	1.07198	1.05332	1.08629
VIII	1.05764	1.10668	1.06354	1.14648
IX	1.04849	1.06074	1.05105	1.06427
X	1.04340	1.06691	1.09523	1.07044
XI	1.03157	1.04331	1.02916	1.04602
XII	1.04696	1.06527	1.05292	1.06925
XIII	1.04244	1.07668	1.04257	1.07534
XIV	1.04783	1.07038	1.05968	1.07936
XV	1.07360	-	1.07760	-
XVI	1.06531	1.05316	1.07435	1.03147
XVII	1.05878	0.98524	1.06725	- 101
XVIII	1.07524	1.05162	1.08014	1.05221
XIX	1.05584	1.03073	1.05971	1.03390
XX	1.06263	1.06280	1.06273	1.06589
XXI	1.02494	1.03084	1.02800	1.03438
XXII	1.01340	1.01947	1.01567	1.02766
XXIII	1.03797	1.06575	1.03783	1.07119
XXIV	1.00458	0.99835	1.00272	0.99496
XXV	1.01782	1.03819	1.02217	1.04328
XXXVI	1.03499	0.98325	1.04418	0.98670
XXVII	1.05640	1.05916	1.05472	1.05354
Total	1.05172	1.05312	1.05336	1.05591

### Socio-economic Groups

Socio-	Combined Co	onurbations	Greater Lond	on Conurbatio	
Group	Males	Females	Males	Females	
1	1.00251	1.01314	1.00160	1.00232	
2	1.00648	1.01058	1.00591	1.01263	
3	0.98588	-	0.99532	-	
4	1.01757	1.03241	1.02009	1.02196	
5	1.02510	1.03877	1.02869	1.04477	
6	1.02801	1.02891	1.03076	1.03303	
7	1.03409	1.06536	1.03162	1.06871	
8	1.07102	1.06741	1.11189	1.05771	
9	1.05220	1.05144	1.05710	1.05710	
10	1.05341	1.05947	1.05640	1.06200	
11	1.07477	1.06507	1.07864	1.07096	
12	1.01794	1.01150	1.02068	1.01158	
13	1.03793	-	1.05649	-	
14	1.03363	-	1.03488	-	
15	1.05661	1.07680	1.05298	1.09049	
16	1.03499	0.98325	1.04418	0.98670	
17	1.05662	1.05916	1.05439	1.05354	
18	1.03940	1.03952	1.04287	1.04107	
19	1.01356	1.02041	1.01372	1.02286	
20	1.04675	1.04688	1.03641	1.04666	
Total	1.04984	1.04896	1.05117	1.05059	

#### PRIVATE HOUSEHOLDS

Persons by Rooms by Sharing Status\*

	Persons	Combined Conurbations										
Sharing Status	per House- hold	1	Rooms per Household									
		1	2	3-4	5	6-7	8+					
Households in all dwellings	123456+	1.11518 1.09852 1.12575 1.09617 1.39466 1.15946	1.10315 1.01114 1.02498 1.06399 1.03812 1.08125	1.06730 0.99805 0.98375 0.98567 0.99773 1.05332	1.06105 0.98344 0.98354 0.98229 0.98323 1.02241	1.02255 0.96479 0.95362 0.94671 0.95969 1.01878	0.93815 0.89009 0.90090 0.94241 0.91456 0.99116					
Households in shared dwellings	123456	1.12597 1.11479 1.14769 1.10195 1.45714 1.23750	1.11080 1.03302 1.03758 1.08045 1.06851 1.15708	1.06672 0.99749 0.95861 0.98283 1.00357 1.13296	1.10463 0.96006 0.86269 0.93587 0.87360 1.02992	0.93462 0.85126 0.92509 0.81474 0.78471 1.08813	0.62692 0.84054 0.70625 0.80455 1.02857 0.86571					
Households in shared dwellings without exclusive use of stove and sink	123456	1.15494 1.13375 1.18083 1.14850 1.49000 1.15417	$1 \cdot 13541$ $1 \cdot 07681$ $1 \cdot 09432$ $1 \cdot 16683$ $1 \cdot 06915$ $1 \cdot 14220$	1.07743 1.04520 1.02108 1.04649 1.10043 1.21406	1.05000 0.85143 0.70336 1.14242 0.92885 1.09455	1.02963 0.93864 0.92439 0.89268 1.03846 1.15854	0.88000 0.57000 0.57500 0.66667 0.84000 0.63529					

\* These bias factors strictly apply to all residents in conurbations in England and Wales regardless of birthplace

#### Conurbations

The conurbation areas each consist of an aggregation of entire local authority areas and are constituted as follows:-

Tyneside.

Durham (part)

Gateshead C.B. South Shields C.B.

Felling U.D. Hebburn U.D. Jarrow M.B. Whickham U.D. Newcastle upon Tyne C.B. Tynemouth C.B.

Gosforth U.D.

#### West Yorkshire

Yorkshire West Riding (part)

Colne Valley U.D.

Denby Dale U.D.

Heckmondwike U.D. Holmfirth U.D.

Denholme U.D.

Horbury U.D. Horsforth U.D.

Keighley M.B.

Elland U.D.

Bradford C.B. Dewsbury C.B. Halifax C.B. Huddersfield C.B. Leeds C.B. Wakefield C.B.

Aireborough U.D. Baildon U.D. Batley M.B. Bingley U.D. Brighouse M.B.

Cheshire (part)

Stockport C.B.

Alderley Edge U.D. Altrincham M.B. Bowdon U.D. Bredbury and Romiley U.D. Cheadle and Gatley U.D. Dukinfield M.B. Hale U.D. Hazel Grove and Bramhall U.D. Hyde M.B. Marple U.D. Sale M.B. Stalybridge M.B. Wilmslow U.D.

Disley R.D.

Kirkburton U.D. Meltham U.D. Mirfield U.D. Morley M.B.

#### South East Lancashire

#### Lancashire (part)

Bolton C.B. Bury C.B. Manchester C.B. Oldham C.B. Rochdale C.B. Salford C.B.

Ashton-under-Lyne M.B. Audenshaw U.D. Chadderton U.D. Crompton U.D. Denton U.D.

Droylsden U.D. Eccles M.B. Failsworth U.D. Farnworth M.B. Heywood M.B.

Horwich U.D. Irlam U.D.

#### Merseyside

#### Cheshire (part)

Birkenhead C.B. Wallasey C.B.

Bebington M.B.

Ellesmere Port M.B. Hoylake U.D. Neston U.D. Wirral U.D. Ossett M.B. Pudsey M.B. Queensbury and Shelf U.D. Ripponden U.D. Rothwell U.D.

Shipley U.D. Sowerby Bridge U.D. Spenborough M.B. Stanley U.D.

Kearsley U.D. Lees U.D. Littleborough U.D.

Little Lever U.D. Middleton M.B. Milnrow U.D. Mossley M.B. Prestwich M.B.

Radcliffe M.B. Royton U.D. Stretford M.B. Swinton and Pendlebury M.B. Tottington U.D.

Urmston U.D. Wardle U.D. Westhoughton U.D. Whitefield U.D. Whitworth U.D. Worsley U.D.

Lancashire (part)

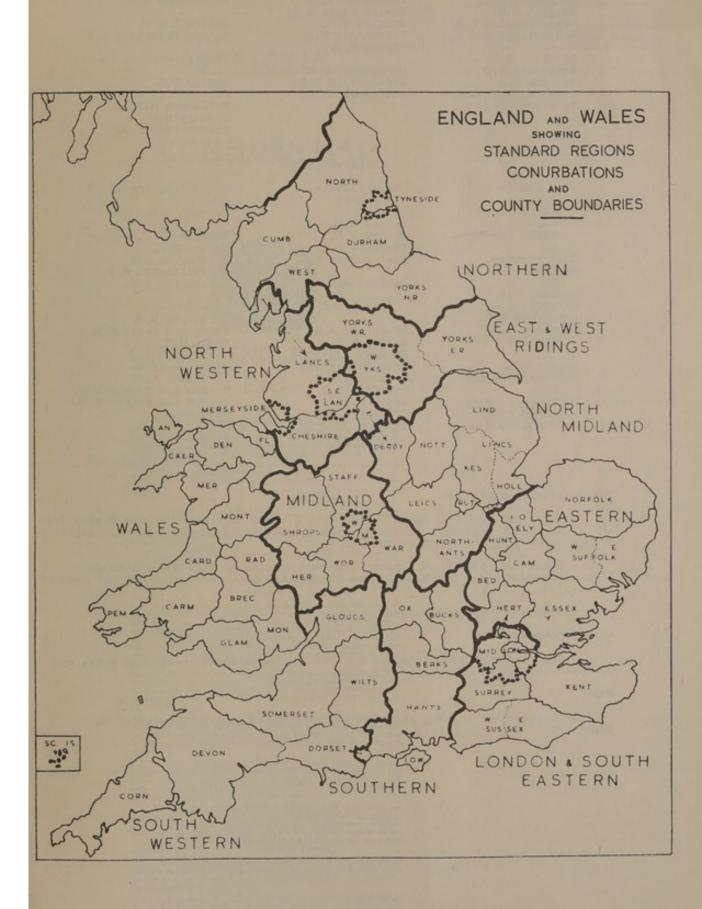
Bootle C.B. Liverpool C.B.

Crosby M.B. Huyton-with-Roby U.D. Litherland U.D.

#### Northumberland (part)

#### Longbenton U.D. Newburn U.D. Wallsend M.B.

Whitley Bay M.B.



#### West Midlands

#### Staffordshire (part)

Smethwick C.B. Walsall C.B. West Bromwich C.B. Wolverhampton C.B.

Aldridge U.D. Amblecote U.D. Bilston M.B. Brierley Hill U.D. Coseley U.D.

London

Middlesex

Essex (part)

East Ham C.B. West Ham C.B.

Barking M.B. Chigwell U.D.

Ilford M.B.

Leyton M.B.

U.D. Walthamstow M.B. Wanstead and Woodford M.B.

Chingford M.B. Dagenham M.B.

Waltham Holy Cross

Darlaston U.D. Rowley Regis M.B. Sedgley U.D. Tettenhall U.D. Tipton M.B.

Wednesbury M.B. Wednesfield U.D. Willenhall U.D.

#### Greater London

Hertfordshire (part)

Barnet U.D. Bushey U.D. Cheshunt U.D. East Barnet U.D.

Elstree R.D.

#### Kent (part)

Beckenham M.B. Bexley M.B. Bromley M.B. Chislehurst and Sidcup U.D. Crayford U.D. Erith M.B. Orpington U.D. Penge U.D. Warwickshire (part)

Birmingham C.B.

Solihull M.B. Sutton Coldfield M.B.

Worcestershire (part)

Dudley C.B.

Halesowen M.B. Oldbury M.B. Stourbridge M.B.

#### Surrey (part)

Croydon C.B.

Banstead U.D. Barnes M.B. Beddington and Wallington M.B. Carshalton U.D.

Coulsdon and Purley U.D. Epsom and Ewell M.B. Esher U.D.

Kingston-upon-Thames M.B. Malden and Coombe M.B. Merton and Morden U.D. Mitcham M.B.

Richmond M.B. Surbiton M.B. Sutton and Cheam M.B. Wimbledon M.B.

#### Presentation Conventions

Figures are shown in these tables with a comma in a position two digits from the right, which indicates thousands when the sample is grossed up. A single figure represents tens when grossed up.

A blank indicates that a particular combination of line and column is impossible or would contain a derived figure such as a rate which has not been calculated.

The symbol - indicates zero.

#### Census Schedule

A copy of the census schedule E.10 and the associated leaflet of notes and examples is included opposite this page.

#### Map

An outline map showing the boundaries of Conurbations is included on page xvii.

#### BEFORE YOU ANSWER EACH QUESTION PLEASE READ CAREFULLY THE COLUMN HEADING. THE NOTES FOR THAT COLUMN AND THE EXAMPLES IN THE ENCLOSED LEAFLET PLEASE WRITE IN INK. Include in Part I of this schedule and in Part II on the back all persons who are alree at motopic on Sonday, 22nd April, 1981 (Crouis Pagick, and who spend the right in this horoschold. If sharper who has not been enumerated elsewhere arrives the next day include Nim or her alto. If any person soughly long in this household is absent on Census Night, write his (her) name and person soughly long in the household is absent on Census Night, write his (her) name and personance in Part II on the back of this schedule. For persons NOT born in Great Britain or Northern Ireland All married, widowed or divorced women. Por all persons ages 15 and over contents tol-time education at school college, university, education age at which back education anded See Note 8. Par as person this person usual address a year age (in m 31rs April (1964) the same a that reficiant in column C. Writer Tar's or "No" at 0. " "ter" stars at (0) how mer-earching between the mere-earching between the mere-lane stars at (0) how mere-earching between the mere-lane stars at (0) how mere-earching between the mere-lane stars at (0) how mere-set (0) how mere-hane stars at Widowed or Svorced women OR women married more than once. All married women. STRICTLY B bern in Great Brits write "England" "Scotland", or "Wales", whichever applies. See Note 7 women. Write at (0) the total number of children born alive to her in merrings. See Note 5. Where any of these children born after born after Und April, 1980 Write "Tes" or "Net" at (8). Write at (i) the date of her present marriage (a) B - A Classics of the comparison of the U.K. and Consoles states as (c) whether contacts for light whether contacts for light whether contacts for matrixings, eds. (c) for other person states at (c) nationality, g, fullin, Publish, Tagoslar. PARTI than orde. Write at (i) the date of first or only marriage. Write at (ii) the date when that marriage ended. See Note & Sex "Pf" or "F" and Age in years at last birthday and completed month. pince thrus. Relationship to the head of the hessehold, e.g. Head, Wile, Son, Yustor, Yustor, Boarder, Employte. Persons 14 years or over "Single", "Married", "Write "Single", "Si Has she been married more than once! Write "Tes" or "No" at (H) # "Yes" 50 in column H. Berniss Ingland wilde "Noorhean Entand or "Intel Republic If born elsewhere piret the country of britth, e.g. Troubd, Polisid, or write "At Sea" Write in this column the narross and surmarnes of all the persons to be included before you go on to the other columns. See Note 1. 8 this dwelling is the person's usual address write "Hore"; if not write the more usual address in full. CONFIDENTIAL "No" state at (iii) the full usual address on 23rd April, 1940. See Note 2 whiles should be included. If they have not been given a name, write "Baby" and the increase. ice Note 3. B D E G н K N\_ (i) 010 Sex: Years Plan 69 (4) (4) 0 65 00 Sex: Years Munth 0) CENSUS, ENGLAND, 1961 69 (99 (90 40 0 60 E.IO (1) Sex: Years (Hoed SCHEDULE Prescribed by Repulsions under the Content Act, 1926, at the England (including Hearwayenbahren, her the purpose of returns request of investment of the second second second request of whom no otherm of tobelable is prescribed. The Second 00 00 0 0 10 Sex: Years Miles 00 (a) (b) Centre District No. Enumeration District No. 03 0 00 Sec: Years Mintl Name and postal address of householder or other person responsible for eaching the return 03 (00) Sex: Years Miles 0 0 (0) NOTCE 1. The Hender are present enough in Head, of a private Household in the second se L M PLEASE TURN OVER FOR State how this household occupies its accommodation (house, fire, rooms, ecc.) by writing "fee" at (c), (b), (c), (d) or (e) or by gloing details at (f). See Note 9. Has this homshold the use of the following in the building? Write "Sole use" if used only by this household, or "Shared" if shared with another household, or "Nooe", See Note 10. PARTS II AND III (it) As owner-occupiers (including porchase by mortgage) a reactional. 3. Every person is required by law to give to the particle responsible making the return such informations ways for nonsaury to nested the formation is a mode. No law to average of such information to person to whom it is given except for the purpose of making the time. Declaration to be made by the head of the household or other person making the return. information to be given to the enumerator. (b) By renting it with a farm, shop \_\_\_\_\_ 6. A person who has applied in the prescribed manner to make a second-textual resure will not be lable to give information to the task in soch case the person responsible for making the return will be light to include in this return in respect of that person the colors required in Columns A and B within. (e) Cold water tap \_\_\_\_\_ (c) By virtue of employment ..... Whether sharing stove and slok in shared dwellings... \_\_\_\_ (d) By resting it from the Council or New Town Corporation (b) Hot water tap...... Status required in Column A and B write. The schedule will be called for an HONDAY, 20th April, by appointed source-states: in order that to may not be delayed and be rady with the careful that to may not be delayed to appoint the careful that the source of the schedule. In the possible into careful the schedule. In the possible into the schedule is the schedule into the schedule is schedule and the schedule into the schedule into the schedule. declare that this schedule including Parts II and III overleal is correctly filed up to the best of my knowledge and belief. Number of rooms \_\_\_\_\_ (c) Fixed bath mbar of namona (d) Watercloset (in the building or attached to it) \_\_\_\_\_ Males -----(f) In some other way-pinase give details: Females \_\_\_\_\_ to expansion build closer. The proper solution of the solutio Gign

PART II	OR PERSONS	AGED	Fill in ONE of a T for every pers	the Sections R, S o on aged 15 and ove	;	R in the wool	k ending 21nd April	, 1961 this person w	as—In employment at any time (including fill is Section R, but if the person b —eost is employment but intending —none of these, fill is Section T.	t co Bet musicity and musicity and musicity and	cime or cr oployed or ork, or wit	acal employment), whether or not activity during the week fill is Section Scholly retired, fill is Section Sc	ally at work, See Note 14.	
	Persons with qualification science an	h one in	R	For persons who in a employment), who unemployed or re	he week ending 12nd Ap ther or not actually at w tred during the week do					S		persons who, at the end of the week employment but intending to get a cross in respect of the last full-time		T For other persons
Plana report here the apped of the persons apped of the persons in the same order as you have written them overhal.	See Note 73 State at (i) the	r- L rofessional us held	State the mame and to of the employer but employed write endoys the employed without employees, and knot without employees, and knot it of the businessi. If a track it would give that name See Notes 16, 19, 20 un	e nature ng name at well. "Learner" i "Articled P Lice", "Gri "Managene	For the enclosement gives by eschame (do give in (2) who provide escapacion, throwing unders sports private the material workshol or deals enclosed and the sports of the sportshole the sport of the sportshole strate at (10" Approximati- "Annore" (only if in alloce cash, "Annore") (only if in alloce cash, "Annorem") (only if		State the full postal address of the place of work. (For truesport workers, building workers, dockers, peamen and persons with		HALES ONLY The hore written "par-store" is coloring (g) gree Asterio of the booking as (ii) the bookings of the the employee and as (iii) the compaction.	Wirtle Petiti "On Wort and signal with wort	Wheely tod" or tod f work ick or of work ick or of kir she tod	State the name and business of the fast Mill-three employer hor- mapioned methods regulater of the employed methods regulaters of a size data accord of the boston of a size data accord of the boston according to the size of the same at well. See Notes 16, 17, 20 and 22.	For the employment given in column (g) provide procise occupation, material worked of data is, and the employed of the set of the set of the set of the set of the set of the set of the s	Write "Houseafte", "Rischool", "It school", "Ecc. M applicable.
P	Q			b		c		d		1		8	h	
				0					<u>0</u>					
	(4)			043				10	(6)	-				
	0			<u>n</u>					0					
	01			69				(4)	(6)	-				
				0					<u>0</u>					
	(5)			619				010	(0)	-				
	0			0				10	<u>00</u>					
	(14)			645				(4)	(10)	-				
	0			0					00	l				
	-00			09				019	60	-				
	0			(0) (0)				0	00					
PART III	(1)		S ABSENT F		HOUSEHOLD	3				1				
PART III	PI	ERSONS	(it no one is absent with	ROM THIS to "NONE" in column	A below)				INE OF THE SECTIONS BELOW PO	NR EACH				
Write here the marries and		lelationship t	to the "P" Sex	Persons 16 years or over. Write			R for per	roos who is the w replayment, wheth section in respect of	sek ending ZInd April, 1961, wars er or not actually at work, fill in if that employment.	S	For per in e	more who at the end of the week en- implayment but intending to get wo ion in respect of the last full-time er	ling 22nd April, 1961, were not rk or wholly retired, fill in this sployment,	T For other
Wrote have the names and of all persons usefully it haussheld, who are Cessus Night, encept th near day who have be to Part 1. See Note 25.	absent on hisse arviving sen included	nead of the household. e.g. Head, W Son, Boarder Boarder's wi Employee.	Age in sector in	t "Horned", 'Horned", Ma or "Divorced", See Note 4.	Place of abode on if shreed give the openary.	Censon Night: name of the	State the name as employer etc. ( Section 8, colum above.)	d business of the lee the heating of is (i), is Part 1	For the employment given in column (t) stors the precise occupation stor, (the the busing of Section R, column (b), in Part II above.)	"Wholly	rica retired" ir f work",	State the warne and business of the fast full-time employer etc. (See the leading of Section 5, column (g), in Part II above.)	For the employment given in origination etc. (See the brack- ing of Section 5, column (b), in Part 8 shows.)	Winke "Housewife", "Home Guttes," "21 schoor", "Studiest", etc. w applicable.
A	8		D	E	U		a.		<b>b</b>	1		8	h	
			Years Mort	ha					00					
			Sex: Tears Hore	ha					0					
									69	-				
			Sex Years Mont	ha										
							Contraction in the second		449					

- NOTES
  Names and surveyers (Column A)
  10 Notes we notice for the basis of the Centre
  10 Notes we notice for the basis of the Novahold (I) present)
  ne staff basis of thes has not of relative, visiters, Sourkey,
  and the schedular is not both present on both absent on Centre
  Night write the runnes on consecutive links in the appropriate
  present of the schedular.
  Use al.
- parts of the sub-fails. Sharel address (Column G) (a) School childrens, students, etc., who live avery from home during stress band give their beam address, not their terminese default. (b) Angle (Column G) (Column C) married quarts or other home address. In their married quarts or other home address. (c) Realistics staff should perform the other staff address.

 divorce.	

						2	х	A	m	r	
R.	0	H	т								

					1	RONT				Fit	rst
Name and Surname	Relationship	Grant Residence	Sex ; Age	Single, Married, etc.	Children	Date of Marriage	Previous Marriage	Country of Birth	Nutionality	Previous Address, no.	Edu
A James Con	B Hand	C Nurv	0 H 42 4	R	* (i)	<u>a</u> 0 -	H 0	I	<u>x</u> 0 -	N (i) Yes (ii) 23	0
Olive Cox -	Wite	Hare	P 54 3	Harried	60 I 60 Nin	10 2nd Apr. 1938 (1) 746	00 - 00 -	England	0) - 03 -	(i) Yes (i) 23 (ii) =	16
Linda Cox -	Daughter	Hark	20 1	Single	400 — 000 —	0 - 0 -	60 - 60 -	England	61 — 60 —	00 TH 00 birth 000	- 18
Jana C. Compar	Valuer	92 Bridge 34., Pange, Kam	40 2	Plarvied	60 3 (60 Nee	(i) 3rd Nov. 1951 (ii) Yes	<ol> <li>80 8th Phys. 1941</li> <li>915 June, 1942</li> </ol>	England	0) = 0) =	(i) Ym (ii) 2 (iii)	- 14
										Seco	nd
Mary Poller	Head	hare	1 21 3	Single	00 - 00 -	0) - 0) -	00 - (0) -	England	0) = (i) =	(i) No (ii) - (iii) II Church St., Eye, Suffich,	- 14
Clara Gibboro -	Reissing ubaring	Harn	7	Single	00 100	0 - 0 -	00 00	Jamaica	(i) U.K. & Colonies (ii) By birth	61 No 60 -	- 14
							near sea			Thi	Ird
Evan D. Roberto	Head	Hare	H	Harvied	60 - 60 -	0 - 0 -	00 - 60 -	Wales	(0) = (0) =	6) 7m (0) 15 (0)	
Maria L. Roberts	Write	Harm	1 a +	Harried	(i) 1 (ii) No	6) 3rd Apr. 1996 60 Yes	(i) 9th Play, 1940 (ii) 4nh June, 1950	France	<ul> <li>(i) U.K. &amp; Colonies</li> <li>(ii) By reglecterise.</li> </ul>	(i) Yee (ii) 10 (iii)	- 13
Paul M. Daport	Stepson	8 Rus de Paris, Varialitas, France.	14 J	Single	0)	00 00	0) = (i) =	Prance	0) Presch (0) —	(ii) ur (ii)	
Tarence D'Leury	Visioor	351 Kings Road London, 3.W.11.	20 B	Single	6) - (6) -	(i) - (ii) -	6) — (ii) —	brick Republic	6) triak (4)	0) Yes (ii) 5 (ii) -	- 11
Hary Peters -	Employee	Hana	P 34   3	Widow	(ii) None (iii) No	40 — 44 —	(0) 3nd Mar. 1909 (0) 3nd Apr. 1943	Ergland	0) (4)	(Q Yes (4) 11 (40)	- 14
2										Feur	ren
Katharine Sabilar	Acting Head	Para	10 1	Harried	60 3 660 No	53 Tel Play, 1930 (1) No	6) - 6) -	Ergland	60 — 640 —	(i) Yes (ii) 26 (iii) =	- 14
William Saddler	San	Hare	11 23 9	Plarried	60 - 00 -	0 40	00 - 00 -	England	40 — 60 —	6) Yes 60 Mesh	- 14
June: P. Saddiar	Despherer	Blare	9 20 0	Married	40.4 (00 Yes	(i) 2nd Jan, 1960 (ii) No	60 - 60 -	England	60 60	6) No (ii) (iii) Germany	- 14
Balty Labeller -	Gransson	Hare	H Under Launth	-	(0 - (0) -	60 - 40 -	40 100	Germany	6) U.K. & Colonies (ii) Ty descent	(0) 740 (0)	
Hugh Rear -	Bearder	Hare	H 30 7	Plurried	40 040	40 — 80 —	49 - 60 -	Wales	60 010	(1) Yes (11) 2 (111)	- 11
Bindwan Anna	Baarder's With	Hare	29 4	Married	00 Norm	(i) 3nd New, 1955 (ii) No.	00 - 00 -	Walas	40 64)	63 Yes (K) 2	

- (c) For parameters with no settled address write "None".
  (d) for boarders who have a settled residence with this household write "Inter".
  2. Age (Column D)
  (e) if the age is not known exactly, give it as accurately as possible.
  (f) for basis under none security, give it as accurately as possible.
  (f) for basis under none security gives it to an interview of the security of

#### LES OF COMPLETED

	Country of birth (Column J)	
	For the purposes of the Census, persons born in Mosmouthshire	
	should write " Wales ".	
8.	Citizenship or nationality (Column K)	

- Citizenship or nationality (Golomn K)

   For essess of the Inih Rapable wine "Inih ".
   For essess of the Inih Rapable wine "Inih ".
   For essession and the second second

#### SCHEDULES

## BACK BACK Name Back 1 Historian, Student, #01. Houses (0) (0) (0) (0) Example Example (0) Out of District Transport Co. Bus Conductness Example Salt-sequenced sequences and any Selectors (1) Solicitor 23 Bow Read, Landon, N.I. J. O. Roberta, Selectors (0) Subjector 23 Bow Lead, Landon, N.I. J. O. Roberta, Selectors (0) Subjector 28 Bow Lead, Landon, N.I. E. D. Roberts 01 -H. L. Roberts 01 - 100 - 00 --Medical Scudent -Т

		-			and the second		-				Housewille
W, Sedder	(6) (6)	-	Dominian Engineering Ltd. Office Hashinery Mire.	(i) Plaimenance Electrician (ii)	The Wharle, Plymouth, Devon.	(i) Puli time (ii)	-	-	-		-
L.P. Saldar	40 (4)	-	-	10 - 60 -	-	-	-	Out of Wark Eick	J. Wiss, Duiry Parmar	Dairymaid	-
Н. Ллев	00 50	2	Description Starves Depurchmental Starve	(I) Hardwore Dept. Amingate (ii)	14 River Walk, Plymouth, Devon.	0) Part. 5000 (0) 22	Nucleond Coal Board Coal Mining: Back Ripper, below ground	-	-	-	-
8. f.ma	03	-	Ministry of Works	(i) Temp Clarical Officiar	15 High Street Devoepers, Devoe	GJ Pull time	-	1000	-	-	

- Household arrangements (Panel P)
   Caid water tap. This refers to a twitten the building, it only the start is a start of the start of the start of the only the intervent water is been also in the start of the start paper which will be start of the start of the start of the start start of the building, as a bolter, task with immersion heater, which the building, as a bolter, task with immersion heater, on the start of the start for a start within the building, as a bolter, task with immersion heater,
- (power, or site heater.)
   (a) Field bath: This means have permanently installed with a sense pape leading coulds the building. If does not matter by the particular without the set is wear power have not the particular setting of the set the setting of the setting of the set the set the setting o Continued overlag

e.g. For a brokehold which shares the tase of a fixed back and water-closes, and has the tase or de de cold water sopply but has no hot water upply the entries weedid ba-(e) Cold water up-Sole use. (c) Fixed bath-Shared. (b) Hot water up-Soles. (c) Watercloses-Shared.

Change of address, etc. (Column N)
 (e) "Years" means completed years, e.g., for 4 years 11 months with "4 years"
 (b) Give the whole period since the person moved to the address indicated is column C even if he or she has into been tempo-rarity sawy, e.g., ewing to National Service, other war service, or evacation.

End of full-time education (Column O) For periods not now reading full-time education, but instanding to resome it later, state the age at which education was discontined. For students standard enough an a course of full-time study which involves spending part of the time in employment, make no entry is tola tolawar.

Scientific qualifications (Column Q) (a) The information required h in respect of all persons, irrespective of present occupation, who field one or more of the qualifications fined heldwin in a breach of science, versionary sciences, and access, constrainty, physically and the social sciences.

#### (b) For all persons holding one or more of the following qualifications in a branch of science or technology, give particulars for the type of qualification as indicated below— Exomples

University degree or University Diploma of equivalent standard. (It is not necessary to list qualifi- cations higher than a First degree or diploma.)	B.Sc. or B.A. or University Diploma
Associateship or Diploma of University Degree standard awarded by an educational insti- tuction other shan a university.	Dip. Tech. (N.C.T.A.) or A. of Camborne School of Minee, or A. of Hanchester Col- lege of Science and Technology, or A. of Heriot-Watt College.
Graduate or Corporate member- ship of a professional institution.	Grad. M. of Institucion of Electrical Engineers, or Corp. M. of Instit-

# stion of Civil Engl

(c) One of the following branches of sciences or technology should be entered at (ii) of column Q. Approximes (including darying, estate management, forentry, and horriculture.) Chemical Engine

Biology (all branches) Chemistry (other than pharmacy) including Biochemistry Civil and Structural Engineering Electrical Engineering Mechanical Engineering Mining Engineering Metallurgy Geology Mathematics **Physics** 

General Science

Any other science, engineering or technology (please tpecify) except those excluded by definition in paragraph (z) above.

try and Occupation (Sections R, S and T)

Howevery and Occupation (actions R, S and T) (4. In employment masts that the perion had a job during the weak ending Saturday, 2ded April, 1961, even if the was away from work because of holdry, sickness, etc. That, is, a sick perion in in employment if his job is waiting for him when he gets well. For perion temperarily laid of by their employer throughout the weak, answer the questions in Section R and not in Section S. For perions who retified of because quot of work during the week, complete Section S and not Section R.

complete Section 3 and not Section R. "Employment" Thioloids any service in the Armed Forces, and also job at which a person worked for only a few hours; e.g. for a hours will work holden in her hushads? Hou or did same affine cleaning asswer the quantions in Section R and not Section T. For person who can as a school or unbinerity fulf-lines during term asswer Section T and not Section R, even if they did paid work during the holidays.

15. "Part-time " mass less than the normal hours in the employment. Employment which is normally fulf-time box which was interrupted by sichness, holidays, short-time working, strikes or lockstus, or which was started or stopped part way through the week, should be returned as "fulf-time." In Section R, column (6).

Hours worked. For part-time workers whose employment was interrupted by sickness etc., state the hours usually worked.

- 16. More than one employment. If the person changed his employment during the week give details of the employment in the later part of the week. If the person normally follows more than one employment during the week give details of the main employment only.
- 17. For sick persons who were off work but still have their job write "full-time" or "per-time" in Section R, colores (d), according to whether they would have worked full or part-time if they had not been iii. If they have been discharged by their employer answer the questi in Section S and not in Section R.
- IK. For persons who have never had full-line employment, write in Section 5 details of the lart per-time employment. If the person is looking for a first poly, write "Out of work" in Section 5, column (f), and "Nore " in columns (g) and (h).
- 19. Employer and employer's business Employer and employer a comment These details are required only to help in classifying the industry or service. Describe the business fully and try to avoid using abbrevia-tions or initials.
- Employs others means having one or more employees other than his (her) relatives living in the same household.
- 21. Occupation. Full and precise details of the occupation should be grown in columns (b) or (b). Terms such as scientist, technicus, engineser, machinic, foreman, inspection, relevant, (c) arrante, are use oxupe and abcold not be used by thematives. Hospectra and ensu-phale, affinish should be that reach and the department of branch is a which begar areas relevant.

If a job is known in the trade or industry by a special name, use that

- 22. Apprentices, trainees, etc. An enery should be made as (10 column (b) only if persons are undergoing training for a period find is advance, leading to recognise as a killed werker to techniclandor to a recognised technical, commercial or professional quality conceptions probability undergoing probability training who have not yet entered into formal apprenticably or learnersh should be excluded.
- 21. Demestic servants. If in private domestic service give the oc-cupation (s.g. Cook) is columns (b) or (b) bot write only " Private" in columns (a) or (g). Bot complete these obtaines as required by the questions for persons employed in hotels, restainants, boarding house, std.

# 24. Place of work Persons with no regular place of work such as sales represen-tatives, ingestors, and building workers, who do not work dity from or its a finds address or depot should state. "No fitsed place". Those working daily from our at thesi address are depot, ag, certain transport workers, and building workers employed on site for a long period, should give the address of the depot or site or other fixed address.

find address. Dock workers registered under the National Dock Labour Scheme, who are in passastion of a Pay Youcher Book Inseed by the National Dock Labour Books, should give the address of the call rand or control point where they are required to prove attendance. Registered dock workers not insued with a Pay Voucher Book by the Bored, and other dock workers should give the name and address of the dock or whart at which may see austily employed.

Seamen should give the name of their ship and the port in which it is lying.

# 25. Absent members of the household (Part III)

Include in Part III only those persons who sustify live in this house-hold but are senjorarily sway, e.g. include a schoolboy who lives at howe during the holidays but in new avery as bearing schools, as on sway on National Service or any one semporarily away on his job, on holiday or in hoogital (including a new-horn haly). Do not include in Part III any one who is fiving in an institution such as an old people's home where he is staying permanently or for many months.



#### CENSUS, ENGLAND, 1961

#### NOTES AND EXAMPLES FOR SCHEDULE E.IO

The schedule E.10 which accompanies this leafler is being issued only to 10 per cent of the householders in England. The allocation of these 10 per cent schedules has been made on a numerical, automatic and quite impersonal basis. This arrange-ment will provide sufficient information on certain topics to be used for the country as a whole. These are the topics contained in columns Nt of of the schedule. By this arrangement 90 per cent of the householders are relieved from giving these particular. particulars.

In your case all these particulars are needed. Your co-operation is sought in providing accurate answers to these questions so that reliable statistics for the whole population may be obtained.

The notes will help you to give the particulars asked for. There is a reference to the number of each note in the column headings on the schedule. Please read the appropriate note and study the examples in this leaflet before you fill in the answers.

#### CONFIDENTIALITY

No Information about any individual person, family or dwelling, will be given to anyone not employed on the Census.

Table A.1 Persons born in specified Commonwealth countries and colonial territories: Sex by Age by Marital Condition

Conurbations (10 per cent sample)

				Malea					Penalos		Pemales						
	Persona	Total	Single	Married	Widowed	Divorced	Total	Single	Married	Widowed	Divorced						
				1	tesident in	Tyneside	Conurbatio										
All ages	2,37	1,65	64	93	5	3	72	30	38	4	-						
0-4 5-14	8 30	6 16	6 16				2 14	2 14									
15-24 25-44	46	31 66	21 15	10 49	2	-	15 23	10	5 21	ī	:						
45-64	57	41	6	31 3	1 2	3	16	121	12	21	-						
65 and over	1 '	0			6	-	*										
				Rest	ident in We	st Torkshi	re Conurba	tion									
All ages	12,10	8,75	3,03	5,67	5	-	3,35	1,13	2,08	14	-						
0-4 5-14	21 71	9 40	9 40				12 31	12 31									
15-24 25-44	2,34 7,32	1,52 5,60	1,37	53 4,21	2		82	31 35 32	47	ž							
45-64 65 and over	1,34	1,04	17	87 6	3		30	12	23	65	:						
	-			Resident	ta South	Fast Ianca	shire Cosu	rhation									
All ages	11,08	6,63	2,75	3,77	8	3		1,84	2,32	25	4						
0-4	34	1000	17				17	17									
5+14 15-24	2,03	17 51 1,05	51 63	22		-	48 98	48 56	40	1	1						
25-44 45-64	5,77	3,82	1,13	2,65	3 1	11	1,95	53 10		3 9	21						
65 and over	32	14	2	7	â	ĩ	18		6	12	-						
				R	sident in	Merseyside	Conurbati	on									
All ages	5,45	3,45	1,32	2,02	10	1	2,00	75	1,00	23	2						
0-4 5-14	21 44	14 21	14 21				7 23	7 23									
15-24	78	46	41	5	3	ī	32 74	21 15	11	1	2						
25-44 45-64	2,38	1,64	42	1,18	5.	-	42	6	26	10	-						
65 and over	33	11	3	6	2	-	22	3	7	12	-						
				Res	ident in We	est Midland	is Conurbat	ion									
All ages	30,65	19,82	7,16	12, 51	11	4	10,83	3,80	6,64	36	э						
0-4 5-14	2,43	1,38	27				1,05	1,05									
15-24 25-44	5,39 18,55	3,11	2,33 2,69	9.74	ī	3	2,28	1,18	1,10	ē	1						
45-64 65 and over	3, 41 34	2,26	59	9,74 1,92 7	43	1	1,15	18	80	15	1 2 -						
All ages	1 193,19	106,57	48,42	Res: 56,65		ster Lond	lon Conurba	tion 36,07	44, 52	4,92	1,11						
0-6	3,85	1,84	1,84				2,01	2,01		-							
5-14 15-24	16,28	8,14 21,31	8,14 17,66	3,65			0,14 19,24	8,14 12,60	6,63		1						
25-44	40,55 97,60	50,01	18,78	30,84	11 40	28 24	39,59	10,03	28,53	51	52 48						
45-64 65 and over	28, 39 6, 52	14,75 2,52	1,81	12,30	40	24	13,64 4,00	2,46	8,31 1,05		10						

Birthpla	ce	-									
Age group	-			Males					Fennles		1
and Birthplace	Persons	Total	Single	Married	Widowed	Divorced	Total	Single	Married	Widowed	Divorced
6 Conurbations Combined											
					Bo	rn in Jamai	ica				
All ages	63,07	34,77	15,15	19,31	16	15	28,30	11,85	16,03	26	15
0-4 5-14	61 3, 51	29 1,77 5,94	29 1,77 5,00				32 1,74	32 1,74			
15-24	12,31 40,08	5,94 22,76	5,00	94 15,17	7	10	6,37 17,32	3,91 5,14	2,46		å
25-44 45-64	6,31	3,91	7,42	3,13	72	5	2,40	69	1,51	16	6
65 and over	20	10	1		-	-	1.0				
				D	orn in Res	t of Britis	th Caribbes	m			
All ages	41,44	23, 53	11,56	11,71	20	6	17,91	8,38	8,86	52	15
0-4 5-14	65 2,76	33	33 1,29				32 1,47	32 1,47			
15-24	10,05	5,16	4,38	78	ā		4,89	8,97	1.92	18	ē
25-44 45-64	23,94 3,42	14,40 2,04	39	9,18	6	3	9,54	3,15	71	20	.9
65 and over	62	31	2	19	10	5	31	9	6	14	-
					В	orn in Indi	in				
All ages	76, 53	41,16	16,90	23,41	61	24	35, 37	12,13	18, 53	4,07	64
0-4	1,15 6,70	52	52 3,67				53	53 3,13			
15-24	13,26	3,67	6,23	1,25	- -		3,13	6,21	1.57	31	
25-44 45-64	32,13 17,72	19,22 8,36	5,61	13,46	24 31	16	12,91 9,36	2,21 1,35 70	10,11 5,93	1,81	28 27
65 and over	5, 57	1,91	13	1,46	31	1	3,66	10	92	1,95	9
					80	rn in Pakis	stan				
All ages	15,35	12,87	3,33	9,48	3	3	2,48	1,14	1,18	14	2
0-4 5-14	24 1,01	11 56	11 56				13	13 45			
15-24 25-44	2,25 9,50	1,72	1,56	7,04	:		53	29	24	- 2	ĩ
45-64 65 and over	2,17	8,61 1,76 11	21	1,51	2	4094	41	11	21	8	î
			-				1	^	10		
				Born in /	Africa (Ex	cluding Uni	ion of Sout	h Africa)			
All ages	21,58	14,08	7,69	6,15	16	8	7,50	4,04	3,27	. 9	10
0-4 5-14	1,11 1,93	,56	56 96				55 97	55 97			
15=24 25=44	5,67	3,12 8,42	2,71 3,33	41,99	5	5	2,55 2,94	1,68	86		14
45+64 65 and over	1,28	65 17	11	88	56	3	43	10	24		5
		1	7				-		1		
						in Cyprus o	or Malta				
All ages	36,87	20,46	8,69	11,49	19	9		6,34		86	14
0-4 5-14	1,56 5,14	76 2,55	78				2,59	80 8,59		11	
15-24 25-44	5,14 8,01 15,50	4,34 9,02	2,55 3,23 1,67	1,11 7,27	-	5	2,59 3,67 6,48	1,94	1,71	1 4	10
45-64 65 and over	5,75	3,37	42	2,86	379	2	2,38	20	1,61	56	3
	01			20		-	40		7.0		

Table A.2 Persons born in specified Commonwealth countries and colonial territories: Sex by Age by Marital Condition by Birthplace

6 Conurbations combined and Greater London Conurbation (10 per cent sample)

#### Table A.2 Persons born in specified Commonwealth countries and colonial territories: Sex by Age by Marital Condition by Birthplace - continued

Age group	-			Males					Fenales		
and Birthplace	Persons	Total	Single	Married	Widowed	Divorced	Total	Single	Married	Widowed	Divorced
eater London Conurbation											
					Dor	'n in Jamai	ca				
All ages	43,64	23,03	9,95	12,91	7	10	20,61	9,00	11,27	22	1
0-4 5-14	45	21 1,33 3,80 15,02	21 1,33 3,21				24	24			
15~24	2,78 8,34 27,38	3,60	3,21	59	7	7	4,54	1,45	1,68	7	
25-44 45-64	4,49	2,01	4,79		43	3	12,36	3,82	8,41	12	
65 and over	20	6	1	5	-	-	14	6	4	3	
				Bk	orn in Rest	of Britis	h Caribbea	n			
All ages	34,26	19,15	9,54	9,43	13	5	15,11	7,24	7,33	40	1
0-4	53	26	26				27	27			
8-14 18-24	2,16 8,53	4,30	99 3,64	66	-	-	1,17 4,23	1,17 2,63	1,60	-	
25-44 45-64	19,86 2,66	11,81	4,34	7,43	23	2 3	8,05	2,74	5,09	16 15	
65 and over	52	85	5	10	8	-	24	9	6	3	
		1			В	orn in Indi	a		-		
All ages	57,15	29,29	12,84	15,77	46	22	27,86	9,97	13,98	3, 31	6
0-4	73	36	36				37	37			
5-14 15-24	4,58	2,41 5,49	2,41 4,85	66		-	2,17 4,57	2,17 3,60	97	-	
25-44 45-64	23,08 14,07	13,07 6,37	4,52	8,47	22	8 13	10,01 7,70	2,01 1,20	7,54	21	2 2
65 and over	4,63	1,59	9		24	1	3,04	62	75	1,58	3
The second s		-			Dos	rn in Pakis	tan	-			
All ages	6,95	5,02	1,93	3,03	3	3	1,93	98	83	10	
0-4	18		8				10 35	10			
5-14 15-24	1,37	43 97	43 65	32		-	40	27	13	-	
25-44 45-64	3,38	2,74	71	2,02	2	1 2	64 38	15	67 21	1 8	
65 and over	17	11	1	9	ĩ	-	6	1	5	3	
				Born in .	Africa (Ex	cluding Uni	on of Sout	h Africa)			
All ages	17,38	11,34	6,33	4,85	9	7	6,04	3,16	2,71	8	
0-6	77	39	39 74				38 68	38 68			
5-14 15-24	1,42 4,72	2,65	2,28	37		2	2,07	1,43	65	-	
25-44 45-64	9,39	6,90	2,85	3,98	23	5 2	2,49	58		23	
65 and over	19	13	1		4		6	2		3	
					Bora	in Cyprus o	r Malta	- 11-1			
All ages	33,81	18,74	7,83	10,66	18	7	15,07	5,72	8,40	81	1
0-4	1,19	54	54				65	65			
5-14 15-24	1,19 4,56 7,53	2,24 4,10	2,24	1,05		-	2,32 3,43	2,32	1,60		
25-44 45-64	14,51 5,21	8,47	1,57	6,82	37	5	6,04 2,17	73 17	5,17	4 51	
65 and over	81	35	5	21	8	1	46	3	17	26	

ad over)										Aged	15 and	over											
	THE ITY	All Birthglades		All British Caribbean	tah		Jamica		Reat	Rest of British Caribbean	4	H	India	-	Tak	Paktotan	-	Africa (excluding, Union of S.A.)	oa ding S.A.)	CA	Cyprus or	Malta	
	Persons M	Males Pe	Penales Per	wracna Males Pe	s Penal en	es Persons	Males	Femiles	Persona	Males Pe	Femaleo P	armost a	Males F	tial es	Persons M	Males Fo	nales Per	more Males	es Penales	es Persons	rn Males	rs Penales	1
		- 222			27,	50 47,99	0 30,75	5 17,24	30, 33	1000	10, 26	0.00	100	10		10, 79	40	9,95 6,	6, 81 3, 14		46 15,		5,85
emtry, fishing ad borticulture rying	9,17 6,50 158,38 109,56		49,02 73	73,14 47,59	25,					19,02	9,54	1, 60	30,89	13,95 1	10,94 1	65 10,16				20,	41 14,	2 69	5,72
001 Agriculture and borticulture 000 Preventy 000 Flahing . Mining and quarrying			_				1		64	1	I	10	8	e4								-	
. Mining and quarrying	1~ 00 4	10 et 1	00 v4 1	19 1 1	0111				69 1 1			441	1011								11	1 +1 1	
	12	10	64	n		-		1	1	1	1		8	64	1	1	•	1	1				
101 Coal mining	8	2	*1	64	01		04					-	4	-	•	,	•	-1	*1	,			
on store and stars quarting and mining on stars and and areas	Ħ	۲	•						1		•	*1	1	•	1		•						
109 Other mining and quarrying	(N e4	ev 1	1 et			11			-11	vf 1		Let	• •	1	-1	-							
III. Food, drink and tobacco	5, 93	3, 68	2,05	3,35 1,89	1,	46 2,12	2 1,15	5 97	1,23	74	49	1,15	75	40	20	19	1	19	14	5 1,	.04	16	
211 drain milling 212 Bread and flour confectionery 213 Bisewite	1,24	1,85	24 3	****	842 11 11	2 11 11 38 16 15	10 Fr 10	878 879	22	191	1.00.00	n 62 0	61 <del>1</del> 1	+110.00	-101 I	49 I		NI 49 1	04.04 1	1.01.1	*1100	420	
zia Buccon curing, meas and rian Producta 215 Milk producta 216 Sugar	97 45 45	65 65 6	2250	302	81-	26 29 29 24 24	0 10 1		9 9 F	410-1	691	P 0 4	01-1	+1 97 +1				1.95.1	110.1		gan	Ron	
217 Oceas, chosciate and sugar confectionery 218 Fruit and vegetable products 219 Acimal and positry foods	88 87 8	26 S	41 28 2	46 69 69 99	800	26 26 26 32 26 32 4 4	1151	100	44 94 80	~ ~ N	P.0.1	510 M	048	44.	45 I I	911		10 ert 1		64 vet 1	101		
223 Food intertries not elsewhere specified mailting 233 Divering and mailting 243 Other frink industries	35 35 35	2810	1916	2155 2155 2157	877 ·	41-05 5220			9694	@ 40 10 1	ના છા છે ના	6890	(c) of 1(2) of	4440	1 4 4 1	(छन्)		ल ल ल ल ल			0000	10 11 1 11	
IV. Chemicals and allied industries	2, 67	1, 94	73	1,31 1,02		29 75	5 61	-	8	41	15	1,02	64	38	11			12	10		11		
261 Oble overs and manufactured fuel 263 Lineral oil refining 263 Linerating oils and greases 213 Chemicals and dyos	5 <sup>8</sup>	1846	1245	10148	2421	1110	1000	1111	1188	1 1 01 4	1114	101 × 101	1000	1940	1 1 1 45	1110		1110	1110		1-110	1 1 1 00	
272 FINATHMORENLIONA MUNA VOLVET 273 Septistions and fireworks 274 Paint and printing ink	82 8 8 8 8 8	8"B	9 K B	18 4 20 20 20 20	01 28	048	P 440	NNN	0.10		014	12 ° 3	11 H B	19 H RI				-1 1 10		1.1.00	01 8 44	01 8 44	
75 Vegetable and animal oils, fats, Soap and detergents Monthers reserve of Animal of Animal	27	19	8	10		4		20	*	64	-	•	9	ю	5	04	+	64	03		2	*2	
277 Polishes, gelatine, adhesives,	9	NO.	-1				us.	1 1	•						•	•	•				-1	-1	
etc.			0 0	10 6		4 5	5 5 3	2 SS 25	0 H		rs 40	1.61	1.65		- 10	- 110					1 0		
311 Iron and steel (general) 312 Steel tubes 313 Iron castings, etc.		1,96	3. 1. 39	2			Laseras	-	490	400		888:		00 1 00 0	124	338				1 1 1 14		101010	
ci Light metals and other base	1,79	1,63							1 7	- #	0 01	9 8	2 2	• •	47	47							

-	
12	
2	
ě	
-	
1	
- 64	
10	
32	
1	
- 13	
-	
- 5	
100	
100	
100	

15

84

8

13

25

88

-

26

00

16,23 12,40 3,83 7,37 5,18 2,19 4,60 3,05 1,55 2,77 2,13 64 6,20 4,86 1,34

- Agricultural monitory (acept "units")
   Agricultural monitory (acept "units")
   Mainting and antipation and antipation and party and antipation a

# VII. Shipbuilding and marine engineering

310 Shipbuilding and marine engineering

# VIII. Vehicles

- 300. Motor vehicle manufacturing 302 Motor vehicle manufacturing and pedal syste manufacturing Alrengt, manufacturing and 505 Locenstryes and reliway track equipment 305 Ballway carriages and wagons and 1998 Peremiculators, hand-trucks, etc.

5

# IX. Metal goods not elsewhere specified

- 321 Tools and inplementa 232 Cuttary 235 Cuttary 235 Kutary 234 Kire and wire manufactures 234 Kire and wire boxe 235 Cans and set boxe 236 Cereltery, plate and refining of pectodom metals 239 Metal Industries not elsewhere apecified

- X. Textiles

- 411 Freduction of marrwade fibres
  412 Spining and coobling of cotton,
  11ax and marrwade fibres
  413 wearing of cotton, iinen and
  anarrwade fibres
  413 Wollen and worsted
  413 Note, twine and not
  410 Rope, twine and not
  4

  - 419 Carpeta 421 Marrow fabrica 422 Madeuro toxillea 428 Saverue toxillea 429 Other toxille industriea
- XI. Leather, leather goods and fur
- 431 Leather (tauning and dressing) and felleongery 432 Leather goods 433 Part

		1.1.409.1.1		+1 1 4 +1 00	04 + 10			1	+					10	1.1.+1.1.10		-1			64				1.1.4	
	1 -0-01-00 -1	118301	11	* 100.00.00	27 - 52 7 - 52	n	5	19	10		*	-	****	22	1 1 192 193 44	-11	15			-		11241		1.0.9	
	1 41 41 77 1	114801	11	01040	1.0		*1	20	11	-		*1		32	11404		9	18		10		11041	10	100	
																								1 22 1	
2																									
2																								1.02.1	
		1400001																						1 22 1	
																		1,			न			1 10 1	
		140001																			-1				
		410 al 10 1																						N-4 1	
		000228						-						-				-						ल ध्ये ल	
1		0.000000						-						10				2						10 10 11	
5	Telef I I	1 of 1 of of 1	40	45 of 64 of 64	22			*	N	+1	**			31	1 1 10 10 10	10	13	27		2	001141		15	ल हो स	
	CH 50 He CF 50	184081	19	0.010000	19	2	2	63	43	-	0		1-1	94	ef 1 017-44	ea.	15	95	at	9	01-00 i et et i	00 1 00 00 04	-	1 m el	
11.60	04 (~ 04 04 19)	14444	46	1-201 1-2011	308	~	-	67	42		9	•	- 1	85	-1 1 0 0 0	2	54	11	-	13	P. 1 4 1 1	19 41 19 19 19	8	41 Pro 84	
4,9 00	110011	114404	10	16 4 4 13 22 23 23 24 24 25 25 25 25 25 25 25 25 25 25 25 25 25	10 24 24	•	•	22	-	11	-		****	56	4,8,8	10	88	21	• `		101101	1 1 10 1 1	15	64 M 1	
00.40	*101~110	140404	54	816811 1927 1927 1927	16 4 30,4	00	60	1,19	52	12	13	-1	01 10	1,84	94 <u>9</u> 80	64	1,55	47	4	9	04 10 1 00 ml 1 DJ		15	1-44	
20 fe	-413 + 20	*******	25	26 26 26 26 26 26 26 26 26 26 26 26 26 2	812	80	-	1,41	87	22	14	-1	54	2,77	********	1	2,13	69	7	12	04 00 1 00 M2 1		96	0 <sup>11</sup> 4	
a1 12	14411	1 여행 10 명 여 여	13	24 25 25 25 25 25 25 25 25 25 25 25 25 25	800	•		26	10	12	65		सन	1,24	4 - 40.6	10	11	48	•	13	10 PC 1 1 10 1	wi +4 50 1 14	. 30	10 00 et	
07 40	10000	120241	36	57852	818	15	15	$1_{,92}$	1, 22	26	21	-	6110	2,38	********	+	1,96	26	01	10	481661	n 100 Il 10	20	r.⊕.0	
1041	1940 N D	1, 153 a .	1,00	He 288	1,01	15	15	2,08	1,32	20	52	-1	10	3,62	11 H B 4 B	14	2,67	1,45	94	55	081001	*******	8	34 50	
2° 83	48044	440204	10	26 25 25 25 24	1,10	1	H	37	10	01 10	10		लल	1,63	4 - 12 2 2 2 2 2 2 2 2 2 2 2 2 2 2 2 2 2 2	15	35	78	**	8	281191	wi 00 100 8 49	37	in gen	
2,40	8 F 6 5 5 9	10 22 22 22 22 22 22 22 22 22 22 22 22 22	1,65	86 9 51 60 80	21 22 T	28	20	3, 81	2,35	4.5	67	-	53	4,18	~ 48811	15	3,22	4,09	10	42	2,65 9 11 9 11	1 1381	39	*#\$	
0' ZZ '0	*****	1222.00	1,65	1,24	2,55	50	2	4,18	2,55	88	72	2	24	5, 81	0 + 9 9 9 9 9 10 9 10 0	28	4.27	4, 87	+	62	10 8 8 9 1 1 1 1 1 1 1 1 1 1 1 1 1 1 1 1 1	2~885	76	1221	

Persons born in specified Commonwealth countries and colonial territories: Industry by Sex by Age by Birthplace - continued Table A.3

Industry																						
	1 114	All Birthglaces	1003	All Ba Coril	All British Caribbean		Jugalca	ca	Rea	Seat of Brittah Caribbean	tah	-	India		Paktetan	5	the c	(excluding thion of S.A.)		Cyperus	or Malta	q
	Persons Males	Males 2	Fonalear	erscha Males	Se.	malesfors	rsons Males	es Pomalon	aPersona	Males P	Permiters	Persons N	Males Fem	malesfere	Hons Males	Besslead	arersona	Males P	ensless	ersons Ma	Malea Fen	Females
XII. Clothing and footwear	10,83	3, 28	7, 55	5,20	97 4,	,23 3,	15,	56 2,95	5 1,69	41	1,28	72	32	40	24	24 .	- 22	13		4,45	, 62	2, 83
441 Meatherproof outerwear 442 Men's and boys' tailored outerwear	2,06	566	1,07	22 1,17	er 19	20	13	1 12	4 44	12	022	12.1	10 10	46	19	19	14	1.00	t et	63	61 LQ	10.00
3 Women's and girls' tailored outerwear	2,20	0.4	1,44	88	12	67	64			0	10	14	8		12 1	- 21	- 7	45		1,07	99	8
Overalls and men's shirts, underwear, etc.	35	40	30	16	1	15	п	1 10			- 10	*)		03	+	-	- 1		-	14	69	12
445 Dresses, lingerie, infante' wear, etc. etc. cape and militery	4,55	20	3,85	2,11	16 1	,95 1,	ti.	10 1,41	4 60	01	30 M	22	(h el	14	wi 1			-1.1	10.1	2,14	2-1	1,71
443 Dress industries not elsewhere specified 450 Pootwear	20	47	28	24	51 4	20 20 20 20 20 20 20 20 20 20 20 20 20 2	14	7 10	3 10	-110	0.0	(* H)	80 CH	-			+++10	4193	••	9 K	28	10 M
XIII. Bricks, pottery, glass, cement, etc.	1,77	1, 54	2	86	ę	16	64	51 13	3 22	19		8	29	*	8	5	- 12	12	•	8	8	
401 Bricks, fireclay and refractory goods #42 Dottery 443 Others	20 Ho	2°2°	10100	일여랍	8 H 9	03 8 40 1	* + 13 +	10 et (0)	4101	0101	ला ला	01 +4 01 +1	•-1-		***	NIG	****	10141		• • • •	1.181	
	58	45	13	22	25		58	19			-	10	. 60	04				10		9	-	13
Timber, furniture, etc.	3,08	2,79	8	1, 91 1,	1,78	13 1,	,15 1,	1,06	9 76	72	*	34	24	10	26	26		10	**	49	45	*
471 Titber 472 Purniture and upholotery 473 Shedding feo. 473 Wooden containers and basets	1,485 11,485 317 317 317 317 317 317 317 317 317 317	48 4,59 36 24 24	00040	85 <sup>10</sup> 23	88 85 4 11 12 4 4 12 12	01 10 +1 +1 01	58°35	86° 22		19 0 9 0 0 9 <del>4</del>	लक्षच । ।	0 M 4 M 4	90 100	0197 <b>1</b> H	1.0114	19114		we of set 1 1	1 1 00 1 1	n 40 0 0 0	00 10 00 00 00 00 00 00 00 00 00 00	
Miscellaneous wood and cork manufactures	26	12	=	16	15	=			1 4	*	-	64	64		9		•	•	•	64	, DU	
XV, Paper, printing and publishing	2, 54	1,45	1,09	1,14	2	8	M	24 30	0 60	28	20	57	19	36	7	10	2 16	10		20	17	**
461 Paper and board 462 Cardboard boxes, carfone and	26	15	11 12	12		10 10	9	5 5	9 e e	50 0	10 1	9 ×	9	* •				et 1		10 +1	EN 71	-1 1
403 Manufactures of paper and board not elsewhere specified	53	16	15	12		- 40						13	6		1			•	*1	64	20	•
466 Printing, publishing of newspapers and periodicals	39	23	16	9	10	93	*	T	10	04		22	13	0	-	1	20 1		N	*	9	+
489 Other printing, publishing, bookbinding, engraving, etc.	1,18	11	41	05	31	19	8	11	9 30	20	10	47	29	18	3	0	1 11	0	60	2	9	-1
Other manufacturing industries	4,04	3,04	1,00	2,58 1,	1,91	67 1,	1, 91 1,	. 44 47	7 67	47	20	82	09	22	24	21 3	5 F	8	1	36	29	2
Matther Linoleum, leather cloth, etc.	2,20	1,93	5-10		1,15	4 10 10		34 12	22.00	21-1	10 1 -	15 × 0	19 10		1			1		9 <del>-</del> - 1	81 1	
ava zurance ana troome 54 Tura, gamen and sporte equipment 455 Miscellaneous stationers' goods	22	100	134	120	100	N EN PO	vg a				4 64 44	11-12	• •• ••	1000						10.4	01.00	
496 Plantics moulding and fabricating	74	22	19	51	41	10	22	82	5 10	13	-	13	8	10	-00	10	04	80	•	10	et.	03
	80	2	24	36	14	22	24	7 27	7 12	2	10	9	5	-	1		+		-1	9		1

XVII. Construction

44

7.15 6.86 291 4.80 4.76 41 3.11 3.08 3 1.69 1.68 11 1.29 1.09 20 10

500 Construction

Will, Gas, electricity and water

601 Gas 602 Electricity 603 Water supply

IIX. Transport and communication

701 Mallwaya. 702 Moud pansenger transport 703 Moud panlage contracting 704 Sam transport 705 Fort and inland water transport

706 Air transport 707 Yostal services and telecommunications 709 Miseciaireous transport services and storage

XX. Distributive trades

sto Wholessie distribution
sco Realing distribution
sco Realing in cont.
in this with the second secon

XXI. Insurance, banking and finance

860 Insurance, banking and finance

Mill. Professional and scientific services

7

871 Accountancy services 072 Educational services 073 Engal services 074 Medical and dental services 076 Medical and dental services 076 Other professional and acientific services

XXIII. Miscellaneous services

Cinemas, theatres, radio, etc.
 Sinturg.
 Sinturg.
 Autoritie, note is. etc.
 Autorities, old dysing, carpet
 Dry cleaning, job dysing, carpet
 Try cleaning, istributors
 Sinturge and shoes
 Repair of boots and shoes
 Private domestic service
 Other services

XXIV. Public administration and defence

901 National government service 906 Local government service

Industry inadequately described

Place of work outside the U.K.

1	**	•		11	1.01.1.1	-1	- 20	-	49	* 12	•	10	*3	us.	41	1.2000	*	83		04	N 11505	10	10 04	22	•
62	8	•	PD 300 ++1	16	Nanan	10	1.0	10	1,52	1,04	•	12	17	17	45	10 01 of 00 01	9	4, 92	5,44 1 10 0 4 4 4 4 4 4 4 10 0	-04	538-3	35	28	30	1
10	63		93 63 wi	1,02	ម្លិតភេតភ	2	20	12	2,00	1,40	•	14	22	22	86	084P4	10	5,85	80100 1001 1001	4	19818	40	10 01 10 01 10 01	52	1
•	-7	•		10		ev.	44	64	22	*18	•	+1	*	10	1,54		+	43	** + + ex.s	•	* * * * * * gg	8	1010	1	e0
30	8	10	40.00	1,06	80.34	10	12	10	42	23	61	*0	23	22	1,07	200 des	11	1,06	r 10 1 5 10	+	S 44	37	27	2	•
33	33	10	400.1	1,16	Nondor Nondor	50	35	8	67	22.65	01	4	8	92	2,61	25 28 1,78 3	11	1,49	01 or + 85 m	-	8 <sup>6</sup> · · · <sup>35</sup>	45	200	8	
1	1	1	f st 1	•		•	•	•	12	NO	-	•		10	27	1 10 11 12 1	-	10	10 of 1 of 1	•	11110	*0	-	1	•
a	6	•	43.64.64	90	r 8 - 8 -	10	0	-	64	10		.94	14	14	37	to Post Post	*	16	100 and and an 100	•		16	100	4	-
10	10	10	0000	8	~ 8 ~ 8 ~		9	L	76	12 61	**	01	22	22	64	100 X H	10	1,01	P 00 + 00 @	1	10 H 1 1 M	21	10	44	-
- 30	50	10	041	83	41 12 49 10 10 10	92	14	10	1, 54	42	10	15	74	74	3,42	1,111 1,111 1,111 1,111	20	2,30	0 - + + + 0 0 - + + + + 0	9	12 24 24 25	80	10	11	•
1,09	1,03	24		4, 71	1,00 1,35 1,35 11	15	36	33	2,71	3,51	1-	16	78	78	3, 14	1,258	5	2, 91	80020	94	45 45 5 5 5 5 5 5 5 5 5 5 5 5 5 5 5 5 5	1,71	3, 16	52	12
1,29	1,23	34	101 201 201	5, 53	$\begin{smallmatrix} 1,17\\51\\51\\1,51\\1,51\\1,4\end{smallmatrix}$	13	1,08	4.5	4,25	1,39 2,43	12	31	1,52	1,52	6, 56	3,88 2,88 2,88 2,88 2,88 2,88 2,88 2,88	16	5, 21	52 9 1,000 1,150	-	5,21 2,83 2,83	2, 51	2,78	40	12
1	1	eu	1.00.1	37	*****	N			45	40 F	4	43	12	12	2,66	NF NO H	4	1, 55	11111	ud.	00 1 00 O N	22	14	15	-
1,68	1,68	29	591	4,36	2,30 1,14 21 21 21 3	4	63	*	1,13	22	•	31	16	16	16	45484	9	1,99	85 · 4 18	10	80000 H	8	88	35	-
1,69	1,69	31	23	4,73	2,47 1,22 10 32 32 32	-00	53	10	1,58	82	=	8	28	28	3, 57	3 5,12 5,12	10	3, 54	23 4 1,55 1,55	11	300048	80	47 333	8	
~	10	1		19	90 Kr 24 + +	•	.00	00	20	35	1	-		10	4, 12	407 8 8 107 8 10 10 10 10 10 10 10 10 10 10 10 10 10	1	1,61	10 1 H B B	10	410156	11	010	44	
3,08	3,08	46	80.	4,74	10,11 11,1 10,1 10,1 10,1 10,1 10,1 10,	15	65	7	1,13	\$9 9	10	44	-	**	59	*****	64	1,76	1** '58		8-1-2	82	1.6 84	16	
3,11	3,11	47	80 I	5, 35	8.4 10 10 10 10 10 10 10 10 10 10 10 10 10	10	29	8	1,72	40	9	15	*	4	4,71	4, 36 4 6 4 5 6 6 5 6	2	3,37	14 26 16 76	10	5 H 8 2 3 3	56	22	1,41	
*	*		+100.3	98	12 12 10 rd 1	00	0	9	1,04	24 86	64	0.1 #1	15	15	6,78	6, 400 5	10	3,16	8 1,32 1,86	15	91404	33	Nº0	8	
4,76	4,76	75	221	9,10	4,94 2,255 2,255 2,255 2,255 2,255 2,255 2,255 2,255 2,052 2,052 2,052 2,052 2,052 2,052 2,052 2,052 2,052 2,052 2,052 2,052 2,052 2,052 2,052 2,055 2	11	1,12	11	2,26	22	10	75	17	17	1,50	4,055 2,055 2,055 2,055 2,055		3,75	52 ° 5,13	14	1,15	1,40	996	1, 32	
4,80	4,80	78	1 10 00	10,08	809830 9098	11 N	1,18	17	3,30	1,57	4				8,28	7,500 7,500 8,500 8,500	15	6,91	57 6 2,51 1,26	52	1, 21 4 7 85 85	1,73	1,00	1,91	m
29	22	14	Pr (Pr - )	2,01	4000N	21	24	22	3,40	2,20	9	30	1,10	1,10	12,42	1,000			00°22 00°22 00°57	23	10 33 61 1,69			94	13
6,86	6,86	1,23	28.4	16,68	6,65 3,117 3,117 2,111 2,111 2,111	12	2,63	23	7, 58	2,19	14	1,08	1,48	1,48	6, 33	1,07 1,107 2,94 21,94	76	13, 55	72 19 6,00	19	2,50 86 2,50	3, 99	2,19	2,41	23
7,15	7,15	1,37	100	18,69	7,89 3,57 8,57 8,19 8,19 8,19 8,19	1,01	2,67	67	10,98	2, 32	22	1,38	2,58	2,58	18,95	1,17 2,70 58 12,69	1,25	20,47	11 10 10 10 10 10 10 10 10 10 10 10 10 1	42	2,27 2,19 4,19	5,30	3,19	3,35	25

Persons born in specified Commonwealth countries and colonial territories: Industry by Sex by Age by Eirthplace - continued Table A.3

											Aged	1 15 - 24											1
Industry	I IIV	All Birthplaces	loeg	Nº O	All Reitish Caribbean	÷.	30	Jamaica		Reat of Cari	at of British Caribbean	-	India	Ia		Pakistan	5	linu	Africa (excluding Union of S.A.)		Cyprus	Li C	Malta
	Fersons	Males	Femalen	Fersona	Males P	'enales?	ereona M	Males Per	emaleaffor	raona Na	Kales Pena	lespera	rsona Males	2	malesPerso	ons Males	Femiles	Ference	Males	Pessical	ersons	Males P	emales
6 CONURRATIONS COMBINED		111																					
Total Economically Active (Aged 15 - 24) Out of Esployment (including sick)	35.65	21, 27	14,38	16,92	9,68 76	7,24	9,39	5, 26	4,13 7	7,53 4	4,42 3,	3, 11 8,	77 5.4	48 3,29 22 16	1,66	6 1,41 6 0,6	25	2,38	1,23	1,35	5.72	3, 47	2,25
Total in Employment	33,44	19,95	13, 49	15,50	8, 92	6, 38	8,50	4,78 3				8	39 5,3	26 3,13	3 1,60	0 1,35	25	2,50	1,19	1, 31	5,45	3,23	2,22
1. Agriculture, forestry, fishing	1		1			-			2				1		1						•	•	•
001 Agriculture and hortleulture 005 Sprentry 000 Fisching	1.41.1		1 +1 1												1-11								
II. Mining and quarrying	+		1	•		1			2				+		1						1.		
101 Coal miging 102 Store and slate quarrying and	60	-				1						i		04					1		•		
103 Chalk, clay, sand and gravel	**	-	•	•		1	•	100										-				• 1	
109 Other mining and quarrying	1 +1	•••	I el	• •	• •	•••	• •								1 -1		• •		• •0	••	• •	•••	
III. Food, drink and tobacco	1,00	3.6	42	61	30	10	32	11	21	39	19	-						0	1	4	15	11	4
211 Grain milling 212 Bread and flour confectionery 213 Midoulta	10 KG F	10 10 10	104	*1 10 45	-1 -9 50	1.49.95	++ x0 44	+101 1	1 10 10	1 10 10	1 00 00	T and and	** 10 **	नचन		100.1		1011		1 04 1	of 01 of	+101 1	1.11
zis macon curing, meat and time 215 Milk products 215 Sugar	99.00	****	P- +1 00	2 <sup>64</sup> ef	0.111	u) ef ef	10 1 -1		10 1 41	0.04		00 wit 8										७ न ।	99 T T
21/ COCOA, GROGOLAYE AND SEART 218 Fruit and "weetable products 219 Animal and positry foods	nan	40 +4 NI	r-@+I	8000	04 1 40	01-01	400		-	4000		10 et 1						21-11					
229 Food Industries mot elsewhere 231 Brewing and malting 230 Other drink industries 240 Theadoo	P- 10 4 01	*** 1	10 H H OI	0041	4441	Of ed. 1. if		01 04 04 1		00 P3 01 1	-	1 11 1			1 1 1 1 1								
IV. Chemicals and allied industries	50	38	21	35	25	10	19	14	9	16	. 11							1		1	64	•	64
261 Code overs and manufactured fuel 262 Mineral oil refining 263 Mineraling oils and greason 271 Chemicals and dyos	1 10 11 10	1443	10110	****#	1 +1 +1 05	1110	1410	1+1-1-9		1140	1.1.410	1114	1+119	1 1 1 24		1119					1.41.1		1
272 Pharmaceutical and follet preparations 273 Explosive and fireworks 274 Paint and printing ink	14 25 10	010		10 et 14	100	P) el el	10 -4 40	10 1 10	E of Set	10 1 10	1.10	10 1 1								1.1.41			
275 Weetshie and Animal olls, Ists, Peep And detargents 276 Synthetic resins and plastics	1	*	*1	0	41	*)	*1	*1	01	61	7	*1						'	'	•		•	•
277 Foliates, gelatine, adheatves, etc.	1 10	1 4	1 -1	1 10	1 2)	• •	1 11	1 04		1 -1	. 4							• •		• •	1 ef		• ••
V. Metal manufacture	92	75	17	56	42	14	8	39	11	9								1		1		n	•
311 Iron and steel (general) 312 Steel tubes 313 Iron castings, sto. 323 Light secals 322 Light secals	60185	*12*	10-440-84	N 10 00 4	10-1-10-	et et la Di	wrgn	4 10 10 11	ल ल का क	1 +102 44	1 -1 67 1	1114	กลมูล	HONZON							1.411	1.411	
metals	28	22		11	12	10	15	12	17	64	.7	01				20		1		-1	<b>74</b>	04	•

VI. Engineering and electrical goods	331 Agricultural machinery (except transform) 332 Weak-working machine tools 333 Expireers' small tools and gauges 333 Expireers' small tools and gauges	Industrial engines Textile machinery and accomported Contractors' plant and guarrying	machinery Meebandcal handling equipment Office machinery Other machinery	Industrial piant and steelwork Ordnance and small area Other mechanical engineering not	sewhere specified entifie. surgical and	polographic finitements, etc. polographic finitements, etc. Electrical machinery Electrical variants and colors Polograph and telephone maparetus	Radio and other electronic sparatua Domestic electric appliances Other electrical goods	VII. Shipbuilding and marine engineering	370 Shipbuilding and marine engineering	VIII. Vehicles	Motor vehicle samufacturing	and point often streament within and point often antifacturing	repairing	equipment Railway carriages and wagers and	trams Perambulatore, hand-trucks, etc.	IX. Metal goods not elsewhere specified	Tools and implements Outlery Miles mus, screas, rivets, sto. Mile and wire manufactures Cana and metal boxes	urmentary, plate and feights of precious metals Metal industries not elsewhere	pealfied	X. Textiles	oduction of man made fibres insing and doubling of ection.	flax and mar-made fibres 413 Weaving of ootton, linen and	marminide fibres Woollen and worsted Dute Dute, twine and net Boslery and other knitted goods Lace	9 Carpets 1 Narrow fabrico Nade-up textiles 2 Pattile findahing 9 Other textile industries	XI. Leather, leather goods and fur	431 Lawthor (tauning and dressing) and fellmongery 432 Leather goods 435 Part
3, 59 2,	00 Pr Pr 0		40 40		23	8~818	66 6 6 6 6 6 6 6 6 6 6 6 6 6 6 6 6 6 6	*	4	63	35	12	11		410	1,28	14340	10	94	1,02		2.4	0) ed ed 10 ef 1 10	14044	23	10 <del>1</del>
2, 64 5		4 64	4×11-101	g + 1	49	1-1895	202	+	+	1 13	8		89		495	5 56	। लध्र <del>य</del> ल	wa.	77 1	80 2			rig-ron i	1119-00.00	13 1	469
95 1,51	wf of 1		111-01		-	ज न न	23 23	1	•	01	*	10	10	1	1.1	35 35	11011	10	17 5	22	,		04 10 1 1 ef 1	1 +1 40 1 +1		
10 1 1,01	we po ou		1418			10 10 10 10 10 10 10 10 10 10 10 10 10 1	24 8 27 16		5	34 30	17 17	6	10		-	75 47	14090	1	54 41	44 32			NO 1011	11404		0.00
8									- 10			6 3	1				11010	1 4			-		NO 1 1 1 1	11001		
30	+4.95.04	1.01	1448		14	r 4 g n a	13	•	5	18	10	0	**	1	I set	21	1	'	40	21	'	N)	NÖ1411	1 1 Wolled	10	10 m vi
63			1+10	;	13	101010	4.0		10	15	10	113	1		1 =1	34	1 et et 02 1	•	8	14	•	+1	0115- 1 vi i i	t tetetet	9	****
32	1.61		1 1 1 1 11		1	*****	010	20				10		•		17	1.125.1.4	1	10	2	-	-	191111	1.1.19.1.1		-192.1
8			11100		12	10 1 10 of 64	1.0			16	14	10	*		00 0	24	1 1 00 41 00	-	14	23		4		1 1 1 52 1	9	1 10 -
36					0	01 1 60 wil 01	410			15	4	10	10		PN 8	13		**	11	18		Ŧ	नज्ञु । न । ।	11101		1.01
18 1,41																							101111			122,
11 1,06																	•						*51401			1411
1 35																										1
24	141		k et et et e		10		90 et 64			*	et	4	N			9	1 Col 1 1	•	10	20		64	ला <u>भ</u> ा लाख्य । ।			
33	1 +1 1	•••	। ल ल ल		10	+ + 10 00 01	19 ल ल	•	•		-1	-1	P4 .	•	•••	9	1.1.4.1.1		10	20		00		11114		
53							1.1.4	•								•		,	1		ı					
17			1 1 1 00	H 1 1	04	94 ert 60 ert 1	60 X e4	1	-1		*1				1 =1	1		1		1					1	1 =1
14 3																										1.1
26																							+++++++++++++++++++++++++++++++++++++++			a ibu d
12		• •	1 1 1 00		20	1 1 01 00 00	20 1 10		•	64	-1	•	•	•		11		*1	0	24	L				+	4 94 9
-		• •	1.1.4.1	••	•		** 1.55	•	•	•	•	•		•	• •	61		•	*1	*	•	-1				

Table A.3 Persons born in specified Commonwealth countries and colonial territories: Industry by Sex by Age by Birthplace - continued

Tittery         Litterina         Litterina <th<< th=""><th>Intertaintent         Intertaintent         Interaintentainten         Intertaintent         Int</th><th></th><th></th><th></th><th></th><th></th><th></th><th></th><th></th><th></th><th></th><th>Aged</th><th>- 22</th><th>24</th><th></th><th></th><th></th><th></th><th></th><th></th><th></th><th></th><th></th><th></th></th<<>	Intertaintent         Interaintentainten         Intertaintent         Int											Aged	- 22	24										
Notional state         Antional state         Antiona	Votice into the set of the set o	Industry	TUN	BLFChp1	Room	N S	1 Beitis	6-	Jan	nton	Rog	ft of Br	111th		India		Pakta	tan	Ar Uniton	ries luding of 3.A.)			or Malta	100
Contraction         30         10         20	Control workset         Jate		Feraona	Males	Femal on	2	-A-	males	2	les Pe	orado	Mal	2	cura	2	0210		2	Persona	S.	aledfore	2	E.	malee
Mathematication         1         2         1         2 <th2< th="">         2         2</th2<>	Matrix function         1 <th1< th="">         1         1</th1<>	. Clothing and footwear	3,16	87	2, 29	1,27	28	66	20					17	4	13			71	1	-	63	3	1,16
Matrix	Matrix fail111	1 Westherproof outerwear 2 Nen's and boys' tailored outerwear	13	34	20	35.01		42	10 10					64 B		-1 1						70	-19	
Total manufactories         10         0	Termine function         1         0         1         0         1         0         1         0         1         0	3 Women's and girls' tailored outerwear	65	24	35	20	9	12	11					10	63	4	1	-	*1	+1		12 N	24	
Were, solution, solutio	With the function of th	underwear, etc.	13		13	17		10	+				1	1		-1		•	4		**	9		
Distribution         11         1 <th1< th="">         1         1         <!--</td--><td>The formation of the formation of</td><td>ate. and millinery</td><td>1,45</td><td>18</td><td>1,27</td><td>69</td><td>- 1</td><td>42</td><td>52 <sup>-1</sup></td><td></td><td></td><td></td><td></td><td>ul et</td><td>• •</td><td>60 wit</td><td></td><td></td><td>• •</td><td>• •</td><td></td><td>100</td><td>1</td><td></td></th1<>	The formation of	ate. and millinery	1,45	18	1,27	69	- 1	42	52 <sup>-1</sup>					ul et	• •	60 wit			• •	• •		100	1	
Mathematication         13	With we part in the model.         13 <th< td=""><td>s ireas industries not aireanere Pootsear Pootsear</td><td>812</td><td>12</td><td>14</td><td>14</td><td>84 <del>11</del></td><td>110</td><td>P= 24</td><td></td><td></td><td></td><td></td><td></td><td>1</td><td>1 -1</td><td></td><td></td><td></td><td></td><td></td><td>10</td><td>NO</td><td></td></th<>	s ireas industries not aireanere Pootsear Pootsear	812	12	14	14	84 <del>11</del>	110	P= 24						1	1 -1						10	NO	
Matrix functor and retractory         Image: second se	The sector of the function of the funct	. Bricks, pottery, glass, cesent,	35	29	9	15	13	61	10	10					10	04						2	40	
Mission tions         Constrained state         Constra state         C	Distriction         Distriction <thdistriction< th=""> <thdistriction< th=""></thdistriction<></thdistriction<>	i Brieks, fireelay and refractory goods	9	0		64	00	,						2	*				•	,	,			
Matrixes         Matrixes         No	Matrix manufactoring for the formation of the forma	Nottery I glass	197	14	1 03	110	1.10	1 -1	1.0					1.04	1-1	1 +1			1 स	1 =1		1.4	1.4	
Interview         17         63         13         61         13         23         23         24	Tate, functor, full         17         61         12         61 <td>comments Advantatives and building materials, atts,, not elsewhere specified</td> <td>• 11</td> <td></td> <td></td> <td>1. 1-</td> <td></td> <td>1 +1</td> <td>. 0</td> <td></td> <td></td> <td></td> <td></td> <td>1</td> <td>• •</td> <td>1 -1</td> <td></td> <td></td> <td>6 00</td> <td></td> <td></td> <td>1 10</td> <td>1. 11</td> <td></td>	comments Advantatives and building materials, atts,, not elsewhere specified	• 11			1. 1-		1 +1	. 0					1	• •	1 -1			6 00			1 10	1. 11	
	1       1		11	65	12	45	41	+	25					12	6		4	- +	+	**	-	12		
4       4	4       4	Tabler Purmiture and upholstery Deding, etc. Thop and office fitting Wooden containers and bankets	900000		10101-1	0.00 H R G	98 194	1.01 44 1.44	410 + 410	****				७७सस् ।	19 af 1 af 1	01 L et 1 1						ed Pro SV and and	10-1-1-1-1	
	1         1	Miscellareous wood and cork manufactures	+	4	•	ы	-		N	-	-			1	1	1		•	•					
1       1	1       1	Paper, printing and publishing	25	18	38	29	2	22	12				13	100	9	12	1	- 1	•	61	•		n	
1       1	11       12       1		17	*3	-	**	2	•	**	14	-			**	•	-		•	•					
Image: 1	0       1	fibre-board packing observations	12	D.	10	IT	1	10	4				9	1	T		1	•		-	,			
Image: 1	1       1	not elsewhere specified	0	+5	0	+	+	13	5				1	4	1	17	1	•	•	1		-1		
1       1	84       1	Dewspapers and periodicals	9	1	13	•		1	-		-			14		64	T	- 4	.04			-	+1	
1       1	77       84       83       60       33       10       33       60       33       11       17       13       60       33       11       17       14       60       33       10       33       10       33       10       33       10       33       11       17       13       10       11       17       13       10       11       17       13       10       11       17       13       10       11       14 <th14< th="">       14       14       <th1< td=""><td>bookbinding, engraving, etc.</td><td>24</td><td>6</td><td>15</td><td>11</td><td>-</td><td>9</td><td>10</td><td>,</td><td></td><td></td><td></td><td>6</td><td>4</td><td>10</td><td>1</td><td>•</td><td>17</td><td>00</td><td>-+</td><td>+1</td><td>-1</td><td></td></th1<></th14<>	bookbinding, engraving, etc.	24	6	15	11	-	9	10	,				6	4	10	1	•	17	00	-+	+1	-1	
Bather transformed statutiones and thrones         34         33         1         14         14         16         17         1         16         17         1         16         17         1         16         17         1         16         17         1         16         17         1         16         17         17         16         17         17         16         17         17         16         17         17         16         17         17         16         17         17         16         17         17         16         17         17         16         17         17         16         17	Mather Mather Signations         Signation (mather stations         Signation (mather (mather stations         Signation (mather (mather (mather (mather (mather))         Signation (mather)         Signation (mather)         Signation (mathe	Other samufacturing industries	11	2	23	49	CE	16	R						F	4						12	10	
Equilies and troome Type), games and spore equipment Type), games and sp	Evaluation and tracement         0         2         1         0         2         1         0         2         1         0         2         1 <th1< th="">         1         1         <th1< th=""></th1<></th1<>		2	55		18	11		14	14				10.1	-									
Plastice monified and fabricating 22 14 0 15 11 4 0 4 2 9 7 2 4 1 3 1 1 2 Receiver manufacturing	Plantice moduling and fabricating         22         14         0         4         0         4         2         3         1         1         2         3         1         1         2         3         1         1         2         3         1         1         2         3         1         1         2         3         1         1         2         3         1         1         2         3         1         1         2         3         1         1         3         3         1         1         6         1         2         1         2         1         2         1         2         1         2         1         3         3         3         1         1         6         4         2         1         2         1         2         1         2         1         3         3         3         1         1         6         4         2         1         3         3         3         1         1         6         4         2         1         4         3         3         3         3         1         1         6         4         2         1         4         3		100	1 01 01	1 1 1	1001	1 20 1	1001	1 10 1					11-1	1.1.4							1	1.1.4	
	Riceliareus manufacturitz		22	14		45	44				0	r	0				-				,	0	-	
			22		0	19	-									· ·	+	1				ų	4	

20 20 20 20 20 20 20 20 20 20 20 20 20 2	20 2 2 2 2 2 2 2 2 2 2 2 2 2 2 2 2 2 2	95         11         35           113         2,900         11         35           2,900         32         1,90         35           2,900         32         1,90         35           2,900         32         1,90         35           2,900         32         1,90         35           1,1         32         35         37           1,1         32         37         35           11         32         37         37           12         1         2         37           11,1         36         37         37           11,1         36         37         37           11,1         36         37         37           11,1         37         37         37           11,1         37         37         37           12         1         2,10         10           13         1,1         3,10         3,10           14         2,10         1,10         1,1           15         1,1         2,10         1,1           14         2,10         1,10         3,1           2,2	95         11         55         56         6 $-$ 13         2         4         3         1           7         1         2         4         3         1           1         1         2         4         3         1           1         1         2         2         2         1           1         1         2         2         2         1           1         1         2         1         3         2         1           1         1         2         1         2         2         2         2           1         1         2         1         2         2         2         2         2           1         2	95         11         35         60         -         35           7         1         2         4         3         1         2           7         1         2         4         3         1         2           7         1         2         2         1         3         2         3           1         1         2         1         3         2         1         3           1         1         2         1         3         2         1         3           1         1         2         1         3         2         1         3           1         1         2         1         2         1         2         1         2           1         1         2         1         2         1         2         1         2           1         1         1         1         1         1         1         1         2         1           1         1         1         1         1         1         1         1         1         1           1         1         1         1         1         1 </th <th>96         11         56         66         -         31         33         31           <math>7</math> <math>1</math> <math>22</math> <math>21</math> <math>22</math> <math>21</math> <math>22</math> <math>21</math> <math>22</math> <math>21</math> <math>21</math> <math>22</math> <math>21</math> <math>22</math> <math>21</math> <math>21</math> <math>21</math> <math>21</math> <math>22</math> <math>21</math> <math>22</math> <math>21</math> <t< th=""><th>95         11         55         56         -         35         35         -           7         1         2         5&lt;</th><th>1,</th><th>2.4</th><th>electricity and water</th><th></th><th>Transport and communication 3,1</th><th>Ratiways Road passenger transport Boad haulage contracting San transport Port and inland water transport</th><th>Alt transport Board marry and</th><th>port services</th><th>XX. Distributive trades 2,</th><th></th><th>materials gradin and agricultural augeliae (woldsais or refail) o mainteer in others foundation</th><th></th><th>Insurance, banking and finance</th><th>banking and finance</th><th>Professional and scientific 4,</th><th>Accountancy services Subsectional services Legal services Redical and dental services 3, Molifican organizations</th><th>solentifia</th><th>Miscellaneous services 4,</th><th>to, etc. tions</th><th>Laundries, hotels, etc., Laundries, job dyeing, carpet</th><th></th><th></th><th>Ution services Public administration and defence</th><th>Mational government service Local government service</th><th>Industry inadequately described</th></t<></th>	96         11         56         66         -         31         33         31 $7$ $1$ $22$ $21$ $22$ $21$ $22$ $21$ $22$ $21$ $21$ $22$ $21$ $22$ $21$ $21$ $21$ $21$ $22$ $21$ $21$ $21$ $21$ $21$ $21$ $21$ $21$ $21$ $21$ $21$ $21$ $21$ $22$ $21$ <t< th=""><th>95         11         55         56         -         35         35         -           7         1         2         5&lt;</th><th>1,</th><th>2.4</th><th>electricity and water</th><th></th><th>Transport and communication 3,1</th><th>Ratiways Road passenger transport Boad haulage contracting San transport Port and inland water transport</th><th>Alt transport Board marry and</th><th>port services</th><th>XX. Distributive trades 2,</th><th></th><th>materials gradin and agricultural augeliae (woldsais or refail) o mainteer in others foundation</th><th></th><th>Insurance, banking and finance</th><th>banking and finance</th><th>Professional and scientific 4,</th><th>Accountancy services Subsectional services Legal services Redical and dental services 3, Molifican organizations</th><th>solentifia</th><th>Miscellaneous services 4,</th><th>to, etc. tions</th><th>Laundries, hotels, etc., Laundries, job dyeing, carpet</th><th></th><th></th><th>Ution services Public administration and defence</th><th>Mational government service Local government service</th><th>Industry inadequately described</th></t<>	95         11         55         56         -         35         35         -           7         1         2         5<	1,	2.4	electricity and water		Transport and communication 3,1	Ratiways Road passenger transport Boad haulage contracting San transport Port and inland water transport	Alt transport Board marry and	port services	XX. Distributive trades 2,		materials gradin and agricultural augeliae (woldsais or refail) o mainteer in others foundation		Insurance, banking and finance	banking and finance	Professional and scientific 4,	Accountancy services Subsectional services Legal services Redical and dental services 3, Molifican organizations	solentifia	Miscellaneous services 4,	to, etc. tions	Laundries, hotels, etc., Laundries, job dyeing, carpet			Ution services Public administration and defence	Mational government service Local government service	Industry inadequately described
ਲੇ ਹੈ ਜੋ	20 20 20 20 20 20 20 20 20 20	11         33           11         33           11         33           11         33           11         33           11         33           11         33           12         1           13         1           14         33           15         1           16         1           17         3           18         1           19         1           11         2           12         1           13         10           14         2,14           15         10           16         11           17         10           17         10           18         2,14           19         1,10           11         10           12         10           13         10           14         10           15         10           16         1,10           17         10           18         1,10           19         1,10           10	11         56         56 $-$ 2         4         3         55 $-$ 2         4         3         1 $-$ 1         55         55         55 $-$ 1         55         55 $ -$ 1         2         2         2 $-$ 1         2         2         2         2           1         2         2         2         2           1         2         2         2         2           1         2         2         2         2         2           1         2         2         2         2         2           1         2         2         2         2         2           2         2         2         2         2         2           2         2         2         2         2         2           2         2         2         2         2         2           2         2         2         2         2         2           2         2         2         2 <td>11         53         50         -         30           1         1         53         56         -         30           1         1         2         2         1         2           1         1         2         2         1         2           1         1         2         2         1         2           1         1         2         1         2         2           1         2         2         2         2         2           1         2         2         2         2         2         2           1         2         2         2         2         2         2         2           1         2         2         2         2         2         2         2         2           1         2</td> <td>11         56         56         -         33         36           2         4         3         1         2         35         36           2         4         3         1         2         35         36           2         2         3         3         1         2         3         36           2         3         3         1         2         36         36         36           2         3         3         1         2         3         36         36           3         3         6         5         3         36         36         36         36         36           3         3         6         5         3         36         36         36         36           3         3         4         3         1         2         2         36         36           3         4         3         3         36         36         36         36           3         4         3         3         3         36         36         36         36         36         36         36         36         36         36</td> <td>11         36         56         -         31         35         56         -         31         31         -         -         -         31         31         -         -         31         31         -         -         31         31         -         -         31         31         -         -         31         -         -         31         -         -         -         31         -         -         -         31         -         -         -         31         -         -         31         -         -         -         31         -         -         -         31         -         -         31         -         -         31         -         -         31         -         -         31         -         <th< td=""><td>1,06 9!</td><td>1,06 30</td><td>15 13</td><td></td><td>3, 21 2, 69</td><td>1, 23 1, 11 78 05 14 0 31 30 4 4</td><td></td><td></td><td>2, 50 1, 54</td><td>1,45 84</td><td>4</td><td></td><td>67 33</td><td></td><td>8</td><td>50 50 50 50 50 50 50 50 50 50 50 50 50 5</td><td></td><td>4, 77 2, 81</td><td></td><td></td><td></td><td></td><td></td><td></td><td></td></th<></td>	11         53         50         -         30           1         1         53         56         -         30           1         1         2         2         1         2           1         1         2         2         1         2           1         1         2         2         1         2           1         1         2         1         2         2           1         2         2         2         2         2           1         2         2         2         2         2         2           1         2         2         2         2         2         2         2           1         2         2         2         2         2         2         2         2           1         2	11         56         56         -         33         36           2         4         3         1         2         35         36           2         4         3         1         2         35         36           2         2         3         3         1         2         3         36           2         3         3         1         2         36         36         36           2         3         3         1         2         3         36         36           3         3         6         5         3         36         36         36         36         36           3         3         6         5         3         36         36         36         36           3         3         4         3         1         2         2         36         36           3         4         3         3         36         36         36         36           3         4         3         3         3         36         36         36         36         36         36         36         36         36         36	11         36         56         -         31         35         56         -         31         31         -         -         -         31         31         -         -         31         31         -         -         31         31         -         -         31         31         -         -         31         -         -         31         -         -         -         31         -         -         -         31         -         -         -         31         -         -         31         -         -         -         31         -         -         -         31         -         -         31         -         -         31         -         -         31         -         -         31         - <th< td=""><td>1,06 9!</td><td>1,06 30</td><td>15 13</td><td></td><td>3, 21 2, 69</td><td>1, 23 1, 11 78 05 14 0 31 30 4 4</td><td></td><td></td><td>2, 50 1, 54</td><td>1,45 84</td><td>4</td><td></td><td>67 33</td><td></td><td>8</td><td>50 50 50 50 50 50 50 50 50 50 50 50 50 5</td><td></td><td>4, 77 2, 81</td><td></td><td></td><td></td><td></td><td></td><td></td><td></td></th<>	1,06 9!	1,06 30	15 13		3, 21 2, 69	1, 23 1, 11 78 05 14 0 31 30 4 4			2, 50 1, 54	1,45 84	4		67 33		8	50 50 50 50 50 50 50 50 50 50 50 50 50 5		4, 77 2, 81							
		「「「「「」」 「「」」 「「」」 「」」 「」」 「」」 「」」 「」」	85         85<	85         85         -         35 $4$ $3$ $1$ $3$ $7$ $2$ $1$ $2$ $7$ $2$ $1$ $2$ $7$ $2$ $1$ $2$ $7$ $2$ $1$ $2$ $7$ $2$ $2$ $2$ $7$ $2$ $2$ $2$ $7$ $2$ $2$ $2$ $7$ $2$ $2$ $2$ $7$ $2$ $2$ $2$ $7$ $2$ $2$ $2$ $7$ $2$ $2$ $2$ $7$ $2$ $2$ $2$ $7$ $2$ $2$ $2$ $2$ $7$ $2$ $2$ $2$ $2$ $7$ $2$ $2$ $2$ $2$ $7$ $2$ $2$ $2$ $2$ $7$ $2$ $2$ $2$ $2$ </td <td>58         50         -         33         33           4         3         1         2         33         33           <math>4</math>         3         1         2         35         33           <math>7</math> <math>2</math>         1         2         35         33           <math>7</math> <math>2</math> <math>2</math> <math>33</math> <math>34</math> <math>35</math> <math>35</math> <math>7</math> <math>2</math> <math>2</math> <math>2</math> <math>2</math> <math>2</math> <math>2</math> <math>2</math> <math>7</math> <math>2</math> <math>2</math> <math>2</math> <math>2</math> <math>2</math> <math>2</math> <math>2</math> <math>7</math> <math>2</math> <math>2</math>&lt;</td> <td>85         80         -         33         33         -           4         3         1         2         33         33         -           4         3         1         2         33         33         -           <math>\frac{3}{6}</math> <math>\frac{1}{6}</math> <math>\frac{1}{6}</math><!--</td--><td></td><td></td><td></td><td></td><td></td><td></td><td></td><td></td><td></td><td></td><td></td><td></td><td></td><td></td><td></td><td></td><td></td><td></td><td></td><td></td><td></td><td></td><td></td><td></td><td></td></td>	58         50         -         33         33           4         3         1         2         33         33 $4$ 3         1         2         35         33 $7$ $2$ 1         2         35         33 $7$ $2$ $2$ $33$ $34$ $35$ $35$ $7$ $2$ $2$ $2$ $2$ $2$ $2$ $2$ $7$ $2$ $2$ $2$ $2$ $2$ $2$ $2$ $7$ $2$ <	85         80         -         33         33         -           4         3         1         2         33         33         -           4         3         1         2         33         33         - $\frac{3}{6}$ $\frac{1}{6}$ </td <td></td>																									
1         33         35 $-$ 20           1         2         2         2         2         2         2           2         2         2         2         2         2         2         2           2         2         2         2         2         2         2         2           2         2         2         2         2         2         2         2           2         2         2         2         2         2         2         2           2         2         2         2         2         2         2         2         2           2         2         2         2         2         2         2         2         2           2 </td <td>35         35         <math>-</math>         20           36         35         -         20           36         35         -         20           36         35         -         20           30         35         -         20           30         55         -         20           30         55         -         20           30         55         5         -         20           30         55         5         1         1,00           4         35         1         1,00         35         5           1         1         1         1         1         1         1           1         1         1         1         1         1         1         1           1         1         1         1         1         1         1         1         1           1         1         1         1         1         1         1         1           1         1         1         1         1         1         1         1           1         1         1         1         1         1</td> <td>35     -     20       36     -     20       37     -     -       38     -     -       38     -     -       38     -     -       38     -     -       39     -     -       31     1     1       32     -     -       33     1     -       34     1     -       35     1     -       36     1     -       37     1     1       38     1     -       38     1     1       38     1     1       38     1     1       38     1     1       38     1     1       38     1     1       38     1     1       38     1     1       38     1     1       38     1     1       38     1     1       38     1     1       38     1     1       38     1     1       38     1     1       38     1     1       38     1     1       38     <t< td=""><td>- 20 - 20 - 20 - 2 - 2 - 2 - 2 - 2 - 2 - 2 - 2 - 2 - 2</td><td>и и 1 1 1 1 1 1 1 1 1 1 1 1 1 1 1 1 1 1</td><td></td><td></td><td>-</td><td></td><td>1</td><td>1</td><td>11</td><td>11 19 ef. 1 1</td><td>~</td><td>1 11</td><td>15</td><td>10.0</td><td>•</td><td>12</td><td>-17</td><td>UT.</td><td>79</td><td>414121</td><td>*</td><td>8</td><td>011</td><td>122</td><td>NP 11</td><td>1 -1 10 0</td><td>4</td><td>41</td><td>*</td></t<></td>	35         35 $-$ 20           36         35         -         20           36         35         -         20           36         35         -         20           30         35         -         20           30         55         -         20           30         55         -         20           30         55         5         -         20           30         55         5         1         1,00           4         35         1         1,00         35         5           1         1         1         1         1         1         1           1         1         1         1         1         1         1         1           1         1         1         1         1         1         1         1         1           1         1         1         1         1         1         1         1           1         1         1         1         1         1         1         1           1         1         1         1         1         1	35     -     20       36     -     20       37     -     -       38     -     -       38     -     -       38     -     -       38     -     -       39     -     -       31     1     1       32     -     -       33     1     -       34     1     -       35     1     -       36     1     -       37     1     1       38     1     -       38     1     1       38     1     1       38     1     1       38     1     1       38     1     1       38     1     1       38     1     1       38     1     1       38     1     1       38     1     1       38     1     1       38     1     1       38     1     1       38     1     1       38     1     1       38     1     1       38     1     1       38 <t< td=""><td>- 20 - 20 - 20 - 2 - 2 - 2 - 2 - 2 - 2 - 2 - 2 - 2 - 2</td><td>и и 1 1 1 1 1 1 1 1 1 1 1 1 1 1 1 1 1 1</td><td></td><td></td><td>-</td><td></td><td>1</td><td>1</td><td>11</td><td>11 19 ef. 1 1</td><td>~</td><td>1 11</td><td>15</td><td>10.0</td><td>•</td><td>12</td><td>-17</td><td>UT.</td><td>79</td><td>414121</td><td>*</td><td>8</td><td>011</td><td>122</td><td>NP 11</td><td>1 -1 10 0</td><td>4</td><td>41</td><td>*</td></t<>	- 20 - 20 - 20 - 2 - 2 - 2 - 2 - 2 - 2 - 2 - 2 - 2 - 2	и и 1 1 1 1 1 1 1 1 1 1 1 1 1 1 1 1 1 1			-		1	1	11	11 19 ef. 1 1	~	1 11	15	10.0	•	12	-17	UT.	79	414121	*	8	011	122	NP 11	1 -1 10 0	4	41	*
1         33         33         34         24         20<	35         35 $-$ 20         2	35         -         20<	20 20 20 20 20 20 2 20 20 2 20 20 2 20 20 2 20 20 2 20 	20 20 20 20 20 20 20 20 20 20	8 8 4 411 8 88441 N N I 8 88 1 0 4 4 8 44451 1 8 44184 N 88144 5 NN 8	I I M 141 นี้ ยองการรับ พ.นิ.พ.นิ.พ.น.น.น.น.น.น.น.น.น.น.น.น.น.น.	31	31	1	10000	18	9 0 h 11 H	8	:1 ®	86	83	63	2	38	39	66	21~5*	10	66	51 er er	84	13	iong	H	25 6	11
1         33         3         -         20         30         -         20 <td>33         33         -         20&lt;</td> <td>35         -         20&lt;</td> <td><math display="block"> \begin{array}{cccccccccccccccccccccccccccccccccccc</math></td> <td>20 20 20 20 20 20 20 20 20 20</td> <td>00 1 1 1 1 2 2 2 1 1 1 1 1 2 2 2 2 1 1 1 1 1 1 1 1 1 1 1 1 1 1 1 1 1 1 1</td> <td></td> <td>23</td> <td>25</td> <td>9</td> <td>P- 69 C4</td> <td>61</td> <td>30024</td> <td>•</td> <td>8 4</td> <td>94</td> <td>28</td> <td>1</td> <td>5</td> <td>15</td> <td>15</td> <td>43</td> <td>60 HO HO HO H</td> <td>12</td> <td>45</td> <td></td> <td>4</td> <td>• =</td> <td>1 - 1 - 2</td> <td>14</td> <td>610</td> <td></td>	33         33         -         20<	35         -         20<	$ \begin{array}{cccccccccccccccccccccccccccccccccccc$	20 20 20 20 20 20 20 20 20 20	00 1 1 1 1 2 2 2 1 1 1 1 1 2 2 2 2 1 1 1 1 1 1 1 1 1 1 1 1 1 1 1 1 1 1 1		23	25	9	P- 69 C4	61	30024	•	8 4	94	28	1	5	15	15	43	60 HO HO HO H	12	45		4	• =	1 - 1 - 2	14	610	
	15         36         -         20<	35         -         30         20<	$ \begin{array}{cccccccccccccccccccccccccccccccccccc$	20         20<	00         1	王 王 マ 481 単 辺の7四1 8 江 8 酸 路 2 7 移 物 酸 試すがる 山 粉 ほるるぼち 1 け 8 第 第 3 日 1 第 3 日 1 日 2 日 2 日 2 日 2 日 2 日 2 日 2 日 2 日 2																									
	33         34         -         30         30         -         30         30         -         30         30         -         30         30         -         30         30         -         30         30         -         30         30         -         30         30         30         -         30         30         -         30					H H H H H H H H H H H H H H																									
		33         -         30         30         -         30         30         -         30         30         -         30         30         4				31         33         34<																									
						$ \begin{array}{cccccccccccccccccccccccccccccccccccc$																									
		30         -         30         30         -         30         30         -         31         31			0         1		n	10	1	****	18	NO CO I OJ ++		P= 97	11	1010	-	-1	9	9	21	9440 I	*	22		~ 1		1.1.7.2	-	04 04	1
	1         1	1         1			0         1         1         2         1         2	1         2         2         2         2         2         2         2         4	64	14	•			41411	99	+ +	6	-11+		-	•	*7	13		ev.	15		1.95		11000		+1.03	1
			$ \left( \begin{array}{cccccccccccccccccccccccccccccccccccc$	$ \begin{array}{cccccccccccccccccccccccccccccccccccc$		1         2         3         4	14	14	1	*1.1	16	43 69 F et 1	10	64 M	47	• th	•	4	*	7	23	******	10	1,40	and and they	5° °	. r.	194-	9	0.01	21
	1         1		$ \left( \begin{array}{cccccccccccccccccccccccccccccccccccc$		0         1																										

Persons born in specified Commonwealth countries and colonial territories: Industry by Sex by Age by Birthplace - continued Table A.3

										A	Aged 25 a	and over										
Industry	A11 B	All Birthplaces	-	All British Caribbean	ritish bean		Jamaica	CB	Reat	st of British Caribbean	tah		India		Paktotan	tan	p	Africa (excluding Union of 3.A.)	1ng 1.A.)	Cyprus	01	Malta
	Braona	Males 2	FomledPe	Persona M	Males Fem	maleafer	sons Males	es Femal.	Persona	Males	Fomales	Persona	Males Fe	emalenter	rsons Mal	00 00	malesferson	and Males	Female	Persona	Males	Temates
			-																			
Total Economically Active Aged 25 and over) Out of Employment (including sick)	£32,10 6,96	94,79 5,10	37, 31	61,40 41 3,76 3	41,14 20, 2,47 1,	22	2,52 1,70	10 13,11	22,80	15,65	7,15	37,67	26,55 1	11,12 9	9,92 9,	9,38	1,37	10 2° 28	1,79	15,74	12,14	3,60
Total in Employment	125,14	19'68	35, 53 5	57,64 38	38,67 18,	16	36,08 23,79	79 12,29	9 21,56	14,88	6, 68	36, 45	25,63 1	10,82 9	9,34 8,		53 6,75	15 5,04	11,71	14,96	11,46	3, 50
I. Agriculture, forestry, fishing		9	01		01	1	1	1	-	1	1	*	•	1					•	1	1	
001 Agriculture and horticulture 002 Porestry 003 Fishing		10-1	** 1	101.1								***		e i 1						1.00	1.00.0	
II. Mining and quarrying		-	1	n			61			1		•	64	1	1	1		1				
101 Coal mining 105 Stoom Bod sists conservation and	10	10	1	<b>D</b> 0.	84		51		-		•	*2	64	et				1	•			•
	1		•			•			•		•	1	•	•				-		•	•	•
extraction 109 Other mining and quarrying	~ 1	60 B	• •			1.1				-1 1		• •	• •		-1					••		•••
III. Food, drink and tobacco	4, 93	3,30	1,63	2,74 1	1,50 1,	,15 1,	,80 1,0	,04 76	6 94	55	39	66	63	37	17	16	1 1	14 13	1 1	88	80	6
211 Grain willing 212 Bread and flour confectionery 213 Biscuits	1,01	12 83 18	18	1 2 2 2 2 2 2 2 2 2 2 2 2 2 2 2 2 2 2 2	nga	01 12 10 01 12 10	923	*20	*****	4 <del>1</del> 4	100	64 <del>14</del> 10	+1919 +1919	+140 04	vit~ 1			0100 1		NB4	000	1.1.4
214 Emots currag, meat and time products 215 Milk products 216 Sugar	200	875 A	\$2.57	49 19 19 19 10	801-	₩®.+1	820	1 1 1 1 1 1 1 1 1 1 1 1 1 1 1 1 1 1 1 1	4 15 1 15 1 4		8- 04 4	104		**** 1				101		10 co 10	50 P 90	1 +1 1
217 Coros, obsociate and magar confectionery 218 Fruit and vegetable products 219 Animal and poultry foods	11 88 6	58 d	¥2 '	26 21 26	325	190	222	10 16 16 16	000	914	401	10.45	-	a.,		-				10	40.19.1	04 A A
229 Pool Industries not alsewhere spearfied mailing 231 Brewing and mailing 239 Other drink Industries 240 Tobacoo	58 H 53	88 87 88 89 89	***	16 15 15 15	300 ·	F4 10 40 P7		0			सं ले छे ल	90990	01 <del>4</del> 10 4	****	1.41.1	1041		-		10 10 01 44	17.47 L eri	00 we ou 1
IV. Chemicals and allied industries	2,08	1,56	8	96	11	19				30	. 10	85	55	30		10	1	11 10	1 0	•	6	•
281 Coke overs and marafastured fuel 282 Mineral oil refining 283 Lubricating Jule and greases 271 Chemisals and dyse	121 0	11-9 8	1 40 m 14	1419	เศกฎ	1114	1465	1400	11-1-13	1143	1110	1278	1005	140.44.00	1 1 1 01	1110		1110				
272 Pharmaceutical and tollet preparations 273 Suppervee and fireworks 274 Paint and printing ink	34.58	23 <sup>23</sup>	9 + 9	5° ° 7	P 0 0	10 +1 10	919	40.4	010	1014	10 1 11	240	245	9 1 44					114	** * +*	00 1 vi	
275 Vegetable and animal cilm, fats, soap and detergent a matter 276 Synthetic resin and plastos	8	15	10	-0	*	+1			62	**	**	2	4	n	3	50	1	20 24	•	*1	43	•
277 Polishes, gelatine, scheatvea,	9 0	10 M		w 10	* 17	1 9	in m			1 01	1 24	1 41							• •	+1 1	** 1	• •
V. Metal manufacture	3,36	5,04	32	2,86 3	2, 50	27 2			4 38		3	1,36	1, 32	-	1 00,	.03			1	4	-	
311 Iron and steel (general) 312 Steel tubes 313 Iron constigns, etc. 321 Light metals	76 1,72 47	1,65 1,65	нява	4865	32 28 28 28 29	-100	8925	52455 52455	4080	40.01-	1110	22204	8281	1 1 02 02	9189	0 4 0 10				1 +1 00 00	4 -4 00 00	
	1,51	1, 61	10	88	78	10					•	15	15		44	**		-	•	84	**	•

VI. Engineering and electrical goods	331 Agriculturel machinery (except transform) 332 Equatory) 333 Equatory and machine tools 334 Endustrai ergites 335 Endustrai ergites assocementer	and unitary and unitary and filery and office machinery and other machinery at Industral joint and steeleork at Ordinary and steeleork	349 Other mechanical engineering not eleventere specified and occurrenter and and	Discretation transformer and photographic instruments, etc. 552 Watches and clocks 561 Electrical mechinery 362 Transford wires and cahlon 563 Telegraph and telephone sphartus	364 Natio and other electronic appendius 365 Dementic abotrica appliances 369 Other electrical goods	VII. Shipbuilding and marine engineering	370 Shipbuilding and marine engineering	VIII. Vehicles	361 Motor vehicle manufacturing Motor prois throw when whitele	and motor eyear, conversion and a subscripting we show the second to second to the sound acturities and	repairing and wailway track	tegulphent and warons and	389 Ferandulators, hand-trucks, etc.	IX. Metal goods not claewhere specified	391 Thola and implements	335 Bolte, muta, screws, rivets, etc. 336 Mare and Mire samanfootures 336 Gars and Mire boxes	396 Jewellery, plate and refining of precious metals	399 Metal industries not elsewhere	X. Textiles	411 Production of man-made fibres	fix and manualed fibros	an entrance fibres maximum fibres at worlden and wormted at Dupp, twite and but at Dupp, twite and but at Datary and other builted goods at Datare	419 Garpeto 421 Marrow fabrios 422 Marrup taxillos 423 Paxille fiadhing 429 Other textile industries	XI. Leather, leather goods and fur	431 Leather (terming and dressing) and 432 Leather goods 433 Part
12,64	*8000	1,79 16,79 16,79 16,79	1,30	1,28	1,96 47 1,48	25	52	3, 55	2,20	43	19	L	8*	4, 53	-	12 22 22	18	3,23	3,85	7	40	2,355 8 4 5 1 2 4 4 1 2 5 1 2	11831	8	0 <u>10</u> 00
9,76	******	8 29 70 8 70 8 8 70 8	1,16	71 8 1, 07 4,1	1,06	24	54	3,28	2,06	34	65	*	61 2	3,25	4	200	10	2,45	3,29	13	34	000 9 4 8 1 9 4 8 1	41091 91091	26	15
2,88	1 10 10 11 11		14	24 4 21 19	90 12 14	1	-	27	14	6	0.1	1	efet	1,28	-	205	-0	78	99	1	14	081141	-141- 19	37	*8.4
3,86	8180818	1 P- 01 01		8-225	181	12	12	2,74	1,15 1	23	18	1		2,87		22 25	6	2,13	1,01	64	10	031401	**(~@*	94	10 Kg 4
4,17 I.	01 03 90 00 10 ef	100000	73	8 ° \$ 833	213	12	12	1,52	1,05	8	11	T		1, 91	+		97	1,55	65	N	10	et 10 1 et 10 1	10 1 4 10 10	12	49 KG 49
69 3,	110.411	1 490 0 4 4	0	17 4 4 2 0 2 4 2 0 2 4 2 0 2 4 2 0 2 4 2 0 2 4 2 0 2 4 2 4 2 0 2 4 2 4 2 0 2 1 2 4 2 1 2 1 2 1 2 1 2 1 2 1 2 1 2 1 2 1 2 1	8.4	1		22 1	10	6	-1	•	wise	96 2	et	10 2 2 1 2 2 2 1 2 2 2 1 1 2 2 1 1 2 1 1 2 1 1 2 1 1 2 1 1 1 1 1 1 1 1	9	58 1,	36		6	10 00 1 1 10 1	w( w) P3 1 80	01 02	Ng I
65 2,								1						1,				-i				1 10 1 10 1			4 N N
42 1,																						151441			888
23 2,21																						101101			401 - 401 -
1,75																									101-1
46																						101140			40.
4.79	-1 -1 (1) (1) (2) -1 -1	*****	22	0 + 0 0to	823		0	95	13	5	21	*		76	10	100	*	74	26	64	16	WD-HHW I	10 1 10 -11 10		in th Ca
3,80	ला रेख का छा ला स्त्र		26	2 * 5 ° 5	31	0	10	16	77	9	30	+	• 1	11		12 11 14	=0	54	18	4	14	4244101	40 8 04 ef M	9	** ** **
66	1 (12 w) 1 w)		-07	01040	2000	1	+1	*	11	•	+5			25		** +1 61	+1	11	11 1	-1	-		11011	64	07 H H
75	1 17 of 1 of	11497-1	a	***	0 4 10	1	**	09	46	1	2		e4 4	42		93 04 1 et		27	,74 I,		10		61100		149.1
75		114801																				เลียนเป			1 10 1
- 31																						111111			
41																						1.0.1.1.1			
10			•	** 1 1 1 **			*	*				1					-		64		4	******			8.04.8
£	144101	110401		4 1 9300 10	10	•	10	18	10	64	4	+	1	19		10 10 20	*	1	12	•	64	04 4 8 44 04 8	11941	9	11010
63	1 19 44 50 1	1 112 0120 1	10	419944	• • 5	m	87	17		N	+	1	1 41	16	• •	01 PD 1	+	7	7	•	*1	1 1 1 1 1 1 1 1	11941		1 10 00
10	11141	111011	•	1 1 1 ++ 00	+ 1 = 10	•		-	et	•			1.1			-+ + 52		•	10	1	-1	05 9 8 9 44 9	1.1.05.1.1	"	1 Let

Persons born in specified Commonwealth countries and colonial territories: Industry by Sex by Age by Birthplace - continued Table A.3

	Industry	Level .	XII. Clothing and footwear 7,	441 Meatherproof outerwear 442 Man's and boys' tailored outerwear 1,	Women's and girls' tailored outerwear	444 Overslin and men's shirts, underwear, etc.		440 Dream industries not alsowhere specified 450 Pootwear	XIII. Bricks, pottery, glass, cement, 1, etc.		materimis, pecifici	XIV. Timber, furniture, etc. 2,	411 Tither 472 Purniture and upholatery 472 Bedding etc. 473 Shodden of office fitting 473 Nooden confainers and baskets	*/# Miscellatrous wood and cork manufactures	XV, Paper, printing and publishing 1,	481 Paper and board 482 Carboard board, cartons and 482 themshown manual manual	483 Manufactures of paper and board not elsewhere specified	486 Frinting, publishing of newspapers and periodicals	402 Other printing, publishing, bookbinding, engraving, etc.	XVI. Other manufacturing industries3,	431 Mutter 431 Mutter 432 Eurosiane and brooms 433 Eurose and brooms 433 Eurose and brooms 435 Missel Anaes and storts equipment	Plastics moulding and fabricating	
	All Birthplaces	raona Males	7,67 2,41	1,62 75	1,69 60	22. 5	3,10 52 4	20 6	1,42 1,25	18 18 75 70 70 70 20 20 20 20 20 20 20 20 20 20 20 20 20		2,31 2,14	1,11 1,01 1,11 1,01 11 1,01 20 10	22 21	1,98 1,27	21 12		33 22	94 69	3,27 2,50	1,86 1,60 5 5 5 21 5 20 13	52 41	36 23
	laces	Pemales	1 5,26	115	0.1.09	1 17	2,58	14	5 17	101101		11 12	00	1 1	11 1	6 4		11 1	3 26	11 0	840.94	11 11	15
	All	Persona N	3, 93	17 92	6.0	11	1,62	38	12	. se se s	26	1,46	20*03	13	85	a 8		9	52	2,09	1,15 2,2,2 2,2,2 2,2,2 2,2,2 2,2,2 2,2,2 2,2,2 2,2,2 2,2,2 2,2,2 2,2,2 2,2,2 2,2,2 2,2,2 2,2,2 2,2,2 2,2,2 2,2,2,2 2,2,2,2,2 2,	2	12
	All British Caribbean	Males Ferm	69 3,	1 28	13	el	4 6.12	4 10 10	22	orgi	10	1,37	88 <b>*</b> 83	12	45	20 20	. 10	10	62	1,58	88 4 1 1 1 8	8	=
		malesfers	1,24 2,	16	100	10	,53 1,	0.01	14	01 140 1	7	6	701 -# 1 ed ed	4	40	9 8	10	10	10	51 1,	1- 1 54 51 M	9	14
	Jonatoa	stead Nales	81	10 10	53 1	7	1,22	1- 12	54 4	49 er 60 1		90 8	10 10 10 10 10 10 10 10 10 10 10 10 10 1	10	42 21	4		4	17 11	59 1,23	e gange	27 22	17
	a	s Pemales	47 2,34	18 42	10 43	1 6	5 1,10	90	41 13	100 1 100 1		83 7	40 144 40 144	9 1	11 21	1 3		1 3	2 6	36 26	20 4 5 5 5 5 5 5 5 5 5 5 5 5 5 5 5 5 5 5	2 2	6 11
	Beat	d'eraona	1,12	32	15	+	9"	203	17	415-1	10	98	23 29 29 29 29 29 29 29 29 29 29 29 20 20 20 20 20 20 20 20 20 20 20 20 20	2	\$	49 E	10	24	22	8	22 -4 -4 00 MB	0	
Aged	Seat of British Carlbbean	Malon Per	22	101	10		10.1	1 10	16	** 1 ** 1	9	2	200 200 200 200 200 200 200 200 200 200	12	24	cu	-	14	18	35		9	99
d 25 and	q	malesfer	30	7 22	12	*	31	17.4	1			61		1	19	n 0	00	•	4	15	40 1 et 60 et	*	10
OWer	India	ersons Males	25	10 00	0	DU	80	P= 14	26	***3*	•	13	10104	1	52	8 4	6	20	36	11	9 101-0	0	10
	-	tes Pomales		01.05	9	1	61	10 et	24	**0+	8	15	00100	4	55 2	9 1		13	25 2	1 00		2	10
		esPersons	27 23	-1 IO	2 11	-		**	2 20	N 1 12 H		7 22	10014		24 6	0. e		7 2	13 3	18 19		*	
	Paktatan	a Males	23	101	11	*1	-		8	ल म्यूल		53	19114	9			-	+	0	17	3		1
		Penal estre	•	• •	•	•	••	••	1		•	•			1		•		H	64		-	•
	Af: (exe) Union	reone Mal	8	1.4	9	1	<b>0</b> 1	e410	8	43 ( 193 )	**	+	52 of of 1 1		11				9	+		**	**
	Africa (excluding Union of S.A.)	les Femiles	12	1 27	7	,	ef 1	e( P)		19 1 19 1	P5	4	84 of of 1 1		-				2		1+111	64	
		leaferace	8 2,7	1.4	00		5 1,1	1.1							1		-		-	1 2			=
	Cyprus or	ma Males	76 1,09	44 29	76 26	10	.23 32	20 18	16 15			37 36	818.18 818.18		17 14			9		24 19	1 1 1 M m		
	Malta	Femiles	9 1,67	10 15	03 9	2 2	16 27	40	1 2		-	1			. 3	-1 1		1 2	5 2			-	

6,09	1,22	2 S 2	5, 48	Mailwayw Read passenger transport Read haulway contracting Seat transport Port and inland water transport	82	107 Featul services and telecommications transport services 708 Miseolianeous transport services			0 Mholesale distribution 5,20 0 Metali distribution 5,01 di Desling in coul, builders' 5,01 amberials, gradn and arricultural	1 10 11,00		860 Theurence, banking and finance 1,91	XXII. Professional and scientific 14,45 services	Ascountancy services 67 Bicustional services 2,41 Legal services 66,21 Modifical and deckal services 9,70 Noilical and deckal services 3,33	Other professional and scientific 92 services	15,70	Cinemas, theatres, radio, etc. 84 Sport and other recreations 66, 66 Betling hotels, etc. 6, 63, 1, 21 Catandries	carpet 32	Surder and filing startbucket, greater and filing startbucket Magair of boots and shoes Mairtressing and manueure Private domestic service Cother services Cother services	XXIV. Public administration and defence 4,38	National government service 2,71 Local government service 1,87	Industry Inadecastsly described 2.46
5,91		E8"	13, 99	5,554 2,552 1,819 2,819	19	65			1.15	11 00	1,16	1,10	5 3,44	2,68	12	10,70	50 * 84 * 84	15	2,15	3,59	1,80	1.80
18	12	001	1,49	N0.00 F 0	21				1.00	20	5 75	52 1	10,01	1,43 1,43 7,02	50	5,00	28 28 28 28 28 28 28 28 28 28 28 28 28 2	11 5	142.1	66 0	22	00 66
4,25		14	8,22	4, 39 2, 02 2, 0 2, 0	10	Ť	_		1	21	22	22	6,14	5,87 5,87 7	6	5,05	26 3 1, 80	22	20023	1,48	59	1.43
4, 21	12	139		4,02 1,77 1,23 19	8)	1,03	0	1,75	52	4 64	13	13	1,26	48708 48708	-		12°° '138	11	E 00 00 00 20	1,24	42	
4 2	- 11		74	282441	2	4	4	EL	25	2 1	0	6	4, 88	4,62 4,62	1	2,34	89118	11	******	24	17	100
2,76	\$	8-1	4, 55	2,50 1,16 16 2 2 2 2 2	4	S7.	á	1,38	855	5 46		10	3,49	8 1 1 1 1 1 1 1 1 1 1 1 1 1 1 1 1 1 1 1	*3	2, 57	61192	15	8-1823	19	24	1 07
2,73	**	5	4,07	2, 25 25 25 25 25 25 25 25 25 25 25 25 25 25 25 25 25 25 25 2	4	57	+	26	12	41	1	+1	48		03	1,28	7 129 128	1	84146	73	14	
	1	+1.1.1	48	約35 <sup>-4-1-1</sup>		1	-1	43	192	et 10	24	64	3,01	2° 80 1 4	1	1,29	21 I I 6 89	.0	* • • • • • • •	9	4 86	-
1,49	29		3, 67	1,80 86 10 10 10	9	80	1	1,10	80	1 25	19	19	2,65	23 4 4 0 2 2 2 4 4 5 2 2 2 2 2 2 2 2 2 2 2 2 2 2	10	2,48	17 3 1,002 35	2	69 8 4 4 8 8 8 8 4 4 8	69	41 28	
1,48	38	20.	3,41	1,77 88 8 1 2 3 2 3 2 3 2 3 2 3	4	46	1	80	19	- 52	12	12	78	12084	10	1,43	41 8 2 - 50 10 10 10 10 10 10 10 10 10 10 10 10 10	*	448 4 4 4 4 8 4 4	51	828 578	-
1	1	1 -1 1	26	0 4 1 H 1	eu.	4	2	00	° 71	ert 04	7	2	1,87	1 1,77 2	•	1,05	n · · 88	3	N 1 41- 4	18	51 2 22	100
8 2	27	14	4,72	1,01 45 1,15 1,15 1,15 1,15 1,15 1,15 1,15	57	26	23	3, 39	1,96	24	1,13	1,13					3~ * 80					
				1,00 1,00 1,00				2		° 1	3	53					82020					
12		<u>ن به ت</u>	62	<u>क्षण</u> संख्या स	18	Ħ	9	1, 22	82	4 22	8	8	2,86	40. 144 144 144 144	14	1,76	0	-	*****	63	46	0
		- 12 Cd	76	9 10 + 10 01		4	1	19	10	-4 03	17	17					400430					
				201 20 201 20 201 20						1 01	11	11					이번대했다					
										- 1						-						
				00 atra						e1 94							6 -1 1 (5 10					
				80.24						-1 54							84100 81180				50	
				gross						- 10											101	
				Sever				-								-	Si ri el Br					
				14111																		

Persons born in specified Commonwealth countries and colonial territories: Industry by Sex by Age by Birthplace - continued Table A.3

											Aged 1	15 and o	Tero										2. 34
Industry	TIN	All Birthplaces	laces	All	All British Caribbean		Jac	Jamiles	al .	Reat of British Caribbean	ritish	-	India		10	Paktatan		Africa (excluding Union of 3.A.)	ica ding S.A.)	8	Cyprus or	Malta	
	Ferense	Males	Pemaled	emaledfersons	Males Pe	enalesPo	rsone Na	Males Pess	mlesfers	ons Males	es Penale	SPerso	ons Males	Females	Persona	Males Pe	malesfer	sons Males	es Pesale	Pera	ons Males	Females	121
GREATER LONDON CONSERATION Total Reconstrally Active (Aged 15 and over) Out of Explorment (invitating sick)	125,90	83, 12	42,78	58,30	36,47 2	21,83 3	33,14 20, 2,26 1,	23 12,	91 25,16 00 1,47	16,	24 8,92 04 6,92	34,92	22,71	12,21	4,69	3, 97	72 7	7,96 5,	5, 44 2, 2	52 20,03 9 93	14,83	5, 50	-
Total in Bugloymont	119,39	78,74	40, 65		1		30,88 18,	,86 12,	03	15,	40 8,2	17,25 92	1 21,88		4,53	3, 82	11 1	7,48 5,1	5,05 2,4	43 19,10	0 13,73	5,37	
I. Agriculture, forestry, fishing	10		61	64	1	1				64	1	-	1	1							1		
001 Agriculture and horticulture 002 Forestry 003 Fishtrg	10 04 1	79. ed 1	vivi i									of a a	of 1 1								1.41		
II. Mining and quarrying	*	64	- 24	1	1	•				1	1		-	64	1	1		,					
101 Coal mining	1	•	+f			•	,					-	-	1			•	,		-			
and mining		•	•	-	•	•				+		-	-	1	•	1							
103 Chair, clay, sand and gravel extraction 109 Other mining and quarrying	80 et	84.4	1 of	+1 1	-11	••				-				1 -1	et 1								
III. Food, drink and tobacco	5,07	3, 31	1,76	2, 83	1, 58	1,25	1,70	92	-	1,13 0	4 99	_			11	10	1	17	12	5 1,03	-		-
211 Grain milling 212 Bread and flour confectionery 213 Biseufte	1,23	988	161	4 2 8 8	*84	1 Miles	" 83	10 85 10			- 99	_			101	101			-172 8	101	240		110
214 Bacon curing, meat and fish products 215 Milk products 216 Sugar	28-	82.4	201	46 16 3	80-1	11 Pr 04	12 22		110 10									110.1	1.19.1				-
217 Opeon, chocolate and sugar confectionery 218 Futtand vegetable products 228 Animal and polity foods	0.00	322	88*	80.0	16 5 16 5 10	22.27	92 99 *	011		222				\$0 1 . 1				10 et 1		100 I	01173 1		-
229 Pool industries not alsembere specified mainting 230 Sheveing and maining 240 Obseco	8283	2239*	1010	2110S	2°3 ·	4000	51 9 <u>6</u> 6	0.010 1	10 -0 00 00	0 4 m m	~ = = = =	44914	0909		1 00 of 1	1 -1 -1 1			ed 1 ed ed				
IV. Chesicals and allied industries	1,70	1,11	50	72	51	21	**	34							8	10	*		8				-
261 Coke overs and manufactured fuel 262 Mineral oil refining 263 Internating oils and greanes 271 Chemicalia and dyon	1222	1008	12-40	1 -1 4 01	1441-	1110	1 -1 01 1-	1 +10110		1 1 00 10	1101-0	*#*#	1004	1041	1114	1114		1119	1110		1.1.1.4		
272 Pharmaceutical and tollet preparations 273 Explosives and fireworks 234 Phint and FireWorks	3.8	2:2	811	3 ' I	9.5	10.1.4	0 14	~	+1 + 1 +0			*								1.1.4			
275 Vegetable and animal cils, fats, scap and detergents	16	11	10	10	4	0.1	4	03	04			_			4		4				2		
276 Synthetic resins and plastics materials	143	74	et	10	**	-+	10	04	+						•	•							
ere roadenes, geaacare, samesaves, etc.	13	1	9	10	9	*	2	10	64	10	17	11	-	1	,	-						**	
V. Metal manufacture	1,05	55	12	13	55	-	49	46	n	24 2		4 23	1			-		3	1	01			
311 from and steel (general) 312 Steel tubes 313 from castings, etc. 321 Light metals	1-28	0420	N 1 411-	P 4611	- 49-	1110	10 + 10 10	10 1 20 01		01 +4 10 00	01 +4 10 10	41011	101 M	80 I I ef							11-100		
322 Copper, brass and other base metals	**	45	84	2	22	1	2	56										64	**				

9,30     3,34     5,56     3,70     1,66     3,40     2,14     1,26     2,16     1,56     00     5,07     3,86     1,21     55     2     42       4     1     2     2     2     2     2     2     2     5     42	101011	10 10 10 10 10 10 10 10 10 10 10 10 10 1		2017 2017 201	86 24 24 24 24	•	•	10	10	4 = 1 = -	- 1	1 +1	45 1,	11948	60 CI	15	6		1 1	1 1 ef 1 ef 1	1 1 19 1	संसर्ध । श । । १९ सर्छ संसर्ध संग्र	26	6 4 2 6 4 2 1 1 1 1 1 1 1 1 1 1 1 1 1 1 1 1 1 1
3,34     5,56     3,00     1,46     2,16     1,56     2,16     1,56     2,16     1,56     2,16     1,56     2,16     1,26     2,16		1 4 4 8 8 9 4 1 1 4 4 8 8 8 4 1 1 4 4 8 8 8 8 8 1 4 4 8 8 8 8 1 4 4 8 8 1 4 8 8 8 8 8 1 4 8 8 8 8 1 4 8 8 8 8 8 1 4 8 8 8 8 8 8 8 8 8 8 8 8 8 8 8 8 8 8	13 65 57 8	37 50 27 23 5 6 2 5 5 16 2 5 5 5 25 23 24 11 25 23 24 13 26 25 24 24 13 26 25 24 24 14 26 26 24 24 14 26 26 24 24 14 26 26 24 24 14 26 26 24 24 24 14 26 26 27 26 24 24 24 14 26 26 27 26 24 24 14 26 26 24 24 24 14 26 26 24 24 24 14 26 26 24 24 24 14 26 26 26 26 24 14 26 26 26 26 26 26 26 26 24 14 26 26 26 26 26 26 26 26 26 26 26 26 26 2	1,16 1,01 35 66 5 12 10 2 49 79 45 34	1 9 9 -	- 6 6 1	13 94 89 5	6 64 61 3	- 1 -	- · ·	1+1 1+0 2500 1+1	67 1,60 1,15 45 1,	- 3 3 1 1 1 1 1 1 1 1 1 1 1 1 1 1 1 1 1 1	7 8 3 5	20 1,03 34 15	26 22 13 9	*	•	1 1 1 ef 1	1101	लन्छ । छ । । छ लज्ज नन्छ न्छ न्छ हे । न्	30 42 16 26	2 6 4 23 26 30 4 23 2 7 23 2 1 23
5,56     3,70     1,80     3,10     1,16     3,16     1,16     0,1     5,07     3,66     1,21     57     2     53     52	1010 1 1 1217 1 1 1217 1 1	1 4 4 0 1 1 1 1 1 1 1 1 1 1 1 1 1 1 1 1	65 57 8	50 27 25 0 2 5 5 25 24 11 25 24 11 25 24 11 16 15	1,01 35 66 12 10 2 73 45 34	- 6 6	- 6 6	94 89 5	64 61 3	- 1 -	1 1 02 1	1 +1 10 +1 10 ±1	1,60 1,15 45 1,	23 6 5 10 1 1	60 CI	1,03 34 15	22 13 9	*	•		1001	संसर्ध । श । । १९ सर्छ संसर्ध संग्र	42 16 26	6 4 23 00 4 23 0 5 1
3,70 1,66 3,40 2,14 1,26 2,16 1,50 00 5,07 3,66 1,21 57 55 2 53 42 42 42 42 42 44 44 44 44 44 44 44 44	1010 ( ) 1019 ( ) 1019 ( )	10053001	57 8	22 2 2 2 2 2 2 2 2 2 2 2 2 2 2 2 2 2 2	35 66 10 28 45 34	•	•	89 5	10	- 1	B	1+1	1,15 45 1,	N4400	5 D	34 15	13 9	1	•		1 1 10 1	संसर्ध 1.01 1 1.95 स.95	16 26	4 F 50
1,66 3,40 2,14 1,26 2,16 1,56 60 3,07 3,66 1,21 57 55 2 53 42 12 12 12 12 12 12 12 12 12 12 12 12 12	101011	144001		2017 2017 201	86 24 24 24 24	•	•	10	10	•	- 1	1 +1	45 1,	11048	9	15	6	1	1		1 1 19 1	ef ef 00 1 00	26	50 10 et
3,40 2,14 1,26 2,16 1,56 60 3,67 3,86 1,21 57 55 2 53 42 42 42 42 5 5 5 5 5 5 5 5 5 5 5 5 5 5	101011							_					"	93. 	_	_						-		
40 2,14 1,26 2,16 1,56 00 5,07 3,86 1,21 57 55 2 53 42 42 42 42 42 42 42 42 44 44 44 44 44		1.18880	3	22 22 23 2	242		17	8	2	-	g ,	1.04	60	01 H 10 P 17	04	53	13	1	1		1 01 10. 1	11940	12	17 CE
14 1,26 2,16 1,56 00 5,07 3,66 1,21 57 55 2 53 42 12 15 15 2 12 12 12 12 12 12 12 12 12 12 12 12 1																								
2,16 1,56 00 5,07 3,66 1,21 57 55 2 53 42 2 7 7 1 2 1 2 1 1 2 1 1 1 1 1 1 1 1 1 1		110210																						410 4
1,160 00 5,07 3,86 1,21 57 55 2 53 42 2 7 1 2 2 2 2 1 1 1 1 1 1 1 1 1 1 1 1 1		1144001																						101
00         5,07         3,86         1,21         57         55         2         53         42           7         1         7         1         2         2         42         42		194201																						191
5,07 3,86 1,21 57 55 2 53 42 42		101001																						-
3,66 1,21 57 55 2 53 42 7 2 2 2 1 1		#*858"			ਜ		-	-														11040		144
57 55 2 53 42 2 - 1 - 1		8 H Q Q R R R																						E-struct
55 2 53 42 	01-4 8 1	H100000 1	147	4 1 0 4 0	-1 G	1	1	2	+	•	n .		16	1.1.01.1.01	1	13	7	*1	-1	01 1		1 1 72 1 44	•	
2 53 5 53 1 1	Of set 1 ()	1 1 01 10 10 1	**	****	0+++	1	et	12	10	100			61				10	1	-		1 10 1 1	11114	8	1 10 1
23 - 23 -	01-411	110041	-	4-10-0-11	01 H P	1	Ŧ	12	105		-	• •	1			1	4		1		1 10 1 1		3	1.10
ų -			•		1.1.6	•	•	•		•					•	et.	1	•	•	• •		11110	•	
		-4 1 1 -9 01 1	*	9 +1 > 01 M	r- et m		ï	8	04		M7 64	लत्त		1 ( ++++ )	69	+	61	•						1 10 1
н ,		-1 1 -1 -1 -1 -1	*	0-1-4 N N	440				04		r) et	****	9	I Lefet I	ų	10								
				et 119 1 et	19 1 19		,						**		1	1	69						3	1 10 1
		114401																						112.4
-		1 1 4 10 10 1 1					-	15	4													11011		100

Persons born in specified Commonwealth countries and colonial territories: Industry by Sex by Age by Birthplace - continued Table A.3

Industry Po-									and a												
-	PE LIV	All Birthplaces		All Brittsh Caribbean	tish		Jamatos	-	Car	Neat of British Caribbean	ų	P	India		Pakiatan		( exc Union	Africa (excluding Union of S. A.)	-	cyperus	or Malta
	ereona M	Males We	omitedfe	ersons Males	es Pemale	esterace	Males	Ponal cap	ersons 3	Malos Per	miester	reone Mal	00 00	malesferso	ons Males	Fomales	ersona M	Males Per	malenfe	raona Ma	les Pemiles
	10,04	3,09	6, 95	4,68	87 3,8	81 3,19	21	2,68	I,49	36 1	1,13	8	26	30 21	1 21		22	13		1, 37 1,	62 2,75
441 Weatherproof outerwear 442 Men's and boys' tailored outerwear	1,66	88	14	:12		10 26 54	16	385	31	- 21	18.6	41-	11.40	NN	10	•••	1.4	1.97	t et	4 IJ	NIG
women's and girls' tailored outerwear	2,24	63	1,41	55	8	65 62	12	50	25	0	15	13		5 12	2 22		7	5	64	1,07	38
are Overstate and soil states, underwear, etc.	24	3	29	16	1 1	15 11	1	10	5	-	10	2	+	84	1 1	1	+1	•	+1	13	04
etc. Buta, cape and millinery	4,44 15	69	3, 75	2,07	16 1,91	1 1,50 6 1,80	4	1,40	57	61	51 2 2 2	8"					w 1	af 1	10.1	r, 10 N	
450 Pootwear	58	0 23	28	28	53	21 24 16 16	-11-	13	10	0.0	00	01	011			••	+193	v+1 #2		32	10 10
XIII. Bricks, gottery, glass, comout, etc.	1,07	86	21	48	33 1	15 35	23	12	13	10	•	20	17	3 1	11 11	•	9	ø		22	10
461 Bricks, firechay and refrestory goods 462 Dettery 463 Dettery 464 Otemat	1919 1911	1 1 2 14	0 1 - 1 0	n 15 1	er 1 22 1	N 1 8 1	ㅋ (일 )	41201	4161			60 # 60 <del>+</del> 4			1104		1 1 04 1	1 1 20 1		1121	1191
Abreatives and building materials, etc., not elsewhere specified Maber, furmiture, etc.	39	2,59	12	18 11.75 1.64		7 13	7	0 8	5 74	9 E		9	7	8 36 1	1 1	• •	~ 10	· · ·		1	* *
3	1, 45 1, 37 35 26 26	1, 30 23 23 23	*****			이 우 여 여 이 김 양 이 작 인	****	HP3 8 H04	816 816 80 8 4	98 98 98		e tesse	10 00 1 00 00		10 10		र्शनन् । ।	१९ ल ल । ।		5 4 0 0 F	54 70 10 FT
72 Miscellaneous wood and cork manufactures	24	23	-1	14	13	1 10	6	1	*	4	•	62	01		6 6	•	•		,	61	01
XV, Paper, printing and publishing	2,12	1,18	94	96	45 5	51 43	21	22	2	24	29	79	47	32	5 3	2	14	8	ø	1.6	15
481 Paper and board 482 Cardboard boxes, cartons and	23	12	#	11		9 9	10	*	40	00	17	6	10	+	•	•	4	1		03	-1
fibre-board packing cases 483 Manufactures of paper and board	22	: :	12 9	26	-	11 61 67	10 P	0 4	15	eu	51 ·	*	97 st	-1 0		•	ef .		+ +	<del>11</del> 0.	+t 0
466 Frinting, publishing of newspapers and periodicals	37	12	16	2		-		N	1			1	12			w	1.00			1	10
89 Other printing, publishing, bookbinding, engraving, etc.	66	59	36	44		16 16	-	9	26	10	10	2	25	16		-	6	7	60		60
XVI. Other manufacturing industries	2, 81	2,02	79	1,67 1,16		51 1,24	88	36	43	28	15	65	45	20 17	7 16	1		61	1	29	23
Mubber Lifnoleum, leather cloth, etc. Breaktes and brooms	1,19	1,06	N 40	12 10 1	80.	300			to et e	10 +4	ee a .	g · -	81.	-	**		1 11	1 -1		13	20 F
454 TOPP, games and sports equipment 455 Misselianeous stationers' goods	533	12	10.0			una una	4.41-	4 00 94	4 -1 10	1 1 10	dadad	41-10		1 10 01						1974	. 04.04
496 Plastice moulding and fabricating	59	44	15	43	33 1	10 28	23	10	15	10	u0	10	7	10	2 2		1	1	•	-	-1
	40	24	24	35 3	13 2	22 23	9	17	12	2		9	a	1. 0	1 1					0	10

**KVII.** Construction 500 Construction

XVIII. One, electricity and water

601 Gas 602 Electricity 603 Water supply

XIX. Transport and communication

701 Ballwys 702 Road passenger transport 708 Road haulage contracting 704 Sam transport 705 Port and inland water transport

706 Air transport 707 Postal services and telecommutantions 709 Magedianoous transport services and storage

XX. Distributive trades

810 Wholesale distribution 820 Metall distribution 831 Dealing in coal, builders' asterials, grain and agriguitural 832 Dealing in other thustrial materials and machinery

XXI. Insurance, banking and finance

860 Insurance, banking and finance

XXII. Professional and scientific services

19

971 Accountancy services 972 Silucational services 973 Regal services 974 Medical and derial services 975 Filgious organisations 975 Their professional and solentific ervices

XXIII. Miscellaneous services

041 Cinemas, theatres, radio, etc. 052 Sport and other recreations 053 Shorting, hatens, etc. 054 Carching, hatens, etc. 055 Lawndries 055 Lawndries 056 Carching, Job Cyreing, carpet 050 Corr reparter, initiate static 050 Corr reparters, initiate static 050 Santage and filling static 050 Santage and anticure 051 Private domestic sorrice 052 Cher services

XXIV. Public administration and defence

901 Mational government service 906 Local government service

Industry inadequately described

Place of work outside the U.K.

1		•	•••	8		4	**	9	47	* IJ	•	61	10	10	32	100 40	*	85	11130	đu	41400	*	#3 eu	22	
50	29	•	10 i0 et	82	ត្តិបាលចល	40	18	5	1,44	1,01	•	12	11	11	43	93458 8	9	4,60	5, 20 4	64	28 12 14 14	31	10	27	-
60	60	•	95 ID et	8	80000	4	10	11	1,91	1,42	t.	14	22	**	75	80 a 11 a	10	5, 45	3,64 12	*	22 90 10 10 10	36	20g	49	-
	15	•		10	00 1 00 1 I	eu.	64	nu -	17	16	•	-1			1,10	4948.1	*	4		•	1 1 1 4 8	8	10.99	1	64
27	27	•	*171.1	75	80		30	10	4 :	10	64	5	20	8	92	81º080	17	2.6	10 02 E 49.93	**	1 1 1 4 <del>4</del>	31	24	7	
30	30	3	w105 1	85	50 0 V I	8	32	8	3 :	34	N	4	28	22	2,02	23 23 23 24 2,23 25 25 25 25 25 25 25 25 25 25 25 25 25	21	1, 39	(N OV 1 01 00	-1		33	23		-
1	+4		1.41				•	•	10	N 40	1		00	•	26	10481	4	10	छत्ताल ।		1 1 1 1 10	*	* 1	1	
	9	9	***			8	*	*	32	24	•	-1	13	15	32	10 Pr of 4 1	4	89	NH104	•	51115	16	100	8	-
2	2		404	8	10 N I O H	10	*	*	47 o	n 22	•		21	1	85	85° 8 1	10	78	00184	•	10 + + + M	20	17		-
18	10	10	041	15	5-10P-1	-00 -90	13	10	1,24	99	5	13	67	63	2,81	5 31 1,39 1,39	20	2,10	24 4 0 2 4 9 4 9 7 9 4	10	• ' 112	72	16	10	
78	18	19	4~	3,17	82340	40	90	12	2,05	1,0%		15	11	14	2,47	202 202 202 202 202 202 202 202 202 202	51	2,73	80090	-1	39 25 2 2 2 2 2 2 2 3 3 3 4 2 3 3 3 3 3 3 3 3	1,47	1,04	10	12
96	96	29	224	3, 92	1,02 138 48 48	64	33	11	3, 29	2,72	12	28	1,38	1,38	5,28	1, 27 2, 22 2, 22 15	71	4, 83	800.4	40	48 3 24 24 24 24 24	2,19	1,60	20	12
1	4	64	1 10 1	35	5044I	01	4	*	41	8	1	63	11	11	2,28	01 10 01 <b>9</b> -1 1 01 01 01 01 01	4	1,47	0 128 285	9	N 1 N G G	33	12	15	-
1,49	1,43	25	24.	3,79	2,04 99 99 12 99 12 99	4	47	10	1,05	12	, i	31	15	10	78	4 10 4 10 4		1,86	24 · 12 *	0	000000 00000	35	22	8	-
1, 50	1,50	27	11 <sup>40</sup> '	4,15	1208 110 110 110 110	10	22	L	1,46	82	•	*	26	26	3,06	2,67	10	3, 33	2	11	\$*******	22	31.	44	
	93	-																	**						
21				8	80 90 00 1 1 1 80 90 00 1 1 1		60	04	22	00 00 17 17	*1	5	•	10					न म । न हु हु	10			89	31	1
- 19	2,51												1 3		3,05	468880 468880		1,38			N 1 4 0 8	11			
		96	27 <b>*</b> 1	3, 50	8 9 0 I I	9	19	9		22	n		1		41 3,05	२ क न मुद्द न क ल क्षि 2 8 8 9 9 9 9 9 9 9 9 9 9 9 9 9 9 9 9 9	5 2	1, 51 1, 38	n 1933	9	53 19 1 1 1 2 19 1 1 2 1 1 1 1	78 11	18 60	67	
2,54	2,54	37 36	22 + 1 + 4 + 4	4,00 3,50	2,10 28 50 16 10 2 8 6 1 1	5	63 61	8	1,45 93	88	4	43 36	4 1	4 1	3,46 41 3,05	3 2 2 1 13 4 9 3,20 31 2,89 3 1 2,89	•	2,89 1,51 1,38	21-188 21-188	16 6	811118 811 - 18 81 - 18 81 - 18	89 78 11	26 16 63 60	96 67	
4 2,54	4 2,54	3 37 36	-100 1 25 + 1 25 + 1	86 4,00 3,50	2,38 2,10 28 16 25 50 16 12 10 28 6 6 1 6 6 1 6 1 6 1 6 1 6 1 6 1 6 1 6 1	5 55 64	6 63 61	9 8 9	93 1,45 93	22 98 225 24 60 325	1 4 3	12 43 36	14 4 1	14 4 1	5, 33 3, 46 41 3, 05	5,03 5,03 5,03 5,20 5,20 5,20 5,20 5,20 5,20 5,20 5,20	D 44 T	2,85 2,89 1,51 1,38	1,25 76 76 76 70 26 70 26 44	15 16 6	2 1 1 2 2 2 2 2 2 2 2 2 2 2 2 2 2 2 2 2	33 89 76 11	25 26 16 0 63 60	46 98 67	
4,00 4 2,54	4,00 4 2,54	61 3 37 36	2 1 2	7,29 86 4,00 3,50	45 2,36 2,10 28 25 65 5,10 28 2 12 10 26 6 6 12 10 28 6 6 12 10 28 6 6 12 10 28	60 50 60	1,00 6 63 61	9 8 9 6	1,98 93 1,45 93	75 57 60 X2	1 4 3	67 12 43 36	16 14 4 1	16 14 4 1	6, 52 1, 19 5, 33 3, 46 41 3, 05	6         3         3         3         2         2         1           31         17         16         13         5         2         1         3         2         1         1         3         2         1 <td>13 8 5 3 2 2</td> <td>6,22 3,37 2,85 2,89 1,51 1,38</td> <td>34 1,26 0 13 10 3 2 2 2 1 1 1 1 2 2,38 1,13 1,25 09 35 54 14 1,16 40 1,76 70 26 44</td> <td>27 12 15 16 6</td> <td>1,03 4 4 5 6 6 2 3 3 1 1 1 1 1 1 1 2 6 6 2 3 3 3 2 2 2 1 1 1 1 1 1 1 1 1 1 1 1 1</td> <td>1,66 1,33 33 89 76 11</td> <td>72 47 25 26 16 94 96 9 63 60</td> <td>1,42 96 46 98 67</td> <td></td>	13 8 5 3 2 2	6,22 3,37 2,85 2,89 1,51 1,38	34 1,26 0 13 10 3 2 2 2 1 1 1 1 2 2,38 1,13 1,25 09 35 54 14 1,16 40 1,76 70 26 44	27 12 15 16 6	1,03 4 4 5 6 6 2 3 3 1 1 1 1 1 1 1 2 6 6 2 3 3 3 2 2 2 1 1 1 1 1 1 1 1 1 1 1 1 1	1,66 1,33 33 89 76 11	72 47 25 26 16 94 96 9 63 60	1,42 96 46 98 67	
4,04 4,00 4 2,54	4,04 4,00 4 2,54	64 61 3 37 36	54 53 10 10 6 53 11 1 6 5 53 12 1 7 5 55 12 1 7 55 1	8,15 7,29 86 4,00 3,50	4,14 45 7,38 2,10 28 1,49 25 66 2,10 28 19 3 12 10 2 7 1 6 6 -	11 9 2 5 5	1,14 1,06 6 63 61	15 9 6 8 6	2,91 1,98 93 1,45 93 30 1,45 93	1,32 75 57 60 32	4 3 2 4 3	79 67 12 43 36	16 14 4 1	30 16 14 4 1	6, 52 1, 19 5, 33 3, 46 41 3, 05	6         3         3         3         2         2         1           31         17         16         13         5         2         1         3         2         1         1         3         2         1 <td>13 8 5 3 2 2</td> <td>6,22 3,37 2,85 2,89 1,51 1,38</td> <td>1,26 0 13 10 3 2 1 1 1 1 1 1,13 1,25 0 35 54 1,13 1,25 00 35 54 14</td> <td>27 12 15 16 6</td> <td>1,03 4 4 5 6 6 2 3 3 1 1 1 1 1 1 1 2 6 6 2 3 3 3 2 2 2 1 1 1 1 1 1 1 1 1 1 1 1 1</td> <td>1,66 1,33 33 89 76 11</td> <td>72 47 25 26 16 94 96 9 63 60</td> <td>1,42 96 46 98 67</td> <td></td>	13 8 5 3 2 2	6,22 3,37 2,85 2,89 1,51 1,38	1,26 0 13 10 3 2 1 1 1 1 1 1,13 1,25 0 35 54 1,13 1,25 00 35 54 14	27 12 15 16 6	1,03 4 4 5 6 6 2 3 3 1 1 1 1 1 1 1 2 6 6 2 3 3 3 2 2 2 1 1 1 1 1 1 1 1 1 1 1 1 1	1,66 1,33 33 89 76 11	72 47 25 26 16 94 96 9 63 60	1,42 96 46 98 67	
27 4,04 4,00 4 2,54	27 4,04 4,00 4 2,54	14 64 61 3 37 36	· · · · · · · · · · · · · · · · · · ·	1,79 8,15 7,29 86 4,00 3,50	4,09 4,14 40 2,36 2,10 28 1,72 1,46 23 0,6 50 16 50 16 22 12 12 12 12 12 12 12 12 12 12 12 12	29 11 9 2 5 5	22 1,14 1,06 6 63 61	24 15 9 6 8 6	2,91 2,01 1,96 93 1,45 93	1,88 1,32 75 57 60 32	0 4 N 1	28 79 67 12 43 36	1,02 30 16 14 4 1	1,02 30 16 14 4 1	9,82 6,52 1,19 5,33 3,46 41 3,05	1, 31 1, 31 27, 67 14         0 17         3 16         17 16         3 16         17 16         3 16         17 16         3 16         13 16         2 16	34 13 8 5 3 2 1	6,32 6,22 3,37 2,85 2,89 1,51 1,38	34 1,26 0 13 10 3 2 2 2 1 1 1 1 2 2,38 1,13 1,28 09 35 54 14 1,16 40 1,78 70 26 44	22 27 12 15 16 6	15 1,03 98 5 56 53 1 4 4 5 1 1,03 98 5 1 5 6 3 3 1 1 1 1 1 1 1 1 1 1 1 1 1 1 1 1 1	1,22 1,66 1,33 33 89 76 11	93         72         47         26         26         16           29         94         96         0         03         60	80 1,42 96 46 98 67	
5,70 27 4,04 4,00 4 2,54	5,70 27 4,04 4,00 4 2,54	98 14 64 61 3 37 36	22 + + + + + + + + + + + + + + + + + +	12,36 1,79 8,15 7,29 86 4,00 3,50	64         4,69         4,14         45         2,30         7,12         2,40         22         23         2,10         28         26         23         26         26         3,10         28         36	69 29 11 9 2 5 5	2,46 22 1,14 1,06 6 63 61	55 24 15 9 6 8 6	6,20 2,91 2,91 1,98 93 1,45 93	3,24 1,98 1,32 75 57 60 32	12 6 4 3 1 4 3	98 28 79 67 12 43 36	1,37 1,02 30 16 14 4 1	1,37 1,02 30 16 14 4 1	5,33 9,82 6,52 1,19 5,33 3,46 41 3,05	1,01         9         6         3         3         3         3         3         2         2         1           64         1,34         31         17         14         13         3 <t< td=""><td>86 34 13 8 5 3 2 1</td><td>12,35 6,32 6,22 3,37 2,85 2,89 1,51 1,38</td><td>67         36         34         1,26         8         13         10         3           13         2         2         2         2         1</td><td>16 22 27 12 15 16 6</td><td><math display="block"> \begin{array}{cccccccccccccccccccccccccccccccccccc</math></td><td>3,58 1,22 1,66 1,33 33 89 78 11</td><td>2,01 93 72 47 25 26 18 18 1,57 29 94 66 0 63 60</td><td>1,45 80 1,42 96 46 98 67</td><td>23 2 3 3</td></t<>	86 34 13 8 5 3 2 1	12,35 6,32 6,22 3,37 2,85 2,89 1,51 1,38	67         36         34         1,26         8         13         10         3           13         2         2         2         2         1	16 22 27 12 15 16 6	$ \begin{array}{cccccccccccccccccccccccccccccccccccc$	3,58 1,22 1,66 1,33 33 89 78 11	2,01 93 72 47 25 26 18 18 1,57 29 94 66 0 63 60	1,45 80 1,42 96 46 98 67	23 2 3 3

Table A.3 Persons born in specified Commonwealth countries and colonial territories: Industry by Sex by Age by Birthplace - continued

											Aged	15 - 24											
Industry	t tty	All Birthplaces	stea	All	All British Caribbean		Jam	Janaica	R	Nostarfeten	tritian san		India		22	Paktatan		Unden of S.A.)	tea ding f S.A.)		Cyprus or	r Malta	
	Versons	Males F	Penales	Pemales Fersons N	Males Per	milesfer	racena Mal	Males Pena	Iterso	orad Males	Pesal.	entersons	Malea	Penales	erected	Males Pe	malenter	reone Mal	Males Pema	maleafers	rsons Males	ŝ.	mine
GREATER LONDON CONTREATION Total Reconsulcally Active (Aged 15 - 24)	28,04	16,05	11,99		7,00	5,83	6, 42 3					.9		2,76	1,01	4		2,16 1	1 61,	1,03 5	39 3.	26 2	13
Out of Employment (Including slok)	1,60	90	24	1,01	13	22	13	11	30	46 22	12	12 92	13	14	1	-		5		10	24		10
Total in Employment	26,44	15,19	11,25	11,82	6, 53	5, 29	5,87 3	3,14 2,	2,73 5,	5,95 3,39	~	36 6,38	8 3,76	2,62	1,00	76	34	2,09 1	1,00 1	1,00 5,	5,15 3,	3,05 2,	2,10
I. Agriculture, forestry, fishing	1		-	10	-	1	-	,		1		1		1	•		-			r			
001 Agriculture and horitoulture 002 Prestry 003 Prestry	1.011		1											Let 1		1919	• • •						
II. Mining and quarrying	1	'	1	•	•									1		•							
101 Coal mining			'		•	•						,			•	•	•						•
ave avone and state quartying and	•	•		•	•	•								-	-		•						
103 GALK, OLAR, Sand and gravel 203 Other mining and quarrying	t of		3 44	**	••		• •					1.4		1 of	• •	••	• •						
111. Food, drink and tobacco	2	52	36	8	26	27	27				17	9 1:		1		•	•	10	1	+	15	11	+
241 Great milling 212 Bread and flowr confectionery 213 Riscutte	*9r	101	144	et 60 60	-4 -4 01	8 00 10	-1 12 01	-101.1		1 10 10	1.01.01	I et et			1921	199.1		1111		10.1		ari (12 - 1	1 1 -1
214 Bacon curing, meat and fish products 215 Milk products 216 Sugar	320	90 I	Pr +1 00	ᇽᅆᆏ		क्र ल ल					01	Net		1.1.4							(0 vi 1	0 et 1	00 1 1
	90M	10 ee 04	Period	8.69.19	94 X 84	901	≠ 10 N	- 1 -		क्सम		लल ।						श ल ।	+ 1 1	सल ।			
229 Pool industries not elevahere apealited 231 Brewing and mahiing 240 Theman	0-191	10 m m 1	2111	थी ल <del>ा</del> था।	12-1-1-1	44 4 4 4	+ 1 00 1			ल स्टब्द व													+111
IV. Chemicals and allied industries	\$	27	16	24	16	10	11	•		11				9			•		•		64		-
261 Coke overs and manufactured fuel 262 Minutesi oli refining 263 Librioting olis and greases 271 Chemicals and dres	1046	1-1-150	100 100	1 ल ल क	1 +1 +1 84	11100	1 -1 1 11	1 1		11-144	1.1 -1 -1	1 01 1 25	1110	1 +1 1 +1			••••						1.41.1
	15	010	Fre	010	10 1 10	19 1 ed	10 1 54	10 1 11		10 1 10	1.1.19	1011		411									
cfo vegetation and animal oils, fate, book and detergents 276 Synthetic resting and plastics meterials	10 1	n 1	00 1	- 1	ev 1	N 1	10 1	-	04 I	-	-			• •	• •		• •						
277 Polishes, gelatine, adhesives, etc.	-		**	*	n		61	đa					1 1					,			**		*1
V. Metal manufacture	5	16	9	12		27	8		1	+	-	01		64	•		•	1		1	68	01	
311 Iron and steel (general) 312 Steel types 313 Tron castified, etc. 321 Light metals	8110	41110		ल । कस	4 8 10 41	1110		ल । ज ल	1110	1.1.01+4	1101	1114	1.1.0150		****								
322 Copper, brass and other base setais	-	w	20	eu.	1	-	1	н		+		1		•			•	4		*1	01	01	

14 12 2 26 21 5		•••	1 1 1 001 1 1 001 1 1 10 1 1 10	0 1 43 0 1 43 1 1 1	++++++ +++++++++++++++++++++++++++++++	N 69 1	9 1 0 9 1 9 9 1 9			2 - 1 1	1				1 - 12 11			1 - 1 1					· · · · ·	1 1 1 1 1 1 1 1 1 1 1 1 1 1 1 1 1 1 1 1	. 1 3 3	100 vet 1.00 vet 1. vet 1 1. v. 1
2																										
18 16																										
83 33					011.																			1.1.1.1		
17 1,16					_							_									_			1 1 00 000		1 1 1 1 12 at
11																					•					
30 48					4 et et 1																					1001
75 45					19 1 40																			1 1 1 1 1 1 1		+1 1 +1 +1 12 +1
76 47			1 1 +1 for 1 1 + 1 for		0 1 P P		8 16 15 10	1	1	18 1	- 11		4 1	1 1			1+110		22 T		•					120-1
1,23			11491		_		212	5	01	5 19	1		2	1 01			10110		1 23	•	- 2		1011	1 1 00 1 4	-	411-01
2,08 89			410.00		-		24 29 4 -	2 -	•	8				1 1			(0.10-4		12 11				100-41			-1-11 11
2,97	0 10 4	001	* - 580	N -1 B	28 24 24 24 24 24 24 24 24 24 24 24 24 24	253	278	5	64	38	8	04	Ħ	1 10	63 68	1.	-1(4.4)	10	53 53	•	21	* 1	1 10 00 1	1 +110 +14	14	400
	Agriaulturul machinery (axoept tractors) Metal-working machine tools Digineers' small tools and gauges	Industrial engines Textile machinery and accessories Contractors' plant and quarrying	ment	ring not	351 Selentifie, surgical and photographic instruments, etc. 352 Matches and clocks 361 Sherrical mathinery.	apparatus Lo	apparatus Domestic electric appliances Other electrical goods	Shipbuilding and marine engineering	370 Shipbuilding and marine engineering		ring 1 vehicle	and pedal cycle manufacturing Aircraft manufacturing and	repairing Locomotives and railway track	equipment Mailway carriages and wagons and trams	s ferambulators, hand-trucks, etc. Metal goods not elsewhere specified		3. Bolts, ruts, sorews, rivets, etc. M Wire and wire manufactures 50 Cans and metal boxes	efining of lsewhere		fibres	Splinding and doubling of cotton, flax and man made fibres Montres of cotton it new		oute Rope, twine and net Roalery and other knitted goods Lace	0 Carpets Marrow Fabrica Maderup taxtiles Strictle finithing Other Lewitie Arguintes	XI. Leather, leather goods and fur	Leather (tauning and dressing) and follongery Lather goods Pur

Table A.3 Persons born in specified Commonwealth countries and colonial territories: Industry by Sex by Age by Birthplace - continued

											P.C.	Aged 15 t	to 24										1
Industry	( UN	All Birthplaces	BOGB	AL	All British Caribbean	9	31	Jamaica		Reat o	eat of British Caribbean	5	A	India		Pakistan	s	unio	unton of S.A.)	(	Cyprus	10	Malta
	Forsona	Males	Penaled	- 94 - 1	ersons Males	Penaled	Persona P	Males Pe	enaleare	rrsona M	Males Pea	mlenger	recma Mal	Males Fena	maleaferso	ona Males	a Pessaleap	arersona	Males	FenalesP	Freeze	Males 2	Femiles
XII. Clething and footwear	2,96	83	2,13	1,16	26	90	62		M	2	18	36	10	61		1	- 1	~	1	1	1,67	2	1,14
441 Weatherproof outerwear	36	74 82 N	4 2.2	17	al he	10	+100	1 +1	41-	61 m	+110	*1 *7	• •						••	••	19	1.6	64 H3
440 MODWOT B BIN KITLS TALLOTED	23	23	35	19	1	12	10	64	9	6	và	4	us.	64	10	-1	-		+	•	33	12	19
446 December of . infante, wear.	13		13	10	•	40	*		+	4		44	ve		**			**		4	9.		9
446 Nacro capa and millinery	1,42	10 CA	1,24	<b>4</b> <sup>0</sup>		02 et	20	**	- SS	50 4	10.1	10 F	17 +1		10 41					••	30	27	79
2 24	19	41	14	14	63 vit	10	P~ 01	• •	P= 04	P~ 40	61 vi	10.4									12	10	00.04
XIII. Bricks, pottery, glass, cemont,	22	16	9		*	64	n	n	1		1	68	n	I	-							10	64
461 Bricks, firecisy and refractory																							
462 Pottery 463 Glass		1 10	1 10			1 1 -			• • •			11.											
464 Cement 469 Abrasives and building materials.		. *										• •									••		
etc., not elsewhere specified		4	*	80	-	-	1	1		1		1	el.					01	01	1	10	1	10
XIV. Timber, furniture, etc.	99	58	80	39	36	17	20	18	-	19	18	1	10	8	-		4	-	1	•	12	•	
471 Timber 472 Partiture and upholatery 473 Bedding, etc., 678 Shop and office fitting 473 Wissellarmens and and and 479 Wissellarmens and and and	28400	18.00	CO of \$1 1 of	00400	10 to 1 10 10	L et et T et	****	***	1 of 1 1 of	****			10 m m m m m	01-1-1-1							əri 1~ 03 eri əri	11-1 +1 +1	
manufactures	*			*) 60	*1 *		eu e	0J 0	• •	-		• •							• •	• •	• •	• •	•
AT. Paper, printing and publicating	-	0T		-	•	-	- E	-	0	10		21	13					0		n	•	n	•
441 Ruper and Doard 462 Cardboard boxes, cartons and 462 Cardboard boxes, cartons and fibre-board packing cases	- 0	n d	~ 6	-1 (1	*) *1	1 10	80 <del>e</del> f	ea 1	1 11	ef 10		1,10	ea 1						• •			• •	
and putting the provided and the second seco	10	04	10	0.0	•	14	**	•	**	+1	•	+	**	स	*1						+1	*1	•
des Other printing, publishing,	0	4	-					•	•	•		1	04		2	1				64	-1	ef	*
tookhinding, angraving, etc.	53	00	24		74		n		17	-		0	2	*7	*			*1	24	et	-1	**	•
XVI. Other manufacturing industries	22	8	19	11	17	14	20	11	•	11	9	47		9	64	10	4 1			,			68
491 Rubber 492 Linburg, leather cloth, etc. 408 Russhes and because cloth, etc.	17	16	-		10 1	+11	10 1	10 A	••	-1 1	••	स ।				12 1					41	41	• •
	0.00	t ++ NI		1.1.01			1 74 1																
696 Plasties moulding and fabricating 400 Miscallareous manufacturing	11	# '	0		0 .	4 1	• •	*	eu .	•	•	64 6	eu .	+1		-1					64	-	**
Industries	N	n		11	n	0	-	et	•	*	N	N						•	•	•	•	•	•

	XVII. Construction	86	=	16	45	45	-	29	20	•	16	16	1
							52				20	0	1
	500 Censtruction	99	11	69	45	45	•	28	23	•	16	16	•
	XVIII. Gas, electricity and water	12	10	24	3	-	1	1	1	•	-	-	*
	001 dan 002 Electricity 003 Mater supply	60 x2 +1	P= 20 +1	eret 1	DV et 1	00 1 1	t et 1	** * *			लल ।		8-44-8
	XIX. Transport and communication	2,46	1,99	47	1,47	1,26	21	8	47	11	88	2.9	10
	701 Matiways 702 Moad passnger transport 703 Moad Mailage contracting 704 Sea transport 705 Fort and inland water transport	- 20 8 4 00 - 20 8 4 00	23020	1 H & H 1	C 3 4 01 01	85 <sup>000</sup>	00 Pr 64 ( )	820.00	51 m 1 63	97 m of 1 1	\$20 N N I	30 HN 1	40.95 +4 + 1
	706 Air transport 707 Postal services and	18	9	10 I	PA ;	64 . 6		** 3	+ •		-	** 1	
	telecomunications 700 Miscellaneous transport services and storage	38	8 1	0 01	4 "	a 11	12 70	D 4	0 m	N +4	10 et	• •	8 vi
	XX. Distributive tradem	2,22	1,44	78	76	48	28	30	16	14	46	32	14
	810 Wholesale distribution 820 Retail distribution	1,24	35	20	20 20 20 20 20 20 20 20 20 20 20 20 20 2	10	120	14	-10	-10	212	21	10
	831 Leating in Oosi, guilders materials, grain and agricultural supplies (wholessie or retail)	+	n	ed.	1	*1	•	ų	1	•	,	•	
	852 Demiing in other industrial materials and machinery	23	19	10	16	11	3	-	*	04	11		92.
	XXI. Insurance, banking and finance	8	31	35	10	*	9	1	•	1	6	*	-
	860 Insurance, banking and firance	66	32	35	10	4	9	+1		4	a	*	-40
	XXII. Professional and scientific services	3,66	86	2,68	1,72	21	1, 51	88	10	81	83	13	2
-	871 Accountancy services 872 Equational arrices 873 Engal services 874 Modical arrides 874 Modical ard derial services 875 Modical and derial services 875 Other professional and scientific	24 24 25 25 25 25 25 25 25 25 25 25 25 25 25	\$9°51   8	2,24 2,24 3,24 3,24	4 20001 4	N401 I I	4000 gg 4	e(10) 10 gi et 1	-11-101 1	1000000	N 4 N 14 1 4		41481 4
	XXIII. Miscellaneous services	4,40	2, 69	1, 71	1,70	5.6	73	68	43	25	1,02	15	48
	001 Circemas, themirves, radio, etc. 002 Sport and other recreations 003 Detting 004 Cateving, hotels, etc. 005 Laurites 005 Daries toh fractor carnet	20 6 1,60 43	16 6 1,13 17	28 40 H	:: ::::::::::::::::::::::::::::::::::	8 23 · 68 22	11188	10 41 41 10 M	44100	et 1 415 2	94122 94122	44184	01 1 1 1 10 00
	testing, etc. Proving and Proving and Proving and filling stations and Raintresting and mailure and Raintresting and mailure and Raintresting and mailure and Class Service	8 25 2 2 2 2 2 2 2 2 2 2 2 2 2 2 2 2 2 2	9 99 88 89 89 9 9 9 9 9 9 9 9 9 9 9 9 9	10 x 1000	8 8444B	81 10 H I H B	क । । लक्ष में	51 1 1 1 1 1 1 1 1 1 1 1 1 1 1 1 1 1 1	. 2	01 11110	* ******		N L 1 +1 17 00
	XXIV. Public administration and defence	64	33	31	22	13	8	12	7		10	9	4
	901 National government service 906 Local government service	10	15	27	14	914	84	⊕ 4	410	-	04	01 -4	41
	Industry inadequately described	63	39	24	36	25	11	25	18		11	2	*

1 24 4 4

1 4 4 4

1 +1 #1 10

---

1 1 11 101

1 1 10 10

1 1 10 10

5 5 10 H

1 -0

1 0 10

10 01 1 01 1100

0 000101 0 5 HH141 H 0H01H 0 000 0 1

6 04401 0 6 4411 N 0 14504 6 55 6

12 HRH81 0 2 IIIIN I IIIH9 N H0 H I

8 04481 4 5 44161 1 01144 4 00 H 1

@ 1140-1 -1 @ -1111 1 11110 N 01 1 1

-1 1

- 1

en 14

.

.

.

.

.

1

.

,

-

-

Place of work outside the U.K.

g ontil - • • • • • • • • • • • • •

4 10 1 2 2 MANNI 2 8 40104 1 21410 0 PS

2 5 4 411 5 04141 5 0 4 8 90

1 1 1 1 1 1 1 1 1 1 1 1 1 1 1 <del>1</del> e(2)

1 1 01 of of 1 P 1 of 1 of 1 P 14

I I Di etell Pr Latitud I

N 81 I III 9 HIHII 81 H H 43

Persons born in specified Commonwealth countries and colonial territories: Industry by Sex by Age by Hirthplace - continued Table A.3

Agend 25 and over- lamaton         Rest of Bertian         East of Bertian         East of Bertian           Amaton         Rest of Bertian         Martelesan         Martelesan </th <th>Agend 25 and over- algoring         Totals         Inditicuts         Inditicuts         Inditicuts           Jamatea         Newale-Peresonal         Maile of Bertitals         Inditicuts         Inditicuts         Inditicuts         Inditicuts           Jamatea         Newale-Peresonal         Maile of Bertitals         Inditicuts         Inditicuts</th> <th>Jamates         Inertical         Inertical         Inertical         Inertical         Inertical         Inertical         Inertical           Jamates         Inertical         Inertical         Inertical         Inertical         Inertical         Inertical         Inertical         Inertical         Inertical           Jamates         Inertical         Inertical</th> <th>Amount of the first state and other principanian for the first state and other preduction for the first state and other principania</th> <th>Age to and over</th> <th>Allot of the product of the pro</th>	Agend 25 and over- algoring         Totals         Inditicuts         Inditicuts         Inditicuts           Jamatea         Newale-Peresonal         Maile of Bertitals         Inditicuts         Inditicuts         Inditicuts         Inditicuts           Jamatea         Newale-Peresonal         Maile of Bertitals         Inditicuts	Jamates         Inertical         Inertical         Inertical         Inertical         Inertical         Inertical         Inertical           Jamates         Inertical         Inertical         Inertical         Inertical         Inertical         Inertical         Inertical         Inertical         Inertical           Jamates         Inertical	Amount of the first state and other principanian for the first state and other preduction for the first state and other principania	Age to and over	Allot of the product of the pro
March Cr. Bartiani Gartibleman         Tadia         Tadia           Rant Cartibleman         Mailee         Pennaleen/Persona         Mailee         Pennaleen/Persona           770         Gartibleman         Mailee         Pennaleen/Persona         Mailee         9,463         3,604           7,74         13,613         5,113         25,323         18,113         9,413         3,604           7,74         13,011         5,713         275,323         18,113         9,413         3,604           7,74         11         1         1         1         1         1         1         1           7         213,613         5,113         25,323         18,113         9,413         3,60           7         1         1         1         1         1         1         1         1           7         1         1         1         1         1         1         1         1           1         1         1         1         1         1         1         1         1         1           1         1         1         1         1         1         1         1         1         1         1 <tr< td=""><td>Model Coll Bertiani Concretebenani         Tanta and Concretebenani         Tanta and Tanta         Tanta and Tanta           From Concretebenani         Knite Pennitoni Maite Pennitoni Maite Pennitoni Maite Pennitoni Concretebenani         Stata and Stata and S</td><td>Model of bart of Bartials         Tatls         Andel Si and Over           famil of Bartials         Indiction         Indiction         Indiction         Indiction           famil of Bartials         Indiction         Indiction         Indiction         Indiction         Indiction           famil of Bartials         6,12         5,33         26,43         6,13         35,33         35,33         35,33         96         1           2         1         1         1         1         1         2         3,33         96         41         1         2<td>Moto EX3 and Over Trough Multer French Multan Frank         Frank And And And And And And And And And And</td><td>Mage do and over</td><td>Mark 25 and other module of Binitian (Carlibrain)         Table and Carlibrain           Binit of Binitian (Carlibrain)         Table         Shifts an Each of Si, Ai, I)         Colspan="2"&gt;Colspan="2"           Binit of Binitian (Carlibrain)         Table         Shifts an Each of Si, Ai, I)         Colspan="2"&gt;Colspan="2"           Binit of Binitian (Carlibrain)         Table         Shifts an Each of Si, Ai, I)         Colspan="2"           State of Si and si and</td></td></tr<>	Model Coll Bertiani Concretebenani         Tanta and Concretebenani         Tanta and Tanta         Tanta and Tanta           From Concretebenani         Knite Pennitoni Maite Pennitoni Maite Pennitoni Maite Pennitoni Concretebenani         Stata and Stata and S	Model of bart of Bartials         Tatls         Andel Si and Over           famil of Bartials         Indiction         Indiction         Indiction         Indiction           famil of Bartials         Indiction         Indiction         Indiction         Indiction         Indiction           famil of Bartials         6,12         5,33         26,43         6,13         35,33         35,33         35,33         96         1           2         1         1         1         1         1         2         3,33         96         41         1         2 <td>Moto EX3 and Over Trough Multer French Multan Frank         Frank And And And And And And And And And And</td> <td>Mage do and over</td> <td>Mark 25 and other module of Binitian (Carlibrain)         Table and Carlibrain           Binit of Binitian (Carlibrain)         Table         Shifts an Each of Si, Ai, I)         Colspan="2"&gt;Colspan="2"           Binit of Binitian (Carlibrain)         Table         Shifts an Each of Si, Ai, I)         Colspan="2"&gt;Colspan="2"           Binit of Binitian (Carlibrain)         Table         Shifts an Each of Si, Ai, I)         Colspan="2"           State of Si and si and</td>	Moto EX3 and Over Trough Multer French Multan Frank         Frank And	Mage do and over	Mark 25 and other module of Binitian (Carlibrain)         Table and Carlibrain           Binit of Binitian (Carlibrain)         Table         Shifts an Each of Si, Ai, I)         Colspan="2">Colspan="2"           Binit of Binitian (Carlibrain)         Table         Shifts an Each of Si, Ai, I)         Colspan="2">Colspan="2"           Binit of Binitian (Carlibrain)         Table         Shifts an Each of Si, Ai, I)         Colspan="2"           State of Si and si and
25 and dvort     Totta       1000     Totta       1000     28,227     18,480     9,483     3,694       11     1     1     1     1       12     28,227     18,100     9,413     3,694       11     1     1     1     1       12     29,333     18,113     9,211     3,694       11     1     1     1     1       12     1     1     1     1       13     29,333     18,113     9,211     3,694       14     1     1     1     1       15     1     1     1     1       16     1     1     1     1       17     1     1     1     1       18     9     31     9,21     3,53       19     1     1     1     1       11     1     1     1     1       12     1     1     1     1       13     1     1     1     1       18     1     1     1     1       19     1     1     1     1       14     1     1     1        15     1	25 and over         Totita         Paktata           1         Totita         Pankata           23,23,23         18,413         Pennilos/porsonal         Malas           23,23,23         18,413         9,413         3,66         3,90           23,23,23         18,413         9,211         3,63         3,90           1         1         1         -         -         -           1         1         1         -         -         -         -           1         1         1         -         -         -         -         -           1         1         -         1         3,53         3,06         -	Zb and over         Tadita         Tadita         Tadita         Tadita           1         Tadita         Tadita         Tadita         Tadita         Tadita           1         1         1         1         1         1         1           1         1         1         1         1         1         1         1           1         1         1         1         1         1         1         1         1           1         1         1         1         1         2         3,90         47         1           1         1         1         1         1         1         1         1         1         1         1         1           1	23 and over         Texts         Texts         Texts         Texts         Texts           10         25,22         16,62         3,43         3,53         3,53         3,13         Mailes         Ma	25 and over         26 and over	Zb         and         Currate and and another promoted and another promoted and another and another and another another and another and another and another and another ano
And Over         Endia           Todia         Malea         Penal onforences           25,27         18,923         18,923         3,683           25,27         18,913         9,43         3,53           21         1         1         -         -           1         1         1         -         -           1         1         -         -         -           1         1         -         -         -           1         1         -         -         -         -           1         1         -         -         -         -         -           1         1         -         -         -         -         -         -           1         1         - <t< td=""><td>and over- training         Indita           Totila         Takitatan           28,27         18,420         9,445         3,660         3,400         3,600         4,45         3,600         4,45         3,600         4,45         3,600         4,45         3,600         3,400         4,45         3,600         3,400         4,45         3,600         4,45         3,600         4,45         3,600         4,45         3,600         4,45         3,600         4,45         3,600         4,45         3,600         4,45         3,600         4,45         3,600         4,45         3,600         4,45         3,600         4,45         3,600         4,45         4,45         3,600         4,45         3,600         4,45         3,600         4,45         3,600         4,45         3,600         4,45         3,600         4,45</td><td>and over           Todia         Todia           Todia         Todia           Todia         Todia           State         Todia           State         Todia           State         State           State         State           State         State           State         State           State         State           State         State         State           State         State         State           State         State         State           State         State         State           State         State         State           State         State         State           State         State         State           State         State         State           State         State         Sta</td><td>And Over         Taxin         Taxin         Taxin         Taxin           Taxin         Taxin         Taxin         Taxin         Taxin         Taxin           Version         Kalan         Fenalos/forencia         Rakatatan         Taxin         Taxin           Version         Kalan         Fenalos/forencia         Rakatatan         Taxin         Taxin         Taxin           28-27         18-62         9,43         3,68         3,50         48         5,90         40         5,90           28-27         18-12         9,11         3,53         3,00         47         5,39         3,96           28-2         2         1         1         1         1         1         5         3         5         6           28-2         2         3,90         47         5,33         3,96         4         3         6         3         5         6         3         5         6         3         5         6         5</td><td>And Corretain         Takina function         Takina function         Affertain         Affertain           25,23         15,13         7         5,25         3,26         47         5,36         1,43         1,43           25,23         15,13         5,13         3,56         3,56         3,56         1,43         13,13           25,23         15,13         3,13         3,56         3,50         47         5,39         3,46         14,33         13,13           27,33         15,13         9,13         3,50         47         3,39         3,39         13,13         14,13         13,13           1         1         2</td><td>and court         Totals         Faixlatean         Existant         Existant         Existant         Existant         Curreta           25,33         16,133         9,43         3,53         3,100         10         5,14         10         10,100           25,33         16,133         9,43         3,53         3,000         47         5,39         3,46         10,69           27,33         16,133         9,43         3,50         47         5,39         3,46         46         10,49           27,33         16,13         9,43         3,50         47         3,39         3,46         46         10,49           27,33         16,13         9,43         3,50         47         3,39         3,46         47,33         13,496           27,33         16,13         9,13         3,50         47         3,50         47         47         46           27         2         <t< td=""></t<></td></t<>	and over- training         Indita           Totila         Takitatan           28,27         18,420         9,445         3,660         3,400         3,600         4,45         3,600         4,45         3,600         4,45         3,600         4,45         3,600         3,400         4,45         3,600         3,400         4,45         3,600         4,45         3,600         4,45         3,600         4,45         3,600         4,45         3,600         4,45         3,600         4,45         3,600         4,45         3,600         4,45         3,600         4,45         3,600         4,45         3,600         4,45         3,600         4,45         4,45         3,600         4,45         3,600         4,45         3,600         4,45         3,600         4,45         3,600         4,45         3,600         4,45	and over           Todia         Todia           Todia         Todia           Todia         Todia           State         Todia           State         Todia           State         State           State         State           State         State           State         State           State         State           State         State         State           State         State         State           State         State         State           State         State         State           State         State         State           State         State         State           State         State         State           State         State         State           State         State         Sta	And Over         Taxin         Taxin         Taxin         Taxin           Taxin         Taxin         Taxin         Taxin         Taxin         Taxin           Version         Kalan         Fenalos/forencia         Rakatatan         Taxin         Taxin           Version         Kalan         Fenalos/forencia         Rakatatan         Taxin         Taxin         Taxin           28-27         18-62         9,43         3,68         3,50         48         5,90         40         5,90           28-27         18-12         9,11         3,53         3,00         47         5,39         3,96           28-2         2         1         1         1         1         1         5         3         5         6           28-2         2         3,90         47         5,33         3,96         4         3         6         3         5         6         3         5         6         3         5         6         5	And Corretain         Takina function         Takina function         Affertain         Affertain           25,23         15,13         7         5,25         3,26         47         5,36         1,43         1,43           25,23         15,13         5,13         3,56         3,56         3,56         1,43         13,13           25,23         15,13         3,13         3,56         3,50         47         5,39         3,46         14,33         13,13           27,33         15,13         9,13         3,50         47         3,39         3,39         13,13         14,13         13,13           1         1         2	and court         Totals         Faixlatean         Existant         Existant         Existant         Existant         Curreta           25,33         16,133         9,43         3,53         3,100         10         5,14         10         10,100           25,33         16,133         9,43         3,53         3,000         47         5,39         3,46         10,69           27,33         16,133         9,43         3,50         47         5,39         3,46         46         10,49           27,33         16,13         9,43         3,50         47         3,39         3,46         46         10,49           27,33         16,13         9,43         3,50         47         3,39         3,46         47,33         13,496           27,33         16,13         9,13         3,50         47         3,50         47         47         46           27         2 <t< td=""></t<>
Resal         0 <td>Packatatan         Pakkatata           Person long por a condition         Paskatatan           Person long por a condition         Paskatata           9,45         3,68         3,68           9,21         3,68         3,66           1         1         1           1         1         1           1         1         1           1         1         1           1         1         1           1         1         1           1         1         1         1           1         1         1         1         1           1         1         1         1         1         1           1         1         1         1         1         1           1         1         1         1         1         1           1         1         1         1         1         1           1         1         1         1         1         1           1         1         1         1         1         1           2         2         2         2         2         2</td> <td>Finktion         Finktion           Fernilon/Pornom         Makterian           Permilon/Pornom         Matterian           9,45         3,68         3,20         41           9,45         3,68         3,20         41           1         1         1         1         1           1         1         1         1         1           1         1         1         1         1           1         1         1         1         1           1         1         1         1         1         1           1         1         1         1         1         1         1           1         1         1         1         1         1         1         1           1         1         1         1         1         1         1         1           1         1         1         1         1         1         1         1           1         1         1         1         1         1         1         1           1         1         1         1         1         1         1         1         1</td> <td>Attratean         Attratean         Attratean           9,443         3,563         3,200         43         5,963         3,506         47         5,366</td> <td>Finktion         Affricant         Affricant           Prenci colporerotani         Raise         Prenci colf Si. A.I.)         1           9,61         3,561         3,200         61         1,43         1,463         14,           9,81         3,561         3,200         67         3,35         3,906         14         14,43         13,43           9,81         3,861         3,200         67         3,35         3,906         14,43         13,443         13,463         14,43         13,463         14,43         13,453         14,43         13,453         14,43         13,453         14,44         14,44         14,44         14,44         14,44</td> <td>Primultation         Tabilitation         Christian         Christian</td>	Packatatan         Pakkatata           Person long por a condition         Paskatatan           Person long por a condition         Paskatata           9,45         3,68         3,68           9,21         3,68         3,66           1         1         1           1         1         1           1         1         1           1         1         1           1         1         1           1         1         1           1         1         1         1           1         1         1         1         1           1         1         1         1         1         1           1         1         1         1         1         1           1         1         1         1         1         1           1         1         1         1         1         1           1         1         1         1         1         1           1         1         1         1         1         1           2         2         2         2         2         2	Finktion         Finktion           Fernilon/Pornom         Makterian           Permilon/Pornom         Matterian           9,45         3,68         3,20         41           9,45         3,68         3,20         41           1         1         1         1         1           1         1         1         1         1           1         1         1         1         1           1         1         1         1         1           1         1         1         1         1         1           1         1         1         1         1         1         1           1         1         1         1         1         1         1         1           1         1         1         1         1         1         1         1           1         1         1         1         1         1         1         1           1         1         1         1         1         1         1         1           1         1         1         1         1         1         1         1         1	Attratean         Attratean         Attratean           9,443         3,563         3,200         43         5,963         3,506         47         5,366	Finktion         Affricant         Affricant           Prenci colporerotani         Raise         Prenci colf Si. A.I.)         1           9,61         3,561         3,200         61         1,43         1,463         14,           9,81         3,561         3,200         67         3,35         3,906         14         14,43         13,43           9,81         3,861         3,200         67         3,35         3,906         14,43         13,443         13,463         14,43         13,463         14,43         13,453         14,43         13,453         14,43         13,453         14,44         14,44         14,44         14,44         14,44	Primultation         Tabilitation         Christian
80 80 87 1 111 H 1 1 H 8 101 111 100 H 1 9 1110 011 H 1 1 1 11	Paktatan oraona Malea Pe 3,68 3,20 15 3,58 3,20 15 15 3,06 1 1 1 1 1 1 1 1 1 1 1 1 1 1 1 1 1 1 1	Parktasan         Parktasan           9,66         3,20         68           3,53         3,06         47           1         1         1           1         1 <t< td=""><td>Inkineten         Afritae           Inkineten         Afritae           3,68         3,200         48         5,800         41         5,300           3,583         3,006         47         5,300         3,900         43         5,300           1         1         1         2         2         2         2         2           1         1         1         2         5,300         3,900         43         5,300         3,900           1         1         1         1         2</td><td>Faktatatat         Antification         Antification           0erotom         Nation         Penalon/Porenoting         Matterian           3,663         3,200         47         5,300         47         5,300         14,000           3,153         3,000         47         5,300         3,900         1,400         14,           2,533         3,000         47         5,300         3,900         1,490         14,           2         2         2         2         2         2         2         2           2         2         2         3,900         47         5,300         3,900         14,         2           3,900         47         3,300         3,900         47         5,300         3,900         14,           1         1         2         2         2         2         2         2           2         2         2         3,900         47         3,900         14,         1           1         1         1         2         2         2         2         2           2         2         2         2         2         2         2         2         2     <!--</td--><td>Flaktatan         (Afrates above         (Afrates abo</td></td></t<>	Inkineten         Afritae           Inkineten         Afritae           3,68         3,200         48         5,800         41         5,300           3,583         3,006         47         5,300         3,900         43         5,300           1         1         1         2         2         2         2         2           1         1         1         2         5,300         3,900         43         5,300         3,900           1         1         1         1         2	Faktatatat         Antification         Antification           0erotom         Nation         Penalon/Porenoting         Matterian           3,663         3,200         47         5,300         47         5,300         14,000           3,153         3,000         47         5,300         3,900         1,400         14,           2,533         3,000         47         5,300         3,900         1,490         14,           2         2         2         2         2         2         2         2           2         2         2         3,900         47         5,300         3,900         14,         2           3,900         47         3,300         3,900         47         5,300         3,900         14,           1         1         2         2         2         2         2         2           2         2         2         3,900         47         3,900         14,         1           1         1         1         2         2         2         2         2           2         2         2         2         2         2         2         2         2 </td <td>Flaktatan         (Afrates above         (Afrates abo</td>	Flaktatan         (Afrates above         (Afrates abo
		6 1 1 1 1 1 1 1 1 1 1 1 1 1 1 1 1 1 1 1	Africates         Africates           Pennale preventing         Antes           48         5,80         4,31           47         5,39         3,96           47         5,39         3,96           1         12         1           1         12         1           1         12         1           1         12         1           1         12         1           1         12         1           1         12         1           1         12         1           1         12         1           1         12         1           1         12         1           1         12         1           1         12         1           1         12         1           1         12         1           1         12         1           1         12         1           1         1         1           1         1         1           1         1         1           1         1         1           1	Affricating (axellange formula percentating fulleon of S. A.1)         Affricating (axellange formula percentating formula percentating formula percentating formula percentation for shall be per	Affrictant total considirtation         Affrictant total considirtation         Cypper           Pennal europersonal         Mailen of 31, 41, 64         Pennal europersonal         Cypper           47         5, 330         3, 966         4, 311         1, 469         14, 66           47         5, 330         3, 966         1, 431         13, 95         1           7         5, 330         3, 966         1, 43         13, 95         1           7         5, 330         3, 966         1, 43         13, 95         1           7         7         7         7         7         1         1           7         7         7         7         7         1         1         1           7         7         7         7         7         7         1

Vi. Engineering and electrical goods	331 Arrianitural emotimery (except	Tradicity mathine to the second secon		machilery 337 Meshilail handling equipment 338 Office machilary 339 Other machilary	341 Industrial plant and steelwork 342 Ordraroe and small area	343 Other mechanical engineering not elsewhere specified	351 Scientific, surgial and photographic instruments, etc. 352 Matches and Shocks	361 Electrical machinery 362 Ensulated wires and cables 363 Telegraph and telephone apparatus	364 Natio and other electronic apparatus 365 Domestic electric appliances 369 Other electrical goods	VII. Shipbuilding and marine engineering	370 Shipbuilding and marine engineering	WIII. Vehicles	361 Motor vehicle manufacturing	and pedal cycle manufacturing	The Interaction and rativary track	Set Ratiway carriages and wagons and	369 Perambulatora, hand-tracks, etc.	IX. Metal goods not elsewhere specified	391 Tools and implements	osc curtery 393 Bolta, ruta, screws, rivets, etc. 395 Mire and wire manufactures 395 Gam and metal boxe	396 Jewellery, plate and refining of precious metals	399 Metal industries not elsewhere apecified	X. Textiles	411 Production of man made fibres	*ic Spinning and doubling of cotton, flax and man-made fibres	414 Woollen and worsted	415 Jute 418 Nope, twine and net 417 Notlery and other knitted goods	410 Annoe 413 Carpets 413 Narrow fabrics 423 Nade-up textles 423 Phide-up textles 420 Chiner textle finding	XI. Leather, leather goods and fur	431 Lawther (tauning and dressing) and fellmongery 432 Lawther goods 433 Pur
9,67		n 400 i		1 (10 0 0 0 0 0 0 0 0 0 0 0 0 0 0 0 0 0	22	80	gai	242	1,30	11	15	1,70	93	00	58	*	10	1,96	10	55 5 5 1 25 5 5 1	13	1,35	39	1	17		**1	• ㅋㅋ☆ㅋㅋ	48	ыğe
7,22		******		- * 13 * 0	41	2	88	385	1,03	12	12	1,62	87	00	22	*1	<b>∄</b> ∞	1,42	47	10 -	0	1,07	24		17	• •	1.41	1 1 1 10 10	25	2002
2,45		1.10.10.00.0		4401	01	10	20 4 C	100	87 8.5 3.5	1	**		0		*1	•	1	5		1 10 41 10	*	28	15	+	.1	ef 1	119	1 al at 47 1 10	23	80 er
4, 33		1000 er 1		*#5	2-*	48	30	822	233	2	7	75	53		16	•	- 10	1,23	n	1000		88	16			• •	1 +1 10	। नन्छन्य	. 25	20 Kg 4
2,94 1		PE 60 60 ef 4		1202	87	43	00 40 1	593	27	7	7	11	50		91		<b>1</b> 7 ed	88	10	1 49 00 40	04	72	**	,			1 +1 52	1 1 1 10 40	12	47 k0 +4
2 02.1	_	1.0125.1.1	122	1 +(17) +(1	01	w	16	6 N Q	05 52 24 25	•	1	+	10	1	•		1 -1	35	•	1 10 -1 10	01	14	8	1	•		1 1 19	I effected 1.0	' g	1.0.1
2,65 1,		1 50 50 1.1		· '#8:	12	32	2.4	222	23 * IS		17	14	8		12		1 04	89	63	1014	01	65	80				1 =(10)	1 1 1 00 or 1 0	18	*#*
1,69 \$																												1 1 1 1 1 1 1 1 1		מממ
96 1,68																														101 101 101
8 1,25																												1 1 1 ef 1 e		
43																												। संस । । ०		
3,91																														1 10 41
3,03		1 0~ 01 00 1		****	रा <sup>००</sup>	19	35 4	128	81 212 212 212	**	04	61	24	**	8	et	• •	34	-	1 1 -1	- 10	24	6		0.5	• •	8	1 1 1 10 1 1	10	1 जे स
		1.00-0-0			6J I	10		CU 97 10	204	1	1		-	-	1		• •	14	•		-	12	3	+1				1 1 1 101 1 1		
90		1.04 14 1		11410	- 1			1 -1 01	P= +6 PA	1	1	10	10	1	40			-	1			03	n		*1		1			1 10 1
39																														
- 39																														1011
30																														
			•				***	RA 9 +4	04 8 93				•		•	•	• •	64			+	+1	•	•	•	• •	• • • •		-	
65		1 95 44 00	•	1199	81.1	9	41	10 (11 (0	6 I N	64	74	15	-	1	+	1	1 -1	16	•	1 04 wi 01		4				-1	1 ++ 50	1 11911		1 10 10
8		1 10 et et		i ing	01.1	9	+ 1	93 ee -9	0.0	-		14	2	Ŧ	+	-	1 -1	14		1 72 ve 1		7	10			. ,	1 -1 -1	1 11201		1 10 00
•			•			•		4 44 94	wd 8.00	•	•	T	**		•	•	• •	et		1110			•	•		+1.1	1.1.41		-	1.1.4

Persons born in specified Commonwealth countries and colonial territories: Industry by Sex by Age by Birthplace - continued Table A.3

Industry		Transfer T		ALL B.	11110	-	Terre		Reg	of Bri	tab		Trades		Patra P		-	Africa ( excludi	2	-		
APPENDICTY	TIV	All Birthplaces	BORB.	Carl	Caribbean		Jamaloa	ilon.	- Con	Caribbean			India		Fakistan	stan	g	(excluding Union of S. A.)	. v.)	6	dyperus or	Malta
	Feraotta	Males	PessledForsons		Malos Pen	maleaffer	ersons Males	-é-	maledPersons	na Males	Penalo	deracea	Males P	teral e of c	ersona Ma	les Pe	maleafers	rsons Males		Femalesferson	Males	Penale
XII. Clothing and footwear	7,08	2,26	4, 82	3, 52	61 2,	,91 2,	15	43 2,14	4 95	5 18	11	46	24	11	30	20		20 1	12	8 2,70	1,09	1,61
Meatherproof outerwear Men's and boys' failored outerwear	1,30	5 IS	10	e 9	1 22	0.09	19	15 31	10 10	11	10.12	414	61.4	64 H3	11-	115			110	1 44	202	101
omen's and girls' tallored outerwear	1,67	60	1,07	99	13	13	52 1	10 42	1	5 1	11	8	9	94	11	11		0	*	2 76	26	3
444 Cveralls and men's shirts, underwear, atc.	22	10	16	11	-	10	7	1	9 9		9	6.3	1	+1	1	4				- 1	**	
, Anagerie, Aniante wear, age and militrery	3,02	51.4	2,51	1,50	6 M	,45 1,	12	6 1,15 3 1,15	4 37	101	34	12	0.4	0.41	-1	ef. 1		-		5 1,20	32.	88
revest industries not elsewhere specified Poorteer	19	33.5	14	23	121	11	7	41-	6 2 0	110	24	ψī	64 1	41	• •	ņ		+4.92	****	- 203	101	
XIII. Bricks, pottery, glass, cenest, etc.	85	70	15	42	29	13	22	20 12	2 10		1	17	16	**				n		- 15	14	
Brioks, fireelay and refractory goods Ditery Glass	s 15	1010	94 A KD	80 I 19 N	ef 1 0	64 1 15	~	412		110		02 3 50 -	~					1.1.+1	11.0		112	
demonty and building materials, the story of the specified .	31	N 80	1 10	16	10	1 10	12	1 10				a 0	4 14	1 +1	ri ri			1 14				
XIV. Timber, furniture, etc.	2,16	2,01	15	1,36 1	1,28	00	81 7	75 6	6 55	5 53	-	17	11		22	33		+		- 37	36	
Tither Furniture and upbolatery Bedding etc. Shop and office fitting	1,04	8826	(1 10 M) +1	8243	23 4 1 4 1 1 1 1	01 10 1	28~2	22202		1200	etel 1 1	93.2% Cil et	n) at 1	1 10 01 1	1911	1911		(1 minut 1	(Ver et 1	85°3	0101	
ooden oontainers and baskets Lasellaneous wood and oork manufactures	102		100 vi	11	10	ल ल						147 et	04 <del>1</del> 4	-1	- 0	- 0						
XV. Paper, printing and publishing	1,67	1,03	64	73	39	34	1 96	19 17	7 37	7 20	17	99	43	23	*	•	1		9	3 15	12	
nd board rd boxes, cartons and	10	•	0	0	60	9	+				n	2	10	**	•				-1	0	-	
fibre-board packing cases 33 Manufactures of paper and board board elsewhere erectified	25	10	15	61 8	9 M	13	01 ×1	0.0	60 FO			* 10	PD 14									
g, publishing of periodicals	35	8	11	0	. 01	. 10	*					-1	12	-	-	- +1	,				50	
rinting, publishing, nding, engraving, etc.	11	88	22	35	26	7	13 1	10 2	3 20	0 16	*	31	19	12	63	-1	1		5	2	*	
Other manufacturing industries	2,29	1,69	8	1,36	88	37 1,	1,04 7	77 27	7 32	2 22	10	52	39	18	12	12		n	-	1 21	17	
Mubber Ilinoleum, leather cloth, etc. Erushes and brooms	4,02	840	27-92	9.00 9.00	19 m et	410	200	304	-	all with a		214	98 1 11		9''	911		1 +1 1	1-11		011	
ames and sports equipment areous stationers' goods	22		14	11	17 CV	10 17					लल	P= 04		10 M	• •						04 44	
Plastics moulding and fabricating	42	33	0	31	25		*	19 2	3 9	9 6	2	0	9	84	**	-1				-		
Surjuy on interest and the second second second second	-		-									-										

XVII. Construction	5,11	4, 93	181	3,5
500 Construction	5,11	4,03	18	3,5
XVIII. Ons, electricity and water	1,00	88	12	
601 Gas 602 Electricity 603 Mater supply	11 CO	82"	001	\$3
XIX. Transport and communication	11,69	10,37	1,32	6,6
701 Railways 702 Road pasenger transport 703 Read halloge contracting 704 Sea transport 705 Port and inland water transport	828 828 828 84 828 84 84 84 84 84 84 84 84 84 84 84 84 84	4,1 86,1 86,1 1,2 8	800000 800	् भूम भूम
706 Air transport 707 Postal services and	00	8	12	
telecommunicationa 709 Miacellaneous tranaport services and storage	2,34	2,18	16	1,0
	and the second s			

. .

46

49

- -1

24

25

rt et

Pi Pi

12

8 8

74

-+1

1,33

1,34

.

4 2,25 2,22 4 2,25 2,22

3, 55

8 8

801.A		
telecommunications 709 Miscellaneous transport and storage	L. Distributive trades	610 Wholesale distribution
	0	

sale :	tion	Dealing in coal, builders'	tals, grain and agricult	supplies (wholesale or retail)
610	620	831		

032 Dealing in other industrial materials and machinery

XXI. Insurance, banking and finance

860 Insurance, banking and finance

XXII. Professional and scientific services

871 Accountancy services 872 Educational services 873 Engal services 874 Medical and dental services 875 Neilalaus organisations 879 Other professional and scientific Services

## XXIII. Miscellaneous services

Clammar, theatres, radio, etc.
 Scort, and other recreations
 Scort, and other recreations
 Scort, and other recreations
 Adminition
 Desting, etc.
 Pry cleaning, job dysing, carpet
 Neton, regative, distributors, generation, etc.
 Provide and shows
 Separt of boots and shows
 Stive demostic service
 Other services

UNIV. Public administration and defence

901 National government service 906 Local government service

Industry inadequately described

Place of work outside the U.L.

1

-18

8 -

1 08

. .

1 -

. 90

. -

in. -

00

11

11

11 .

33

2 "

5 .

23 . 1

35

11

1,06 -

1,06 28

1,62

8 "

1 40

								64					04			65	19				
8	840 11	69	84101010	*)	16	*	1,16	12 2	•	10	13	11	34	40440	,	3, 63	10 H 100 W	1	812-5	26	11
	64 40 er	75	84000	*	17		1,47	1,00	•	10	18	1.0	80	40004	-	4, 15	2,87 2,87	64	815"5	30	12
		*	e1e11	•	1	4	12	1 22	•		10	10	52		**	22	M I I 60 60	•	11199	10	44
-	at at 1	19	89 · · · ·		23	17	96	12 12	-1	60	14	14	11	12 29 39 39	13	20	10 et 1 (~ 10	-1	88	27	23
01	ef ef f	65	80HII	0	24	+	42	22	et	01	19	19	1, 30	28 4 8 4 8 8 8 8 8 8 8 8 8 8 8 8 8 8 8 8	2.5	98	·	-1	g · · »ş	33	28
1	t set 1	•		1	•		9	we 60	•	•	9	9	17	10101		*	20 ef 1 ef 1	1	11110	**	PV 1
	1014	26	40 et 1 40 et	10	194	+	36	18	•	1	10	10	20	r~ 10 et 4F 1	ч	62	에어 1 월 89		e 1118	15	12
10	P3 or of art	26		1.00	01	4	32	0.52	1	**	16	16	37	P-10 410 1	15	69	100100	-	e 8	17	4 9 9 9
•		22	****	10	10	9	86	20	4	=	43	43	2,36	4 85 1,13 1,13	14	1,62	9.4.4.4.h	10	r 1987	8	41
15	01~ 1	2,78	74 85 6 5 6 5 6 5 6 5 6 5 6 5 6 5 6 5 6 5 6	27	78	27	1,54	239	10	10	57	57	2,10	28188	41	2,31	0 = 0 0 0	+	88 5 1 5 1 5 1 4 5 1 5 1 5 1 5 1 5 1 5 1 5	1, 37	80 40
24	33'	3,35	30 50 30 50 30 50	56	88	33	2, 53	1,35	10	53	1,00	1,00	4,46	1, 20 1, 20 2, 93 2, 23	55	3, 93	800986		35 25 25 25 25 25 25 25 25 25 25 25 25 25	1, 93	1,38
	1.41.1	26		14	*	n	27	9 G	,	04	9	6	* 58	48484	1	80	n1132	*1	00 1 with 01	18	30
			200 0 1 1 0 0 0 1 1							23	11	11		109.84							
			न इ.स.						,	52	17	17		1,96 1,96 1,96							
			23411							40	63	69		2, 14 1							
35	15 m 1	°,03	1, 03 6.5 8 8 8 8 4		55	17	11	51 XI	61	22	1	1		44 I 18 H							
			2°28						10	36	•	10		20 40 a							
			12 2 2 2 4 4 4 1							10	00			818.2°							
3	19	6,00	3,45 1,12 1,27 5 1,27 5 5		56		1, 50	PI 15		2	12		6	48920		2,4	A FØ	1	F	1,20	46
61	83 GP 1	6,68	3, 62 1, 28 1, 28 1, 58 1, 58	6	1,03	10	2,15	52 97	11)	63	20	8	4,80	4, 40 00 A	6	4, 52	23 	27	80058	1,44	32
12	10.10	1,32	SPERF 4	12	16	15	2,13	43	ι0	10	67	67	7,14	1,17 5,43 5,43	20	4,61	26 2 1,966 71	17	12 42 1,14	16	88
88	32"	10,37	1,22	53	2,18	44	4,76	2,41	•	19	1,06	3,06	4,35	57 24,26 1,96	63	9, 66	51 4, 38 40	13	1,36 56 1,99 1,99	3,25	1,83
1.00	#1 K 10	69	5, 29 1, 55 1, 55	90	2,34	23	6,89	£,90 3,88	14	87	1,73	1,73	11,49	1,91 7,41 7,24	63	14,27	77 9 6,06 1,11	30	1,40 16 60 5,15	4,16	2,49
		-							-		-		-		_		10.20	_			1 1 1 1 1 1 1 1 1 1 1 1 1 1 1 1 1 1 1

Persons born in specified Commonwealth countries and colonial territories: Industry by Sex by Age by Birthplace - continued Table A.3

			T			-					Aged 15	and over	6	-			-						
Industry	All B	All Birthplaces	603	A11 Car	All British Caribbean		Jamios	tos	Roa	Roat of British Caribbean	1tish		India		Paklatan	atan	8	(excluding Union of 3.A.)	K.)	Cyprus	an o	Malta	
	Forsona	Maloa	FemalesPersons Males	rractia N	Se	maloaffer	races Males	loa Pemalo	LeaPersons	na Malea	Formilo	afferaces	Males P	tema 1 e a Pe	raona Na	Males Pena	malespersons	ona Males	Femileal	ersona	Males P	enales	
RIMAINDER OF CONTRIANTIONS																							
Total Ressonateally Active (Aged 15 and over) Out of Employment (including sick)	41,85 2,66	32, 94	8, 91	20,02 1	14,35 3	5, 67 14	14,85 10,	10,52 4, 01	33 5,1	17 3, 83	1,34	11,52	9,32	2,20	6,89	6, 82	7 1,	99 1, 37 22 1, 91	20	1,43	1,08	35	
Total in Employment	39,19	30,82	8,37			5, 24 13		'n		87 3,62	2 1,25	5 11,13		2,12		6,34			8 29	1,31	96	35	
I. Agriculture, forestry, fishing	*	3	1	1	1		1	1					64	1							•	'	
001 Agriculture and horticulture	4	10	-	-1 1	-		-1	-				10	ee 1	-							•		
005 Fishing	• •	• •	• •	• •									•••	• •						••	• •	• •	
	*	*	•	64	64		**	69					-13	•				1		•	'	'	
101 Coal mining 102 Store and slate quarrying and		F .		e0	60		eu	es.				-		•	•			-			•	1	
103 Chalk, clay, sard and gravel	-	-		•		1		,				-	-1		1			•		*	•	•	
109 Other mining and quarrying	•••	• •		••									• •	• •	••					•••	• •		
III. Food, drink and tobacco	98	57	33	8	31	21	4	2	19 1	10 1		23	14	*	•	0		C4		1	1	•	
211 Great milling 212 Bread and flour confectionery 213 Bloutts	P- 40 00	10 M	8+ 04 10	4 10 +1	eu 10 1	PF C4 1/3	40.41	e+ 10 +	00 PO et			1 10 -4	110 -	1011	+101 1	** 64 8							
	-01	00-100-1	10 10 1	641	***** *	10.01	10-00 4	-1-1-1	40 ert 1	1 00 1	1-11	1 40 1	1.4.1	1 -1 1						• • • •	• • • •		
cir coords, encourate min sugar 218 Fruit and vegetable products 219 Animal and poultry foods	*0.4	0.10-1	10101	661	0001	401	6010-1	-1 - 1				60 ef ef	* 1 -1	of of 1									
229 Pool Industries not cleawhere specified industries 231 Newing and maliing 240 Tobseo	00 LD 00 49	61 19 11 10 19 10 1	1 00 1 93	** #** *	00 (M DI 1	10111			1				1411			10111		1411					
IV. Chemicals and allied industries	2.6	83	14	88	15	00	31	27	4 2	28 24			19	9	•				1		3		
261 Coke overs and marufactured fuel 262 Mineral oil refining 265 Lubricating oils and greases 274 Chemicals and dyce	100418	100412	11199	••••%	1415	1114	1119	1-1-2	1 1 1 14	231 1 1		1 4 4 2		1110				1110		111.0	111-4		
	1.01	880	49 H3 44	19.41-	1011-	N2 02 8	<del></del>	¥ 04 %	*****		1 1	93 63 e4	Dia wet wet	wit and the				et 1 et		1.1.4	1.1.4		
and regressive and animat oils, rate, soap and detergents 276 Synthetic resins and plastics	:	0	*)	*	44	N	64	**		N		10	03	Ŧ	01	04		eu ou		•	•	•	
materials 277 Polishes, gelatine, adhesives. etc.	10 1	10 1		e1 1	04 1		eu 1						• •	• •	• •				• •	el I	** *	• •	
V. Metal manufacture	5,23	4,86	37	2,69	2,35	34	2,49 2,	2,17	32 2	20 18		2 1,38	1,35		1,10 1	1,10	,	C1		*	*	•	
311 Iron and steel (genoral) 313 Iron cating, etc. 313 Ingu setals 322 Ingust setals	76 99 1,85	74 95 2,72 24	0.455 A	8283	88 28 28 28 28 28 28 28 28 28 28 28 28 2	21 <b>4</b> 11 17	8282				000-900		255 JP	8 8 60 ml	114°	1955 <sup>6</sup>				1.01.41.1	8 00 vel 8		
setal s	1,35	1, 22	14	72	20	34	99	12	13	9		1 14	24		47	13		-	•	-	-	•	

3, 50 3	여왕노하십	40.00	88	64	10-1	0.81	913	14	14	2,10 1	1,40 1	51	10	+	10	3,16	93	1997	4	2,36	4,26	**	57	2,67		 14	10	14	r & 4
3,10	441 441 100 100 100 100 100 100 100 100		120	8	41	10	5 0 P	14	14	1,86	1,30	2	01	4	@ N	2,20	01	627	-	1,71	3,74	-	2	2,67	00 J P)	 14 12	10	2	404
40 1	। १२ ना । ना	1 1 410	0 00 44	20	-1	० ल ल	10 10	1	1	24 1	10	22	+	•	+1 1	96	et i	SNN	10	65 1	32 1	•	18	8.0		 110		•	10.47.1
1,81 1,	110-49-01-00	1 - 1 - 1	101	43		300	105		6	1,14	-	37	-	*1	40	2,02 1,	61	12:20		1,58 1,	1,23		52	8 69		 10	10		441
1,48	10740	1.4.15		12		89.98			9	93	19	25	1	-1	10.01	, 23				1,02	84	04	12			10 1 02		+	12 ert 1
33 1,2	1.04 +1 1															1,				÷,				11.50		1.1.1		*	+1 92 1
20 91	10410									9 70						1,		10.00											
1 29	10010											20 11										-						4	
19	1011000																												
21	1011-10																												
*		111.	***	-		111	Let I			64	et	-1				13		1.02.44.1	+1	0	32		7	10.05		1.1.4		-	
1,13		-4 05 10 0	•= •	12	*1.5	N 10 4	10 4 10	5	10	36	24	0	1	*7	92.1	63	**	1210-1	-1	46	1,04	-	18	010	- 1 10	 10 I 10	-193	10	<b>20 00 1</b>
1,00	4004N																					-	16	58	-	 10 I et	*193	PI	त्तन ।
13	1.1.1.4	1.1.41				* +1 +1	ee 1 19	•	•	1	-1	•		•		14		1 10 41 41	et	-		•	01	1110		 1 1 00		•	67 ef 1
4	8 00 8 8 44	1 -1 1 P	- 12 1	2			er 40 K)			52	42	8		•	en 1	46		******		8	1,89 1	•	11	1,55 1			0.00		
42	102114	1+110	- 19 1	4	+ +		-1-19 13			88	42	8			eo 1	46		****	ĩ	30	.88		10	* 255 ×		011	1010		
																					1		Ŧ			 			
15																													
**																													111
	14141																												11.0
1																													

Persons born in specified Commonwealth countries and colonial territories: Industry by Sex by Age by Birthplace - continued Table A.3

The formation of				1								-										I
Matrix         Matrix<	Industry	I IIV	Mrthpla	cea	All Br Caribi	tetan		Jamale		Reat o	of Britle	4	A	d1a		Pakista		A (ex	frica cluding n of 3.A	(.	cyprus	
Contraction         P <th< th=""><th></th><th></th><th>Males P</th><th>onaloaP</th><th>traoma Mal</th><th>P.C.</th><th>era</th><th>ca Males</th><th>2</th><th>ersons</th><th>Å</th><th>malouPe</th><th></th><th></th><th>Leafers</th><th></th><th>å.</th><th></th><th>Males P</th><th>emaled</th><th></th><th>Los Po-</th></th<>			Males P	onaloaP	traoma Mal	P.C.	era	ca Males	2	ersons	Å	malouPe			Leafers		å.		Males P	emaled		Los Po-
Manual function         1 <th1< th="">         1         1</th1<>	XII. Clothing and footwear	79	19	60	8		1988				-0	15	16		10				•		-	
Marken with first first with fir	11 Meatherproof outerwear 22 Men's and boys' tailored outerwear	17	62 II	15	12						1.4	61.01	177 102		04 49	1 10	11		• •	• •	10.1	• •
With Mark and the state of the sta	45 Momen's and girls' tailored			-														1				
The sector interface and the sector inte	444 Overalls and men's shirts,			2 .						•												
Were were the state of the state o		-		+														•				•
The function of the func	etc. Bars, caps and millinery	# '		1 10	• •		4.1		11		11	-	01		N 1	11		1.1	• •	• •	- 1	
Weak, free, free, is         0	0 Dreas industries not elsewhere specified 0 Sociweer	-140	e410	1.01	1.01	1.41	Let	1.4	14		1 +1		-110	-194	1.41				•••			• •
Matrix frame for the form         1 <td>. Bricks, pottery, glass, cement, etc.</td> <td>2</td> <td>68</td> <td>61</td> <td>38</td> <td>31</td> <td></td> <td></td> <td>8</td> <td>6</td> <td>6</td> <td>•</td> <td>13</td> <td>12</td> <td></td> <td></td> <td></td> <td>9</td> <td>v</td> <td>•</td> <td>1</td> <td>1</td>	. Bricks, pottery, glass, cement, etc.	2	68	61	38	31			8	6	6	•	13	12				9	v	•	1	1
Operations         Operati		5×8	5°8		P-+101	P +1 51					40 1 01 1		Pr et 40	0 -1 - 1			NIG	85 1 64 1	P2 1 04 1			
Inder         Interverted and the second and the		19	18	-	15	14		13 1	+		01	•	Ŧ	1		+	-	*	r	•	*	-
Titles and unbilatery     Titles     Total     Tot	Timber, furniture, etc.	26	8	9	16	14		14 1	-		1	1		-	-			-	1	**		
Manthe entropy         1         2 <th2< th="">         2         2         &lt;</th2<>	1 Timber 2 Purniture and upholetery 3 Sedifice, etc. 2 Nop and office fitting 8 Nobels containers and Amsters Missels neares near and and and and	®귀하여러	P.B. I et et	400011	00111	011140	10111	***				14111	04 04 <del>e1 e1</del> e1	400 1 4 4				ef 1 60 1 1		1 1 80 1 1		
Apper, printing and publiching         d2         27         16         11         11         2         2         1         11         2         1         1         2         1         1         2         1         1         2         1         1         2         1         1         2         1         1         2 <th2< th="">         2         2</th2<>	marufactures more man ours	61	64		61	0			- 2		1	1							•	•		•
3         3         4         1         4         1         4         1         4         1         4         1         4         1         4         1         4         1         4         4         1	Paper, printing and publishing	42	27	15	18	-	12			2	+	•	18	14	+	-	1	**	11	•	**	64
Nonstantantes of paper and band boundamentes of paper and band boundamentes of paper and band         0         1 <th1< th="">         1         <th1< th=""></th1<></th1<>	I Paper and board 2 Cardboard boxes, cartons and fibre-toard packing cases	10	10 10	1 1	*1 @		1 1	1 10	1 4	** **	-	1 10	ल ल	** **		1 -1		• •	• •	• •		•• •
$ \begin{array}{llllllllllllllllllllllllllllllllllll$	Nanufactures of paper and board not elsewhere specified	8	10	93	61	1	-	20	1 1		1		9	7	-						•	•
	5 Printing, publiching of newspapers and periodicals 3 Other extention, sublications	61	19	•	+	Ŧ				-1	-	•	-	-			:			•	•	
Othere maintacturing industries $1_{1}$ , 23 $1_{1}$ , 02         21         91         73         16         11         24         19         5         17         15         2         7         6         1         7         6           Othere maintacturing industries $1_{1}$ , 01 $01$ $34$ $70$ $66$ $11$ $24$ $12$ $2$ $1$ $1$ $ 7$ $6$ Imblew $1_{1}$ , 01 $01$ $34$ $70$ $20$ $12$ $11$ $1$ $12$ $12$ $12$ $12$ $12$ $12$ $12$ $12$ $12$	bookhinding, engraving, etc.	13	14	-	9						80	1		2	61	+1			40	1	-1	-1
Muber         1,01         07         14         70         65         13 <t< td=""><td>Other manufacturing industries</td><td>1,23</td><td>1,02</td><td>21</td><td>16</td><td>-</td><td>22</td><td></td><td></td><td></td><td>19</td><td>15</td><td>17</td><td>15</td><td>-</td><td>1</td><td></td><td>T</td><td>T</td><td>•</td><td>2</td><td>9</td></t<>	Other manufacturing industries	1,23	1,02	21	16	-	22				19	15	17	15	-	1		T	T	•	2	9
Micielfaneous stationers'good		1,01	1 et et et	4110	78		-				2111	9110	3141	2141		****	****					
Plastic monding and fabricating     15     11     1     1     2     3     1     2     3     1     2     2     1     1     -     1     1     -     1     1     -     1     1     -     -     1     1     1     -     1     1     1     -     1							1				1	1	1				-	1		•	•	
		15 51	# **	4 1			1 1			10 11	10 1	1 1	-		64 I	-	-		ef 1		• ••	1 4

XVII. Construction	500 Construction	XVIII. Gas, electricity and water	601 Oba 602 Electricity 603 Mater europy	XIX. Transport and communication	Tot Ballways Tot Beast passenger transport Tot Beast healpage contracting Tot Sea transport	****		709 Miscellaneous transport services and storage	XX. Distributive trades	810 Wholessle distribution 800 Netail distribution		832 Dealing in other industrial materials and machinery	XXI. Insurance, basking and finance	860 Insurance, backing and finance	XXII. Professional and scientific services	871 Accountancy services 872 Alcountancy services 873 Magal services 874 Melgicas and fortal services 875 Offer and accental services 875 Offer professional and scientific accentance	XXIII. Miscellancous services	081 (linemade, thostres, mailo, etc. 082 Sport and other recreations 083 Netting 086 Satering, hotein, etc.		007 Motor repairers, distributors, garages and filling stations 008 Nepair of boots and shows 004 Aridressing and manicure 004 Private domesits service 009 Other service	XXIV. Public administration and defence	901 Mational government arrvice 905 Local government service	Industry inadequately described	Place of work outside the U.K.
1,18	1,10	25		4, 54	1,01 1,552 1,41 1,41		0 61	8	1,87	1,34	*	12	19	10	3,79	900 900 90 90 90 90 90 90 90 90 90 90 90	1,80	F 8 8 8 4	*	응서입으려	8	22	1,10	×
1.16	1,16	25	88*	4, 32	1,13 1,13 1,13 1,13 1,13 1,13 1,13 1,13		11 0	E	1,38	226	**	10	11	11	1,19	08450 A	1,20	0001 <u>3</u> 0	10	8-10-19	41	222	96	
2	24			33	100410	20	1 01	+1	49	41	64	84		0	2, 60	नहानहान । हो	8	00 I vi 80 ei	-1	10 1 10 F 0	6	10 41	14	1
76	26	14		1,93	52°07			.04	39	n 12	10	8	11	04	1,76	1, 63 1, 63	69	n4 (20		8 1 H M M	7	40	49	
																40128 I								
				-											3	10101						_		
				-																				
																400 1000 1								
																14181 1								
																14101 1								
																101181 1								
8	22		1411	1, 61	32°55-			14	96	22	•	2	14	14	1,27	10 10 10 10 10 10 10 10 10 10 10 10 10 1	38	01 01 of 01 of	84	1 1 44 M 1	32	14	20	•
12	31	10	1.01	1,54	818 <b>4 8</b> 2			74	99	25	•	*1	-	-	99	8194 <b>6</b> 4 4	18		1	01140	24	115	19	
	2			7	119-41-101	1	-	•	30	26	,	61	7	2	19	10481	20	OF I of Party	-	41499	8	911	1	
																w11199.01 1								
																11141 1								
																01014101								
																1011011								
																101011								
n	10	•		•	ממרמו		•	i	*	60	•		•		. **		32	11421	•	er 140 1 ef	+	00 OJ		•
		•				13	-	**		1 -1		'			0	141001 1	*	11141		+ 1 10 1 1	*	• •	1	

Persons born in specified Commonwealth countries and colonial territories: Industry by Sex by Age by Birthplace - continued Table A.3

$T_{11}$ All Birthplaces         All Birthplaces<												Aged 15	- 24										
$ \  \  \  \  \  \  \  \  \  \ \ \ \ \ $	Industry	LTW	Birthpi	acea	All	Britist Ibbean		Jamal	tea	Beat	of Brit.	qu	H	india		Pakte	tan	B	Africa (excludition of 5	ng (	Cypres	or	Itea
Interface         Interface <t< th=""><th></th><th>Ferace</th><th>-</th><th>Penalos</th><th></th><th>Males Per</th><th>tales Per</th><th>-</th><th>R</th><th>Fersona</th><th>Malos</th><th></th><th></th><th>Males Po</th><th>2</th><th>ano</th><th>E.</th><th>Ferac</th><th></th><th>Pesal</th><th>Fersons</th><th></th><th>- Comp</th></t<>		Ferace	-	Penalos		Males Per	tales Per	-	R	Fersona	Malos			Males Po	2	ano	E.	Ferac		Pesal	Fersons		- Comp
The function of the func	REMAINDER OF CONUMENTIONS		-												1								
100         4.10         2.10         4.10         1.10 <th1< td=""><td>al Sconomically Active (Aged 15 - 24) t of Employment (including sick) ;</td><td>7,61</td><td></td><td></td><td>4,09</td><td></td><td></td><td>24</td><td></td><td>1,12</td><td>81</td><td>16 1</td><td>2,12</td><td>1,50</td><td>3 %</td><td>65 0</td><td>3 0</td><td></td><td>10</td><td>32</td><td>2 -</td><td>21</td><td>-</td></th1<>	al Sconomically Active (Aged 15 - 24) t of Employment (including sick) ;	7,61			4,09			24		1,12	81	16 1	2,12	1,50	3 %	65 0	3 0		10	32	2 -	21	-
Utilization         Image: second	al in Employment	7,00		- 14	3,68						75	8	2,01	1,50	10	60	20	1 41		10	30	18	12
Intertainte         Interainte         Intertainte         Intertainte         Intertainte         Interainte         Interain	griculture, forestry, fishing				•		•				•	•	•	1	•					•			
Method         1         2 <td>A Agriculture and horticulture</td> <td></td> <td></td> <td></td> <td>• •</td> <td></td> <td></td> <td></td> <td></td> <td>• •</td> <td></td> <td>• •</td> <td>• •</td> <td></td> <td></td> <td></td> <td></td> <td></td> <td></td> <td>• •</td> <td>• •</td> <td>• •</td> <td></td>	A Agriculture and horticulture				• •					• •		• •	• •							• •	• •	• •	
(4)         (4) <td>Servery Street</td> <td></td> <td></td> <td></td> <td></td> <td></td> <td>• •</td> <td></td> <td></td> <td></td> <td>••</td> <td></td> <td></td> <td>-</td> <td></td> <td></td> <td></td> <td></td> <td></td> <td></td> <td></td> <td></td> <td></td>	Servery Street						• •				••			-									
entanting and and any	Mining and quarrying						•	,		•	•	•	8		•	,			*	•		,	
or dual formation         1 <th1< th="">         1         1</th1<>	21 Coal mining	64			•		•	,					20	•		,					•		
In the Expension         Index of the former	AL STODE AND BLACE QUARTYLING AND			•		•	•				•		1	-1						•	•		
International and control         [2]         (2) <td>extraction end and gravel</td> <td></td> <td></td> <td></td> <td>• •</td> <td></td> <td></td> <td></td> <td></td> <td></td> <td>• •</td> <td>• •</td> <td>• •</td> <td>• •</td> <td></td> <td></td> <td></td> <td></td> <td></td> <td></td> <td></td> <td></td> <td></td>	extraction end and gravel				• •						• •	• •	• •	• •									
entitie         entitie <t< td=""><td>. Food, drink and tobacco</td><td>12</td><td></td><td></td><td></td><td>*</td><td>*</td><td>5</td><td></td><td></td><td>64</td><td></td><td>*</td><td>-</td><td>61</td><td></td><td></td><td></td><td></td><td>•</td><td></td><td>•</td><td></td></t<>	. Food, drink and tobacco	12				*	*	5			64		*	-	61					•		•	
the contract of the cont	11 Grain milling			10			10				• •		1 -								• •		
International and the stand of the					••								••	••									
the and lenger <ol> <li>and lenger             <ol> <li>and lenger             <ol> <li>and lenger</li></ol></li></ol></li></ol>						-					• •		• •	• •							• •		
International         1 <th1< th="">         1         1         <!--</td--><td>6 Sugar 7 Cocos, chocolate and mean</td><td></td><td></td><td></td><td></td><td></td><td>•</td><td></td><td></td><td></td><td>•</td><td>•</td><td>•</td><td>•</td><td></td><td></td><td></td><td></td><td></td><td></td><td>•</td><td></td><td></td></th1<>	6 Sugar 7 Cocos, chocolate and mean						•				•	•	•	•							•		
Instruction         - <th< td=""><td>confectionary 8 Fruit and vegetable products</td><td></td><td></td><td></td><td>1 -1</td><td></td><td>1.4</td><td>1 -1</td><td></td><td></td><td>• •</td><td>• •</td><td>-1 1</td><td>-1</td><td>• •</td><td></td><td></td><td></td><td></td><td></td><td></td><td></td><td></td></th<>	confectionary 8 Fruit and vegetable products				1 -1		1.4	1 -1			• •	• •	-1 1	-1	• •								
Itting         1 <td>9 Animal and positry foods 9 Pood industries not elsewhere</td> <td></td> <td></td> <td></td> <td>~</td> <td></td> <td>•</td> <td></td> <td></td> <td></td> <td></td> <td></td> <td>•</td> <td></td> <td></td> <td></td> <td></td> <td></td> <td></td> <td></td> <td></td> <td>*</td> <td></td>	9 Animal and positry foods 9 Pood industries not elsewhere				~		•						•									*	
Itel 1 belower         2 <th2< th="">         2         2         &lt;</th2<>	specified maiting					-110	1 -1	1 04				1.41		• •						**		**	
Ited industrias         10         11         0         2         4         1         0         1         1         1         1	9 Other drink industries 0 Tobacco				• •								1 01	• •	1 04							• •	
manufacturation         1         2 <th2< th="">         2         <th2< th="">         &lt;</th2<></th2<>	Chemicals and allied industries	10		15	11	6	11				+		-	1	5	1	1	-		1	•	•	
	1 Coke overs and manufactured fuel									•••											• •	11	
	Charten out returns Charten outs and greases	10			115	11-		1 10			1.4			• •		1 +1	1 44			4.4		• •	
$ \begin{array}{cccccccccccccccccccccccccccccccccccc$	2 Pharmaceutical and toilet preparations	-					1.			•	•	•	-1-	•									
Attivition antimation and plantica         2         1 <th1< th=""> <th1< th="">         1         &lt;</th1<></th1<>	5 Explosives and fireworks 4 Faint and printing ink				4 04	1 04		4 64				• •								•		• •	
m and plantical       1	5 Vegetable and animal oils, fats, soap and detargents			1	4		1				•	**	1		•				•	•	•	•	
1110e, allocatives,       -	o ognanette resime and pasetion	•					1							•						•	•		
70       39       11       44       33       11       42       32       10       2       1       18       18       7 <t< td=""><td>' Pullanes, geintine, adhesives, etc.</td><td></td><td>•</td><td></td><td></td><td></td><td>•</td><td></td><td></td><td>•</td><td>•</td><td>•</td><td>•</td><td>•</td><td>•</td><td></td><td></td><td></td><td></td><td>'</td><td>i</td><td></td><td></td></t<>	' Pullanes, geintine, adhesives, etc.		•				•			•	•	•	•	•	•					'	i		
Tron and steel (general)     6     5     1     4     3;     1     4     3;     1     4     3;     1     4     3;     1     4     3;     1     4     3;     1     4     3;     1 <th1< th="">     1     <th1< th=""> <th1< th="">     1</th1<></th1<></th1<>	etal manufacture	70			44	33	11	42		1	1	1	18	18	•		2			•	1	1	
Light setals 2 2 1 1	1 Iron and steel (general) 2 Steel tubes 3 Iron castings, etc.				4001		ल ल ध	41.03		1.41		111	+ 01 01	4000		ef et et	-					1	
	1 Light metals 2 Copper, breas and other tase	-			-	-					•	• •		• •						•	•		

VI. Engineering and electrical goods 26		Netal-working machine tools and gauges 3 3 2 2 2 2 2 2 2 2 2 2 2 2 2 2 2 2 2	4 193 -	0 Office macuinery 0 Office machinery 1 Product machinery 4 3		74	-	361 Electrical mathifery 262 Traulated Wires and oables 263 Traulatemath wires and oables 263 Traulatemath afree and oables		Domestic electric appliances 2 Other electrical goods 7 6	Shipbuilding and warine engineering 2 2	370 Shipbuilding and marine engineering 2 2	VIII. Vehicles 25 20	Motor vehicle manufacturing	Motor cycle, three-wheel venicle 10 7 and pedal cycle manufacturing 10	repairing and	-	trans transformer	IX. Metal goods not elsewhere specified 59 37		5 Bolts, muts, screws, rivets, etc. 7 5 4 Mire and wire manufactures	H 0	prectous metals Botal industries not elsewhere scenting	80	Production of man-made fibres	purmane and counting of cotton, 12 6 flax and mar-made fibres flax and ontion. House and	ande fibres 61	Alte 1 1 1 1 1 1 1 1 1 1 1 1 1 1 1 1 1 1 1		Marrew familio Madrew tarilos Crestie filiation Crestie filiation	6 )	Leather (tauning and dreasing) and tailongery tailongery tailon goods to have goods to have been build
			1.1.	- 1 - 1	•	-	1.1.		•	1 =1		*	2	04	10	3			22		41.		15			4				1 #3 1 1		-(A) I
38	•	04 04	 1 -1	6 (71 and	•	0	• • •	1	•	1.01	1	Ŧ	15	9	-	-	•	1.00	38	• •	10 x -		- 7	38	•	9	64 KS			1.0410.1	9	411.1
35		-4.01	 1 -1	1 00 m	•	00	1.17			1 +1	1	-1	12	0	u0		•	t et	20		-	•	10	27	•	64	Ng			1 1 10 1	*	90 ef 1
~			 		•	4			•	1 -1	•		n	•	R	1	•	• •	18	•	71.		4 22	11	1	+	110			1.00 1 1	61	art or 1
8	,		 1 -1	1 01 1		*		0.44.1		1.01	1	-1	10	4	60			i, et	31		-		- 56	16		04	10			¥ 00 ef 1	9	49.02 1
18																														11-11		192 <del>er</del> 1
																														1011		
-																														* * * * *		
1																																
35		-	 1	4 M N		n	** * *			-1 40	4		10	11)	-			-11	14		-	• •		23	•	4	CU 12	1 1 12 1		1011	61	1011
33	•	****	 1 -4	1 10 00	• •	n	** * *	*				•	17	n	Ŧ		•	-	11	• •		•		22	•	*	1210				1	1.41.1
71	,	• •	 		,	•			-		•	•	•	•	•	•	•					• •	e. ei	1		•					1	1.01.1
v	,	-	 1 ल		. ,	pa-							59	-1	+1				9		+f 1			18		74	+1 42					
	,	-	 1 +1									,	61	-1	-				9				e 10	18		24						
•	,	• •	 		•	•	• •	• • •		• •		•	1	*1		•	•	•	1	• •	• •	• •		1			-( )		•	• • • •	1	
•	,		 • •				• •				4	•	1	1	i,			• •						1			** *				1	
•			 		,		•••						•	•	¢	•			1			•	1		×						•	

Persons born in specified Commonwealth countries and colonial territories: Industry by Sex by Age by Hirthplace - continued Table A.3

Induatery																					
	ALL BL	All Birthplaces	000	A11 B Carl	All British Caribbean		Jamaton		Reat	Reat of Brittish Caribbean	ą	A	India		Takintan	ue	the	Africa (excluding Union of S.A.)	.3	Cyprus	or Malta
	Persons M	ales P.	enaled	Males PenaledPersons Males P	les Penale	fers	ons Males	Peraled	erreotra	Males Pe	malente	reona Ma	Males Pem	maleaPerac	recns Males	a Penaloal	aPersona	Males Ma	fenales fersons	reona Ma	Males Females
XII. Clothing and footwear	20	*	16	11	5			1 7		1	01		64	10						04	1
441 Weatherproof outerwear 442 Mean's and boys' failored outerwear			410	0100	L ef	NP-	NIN	11	1.10	1.+1	1.01	er 1	-	+1.1	1.1				• •	-1	• •
43 Women's and girls' tailored outerwear	0.1	1	-	1	1		-1		•			1		**			•	•	'		
underwear, etc.	•			•		1		•	4		•	•				-	-				•
445 Detes, lingerie, intante wear, ets. 446 Bate, cape and military	-	-	10.1	••		1.1				• •		60 1		-11-1				• •		<del>.</del>	• •
440 Dream industries not elsewhere specified 450 Postwarr	1 01	1 -1	1 11	• •				•••	• •	• •		¥ 60		1 -1				• •	• •	• •	• •
XIII. Bricks, pottery, glass, cesent, etc.	13	13	,	6	6	-	7		64	64	•	+	+				,	,	4	1	•
461 Brioks, fireclay and refractory goods 462 Dutery	010	10 1 0		04 x 04	0110				00 1 1	N 1 1											
453 Conserves and building materials, 453 Abreatves and building materials, etc., not elsewhere specified	0 A 40	e a 10		e) 10	1 10					• •								• •	• •	• •	
XIV. Timber, furniture, etc.	11	2	+	9	10	1	5	- 9	I	•	1	09	1	1				1	24	•	
471 Timber 472 Parniture and upholstery 473 Bedding. etc.	12-41 (1	-932 1	****	er 4 1	00.92 8	1.41	N 10 1		1.01		1.41	01 1 1					+1 1 00		1 1 00		
4 Shop and office fitting 5 Wooden containers and baskets		••		• •		11				• •	• •	• •						• •	••	• •	• •
a precentaneous wood and outs			•		4			•			•	•	1				•				•
XV. Paper, printing and publishing	11	8	40	9	1	10	2		I		1	10	-				•	•			
481 Faper and board 482 Cardboard boxes, cartons and												• •									
filtre-board packing cases 485 Manifectures of paper and board	a 4	et e	4 X	* 0						• •	-1 1	-1 01	e ,						• •		• •
8 Printing, publishing of newspapers and periodicals	• •	• •								•	•						•		,		
19 Other printing, publishing, bookhinding, engraving, etc.	01	-	-			1		•	•		'	0.0	1	-1			•		•	•	•
XVI. Other manufacturing industries	35	21	+	18	16		12 10	0 8	9	9		•	1	-	,		1	1	•	+	+
11 Bubber 20 Linojeun, leather cloth, etc.	17	17	• •	- 22	15 -				10.1			** 1									÷ 1
483 Erushes and brooms 484 Toys, games and sports equipment 485 Miscellareous stationers' goods	199.1	1+11	1011	1 10 1	1 -1 1	1 01 1	1.001	1011													
4.96 Flantion moulding and fabricating 4.99 Miscellaneous manufacturing	-	*1	64	*3	12	1			10	10	•	02		04 I				• •	• •		• •

	<ul> <li>a a trans &amp; affants 1 + 1 + 4 + 4 + 1 + 1 + 1 &amp; a trans 1 + 1 + 1 &amp; a trans 4 + 40 + 10</li></ul>
<ul> <li>4 • 1 · 1 · 1 · 2 · 2 · 2 · 2 · 2 · 2 · 2 ·</li></ul>	
•       •	
 · · · · · · · · · · · · · · · · · · ·	
· · · · · · · · · · · · · · · · · · ·	

Persons born in specified Commonwealth countries and colonial territories: Industry by Sex by Age by Eirthplace - continued Table A.3

										Aged	13	and over										
Industry	IIV	All Birthplaces	1003	All B Carl	All British Carlbbean		Jamaica	Ica	Nont	Nost of British Caribbean	섙	н	India		Paktatan	u	thics	Africa (excluding Union of 3.A.)		Cyprus	or Malts	
	Fersons Males	Males	Venia 1 est	FemalesFersons Malon	-A-	omaleaWera	Males Males	Penale	di'ersonn	Males We	malcal	eraona M	Males Fen	maleaffered	ons Malon	Fonaload	Geraces	Males	Femalesfer	FBORIA NA	les Fen	mies
REMAINDER OF CONTERNATIONS													-									
Total Reconceletly Active (Aged 25 and over) Out of Reployment (including sick)	24,24	27,72	2 R 9	15,93 11	11,67 4	31 11	* 8.55		3 4,05	3,02	1,03	28	22.22	, 67 6, 6 6,	24 6,18 43 43	81	1,81	1,27	R °1	1,10	5 01	R '
Total in Imployment	32,19	26,06	6,13	14,89 10	10,94 3	,95 11,	,07 8,	8,07 3,00	0 3,82	2,67	92	9,12	7,51 1	,61 5,	81 5,75	0 0	1,36	1,08	28	10'1	78	23
I. Agriculture, forestry, fishing	*		1	1	1		1	1	•	•	•	3	eu	1		•	*	1	1			•
001 Agriculture and horticulture 002 Porestry		10.1	+11	** 1	-1					• •	11	1 51	64.1	vi 1			••		• •			
000 Fishing			• •	1 01	, 0					• •	• •										. ,	• •
Several and Several and Several And												0	0									•
107 Stone and slate quarrying and										~	'							1	•	•		•
103 Chaik, ciay, and and gravel extraction		• •	• •														• •	• •	• •			
Gene & see Service 1000 000	7.4	10			27	22	**				-	14	10			- 0						•
III. Food, drink and tobacco			-									01						•				
211 Grain miling 212 Evend and flowr confectionery 213 Siscella	r you		8149 14	40 H	0110 1	04 wit wit	*@+	01-01-01	111			140	1 (%) ert	1001								
214 Bacon curing, meat and fish products 215 Wilk products	P- 0	0.0	10 M	9 4	-+ 60	40 E9	60 10		8 00	1 11	1.41	1.45	1.4	1 -1					• •			• •
217 Cocos, chocolate and sugar confectionery	1 27		1 101			1 19.	1 101						1 12						• •			• •
216 Fruit and vegetable products 219 Authal and pullty foods 200 Suchasterian not allowhene	D +1	D +1	1.1	- 1									1 11						• •	• •		• •
and for any and the second sec	에 11 04 et	HQ00 1	1418		*1 10 (0) 1	1.411	न्छन् ।		1	1		1 - 1 - 1	1.01.1		10011	1011	1 +1 1 1	1				
IV. Chemicals and allied industries	18		0	5	42					20	n	21	18					2		n	n	•
261 Coke overs and manufactured fuel 262 Mineral oil refining	100-	1.01		1 10	1	111	11.1					1 at e	1 +1 +									
271 Chemically olds and groate 271 Chemicals and dyes	48		110	31	8	-				19		12	1	-11				110	•	-	-1	•
275 Supportantions 275 Supportantions 274 Datate and estimates the	040	-	9) ल I	10 10 10	1.00.01	10 of 1	100	100-9	03 8 ml	11-	01.1.1	01 of et	63 of at				** * **	** 1 **		1.1.4		
275 Vegetable and animal oils, fats, soap and detergents	6	7	61	ю	64	vi	84				++	04	-1	. 1				-	•	1	•	•
076 Synthetic realma and plastica materials	n	17	•	2	63	1	.01			•	•								•	*1	-,	•
ert follastes, geletine, aunerives,	•		•							•	•		×					1	•	•		,
V. Metal manufacture	4, 53	4, 27	26	2,25 2	2,02	_		1,85 22	-	11	1	1,20	1,17	3 1,	,03 1,03		64	-	•	•	•	•
311 Iron and steel (general) 312 Steel tubes 313 Iron constings, etc. 313 Iron methigs, etc.	1,56	69 84 2,46 22	4984	8925	27 46 68 4 14	+1171010	8423	1000	0.440	51 m m fil	1110	#22 #	48 88 88 89 89	1 1 1 1 1	10 14 14 14 14 14 14 14	0.400				L of set 1	Factor 1	
322 Copper, brass and other base metals	1,14		10	25	47	10				5	-	Ħ	=		11 11	-	4	-1	•	-1	-1	•

VI. Engineering and electrical goods	331 Agricultural machinery (except transcore) 332 Metal-working machine tools 333 Engineers machine tools and gauges 334 Engineral machinery and accessories 335 Textile machinery and accessories	associations' prime and quartying machined handling equipment 330 Office machinery 330 Office machinery 331 Diductral plant and steelwork ondecent and mark and	foal engineering not	251 Solonitifo, aurgioal and photographic instrumenta, etc. 352 Matches and clocks 361 Electrical machinery 362 Enumied Mires and cables 263 Filegraph and teleghore appartus	Radio and other electronic appendius Domestic electric appliances Other electrical goods	VII. Shipbuilding and marine engineering	370 Shipbuilding and marine engineering		the marufacturing . three-wheel vehicle	and pedal cycle manufacturing 383 Alteruft manufacturing and	repairing 384 Locontives and railway track equipment	265 Railway carriages and wegons and trams 269 Perambulators, hand-trucks, etc.	IX. Metal goods not elsewhere specified	1 Tools and Implements Conter mate, sereas, rivets, ste. 8 Mars and size manufactures 6 Cans and metal boxes	plate and refining of metals stries not elsewhere		of man-made fibres	d doubling of sotton,	Manraade fibred 44 Woollen and worsted	Repe, twine and net Basery and other knitted goods Lace	) Garpeta 1 Marrier Fabrica 2 Madrue Lexilles 2 Waxile finibites 9 Other texille industries	XI. Leather, leather goods and fur	431 Leather (tauning and dressing) and fellmorgery 432 Leather goods 433 Dur
2,97	<u>स स</u> ुब्द्य क	440104	- 93	41000	10 10 10 10 10	12	27	1,85	2,27	14	n 4	6 -1	2, 57	n 1950	-	3.46	8	45	2,36	D 8 ort 8	3 1 1 1 1 1 1 1 1 1 1 1 1 1 1 1 1 1 1 1	0	40.00 8
2,54	4 1 m m m	++**182°	46	n 1500	neti	12	25	1,66	1,19	8	N 7	@ =1	1,83	8 I 2 3 4	-1	3.06	10	5	2°*2°	0 1 1	* 100 and 00	1	
1 1	I etel 1 et	t t t 01 wile		et 1 @ et et	N Pr of	1	•	19	8	0	- 1		74 1	H 100H		00 00	1	14	100		1.1.9.1.1	4	01.01.1
1,53 1,	1 10 10 +610			= 1 <u>छ</u> ≪ ल		10	in	- 66			na 44		1, 64 1,	*****		1,27		13			19 1 11 10 1	**	1.02.1
23																							
30 I 1,00													M			-1					110110		
EL 0																					+1+191		1 1 1
12																					11+11		•
8	1 02 1 +(*)	1.1.15.03.1	16	1 1 Control	1.49	-	13	20	15	12	-	- 10	27	1 1 01 10 1	1	48	-	0	49 64		01 1 01 -9 1		
8	1 03 1 +119	111001	13	1 1 to of set	114		10	1.6	14	24	-1 1	ef 1	18	1 1 4 10 1		20	-1	10	101		01 1 of of 1	•	
•		111411			1.41.1	1	'	01	44	-1	• •		0	11441		17		4	-		11011	- 1	1.1.1
88		्म स्टब्स् क्र व		1 1 20 10 10	000	-	+2	10	22	+	H R	00 1	49			30	1	14	9.87		an tortooto	n	
11 11																					01140		et 1 1
11 36		11110																	4		11411		0111
1 36		11150																	12		01100		
																		-					
13	1.1.1.4		1 01	08 8 02 F F	wf wf 00	-	10	61	+	•	• •	+01	1			-1 40		4	1.64		1.1.1.5(4)	•	• •
11	1 1 1 1 1		4 60	04 1 04 1 8	1 +1 00		89	21	1	•	• •	*1.1	•		•			•	1.04		t t Leter		
1							,					-	1		0.5			-1					
	1	1 1 1 22 et 1			+4 \$ 62	1	**	-	10	*1			6	1.1.+000.1				64	-1.1		111+11		
-	1	1.1.102+4				1	-		04	-1		1-1	<b>64</b>	11101		1 01	,	-1					

Persons born in specified Commonwealth countries and colonial territories: Industry by Sex by Age by Hirthplace - continued Table A.3

	Industry All Birthglaces	Persona Males	XII. Clothing and footwear 30 15	441 Wentherproof outerwear 442 Ments and boys' tailored outerwear 32 10	omen's and girls' tailored ' 2 -	444 Overalis and men's shirts, 1 -	Treases, lingerie, infants' wear, 6 1 etc		Bricks, pottery, glass, cesent, 55 store	Beloks, fireclay and refractory 13 12 goods Pottery 28 28 Denote	materials, 14 pecified 14	- e1	Aurature and upbolatery 2 5 2 2 2 2 2 2 2 2 2 2 2 2 2 2 2 2 2	64	XV, Paper, printing and publishing 31 24 481 Paper and board 3 3	22	web Annua moutres on proper and court 10 Frinting, publishing of remainshere and merid oficals	1 11	XVI. Other manufacturing industries 81	2	Thrushes and brooms 2 1 1 Toys, games and sports equipment 4 1 - 1 Missel introvus stationers' goods	attes moulding and fabricating 10 8	Miscellareous manufacturing 2 2 industries 2
	olaces	FeatesPersons	5 44	1100	04	-		1 -1	19	NNEI			1		• •	10	1 1		1 17	-		8 2	-
	All Brittsh Caribbean		41 8	24 G	-			1 01	29 28	8451 8451			0.0111		12 6				73 59			5	1 1
	ti u	Males FonalosP	33	10	01	'		1 et							0 1	CH		10	14	-	Lef 1		-
	Jamaica	ersons Males	24	7 24	1		-	1 11	22	하여덟 !	∞ 4		N 40 I I I	e4 .		DJ		*	35	67		5	*
	tea	Penalos	4 20	1 6 3 11	- 1	•		1.4	21 1	****	4 6	-				1 1		10	46 9	40		•	
	Rest of Carl	ersona	17	10	•1	•	101	1 -1	r.	10101	eu .				9 11	64		01	18	17		•	
Aged 22	Nest of Neitish Caribbean	Males Pomales	4 1	1.85		1		1	7		cu ,	1						. 14	13	13			
25 and over		otherectus	13 9	(ii in -1 10	-	•	of 1	et et	1	1111	-	1		-	- 13	1	* *	-	5 14	2 ···		+	-
	India	Malen Po	+	1.01		•	•4.1	e4 e4	8	04 of 19 1			1 (4 1 of of	• :	а -	•	4 -1	9	14	et			
		malesPersons	10	-1.44					1 1			1						1					
	Paktatan	na Malea P		110		•			12 12	N 10 1	1 1			• •		+		1 1	2 2	+1		5 1	
		onalenfers	4		,											•		•	**	• •		••	
	Africa (excluding Union of 3.A.)	ersona Males							9 9	10 1 01 1	-				ca 1			64	1 1			1 1	
	.v.)	FrantesP	•		•	•	•••	••	•		•			•	• •	•	• •	•	•			•	•
	Cyprus or	ersons Males	9		,	-	12.1		1		-1				<b>R</b> +1			1	n	eu 1			+
	- Malta	Penales							1		**							1	-	-1 1		•	**

. 2 2 .	m m i 11 Ni i	- 3 3 - 3 3	111 111 111 111 111	5 50 50 - 27 27	1 1 1 1 1 1 1 1 1 1 1 1 1 1 1 1 1 1 1		1 2 2 4 9		23 29 28 1 5 4	19 25 25 1 1 1 1 1 1 1 1 1 1 1 1 1 1 1 1 1	- 1 - 1	2 1 1	7 1 1 - 2 2	7 1 1 - 2 2	30 6 5 1 37 13		• • •	14 22 22 - 9 9	++ 1 ++ 1 ++ 1 ++ 1 ++ 1 ++ 1 ++ 1	49 49 49 49 49 49 49 49 49 49 49 49 49 4		1 1 1 1 1 1 10 1 1 10 10 1 1 10 01 1 10 10 10 1	7 1 - 1 6 6	·····	1 32 32	
-				-											-							49 + 1 + 10 1 1 1 1 1 72				
15	10		****	11	10 10 1 10 10 14 14	**	01	*1	10	16	*1	•	*	84	42		• •	17	64 KG	1.0 N		04 1 1 1 04			•	
																						+ 1 + 010				
				-																		Q 1110				
				-																		::				
											04		1 1						0.00			******		-117	28	
66 66	66 66	13 13		4 1,45	174 85 74 85 75 85 75 75 75 75 75 75 75 75 75 75 75 75 75	1		01	33 25	20 13	10	- 0	01	04	14 28	1010		16 15		101-		1 1 1 1 1 1	*	-10	37 2	
	-	-		17 1,54	10110	•	14	**	2	27 22	01	64	00	0	1,34	26 1,22	-	39				1011100	-	10 01	10	
86	90	32	201			61	17	-	,26 3	2.18	2	10	10	10	1,08 1,87	24 24 69 1,1		104			24	0.40149	94	18	74	
38	36	22	01 00 v4	3,79 3,62	1,26 1,16 1,26 1,16 1,24 1,24	74	10	8	1,50 1,	1,13	*	12	18	10	2,95 1,	2,28 2,28		1,43 1,	10.00	100	14	20 H K 10 4 10 4 10 4 10 4 10 4 10 4 10 4 10	42	222	10	
TVIL, Construction	500 Construction	<b>IVIII.</b> Gas, electricity and water	601 Gas 602 Electricity 603 Water supply	XIX. Transport and communication 3,	701 Ballways 702 Road passenger transport 703 Road huminge contracting 703 Soad huminger 705 Port and iniand water transport	706 Air transport	es and ations	And attacentations transfort services	XX. Distributive trades 1,	- 10	materials, grain and agricultural mupplies (wholesale or retail)	resting in other incontration	III. Insurance, banking and finance	660 Ensurance, banking and finance	XXII. Professional and scientific 2, services		Heligious organisations Other professional and scientific	neous services		003 Betting 864 Catering, hotels, etc. 005 Landrige		887 Motor regainers, distributors, garages and filling stations 888 Nepair of boots and shoes 899 Natheresting and manicure 899 Other sarvices	XXIV. Public administration and defeace	901 Mational government service 906 Local government service	Industry inadequately described	Place of work outside the U.K.

CONDUMTIONS COMPILED CONDUMTIONS COMPILED Tetal Renomically Active (Aged 15 and over) Tetal Renomically Active (Aged 15 and over) Tetal Renomically Active (Aged 15 and over) Tetal Renomically Active (Aged 15 and over) Tetaleren Compileren	All Birthy Arrendo Malea Anta Birthy Arrange Malea 24 20 25 24 20 26 2 26 2 28			All Britiah Caribbean Peracea Males Pea 78,332 S0,632 23 12 11 22 11 23 22 23 23 24 23 23 25 22 23 23 24 25 23 25 24 26 21 27 21 26 21 27 21 26 21 27 21 26 21 27 21 27 21 27 21 28 21 29 21 29 21 29 21 20 21 21 21 21 21 21 21 21 21 21 21 21 21 21 21 21 21 212		1 1 1 1 1 1 1 1 1 1 1 1 1 1 1 1 1 1 1	Januater Januater 30,75 30,75 33 33 35 21 21 21 21 22 21 21 22 21 23 24 24 25 25 20,75 20,	Prena Jan	Bornton 0, 33 30, 33 80, 34 4 4 4 4 4 4 4 4 4 4 4 4 4 4 4 4 4 4	Aged Reat of Brittah Cartbbean form Malos Poss 6 5 7 10, 6 5 2 2 2 2 1 1 1 1 1 1 1 1 1 1 1 1 1 1 1	10 0 0 0 0 0 0 0 0 0 0 0 0 0 0 0 0 0 0	00000 00000 00000 00000 00000 00000 0000	110 100 14, 100 14, 10	1 1 1 1 1 1 1 1 1 1 1 1 1 1 1 1 1 1 1	Pakiatan Balat	A design of the second s	2	Males 6, 84 Males	2 · · · · · · · · · · · · · · · · · · ·	Cyprometer 1, 1, 4, 6, 6, 7, 1, 1, 1, 1, 1, 1, 1, 1, 1, 1, 1, 1, 1,	Maleo Malta Maleo Penalos 15,65 2 5,65 2 5,55 2 5,55 2 5,55 2 5,55 2 5,55 2 5,55 2 5,55 2 5,555 2 5,5555 2 5,5555 2 5,5555 2 5,5555 2 5,5555 2 5,5555 2 5,55555 2 5,55555 2 5,5555555555
Fursice, forge, foundry, rolling aill workers	228	212		1,	15 14	1 1,25	1,	14	24	24		8			-		-		• •		
ben - metal tube mill operators, metal drawers	88	62		-	0 0 0	1, 20	ŕ	<b>1</b> 01 -1	7 40	99 40		3 9 6								• •• •	6 et e
Woulders and coremakers (foundry) Saiths, forgenen Metal making and treating workers n.e.o.	112 15 31 31	106	10 1 01 10	2000	10 10M	12003	19985	410 4 01 11	11-20 I U	07~00 1 4		- 12 01 01 0	្តទួលសទ	1 1 1 1 1	1 10 ve et e		ed we for a	of et 04 1			
VI. Electrical and electronic workers	366	294		1,	15 46	1,07		37	64	0 22		111					. 95	· 96	1 0	. 9E	
Madio and radar mechanico Distallere and repairmen, telephone Eleventere, sale jointers Electricians and electronic fitters	*5388	269718 269718				******	8 10 H 10		00484	00484		198983					9 NEN 7 H	8 0007-	• • • • • •	g +0 + 9 +	g +0 19-
Assemblars (electrical and electronic)	84	11	67			07		20			100							-		•	

17, 38	33 5, 25 2, 2 7	5,01 3,71 3,71																				
			38 34 5,17 1,31 7	126	6 II.'I	1,82	4,46	3,16 45 45 45 45 45 45 45 45 45 45 45 45 45	1,33	• 8	29	3,01 2	1,23 1 67 1 26 11	51 <sup>10</sup>	# 1	20 00 00		5,83	2,72 2	1,01 1,25 1,27	1,40	19180%
14,68 3	100 100 100 100 100 100 100 100 100 100	2,10 3,67 76	33 54 1,06 1,06	8.	91 91	1,34	4, 41	3,15 44 44 34 34	86	90 e	36	2,59	57 13 22 23 25 25 25 25 25 25 25 25 25 25 25 25 25	17.00	•	6 FE 6		- 194	2,07	90 10 10 20 20 20 20 20 20 20 20 20 20 20 20 20	11	9 5 9 5 9 6 F
2,70 10	111110	11 1 1 1 1 1 1 1 1 1 1 1 1 1 1 1 1 1 1	n 1884	(~ +	18	48	5	N	47	04 K	27	ę.	40040		0	7 10	-	5,50 3	65 1	24 00 00 0 4 00 00 0 4 00 00	63	50 20 40 45
10,03 7,	32283	2,13 1, 4 1, 1,71 1, 26 1,	82283	10	6 36	1,20	3,48 3,	2,66 32 32 32 1 1 2 2 2 2 2 2 2 2 2 2 2 2 2	99	- 9	25	87	80+99 80	P- 10	9	10	1 21	3,18 29	1,47	48 13 77 27 27 27	89	r 및 및 @ e 및
7,73 2,	55 2 2 2 2 2 2 2 2 2 2 2 2 2 2 2 2 2 2	1,29 4 1,60 2,60	8282-	- 00	6 27	70	3, 44	2,65 228 32 18	22	60	0.0	52	No Hay	1~10		12			24	0001 1 1	35 5	10000 HB
								4														
								2,70 1,69 20 1,9 16 16 1 1 1 1 1 1 1 1 1 1														
								80.0114														
							~	899114														
3	11114	3	***	-13	1.05	15			21		13	20	1001001		*)		1,44	1,03	12	ल ल ल ∞ ल	32	N. 10 10
								8994114														
4,42	100 93	8688	400000	10	54	28	28		9	1.05	1 83	8	20 0 4 0 P	र्ग स	<b>54</b>		10	M3 M3 M3	34	10 I 9 H	23	-1 4 13 W 01 G
26			1140.001	-		04	1		*		ef 1		1.01.01.01.1	• •		• •	9	- 07	8		9	1 22 1 ot et e
82	wiwi i M M	84 4 9 B	****	*1.1	19	6	10	119110	**	1 +1	1 45	1,34 1	62 52 1 0 1	12	*1	•	2 10	1 49.49	13	04101		
								1.149.1.164														
								******														
								** 1 10 1 1 1														
								897119														

-

Fersons born in specified Commonwealth countries and colonial territories: Occupation by Sex by Age by Birthplace - continued Table A.4

						-			-	4	Aged 15	and over					-					
Geeupation	IIV	All Birthplaces	aces	All	All British Caribbean		Jamaica	iten	Rea	est of British Caribbean	tish n		India		Pakt	Pakistan	- un	(excluding Union of S.A.)	.w.)	Cyprus	un or	Malta
	Persona	Males	Pena lea	Persona N	Males Per	Penalos Per-	mona Mal	ten Penalon	ce Persons	Males	Pomalos	Persons	Males P	Peraloa Po	reone Ma	los Penalos	es Persons	Males	Penalos	Persona	Males	
XIV. Makers of other products	4,20	2,86	1, 34	2,88	1,85 1	1,03 2	2,01 1,	25 7	76 87	09 1	27	72	40	23	12	23	-	1 10	1	26	19	
140 Morkere in rubber 141 Workere in pastics 142 Gruftsmen 1.0.0. 145 Other production process workers	1,50	1,28 67 28 63	22226	22 25 25 25 25	8838	11 14 14 14 14	2222	569 50 40 52 55 53 54	12 27 15 27 8 15 8 15 8 15 8 15 8 15 8 15 8 15 8 15	15 15 16	0000	82226	24 0 0 1 24	4000 B	01000P	N 04 04 Pr			11+11	51 K) 10 K9	1104	
XV. Construction workers	1,03	1,03	•	63	63	1	-	49	- 14	14		18	18	-	1	1		9 9		15	15	
150 Bricklayors, tile setters 151 Masons, stone dutters, slate workers	11 r	11t-	• •	15 5	15	11	245	10		101		10 11	10 41	• •						101	1 24	
100 TARRETO WORKERS AND LIANDERS AND LARGE AND	0 1 X	- 13 5 10		*** S	eng.		(~ 83 El	25 22				112	- 4 2		1.1.4					100	1 10 10	
XVI. Painters and decorators	1,74	1,66	80	1,27	1,19	-	89	83	6 38	1 36	-	11	11			9			•	26	28	
160 Aerographers, paint sprayers 161 Painters, decorators n.e.c.	1,27	46	ethe.	40	88	-	23	52	1 16 52 22	20	1.01	04 m	01.05	• •	+ 10	1 10		-101		24	24	
XVII. Drivers of stationary engines, cranes, etc.	1,89	1,88	1	1,24	1,23	T	19	78	1 45	45 45					п	11		8	•	13	13	
170 Boller firemen 171 Crune and bolst operatore; slingers	22	63 54		88	38	11	26	24		101		12	:12	••	0190	0197		91		43 N	00	
	93.64	10.01		** **	00.04	11			1.1	-1+1				• •								
174 Stationary ergine, materials handling plant operators n.e.c.; oilers and greasers	67	89	1	45	44	1	27	26	1 16	5 18					9	0		C0 C0		9	9	
XVIII. labourers n.e.c.	20,12	18,66	1,46	12,98 1	11,75 1	, 23 B	1,54 7,	7,71 83	3 4,44	4,04	40	2,08	1,97	11	3,30 3,	30	- 31	1 46	-	1,25	1,18	
160 Ratiway lengthmen Tabourana and unsuithad unsuama n a c	43	43		37	22		1.4	14 .	- 23	53		64	**	•					•	44	64	
181 Chemical and allied trades 182 Engineering and allied trades 183 Fourties in engineering and allied trades 184 Toxilies (not texile goods) 185 Cone overs and gas works	6,03 1,22 26 26	5, 67 5, 67 1, 18 26 26	10 8 4 10 1	3,50 35 30 30 30 30 30 30 30 30 30 30 30 30 30	478821 128821	01 07 04 00 1 00	25 24 66 2,44 66 2,44 18 15 18 15 11 11	188851	40001	88 18 18 12 12 12 12 12 12 12 12 12 12 12 12 12	10 10 11 11 1	*8488	400 80 80 80 80 80		1,550 1, 4,22 4,22	2.0588 <b>4</b>	11111	Dates		48144	न्छु । नन	
186 Glass and ceremics 187 Building and contrecting 188 Other	1,58 8,58	1,58	448	1,30 6,00	22. 22. 22. 22.	4 4 6	182,	16 3 82 1 3,19 51	1 2,30	2,02	et 100	*#S	9 11 0 20 1 0	110	20.4	~~~ g	1978	-	1 1 00	40.0	402	
XIX. Transport and communications workers	11,84	11,03	18	6,68	6,20	48 3	3,47 3,		'n		17	3,23	2,95	28	65	65	- 57	7 55		11	68	
190 Deck, engineering officers and plicts, ship 101 Deck and engineroom ratings, bargs and bonners. 102 Atomnet office. restationer	1,67	1,67		- 26	• 92				- 19	- 19		7	36	• •	1 26	1 26		1 14	• •	1 9		
and fight engineers and the second second second second second 39 Raiwey gards 39 Raiwey gards 198 Drivers of buses, coshops trues 198 Drivers of buses, coshops trues	19 55 55 P	972 95 12 95 95 12 95 95 12	11114	12628	13 62 63 63 63		1=884	100.854	100224	10824		49008	*0000		art art art 49 art	ન ન ન ઝ ન		1 1 00		1 1 1 1 1 1	1-1-1-4-4	
197 Drivers of road goods vehicles 198 Enspectors, supervisors, transport 200 Marters, pointesen	1,12	2,11	** 1.1	96 29 29	59° 68		3"5	2°5	11 H	24 121		4 4 20	54 4 KD							61 * *	82 * *	
	30 44 2,02 2,24	81288	12014	81281	81 10 11 11 10 10 10 10 10 10 10 10 10 10	1 10 01 1	a a o U a	mange	1911-	@ # ~ 02 ×	1 10 20 1 1	• 2 3 5 7 7	6 9 to 19	1 10 10 1 1		N 1 1 10 -			10111	1 01 10 th of	1 1 1 10 11	
						-							-									

205 Mus and trem conductors 208 Furters, ticket collectors, railway 201 Steredored, dock labourers 201 Lory drivers mate, van glards 202 Moreer in transport and communication compations r.e.c. XX. Marchousens, storekeepers, packers, bottlers	210 Warehousemen, storekeepers and mastatants 211 Packers, labellers and related workers XXI. Clerical workers	220 Typists, shorthand writers, secretaries 221 Cleves, cashicers, office machine operators 222 Cly11 service accutive officers 223 Cly11 service accutive officers 223 Cly11 service (continuority officials (so described) XXII. Sales workers	230 Frepristore and managers, food sales 231 Frepristore and managers, non-food sales 232 Shop aalesems and managers, non-food 233 Shop aalesems and asalatants, food 234 Nouschesen (presd, milk, launiry, 235 Street vershore, hakers 235 Street vershore, hakers	256 dares proprisone 237 domaerial traveller, asrufacturers' agents 258 pinandal agents 259 Salessen, services; valuers, auctioneers	XXIII. Service, sport and recreation workers	250 Fire brigade officere and men 251 Folloans, fictore and ann 253 Polloans, indeepers 253 Polloans, indeepers 254 Rareen, barmaida 256 Edging house, hotel keepers, housekeepers, 258 Bareaurebers, anter, counter hands 259 Coors 259 Coors 250 Kichen hands	259 MAIde, valate and related Bertlee Workers i.e.c. 260 Caretakers, office keepers 281 Charveseve, office leaners, window cleaners 283 Charvesers, manicurists, beautichns 263 Sairdressers, manicurists, beautichns		All. Administrators and managers 270 Ministers of the Crowny M.P. (n.e.c.); mendor government officials 271 Looki muthority sendor officers 273 Managers in building and contracting 273 Managers in mining and production n.e.c.	275 Permosnal managers 276 Sales managers 277 Compary directors 278 Managers D.re.o.
2,06 1,58 15 6,23	3,11 3,12 19,63	6,17 13,02 24 24 5,04	9282 ° 7	× 8 118	19,73 1	4282 11 32884 8882 11 38884	2,13 2,4 1,03 1,31	3,19 7 1,00 1,00	8°3*8	3 4 5 12
1,42 1,42 1,42 7 7 4,19 2	2,70 1,41 1 9,37 10	8,65 4 17 4 21 21 3,85 1	1, 08 26 54 54 54 54 54 54	64 13 43 53	10,68 9	22 23 23 23 25 25 25 25 25 25 25 25 25 25 25 25 25	81.82	1.05 2 37 80	a-a-a	58 28 28 28
2,04 3	1,71 2 10,26 3	5,84 4,35 3 1,19	3 24 67 67		9,05 8	1 1 1 1 1 1 1 1 1 1 1 1 1 1 1 1 1 1 1	1,02 1 3,12 40	2,14 2 55 20		.195 A 00.103
						1010-10 2000				10110
					~	1000-11				10112-
						····> 3883				111-
-					~					
						1111日 下型型型				
						10010 9253				
						100011 0408				
						89888 4 8 1 1 1 1 1 1 1 1 1 1 1 1 1 1 1 1			ŧ.	
						22 117 2 117 2 2 117 2 2 117 2 2 117 2 2 117 2 2 117 2 117 1				
						11140 2890 000044 0890				
						11146 4460				
						11111				
	-	-				41914 BRES				
						11111 44540				
-1 15 N -1 8	20 31 1,09	228 1 1 1 2 2 2 2 2	890g -00	::	6,14	2,49 1,10 1,10 64 64	12 12	1 : 1 31 36	11419	8 99 wil 40
	0101 49	un 🥶	N -1	्रम	5,0	40 W		ज <b>ा</b> ज न	•	

Table A.4 Persons born in specified Commonwealth countries and colonial territories: Occupation by Sex by Age by Birthplace - continued

											Aged	15 and	over										
Occupation	TTP	All Birthplaces	aces	A1 C2	All Brittsh Caribbean	4	J.m.	Jamaica		Nest of Cart	Nest of British Caribbean		India	-		Pakistan	5	e } Unito	Africa (excluding Union of 3.A.)	£.)	Cyperus or	40	Malta
	Fereone	Males	Penales	Pemales Persons	Males Pe	males	Persona	Males Re	Renales Persons		Males Nema	males Bersona	one Males		Benales Persons	Males	Pression	Persona	Males	Penalse	Persona	Males	Penales
XXV. Professional, technical workers, artists	18,34	8,77	9, 57	6,09	1,36	4,73	3, 19	\$	2,76	2, 90	93 1,	1,97 7,	7,74 4,95	95 2,79	9 82	8	36	2,88	1,33	1,55	81	57	
280 Medical practitioners (qualified) 281 Dental practitioners 282 Marmacists, dispersers 284 Madiographere (medical and industrial)	1,40 7,40 9	373°'	33 7,06 4	91 91 90 91 90 91 90 91 90 91	5254 I	4 - <sup>4</sup> ,4	84 L9 * 3		2°61 - 1	14 2,09 1,1	11 2 2 2 2 2 2	11014	81824	83 26 11 15 1,14 1,14 1,14	8141H	41111	***	21 00 00 00 00 00 00	តលល្អក រ	1, 200 1, 200 2,	400011		THE REAL PROPERTY AND
285 Medical workers n.e.c. 286 University teachers 287 Meabhars n.e.c. 288 Civil, structural, municipal engineers 289 Mechanical engineers	1,99 16 16	1+588	1,21	P 1 1 100 1	*1201	n 19 1 1	11041	1 Feder 1		२ ( क्रुन् )	* 101 - 1	10 10 1 1	1,36 1,36 10 10	6 10 10 10 10 10 10 10 10 10 10 10 10 10	104811	114000		ทณะลุก		0110-11	PD 1 Pr of of		10 1 maint
290 Electrical engineers 281 Technologists n.e.o. 292 Chemista: chraical and biological	27	22		त्त क	****	• •	••	-	• •	-17	vi 4	1.1	122	22		+( #3	11	+140	440		24 1		20.1
	42.42	92	410	017-	N 10	1.41	we 64	+1 PJ .	• •	+140		l el	14	15	+101	44 M				1.4	~	0110	
	5	8 !	-	-	16	1	in.	w	•	#	11			=		-	1	* 1	04	01 0	1	-	
oreative artists 286 Accountants, professional; company secretaries and registrars 297 Burveyors, architests	1,08	1,07	(H) + (H)	H 10 H	1 10 11	e 11	1 04 1		• • •	n 19 m			119 56 27 27	226	4 5 5 5	1 14		N 12 10	1 41	N +1 +1	n 1010	N 10 10	
230 Clergy, ministers, members of religious orders andres udges, barristers, advocates, solicitors 310 Social weifare and related workers 311 Fordensional workers n.e.c. 312 Ereughtenen	363559	221222	8408N	04120M	******	PU 8 04 PD 8	0.00 10 10 00	se e ++ +10		H H G H G	1-1-4010	-1 1 01 02 1	597 99 59 1 1 1 0	0.17 7 7 2 0	04400	-1 -1 (0 (0 (-	11941	00400	00400		***********		02 art 04 04 40
313 Imboratory assistants, technicians 314 Technical and related workers n.e.c.	1212	49	10	27	8*	- 1	14	0.4	01	13 13	01 I		25	212				11		1.1	***		
XXVI. Armed forces (Sritish and foreign)	62	83		9		1		9	1	*	*		45	43	2		-			•	-0	-	10
320 Armed forces (U.K.) 321 Armed forces (Commonwealth and foreign)	29	80	00 wi	10 71	10 1	i et	K) et	19.1	1 +1	ev 1	01 I	1.1	ĝin	20		+4.00		et 70	+4 00	1.1	101	10.1	
EXVII. Inadequately described occupations	7, 61	5,13	2,48	4, 45	2,65	1,80	2,86	1,68	1,18	1,50	25	62 1,	1,30 1,0	,00	30 57	54	3	49	39	10	80	55	
330 Inadequately described occupations	7,61	5,13	2,48	4,45	2,65	1,80	2,86	1,68	1,10	1,59	52	62 1,	1,30 1,00		30 57	54	3	49	39	10	80	55	

											Aged	- 51	24									
Occupation	E LIN	All Birthplaces	8008	A11 C	All Caribbean		Jan	Jamaica	-	Rest of British Caribbean	British bean		India			Fakistan		(ex Union	Africa (excluding Union of S.A.)		Cyprus	or Malta
	Persona 3	Males 9	Penal es	Persona	Males Fom	and Per	racea Ma	Males Ponn	males Pero	Perpern Malea	ě.	males fersons	ns Males	- Be	a led Persons	Males	Pessies P	Phraces M	Males Pe	Percal de Per	Persons Males	te Penalos
e contreations consined																						
fotal Economically Active (Aged 15 - 24)	35,65 21,27 14,38	21, 27	14,38	16, 92	9,68	7,24	9,39	5,26 4,	,7 EL.	,53 4,	42 3,	11 8,7	77 6,48	8 3,29	1,66	1,41	30	2,56	1,23	1,35	5, 72 3	3,47 2,25
1. Farmers, foresters, fishermen	*	n	1	1	1	1				1	1	,		-	*			1	I	•		
000 Pishermen 001 Parmers, fam managers, market garderers 002 Agricultural workers n.e.c. 003 Agricultural monitoery drivers	1.02 ed 1	1 00 1 1	( tet t	1	1 +1 1 1								1	Inter								
004 Dardeners and groundsmen 005 Poresters and woodmen		-		••	• •	• •	• •									• •	••	** 1		• •	• •	
II. Miners and quarrymen	69	**			•	•					1				•					•	•	,
010 Coal mine - face workers 2010 Coal mine - other underground workers 012 Coal mine - other underground workers 013 Coal miners (so described) 013 Workers below ground n.a 015 Surface workers n.a mines and quarries		vf 1 1 1 1 vd																				
III. Gas, coke and chemicals makers	15	13	64	6	7	- 14	9	+	1	+	*					64		1	1			
020 Purmacemen, coal gas and coke overs 021 Chemical production process workers n.e.c.	141	121	1.00	0	-10	1.64	-17	-193	1 -1	1.4			10			1.01	•••	• ••	1 -1	• •		
IV. Glass and ceramics makers	=	10	1	15		1	5	*	1			,	1 1				!	1	1		61	24
000 Germants formers 300 dias Stomers, filiathers and decorators 302 Burnaremen, Wilmmen, glass and cermanic 303 Germanics' decorators and filiathers 304 dias avoirements production process workers i.e.c.	1041 1	100-41 1	1.411.1	100111		1411.1										1						100111
V. Purnace, forge, foundry, rolling mill workers	110	27	4	23	19	+	12	17		*						•			•		**	01
040 Pureacemen - metal 040 Pureacemen - metal 042 Noulders and correnators (foundry) 042 Sattha, forgemen 044 Netal maing and treating workers n.e.o. 045 Feitlers, metal dreaters	1000000	101-040	F I DI Fefer	1 01 01 01 01 01 10	100044	1 1 24 1 of of	1000000	10004499	1 1 64 1 11 11				110110					•••••				
VI. Electrical and electronic workers	75	58	17	33	24	•	25	17	8							*	•	-	-0	19		
050 Natio and radar methanica 051 Installers and repairmen, telephone 052 Lineasen, sable jointers 053 Electricama 054 Electricama and electronic fitters	n e 4 H o	***Su	11141	0 4 at pr 1	01 4 4 10 1 1	111001			11141	+(+(102))						1 02 1 of 3		1 00 -4 02 1	1 02 =1 03 -1			
005 Assemblers (electrical and electronic) 066 Electrical ergineers (so described)	10	04.60	16	@ +1	1 11	10 1	1	6.01	-	-						1 -1		05.1	••	84.1	01.01	en 64
VII. Engineering and allied trades workers n.e.c.	4,10	3, 43	67	2,29	1,70	8	1,53	1,12	11	76		1,	15 1,10			18	•	6	•		39	22
060 Sheet metal workers 061 Constructional engineers, riggers 062 Metal plate workers, riveters 063 Day, electric wolkers, outters; truzters 064 Machine tool setters, setter-operators	81455	8 1 4 5 S	11104		41488	t t t ef et		*1 1 *1 6 %	111-11	11190	11144		31114		11110	111100					11144	11110-1
O65 Machine tool operators	76	52	24	54	44	3.6	101		**				0 × 2 × 0									

Table A.4 Persons born in specified Commonwealth countries and colonial ter

Table A.4 Persons born in specified Commonwealth countries and colonial territories: Occupation by Sex by Age by Birthplace - continued

											Aged 15	- 24										
Occupation	All Bir	Birthplaces	2	All Brittsh Caribbean	ttah		Janaloa		Reat	Rent of Brittah Caribbeam	teh		India		Pakistan	g	))ul	Africa (excluding thion of 3.A.)	A.)	Cyprus	10	Malta
	Persona Ma.	Males Re	Renal on Rer	Berachs Males	on Penal	o Perso	sons Malos	a Females	Persona	Males P	enales P	eraona M	Males Fem	Females Persons	ons Males	a Penales	Persona	Males	Penales	Persons	Males P	Penales
VII. Engineering and allied trades workers n.e.c. ontitude																						
067 Fitters, machine erectors, etc. 068 Engineers (so described)	88 44	45	63 wi	42	41		12 21			10	••	28	128	et t	410	+10		60 8		110	<b>1</b> 20	• •
	1888.	68000	n .ge.	11 4 10 25 25 25	0400		4400			010+	00 8 00 90	10.40	10190	1 1 00 1 1						+101 1 +0		11100
	n 19 M	4 40.41	4 -+1 1									17) 64	100									
076 Obach, cårriage, wagen buildere and repairers 077 Daspetore (Betal and electrical goods)	151	- #	14	114						14	• •	11-	10	1 ल					•••	1 -1	1 +4	• •
078 Other metal making, working; jewellery and electrical production process workers VIII. Woodworkers	17 88	27 <b>8</b>	n 1	22 7	19			24 -	11	9	-9 1		8 9		1			ul (1	• •	3 10	3	• •
	2333 • • 6	1 1 0 0 0 0 0 0 0 0 0 0 0 0 0 0 0 0 0 0		9 1 1 1 1 9	91 15 4		000110					82 art 63 1 1 art	co == co = 1 == 1							10 -1 in 10		
	R	30	12	14	9					17	9	1		1					1	16	14	04
090 Texares leather, fur dreasers, follmorgers 000 Diogenetics and bloc regaliers	440	+145		we 24	44.74	_				1.01	•••								•••	1.10	119	•••
os conteres parteres of a sector of the sect	10	8 9	8 4	1010	ef f2					e4 04	49.03	*1.1							i wi	04		60 I
X. Textile workers	58	47	11			1013				10	17	14	13	1					•	68		
100 Fibre preparers 101 Spinners, doublers, winders, reelers 102 Maryers, sizers, drawers-in 103 Maryers 104 Enitters	901 901 907 907 907 907 907 907 907 907 907 907		willing 1 +4 64	Pr 10 1 of of			NN 1 et et	100 1 1 m	04111	*****	+112 1 1 1	491994	401004		00141	00141				11118		
105 Bleachbers and finishers of textiles 106 Dyers of textiles	410	49.10		04.103	00.95					1 72	• •	** *	-						•••	• •	••	• •
E E	4 1	60 P	04 A	P4 4							** 1	** **	** **		+4 01				• •	• •	• •	• •
XI. Clothing workers	2,91		2, 31	1,04		-		-		10	37		1	Ŀ				1	21	1,76	48	1,28
110 Tatlory dress, light clothing makers 111 Upolaterers and related workers	81 3	98	1 <del>1</del> 14	15		21	() e4			-	10	ee 1	-1	-					••	80	27-1	20 er
112 Severs and embrokersers, taxille and light leshbor products 113 Clothing and related products makers n.e.o.	2, 85		1,76	79		CERT.		100		15 41	21.04	40 vi		12 et			01 =4	Let	00.1	85	49.49	36
XII. Food, drink and tobacco workers	42	24	18	21	6		16			4	1	9	9	1		1		•		10		64
120 Nakers and pastry cooks 121 Nakers and maker witters 122 Newers, with makers and related workers 122 Nooi processors n.e.o. 124 Tobacco preparers and products makers	510 of 12 of	N 40 41 10 1		©10+101 I	401401		कल्लक ।	NH101	MO3 1 1 1	0101111		911eie	*****						et 1 1 % 1	No 40 - 1 - 40 - 1	02 <del>10</del> 1 22 1	1.1.120.1

XIII. Paper and printing workers	130 Makers of paper and paperboard 131 Repr Products makers 132 Compositors	135 Printing press operators 136 Printers (so described) 136 Printing workers n.e.o.	IIV. Makers of other products	140 Workers in rubber 141 Workers in plastics 142 Curtesen 1.e.c. 143 Other production process workers	IV. Construction workers	150 Bricklayers, tile setters 151 Makens, stone outters, slate workers	LAR TARTENERS, COMMAN INLANDERS, 155 Builders (so described); clerks of works 156 Construction workers n.e.c.	XVI. Painters and decorators	160 Aerographers, paint sprayers 161 Painters, decorators n.e.o.	XVII. Drivers of stationary engines, cranes, etc.	170 Boller firemen. 171 Grane and holst operators; slingers	construction mach. Boiler scalers	174 Stationary engine, materials handling plant operators n.e.o.; oilers and greasers	XVIII. Labourers n.e.c.	180 Bailway lengthmen	LaDourers and unskilled trades n.e.o. 13. Chemical and alled trades 13. Exgineering and alled trades 14. Doundries in regineering and alled trades 14. Toxtiles (not taxtile goods) 14. Toxtiles (not taxtile goods) 15. Coke overs and gas works	186 Glass and ceramics 187 Building and contracting 188 Other	XIX. Transport and communications workers	190 Deck, engineering officers and pilots, ship	barg	and fight engineers 103 Drivers, sotormen, firemen, railway engine 104 Dailway guards 105 Drivers of chaes, oaches, traam 106 Drivers of chaer voat passenger wehicles	197 Detware of road goods vehicles 198 Dispectors, supervisors, transport 198 Shunters, politismen		205 Was and tram conductors 206 Porters, Licket collectors, railway 207 Sterendors, dock labourers 200 Lorry drivers, dock labourers 208 Workers in transport and communication compactions n.e.o.
	**	400	86	8838	17	10	401	24	16	23	r 4		51	3,47	•	2822-	21 21,62	2,03	69	22	1 4 2 2 2 2	g 1 8	41- NI- 4	8820 1
13	51 4D +4		2	810 10 <del>1</del>	17	10.1	404 II	24	8.97	22	P.4		12	3,24	0	82 82 80 80 80 80 80 80 80 80 80 80 80 80 80	27 27 1,48	1, 90	00	22	1 4 4 0 0 10	19	44011-4	3200 1
21	1811	00 1 10	32	1000						,				23	•	नडाला		13	1				18111	8111 1-
8	****	10 10	80	8698 8698	9	-11		13	64	17	10 17	• •	0	2,40	9	418 88 19 19 19 19	3 22 1,16	1,19	•	4	14804		40114	1880 or
*	et ef 1	et et a	35	19*9		-		13	-10	17	1010	••	•	2,19	9	38~3-	22 23	1,10		*	14804	010	****	888 er +
18	121	NF 1 10	24	815 815	•	• •		•				• •	•	21	•	संख्या जा ।			•	•		+( 1 1	1.00 1.1.1	
	-142.1	1.1.4	37	e 01 55 15	-0	et 1	++ 1.93	8	10 10	6	61.10		4	1,37 1,		0.9 mm 1	1 22 23	48		н.	1 1 49 00 44	10 1 4	50 00 1 1 I	111 111 111 111 111 111 111 111 111
																								0 10 00 H
														F										8911 I
																								2011 I
_																								9414 1
•	6 02+6	et et et	*	ल ल छ ल	7		110	n	1.95	*	न न	••	84	37	•	011-10-4-1	40 II	46	04	14	1 19 10 41 1	*11	114014	0.414 1
	1011	1.1.4	10	1 01 44 74					••		• •	• •						3					10111	
			*					1	1 11	1			1	36		이었어요 !	H + 51	12		01				10 ve i i i
																								10+111 I
																								02+4++1 1 Noter 1 1
			10	40 (N (N +4	*	-1	1 03 +4		60 IS	1	-1	••	•	12	**		1 415	11		*1		10 I I	1 1 41 44 1	19911 1
04		• • ••	80	40 et et et	*	+1.1	1 01 +1	2	***	1	et 1	• •	•	25	1		1 412	п	•	1	•••••	10 1 1		199111
		•••	*	1 -1 -1 1	•	• •		4	• •		••		•	*			1.1.05		•	•				

											Aged	15 -	26										
Occupation	1 I II	All Birthplaces	Ices	All Brittle Caritteean	british bbean		Jamaica	tea	No.	at of British Caribbean	ritish ean		India		2	Paktatan		Africa (excluding Union of 3.A.)	tea uding		Cyprus	or Malta	5
	Persona	Males P	Premia 1 cm	Persona No	Nalos Rea	also Per	torns Mal	les Be	saless Person	ons Males	s Pecalo	e Persona	Males	Numbers	Pursces	Males P	buales R	rsona Na	ites Per	ales Per	uctras Na	les P	aaltes
XX. Warebousemen, storekeepers, packers, bottlers	1,18	76	42	68	-	35	35	17	18 4	18 3	1 16	17 20	15	5	+	*	•	4	10	8	+		
210 Warehouseses, storekeepers and assistants 211 Packers, labellers and related workers	22	35	320	8.8	22	10.01	8 27		16 1	12	18 1.	14 15	14	+1-17	80 wi	et et	• •	10 +1	101		+1.15	ef 15	11
XXI. Clerical workers	5,01	1,62	3, 39	1,07	. 12	74	45	14	IE	62 1		43 2,70	22	1,97	19	0	10	99	30	36	60	17	22
220 Typists, shorthand writers, secretaries 221 Glarus, eachiers, office smolline operators 223 Givil service security officies 223 Givil servate, local mathority officials	2,91 2,91	1, 57 -	1,98	52 -	.12.	100	38 '	1.81	1001	221	101	222 1,23	N 41 1	1,21 75 1	951	101	041	22.	*( 00 )	20 16	54 24 14	1 00 1	40 I
(so described) XXII. Sales workers	** 2	5 <sup>12</sup>	29	-		1 10						- 1	- 58	12			• •	4 14	-1 10		15	-1 0	1 10
200 Proprietors and managers, food males 201 Froprietors and managers, corridod males 202 Rupp salament and assistants, food 200 Rupp malesent and assistants, food	40.00	4000	1448	X 60 49 00	4 04 04 04	1 1 21 19	1 4193 4	1 -1 -1 ()	1 1 10 10	Internet	Field I	1114			1 41 1 42	1.1.1.00	1 +1 1 15	ed ed 3 PD	et at 1 at	1118	+1007010-	et 1.0190	10214
2.4 Foundamen (tread, milk, lauratry, 2.5 Street vandors, hakkers 2.5 Garmage proprietors 2.57 Commercial travellers, 2.57 Commercial travellers,	N#1 P	1741 1-		111 -							111 -	+E 04 E 40			w100 8 8		• • • •					ल्स् । ग	
238 Finance, insurance brokers, financial agents 239 Salesmen, services; valuers, auctioneers	-47.17)	- 49 97				• •											• •	ed ed	et et		+< 1	-1	
XXIII. Service, sport and recreation workers	3,95	2,12	1,83	1,83	70 1	.13	80	38	**	,03 4	42 6	61 49		27	n	n	•	15	•		45 1	.,08	37
250 Fire briggie officers and men 251 Poile officers and men 252 Poilean, interpret and men 253 Nullenn, interpret 254 Breen, barnada 255 Martin, bard 255 Setting house, hots, weepers, housekeepers, 255 Setting house, waiters, counter hands 255 Setting and astrons 255 Setting and astrons 255 Setting house, waiters, counter hands 255 Categories and related 356 Categories office keepers 255 Categories office cleaners 255 Categories, office cleaners 255 Categories, office cleaners 255 Categories, office cleaners window cleaners 255 Categories, office cleaners window cleaners 255 Categories, office cleaners window cleaners	4899 18 1 8 8 8 1 1 8 8 8 1 1 8 8 8 1 1 8 8 8 1 1 8 8 8 1 1 8 8 8 1 1 8 8 8 1 1 8 8 8 1 1 8 1 1 8 1 8 1 8 1 8 1 8 1 8 1 8 1 1 8 1 8 1 1 8 1 8 1 1 8 1 8 1 1 8 1 8 1 1 8 1 1 8 1 1 8 1 1 8 1 1 8 1 1 8 1 1 8 1 1 8 1 1 1 8 1	2000-100 20223 21-12-20	11111 2898 81148	14011 20242 21184	14011 1058 01141	····· 28*# 8··##	2442 10.11			म । नवा । मध्यम् क्षा । क्षिम्	14011 1600 41141 	·····································	에이에 이야 10 11100여	11111 4011 01110								·····	11111 1000 01114
264 Launderers, dry cleaners and pressers 265 Athletes, sportasen and related workers 266 Hosnick or ward orderides: abbulance men 267 Service, sport and recreation workers n.e.e.	12 15 27	2 8		12 1 4 1 8 1 8	541 @	·	8 · 9 *	014 4	0 19 1					01.1.1.10	111 -1	1 1 1 el		01 8 1 10		64 K I 1 14			10 a a a
XXIV. Administrators and managers	20	17	-		*	1	61	1	1	1	1	- 1	10		1	1		*	•	1	64	1	
210 Ministers of the Crowny M.Fm. (n.e.c.); remion government officials 211 Local authority senior offices 223 Managers in statistical alled trades 223 Managers in wildling and production n.e.c.	1.101.1.01	1 1 69 7 1																					
275 Personnel managers 275 Canas managers 277 Compary directors 278 Managers n.e.c.	ㅋㅋㅋ엄		1 1 1 03	1110	1 1 1 1 1	1114			1114	1114	1114					Left 1		1.01.1.01	1.01.1 vit		1.1.4.4	1.1.4.1	1114

XXV. Professional, technical workers, artists	200 Medical practitioners (qualified) 201 Dental practitioners 202 Narmeolots, dispensers 203 Thurmeolots, dispensers 204 Nudlographere (medical and industrial)	285 Medical workers n.e.c. 286 University teachers 287 Trachers n.e.c. 288 Civil, structurel, municipal engineers 288 Mechanical engineers	290 Electrical angineers 281 Technologists n.e.o. 282 Chemists: physical and biological	295 Authors, journalists and related workers 294 Stage managers, actors, entertainers, musicians	295 Paintors, sculptorm and related creative articlata 296 Accountants, numberstrust, comments			313 Inboratory assistants, technicians 314 Technical and related workers n.e.c.	ANY: ATTRed forces (Mrtian and Joreign) 320 Armed forces (U.K.) 321 Armed forces (Commonwealth and foreign)	XXVII. Inadequately described occupations	330 Inadequately described occupations
4,48	2,66	41804	22	No o	8	23	40105	5n 1	8 21*	2,20	2,20
1,46		04 4 00 W of	200	N 40 40	8	43	101 1 4 4	<b>a</b> * :	<b>n</b> 97	1,36	1,36
3,02	N10-10	NIMIT		14 10	*	41	+++	011	শ অল	84	84 3
1,78	1,555		1.00		1	eu 1	1 1 1 10 +4	0+1	0 44	1,39	1,39
16 1,		et 1 00 1 1	1.01			00 1	1.1.1.4.4			76	76
1,62 1,	110010				-		11141	91.	n 1	63	63
1,00										8	80
+										49 41	49 41
96 78										1 49	1 49
8 12										27	27
99										22	22
1,28		N 10 4 H								\$	53
18	1 1 10 -4 1	ल । श क ल	01.05		n eu	12	14185	9 11	9 10 1	37	37
42	N 1 1 1 1 1			1 -1 -0	• •				<b>en</b> 14 1		10
24	11811	11411				10 1	1110-0	••	- 1-		8
15		1.1.4.1.1		-11		01	t t t et et				9
	1.18-1.1									**	**
.00	11504		1.04			10	1	00 et	<b>FN</b> 1 00	8	
25	1.1.19.06.1	1 1 +4 50 3									10
75											3
18											22 1
											12 10
	(10)11									0	0

											Aged	d 25 and	1 over										1
Occupation	I TIV	All Birthplaces	lacea	20	All Brittah Caribbean	4	Jac	Jamaica		Rest of Cart	Rest of British Carlbbean	-	E	India		Paktetan	q	Duice	Africa (excluding Union of S.A.)	k.)	Cyprus	or Malta	
	Biracia	Males	Pena lo a	Persona	Males Pr	Tenn Ice P	versons M	Males Pro	Penales Per	recre Na	Males Fema	males Persons	one Males	les Penales	Persons	s Males	Penalas	Persona	Males 1	Females R.	LISCUS	Males Pe	Feanles
6 CONTRACTIONS COMPLIAND																							
Total Economically Active (Aged 25 and over)	132,10	94,79	37, 31	61,40	41,14	20, 26	38,60 2	25,49 1	13,11 2	22,80 15,	65	7,15 37,	,67 26,	55 11,	12 9,92	2 9,38	4 54	7,37	5, 58	1,79	15,74	12,14	3, 60
I. Farmers, foresters, fishermen	8	17		11	10	1	w	9	•	10	4	1							•		64	*	•
000 Fishermen 001 Parmere. farm managers, market gardeners	1 10	1 - 1		-1.53	1		1 -1	1 -1		• •			1 10	¥ 00	1 -1		••	•••		• •	1 -1	1 -1	• •
000 Agricultural workers n.e.o. 003 Agricultural machinery drivers 004 Gardesers and groundesen	10 I P- M	10 I Pr M	0111	10 1 10 0	00 1 40 0		el 193 e	+ ( # ) +		64 I 64 -	e4 1 04 e		04 4 04 1	vef 4 02 1							1.1.1.		
II. Miners and quarrysen									• •	• •				61				1	1	•	• •	•	
Coal	-	**		1	*1		*1	1				1						•	•	•			•
011 dont mine - other tuderground workers 015 dont mine - workers above ground 015 dont miners (so described)	1 1 991	1 1 201																	1.1.4	••••			• • •
014 Morkers below ground n.e.c. 015 Surface workers n.e.c mines and quarries	02.44	Net		N 1	NJ H		D4 8	04 8	•••	••			1 -1	1.4						• •		• •	• •
III. Gas, coke and chemicals makers	76	69	t	55	8	0	34	32	**	21	18		14	12	2	64	-		•	•	<b>c</b> e	**	
020 Purnacemen, coal gas and coke ovens 021 Chemical production process workers n.e.c.	22.25	255	11-	212	22	110	18	14 18	1.64	40 en	8 01	1.92	14	121	1.04	1 14		110	1.82	•••	1 01	1 01	• •
IV. Glass and ceranics makers	37	36	64	14	12	<b>C</b> 10	10	-	-		+	•		9	- 10	0 10		1	1	•	9		•
030 Dermato forwars 033 Diama forwars 023 Wirmaceman, kiinaan, giasa and eeramio 033 Dermatos desorators and finishers	1201	14101	10111	1901	1001	10111	1 02 62 1	1001		1411	1.411			1011	1911	1911			1.1.00.1		1011	10011	
UNA ULARS AND CONTRAIDE PROCESSION Process Workers N.C.		**		•	•	•		•				-						•	•	•	-	1	•
V. Furnace, forge, foundry, rolling mill workers	1,97	1,85	12	1,26	1,16	10	1,04	94	10	22	22	1	46	45	1 17	7 16	I	4	*	•	+	+	•
040 Furnacemen - metal 041 Solling, tute mill operators, metal drawers 042 Moulders and correnters (foundry) 043 Sattlars, forgenen 044 Motell making and treating workers n.e.o. 045 Fettlers, metal dreasers	8821°8	8881*2	0941940	고려장이가의	6140 681 683 844 84	00 e4 40 8 e4 00	12 28 29 21 2 2 2 2 2 1	\$13°°8	00 et # 1 et 01	****	****					***		1 -1 -1 01 1 1	1 of of 0 1 1	• • • • • • •	*******	ed ed 04 1 1 1	
VI. Electrical and electronic workers	2, 91	2,36	55	1,38	1,01	37	82	8	59	90	48	-00	88	78 1	10 8	8 8	-	29	25	+	28	34	*
080 Madio and radar mechanics 081 Emataliers and repairmen, telephone 082 Elements, suble Jointers 085 Electrician and electronic fitters 054 Electricial and electronic fitters	181191 181381	31 48 48 15 15 15 15 15 15	11141	42334	1233*	11181	កដីតនីស	10 20 20 30 30 30 30 30 30 30 30 30 30 30 30 30		410.450 4	40.4 M H H	111011	22482	11241	1 1 1 20 1			****	*****		*10 1 01 -1	400 100 44	
055 Assemblers (electrical and electronic) 056 Electrical engineers (ac described)	99	15	NR I	41	10 10	192 I	24	-	8'	-	ti el	91	20	40.04		~~~		10.04	+1.00		ia el	ed ed	41

4				ət 1	t et.	*	•		**		ro 1	64	1 -1 1 1 -1	• •		•	1,80	8"	1,26	*		*	
79	0	10 01 14 14 N	ed 90 00 90 ed	4 60	1.00	2	49	8010110	35	17	10 04	0	1.01.1.1.1	** 1	+1	•	92	76	13	47	11:21	6	1149344
2	10 44 44 97 97	F 01 4 4		40.04	11-	10	49	90179 I 410	37	17	10 M	0	1.02 1.1 +1	wf 1	**	•	\$1.52	1,26	1,32	49	81 19 1	11	1.1.4.4.4.00
m					1.01	•	•			• •		69	11000	• •				04 A	***			1	
48	of 1 1 49 10	* 1 Q N	1.1.41.1.1	** *	1 92	•			5		na 1	64		• •	**			-1	0149	7	04 ert 1 97 ert	7	rel 8 04 02 ed ed
19		4180		*1.1	4.10	•		+10111			New	*	1 (	• •	+1	•	11	10.1	64	-10	P0 e4 1 # e4	90	00 8 04 02 e4 e4
1				• •	• •	*1	4			• •				• •	•	•				•			
63	et et 1 PD et	010 M	****		19	2	4	1 1 20 1 1 20		1.4	1 et	1,18	22 22 1 1 1 1	=		0	13	10.1	10 10	11	44(6)	1	
99	44 41 1 197 44	040n	* 1 * * 1		19		*	1 1 00 1 1 00	5	l et	f et	1,18	2 02 F 10 F	=		9	13	P2 1	10 10	11	** 1 17 1	I	
3, 32	400000	36 5 1,04 10	****	50 <del>1</del> 4	89 S	20	22	904110	9	110	110	2	김유지역의	1.41	+1	10	17	10 10	1940	29	a. 134	11	44 00 00 VF 44 04
3, 53	000.000	43 5 1,04 10	******	15	e 12	22	23	10 04 00 1 1 M		+4.95	110	35	115 <sup>0000</sup>	1.0	+	42	43	11 8	16	36	10 44 1 10 PO	20	-193 04 10 04 Pr
35			11001	-11	1.04	11	'		15		*#	15	0001001	1.1	04	10	84	91	32	11	1-1-1-0-1	19	~~~
2,07	8 I I 8	0 1 0 0 20 1 0 0	8) 90 <del>11</del> 11 11 10 11	<b>ef</b> ef	40	19	1,08	80 · · · · 5	10	art 04	09. 8	18	49 (51 oct 10) oct	otot	•	40	13	10 -1	10 10	3.6	17000	15	
2,42	e · · 25	34 58 8 8	8985-	-	401	80	1,08	01 10 11 10 11 10	20	-1.04	91	33		-1-1	61		52	10	74	36	10 10 10 10 et	34	0.9×0.10
1,36	11104	g	N 1 8 8 1	40 <del>4</del>	14	22	*	**** 1 1 1 10	16		0-1	10		• •	+	**	1,91	**	1,60	36	*****	17	01 00 +1 +1 +1 +1 +1 +1 +1 +1 +1 +1 +1 +1 +1
3,96	000000 000	22.000	4000 ·	10 14	10.12	40	1,95	1, 01 2, 01 10 10 10 10 10	16	400	0.4	18	10101111	** **	*1	10	30	10	-00	64	10 4 01 10 1	16	01-12-10 01 1 10
5, 32	*****	1,25 71 6	118 83 40 40 40	0 10	19.19	62	1,99	1,62 10 11	32	40.04	21	28	00110	47.45	64	0	2,21	1) el	1,65	8	80034	8	****
1,71	11109	3101	02 + 15 <del>1</del> 1	10 49	110	33	4	wheel 1 1 1 20	31	-	12	10	10 01 1 02 01		10	9	2,75	苦!	2,31	37	******	36	404410 404410
6,03	10°°Z\$	98 4 1,27	1 0 0 0 1 0 0 0 0 1 0 0 0 0 1	-9 00	°5	83	3,03	2,49 201 201 201 201 201 201 201 201 201 201	21	04	04	36	@10+419.N	45.04	*1	0	9	10 N	00	89	81-441	31	000410
7,74	2400 m	1,59 1,29 1,29	656664	80	9 59 6	32	3,07	2,50 202 14	8		23	19	***	40.94	*	14	3,18	822	2, 39	1,26	\$3#8N	67	9 2 1 2 2 0 0 1 2 1 2 2 0 1 2 1 2 1 2 0 1 2 1 2 1 2 1 2 1 2 1 2 1 2 1 2 1 2 1 2
2,03	41104	G 1 01+4	N 1 6 6 1	0.4	1 W 1	30	10	et et et 1 1 00	35	C0 1	212	16	10 10 10 10	1.1	13	10	4,88	섞이	3,74 21	47	0100874	42	o 있 i i o i i i
11,25	327.228	1,56 2,61 33	22554	24	• 8	1,02	3,81	2, 92 35 28 28 25	99	10 10 I	102	2,12	1,04 44 25 4 4	37	4	19	1,74	1,11	34	1,83	24 20 20 20 20 20 20 20 20 20 20 20 20 20	6.5	******
13,28	25 1,04 93	2,25 2,85 2,83 34	9966 <sup>4</sup>	8.0	6.95	1,41	3,86	2,95 36 29 1 29 29	1,01	25	88	2,43	1,07 55 4 18 18	17	-	25	6, 62	2,02	3,96	2,30	84 28 1,06 6 1,06	1,07	6 10 0 0 0 0 0 0 0 0 0 0 0 0 0 0 0 0 0 0
-				ers ers	Prov	2				Kors									.e.e.		E		
VII. Engineering and allied trades workers n.e.c.	erofarago" arative for the state of the stat	065 Machine tool operators 5001 maters, tool noon fitters 067 Sitters, machine erestors, sto. 008 Expineers (so described)	009 Disctrom_parkers, dip platers and related workers 070 Flumbers, lead burners, pipe fitters 011 Fean workers and stampers 012 Metal workers n.e.o.	074 Presistor instrument makers and repairers 075 Goldsmittes, silversmiths, jewellery makers			VIII. Woodworkers	080 Carpenters and Joiners Cabiter makers 082 Sayars and wood working machinists 082 Coopers, hoop makers and benders 084 battern makers 085 Woodworkers h.e.c.	II. Leather workers	090 Tarmers; leather, fur dressers, fellmongors 091 Shoemakers and shoe repairers 092 Outters, lasters, sewers, footwear,	and related workers 093 Leather products makers n.e.c.	Textile workers	100 Fibre preparers 101 Spinners, doublers, winders, reelers 100 Marpers, sizers, drawers-in 100 Wenters 104 Kuittere	105 Biteschers and finishers of textiles 106 Dyers of textiles	10: TEXCILE INDITON AND FEASTED FLOADULE AN AND EXAMINETE N.S.C. 10: Textle Fabrics etc. Production process	workert9 n.e.c.	XI. Clothing workers	110 Tatlores drees, light clothing makers	and light leather products makers n.	XII. Food, drink and tobacco workers	120 Bakers and gastry cooks 121 Duchners and mest cutters 122 Ensempt, wire makers and related workers 123 Pood processors i.e.c. 124 Tobacco preparers and products makers	XIII. Paper and printing workers	130 Makers of paper and paperboard 132 Compositors sakers 132 Compositors sakers 133 Printing Press of persons 134 Frinters (so described) 136 Frinting workers n.e.o.
IA							LA		. H			×.					X			X		×	

										Y	Agod 25	and over										1
Decupation	A11 B	All Birthplaces	003	All B Cari	All Feitish Caribbean		Jamaica	ca	Theat	Rest of British Caribbean	fah	P1	India		Paktstan	g	(exc Union	Africa (excluding Union of S.A.)		Cyprus o	or Malta	1.
	Bersons	Males Po	Renale n Persona		Males Rena	alos Persona	con Males	os Renales	Persona	Males P	mains P	anon a	Males Pen	enales Persons	ns Males	Penalos	Persons 1	Males Fon	naleo Pers	Taxa Mal	on Pera	mailes
XIV. Makers of other products	3,34	2,32	1,02	2,29 1	1,50	79 1,	64 1,	03 61	65	47	18	55	41	18	21 21	-	8			16	11	1 .
140 Morkars in rubber 144 Workers in plation 144 Chaffamen in e.e.a 145 Other production process workers	1,30	1,10 55 16 49	81138	2888	89 42 89 92 89 92	8484	4433	50 35 16 16 10 10 10 10 10 10 10 10 10 10 10 10 10	8383	610 9 0 0 0 0 0 0 0 0 0 0 0 0 0 0 0 0 0 0	4440	23 9 7 8 7 8	2000	4040	11 22 6 6	1111	+4 04 10 14	4 (N 19 19		P= +4 #) (0	10 1 00 M	-
XV. Construction workers	86	86	•	57	37		#	- 11	13	13		11	11				9	9	,	11	11	
150 Brickingers, tile setters 151 Macond, torne sutters, sinte workers 152 Planteers, commert finters.	10	10		14 5	14 5	• •	210	10	10.1	101		01 ef	00 <del>- 1</del>				1+1	1 11		PL 1	07 1	
terrazzo workere 153 Buildeng (so described); slerks of works 154 Construction workers n.e.s.	8029 8029	*92		r 2 92	rug	61.1	959	920		-1011-		1.4104	1 eri Pa		1.1.4		-11-	~ 1 *		140	1.47.03	
XVI. Painters and decorators	1,50	1,42	10	1,14 1	1,06	80	81	75 6	55	31	61	8	8		4			n		21	51	
160 Aerographers, paint sprayers 161 Fainters, decorators n.e.c.	39	38	-	*8	22	effs	118	20 25	13	13 18	1 00	14 10	ei 10		1.4		e4 02	-101		20	10	1.1
XVII, Drivers of stationary engines, cranes, etc.	1,66	1,65	1	1,07 1	1,06	1	20	69 1	37	37		29	2		10 10			8		12	12	,
170 Boller firemen 121 Chenne should operatory slingers 172 Chernetors of enreth movitae and others	202	98 28	• •	20	34		222		12	12		12	99		14 19	11	© I	101		40		
	80 CH	P3 C4	• •	03 00	01 DJ				स ल								• •					
operators n.e.o.; ollers and greasers	22	54	1	36	35	1	23 2	1 22	13	13	•	9	9		10	•	•	-	,	9	9	1
XVIII, labourers n.e.c.	16,65 1	15,42	1,23 1	10,58 9,	9,56 1,	02 7,	17 6,4	47 70	3,41	3,03	32	1,71 1	. 60	11 2,	94 2,94		44	39	10	98	53	-13
100 Failway lengthmen Labourears and unskilled workers n.e.o.	2	35	•	31	31		14 1	- 91	17	17	•	64	64			•	+1	4		1	-1	•
181 Chemical and alled trades 182 Experimenting and alled trades 183 Fouribres in engineering and alled trades 184 Textiles [not textile goods] 186 Ooke overst and gas works	5,15 2,08 2,28 2,28 2,28 2,28 2,28 2,28 2,28	4,85 1,04 25 25	00441	2,91 2, 52 16 16 16 16 16 16	N8973	1 4 0 G 1	12811 12811	11 000 11 000 11 000 11 000 11 000 11 000 10000 1000 10000 1000 1000 1000 10000 1000 1000 1000 1000 1000 1000 1	1997-9	28500	1.00 (1.00 1	~883~	000 4 4 00 00 0 4 4 00	में (कन्द्र)	1,57 1,57 37 1,51 37 57 4 4		P Q 1 N M	0100 1 01 01			-	1.41.1.1
186 Glass and coranics 187 Building and contracting 180 Other	1,32 6,93	1, 31 6, 14	5000	2,06 1,4,04 4,	23 23 4,17	57 27 67 3,08	21 18 70 08 2,64	18 3 70 1 84 44	37	2°22	1 1 10	neg	10 Q	1100	15 25		4 9 9 T	40.9		40.4	480	114
III. Transport and communications workers	9,81	9,13	68		5,10					2,35	15	2,74 2	,49				45	44	1	8	15	
190 Deck, angineering officers and pilots, ship 191 Deck and enginarcom ratings.	40		•			,		•	'	•	•	-	-12		-	•	**	-1		+1	+1	
barge and boatmen 192 Alrearst pilots, navisators	1,45	1,45	•	22	55	1	-	. 9	16	16	*	81	61		24 24	•	13	13		10	10	
and fight engineers 13 Ervers, motoren, firemen, railway engine 194 Railway guardo 196 Ervers of buses, coaches, trams 195 Ervers of other road passenger wehicles	85258 81138	83388		- 31252	19555		10820	100.95	140.04	14284		401-010	4-101-101-				1.100-01.1	1 1 20 44 1		10190	1 11 1 1 1 1	
137 Distorte of read goods vehicles 138 Dispectory superiory, transport 138 Districts, politicsen	32	38 28		57 25 25	5 2 2		3~2	50 23	61 4 8	10		11 4 11 12 4 11	10 4 10				10 1 01	92 I DI		511	511	
	25822	80 8 6 6 6 6 6 6 6 6 6 6 6 6 6 6 6 6 6 6	1 10 1 11	400000	1 4 1 8 1 1 1 1 1 1 1 1 1 1 1 1 1 1 1 1	14014	roola.	14114 MIN 141	- 9 N G O	P= 99 ert 10 01	19990 1 1	*23523	6 1 9 6 1 6 1 8 6 1 8 1 8 6 1 8	18011	PR 1 1 DP 1		44001		1 -1 1 1 1	10.404		1.01+1.1.1

1,256 1,256 1,257 1,27 2 5 2 5 1,10 1,10 1,10 1,10 1,10 1,10 1,10 1,	5,05 3,43 1,62 2,60	2,57 2,29 28 30	14,62 7,75 6,87 2,36	990 0	4, 21 3, 31 90 48	1,23 1,48 42 3 1,23 1,03 20 10 85 39 46 10 85 30 46 15 30 20 10 30 20 10 1 1 10 1 10 1 10 1 10 1 10 1 10	62 57 5 5 66 40 - 2 66 40 - 2 6	15,78 8,56 7,22 6,78	200000	59         22         36         12           3,75         2,53         1,22         80         12           1,75         2,53         1,57         80         42           1,36         45         53         62         62	1,84 27 1,57 1,57 1,8 11 3 1,57 1,5 11 3 1,5 1,5 1,5 1,5 1,5 1,5 1,5 1,5 1,5 1,5	2,52 83 1,69 1,07 6 6 46 62 75 29 46 62 73 60 13 26	1	26 27 27 28 27 27 27 27 28 28 27 27 27 28 28 28 29 29 29 29 29 29 29 29 29 29 29 29 29	11 25 25 25 25 25 25 25 25 25 25 25 25 25
205 Bus and trees conductors 205 Stevedores, ticket collectors, railway 207 Stevedores, dosk laboarers 208 Lorry dirtwirs' mates, van guards 209 Lorry dirtwirs' mates, van guards 200 Horter in trees, van guards 200 Horter in trees, van guards	XX. Warehousemen, storekeepers, packers, bottlers	210 Warehousemen, storekeepers and assistants 211 Packers, labellers and related workers	XXI. Clerical workers	220 Typists, shorthand writers, secretaries 221 Cleris, cambiers, office machine operators 222 Clui service excentive officers 223 Clui service is a utbority official (so described)	XXII. Sales workers	230 Proprietors and managers, food sales 232 Proprietors and managers, food sales 232 Supp salessen and assistants, food 238 Supp salessen and assistants, nor-food 234 Rundssen (pread, milk, laundry, 235 Street verdory, hawkers 236 Garage proprietors 236 Garage proprietors	PO PO	XXIII. Service, sport and recreation workers		56 Pestaurateura, wi 57 Cooka 58 Kitchen handa	arrise worke 60 Caretakers, of 61 Chimney sweeps 62 Charwomen, off 63 Sairdressers,	264 Launderers, dry cleaners and pressers 265 Athless, portamen and related workers 266 Baptial or ward orderites ambulance men 287 Service, sorr and recreation workers h.e.e.	XXIV. Administrators and managers	270 Ministers of the Crown; M.P., (n.e.c.); enclor governent officials 271 Local muthority sentor officers 273 Managers in rulatering and sontresting 278 Managers in building and contresting 276 Managers in mining and contrestion n.e.c.	215 Ferentrei managers 218 Sates managers 217 Gangary directors 278 Managers n.e.o.

		. 1	***	96	121	• •	2	00.00 44 44			1.4	69	1.4111	*800	101100		•		11119	
+140 01	-	11	28	42	* g-	• •	57	310.4	1.00 -		101	4,00	14414	1,84 20		10 I H	12	15		110.110
400	+1 1	3	29	70	12-	• •	64	22200	1.05 -	. 0	-11	4, 69	10414	2,06 88 47	10 H H H	52 1.4	12	18		1.87 1.98
	• •	•	64 es	-	1 25		9	1 01 -1 10		,		19		17440			-1	•		
0199 ed	• •	24	10	26	- 12 G		17	120.14	1 -1 1	5	¢4 04	47	vel 1 47 1 vel	60 m² 00 m²	@ PS 1 40 B		R	16	*****	419 130
42 M) 44	• •	27	8-	1.32	88°	-	8	1545	1.00.1	97	00.00	99	əl 199 1 et		19.000		4	16	<b>જ</b> નનન્ ।	+(10 1 11)
		21	+1+1	25	0.91		+	1.01.1.01			• •	•		al vi 3 vi				•		
18	• •	25	10	3	rig n	- +1	44	6 19 01 DA	101	4	7110	11	1.41.1.1	12 17 12	101111	रेत् भ्य भा	-	17	80 1 ed 1 04	-100 1 10
01		27	17	78	932	1	48	9.00 NM	1.0.1	10	71 LO	80	1.41.1.1	*****	1.02.1.1	th wi et	.04	17	99 I et 1 00	+100 1 00
	• •	36	28	4,80	2,92	~	3	+10.4 Å		47	1.60	1,42	1.1.1.493	2500	89.180	10	r	15	61 <del>-1 -1</del> 1 95	10 1 00 10
89**	• ••	1,00	01	4,66	4, 23	15	1,85	16028		2	4	1,43	N 8 8 4 1	1839	10 4 1 4 00	010	22	1,25	10 17 17 17 17	8 4 4 6 4
80 <sup>80</sup>		1,36	95 41	9,46	3,00 6,00 13	10	2,38	12 70 85 85	121	41	9 T T	2,85	N 9 9 0 19	#2833	30 11 11 11 11	8 .3	53	1,40	2021S	6.5 8 S
101-1		32	2.80	72	34	•		1 01 01 93		+		1,73	1.1.1.1.00	2.55 0 E	载 - 128	30	64	1	+1111	
280	•	15	38	18	wE .	01	16	01 04 we 01	1.41.1	64	11.4	92	* * *	10 to \$6	-+ + + 10	40 Pr	12	0	eff0 1 1 ef	10110
83		88	33	1, 53	1,15	10	24	04 <del>49</del> 90 10	1	м	01 -0	2,65	1 =1 =1 1 01	* 986	92 · + 53 9	22 23 23 23	14	10	02.02 1 1 ert	1.01.1.95
190 I -	- 1	78	10	43	20	•	12	1 10 01 24		•	• •	3,16	1111-	222 122 122 122 122 122 122 122 122 122	5 · · 28 ×	1,05	85	•		
8324	. 4	83	20	40	-181	1	12	e(93-1-9)	art and art	64		97	1 1 00 at 1	019 <u>10</u>	→ 1 1 0 1	8-19	0	+	11411	1110
8300	- 44	1,71	1,17	8	110 655 -		24	4889	** ** **	14		4,13	1 1 10 -1 -1	~488	평 * 1 중 **	1, 15 10 1	12	+		1110
Big i e	'	1,10	16	1,15	2.5	'	30	10140		-1		4,89	11110	88 89 33 1 9 8 9 8 9 8 9 8 9 8 9 8 9 8 9 8 9 8 9 8	1,82 45 55	1,43	10	1		
2 23 10 11	**	1, 50	68	1,21	1,16	64	28	910 H 10	#8 FQ #8	+	62.44	1,89	1-1-12-1-1	*282	n 1 1 10 n	44 4 20	11	13	ad (5) and (1 and	1010
1,1 2,2 2,2 2,2 2,2 2,2 2,2 2,2 2,2 2,2	स	2,60	1,62	2,36	1,80	eu	48	*9*S	+1 (1) +1	-	0.4	6,78	1 4147 4149	21222	1, 27 1 1 1 2 1 2 1 2 2 1 2 2 1 2 2 2 2 2 2 2	1, 87 4 62	26	14	80 50 of 1 of	10110
80 · · ·	•	1,62	2.8 34	6,87	3,86 2,96	10	8	N 0 0 9		-	10	7,22	1 -1 1 -1 10	1, 18 18 18 18 18 18 18 18 18 18 18 18 18 1	1,57 2,57 10-1 17	1,69	13	19	92 ef ef 1 10	64 10 E

																							1	
											Agod	25 and	OVET											
Geeugation	TIM	All Birthplaces	aces	A0	All British Caribbean	6.	788	Jamalos		Reat of Cart	Hest of Beitish Caribbean		India	4		Paktatan	-	Union	Africa (excluding Union of 3.A.)	7	Cyprus	Cyprus or Malta		
	Per ao na		Punaloo	Males Penales Persons	Males	Males Remains Persons	-	Males Pet	Petales Per	Persons Ma	Males Pesa	enales ferec	roona Males	n Penalos	Hereco.	Males	Regular Persons	Persona	Males Penales	males Per	Persona Ma	Males Pen	Penales	
XXV. Professional, technical workers, artists	13,86	7,31	6, 55	4,31	1,20	3, 11	2,19	39	1,80 2	2,12	81 1,	31 6,	46 4,	14 2,33	2 56	41	11	1,88	1,08	8	63	\$	15	
280 Medical precitioners (qualified) 281 Dental precitioners 282 Marmests, dispensers 283 Frarmacists, dispensers 284 Medicgreghers (medical and industrial)	1,45 21 4,74 6	1,14 21 28 28 4	32 4,46 4.8	36 3,03 2	81 8 4 1 1	23 89 1 1	1, 77 1, 77 1	441011	1,72	14 2,26 1,26	4 700	1 1911	1,07 111 111 112 112 110	218-1- 218-1-	41011	****	00 1 49 1 1	1902 m 4	m 10 m 14 1	*1344	*1 *1 *1 *1 *1	10 02 -4 1 1		
265 Medical workers n.e.c. 266 University teachers 286 University teachers 289 Caulty structurel, municipal engineers 289 Mechanical engineers	1,79 1,779 1,19 1,19	85 4 4 A	9 1,15 1	91001	101001	01011	1140+41			० । धुन ।	r) 1 © el 1	ने 11010	10 0 1 0 0 0 0 1 0 0		44011	1199400		00001-10 17	****	** 1 10 1 1	93 8 93 erf erf erf	101044	11011	
290 Electrical engineers 291 Technologiata n.e.o.	82	<u> </u>		+1 (%)	-100			••		eri 93	-1 22		25 25	13		*1*3		-143	wi #2	••		-1 1		
cs chemists physical and biological solarizats 205 Authore, journalists and related workers	33	228	CH 103	-10	110	1	+1 64	+4 04		410	-1-10	Fet	22	212		14	** 1		e4193	1 -1	N 4	eu +		
	20	24	4	13	13	• •	+ 1	+ 1		<b>01</b> 1			11 11	0 01				10 el	69 I	-1 -1	** **	-1 1	1 +1	
296 Accountants, professional; company 295 Accountants, professional; company 297 Surveyors, architects	38	365	0 1 10		1 10 41					01-11	01 <del>4</del> 1				104	P- vi	•••	15	15	1 -1	**	**		
	28 23 23 23 23 23 23 23 23 23 23 23 23 23	133239	840r4	04144	4.400.00		1440	* 1 4 4 10	*****		14445		437-955 437-950 441-44	93749	****	44889		00400	00400		****	00 00 00 00 00	02 1 ed 1 1	
313 Laboratory assistants, technicians 314 Technical and related workers n.e.c.	30	22	01	10 10 10	10 10	-11	an		el 1	10	10		20 2	12	11			69	a 10	••	1 -1	1	• •	
XXVI. Armed forces (British and foreign)	46	46		1	1	•	1	1				1	37 3		01			1	-		10	10	•	
320 Armed forces (U.K.) 321 Armed forces (Commonwealth and foreign)	09	9º		-	-		** 1	-		• •		1.1	20	N.o.				- 1	-		10 1	10.1		
XIVII. Inadequately described occupations	5,41	3,77	1,64	3,06	1,89	1,17	1, 96	1,19	11	1,10	70	40	87 6	63 2	24 49	48	T	41	34	-	8	\$	15	
350 Inadequately described occupations	5,41	3,77	1,64	3,06	1,03	1,17	1,96	1,19	11	1,10	70	40	67 (	63 2	24 49	48	1	15	34	7	58	43	15	

$ \  \  \  \  \  \  \  \  \  \  \  \  \ $												Aged	15 and	OVER										
Notione         Notione <t< th=""><th>Decupation</th><th>III</th><th>Birthp</th><th>aces</th><th>All</th><th>British Ibbean</th><th></th><th>Jas</th><th>aica</th><th></th><th>Rest of Carib</th><th>Britial</th><th></th><th>India</th><th></th><th></th><th>aktstan</th><th></th><th>ten ( ex</th><th>frica sluding</th><th>-</th><th>Cyprus</th><th></th><th>ta .</th></t<>	Decupation	III	Birthp	aces	All	British Ibbean		Jas	aica		Rest of Carib	Britial		India			aktstan		ten ( ex	frica sluding	-	Cyprus		ta .
		Persona	Males	Penales	Persona	Males P	malesP	the second se	-2			å		_	- 54	Feraotte		Penales	Persona	Malos P	malegre	-	1. 1. 1. 1. 1.	Penales
10.0         10.1         10.0         10.1 <th< th=""><th>GREATER LORDON CONTRRATION</th><th></th><th></th><th></th><th></th><th></th><th></th><th></th><th></th><th></th><th></th><th></th><th></th><th></th><th></th><th></th><th></th><th></th><th></th><th></th><th></th><th></th><th></th><th></th></th<>	GREATER LORDON CONTRRATION																							
		125, 90		42,78	38, 30	36, 47	. 83	14	33	16	16	.8	g	33,	12,	4,	Э,	72	7, 96		8			5, 50
	I. Farmers, foresters, fishermon	19	16		11	10	1	10	-		9	10	1				•	•	1	1	•	*	68	•
	000 Platermen			•			•								-					•	•			F
	out Parmers, taxo managers, market gardeners 002 Agricultural workers n.e.c.	0.00	010	1 17		-1 14	1 -1	1 11	1			et et		-1 =2							• •	rt r1	-1 -1	• •
	000 Agricultura meculitry drivers 006 Bardeners and groundsmen 005 Foresters and woodnen	10-00	11-13		00245	1 10 11		1 12 14	110 -1		1 20 ve	4 02 e4								1				
	I. Miners and quarrymen	•	3		-	**		-	-					1	1	•	•	•	•	•		,		•
	Coal	•					1					,								,			•	
	Coal			-				-					11								•			
	013 Coal miners (so described)					1.1.1			-															
1       1		be to	04 <del>-1</del>		04 1	eu a		04 1	01 1					1 -1	1 -1				• •	• •	• •			•••
1       1		38	51	F		13	10	29	27	*	17	14			-	**	64	- 1	1	1	•	•	*	
33       34       35       34 <td< td=""><th>020 Purracemes, coal gas and coke ovens 021 Chemical production process workers n.e.o.</th><td>125</td><td>18</td><td>110</td><td></td><td>12</td><td>110</td><td>15</td><td>13</td><td>1.92</td><td></td><td>89</td><td></td><td>10</td><td>115</td><td></td><td></td><td></td><td>1 -1</td><td>1 -1</td><td>• •</td><td></td><td>• •</td><td></td></td<>	020 Purracemes, coal gas and coke ovens 021 Chemical production process workers n.e.o.	125	18	110		12	110	15	13	1.92		89		10	115				1 -1	1 -1	• •		• •	
	V. Glass and ceramics makers	32	29			12		11	8			*	1		8			1	1	1	•			•
$ \begin{array}{cccccccccccccccccccccccccccccccccccc$	030 Ceramic formers 2010 Ilass formers 2012 Pursers finitablers and decorators 2012 Pursecement, kilment, glass and ceramic 2013 Ceramics decorators and finitablers 2014 Glass and ceramics production	1821	1801	1011		(27)	199.1.1	1941	1841		1.4.1.1			1011					1411			1611	11-11	
1 $1$ <th>process workers n.e.c.</th> <td>-</td> <td>1</td> <td>'</td> <td>•</td> <td>1</td> <td>1</td> <td></td> <td></td> <td></td> <td></td> <td></td> <td></td> <td></td> <td></td> <td>-</td> <td>•</td> <td></td> <td></td> <td>•</td> <td>•</td> <td>1</td> <td>**</td> <td>•</td>	process workers n.e.c.	-	1	'	•	1	1									-	•			•	•	1	**	•
$ \begin{array}{cccccccccccccccccccccccccccccccccccc$	". Furnace, forge, foundry, rolling will workers	8	10	64		47	-	39	37	**	10	10	1			•			1	1			•	1
$ \begin{array}{cccccccccccccccccccccccccccccccccccc$	040 Purracemen - metal 040 Purracemen - metal 042 Moulders and coremakers (foundry) 043 Sattha, forgemakers (foundry) 044 Metal making and treating workers n.e.c. 045 Patthers, metal dreasers	- 01 (Q 10 01 1-	r-18000	141114	PNSNHD	******	141114	@ + 8 + + + *	9 1 8 1 1 1 1	1 1 1	-1-1-1-00 1 00									11-111			110111	
Mail ond reder mechanics         31         3	ri. Electrical and electronic workers	3,24	2,56	83	1,54	1,09	45	95	59	36	50	8	6 6			1	-	•	31	25		32	30	**
Assemblers (electrical and electronic) 76 13 63 47 5 42 39 4 35 8 1 7 17 4 13 1 1 - 7 1 6 4 Electrical engineers (so described) 13 13 - 2 2 - 1 1 1 - 1 1 - 4 4 - 2 2 - 7 2 6 - 3	Padio and redar mechanics Fusializers and repairmen, Linearce, sable jointers Electricians Electricial and electronic	31 51 1,16 1,16	31 51 1,11 19	11101	3238*	9228*	11191	15 15 24 34 34	951255		40484	38464 38464					40194		~~~~~~~~~~~~~~~~~~~~~~~~~~~~~~~~~~~~~~	812 H 01 H		40104	40184	
		26	13	63	-	10.01	55	20	44	35	81	-							P- 00	+1 00	10 1	41)	64 P3	64 X

											Alled 15	and over	-									
Occupation	A11 B1	All Birthplaces	-	All Beitish Caribbean	ttatah bean		Jamaica	6.0	Rea	st of British Carittean	tish		India		Pakiatan	9	(e) Unite	Africa (excluding Union of 3.A.)	(7	Cyprus	or Malta	3
	Persona 7	Males P	Reales Porsons	Troca Males	tes Pena	loafers	cena Malos	a Possical	aPersona	Males P	omalenP	ersona 7	Malos Fee	milesfere	ond Males	a Penales	aFeratoria	Males 2	canles	raona R	Wales Pe	nales
WII. Engineering and allied trades workers n.e.c.	11,43	10,08	1,35	6,14 5	5,11 1,	,03 3,	.68 2,1	99 66	2,46	2,12	34	3, 46	3,24	22	28	7	- 43	41	61	1,12	1,04	*
060 Street metal workers DGL Constructional regimers; riggers 060 Marai ritate serieses ritatestare	800	800		*101 =1	:1 <sup>01 et</sup>			1111				10 01 10	(0 (i) (ii)		etet 1				•••	91.	10 I vi	
063 das, electric welders, outlers; braziers 064 Machine tool setters, setter-operators	88	808	10.1	38	22					N.a.		22	32.57	•••	-1 -1			++ 04.	• •	ion.	15 10	••
065 Machine tool operators 065 Tool makers, tool poon fitters 067 Pitters, machine erectors, sto.	1,69	1,20	6 1 4	1,15 1,36 1	1, 33	910	e alt	49 69 69	843	27 29	211	41 6 2,03	35 6 1,02	Q 1 -1	*10	410	101	0 · 61		F- 10 00	10 m m	
000 Regimeers (so described) 008 Restrophaters dip platers and reaged workers	8	58	00 1		24							50	8 "					84 A	-1	on ou	01 AN	• •
070 Fiumbers, lead burners, pipe filters 071 Presa survers and stampers 072 Metal morkers n.e.c. 073 Match and chrosometer makers and repairers	222.	8 19 <u>19</u> 19	10001	99 <b>3</b> °	0.0.9	1 40 4		1844 1844	1000	9 d 2 d	1941	000000	10 +1 01 -1 01 -1 01	1 ** •1 1	1 -1 62 1					10 10 10 01	0 01 <del>14</del> 01	1 -1 20 1
076 Presision instrument makers and repairers 075 Goldeniths, silveremiths, jewellery makers	22.00	26	P- 11	010	**	10 et	01 74	94		and and		97	16		ef 1			-1+1	• •	ND 04	411	-1 1
070 Longalines 2077 Inspectors (metal and electrical gods)	6 .79	64	15	9 <sup>21</sup>	5	8 40	2 11	-	10	n =	1.00	203	57 F	10	1.43	10	110	1.02	1.41	10		1.00
078 Other metal making, working; jewellery and electrical production process workers	1, 31	1,03	53	82	54	10		38	1 37	2	11	25	25	01	12			01		12	10	-84
VIII. Woodworkers	3,70	3,66	+	2,89 2	2,86	3 1,	1,80 1,77		1 1,03	-		14	13	1	10		*	4	4	38	88	•
080 Carpenters and joiners 081 Cabiter makers 082 Sawwers and wood working machinists	2,51	2,51	1 -1 -1		2,15 25 31		1,34 1,1	1,34	10.51	10.0		0000	10 19 34	1.1.4			0 = 00	00 4 00	• • •	28 16 4	10.07	
005 Coopers, hoop makers and benders 085 Woodworkers n.e.o.	- 18	et 1 88	1 1 00	16.1	1 - 1	1 1 19						1.1.00	1.1.0						• • •	1.01	• • 9	
II. Leather workers	1,26	84	42	62	26	36	32 1	17 15	1 30		21				1	1	* .	81	68	8	\$	*
090 Tanziers; leather, fur dressers, fellmongers 091 Shoemakers and shoe repairers	-8	29	-1 1	1.0	00	•1.34	-					1 19	1.05	• •			**	••	• •	18	•8	• •
Use unterest interests and related workers lootweek, and related workers 095 leather products makers n.e.c.	25	223	22	22	8.0	16	14	04	10 10	** **	100	1 17)	1 10		1 +1	1 -1	00.00	** *	1.01	52	2.0	
X. Textile workers	33	10	12	15	2					1	43	61	1	1					1	4	21	**
100 Fibre preparers 101 Spinners, doublers, winders, reelers -				** 1	ef 1							••	• •						••		• •	
102 Warperr, sizeru, drawere-in 102 Weevere 104 Kuisters	140	1.1.4	1 10 10	1 00 10	1 1 94	1 (12 10)	114	1 1	1.00.00	1 1 -1	1.09.1	*	1 1 -1	1 1						1 1 10	1 1.00	1 1 10
106 Bleachers and finishers of textiles 106 Ders of textiles	64 1	60 1		00.0	69.1		CU 8			• •		• •							• •	• •		•••
107 Textile fabrics and related products makers and examiners n.e.c.	10	<del>N</del>	17	+	+	10	+1		-		**		•				•	•	•	**	-1	•
108 Textile fabrics etc. production process workers n.e.c.	-1	-1	•	-1	-1		=	+	•	•			1				•	•	•			•
XI. Clothing workers	8,76	2,18	6, 58	3,78	48 3,	30 2,		31 2,21	1,26	11	1,09	35	13	22	10 1	- 01	. 14	2	4	4,39	1,40	2, 99
110 Tailors; dress, light clothing makers 111 Uptholaterers and related workers	2,06	1,45	1, 25	82	11 18 51 01	12 ·	44	2 21	1 15	F- +1	-	0174	10 et	**	10.1		101	-1.1	00.1	1,92	1,10	걸아
112 Severa such embranderers, taxxile and light leather products 113 Clothing and related products maxers n.e.s.	5,37	30	5,07	2,91.	11 2,	15 14	17	7 1,84	1,02	w M	96	14	10.10	04 10 17	10.04	11	e.o	01-4	** **	2,21	510	2,11

· ····································	1111 1100 m 1 1 1111 1111 100-0111
88 283-71 1 1 1 1 1 1 1 1 1 1 1 1 1 1 1 1 1 1	น้ำพน 420 นี้ น ม เนเท หมีกา การอน
1,12 0 1 1 1 1 1 1 1 1 1 1 1 1 1 1 1 1 1 1	น้าพล สหลี 🖣 พ ม เพรง พุฒรา เตองพ
тания) и натана и натана и на така и на така и на	
	0 1 1 4 NBC 8 1 N 1 1 NH 1 41 1 498 2 4
	arra and B I a read rare analys
• • • • • • • • • • • • • • • • • • •	149 943 S 1 9 4441 4411 81114
· · · · · · · · · · · · · · · · · · ·	ા હહુ હતુ કે ૧ હ નનના નના હા છે. છે.
a arrea a rarrer a anar i ri rir i ri ri ri ri ri ri a ar	
· · · · · · · · · · · · · · · · · · ·	1
· · · · · · · · · · · · · · · · · · ·	
C	anii aili 🖥 🖥 i i iiii iani ianii
2 30401 2 104040 8 0353 2 51 100 8 33 8 34 44 3 8 8 9	22, 28 24, 2 24, 2 25, 28 24, 4 24, 5 24, 5
19 1011111 11 1111 111 111 111 111 111 1	
······································	2000 0 10 10 10 10 10 10 10 10 10 10 10 1
2 2 2 2 1 1 2 2 2 2 2 2 2 2 2 2 2 2 2 2	
······································	ริศาร ลฟอี 🖉 ร. ก. ราว ก.ศ.ก. กอดกษ
2 2 2 2 1 1 1 1 1 1 1 1 1 1 1 1 1 1 1 1	2172 998 <b>F</b> ' 1 '128 eses 1773
1, 22 1,	11111111111111111111111111111111111111
	हला। क्लक्ष 👂 । । ।।।। लला। स्त्रिकाल
1, 80 1, 80 1, 90 1,	1 10 1 1 1 1 1 1 1 1 1 1 1 1 1 1 1 1 1
	2888455 88854 5 9 7 7 8 8 8 8 8 8 8 8 8 8 8 8 8 8 8 8 8
	and the state
B HHHHH P ZHONNA B NAME AND A HAM HO AN HOUSE AND	<ul> <li>Foundation and an automating and allest trades</li> <li>Foundation and structure goods)</li> <li>Owenise for textine goods)</li> <li>Owenise for textine goods)</li> <li>Owenise for textine goods)</li> <li>Owenise and servedse</li> <li>Olises and servedse</li> <li>Olises and servedse</li> <li>All transport and communications workers</li> <li>Deck and very said pilots, will</li> <li>Deck and very said pilots, wild</li> <li>Deck and pilots, wild part said to part to be and to be and to part to be and to part to be and to part to be and to be an</li></ul>

										4	Aged 15	and over										
Occupation	E LIN	Birthplaces	2	All Beitis	tish ean	-	Jamatea	8	Rea	Reat of Britiah Caribbean	tah		India	-	Paktetan	ş	Uni	Africa (excluding Union of S.A.)	.A.)	Cyprus	OL	Malta
	Persons	Males 9	Real es Pe	ersons Males	es Pera	leaforad	sons Males	Penale	Fersons	Males P	malea	Persona	Males Pe	malesPerè	sons Males	es Female	2	rsons Males	Fomalo	nrersons	Males	Presies
XIX. Transport and communications workers - postinand																						
206 Bus and tram conductors 206 Bosters. tratet collectors. matiwar	2,24	1,01	1000	1,00			52		893	64	414	12	19 19	-		CU 1		44			+ 51	• •
207 Stewadores, dock labourers 200 Lorry drivers' mates, van guards			1 -1	10 14	10 -1	1 -1						01.01	es 01								1 +1	
209 Morgers in transport and communication oscupations n.e.c.	-	64	•	+	-	•	+	-	•	1	•	4	-1								•	•
IX. Warehousemen, storekeepers, packers, bottlers	4, 83	3, 27	1,56	2,69 1,	1,56 1,	,13 I.,	,58 8	81 77	1,11	75	36	1,17	88	28	14	13	1	29 25		1 54	44	10
210 Warebousemen, storekeepers and mesistants 211 Fackerby, labellers and related workers	2,42	2,15	1,29	1,71	292	15 1,1 98 1,1	45 5	57 8 44 69	38	38	5.94	88	103	51.7	10		-1.1	23 20 6 50	00	22	24	+i m
XXI. Clerical workers	18,08	8,60	9,48	3, 23 1,	1,45 1,	1,78 1,15		49 00	2,08	96	1,12	11,16	4, 92	6, 24	87	15	33 1,7	1,79 1,13	3 66	1 1,03	56	41
220 Typists, shorthand writers, seoretaries 221 Clarks, cashiers, office amohine operatore 222 Clyvil Service excounty officers	5, 60 11, 69 15	7,96	5,49 3,93	2, 32 1,	1,40	922	22.	1 32 - 35 -	1,49	ng i	35.	4,04 6,84	4,52	3, 87 2, 32	16 57 3	ндп	15 1, 29 16 1, 29 - 1	47 1,02 29 1,02 1,02	85.	32.	01 12 1	24
225 Civil servants, local authority officials (so described)	23	8	5	69	64				- 11	04		11	2.4	93	1	+		64		**	-	
XIII. Sales workers	3,68	2,79	89	8	29	12	1 258	4 14	22	15	1	1,87	1,45	42	30	23	2	26 15	7 61	75	63	12
230 Proprietore and managers, food sales 231 Proprietors and managers, non-food sales 232 Shop salessen and managers, non-food 233 Shop malessen and salatents, non-food	87 87 87 87 87	35 73 44	2 4 1 1 1 1 1 1 1 1 1 1 1 1 1 1 1 1 1 1	NOBL	04 49 90 40	1462			+1 01 4 10	+4 +4 00 04	1 -1 02 48	3238	931-8	vi 83 49 [~ [0]	N of of P*	0105-4195	101.0		1448	89*3	81**	21 4 -1 4
	* 00 70	* 24 24	• • •	ed (%) ed	w1 00 w1				1 -1 1	1 +1 1		NP- 1			1 -1 1	1-1				-1-1-1		
	47	43	*	60	-0		24		2	•		12	12	•7	4	-13	-1			8	8	•
238 Finance, ingerante financial agente 239 Salesmen, services valuers, auctioneers	42	13	1.10	eu 19	ee 10				0110	01.00		23	9 01	14	e4 193	+112		*2 64	***	-11	101	1.+1
XXIII. Service, sport and recreation workers	17,14	9,42	7,72	7,40 2,	2,29 5,	11 4,0	03 1,0	07 2,96	3,37	1,22	2,15	2,75	1,37	1,38	09	15		67 41	44 23	5,72	4,75	16
250 Fire brigade officers and men 251 Poilse officers and men 252 Dards and related workers n.e.o. 253 Pailsens, intradespore 254 Exemen, barmaida	-1888 P B	498990	1 =1 1 =1 =0	1. et 4 et 81	1		1 1 1 1 1 1 1 1		1 -1 23 1 -1	1.499.1.1	1110	H (0 10 (0 17)	न स्ट्रा जनन	1 1 1 44.04	1.4111			1 1 25 1 44		10010	10010	1.4.1.1.1
	4,17 1,06 1,76	2, 66 2, 66 1, 14	1,55	1,03	°189	1887		1 4 40 8 40 40 40 40 40 40 40 40 40 40 40 40 40	2 I Z Z Z	3867 S	88 88 88 88 88 88 88 88 88 88 88 88 88	4888 1888	1231	88.60	125	1200		0100	0000	2,229 1,02	2,000 5,95 6,7	50 6 E
	1,74	24,81	1,57	1,25	6 1, 19		51 - 12 12 	4 74	÷8	00 1 1 40 1	\$1.8.	20123	~ * 1 0 1	8-1103		12011				3******	19 64 1 44 5	e 1 1 4 1
coo marinemente, maninemente, remaninemente 264 launderers, dry oleaners and pressers 265 Athletes, sportamen and related workers 266 Nonglal or ward orderles menulance men	2,76	8 22 28	1000	2,04 53		+		1,		n 4400	5 · 5	10.10	-	1 11 14	941	. 9 <del>1</del> + 1					31-	
	82	72	16	31	36	17	12 1	10 2	19	16	87	17		m	5	17			**	13	2.5	•

	XXIV. Administrators and managers	210 Ministers of the Growny M. M. (n.e.c.); senior government officials 231 Local authority senior officers 237 Monogers in weightering and contracting 238 Monogers in wulding and contracting 374 Managers in mining and production n.e.o.	275 Personnel managers 276 Sales managers 277 Congany Lirectors 278 Managers n.e.c.	XXV. Professional, technical workers, artists	280 Medical prestitioners (qualified) 281 Denial prestitioners 282 Mereacists, dispensers 283 Pharmacists, dispensers 284 Badiographere (medical and industrial)	285 Medical workers n.e.c. 286 University teachers 287 Teachers n.e.c. 288 Givil, stractural, municipal engineers 289 Mechanical engineers	290 Miscricul engineers 291 Technologiess t.e.c.				secretaile and registrars 297 Surveybre, architect 298 Ciercy, ministers, markana		313 Inborstory assistants, technicians 314 Technical and related workers n.e.c.	XXVI. Armed forces (British and foreign)	320 Armed forces (u.K.) 321 Armed forces (Commonwealth and foreign)	XXVII. Inadequately described occupations	330 Insdequately described occupations
No         No<		10 h 0 + + + 0	6 22 . 22 . 22 .		5,65 6,65 6 8	5°°82151	22	18 39	22			32828	23 62	55	9 <del>6</del>		
N         N	1,65	22 <sup>22</sup> <sup>22</sup> <sup>22</sup>	9 23 9 E9				22	36	20	16	8%	10122	48	22	40		
	20	19 H I I II	10 1 10 10	-		11,066	1.1	018-	7	Ø1 1	-	***	н.		84.44	_	-
2         6         1	14	0000000000000	1118		3,66 1 2,66	F 1 10 1	-171	-	14	1	1	17 et 4 10 m	24	9	w.et		
0         1	12			з,		41001	****	11 10	24		***		17	45	40.4		
8         1         8         7         1         14         111         13         11         11         1         14         13         11         1         13         11         1         13         11         1         14         13         11         1         1         10	1	_	_	-				_						1	1.4		-
														4	200		
	-												24		-		
$ \begin{array}{cccccccccccccccccccccccccccccccccccc$	00			-									12	**	05.1		
	7							-1.4	0	•	Pe CH	14800	11		-	75	75
	1			1,66	1100 Tel	10 1 10 1 1		1.11		1		ei 1 ei 10 1	-11		**	8	SG
	1,24	808.1	4 24 2 2 C	6,19	618 <sup>221</sup>	1,008	14	-19	16	19	32	931-98	10	38	35	83	33
	11,11	14 4 4 4 4 4 4 4 4 6	40 1 1 0 0 0 0 0 0 0 0 0 0 0 0 0 0 0 0 0	3, 91	20 er 10 er 1	14806	14	14	11	15	11 01 10 01	#888888 #88888 8	14	36	32	88	69
$ \begin{array}{cccccccccccccccccccccccccccccccccccc$	13	79 vd 1 1 70	N3 4 100 M3	2,28	1 1 1 1 H	11 848	1.1	+1.04	3	4	1.00	*****	-	-	-	25	25
10         13         10         11         20         10         11         20         10<	п	P2 1 of 1 of	110.110	. 74		4 1040	ल ल	60.95		+1	22				****	15	15
16         13         1         20         1         20         16           1         1         1         1         1         1         1         0         16           1         1         1         1         1         1         1         1         1         1           2         2         2         1 </td <th>11</th> <td>99 I et I et</td> <td>1 10 1 10</td> <td>49</td> <td>-</td> <td>1.1.19-0101</td> <td></td> <td>+193</td> <td></td> <td></td> <td>12</td> <td>1 -1 (1) -17</td> <td></td> <td>3</td> <td>*** 04</td> <td>12</td> <td>12</td>	11	99 I et I et	1 10 1 10	49	-	1.1.19-0101		+193			12	1 -1 (1) -17		3	*** 04	12	12
15     1     30     14     30     16       1     1     1     1     1     1     1     1       1     1     1     1     1     1     1     1       1     1     1     1     1     1     1     1       1     1     1     1     1     1     1     1       1     1     1     1     1     1     1     1       1     1     1     1     1     1     1     1       1     1     1     1     1     1     1     1       1     1     1     1     1     1     1     1       1     1     1     1     1     1     1     1       1     1     1     1     1     1     1     1       1     1     1     1     1     1     1     1       1     1     1     1     1     1     1     1       1     1     1     1     1     1     1     1       1     1     1     1     1     1     1     1       1     1 <td< td=""><th></th><td></td><td></td><td></td><td></td><td></td><td></td><td>ef 1</td><td></td><td></td><td></td><td>11041</td><td></td><td>4</td><td></td><td></td><td>11</td></td<>								ef 1				11041		4			11
н поли поли поли поли поли поли поли поли		<b>V</b> I el el el	1 10 1 10		00 4 4 N												
8 11410 1848 1 888 1 815 1 815 1 818 4 818 44884 44 8 81 2 2 2 2 2 2 2 2 2 2 2 2 2 2 2 2 2	8	* 1 + + + 1	1.101.1.103	1													
·····································	1 20		1111										et et		10 1		
· ····································	16							24 MG	1	+	1010	04 +4 04 05 <del>4</del> 4	-	10	10 1	40	43
	*	11110	1114	19		11011	••		•	*	•••	61 et 1 1	• •			25	25

											Aged	2.5 - 24											
Geeupation	E IIN	All Birthplaces	acea	All	All British Caribbean		Jac	Jamaica	-	Reat of British Caribbean	British	-	India		291	Paklatan		Africa (excluding Union of S. A.)	ding 3. A.)	-	Cyptrus or	Malta	100
	Persona	Males	Perales	Permilen Persons N	Males Po	nalooFe	rectual Ma	Males Pees	saledfore	orsona Males	es Penal	Leafersons	ris Males	Penalea	eractua	Males Po	omale a For	eraces Mal	Males Penal	liedfers	one Males	2	miles
GREATER LONDON CONUMBATION																							
Total Economically Active (Aged 15 - 24)	28, 04	16,05	11,99	12,83	7,00	5, 83	6,42	3,39 3	3,03 6,	41 3,	3,61 2,1	.80 6,6	65 3,89	2.76	1.01	11	24	2.16 1	1 11		10	0 00 F	
I. Farmers, foresters, fishermen	•	N	1	1	1	-				1													
000 Fishermen						•									•								
000 Agricultural motivers n.e.o.	et et		1 +1																				
004 Gardeners and groundseen 005 Foresters and woodmen														•••		• •	• •	1 -1	t et			-	
II. Miners and quarrymen	•		•	•		•									• •	•							
Coal	•		1	•		•				,													
012 Coal mine - other underground workers 012 Coal mine - workers above ground	•••		1.1	••																			
015 Morkers (so described) 016 Morkers below ground n.e.c.	••	• •					• •																
The solution and othersited a solution						•													10				
LIL. GAS, COME AND CHEMICALS MAKETS	•		1		0	T					64	1	1 1	-	1	1	•	1	1				
020 Furnacemen, coal gan and coke overs 021 Chemical production process workers n.e.c.	** 00	-11-	1.41	-	-1.49	1 -1	+4.04	+1 00		1 10	1.04	1 -1	1		1	1	• •	1 -	1.0				
IV. Glass and ceranics makers	6	**	1	3	**	1	"	**	1			-	1 1		- 01	-							
030 Ceremic formers 031 Carea formers 032 Duracement, stituent, glass and ceremic 033 Ceremics' decorators and finiteters 035 Ceremics Todoution process and ceremics production	10-41	1241	THE I I		100.1.1	14111	119 1 1	101 1 1					1+11		Terl of 1	1-1-1		1.41.1	1				
V. Purnace, forge, foundry, rolling mill workers	2			. 10		• •									• •								
040 Purnacemen - metal 041 Bolling, tube mill operators, metal drawers 042 Mulders and orrenders (foundry) 043 Battla, forgeest 044 Metal making and treating workers n.e.o.	1 1 60 44 1 4	1 + 10 - 1		1 1 10 -+ 1	1 1 19 46 1		1.19.1.1																
VI. Electrical and electronic workers	1L	- 3	17	29	1		- 22									• •							
060 Radio and radar mechanica 061 Installers and repairmen, telephone 062 Lineasen, achto jointers 063 Ricetricians 064 Ricetrician and electronic fitters	N & 4 & N	N 00 4 10 N	11141	21 <del>2</del> 1 2 1	(1 4 4 15 1											. 1011-4					0 1 1 1 -0	0 1114	
OGS Assemblers (electrical and electronic) OSS Electrical engineers (so described)	18 5	01.65	16				~ 1		-	-11												1 700	
VII. Engineering and allied trades workers n.e.c.	2,86	2,49	37	1, 50 1	1,18	32	88	20		12.30	-	-	-	-									
080 Sheet metal workers 081 Constructional exglerers riggers 082 Metal plate workers, riveters 083 Gas, electric welders, cutters; braziers 084 Machine tool setters, setter-operators	****	* 219		41100						11100	เเเต่ต												

									1							*	Frend F
07.40.00.00 +400 F.N.O. F.F.	1 1 10 9	2 1244110	14	193 10-4	1			•	45	31	41-		04 -0 1 04 1	61		+	Distant 1
00H000 H001400 11	1 4 10 9	2 244110	16	10 04	64	1 1 1 1 00		•	1.71	8-	36	10	01-01-01	64			*****
			1	11 14				•	• •	• •		•	41101	•		1	1.1.00.1
	11 et .		•		•		• •	•		• •	1.44	1		•		1	1.1.1.4
ef 102 1 - 1 1 1 1 1 1 ef ef	11 -1 -		1	1.1 1.00	•		• •			• •	1.46	•	et 1 ( 1 ( 1 )	•		*	
			•		•		• •			• •		•		•		•	
57 1 of 57 1 1 1 1 1 of 1	1 1 vi -		•		•		•••	•	• •	1.1		e4	81111	•		01	
62 for 1 f f f f of f	•• +• •		•		•		• •			• •		64				64	et 1 1 et
	1.4 1		•		1		• •			. 14	01.1			1		64	1.1.4.4
1000 1440 1 NO	19 7 4	• • • • • • • • • •	•		•		• •	•			• •	*	****	4	1 -1 -1 1 -1 -1	10	1 0195 01
4005 1440 1 NN			•		I		• •			95.1	84 F	*	****	10	t D2 of 1 of ef	2	1 +1 +9 52
				13 40	1		• •	*1	36	17 1	17 <sup>22</sup>	1	*****	13	11-1011-0	0	
► 1000 4 1841 11	109 00 2		10	1 04 ef 04			• •		. 10		19 11	*	01.01 + 1 +	**	111+(+(+))	w	1 (s) e( P)
สายุณ สายความ	· · · · · ·		11	192 49.4	1		• •	-4	11	41	20 KD	10	10.00 1 1 1	15	10-10-14	15	at 49 10 pc
© 1 mini 1 1 4 1 mini mi 1	t at at 1			• • • •	1	11114			49		17, <b>*</b>	•	01 +4 8 5D 8	5	1001111	12	+110 1 10
1.86 55000	• • • •	* * * * * * *	1	vi i - i - i	1				1 10	1.00	-1.9%	*	011011	1		18	00000
	1 e a a	000114	**	of 1 . of 1	**	1.1.1.1.4	• •		. 2	r +	8° ~	13	*****			30	90°°1
	1		2	1 1 10 10	53	1 2 1 1 1 1	1.1	**	85	10	69	10	00101	15	101014	21	NP-NO
8:89 esesti ii	1 <sup>20</sup> 21	303.10		et 60 et 70	1		••		10	****	**		4011011		~ 1 1 - 1 - 1 - 1	24	01-40
8'83 ******	1 <sup>20</sup> 21 2	893110	13	40 04			• •		98	11	10	18	PH 1 10 1	18		45	14 0 10 10
ज्ञालन गावलन नग	1.01 10 1		10	11 1-10	*	1.1.1.+(6)	• •	-1 1	2,14	1) 1) 1)	1, 03	15	**101	16	1011014	26	(1010 H
รู้จรู้จรู้ คยออัต ยก	·• % \$	111882	30	40 00	<b>C</b> 9	1.1.1.4	• •		8	19 et	12 1	1	00141	•	01 14 14 14 01 00	36	000I
84884 M 80 40 80	11 22 6	1981.15	90	40 <u>8</u> 8	9	11140		*1 *	2,70	2g 20	221	37	1 1 1 1 1 1 1 1 1 1 1 1 1 1 1 1 1 1 1	25	01 2 4 2 3 2 4 2 3 0 10 10 10 10 10 10 10 10 10 10 10 10 1	62	917 817 817 817 817 817 817 817 817 817 8
	70			2			3					-		-			12
065 Monthise tool operators 065 Dol makers, tool room fitteen 067 Fitters, aschinke erschool, etc. 069 Electrors (so described) 069 Electrorplaters, (ip platers 078 Fitters, led Murrers, ipp fitters 078 Fitters or operators and stampers 073 Mach and obvolvers fitters 073 Mach and obvolvers fitters 074 President Instrument makers and repairers 075 Dolog fitter allversention, (desclary makers 075 Coldmatths, subversion)		000 Gargesters and Joiners 001 CAbitet makers 002 Sawyers and wood working machinists 003 Soopers, hoop makers and benders 004 Pattern makers 005 Woodwarkers n.e.o.	IX. Leather workers	000 Minutesi laihinr, fur dreasers, feilmongere 002 Sheemkres and alos regairers 002 Cutters, lasters, severs, footwear, and related workers 003 Lasther products makers n.e.e.	X. Textile workers	100 Fibre preparent 101 Spinners, doubiers, winders, reelers 102 Marpers, sizers, drawers-in 103 Marvers 104 Knitters	105 Elementers and finishers of textiles 105 Eyers of textile 107 Textile fabrics and related products makers	and examiners n.e.c. 108 Yaxille Tabries etc. production process workers n.e.c.	XI. Clothing workers	110 Tailorsy dress, light clothing makers 111 Upholaterers and related workers 112 Sewers and embroiderers, toxille	-		120 Bakers and matty could 212 Butchters and most cutters 222 Frewers. Airs makers and related workers 223 Food propensors in.e.o. 124 Tobaco preparers and products makers	XIII. Paper and printing workers	110 Nakers of paper and paperboard 131 Paper Potatics makers 132 Compailtors 133 Printing Press operators 134 Printing workers n.e.c.	XIV. Makers of other products	14) Morrierer in mucher 141 Morrierer in plaation 142 Centimmen n.e.a. 143 Cintre production process workers

											Aged 1	15 = 24								1			1
Occupation	IIV	All Birthplaces	Aces	All	All British Caribbean		Jan	Jamaica	*	est of Caribb	Reat of British Caribbean		India		Pak	Pakistan	8	Africa (excluding Union of 3.A.)	ne.) (.A.)	Cyprua	01	Malta	1
	Person s	Malen	Penales	Fersons	Males Pe	maleafer	rsons Males	- E	malesPersons	ons Males	es Femiles	eaferaons	na Males	Females P	ersons M	Males Pen	malenfors	ersons Males	a Pemilear	Person	Males	Penales	1 2
XV. Construction workers	15	15		10	10		•	*		1		1	9		•						-		Ι.,
150 Ericklayers, tile setters 151 Mesons, schoe outers, since workers 152 Diantesers, cement fildhore.		e 1																			+1.1		
terrato workers terrato workers 155 Builders (a deserthed); clerks of works 150 Construction workers n.e.c.	44 00 st	-1 0J #						-					115	• •	• •					1.01	1.00.		1.1
XVI. Painters and decorators	19	19												• •							4 14		
160 Aerographere, paint sprayers 161 Painterg, decorators n.e.c.	101	12		40 M	10 10		भ) स	ઝન		01 01	01 01	1.0	110		1.4	1.0				64 M			
XVII. Drivers of stationary engines, cranes, etc.	18	18	,	14	14	1	5	7		-	7	-	8		1								
170 Boiler firemen 171 Greate and holst operators; slingers 177 Documents of earth movies and other	90 et	60 wit		4 01	**	• •	84 er	54 ort	1.1		00 1												
173 Bollow Bankard American and and and and and and and and and a		••	• •	••		• •							**		• •					•••		• •	
operators n.e.e.; offers and greasers	12	12		•	6		4	4		10	15	1	84		+	*1				•		*	
IVIII. Imbourers n.e.c.	2,24	2,04	30	1, 59	1,41	18	80	69 1	11 71	79 7	72 1	7 17	17		15	15		7 7		26	24	64	-
180 Mailway lengthmen Iabourers and unskilled workers n.e.c. 181 Chemical and alled trades 282 Engineering and milled trades	o 0Ç	9 8 1	1 40	4 53	4 922	1 410		1 29			* 20	1 104			1 1.4	1 1.4				- 10	- 10		1
185 Foundries in engineering and silled trades 186 Textiles (not textile goods) 185 Oke ovens and gas works	N @ +1	00 00 or		64.97 ed	04 PS ed		ee 64 1	en en 1		। लल	1 et et		1.011		1.61.1	1.44.1							
106 Glass and ceramics 187 Building and contracting 188 Other	22 22	22 1,15	4 - 57	10 10 88	10.92	410	118	':12	119	NB 03		140	1+1 (5			-, ::		सन्छ सन्द्र ही		148	14.91	1 1 00	
XIX. Transport and communications workers	1,45	1,34	11	8	2	2		26	5 5	50 5	57 . 1	2 29			10	10			1	=	11		
190 Deck, angineering officers and pilots, ship 191 Deck and engineroom ratings,	64	84											64							1	•		
barge and boatmen 132 Altorraft pilots, mavigators	u)	ŝ	•	ed	4					-	-	04	04		et	-			•	1	4	1	12
and trainers motorers. 133 Erivers motorers, firemen, railway engine 148 Enivers of Vases, conches, trans 146 Erivers of Other road passenger wehicles	1200	ខេត្តមារ		11094	1104-		11910	111210		11841	1.1.01.00.0	111441	110 41 1										2
137 Drivers of road goods vehicles 138 Euspectors, supervisors, transport 139 Etuniers, pointemen	19	18		014	1-14		P3 1 00	10 1 00		10 1 10	410	411	***	••••						1011	1011		1980
	00 T- 00 P		101	0193-1	64 <del>+</del> 4 1	1 00 1	C4 C4 1				1	1 10 410		101						1 1	1 1 44		1000
200 Messengers 200 Bus and tran conductors 200 Busters, Lionet collectors, railway 200 Sevedors, door inductors 200 Sorry drivers' mates, van mates	- 4 B 2 0 ×	*85.0*		1 -1 0 0 0 0 -1 0 -1	186124		11000	1 1 10 01 01 -		14291	14891	N ++ 1 ++ 1 0	441410					* - 0 - 1					
209 Workers in transport and communication occupations n.e.o.		• •	•	• •									•••	• •						• •	• •		

63         27         63         27           24         24         24         24         24           24         24         24         24         24           24         24         24         24         24           25         24         24         24         24           26         24         24         24         24           26         24         24         24         24           26         24         24         24         24           27         24         24         24         24           28         24         24         24         24           28         24         24         24         24           28         24         24         24         24           28         24         24         24         24           28         26         26         26         24           29         24         26         24         24           29         24         26         26         24           29         26         26         26         26           26	II. Warehousemen, storekespers, packers, bottlers	210 Warebousement, storekeepers and mastatante 211 Rackers, labellers and related workers	XXI. Clerical workers	220 Orphate, shorthand writers, secretaries 221 Oreve, scholer, office menhas operators 222 Oral servator steerive officers 223 Oral servator isotrive officers (ao described)	XXII. Sales workers	100 000 000 000 000		230 Finance, insurance brokers, financial agents 239 Salessen, services valuers, auctioneers	XXIII. Service, sport and recreation workers	250 Fire brigade officers and men 251 Police officers and men 253 Volte officers and men 253 Noblicans, innikepers 253 Noblicans, innikepers 258 Marce, baratia		and market warden market Berrice workeren market 240 Christianer, office keepers 261 Christianer werkers in andow cleaners 265 Narwowek, office cleaners; window cleaners 265 Narvesers, manicurists, besuticians	264 Launderver, dry cleaners and pressers 265 Ahltes, sportanen and related workers 266 Bostital or ward orderlies ambulance men 267 Sertial or ward orderlies ambulance men 267 Sertial or ward recreation		270 Ministers of the Grown; M.P. (n.e.o.); sector governent officials sector governent officienes 221 Monagers in equineering and alled trades 222 Managers in building and contracting 234 Managers in mining and contracting	275 Persocio-1 managera 206 Sales managera 277 Company directora 278 Managera n.e.e.
	82	85 55	4,60	2,67	69	41-20	co i co	410	3, 51	1 4 10 1 10	4 31 45 45	54 I I I I	12 1 2 2 2 2 2 2 2 2 2 2 2 2 2 2 2 2 2	17	1101+	ल में ले ले ल
	65	42	1,48	1, 43 	48	4404 0	0.1 0	19.10	1,96	1 +1 10 1 10	88 86 10 10 10 10 10 10 10 10 10 10 10 10 10	81108	6 H M	14	11011	+1 P) +1 P+
	10	24	3,12	1,87 1,24	21	1 1020 1			1,55		24 24 24 24 24 24 24 24 24 24 24 24 24 2	2.103	810 0	E	11114	1110
	5	42	1,03	1000	10	रसंख्या ।	1 1 el		1,62	11011	4126 52	81184	13 - 13 1	64		
	13	24		181.1		1 -1 01 01 I	1.1 -1		64	1 1 10 1 1	10.00	61 I I I I I	140 0	1		
	25	60 KG	20	1010 1 1	4	1 1 04 04 1			88			N 1 1 6 4	N 10 -	1		1114
	27	20	11	10 10 1 1 11 01	7	1.410.00			99		1002	+++++++	810 ×	-		1.1.1.4
	13	10	14	131.1	*	1			25		1 01 01 00	+ 1 1 10 1	010 0	1		
	14	14	27	19 19 1 I	n	1 1 00 -0 1			19		11-110		12	I		1 1 1 4
11         10         1         2         3         3         4         4           1	41	19	62	89 · ·	5	I felet I	11 -1		96	11011	-12.0 2	81104	12 rt * *			
	30	17	19	·	*		11 -1		39	11011	15.40		10 et 10 et			
	11															
	11	10	1.44	1 1 28	22	01 02 00 00 00 00	101 1 4	01 01	38		01-10	011NF	** ** *			+11.0
	10		1	-												
	I															
4 4 5 5 5 5 5 5 5 5 5 5 5 5 5 5 5 5 5 5																
* HN 76 11 1 4 11 11 11 11 11 11 11 11 11 11 11																
· ···································									-							
									1							

											Aged	15 -	24										1
Geougation	I IIV	All Birthplaces	8008	All	All British Caribbean		Jan	Jamaica	-	Rest of British Caribbean	brittah sn		India			Paktetan		Af (exc Union	Africa (excluding Union of S.A.)		Cyprus or	r Malta	
	Persona	Nales	Pumale	PenalesPersons	Males P	emalent	aleafersons Mal	tes Po	male affersons	sona Males		FenalesFersons	one Males		PesalesFersons	Males	PenalesPersons		Males Pe	FemalesPer	ersons Males	es Penales	100
XXV. Professional, technical workers, artists	3, 35	1,20	2,35	1,39	12	1,27	72	61	70	67	10	57 1,	02	64 38	8 24	15	•	75	21	3	15		-
280 Medical prectitioners (qualified) 281 Dental prectitioners 282 Marmaciate, dispensers 283 Marmaciate, dispensers 284 Madiographers (medical and industrial)	01 1 00 01 PO 	+4 8 05 05 8	1,97	1,17		11211				11314		11814	न । छुनन	110001			11611	। । कुनन	1 I et et 1	11214	+ 1 10 1 1		
285 Wedical workers n.e.c. 286 University teachers 287 Twanders n.e.d. municipal engineers 288 Givil, structural, municipal engineers 289 Mechanical engineers	N 1994	41004	N1911		** 1 04 1 1	11011							ल । ७ कल	11040				ve 1 10 04 1	1.1.4100.1				110011
290 Electrical angineers 291 Technologists n.e.c. 282 Chemists; physical and biological	2010	-104		1 +1	1 et					1 -1	1.4		04.40	84.60				1 -1	1 -1	•••	-1 1	-1	
293 Authors, ¿Journalists and related workers 293 Authors, ¿Journalists and related workers 294 Siage managers, sciors, entertainers, musicians	N 60 (N	N 4 6	14 5		1 1 19					11 0					1			1-4 -4	1	110 -	1 -1 -1	1 1	
295 Minters, soulptors and related creative, professional, company 296 Accountants, professional, company	~	10								** *						• •	*1		• •			•1 1	
297 Surveyors, architects 298 Surveyors, architects 298 Surveyors, animitects seebers of religious orders	ye -	ga i	A 1 94										8		2 · · ·	g •		2 H I	n et 1				
259 Judges, barristers, advoates, solioitors 310 Soula welfare and related workers 311 Professional workers n.e.e.	111111	4183			1141	1141	1141							1140	1100-4	1 I et et	11011	** 1 1 **	of 1 1 of				
313 Laboratory assistants, technicians 314 Technical and related workers n.e.c.	50	9 PP	01	0+4	01 wi	<b>w</b> 1	10 14	1.4	10 1	101	01 1	-11	10 44					00 I	04 F			ef 1	
XXVI. Armed forces (British and foreign)	14	11		10	*	1			1	**	5	1	9	+	1 2	1		81	64		•		
320 Armed forces (U.K.) 321 Armed forces (Commonseealth and foreign)	40	80	60 ert	**	41	1 +1	60 tel	81.1	1.4	ev 1	** 80 1	11		41	1 +1	1 et	• •	1.01	1 64				
XXVII. Inadequately described occupations	1,61	16	70	33	8	49	22	28	29	ą	22 2	30	40	24	* *	64	61	2	*		21	=	10
330 Inadequately described occupations	1,61	16	70	66	8	49	57	26	2	42	22 2	20	30 3	24 0	5 4	61	01	7	4	10	12	11	10

											no.the	0 000 03	JANO									
Occupation .	a tty	All Birthplaces	tes .	All British Caribbean	tish tan	-	Jamatos		Boo	Rent of British Caribbean	ttah	н	India		Pak	Paklatan	-	Africa (excluding Union of S.A.)	S.A.)	8	Cyprus or	Malta
	Persons N	Males Re	Penal enfrer	races Males	en Penal	outo	raona Males	a FemalosP	Feraota	Males	Pecalos	Persona	Kales P	emalesP	Taons 7	Males Fe	enaledfer	sons Males	es Penale	(esPersons	na Males	s Penales
GREATER LONDON CONTRIATION																						
Total Economically Active (Aged 25 and over)	97,86 6	67,07 3	30, 79 4	45,47 29,	29,47 16,	00 26,	72 16,84	84 9,88	8 18,75	12,63	6, 12	28,27	18,82	9,45	3,68	3,20	48	5, 80 4	31 1,	49 14,	64 11,	27 3,
I. Farmers, foresters, fishermon	16	14	64	10	6	1	2		1	4	1	+	c	1	•						61	64
	1 00	1.00										1 -	1 -		• •						1.	
OUE Agricultural workers n.e.o. 003 Agricultural mohilmary drivers 004 Ametanene and aroundament			89.8.1	10.10		et 1						4 68 9 -										
	010	010		0.04	0.04		n +1					**		••	• •	• •	•••				1 -1	1 -1
II. Miners and quarrysen				**	*	1	64		•			1	1	•		•	,					
Coal		• •	• •			1.1						•••	• •	• •	• •							
Coal mine -			1.1									1.1		• •	• •	• •						
014 Morgare below ground n.e.c. adnes and quarries	0J =4	¢1 +1										1 =1		• • •								
III. Gas, coke and chemicals makers	69	43	9	40	36	*	26	24	2 14	12	68	80	10	64	1	1						
020 Furnademes, coal gas and coke ovens 021 Chemical production process workers n.e.c.	282	22	1.0	88	20	1.4	12	NN	1 12	84	1.00	100	10	1.01	1.41	1 44						
IV. Glass and ceramics makers	23	21	14	12	10	68			4	*		*	+	•	1	1	•					
050 Geranic formers 031 Glass formers fillshers and decorators 032 Furnacemen, kilmmen, glass and ceremic 035 Geranics' decorators and fillshers	· 27 * ·	1641	10/11	1271	10-11	1 84 1 1	15-111	110+1	1011	1411		1411	1411		1						1011	1.07.1
54 Glass and ceramics production process workers n.e.c.	1		•	•								•	•	•	•		•		,		1	Ŧ
V. Furnace, forge, foundry, rolling mill workers	49	41	61	44	4		36 3	34 2		8	•	•	•	•		•		1	1		1	
040 Nurvacemen - metal 041 Nolling, John anili operators, metal drawers 042 Nolling, John anili operators (foundry) 043 Satis, forgenon 044 Notla making and freeting workers n.e.o. 045 Fetilers, metal dressers	ruguue	r	1	~ N [~ N + 10	F -1 - 12 - 14		848744#	******		ન ન જ જ ન ક ન			1 1 of 1 of of									
VI. Electrical and electronic workers	2, 53	2,02	51	1,25		36	13	45 28	1 52	**		74	65		9		•	34	30	4 2		55
050 Radio and refer mechanics 051 Installers and repairmen, telephone 052 Linesem, eable jointers 053 Electrician and electronic fitters 054 Electrical and electronic fitters	84485	28 28 28 28 28 28 28 28 28 28 28 28 28 2	11141	8 1 0 9 a	e 1034	11101	5 4 9 4 5 1 5 4 9 4 5 1	******	9034 H	00484	111001	127 * 201	18*89	11100	ef 1 1 00 ef	et 1 1 00 ve		** • 9	814100		401 ge	410 1 m et
055 Assemblers (electrical and electronic) 056 Electrical enstreems (so described)	88	11	47	30	5	2.4		80. Y				**		L								

										Aged	25 and	Over									1
Corupation	All Birt	All Birthglaces		All Britlah Caribbean	÷	Ja	Janatea	8	Rest of British Caribbean	ttiath am		India		Pakistan		Are (exol Unión o	Africa (excluding Union of S.A.)	-	Cypras or	Malta	1
and Martiness and American an Alfreder	Versona Nal	Males Penales	esterac	Nalog	Penal or	Nersons Ma	ales Pona	Lagherace	Malen	Femalos	Persona	Males Po	nalosfers	some Males	Peen Look	Versees Na	ales Fem	alooper	acres Mal	on Penn	miles
VII, Engineering and allied trades workers n.e.c.	8, 57 7	7, 59 5	98 4, 64	H 3,93	11	2,80	2,29	5í 1,8	,84 1,64	20	2,60	2,41	19	20 2	- 02	34	32	71	79	R	
000 Sheet metal workers 000 Contractional workers 002 Metal plate workers riveters 003 das lectro workers, ettern healers 004 Mealme tool setters settervoertors	10.083	12º 038 8	1 1 1 1 1 1	01 05 15 15 15 15 15 15 15 15 15 15 15 15 15	(1101	******	****89				N IN E IN N	92 64 00 04 02 44 63		of set 1 art 1					(Q) 1 +4.93 P)	10 1 v(1977)	454.4.4.4
			355 84 2 1,05 1 14			8~20	88 28 28 28 28 28 28 28 28 28 28 28 28 2	87 1 61 1 57 1 61 1		N111		24 35 815 7				4 1 4 2)	** 1 ** 24		10 PL 20 4	4410 4	
008 Electrorgiaters, dip platers and related workers, pipe fitters 070 Flumbers, lead barners, pipe fitters 071 Press workers and stampers 072 Metal workers n.e.s.	9894*	0.855 m		5 0000 5 00000000	11051	10 0 10 1 10 0 10 1			0.00044	F F 60.00 F	10 4 4 B N	0.00 17-00	1 1 19 10 1		1 1 1 1 1		1.1.00.1.1		+ 135 25 26 1	+192 04 04 1	1.1.01.1.1
074 Precision instrument makers and repairers 075 Goldamitha, silveremitha, jewellory makers	53 02	25 *	94	***	10 14	© +i	10.1					2.1	• •			•••	• •		40 20	400	
	88	8 55 1	101	5 5 16 14	14	81Q	-	e 40	. 10	1.15	28	20	11-	1.0		1 10	1.01	1.11	-	19	4.44
078 Other metal making, working; jewellery and electrical production process workers	30	01 1	17	67 19	13	15	R		25 18		18	16	04	11	• •		10		6	7	04
VIII. Woodworkers	3,21 3	3,17	4 2,56	6 2,53		1,62	1, 39	0 0	16 16		10	•	1	+	+ -		•		48	-	1
080 Carpenters and Joiners 081 Carpent makers 082 Savgers and wood working machinists 083 Carperra, hoop makers and benders 084 Natzern makers n.e.s.	20 20 20 20 20 20 20 20 20 20 20 20 20 2	2,34 234 234 234 234	144114 828413	202 202 202 202 202 202 202 202 202 202	141110	1,18 111 111 111 111 111 111	800 H I F	141115	12 12 12 12 12 12 12 12 12 12 12 12 12 1		V3 00 -4 + 1 00	43.64 F 8 F 64	11-0111	1 101 1 1 10					10 10 PT 1 1 10	11 11 11 11 11 10 11 11 11 11 10	
II. Leather workers	96	64 3	32 4	49 20	29	g	16		19 4	-							64	1	37	35	CU
090 Textners; leather, fur dressers, follmorgers 031 Shoemakers and shoe repairers	0 92	5 24		6 4 0	-11	40 YH	-		++ 04		110	110	• •			• •			11	- 12	1.1
OR CULTURY ADDRETS REMEARS LOUGHERY and Telated workers 003 Leather products makers n.e.c.	20	25	13 10 2	11 11	11	10	94	1	11 1	11		- 11		1.4	••	PU +1		1 -1	80 (N	10 (H	Car I
X. Taxtile workers	16	8	8	12 6	9	2	9		5 1	+		1			• •	1		1	**	1	1
100 Fibre preparers 101 Spinners, doublers, winders, resiers						-11	-1 1					•••	• •			• •				-	11
100 Mearyers, sizers, drawers-in 100 Mearvers 104 Multhers	1110	1.112	1 10 10	1 1 1 1	1 00 00	1 1 195		110	1 1 14	1.07.1	1.1.4	1 1 10						1 -1 1	1.1.4		1.1.4
105 Bleachers and finishers of textiles 106 Dyers of textiles		24.4		00 I		01 1	er 1					•••	•••								
	*	20	61	1 2	64	1	+			64		•				•		•	4	1	1
			1	•	•		-											•			
XI. Clothing workers	6,06 1	1,62 4,44	44 2,83	90 0	2,45	1,98	26 1,	,72 8	85 12	73	32	13	19	10 1	- 01	13	9	7	2,68	95 1	, 73
110 Tailores dress, light clothing makers 111 Upholaterers and related workers	1,68 1	1,08 8	80 21	48 25 25 2	- 25	17 T	14	. 8	1 1		50	it) el	*7 +1	19.1		** 1		es 4	22.7	76	8"
112 Stothing and related products makers n.e.s.	3,66	22	3,44 2,18	1.0	2,11 9	1,50	4 4	, 46 6	89	31	12	01.40	0149	ub eto	11	9 7	N 193		1.25	13 1	119

8	· · · · · · · · · · · · · · · · · · ·
· · · · · · · · · · · · · · · · · · ·	
· · · · · · · · · · · · · · · · · · ·	14194 D.1. 19484
P 204124 2 414444 2 1450 0 14 410 5 40 4 01 11 0 8 4 44114 44 8 8 1 0	11841 111 488801
· · · · · · · · · · · · · · · · · · ·	110041 111 440001
· · · · · · · · · · · · · · · · · · ·	
налан и инин данаан и ин на ван и а в и нелаванда и а	
· · · · · · · · · · · · · · · · · · ·	NAGNA =N4 011584
·	
日 11-11-11-11-11-11-11-11-11-11-11-11-11-	19284 840 99440
н на проставля и прост	
8	
80 81 81 82 82 83 84 84 85 85 85 85 85 85 85 85 85 85	10 400 8 8 9 4 1 4 0 8 1 4 1 4 1 4 1 4 1 4 1 4 1 4 1 4 1 4 1
「 1 1 1 1 1 1 1 1 1 1 1 1 1 1 1 1 1 1 1	
· · · · · · · · · · · · · · · · · · ·	11111 111 14014
「「「「「「」」」」」」」」」」」」」」」」」」」」」」」」」」」」」	1282- 208 00024
1, 5 5, 5, 5 5,	.198- 2.8 evete
· · · · · · · · · · · · · · · · · · ·	
1, 1 2 2 2 2 2 2 2 2 2 2 2 2 2 2 2 2 2 2	75245 8°8 5°885
L, es 1,	10 00 00 00 00 00 00 00 00 00 00 00 00 0
	al a
<ul> <li>KI. Jood, drink and tokace workers</li> <li>KI. Pool, drink and tokace success and makers and makers</li> <li>KI. Selaco prepares full set distriction and an an and an an and an an and an an an an an and an an</li></ul>	Alevent plots, margators and filtin ongineers and filtin ongineers and stand and stand and stand and stand and sold on the stand and sold which a plot stand and sold which a and stand and sold which a and sold and sold which a and sold and sold which a and sold and sold and a and sold and sold a and sold and sold a and sold and sold and
<ul> <li>XIII. 7</li> <li>XIII. 1</li> <li>XIII. 1</li> <li>XIII. 1</li> <li>XIII. 1</li> <li>XIII. 1</li> <li>XIII. 1</li> <li>XII. 2</li> <l< th=""><th>132 1331 1365 1365 1366 1367 1367 1367 1367 1367 1367 1367</th></l<></ul>	132 1331 1365 1365 1366 1367 1367 1367 1367 1367 1367 1367

											Aged 25	and over										
Occupation	W LLA	All Birthplaces		All B Caril	All Reitish Caribbean		Jamaica		Rest	et of Biltlah Caribbean	4	Ξ.	India		Paktatan	a	(ex Unio	Africa (excluding Union of S.A.)	3	Cyprus	or Malta	
	Persona	Males No.	Penalogre	ersons Males	es Peza	ederso	sons Males	Penales	Tersona	Males Po	naleaffer	Tank Man	Males Penale	leaferso	Males .	Fenales	Persona	Males	VenaleaP	Preorie N	Males 70	males
XIX. Transport and communications workers continued																						
205 Bas and trem conductors 206 Porters, ticket collectors, ruliway	1,12	75	10.0	12	312	88	20 21	00	45	11 4 1 1 1 1 1 1 1 1 1 1 1 1 1 1 1 1 1 1	101-	- 0	60	-1.1			EV 19	01.10	••	+ 21	127	
207 Stevedores, dock labourers 208 Lory drivers mates, van gaards 208 Moriere in trevnoort and communication	10 01	40 et	1 +1	2 4	10 1	1 11			vi i	99 I	• •		ec 1							1.01	8 44	• •
occupations n.e.c.	**	**		1	+1		-			•		-	+1									•
XX. Warehousesen, storekeepers, packers, bottlers	3, 91	2,62	1,29	2,01 1,	1,13 1	88 1,31	11 61	8	70	45	25	1,06	29	27 3	1 10	1	23	20		8	40	10
210 Marehousemen, storekeepers and ansistants 211 Packers, Jabellers and related workers	1,94	1,75	1,05	1,29	83	100	20 30 92 36		78	28	9.0	22	100	- 8	00		10	19 VI	60 ed	22	222	-10
XXI. Clerical workers	13,48	7,12	6,36	2,20 1,	1,12 1,0	7 80.	74 33	5 39	1,46	11	60	8,72 4,	,30 4,	42	8 45	23	1,22	85	37	99	40	26
220 Typitata, shorthand writers, secretaries 221 Clarge, dashter, office machine operators 222 Clyil service executive officers	3,81 9,22	6, 53 13	2001	1,66 1,	1,07	22 '		110	1,03	11 F2 3	28'	2,69 5,56 5,	5,82 1,64		038 408 408	241	222**	192	12	212 1	81 Q 1	991
223 Civil servants, local authority officials (so described)	11	10	10	64					04	64	•	17	14	**			1	4		•	•	•
XXII. Sales workers	2,99	2, 31	89	40	23	17 2	21 10	11 0	19	13	10	1, 54 1,	1, 19	35 3	25 21	*	19	14	10	19	3	-
230 Proprietors and managers, food sales 231 Proprietors and managers, non-food sales 232 Shop salesmen and managers, food 233 Shop salesmen and manifestis, non-food 233 Shop salesmen and matthematis, non-food	34 00 58	#8 <b></b> "#	0108	01 PH 47 10 PF	04 PD we no	1440		10000	en (N 195 105	and and and \$50	1 +4 00 15	6 <b>5</b> 6 3	19 19 19	10000	*****	1.01.1.+1	1 40 4574	1.4.1.4	1 -1 -1 1)	2200	911e*	04 04 eft eft
	NON	N Q N		-100 -1	संग्रंस		er er er		1	1.+1.1	1.1.1	-110 1	-142 1		1 41 1		1 44 1	1.95.1		t et et	र सरस	
	11	37	4	4			00	1	94	<b>7</b> 0	1	24	23		4 3	-1	00	10	•	E.	-	•
flamoial agents 239 Salesmen, services; valuers, suctioneers	• 8	0.1	110	eo 193	QU 95	1.1			64.93	N 17	11	*71	4 2 4	1.4			01 +1	P1 +1		'#	101	1 et
XXIII. Service, sport and recreation workers	13, 63	7,46	6,17	5,78 1,	1,65 4,13	n	37 82	2 2,55	2,41	83	1,38	2,37 1,	,19 1,	,18 2	56 53		2	-	18	4,37	3, 72	65
250 Fire brigade officers and men 251 Police officers and ann 252 Quards and related workers n.e.o. 255 Rullbars, intekepter 255 Rullbars, barneds 256 Rullbars, barnes hors house	498509	*******	14144	1 =100 =100	I we taken a	11118	110001	11114	Fater Fat	1 -1 -1 1 1	11114		+101 - +1 1 =1 +1	111.48			11014	1.110.1.4		1 43 10 1 1 11	14014	
	3, 34 1, 55 1, 55	2,118 1,21 13,21	1,15 24 40	*285	20122		1900 282 282 282 282 282 282 282 282 282 2	*왕왕왕	4 0 0 0 0	*****	60 10 00 Pe	12 12 12 13 12 13 12 13 13 13 13 13 13 13 14 13 13 14 14 14 14 14 14 14 14 14 14 14 14 14	95559	6100 00 00	12 2 2 2 2 2 2 2 2 2 2 2 2 2 2 2 2 2 2		10 10 10 10	64 64 64 95	PD 49 PD 20	1,83	1, 69 15 35	180H
atrice workers n.e.c. Berrice workers n.e.c. 260 Carresters, office keepers 261 Chirry seeps 263 Marvonen, office cleaners; window cleaners 263 Marviesers, manicurists, penulicians	48' 18P	33.22	1, 34 1, 1, 1, 1, 1, 1, 1, 1, 1, 1, 1, 1, 1, 1	1,08 	का गर्म भ	1 1 1 1 1 1 1 1 1 1 1 1 1 1 1 1 1 1 1	¥ 1161	21134	8.1.12.0	-1112-50	4 + 1 4 K	8º .41	21.42 1.42.03	11-100			410 110 1	+(1) 1 10 1	*****			011420
264 Lounderers, dry cleaners and presser 265 Athletes, sportamen and related workers 206 Rospital or ward orderles: smbulance men 267 Bervice, aport and retreation workers n.e.c.	2,19 52 52	22 SS 23	2 · 2 2	11 12 12 11 12	1 1 1 1 1 1 1 1 1 1 1 1 1 1 1 1 1 1 1	20 1,16 26 21 4 9	16 20 21 7 9 7	10 00 1 1 1 1 1 1 1 1 1 1 1 1 1 1 1 1 1	49 - 52 - 45 24	310 3	20 1 m 24	16 9 24	410 6		041 N		0 HH 4	0 d d n	N I I H	814 3	3 *** 9	

11													-
1									1 01140 1 01401				1,32 92 1,3
		1110	28		T Tartat I		ri 60 - 40	1 +1	1	υn	1	et 1	79
- 8 -	010111+	1.1.19	1,76	104	10 I OLINE I	+100 +	-1 62 1-	1 05-	ন হলপলচ ন ললকগড	• •			88
1			-						t of Lot N.1				
1,16 1,03									0 0 2 0 2 4 4 4 4 4 4 4 4 4 4 4 4 4 4 4				
13			-										
10 10													
			1										
12 12									0 00400				
18									* **********				
15									1 (1 1 +6 1 1				15

											Aged	15 and	over									
Oreugation	I LIV	All Birthplaces	9426	All	All Brittsh Caribbean		Jamatca	ica i	Rea	Seat of British Caribbean	tah		India		Paktatan	ttan	B	(excluding Union of S.A.)	("W")	Cyprus	10	Kalta
	Ports cens	Hales P	phrales	Persons N	Males Pee	ales Per	sore Males	tes Penales	a Persona	Males	Renales	Persona	Males Pe	males Pers	tons Mal	on Penales	Persons	na Males	Premalan	Persona	Malen	Pomalea
REMAINDER OF CONDUCTIONS																						
Total Economically Active (Aged 15 and Over)	41,85	32,94	8, 91	20,02 1	14,35 5	5, 67 14	,85 10,	52 4°33	1 5,17	3, 83	1,34	11,52	9, 32	2,20 6,	89 6,	82	7 1,99	9 1,37	62	1,43	1,08	35
I. Farmers, foresters, fishermen	10	*	T	1	1	1	1	1	•	•	•	4	•	1		,		•		•	'	
	14	1.90	1 4	8.00	1.41		1 -1			1.1.	• •	1 10	1 04	i e					•••	• •		• •
000 METGALIAURA NOTOREN L.e.C. 000 METGULIAURAL MONOREN L.e.C. 000 MARTGOREN AND EFOUNDAMEN	1.1.4												1.1.4									
	1 10		• •							• •	• •								• •	• •	• •	• •
010 Coal mine - face workers	64	-		*1	-1		-1					-	1	•							• •	• •
012 Coal mire - worker above ground 012 Coal mire - workers above ground 013 Coal mirers (so described)	1 1 00	1 1 24																				
014 Workers below ground n.e.c. 015 Surface workers n.e.c. " mines and quarries	1.00	1 =1	• •	• •						• •			1.1.41									
III. Gas, coke and chemicals makers	55	31	61	18	16	**	10	9 1		4				,	14	01				64	01	•
020 Purnacemen, coal gas and coke ovens 021 Chemical production process workers n.e.o.	31	64 E2	* 24	16	C2 #1	1.00	0100	N Pe	10	11-	1.11	10	100		1.01	1 03		1.10		1.01	1 01	• •
IV. Glass and ceramics makers	16	16		4	+		*			•	•	5	<i>e</i> 4		•			1			•	•
030 Geranic forwars 031 diams formers 032 diams formers, fittiburs and decorators 032 Bernacemon, kilinemi, glass and serwate 034 diams and servates production	• 4 • •	14001	im	1 ** + 1	1 22 -0 1		1.00 et 1	1941				1.01.1.1	1011		1011	1						
process workers n.e.o. V. Purasce, forme. foundry, rolling mill workers	1.72	1.66	- 14	- 1.00	- 10					• 3	1	• •	• •		. :			• •	1			
040 Purracemen - metal	131	22	- 11	E FI	- 21					; "			ę ~						• •		n -	
Al Molling, oute mill operators, metal drawers 042 Mollines and coremakors (foundry) 043 Smiths, forgemen 044 Metal making and treating workers n.e.c.	86382	82272	1 40 1 00 M	0 <b>3</b> 0.45		1.0 1.025	040 *0	20000		10 PO 1 1 P		() ()	r= 10 00 +4 P 07		17 CD orf orf o	N @		** * CV *		-1 -1 -1	et et 1 1	
VI. Electrical and electronic workers	42	38	*	17	16	1						14	13	1					• •			
050 Nadio and radar mechanica 051 Installers and repairmen, telephone 022 Linstann, obbie jointers 053 Restrictans	N 10 4 10 4	****R		e · · · ‡	n · · ::				4110	of 1 1 12		0110 1.10	61 10 I 10				1.1.1.1					
				04					8 - m 1	·			-	1 - et						1 10	1 -1	1 82
	5,95	4, 60	1,35	3,89 2	62 1,	27 3,	2,0	1,0	72	8	19	1,22	1,18		. 3		-	-	. 1		. 11	1 01
000 Sheet metal workers 000 Sheet metal workers, riggers 002 Meal plate workers, riveters 003 das, electrio wolders, outters, heatlers 004 Machine tool sotters, setter-operators	anu 18	P- 01 10 10 10	+1100	NHNBR	*** 01 44 01 43 00	1 1 1 4 15	24 46 19 00 10 10 10	N-122					10 × +1 10 m		* * * 02.04	1.1.1.02.01				I of I of of	1 1	

		• •											1	
91991 IIIGG II II I		• •		- 11				1 et et.					-	
*19) 111aa 11 11 a		• •				** 1 1		1 - 3-					10	
				1	-1 1 et 1 (	iy.e					•		•	
19 (19 ( ) ( ) ( ) ( ) ( ) ( ) ( ) ( ) ( )		• •		01		1.1 44					61	11-1-11	~	
10 + 10 + 1 + 1 + 1 + 1 + 1 + 1 + 1 + 1		• •			f 3 of of 1	1 1 et			• •		-	1144111		+1+1+1
		• •												
1400 000 000 00 00 00 00 00 00 00 00 00 0				1,34	5 2 1 5 1	11 × 4	-		-	+174 8 +4 1	1	1 41 1 1 1 1	10	27 <del>-1</del> 64 -1
1000 0 + 00 + 1 + 10 0		1	- 14 - 13	1,34	28101	101 t 're a				*****	1		7	17) -d 64 -d
		1 01	** 1 ** 1	74	t et et i i i	1.1.1	11		-	97-3 -1 -1 wi	+	1 + 1 + + + + +	10	1 00 +6 DV
19859 84861 81 19 6	1 1 1 1 1 1 1 1 1 1 1 1 1 1 1 1 1 1 1	51 A		65	89400			PN 04			5	1 at at 20 1 1	15	Band
80000 0400 0 0 0 0 0	15 15	04 <b>0</b> 4	ad 1 ad 1	67		-1-1 Pi 4	16		11	19 et 1 49 et	•	1000000	20	3040
N113 N1501 11 11 4		• •		15	00111		1	101 101	**	1.1.100.1		1953111	-	2) 1 1 1
4110 1 N 1010 1 1 1 44 0	91 ST	et et	1.1	27	(0.10.+1.10.1	+4.97 J 03		1.1 1.4	61	1.1.01.01.1	4	1.129-01.1	21	9745 1 51 <sup>7</sup> 97
	9 9		1.1 -1.1	42	회업····· 1	-117 1 3	1 11		-	+ + + + + + + +	L	1 10 M M	24	1010
8 u.Mei .u ia 8		1 01	1.1 (19)	11	+100 1 1 1	1.1 30 10	27	9 · 61	8	at at 1 10 1	7	101114	16	1×12.11-14
8-18 Jag81 1- 1- 3	<b>8</b> 18 10 11 1	n 1		19	1017 1 -1 1	4K.00 8 65		22 8 art art	13	10 1 M 10 1		1.74 1 et 4 et	40	8010
8488 No481 14 11 8	\$ ≥	n n	11 1.0	30	P= 10 1 +1 )	400 00 10	110	e · 82	21	10 -4 75 (51 ) -4	11	110 1+110	8	84~8
A 8.82. 18 14 %		. 6	11 130	36	****	x x 70 10	30	a · 82	10	***1@1	10	101114	13	0004
8 48 8 19 8 19 19 19 19 19 19 19 19 19 19 19 19 19	8 82411			46	40-14 I	ana + 3	1 10	01 0 et 01	15	01051	-00	8.00.92.00 S et	19	9 m 1 e
8499 1 1 4 4 5 9 5 9 5 9 5 9 5 5 5 5 5 5 5 5 5 5	8 38411	* *	11 -119	t	40 HA I	10 10 IN IN		12	55	० नग्र ।	18	1090010	80	Sawa Sawa
\$111 01881 110 10 8	H HIIII	1 10	ed 1 ad 10	30	4.00.00 1 1	1 1 03 10	19	51 · 53 a	:	10-4-1-00-4	14	151440	10	1000
23 H H G B B B B B B B B B B B B B B B B B	10 00 0 1 1 1	D 94	1.01 .01.1	2,49	1,116 111,116 22 22 22	90 + N	16	410 470	27	10 10 10 1	16	14001-1	8	10 10 12 12
1 1 1 1 1 1 1 1 1 1 1 1 1 1 1 1 1 1 1	8 80011	0 H	+4+4 (11 17)	2,79	1,22 67 4 22 4 22 22	91 ° ° 1	1	51 8 11	40	3408H	30	1 4 10 1- 410	1,15	85 19 19 19
Sector tool operators fool makers, tool room fitters programmers, tool room fitters programmers (so described) statistical activation and and related activation to and relation fitters from a content and there fool action fitters into the fool action fitters into the polametion initivation fulders and repairers food sectors in the polametion initivation builders and repairers foot content and section builders and repairers foot content and section builders and repairers foot content and section foot other section from and section and clearing production process writers and repairers	Woodworkers Compensation Joiners Cather makers Savyers and working machinists Savyers and wood working machinists Savyers and benders Pattern sakers	to woodworkers n.e.c. Leather workers	000 Tainers; leather, fur dressers, fellmongere 011 Shoemakars and shoe regairers 022 Outers; lasters, aswers, footwear, 031 Leather products makers n.e.c.	Textile workers	Fibre preparers Spinners, doublers, winders, reelers Warpers, sizers, drawers-in Kanwers Knitters	Mission and finishers of taxilies Deres of taxilies There of taxilies and remainers n.e.c. Taxilie fabrics to. production process Developments etc. production process	XI. Clothing workers	110 Tailory dress, light clothing makers 111 Upholaterers and related sorvers 112 Search and merolaters, textils and light leather products 113 Clothing and related products makers n.c.o.	Food, drink and tobacco workers	Bakars and pastry cooks Butchers and meat cutters Evenest, while makers and related workers Pood proceasors i.e.c. Tobacco preparers and products makers	XIII. Paper and printing workers	Makers of paper and paperboard Paper products makers regulations Printing press operators Printing moregers n.e.e.	Makers of other products	Workers in rubber Workers in plastics Centimeen 1.e.e. Other production process workers

-	Occupation All Birthplaces All Brithplaces Carlbean	Porsona Malea Pomale Mersona Malea Penahos Po	16 - 11 II	Belokiayere, tile settere Masona, stone outtere, siste workers 3 3 - 3 5 -	and transverse demonstrationsre, 11111000000 1 1 1 1 1 1 1 1 1 1 1 1 1	IVI. Phisters and decorators 41 36 5 32 27 5	Aerographers, paint sprayers 10 9 1 0 7 1 Painters, decorators n.e.e.	Drivers of stationary engines, cranes, etc. 81 80 1 45 44 1	Notiar firemen Conne and holst operators; siragere 42 42 - 26 26 -	operators of same of the other other other other sector and other sector manufactory n.e.o.	operationary engine, materials induiting plant 19 10 1 10 9 1	IVIII, labourers n.e.c. 8,63 8,33 30 4,45 4,20 25	Mallany lengthmen Tabaurees and unstattlad worksees n.a.n.	Chemical and Allied trades 2, 24 3,03 11 1,94 1,85 2 Explorering and allied trades 3,94 3,03 11 1,94 1,85 2 Foundations in quantum and alled trades 1,03 3 14 4,85 2 Textiles (not textus goods) 5 5 5 3 3 1	28 20 - 12 20 - 12 25 20 - 25 20 - 25 20 - 20 20 - 20 20 - 20 20 - 20 20 20 - 20 20 20 - 20 20 20 20 20 20 20 20 20 20 20 20 20	3, 50 14 1, 50 1, 49 1	Deck, engineering officers and pilots, ship 5 5	barge and botten Marcent's pilote, margatore and filterest, rathway engine Ballway guards	200 M-4	16 16 - 13 13 13	The second secon	Milway 12 12 12 12 12 12 12 12 12 12 12 12 12
	Jamaica	recom Males Penales F	10 -	1 I 1 1	1 1 4	29 24 5	7 6 1 22 18 4	33 32 1	1 02 02 80 20	· · · ·	7 6 1	3,44 3,24 20	• •	1,13 1,13 1,13 1,130 1,135 1,1	122	1,03	• • •	4 4 4 4 9 4 4 49 9 4 4 49		•	• • • • •	
Åg	Rest of British Caribbean	Persons Males Penalos	1 1	•••		5 F	+1 04	12 12	90 10 10	•••	11 12	1,01 96	13	10 10 10 10 10 10 10 10 10 10 10 10 10 1	4 10 22	46 2		01 101 01 101	- 1 01		+ 1 1 H	11-10-
Aged 15 and over	India	Persons Males Pee	3 3		1 1	4 4		- 21 21	1 1 1 1 1 1 1 1 1 1 1 1 1 1 1 1 1 1 1		- 3 3	5 1,28 1,24	1 1	1 10 200 40 20 20 10 20 20 20 10 20 10 10 20 10 10 10 10 10 10 10 10 10 10 10 10 10	P 200	1,41 1,	e) e)	1 111 62 4400 64 4400		-	*****	-2-
	Paktatan	ales Perbons Males	I		1 1 at		1.15	- 7 7	+1 P) +1 P) +1 1	•••	•	4 2,64 2,64	• • •	1,450 1,4600	- 1 1 1 1 1 1 1 1 1 1 1 1 1 1 1 1 1 1 1	46	- 1 1	5	* 1 1 1 * 1 1 1			121
	Africa (excluding Union of 3.A.)	Metales Persons Males Pena	I I	•••			•••	. 4 4		•••		- 13 13		art aff 1 () t art art aff 1 () t art		20	- 1 1	a				
	Cyprus or	males Persons Males	I		11.1			+ -		•••	£ -	- 13 1			1 00 7-	7						
	Malta	Penalos	or wash									12 1										

19 26	27 12	8 7			8	**** 3 1		F -		72 31	1 -1 1 1 -1	nt of PC of		8 · 21 ·			
R	24	1,00	287	Ŧ	16	*#**9	- 22 -	18	4.95	59	64 40 co i et	N. 61 49 1	40 + 40 100 + 40	10 i <del>-</del> i 7	26	++++++++++++++++++++++++++++++++++++++	+1 93 +1 40
16	10		1 50 1		36	Pa 10 al ad	-109.1	**	1.04	23		-1ga-1		00 I m			+1 1 10
-	****	19	n 19 4		+	100.1.1		-1	1.11	14		wt 64 wt ot					लानां । जा
	1 ==	6	1001	•	1	tel t i						** 1 ** 1					

												H	na 22 brost	and over									1	
	Geragation	IIV	All Birthglaces	dacez	20	All British Caribbean			Jamales		Rest of Brittish Caribbeen	brittish loon		India		Pake	Natatan	-	Africa (excluding Union of 3.A.)	Les ( run )	Opprus or	a or Malte	-	
		Persona		Males Poneled	Persona	Malan P	maltes R	inora M	Males Pon		notio Nalies	a Penals	is Persons	Males P		ruces Ma	Males Pess		cru Rales	Percelan I		Males Ye	malas	
IIV. Pr	LTV. Professional, technical workers, artists	3, 66	1,66	8 2,00	1,28	29	90	18	13	88	47	16 31	1 1,55	1,04	19			1 6	65 21	14	10	-	10	
2002 2012 2012 2012 2012 2012 2012 2012	Medical presilioners (qualified) Dental presilioners Nurses Marcesiata, dispensers Medicgruphere (medical and industrial)	24,75 24,75 24,1	82311	0.0011	42811	400.401.1	( rg ( )	1.451.1	1 +02 3 -1		g · · ·		Q·信··	g	(5) ( (1) ( (1) (1) (1) (1) (1) (1) (1) (1				*15-11			анн)	1.125.1.1	
	Madical workers n.e.c. University teachers Teachers n.e.c. Usil, structural, municipal engineers Mechanical engineers	(11 P) Pa = + al	ad ad ad	. The second	11911	* * ** * *	4. 8.259, 8.14				1.1.1.1.1		1 170.1 1		1.150.1.1				1 00 -1 -1 1		1.195.411	1 Lotel I	1.100.1.1	
290 E2 291 TV 292 C3	Electrical engineers Technologists n.e.o. Chemisty pystoal and biological solutists	07 0	- +1		1.46 1	1.41 ()		••••			1				× 1 4	1.04 1							••••	
295 AU 295 P	Authors, journalists and related workers sussistances, actors, entertainers, sussistances, sculptors and related	195 DV 4				¥ 63	• •	• •	• • .		1 01	4 64	1 1			-1 1								
	orestive artista Accountate, professional; conpary secontaries and registrare Burveyore, architects	4 10-14			1 -11	1			1 .41 1				1 11	1 415					8 03 +4					
212 242 242 242 242 242 242 242 242 242	currery minimers, resserve di Faligious orders Judges, harristers, advocates, solicitors Soudh weitare and related workers Frofesionsi workers n.e.c.	0.01X + 0	00-00-00-00-00 10	of I of ot of	1011010	12 1 10 1 10	1.1.0(1.1	22 X 44 X 24	12 1 -1 1 10		1 1 10 1 10	1 1 10 100	11411	*******	at it is at at.	11 1 1 1 1 T	+1 1 1 01 1				111114	1.1.1.1.4		
313 14 314 314 314	Taboratory assistants, teshnicians	a+ 1			10.1	- 1 12	4.4	24.1	24.4				11	19 FT 1	++.1								• •	
320 A. 321 A.	XXVI. Armed forces (Brithah and forekgn) 380 Armed forces (U.K.) 321 Armed forces (Commonweith and foreign)	10 ml											1 1 1											
XXVII.	XXVII. Inadequately described occupations	2,16	1,71	45	1,22	83	39	16	19	12	28	22	6 37	32	50	42	42	,		8 1		9		
330 1	330 Inadequately described occupations	2,16	1,71	1 45	1,22	0.5	20	16	-19	33	2.6	22	6 37	32	-0	29	42			*1	9	9		

$ \  \  \  \  \  \  \  \  \  \  \  \  \ $												Aged 15	- 24										
$ \  \  \  \  \  \  \  \  \  \  \  \  \ $	Occupation	ALL BIL	thplaces		All Brit	1.sh an	12	maica		Reat o	f Britis	6	Ind	4		Paktatar		ao jug	frica cluding of S.A.	-	Cyprus	0	or Malta
I. I. Ruteners and interviewer.       14 <th></th> <th></th> <th>lies Pena</th> <th>les Pero</th> <th></th> <th></th> <th>Persons</th> <th></th> <th>2</th> <th>1900EB</th> <th>2</th> <th></th> <th></th> <th>Se.</th> <th>E.</th> <th>Males</th> <th>R.</th> <th>suosa</th> <th>R.</th> <th>nalan</th> <th>reces Mal</th> <th>les</th> <th>di n</th>			lies Pena	les Pero			Persons		2	1900EB	2			Se.	E.	Males	R.	suosa	R.	nalan	reces Mal	les	di n
0.00000000000000000000000000000000000		1,24	96	30				42	23	14	10	*	53	27							0		10
Constraint         Constra	060 Sheet metal workers 061 Constructional engineers; riggers						•••	• •	•••										• •		••		1.1
Manual manua manual manua manual manual manual manual manual manual manual ma	OSS Mactal Jatte workers; riverare 065 Gas, electric weiders, cuttars; bruziers 064 Machine Sool setters, setter-operators	490 I	48.01	184				ed 04 MS		1 -1 01	1 +1 +1			114							•		1.1.4
Contribution         Contribution<	OGS Machine tool operators OGS Tool makers, tool room fitters	50	10	10				:		97 I	84.1	-		-					• •		04.4		
matrix static strategy         matrix strategy         mat	067 Fitters, machine erectors, etc. 068 Expiners (so described) 068 Exercmentsterment dir nisere	22	13				1 m	12	••	• •	••		01-	-							00 I		22.8
30000 Manufactore narrow and modulation.       10       <	and related sortwork 010 Planeter, lead lockers 011 Press workers and stampers		fa 60 40 1	ита		00-1-00-	N H M			-	+1 8 65	0111	1.419	1 -1 -1							• • •		
Offection: interacting and matrices         C <thc< th="">         C         C</thc<>		2					10														• •		
International control in the							**	11										••			• •		1.1
00 Unservation indext, involved:         1 <th1< th="">         1         1         <t< td=""><td>UT DOMAR, GATAGE, WAGON DALIGETS and Frequence 077 Inspectors (metal and electrical goods)</td><td></td><td>1.04</td><td>1.91</td><td></td><td></td><td></td><td>•••</td><td>1.01</td><td>1.01</td><td>1 04</td><td></td><td></td><td></td><td></td><td></td><td></td><td></td><td>• •</td><td>••</td><td>••</td><td></td><td></td></t<></th1<>	UT DOMAR, GATAGE, WAGON DALIGETS and Frequence 077 Inspectors (metal and electrical goods)		1.04	1.91				•••	1.01	1.01	1 04								• •	••	••		
1. Molecularia       11       11       11       11       11       11       11       11       11       11       11       11       11       11       11       11       <		10	+	*			10	01		1	1		1	-1			•			•	•		
000000000000000000000000000000000000		11	11	•			10	9		*	-	•	-	-		•	'	1	1	•	•		
Image: constraint of the worker         2         2         2         1 <t< td=""><td>000 Carpenters and joiners 081 Cabler makers 083 Savyers and wood working machinists 083 Coopers, hoop makers and benders 084 Nattern makers</td><td>40 Ki et 1 Ki</td><td>Ø Def I 1 D</td><td></td><td></td><td>2000110</td><td>01 Files 1 1 er</td><td>69 Divet 1 1 et</td><td></td><td></td><td></td><td></td><td></td><td></td><td></td><td></td><td></td><td></td><td></td><td></td><td></td><td></td><td></td></t<>	000 Carpenters and joiners 081 Cabler makers 083 Savyers and wood working machinists 083 Coopers, hoop makers and benders 084 Nattern makers	40 Ki et 1 Ki	Ø Def I 1 D			2000110	01 Files 1 1 er	69 Divet 1 1 et															
000 Manustry inter, for denotes, follongers         - <td>II. Leather workers</td> <td>**</td> <td></td> <td>24</td> <td>1</td> <td>T .</td> <td>1</td> <td></td> <td>1</td> <td>-</td> <td></td> <td>•</td> <td>1</td> <td></td> <td>1</td> <td></td> <td></td> <td>•</td> <td></td> <td>•</td> <td>•</td> <td></td> <td></td>	II. Leather workers	**		24	1	T .	1		1	-		•	1		1			•		•	•		
One contrage, station works, rooteed, and off and station works, rooteed, and rooteed, rooteed, and rooteed, and rooteed, rooteed, and rooteed, rooteed, and rooteed, rooteed, and rooteed, roote	090 Thurners; leather, fur dressers, fellmongers 081 Shoemakers and shoe repairers	••							-												••		1.1
Tatile voltere22457231672410410410410410 $10$	use curters, tasters asserts, tootwear, and related workers 093 Leather products makers n.e.c.	*1 *1		-		14		1.1	1 -1				-						••	••	• •		1.1
$ \begin{array}{cccccccccccccccccccccccccccccccccccc$		s	45	-			•	0		14	10	+	13	13	- 10			1		1	•		
1111 Intere of taxities         4         8         2         2         2         1 <th1< th=""> <th1< th="">         1         <th1< th=""></th1<></th1<></th1<>	100 Fibre preparers 101 Spinners, doublers, winders, reelers 102 Marpurs, Sizors, drawers-in 103 Marpurs, Sizors, drawers-in 104 Rithers	921 I M						00 I I et I	100111	10 e i i i	****		**** 1 01 -4	401014									
Indirectated products makers         3         2         1         1         -         1         -         1         -         -         1         -         -         1         -         -         1         -         1         -         1         1         -         1         1         -         1		-	*11			NE	01 et	60 <del>-1</del>		+ 64	1 00						•••		••	• •	•••		
21     4     17     9     8     1     1     1     4     17       1 (afth clothing maters     3     1     2     9     8     1     1     1     4     1       1 (afth clothing maters     3     1     2     2     2     2     2     2     2     2       1 (a related workers     3     1     2     2     2     2     2     2     2       1 (a related workers     1     1     2     2     2     2     2     2     2       1 (a relatives, textile     1     1     2     2     2     2     2     2       1 (a relatives, textile     1     1     2     2     2     2     2     2       1 (a related workers     1     1     1     1     2     2     2     2       1 (a related workers     1     1     1     1     1     1     1     1		ท่อ	C1 10				ef 1	• •	-1 1	1 10	1 19						• •	• •	• •	• •	• •		
	XI. Ciothing workers	21		17						1		1		1		*	•			61	-		
14         1	110 Tailors; dress, light clothing makers 111 Upholaterers and related workers	97 ed	-	00.1			02.1	• •		• •	• •									••	t et	1.44	
	112 Steres and embraceves, textule and light leather products 113 Clothing and related products makers n.e.e.	41 1	+1+1	201		-	10 41	•••	¥0 +4	-1 1			10 +1					-	11	81.1	19 vi		

																					111111111
•		•		*	101101	•		•	••	•	•••	•••	•	1		1.1.+1					
		'		•		•		'	• •	•	••	• •		•				• •			
•		•		•				•	• •	•	• •		•	•		•••	**	1 -1		• • •	
•		•		•		•		•	• •	•	••		•	•			**	• ••			
•		•		•				•	• •	•	••	••	•	•			•	• •		• • • •	
•		•		•				•	• •	•	••	••		31	1 (10 or 10 1 of 10 or 10 1	114	-	4 of	1.1.1.00.1	• • •	
•		•				•		•	••	•	• •		•	21	1	114	2	1 11	1.1.1.01.1	•••	
		61	Left L Let	•	10014	•		•	• •	•	• •		1	•				• •		•••	
1	11141	61	1			1	***	•	••	-	ed ed	••	•	30	1 10001		30	• 21		• • •	
05	1 1 1 stat	*	100 1 -1 1 -1		+10101+1	1	*** ***	•	••	**	-1-1	••	•	20	1 10001	4000	20	• 21		•••	
-		•		1		•		'	• •	•	•••	• •	•	1		1.1.et	•				
•		•				•		1		1	-1.1	• •		2	*****		12	1 01		-110	50 T T T T
•		•		4	19 FT 64 (N	•		-	+1	1	-1		•	24	01 440 1 4 1	et 69.10	12	1 62		<del>1</del> 1 61	04 4 1 1 1 1
74		•	100111-0		1110	•			• •	•	• •	-	•	61	1 11141	1.1.4	64	• •			
		1	1.411.11	*	99 I I et	-	ett 111	*	1.4	-	1.04		•	22	1 10 2 10 4 1	1 vi 01	15	1 ef	11-00-1	110	
n		+	181114	7	10114	1		*	14	2	1 94	••	•	13	1 നളരെ 1	4 vel 80 01	17	1 +1		1 1 14	
01	ve 1 1 ve 1	n	100 1 1 1 14	•	11110	•		•	• •	•	• •		•	-	1 11100	8 8 94	-	• •			
	11-11	1		11	10 10 1 01	1		5	-(*	3	+1.04	-	•	78	$\omega \mapsto \sup_{i \in \mathcal{U}} \omega = i$	49 00 V	27	1 93	1 -1 -1 01 1	++ + +	64 × 1 × 1
	ल । लल ।	+	199 1 1 1 1 1	14	10 49 1 10			10	<del>.</del>	•		• •	•	81	ou r∼ go kō en i	+1 17 (B)	53	1 93	8	et 1 19	01 X X X X
-		2	193 1 1 1 10	9	1 80 1 40	•		•		•	••		1		1 111011	1 1 01	61	1 1			
			1.61 ( 1.1.1.)	18	01000	64		-10	+1-17	10	60 M3		1	1,20	≈ <del>4</del> 88.8 1	nag	99	- 11	1		
•1	ef 8 ef 64 ef	8		24	9001-	64	04 I I I I			-	CU #3		•	1,23	84 등 국 학 학 1	n n N	8	- 12	1 -1 (0 10 1		
-		-	-	-		-			-	te.			aut					ahip	2		199
XII. Food, drink and tobacco workers	Bakers and pastry cooks Butchers and mat cuttars Diverers wire makers and related workers Pood processors n.e.e. Tobacco preparers and products makers	Paper and printing workers	Makers of paper and paperboard Taper products makers Compositors Frinting press operators Frinting orthors in a.c.	Makers of other products	140 Workers in rubber 141 Workers in plastics 142 Caffemen n.e.c. 143 Other production process workers	Construction workers	Bricklayers, tile setters Masons, tile setters, slave workers Plasterers, consurt fildhers, terrazzo workers, fildhers, Bilder (so described); elevas of works Construction workers h.e.e.	XVI. Painters and decorators	Aerographers, paint sprayers Fainters, decorators n.e.c.	XVII. Drivers of stationary engines, cranes, etc.	Notier firemen Crase and hoist operators, slingers	construction machinery n.e.o.	operators regime, materials nanating plant operators n.e.o.; cilers and greasers	XVIII. Labourers n.e.c.	Mailway lengthmen Concrete and unstitution workers n.e.c. Chemical and allied trades Engineering and allied trades Engineering and allied trades Textiles (not textite goods) Cole overs and gas works	Glass and ceramics Building and contracting Other	XIX. Transport and communications workers	Deck, engineering officers and pilots, a Deck and engineroom ratings, barge and bottmen	and firsters by house and firsters and firsters and firsters and firsters and firsters and firsters and	Drivers of road goods vehicles Emspectors, supervisors, transport Emstris controllers and dismetohoms	transport The sphone operators The sphone operators Paragers, sail sorters Messergers
						100	and the second			100	Sec. Sec.		0		and the second s					and the second second	En En Ine Mr.

			-								-								-		
Occupation	A11 B	All Birthplaces		All British Caribbean	tish ean		Jamica		Rest.	Rest of British Caribbean	ah	In	India -		Paktatan	g	Deloa	Africa (excluding Union of S.A.)	1	Cyprus	or Malta
	Persons P	Males P	Pessal on Persons		Malen Penales	Persona	a Malea	Peersten	Persona 9	Malon Pea	males Per	rsona Na	Males Penales	Bers	cens Males	s Penales	Persona	Males P	mile	Persons 9	Males Pesales
XIX. Transport and communications workers - continued																					
ad tram conductors are stoket add antone metting	10	10	P4 1			-	10 4	02.1	. 64 64	010	• •	- 00	5				• •			• •	• •
lores, dock labourezs		- +4 00										1 01	1 04					-1 1		• •	• • •
Workers in transport and communication occupations n.e.o.			•								*							•	•	•	
XX. Warehousemen, storekeepers, packers, bottlers	26	11	15	15	5 10	-	*	+	7	1	9		5	+	1	-	1		1	•	•
210 Warehousemen, storekeepers and assistants 211 Packers, labellers and related workers	27	- 4	132	87 0J	0110		-	14	PH 40		ed UD	10.10	-	HP			1.01		1 -1	••	• •
III. Clerical workers	19	14	27	4		-	-	4			•	26	11	15			6	2	7	64	1
Typists, shorthand writers, secretaries distris, cashiers, office machine operators distris service executive officers	18'	141	191	141		1.0.1		141		•••		10 m	·#•				010-1	1.00.1	0110 1	and and 1	4 of 4
civil servants local authority officials (so described) Sales workers	- 14	1 9	1 00	1 01		1 -			• -				1 01	1 10			• •	• •	• •	• -	
Proprietors and managers, food sales Proprietors and managers, non-food sales Show salesmen and satisfiers	1 00 er		1.4.4	1					1 -1 1	1.01		1.1.4		1.1.0	1					•••	
hop salesseen and samitants, non-food bundsmen (bread, milk, laundry, soft drinks)	10 41	** **	10 1	*1 1		-		rt 1	• •	1 1		100		-	1	1 -		• •	• •	-1	• •
vendors, hawkers proprietors ial travellers,	011	01.0													na 4	14 4				•••	
manufacturers' agents 8 Fizamotal agents Tipamotal agents	-1 1	et 1					• •	• •	• •									• •		• •	• •
239 Saleamen, services! valuers, muctioneers XXIII. Service, sport and recreation workers	• ‡	16	38 1	- 12	6 15			- 11				. 11						• •		10	
Fire brigade officers and men Police officers and wen Quards and related workers n.e.o.	*****	9474 A		141	1-11				tor 1	tet t		etet 1	wheel 1								
rualizato Barradia Darmatia Lodging house, hotel keepers, housekeepers,																					
stewards and matrons Mestaurateurs, waiters, counter hands Notes	0000	1 27 -4 1	nnaa	00 1 01 0		N 1 +4 0	N 1 40	N I +10		1.1.00.1				10111						1 20 -01 -1	* 00 * 1
Maida, valeta and related Maida, valeta and related Martikers. office beenen								. ल ।				-		-						• •	• •
Chimry sweeps Charwomen, office cleaners; window cleaners Mairdressers, manicurists, beauticians	100	1.145	1 00 10	1 04 1		1001		1 -1 1	1 -1 1		1 =1 1	1.1.01		1 1 09					• • •	110	1.1.17
Launderers, dry cleaners and pressers Athletes, sportseen and related workers Hospital or ward orderlies: asbulance men	910	17 F 11	P- 1 -1	c0 + ∩		9 1 m	+ 1 + 1	10 1 1	***		10 1 1	D2 I I									•••
Service, sport and recreation workers n.e.c.	*)	44	*									•									

	 1110 8			140 1	40 00 00	141141	A		100
	 						et et . 19	84.1	45 1
-	 		1 1 01 1 1	11 1	 				14 40
1	 				 1 1	11110			0 26
-	 	1.1811			 				
•	 				 1 -+ 1			• •	21
1	 g	11811			 				12
1									
1									
-									
**									
		- +1 15- 1 1							
•	 				 	•••••			4
	 				 а н.				
		8							
	 				 			••	1
1									

Occupation	95. and over
territories:	Amond
and colonial	
th countries nued	
ommonweal e - conti	
in specified C	
Persons born in sp by Sex by Age by	
Table A.4 P	

											Pega	S5 and	OVOF									
Geespation	A11 B5	All Birthplaces	cos	All	All British Caribbean		Janaica	lea	No	Neat of British Caribbean	itiah an		India		Takistan	tan	B	Affica (excluding Union of S.A.)	ne.) 	Cypres	au	Malta
	Persons N	Males P	Females R	Prisona N	Males Pen	sales Per	Persons Mal	Males Nemales	es Persons	s Males	Penalies	Persons	Males Pe	enales Nero	recns Males	es Nemal	Les Persona	un Males	Penales	Persona	Males	Presales
REMAINDER OF CONURBATIONS																						
Total Economically Active (Aged 25 and over)	34,24 2	27,72	6, 52	15, 93 1)	11,67 4	4,26 11	11,88 8,	65 3,	23 4,05	5 3,02	1,03	9, 40	7,73	1,67 6,	24 6	.18	6 1,57	7 1,27	8	1,10	87	23
I. Farmers, foresters, fishermon		n	1	1	1	•	1	1				n	**	1					•			
000 Fishermen 000 Fishermen 000 Agriculturel workers n.e.o. 003 Agriculturel workers n.e.o. 003 Agriculturel machinery drivers 004 Gardeners MM groundesen 005 Foresters Amd woodeen	19911-01	181101		1								1.02 1 1 41 1	1 wt 1 1 wt 1									
II. Miners and quarrymen			•	1	1	•	1	1				1	1				,	1 1				
010 Coal mire - face workers 011 Coal mire - three workers 012 Coal mire - three underground 012 Coal mirers (so described) 014 Workers below ground no.e. 015 Surface workers n.e.e. mines and guarries 015 Surface workers n.e.e.					** 1 1 1 1 1							1114(11										
III. Gas, coke and chemicals makers	27	26	1	15	14	1	8		-	7 6					1	1				64	a	
220 Burnadesen, coal gas and coke ovens 221 Chemical production process workers n.e.o.	04 <b>8</b> 5	01 27	1	01 82 10	01 <u>61</u>	t et	P1 10	04 KD	11	10	1.01	10	110		1 +1	t et		110		1.04	1.00	
IV. Glann and ceramics makers	14	14	•	**	13		71	-			•	61	*	,		8		1 1		•	•	
030 Ceranic Formers 031 Glass Formers finishers and descrators 032 Parasoesen, Allunen, glass and erranic 033 Ceranics' descrators and finishers 034 Glass and seranics production Process workers h.s.c.	1 201 1	1 60 60 3 3		Latet 1 I	A we we a main		1 of of 1 1	t et et al. 1				10111	10111			1011 1						
V. Purnace, forge, foundry, rolling mill workers	1,48	1,38	10	82	74	-	68		-	4 14		43	4	1	17	16					-	
040 Furnacemen - motal 041 Bullate, tube mull operators, metal drawers 042 Muldares and coremakers (foundry) 043 Satis, forgemenkers (foundry) 044 Metal making and treating workers n.e.c. 045 Pettlers, metal dramacro	222073	0000000	n) 1 4 1 e(5)	238*°°3	9988**9	***	118****	6 1 8 9 1 1 C		000110		@ h~ 0, 00 +1 @	PP 0 0 119		01 P0 (0) of of 01	04 #7 @ +8 +8 +8		141011				
VI. Electrical and electronic workers	38	34	*	13	12	1	•		1 4			14	13	1	61	-				*		
OSO Mails and radar mechanics 051 Installares and repairmen, talephone 052 Linessen, sable jointers 055 Electrical and electronic fitters 054 Electrical and electronic fitters	0.6 4 <del>0</del> 4	10 0 et <u>Fe</u> et		11101	101101			04 I 145 I				N #9 4 @ v4	51.95 I 50 vi					100001		11141		
CGS Assemblers (electrical and electronic) CGS Electrical engineers (so described)	æ 1	* 1	**	04.4		++ 1	1					68.1	-							101		
VII. Engineering and allied trades workers n.e.c.	4,71	3, 66	1,05	3,10	2,10 1	1,00	2, 32 1,		85 58	. 43	-	68	81	64	44	4	1 1	7 16	1	4	0	-
060 Sheet metal workers 060 Constructional excinence riggors 062 Metal plate workers riveters 083 Gas, electric welders, outters hranters 084 Machine tool setters, setterroperators	****\$\$	n00030	41104	이어서함함	01 vi vi 01 00 00	11100	****28	१२ वर्ष स्टब्स् इन्द्र	11109	11100		011400	41400 1		4 8 4 94 44	11100-0		11124		Call Int	1.4111	

5420 24584	n+ +0	4.5	8	- 10		-101 8	1,06 155 15 15 15 15	4 22 10	n 12	99	14	20	50 0	-	12	1000-14	16	599 H
	n → → m	त्र <b>1</b> 5	19 et et 1 1 1 1	P 01	1.01		2,04	4 13 5	20	12	12.64	01.10	25	nanı	13	101010114	72	141 1210 0
	1.05 4.05	1			-1 1	¥ 00 8	1 10 +1 10 1		+ 9		a '		10		0	1 47 1 -( -( -( -1)))	19	:1 10 10 0J
10 년		31 1 51 5	Ê4111x				6							10171	14	11010014	66 5	450 M
24 24 24 24 24 24 24 24 24 24 24 24 24 2		11 20					00 00 00 00 00 00 00 00 00 00 00 00 00				0 I				7 7	14170114	50 16	34 10 - 20 6 12 8 10
8-2, 1-28.																		
· 6 수 문요 (																		
a ( ) ( ∞ (2*)	129 1.00	10	*****	01	• •	1.24	6 +(1) ( )		** #3	19		14	9	-1 1 10 1	4	1-(1-1-197	=	
g 10 1 4 100 1	1.1. 46.94	5	3	T			8 004N	t wheel	1 0	12	10.1	64	-	1 1 1 1 1 1	2	10000-011	17	***
0.101 -11701																		
म छ म छ म छ																		
3#890 #14#1																		
0.400 0.1001							7											
	0.0				••	••			• •	•							•	
	++ 1 1.14	F 1		• •		1.1.1	M 1144		-						-	1 total 1.1	-	af af 1 af
N. J. et J. L. L. K. et et																		
Witell Lillard																		

											-	95 and	0.0 M									1
			-			-			-		101			-			-			-		-
Occupation	AII B	All Birthplaces	geb	All	All British Caribbean		34	Jamaica	a .	Rest of British Caribbean	ttish		India		Fak	Pakistan		Africa (excluding Union of 3.A.)	dirg 3.A.)	Cyperus	di.	Malta
	Persona I	Wales P	Males Remales Fersons	erectia M.	Males Per	maleaffei	rsons Ma	Males Femal	males Perso	one Males	Females	Fersons	Males P	owios	ersona M	Males Vena	naleafers	sona Males	s Permien	Persona	Males	Penales
XV. Construction workers	14	14	*	10	10	•	6		,	1 1		1	1	1	1	1		1	1 -	1	1	
150 Bericklayers, tile setters 151 Masons, stone cutters, siste workers	01 10	04.00		02.99	04.40		64.40	01 19					1.1	1.1	1.1							
152 Flanterers, cement finishers, terrargo Morkers	-			1	+1	•				1 1			1.		1							
155 Builders (so described); clerks of works 154 Construction workers n.e.c.		et r-	1.1	14	14		14	1.4					**	• •	1 41	1 -1			1 -1	1 -1	1.01	
XVI. Painters and decorators	36	31	10	27	8	10	33	30	10	13		4	4				,			-	~	*
160 Aerographere, paint sprayers 161 Painters, d'égorators z.e.c.	6 22	883		20	6 16		18	6 14		1 10		-193			1 10	1 10	1.1				****	
XVII. Drivers of stationary engines, cranes, etc.	76	75	1	42	11	1	31	30	1 1	11 11	1	19	19		4	T				-		•
170 Boiler firemen 171 Cruze and hoist operators; slingers	30	30		24	7		5 18	18		64 KD 65 KD		11	11	••	*1 10	w1 #3				Let	1.44	••
172 Operators of earth moving and other construction machinery m.e.c. 173 Soiler scalers		-	1.1	1 -1	1 -1	-	1 -1	1 =1														
174 Stationary engine, materials handling plant operators n.e.c.; ollers and greasers	19	1.0		10	0	1	4	0	1	10		*3	10	4	*)	2				5	10	
XVIII. Labourers n.e.c.	7,40	7,13	27	3,64	3,42	22	2,87	2,69	18 7	17 73		1,08	1,04	+	2, 43	2,43	,	13	- 51	12	11	1
180 Sailway lengthmen	-	-	1	*	+	1	ю	м		1 1		-	*	•	•							*
	24	24	13		20	10		100		10 10		124	1	1.0		200					1.4	
185 Foundation in engineering and allied trades 186 Textiles (not textile goods)	16	162	110 4	1981	122	00 -	221	Rar		1 4	1 04	22	121	-	1 1 1	व्यक्ष			100-			
	• त	, 1			14		- #	. =					87.			-		. 101				
180 Other and contracting	1,82	1,41	10	94	42	11-	27	20	110	20 18	1 04	18	17		429	28					9.93	
IIX. Transport and communications workers	3,15	3,03	12	1,30	1,22	-	98	818	8	10 10		1,21	1,17	*	39	39		18 1	- 81	-	1-	
190 Deck, engineering officers and pilots, ship	10	10			1	1						2	3	1	-	1		.1				•
are need and bothern receipe, 32 Memory allots revertors	1,08	1,08	1	11	11	1	20	17	1	9 0		67	67	•	16	10		11 1	. 11	r .		
	<b>พถุญ</b> สูญ	<u>สถหต</u> ิต		1 -1 40 g 1	1-101-00 1		1 1 00 20 1	118.81		-					111001					111001	11101	
197 Drivers of road goods wehicles 198 Daspectors, supervisors, transport 199 Shunters, pointesen	22 4 21 22 4 21	23		10 I G	510					410		P-111	Protect					-				
200 Traffil controllers and dispatchers, transport 201 Telephone operators 201 Telephone operators 203 Telephon, mail sorters 204 Messengers		01 - 1 P~ 04	100 41 1 1		10 et 1 02 et		लन् । नन	Prot 1 of of		N11-11		* 01 +1 10 +1	*1194	101411	11101							
208 Bus and tram conductors 208 Dorters, ticket collectors, railway 207 Stevedores, dock labourers 209 Lorry drivers mates, van guards	2004	50 <sup>1011</sup>	0111	yone	****	0 1 1 1 *)	15 10 et et	8944	0111			84	44 · · ·		5	11				1 1 00 1	1 1 00 1	
200 Workers in transport and communication occupations n.e.e.			-				•			•				•		•						•

XX. Warehousemen, storekeepers, packers, bottlers	210 Warehousemen, storekeepers and assistants 211 Packers, labellers and related workers	XXI. Clerical workers	220 Typists, shorthand writers, secretaries 221 Clarks, cashiers, office machine operators 222 Clvid service accentic officers		XXII. Sales workers	230 Proprietors and managers, food sales 232 Proprietors and managers, nor-food sales 232 Shop salesmen and sasistants, food 233 Shop salesmen and sasistants, non-food 234 Shop salesmen And satistants, non-food			ADD DATESHIP, SERVICES, VALUERS, SUCTIONEERS XXIII. Service, sport and recreation workers	200 Fire brigade officers and men 251 Folice officers and men 252 Ouanis and retted workers n.e.c. 253 Publicans, funceepers 254 Barmen, barmaids		209 Mails, valets and related Service valets and related 260 Caretakers, office keepers 261 Charvoson, office chempers window chemaers 265 Hairdressers, manicurists, beautioians 265 Hairdressers, manicurists, beautioians	264 Launderers, dry cleaners and pressers 255 Athletes, sportsmen and related workers 266 Haontal or ward orderizes ambulance sen 267 Service, sport and recreation workers n.e.o.	XXIV. Administrators and managers	270 Ministers of the Grown; M. P., (n.e.c.); sendor governent officials 211 Local suthority sendor officers 212 Mongers in supporting and silfs trades 233 Monagers in building and contracting 234 Managers in shinks and production n.e.o.	275 Personnel managers 276 Sales managers 277 Compary directors 278 Managers n.e.c.
1,14	83	1,14	11 12 ×0.	*	1,22	18 <sup>5</sup> 1	10 1	al "	2,15	00-19-19-1-00	r 48r	10 1 9 10 10 1 1 9 10	27 S 2	11	++ ++ 10 H3 10	*7 10 +1 to +1
18	25.52	89	~g*	1	1,00	리겠어요~	'8'	8 11	1,10	20 - <b>1</b> - <b>1</b> - <b>1</b>	585°	* 1 1 - 01	r40 r	35	++ ++ +9 19 49	2040 1
8	59 F	51	100	•	52	1040		-	1,05	11110	4040	100 × 10 +	1 1 1 10 1 1 10	Di	110110	
65	32	16	01 T I		8	+1 P7 1 04		ət 1.	1,00		ыыыл	음··:급ㅋ	88 4 10 N	61		
37	23	0	101	,	10	vf 02 3 vf			24		et et 10 1		***	69		1011
		_		_				_	Sel	1.1.1.1.+4						
25 1																
5 19																
12																
4		**	77 PO 1		10	1411		-et 1	- 15			41101	91011	1		
8	51	74	88"	-	84	N #0 1 #1	121	5	48	न्त्र व्याहर १ म	NP 4 1		w 1 - 1 10	24	41004	94 PP +4 10
21	87	36	***		8	10 In 1 10	·:: '	11	24	+C→ (0 1 1	w1.95.00 a	©1111	et fuit 197	22	+1 1 19 19 19	+117 +1 W
•	+1 00	38	810		18	1 In et 01			24	11114	ad 99 00 3	10.69 1.46 1	10 1 1 01	2	1 1 1	
16	01	10	191		23	Part at at	(		22				04 1 et 1	2		
15		00			22	15 19 ef ef	10.1		23		-1 (1) 10 -1		01 1 41 1	7		
															1-4111	
										l rrei r						

Persons born in specified Commonwealth countries and colonial territories: Occupation by Sex by Age by Birthplace - continued Table A.4

											Aged	52	and over									
Occupation	TIA	All Birthplaces	laces	No.	All Brittish Caribbean	4	Jan	Jamaics		Regt of British Caribbean	British		India		E.	Pakistan		Africa (excluding thion of 3.A.)	ca ding 3.A.)	8	Cyprus or 1	Malta
	Persons	Males		Pemales Persons Males		PenalesPersons		Males Per	FenaloaFor	orscent Malen	on Penalon	Logfersons	na Males	a.	males Fersons	Males Ver	Venaledfor	room Mal	Males Female	eafterson	Males	Females
MTV. Professional, technical workers, artists	2,73	1,40	1,33	8	36	64	8		42	36	14 2	22 1,29	9 87	4		4	1	40	17 2	23 7	*	
200 Medical prectitioners (qualified) 201 Dental prectitioners 202 Marmed 203 Marmeolats, Japensers 204 Medicersbrevs (medical and industrial)	1,06	gne i i	1,00	403.11	40011		1-1311	1 41 24 1 1		40001	-4-02-04-1-1	11011	12 17	a 10 1 1			1.1.01.1.1	4 1 4 1 1			** 1 07 1 1	
205 Nedical workers n.e.c. 206 University teachers 208 Teachers n.e.c. 208 Titl, structural, municipal engineers 209 Neohanical Degineers	42844	49.244	110111			1 1 00 1 1						1 1 01 1 1	******	11911				1 00 04 <del>11</del> 1	1.02 at at 1	11411	1 1 1 1 1 1 1 1	1 1 1 1 1 1
290 Electrical engineers 291 Technologists n.e.o. 222 Chemistar physical and biological scientists scientists 203 Muchors, journalists and related workers		0100 M3N											04 04		1 00 I at	1 01 I H		100 1 1	102 11			
	60 I	• •		N 1	84 A	-1 1	• •			en 1	N 1			• •	• •				. ,			
236 Accountants, professional, company secretaries and registrare 237 Burnepore, architects 236 Clarvy, unititers, meakers	10.01	10.01			•••	• •	• •	• •	•••			11	10 H					01 +1	00 +t			
of figling order 299 Juges, barraters, advocates, solicitors 310 Social voltare and related workers 311 Fordeatonal workers n.e.e.	84888 4	******	***	01010	10 1 01 1 10	11411	10 1 -1 1 00	0.1 +1 10		1 1 01 1 01	1 1 10 1 10	11411	04140		-1 1 1 10 1						11110	
343 Laboratory anatatanta, techniciane 314 Technical and related workers n.e.c.	01			10.1			64 T	N 1	••		+1 1				••	••		ev 1				
AXVI. Armed forces (British and foreign) 320 Armed forces (U.K.) 321 Armed forces (Domnonsealth and foreign)	43 49 41	10 V.H										1	10 10 11 10 10 11									
XXVII. Inadequately described occupations	1, 57	1,26	10	82	22	10	61	40	21	21	17	*	24 19		918	38				1	10	•
330 Inadequately described occupations	1,57	1,26	31	82	57	12	19	40	12	12	17	4 24	4 19	2	12	30			7	1		



Secto-connente Group	employment by Sex by Age by Birthplace	employment by Sex by Age by Birthp	hplace															(10	(10 per cen	cent	arduns	( 6
	11W	All Birthplaces	190	All 7 Carb	All Brittsch Carittessn		Jamatea		Rep	ot of British Caribbean	title .		India		Pa	Pakistan		Union o	Africa (excluding Union of 3.A.)		Cyprus or	Malta
	Persona	Males	PenalesPo	les Persons Ma	Males Pena	LosPers	sons Males	e Penale	osferson	Malos	Pomile	Persons	Males P	Percules	ersons 3	Males Pe	ottas Lood'o	rectra Na	Malen Pem	milesPer	sona Males	Sumales
covtrantions compliant											Aged 15	and over										
Total	1 58, 58	128,58 109,56	49,02	73,14 43	47, 59 25	5, 35 44,	44,58 28,57	57 16,01	01 28,56	6 19,02	9,54	44,84	30,89	13,95	10, 94	10,16	78	9,25	6,223 3	3,02 20	20,41 14,	69 5,
1. Employers and managers in central government, industry, commerce, etc. " large astabilithemetra		100 1	-																			
<ol> <li>Reployers and managers in industry, connerce, etc small establishments</li> <li>Professional workers - anticynal oped</li> <li>Professional workers - anticynas</li> </ol>			295	. 831	1 230		. 200	5 milli		1 100	5 04 FM	1,61	1, 33	9 gro;	3 9~2	1 1 2 2 1 2 1 2 1 2 1 2 1 2 1 2 1 2 1 2		1 1 9 1	3 3 4		1,05 1,	· 8-1
	122,07 23,75 8,04	3, 38 3, 38 3, 94	8,69 11,54					N 4		1	11			2,23 7,47 92,82	1, 12 12 12 12 12 12 12 12 12 12 12 12 12 1	172			1 2 2 2		1,52 1,57 3,10	8 825
<ol> <li>Porement and supervisory - manual</li> <li>Skilled manual workers</li> <li>Smithed manual workers</li> <li>Mightlad manual workers</li> </ol>	63 34, 60 35, 85 22, 91	30,05 21,05 20,05			17,34 12,31 12,32 22,32 22,32 22,32	*****	0.06				б <sup>2</sup>			28 1, 32 28	2,41 2,70 3,30	2, 67 0 2, 67 0 2, 62 0			101 1 1 1 1 1 1 1 1 1 1 1 1 1 1 1 1 1 1		क जे जे जे	4,07 94 1,54 2,52
12. Own account workers (other than professional)		2,71												14	22	37						
<ol> <li>Parmers - employers and managers 14. Parmers - own account 15. Agricultural workers</li> </ol>	04 04 45	04 et PE	1 ad 20	-1.1.49	of 1 93	1.1.4	+1 1 +1			1 1 20	1.1.+1	******		1 14 14							1 41 1	1 at 1
16. Nombers of armed forees 17. Indefinite	5,000	5,42	1,68	2,96	2,04 1.	1 27.	1,00 1,15		74 1,07	•	- 92	46 06	10	22	20.00	2.6 2.6	1.0	ng	87 85 87 85	11-	u g	203
											And 15	- 24										
Total	1 33, 44	19,95	13, 49	15, 50	8,92 6	6, 58 8,1	8	78 3,72	72 7,00	4.14	2,86	_	5,26	3,13	1,60	1,35	50	2,50	1.19	1.31	5.45 3.	23 2.22
<ol> <li>Buplayars and managers in central government, Industry, commerce, etc large establishments</li> <li>Replayers and managers in industry. commerce.</li> </ol>	6. 13		+1	4	+1	,	+1	н					۵	1	•	•	•	64	N	•	-1	-
eto semil establizhmente Frofessional workers - self-employet Frofessional workers - employees	4.8	81 · 12	0110	410	04 K.VS	P3 8 +8	+1 2 20			0114	** * *	213	48	110	64 I 49 10		** * **	r : 1	50 e 58	22 X wt	217	010
<ol> <li>Intermediate non-marcal workers</li> <li>Junior non-manual workers</li> <li>Fresonal service workers</li> </ol>	3,20 5,94 1,87	2, 33 2, 00	2, 05 3, 61 87	1, 64 1, 29 1, 29	9 1 27	28 28 28 28	26 26 26 20 20 20 20 20 20 20 20 20 20 20 20 20	n II +	93 08 35 08 14 39	4 123 6 1 1 2 2 8	284	5,10	1,06	2,04	0.03 et	-182 -1	- 11 - 11 - 11 - 11 - 11 - 11 - 11 - 11	82.0	0 <u>17</u> 17	125	14 53 01	122
<ol> <li>Poresen and supervisors - manual <ul> <li>Silled manual sories</li> <li>Similad manual sories</li> <li>Inskilled manual sories</li> <li>Unskilled manual sories</li> </ul> </li> </ol>	7, 35	6, 14 3, 85 3, 75	1, 21 3, 64 46	3, 66 4, 48 2, 855	10001	1288	2,21 1,64 2,30 1,64 1,61 1,39	- 37 94 1,45 39 2,25	57 1,45 15 2,09 22 1,24	5 1,11 9 1,22 4 1,07	1928 - 1 1 1 1 1 1 1 1	1,594	1,52 200	H 10 10 1	-1222	28 28 38		1850	) <u>15 65 0</u>	1201	1,50 1,	- 51 55 355
12. Own account workers (other than professional)	1) 28	15	13		11	*3	*	14	00	1	-	40	84	12	64	04	•	•	•	•	15	
13. Parmers - coployers and managers 14. Parmers - our second 15. Agricultural workers	1.1.4		1.1.0									1.1.41		1.1.41		•••		• • •				
16. Members of armed forces 17. Indefinite	1,34	13	100	9.6	- 3	1100	69 23		21 21	1 17	24	84	10 10	01.4	-10	-1-9	1 01	11.00	****	1 01	16	10

3, 50		16	1982	· 28 . 2	15		11
11,46	10	1,57	25 72 1,60	2,888.2	36	1.41	32
14, 96	**	1,73	1,04 2,09	3, 433 2, 135 1, 552	1,13	1.41.1	0.03
1,71	•		72 42 11	1001	40		1.00
5,04	13	ee 3	1,08	286 I	6		18
6,75	13	998	1,16	1,02 2,03	15		24
88	'	10 1 11	14 255 1	1.1.19.00	•		1 +1
8,81	15	2.48	14 61 26	1,15 2,38 2,91	312		25 22
9,34	15	36	28 96 27	1,15 2,42 2,42	35		0110
10,82	15	808	1, 07 5, 43 74	1,06 28	II	1 1	1.21
25, 63	1,14	1,83 1,83	2, 41 6, 04 40	5,09 5,09 1,70	63		30 46
36,45	1,23	1,45 70 2,11	3,28 11,47 1,14	5,65 S	00		82
6, 68	64	ef 1 10	1, 27	2,14 2,14	1-	List	1.4
14,88	#	2001	1,02 19	8,25 3,25 3,25 3,25	16	1 1 01	1 22
21, 56	14	100	1,75 1,82 1,82	5,90 5,49 4,04	23	1.1.19	76
12,29	**	93 I 01	1,71	1, 35	6	1.1.3	122
23, 79	84	0.00	244	9,14 5,66 6,52	52	** 1 **	100
36,08	N	4015	1,94	10,49 11,21 7,65	38	ed I ed	1,41
18,97	*	4100	2,38	2,000 7,69 1,63	16	114	11
38,67	13	122	1,63	14, 30 9,001 9,001	45	ei 1 19	1,40
57,64	17	10 10	3, 60 2, 94 2, 64	2,96 16,39 10,51 16,70 2,40 11,69	19	414	2,17
35, 53	19	833	5, 64 7, 75 3, 23	2,98 10,51 2,40	46	x of et	1,07
89,61	1,58	3, 36 90 2, 99	2,95 20,08 2,94	24,47 17,83 16,27	2,56	64 <del>1</del> 93	2,59
125,14 89,61 35,53 37,64 38,67	1,77	3, 91 1,00 5, 40	6,79 17,81 6,17	27,45 28,34 28,67	3,04	80.03 49	5,66
	<ol> <li>Buployers and managers in central government, industry, commerce, stc large establishments</li> <li>Benlowers and marazers in tedutys, commerce.</li> </ol>		<ol> <li>Intermediate non-manual workers</li> <li>Junior non-manual workers</li> <li>Personal sarvice workers</li> </ol>	<ol> <li>Porement and supervisors - manual 0.5 Skilled maxual workers</li> <li>Sent-skilled maxual workers</li> <li>Unskilled maxual workers</li> </ol>	12. Own account workers (other than professional)	<ol> <li>Parmers - employers and managers</li> <li>Parmers - own socount</li> <li>Agricultural workers</li> </ol>	16. Nembers of armed forces 17. Indefinite
Total	.F		10.00	8. 9. 11.	12.	15.	16.

Aged 25 and over

Socio-economic Oroup	ALL	All Birthplaces	tes.	All	All British Caribbean		Jamatoa	g	Bet	Reat of British Caribbean	itish An		India		Pak	Pakistan	-	Africa (excluding,) Union of S.A.)	ding 3.A.)	6	Cyprus or	Malta	
	Persons	Malen	Penale afternoon	eraces P	Males Pee	omaloafor	roona Mates	ez Pomale	leafersona	na Malea	Fonale	aPersons	Males	PomaloaP	ersons M	Males For	milearer	raoma Mal	Malen Ponale	legeraces	es Malez	a Penales	1 10
GREATER LONDON CONTREATION											Aged	15 and	OVEF										
Total	119,39	78, 74	40, 65	54, 57	34,26 2	20, 31 30	30,88 18,86	86 12,02	02 23,69	15,40	0 8,29	12,25 9	21,88	11,83	4, 53	3, 82	71 7	7,48 5,	05	2,43 19,10	10 13,73	73 5,37	37
Esployers and managers in central go industry, commerce, sto large spiablinaments	1,55	1,39	16	16	13	64	*	10		12 10		2 2,15	1,02	13	6	6	,	11	11	,			
<ol> <li>Bulloyers and managers in industry, commerce, etc. small establishments</li> <li>Professional workers - self-smployed</li> <li>Professional workers - seployees</li> </ol>	3,44	3,111 3,005	59	2 <sup>9</sup> 62	898	010	21 <sup>-1 0</sup>	(0 +t 4)	419	22 20 25 20 21 15		2 1,28 3 1,28		8-8	22 E E	31	10 1 19	1 65 65 65	12	1	1,77 1, 4 20	10,457	810
<ol> <li>Intermediate non-manual workers</li> <li>Junior non-manual workers</li> <li>Personal gervice workers</li> </ol>	9,62 21,59 7,11	2,75 11,30 3,49	6, 87 10, 23 3, 62	4, 22 3, 92 2, 72	1,96	22'28 22'28	2,17 1,48 1,48	20 1,97 72 1,97 19 1,29	97 2,00 76 2,44 29 1,24	16 1,24 14 1,24 12 28	7 1.50 4 1,20 8 36	5,19 13,05 1,00	1,27 6,34 33	1,92 6,71 76	1,04	14 60 19	1284	2,15	1, 11 1, 38 8	12 23	45 26 1,46 94 2,90 2,42		12
<ol> <li>Poremen and appervisors - manual 9, Skillan manual workers 10, Skilled manual workers 11, Unskilled manual workers</li> </ol>	255,16 255,02 246,33	21,98 23,79 11,99	3, 10 11, 23 2, 35	14,25 15,71 15,71	12,36 8,10 0,24	1, 69 1, 69 1, 60	0,20 9,64 5,64 4,	7, 24 1,05 4,46 5,18 4,79 1,02	105 5,96 108 6,07 128 6,07	5 5,45 5,45 5,45 5,45 5,45 5,45 5,45 5,4	4 2, 84 2, 43 70	24 2,63 3,90 2,24	22 2, 89 2, 04	1,01 29 1,01	28 56 78 78	192 224	1144	*****	928 28 28 28 28 28 28 28 28 28 28 28 28 2	10001	4,81 5,00 5,77 15,00 1,00 1,00	9 92 92 92 92 92 92 92 92 92 92 92 92 92	12000
12. Own account workers (other than professional)	2,30	1,82	48	51	36	15	32	22	9 1	19 13		6 42		2	11	11		10	10	5 1,	1,16 1	36	T2
13. Parmers - employers and managers 14. Parmers - ean account 15. Agricultural workers	at et 60	ail a (193	1 1 12		110	114	1 1 4	1.1.4		1.1.99	110			t t et							1 +1 1	1.011	
16. Wenthere of armed forces 17. Indefinite	5,75	2,30	1, 36	2,25 6	1,33	92 1	1,34	17.0	57 9	2 91 56	0 10 100	88	12	01 10 10	127	na	1.15	200	2.87	11-	50	10 2	10
											Aged	1 15 - 24											
Total	26,44	15,19	11,25	11,82	6, 53	5, 29 3	5,87 3,14	3,	73 5,9	95 3,39	9 2,56	6,38	3,76	2,62	1,00	26	24 2	1 60'	1 60,	,00 5,	15 3,05	05 2,10	10
<ol> <li>Buployers and maragers in central government, industry, connerve, etc large establishment and managers in themster. commerce.</li> </ol>	13	01 **	न	+1	-1		-1	-1				0		-1		•	,	84	N	,	*1	*1	
eto small establishments Professional workers - self-employe Professional workers - employees	4' 12	- 22	10 100	64 I <del>1</del>	1.1.10	60 L et	ef 1 ef		-		1 1 10	2-3	11 . 00	1 1 01	1 1 2	4 - 5	1.1.41	1- 1- 10 1- 1- 10	5 - 2 F	00 I et	21.10		41.4
<ol> <li>Intermediate non-maxual workers</li> <li>Junior non-maxual workers</li> <li>Personal service workers</li> </ol>	2,54 5,41 1,67	2,133	2, 21 3, 28	1,23	48.97	1,20	823	~84	681	50 50 50 6	202	2,25	214 4	1, 86 1, 86	0.81	4 10 I	0 K) 1	66	- Bu	1000	191	4922	1 2 1
<ol> <li>Poresen and supervisors - manual</li> <li>Scallad manual workers</li> <li>Smallad manual workers</li> <li>Unskilled manual workers</li> </ol>	5,58 5,58 2,62	4, 62 2, 69 2, 59 2, 59	2,955 2,935	848' 87,81'	1,001 1,601 1,601	1,80	1,135 1,1	1,15 20 86 1,07 83 1,07	200 1, 25 1, 68 1, 68 1, 68	1220	1400	N0980	1,06 11 11 20 20 20 20	~~입 *	1995	1001		10,10,0	1000	- 1,255 - 1,255 - 41,255	51 1,15 255 1,15 245 34		18.01
12. Own account workers (other than professional)	23	12	Ħ	*	24	04	12	04	et		-	4	-	10	•	•					15	10	+
<ol> <li>Parmers - employers and maragers</li> <li>Parmers - own account</li> <li>Agricultural workers</li> </ol>	114		1.1.4	•••								1.1.4		1.1.+1									
16. Members of Armed Foroes 17. Endefinite	1,03	:18	34	91 91	*13	28		N 61	16 2	26 14	4 12	100	15	14		atta	1.51	01 <del>4</del>	<b>DU 00</b>	1.71	19	114	10

Persons born in specified Commonwealth countries and colonial territories: Socio-aconomic Group of Daraons in amployment by Say by Say by Marchine a Table A. 5

		<ol> <li>Maployers and managers in central government, industry, conmerve, etc large establishments</li> </ol>	suployers and managers initialery, compervey etc email setablighments Professional workers - self-employed Professional workers - employees	Intermediate normanual workers Janior non-manual workers Personal service workers	Poremen and supervisors - manual Sailloc assual workers Saifsethilled manual workers Unskilled manual workers	12. Own account workers (other than professional) 2,07	<ol> <li>Farmers - employers and managers 14. Farmers - own account</li> <li>Agricultural workers</li> </ol>	16. Members of armed forces 17. Indefinite
	92,95	1,42	3,36	7,08 16,18 5,44	29,50 19,40 11,39	2,07	ल ल क	2,72
	63,55	1,27	2,84	2,42 9,17 2,56	17,36 11,10 9,44	1,70		1,80
	29,40	15	51 - 12 21 - 12 21 - 12	4,66 7,01 2,00		37	। । ल	100
	92,95 63,55 29,40 42,75 27,73	15	8°2	2,94	2,22 11,65 8,30 12,30 1,95 8,04	47	114	1,64
		12	91 90 80 80	1,48 31	10, 27 6, 43 6, 56	34	110	1,001
	15,02 2	*1	410	2,35	1, 30 5, 61 1, 48	13	11.4	- 10
	25,01 1	"	11	1,48	6,94 7,91 4,81	53	1.1.4	100
	15,72 9	ev.	@~~ 43	19 12 15 12 12 12 12 12 12 12 12 12 12 12 12 12	6,09 3,00 3,96	21	1.1.4	** 88 88
	9,23 17,	1	m 1 00	1,30 1,45 1,1	6, 11 85 85 85 85	8		- 13
Aged	17,74 12,	12	1 2 0	1,46 1,72 1,72	4,71 4,33 3,23 2,4,	18	1 1 193	• 23
od 25 and	12,01 5,7	10	0.0 2	41 1,05 96 1,05 16 70	4,18 2,69 2,60 2,60 2,60 63	13	1 1 04	44
1 over	5, 73 27, 33	2 1,00	1,15 - 53 3 1,50	76 10,30 70 10,30	1 3,853 53 3,853 70 3,877 96	20	114	12
	3 16,12	6 94	5 90 3 46 8 1,38	1,13	22 3,28 3,28 76 76	58 33		22
	9,21	12	8-8	1,57		10		'#
	3, 53	0	24 2 1 02	26 28 20	-1835	11		00
	3,04	ø	19 18 18	1981	-1828	11	• • •	60 5-
	11	•	un x ev	222 232 1	1 1 1 1 1	•		1.4
	c, 39 3	a	66 Ç	1,43 1,45	812 <sup>10</sup>	10		#1 63 55
	3,96 1,	6	40 J	No.2 SS SS	~538	10		12
	1,43 13,95		1 1,65	51 32 40 96 10 1,99	5 3,30 15 2,52 17 1,41	5 1,01		110
	95 10,68		÷.	22 22 36 68 39 1,72	9 2,76 52 1,08 11,22		1	200
	18 3,27		**	000 000 000 000 000 000 000 000 000 00	10 1,44	67 14	1-11	27 11
				-	1440			]

Persons born in specified Commonwealth countries and colonial territories: Socio-economic Group of persons in employment by Sex by Age by Birthplace - continued Table A. 5

Total         Antiol         Antiol </th <th>Stelo*economie Group</th> <th>All B</th> <th>All Birthplaces</th> <th>NCOR</th> <th>Can</th> <th>All British Caribbean</th> <th></th> <th>Jamatos</th> <th>tica</th> <th></th> <th>Beat of Carl</th> <th>ut of British Caribbean</th> <th></th> <th>India</th> <th>1 m</th> <th></th> <th>Pakistan</th> <th>6</th> <th>unice (e</th> <th>Africa (excluding Union of S.A.)</th> <th></th> <th>Cyprus</th> <th>or Malta</th> <th>3</th>	Stelo*economie Group	All B	All Birthplaces	NCOR	Can	All British Caribbean		Jamatos	tica		Beat of Carl	ut of British Caribbean		India	1 m		Pakistan	6	unice (e	Africa (excluding Union of S.A.)		Cyprus	or Malta	3
The constrained of the con				Purales	ersons	tales Fe	male	raona	2	ente		- Fa	000		- E	00100		Permito	2		2		len	emales.
Matrix for static sta	REMAINDER OF CONTRACTIONS											Agod	35											
Matter in the state of the state o	Total		30,82		18, 57	13,33	24		7.1	86	87	62	10		01 2,	12 6,	6,		1,77	1,18	59	1, 31	96	35
Manufactor, manufac	<ol> <li>Baployers and managers in central government, industry, commerce, etc large attAlithmenta</li> </ol>	23	35	2	01	-	-							2	8				*		'	•	•	
Antional structure         Solution         Solution <td><ol> <li>Buployers and managers in industry, aommerce, etc. = amail esthalishtements</li> <li>Professional workers = sulf-employed</li> <li>Professional workers = employees</li> </ol></td> <td>323</td> <td>57 24 76</td> <td>0100</td> <td>v3 40 🕈</td> <td>004</td> <td></td> <td>ef 17 ef</td> <td>al 19 al</td> <td></td> <td>445)</td> <td>440</td> <td></td> <td>828</td> <td>833</td> <td></td> <td></td> <td></td> <td>****</td> <td></td> <td>1 =1 1</td> <td>CD 1 74</td> <td>40 1 Pr</td> <td></td>	<ol> <li>Buployers and managers in industry, aommerce, etc. = amail esthalishtements</li> <li>Professional workers = sulf-employed</li> <li>Professional workers = employees</li> </ol>	323	57 24 76	0100	v3 40 🕈	004		ef 17 ef	al 19 al		445)	440		828	833				****		1 =1 1	CD 1 74	40 1 Pr	
Mutual	<ol> <li>Intermediate normanual workers</li> <li>Juutor normanual workers</li> <li>Personal gervice workers</li> </ol>	2,45 2,45 93	1,11	1,05	148	514 944 9	98 94 85 85	282	900	591	83°	~~*		2353	33				100	01 Pr Pr	4 <sup>00</sup> <sup>(2)</sup>	***	4 10 10	0.41-
one contrativention meterine (rither thin protentional)         (a)         <	<ol> <li>Popement and supervisors - manual 3. SK1100 marual workers 20. Smal-sk1104 manual workers 11. Unsk1104 manual workers</li> </ol>	9,64 10,81 8,58	8, 65 7, 89 8, 06	1,01 2,92 52	5,80 5,47 4,80	4, 30 3,07 4,08	18981		2,124			1,24 95 96			26 26 24	6263			'#RS	10881	1 1	*888	*888	1 64 94 64
Matter and number         1 <th1< th="">         1         1</th1<>		1,02	69	13	16	12	4	10	-10	00		+	00	43	36			-	10		1	12	11	-1
Interface of anted force         1, 1         1, 0         1		et et 1		141										1 -1 1								• • •		
Model and ansagere in ordinary consistent, function of the state of the s		1,25	1,03	22	12	- 55	1.02	- 55	38	12	16	121	1 10	12	122				14	1.4	1.1	1 10	1.00	
												1 mart	46.4											
			. 44				I and					-	100		and a				1.0	101	16	30	18	-
meloiner         analyse         interference	. Mpployers and managers in central government, industry, commerce, etc large outhitemaneters.																		,	,	1			
Tatemendatate isotremanal sortices         74         10         64         20         14         20         21         23         24         24         25         25         24         24         25         25         24         24         25         25         24         24         25 <th25< th="">         25         25</th25<>		9 1 N #	°'1	ल । ल	04 4 04	00 H 04		1.1.4	1.1.41		(N 1 +1	00 I wi		n 19	10 1 (5)									
Burenen and aupervisore - manal solutional manual supervisore - manal solutional manual supervisore - manal solutional manual supervisore solutional manual supervisore manual supervisore solutional manual supervisore solutional supervisore solution supervisore solutional supervisore		228	200	335	804	-1 00 -1	840	222	et et 1	26 44 3	****	t set set	011	3월 *	19.02 +				20-1	43.05.1	804	10100	+1+143	
Om account workers (there than professional)       5       3       2       1       1       1       1       2       1       2       2       1       2       2       1       2		1,17	2,55 G	1825	1,06.	38 38 78	10.01	,884	18881	20 23	.842	1000	1 19 19 01 59	2 49 ES 22	0 13 65 00				8 and 100 and	1	1.195.1	11000	1004	
Parments - employers and managers	12. Own account workers (other than professional)	10	*5	60	14	1	1	4		-1	+	-1	1	1				-		•	•	•	•	
Members of armed forces         2         2         1 <th1< th=""> <th1< th="">         1         <th1< th=""></th1<></th1<></th1<>	Farmers - employers and Farmers - own account Agricultural workers			111									1.1.1									•••		
		** 15	03 <b>%</b>	11	18	- 11	11-	15	100	1 10	1 10	112	1 00	0100	01.00				1.01	1 00		• ••	1	

											Aged 25	25 and over										
Total	32,19 26,06		6,13 1	6,13 14,89 10,94		3,95 11,	11,07 8,	8,07 3,00	00 3,82	82 2,87	98	9,12	7, 51	1,61	5, 81	5,75	6 1,36	36 1,08	38 28	10,1 8	78	22
<ol> <li>Employers and samagers in central government, industry, commerce, etc large establishments</li> </ol>	32	31	4	03		*1		,		*1	**	2	50	19	9	9			•			•
<pre>c. pape.org. axa managers in initial of the operation of the second second</pre>	322	22 22 22 23 2 23	400	10 00 64	new			-1 -1		0.40		843	55 55 5 5 5 5 5 5 5 5 5 5 5 5 5 5 5 5 5	<b>₩</b> 74 60	****	***		ㅋㅋဌ	- 1-1-1	210	@ 1 N	
<ol> <li>Intermediate non-manual workers</li> <li>Junior non-manual workers</li> <li>Personal service workers</li> </ol>	1,72	52 28 28	1,18	ខេងព	N 10 10	392	2025	800	19 9 19 19 19 19 19 19 19 19 19 19 19 19	600	61 4 CO	1,17 1,17 23	8833	889		402		94.0	8 00 m	1000	12 4 10	95 tu pi
<ol> <li>Poremen and supervisors - manual</li> <li>Sailad manual workers</li> <li>Seaf-skilled manual workers</li> <li>Unskilled manual workers</li> </ol>	7, 87 8, 94 7, 28	7, 11 6, 73 6, 83	2,22	4,74 4,40 3,65 3,	4,12 2,52 1,	1881 1885 1987	3,55 3, 3,30 1, 2,04 2,	3,05 50 1,86 1,44	50 1,19 14, 1,10	2 1,07 9 1,07 14	44	1,95 2,16 1,10	1,81 1,93 1,93	10110	2, 23 2, 24 2, 25 2, 2, 25 2,	22, 322 2, 322	1101	1881	1881	4 1 2 2 F	*****	t et co co et
12. Own nocount workers (other than professional)	97	90	11	14	11	10	6	0	-	5 5	04	42	36	9	24	24		. 45	4 2	12	11	*1
<ol> <li>Parmere - employers and managers</li> <li>Parmere - own account</li> <li>Agricultural workers</li> </ol>	ed ed 1		1		et 1 1							. 1 1										
16. Mambers of armed forses 17. Endefinite	5 46	20	151	.2	104	13	• 23	30.	12 12	11 10	1 =1	19	120	6.04	• 12	121		1 20	1.00	1 60	1.63	

#### Table A.6 Persons born in specified Commonwealth countries and colonial territories: Industry by Occupation by Sex

					Indu	intry	Ordars					
Occupation	19	I			п			III			IV	
		foulture ry, fint					Pood	drink tobacco	and	Churt	icals a	and tries
	Personal	Malos M	maleur		Males Ro			Males		Beracea	Mater	
ALL ADDRESS LOVE COMPTAIN		P										
ALL BIRTHFLACES COMBINED Total in Employment (appl 15 and over)	9	6	3	12	10	2	5,93	3,88	2,05	2,67	1,94	73
I. Farmers, foresters, fishermen	7	5	2	-	-		-	-	-		-	-
II. Miners and quarrymen	-	-	-	5	5	-			-	1	2	14
III. Gas, coke and chemicals makers	-	-	-	-	-	-			-	49	40	9
IV. Glass and ceramics makers	-	-	-	-	1	-	-	-	-	-	-	-
V. Pursace, forge, foundry, rolling mill workers	-	-	-	-	-	-	-	-	-		-	-
042 Moulders and coresakers (foundry) VI. Electrical and electronic workers	-	-	-	-	-		1	1	-	-	-	
off Assemblers (electrical and electronic) VII. Engineering and allied trades workers n.c.c.		-			-		14	14		13	11	2
064 Machine tool setters, setter-operators 065 Machine tool operators	-	-		-	-	1			-	1	-	-
067 Pitters, machine erectors, etc. 071 Press workers and stampers	-	-	-	-	-	-	1	1	-	-	-	
072 Metal workers n.e.c. 077 Inspectors (netal and electrical goods)	-	-			-	-	-	-	-	1	-	1
VIII. Woodworkers 080 Carpenters and joiners	:	5	-	1		-	1	1	5	2	2	-
IX. Leather workers	-	-	-	-	-		-	-	-	-	-	-
002 Cutters, lasters, sewers, footwear, and related workers	-	-	-	-	-		-	-	-		-	
X. Textile workers 100 Fibre preparers	-	2	-	:	-	-	-	-	-	-	1	
101 Spinners, doublers, winders, reelers	-	-	-	-	11	-	-	-	-	-	-	-
XI. Clothing workers 110 Talloral dress, light clothing makers	-	-	-	1	:	-	1	-	-	-	-	:
110 Tailors; dress, light clothing makers 112 Bowers and embroiderers, textile and light leatner products		-	-	-	-		-			-	-	
113 Clothing and related products makers h.e.c.	-			-			2 29	1,70	58	4	3	-
XII, Food, drink and tobacco workers 120 dakers and pastry cooks	-	-	-	-	-	1 1 1	2,28 88 1,04	75 70	13	-		-
123 Food processors n.e.c. XIII. Paper and printing workers	-	1			-	-	2	~	2	1 .	1	-
XIV. Makers of other products	-		(r	2	-	-	-	-	-	2	2	-
140 Workers in robber 141 Workers in plastics	-	-	-		1	-	-		-	-	ī	-
143 Other production process workers	-	-	-	-	-		1	-	-	1	1	-
XV. Construction workers	-			-		-	1 2	1 2	-	1	1	-
XVI. Painters and decorators	-		-			-	5	5	-	2	2	
XVII. Drivers of stationary engines, cranes, etc.	1	-	-				1,30	98	32	55	32	3
IVIII, Labourers n.e.c. 181 Chesical and allied trades 182 Engineering and allied trades	-	-	-	-	-		-	-	-	55	., 58	3
183 Youndries in engineering and allied trades 184 Textiles (not textile goods)	:			-			-	-	-	-	-	-
186 Glass and ceramics 187 Building and contracting		-	-	-	-		-	-	-			
186 Other	-	-	-	-	1		1,30	98	32			-
XIX, Transport and communications workers 191 Deck and engineroom ratings,	1	1	-	1	1	-	9			-		
barge and boatmen 194 Bailway guards	-	-	-	-	-	-	-	-	-	-		-
195 Drivera of buses, coaches, trans 203 Postmen, mail sorters 205 Bus and tran conductors	-	-	-	-	-	-	-	-		:	-	-
206 Porters, ticket collectors, rallway	-	-	-	-	-	-	-	-	-	-	-	-
XX. Warehousemen, storekeepers, packers, bottlers 210 Warehousemen, storekeepers and assistants	1	-	-	1	-	-	1,14	44 18	70	33 10	18	15
211 Parkers, labellers and related workers	-	-	-	-	1	-	93	26	67	23	2	14
XXI. Clerical workers 220 Typists, shorthand writers, secretaries	1	-	1	523	3	2 2	38 12 28	14	24 15 17	19 27	10	10
221 Clerks, cashiers, office machine operators		-	-	-	-		6	5	L	7	5	2
XXII. Sales workers 251 Proprietors and managers, non-food sales 233 Shop malesmen and assistants, non-food	-	-	-	-	-	-		-	-	1	-	-
XXIII, Service, sport and recreation workers	-	-	-	-	-	-	7	5	2	7	3	4
255 Lodging house, hotel keepers, housekeepers, stewards and matrons	-				-	-	-	-	-	-	-	-
256 Restaurateurs, waiters, counter hands 257 Cooks	-	÷	1	-	-	-	2	1.1.1	-	1	-	-
258 Kitchen hands 259 Maids, valets and related	1	-	-				1					-
service workers n.e.c. 265 Hairdressers, manicurists, beauticians 264 Launderers, dry cleaners and pressers	1	-		-	-	-	-	-			-	3
266 Hospital or ward orderlies; ambulance men 267 Service, sport and recreation		-	-	-	-	-	-	-	-	-	-	-
workers n.e.t.			-	-	:	-	2	2	-	1 8	1 7	-
XXIV. Administrators and managers		-	-	1	i	-	7	5	2	27	22	5
IXV. Professional, technical workers, artists 280 Medical practitioners (qualified) 282 Nurses	-	-	-	-	Ē	-	100		1.00	-	-	-
267 Teachers n.e.s. 296 Accountants, professional; company	-	-	-	-	-	-	-	-	-	-	-	-
secretaries and registrars		-	-	-	20	-	4	1	-	2	2	-
XXVI. Armed forces (British and foreign) XXVII. Inadequately described occupations	-		-	1		-	20		12	9	- 8	- 1
330 Inadequately described occupations	-	-	-	-	-	-	20	8	12	9	8	i

6 Conurbations combined (10 per cent sample)

-	-									Indus	try Or	ters									
Code	Metal	V manufa	oture	Engine	VI ering a ical ga	and	Shipbui marine e	VII lding an ngineeri	d		VIII		Netal	IX goods re spec	not	Te	X xtiles		Leather	XI , leath and fur	ber r
-	Persona	Males	Penalee	Persons	Males P	bnakes	Persona N	tales Pena	ano 2	encered	Males 7	onalos	Persons	Males	Ponales	Poreces	Males	males	Persons N	tales Pe	males
Total	6,28	5,79	49	16,23	12,40	3,83	29	28	1	4,18	3,81	37	5, 81	4,18	1,63	4,87	4,09	78	76	39	37
1.	-	-	1	-	-	-	-	-	-	-	-	-	-	-	-	-	-	-		-	-
II. III.	- 2	2		1	-	-	-	-	-		2		-	-	-	4	4	-	1	-	-
IV.	-		-	6	5	1			-	-	-	-	-	-	-	-	-	-	-	-	-
¥. 042	1,52	1,42	10	26 15	24 14	21	2	2	-	8	8	-	26	24	2	-	-	-	-	-	-
VI.	1	1	-	1,44	76	68			-	5	5	-	-	-	-	2	2	-	-	-	-
055 VII.	1,41	1,18	23	6,05	17 5,08	64 97	10	10	-	1,72	1,57	15	3,10	2,00	1,10	5	-	-	-	-	-
064	13 56	13 41 9	15	1,41	1,01	40	1	1	-	35	15 30	ŝ	1.9	15	4 25	-	-	-		-	-
067	8	6	1.1	69 36 29	69 24 22	12 7	-	-	-	28 13 8	28 10 7	3	47 14 53 52	13 20 42	1 33 10	3 -	3	-	-	-	-
071 072 077	29	23	6 1	61	49	12	ĩ	ī	-	1.6	14	12	9	6	3	- 111	-	-	-	-	-
VIII. 080	1	11	-	4 2	4 2		1	1	-	6 4	6	:	1	11	-	:	2	-	1	1	1
п.	-	-	-	1	1	-	-	-	-	-	-	-	-	-	-	-	-	-	41	18	23
092	-	-	1	-	3	-		•	-	-	-	-	-	-	-	-	-	-	53	12	21
X. 100 101				1	:	1 -	:	-	-	-	-		-	-	-	2,91 1,21 65	2,53 1,17 49	38 4 16	3	-	
XI.			-		-				-	2	1	1	1	-	1	19	9	10	6	3	3
110		-	-	1	-	1		-	-	-	-	-	-	-	-	- 12	5	- 7	-	-	-
112 113	-	-	-	-	-	-	-	-	-	-	-	-	-	-	-	7	4	3	4	3	ĩ
111. 120	-	1	:	1	1	-	1	Ξ	-	2	1	-	1	-	-	1	1			2	1
123 XIII.	-		-	3	-	- 3		-	-		-			-	-	4	4	-	1	-	1
XIV.	2	2		94	51	43	-		-	2	1	1	1	-	1	4	3	1	3	-	3
140	ĩ	ī		17 50	2 12 26	5 24	-	-	-	1		1	1 10	-					ī	-	ĩ
143 XV.	-	-	-	-	-	-	-	-	-		-	-	-	-	-		-	-			-
XVI.	- 7	7	-	16	15	1	2	2	-	14	13	1	16	14	2				240 32	-	-
XVII.	30	- 30	-	17	17	-	3	3	-	10	9	1	6	6	-	4	4.			-	-
XVIII. 181	2,40	2,35	5-	2,02	1,78	24	6	6	-	1,11	1,09	2 1	1,29	1,21	8	90	85	5-	- 17	13	4
182 183 184	1,30	1,29	14	1,94	1,70	24	-	6	-	1,11	1,09	2 -	1,27	1,19	-	90	85	5	-	-	-
186		-	-	-	-	-	-	-	-	-	-	-	-	-	-	-	12	-	-		-
187 188	1		:	-	-	-	-	-	-	-	-	-	-	-	-	-	:	-	17	1.3	-
XIX.	2	2	-	9	7	2		-	-	5	5		2	2	-		-	-	-		-
191 194	-	:	:		-	-	:	:	-	:	-	-		-	-	-	-	-		-	
195 203 205 206	. :	-		-	Ξ	-	:	-	-	-	-		-	-		-	-	-	-	-	
	-	-	-	-	-	-	-	-	-	-	-	-	-	-	-	-	-	-	-	-	-
XX. 210 211	10 5 5	7 5 2	3	81 55 26	64 52 12	17 3 14	1	1 1 -		21 18 3	20 18 2	1 - 1	19 8 11	12 0 4	7	24 8 16	17 7 10	716	1	1	
XXI. 220 221	15 7 8	7	8 7 1	1,93 74 1,19	91 1 90	1,02 73 29	1 1 -	Ξ	1 1	33 7 26	21 21	12 7 5	29 11 18	9 1 8	20 10 10	17 8 9	4 1 5	13 7 6	4	2 - 2	2 1 1
XXII. 231	3	3	:	14	12	2	-	-		-	:	:	4	4	-	2	2	:		-	:
233	-			4	2		-	-	-	-	-		1	1	-	-	-	-	-	-	-
255	1	1	-	9	5	4	-		-	3	2	1	4	1	3	2	1	1	1	-	-
255 256 257		ī	-	1	-	ad at a	=	-	-	1	-	1	1	-	-	-	-	-	:	2	-
258	-	-		2	1	1	-	-	-	-	-	-	-	-	-	-		-		-	-
259 263 264		-	-	-	-	-	-	-	-	-	-	-	-	-		ī	ī	-	-	-	-
266	-	-	-	-	-	-	-	-	-	-	-	-	-	-	-	-	-	-	ĩ	-	-
267 XXIV.	-	-		4	3 26	1	1	1	-	7	7		7	6	1	8	7	1	-	-	-
	6	6	-	1,21	1,19	2	1	1	-	11	11	-	9	9	-	1	1	-	-	-	-
280 282 287	-	3	-	-	-	-	:	-	-	-	-		-	-	-	-	÷	-	-	-	-
296	1	1	-	2	2	-	-	-	-	1	1	-	2	z	-	-	-	-	-	-	-
XXVI.				-	-	-	-	-		-	-	-	-	-	-		-	-	-	-	-
EXVII. 330	15 15	15 15	-	50 50	37 37	13 13	1	1		8	<b>6</b> 6	2 0	17 17	9 9	8 8	10 10	9 9	11	2	2 2	1
-			-						-		-	-			-	-					

#### Table A.6 Persons born in specified Commonwealth countries and colonial territories: Industry by Occupation by Sex - continued

					I	ndustra	Ordera					
Occupation		XII lothing			XIII ks, pot cement			XIV Timber iture, e	rte.	Paper and	XV r, print publish	ing
	Persona	Males	Penales	Persons	Males	Females	Persone	Males 3	/enales	Persons	Males 3	Pemales
ALL BIRTHPLACES COMBINED						-						
Total in Employment	10,83	3,28	7,55	1,77	1,54	23	3,08	2,79	29	2, 54	1,45	1,09
I. Farmers, foresters, fishermen	-	-	-	-	-	-	1	1	-		-	-
II. Miners and quarrymen	1	-	-	-	-	-	-	-	-	1	-	
III. Gas, coke and chemicals makers	-	-	-	1	1	- 1	-	-	-	2	2	
IV. Glass and coranics makers			-	41	40	-		-	-			-
V. Furnace, forge, foundry, rolling mill workers 042 Moulders and coremakers (foundry)	-	-	-	-	-	-	-	-	-	-	•	
VI. Electrical and electronic workers OSS Assemblers (electrical and electronic)	1	:	:	2 -	2	-	1 -	1 -	:	:	1	:
VII. Engineering and allied trades workers n.e.c. O64 Machine tool setters, setter-operators	1	1	2	52	52	:	4	4	-	1	1	:
O65 Machine tool operators O67 Pitters, machine erectors, etc.	ī	ī	-	2	2	-	2	ž	-	1		:
071 Press workers and stampers 072 Metal workers n.e.c.	:	2	:	:	:	:	ī	ī	-	:	:	:
077 Inspectors (metal and electrical goods)	-	-	-	-		-			-	-	-	
VIII. Woodworkers OBO Carpenters and joiners	-	-	-	53	53	-	1,42	1,38	4	1	1	-
IX. Leather workers 092 Cutters, lasters, sewers, footwear, and related workers	59 53	38 32	21 21	-	-	-	:	:	•	-	:	
X. Textile workers 100 Fibre preparers	1 -	:	1	:	2	:	:	:	5	:	. :	:
101 Spinners, doublers, winders, reelers	-		-	-	-	-	-	-	-		•	
XI. Clothing workers 110 Tailors; dress, light clothing makers	7,67 2,04	1,58	6,09	2	:	-	13	6	7 -			:
112 Sewers and embroiderers, textile and light leather products 113 Clothing and related products makers n.e.c.	5,05	23 37	4,82	:	:	:	5 2	1	41	:	:	:
XII. Food, drink and tobacco Workers 120 Bakers and pastry cooks 123 Food processors n.e.c.	-	-	:	-	3	3	:	3	-	-	-	- 3
XIII. Paper and printing workers	-			-	-		-	-	-	1,16	65	51
XIV. Makers of other products	6	4	2	16	11	5	3	2	1	1	-	1
140 Workers in rubber 141 Workers in plastics 143 Other production process workers	2	4	2	1	10		1	1	1	Ĩ	-	ī
IV. Construction workers	1	1		4	4	-			-			
XVI. Painters and decorators		-	-	1	1	-	22	21	1	-	-	-
IVII. Drivers of stationary engines, cranes, etc.	-	-	-	2	2	-	2	2	-	-	-	-
IVIII. Labourers n.e.c. 101 Chemical and allied trades	17	14	3	75	69	6	83	80	3	20	12	
182 Engineering and allied trades 183 Foundries in engineering and allied trades	:	:	-	1	-	1		:	-	2	:	:
184 Textiles (not textile goods) 186 Glass and ceranics	:	:	3	53	49	ā	1	-	-	1	-	:
187 Building and contracting 188 Other	17	14	3	22	20	ī	83	80	3	20	12	ē
XIX. Transport and communications workers 191 Deck and engineroom ratings,	5	5	-	-	-	-	1	1	-	5	3	2
barge and boatnen 194 Railway guards		1	1	:	:	-	1	:	-	1	:	:
195 Drivers of buses, coaches, trams 203 Postmen, mail sorters	1 -	1 -	-	-	-	:	:	:	2	-	:	
205 Bus and tram conductors 206 Porters, ticket collectors, railway	-		-	-		-	-	-	-	-	-	-
IX. Warehousemen, storekeepers, packers, bottlers 210 Warehousemen, storekeepers and assistants	27	17	10	51	2	3	7 2	4 2	3	15	11	4
211 Packers, labellers and related workers	18	10	0	4	2	2	5	2	3	8	4	*
XXI. Clerical workers 220 Typists, shorthand writers, secretaries	20 5 17	12	35	12 6	4	862	11 1 10	4	716	51 21 28	20 2 16	31 19 12
221 Clerks, cashiers, office machine operators XXII. Sales workers	6	5	1	1	1	-	1	1		7		1
231 Proprietors and managers, non-food sales 233 Shop salesmen and assistants, non-food	:	1	-	2	5	-	1	-	:	:	:	-
XXIII. Service, sport and recreation workers	1,28	52	76	-	-	-	1	-	1	5	-	5
255 Lodging house, hotel keepers, housekeepers, 'stewards and matrons 256 Restaurateurs, waiters, counter hands	ī	:	ī	:	:	-	ī	:	ī	2		2
257 Cooks 256 Kitchen hands	1 3	-	-	1	-	-	1	-		1 1	:	1
259 Maids, valets and related service workers n.e.c.		-	-	-	-		-	-	-	-	-	-
263 Hairdressers, manicurists, beauticians 264 Launderers, dry cleaners and pressers	1,20		1 69	-	-	-	-	-	-	-	-	-
266 Hospital or ward orderlies; ambulance men 267 Service, sport and recreation workers n.e.c.	2	-	2			-				1		1
XXIV. Administrators and managers	14	9	5	2	2	-	2	2	-	8	7	1
XXV. Professional, technical workers, artists	4	3	1	1	1		3	2	1	18	16	2
200 Medical practitioners (qualified) 282 Nurses 287 Teachers n.e.c.	1	-	i	-	-	-	i	-	1	:	-	:
296 Accountants, professional; company secretaries and registrars	2	2	-		-			-		1	1	-
XXVI. Armed forces (British and foreign)			-		-	-	-		-	-		-
XXVII. Inadequately described occupations 330 Inadequately described occupations	27 27	9 9	18 18	4	4	:	11	10 10	1	:	1	3
	-			-	-		-		-		-	-

		-								Indu	astry 0	rders	-	-				1	1	-	-
Code	Other m	XVI	turing		XVII		Gas, e	XVIII	ity	Trar	XIX	and	Die	XX tribut	ive	Ins	XXI		Profes	XXII sional	and
	ind	ustries	-		Males P	2017	an	d water	2	com	unicat	ion	t	rades		banking	and f	inance	scienti	fic se	rvices
					F			interest of the								electronic (					
Total I.	4,04	3,04	1,00	7,15	6,86	29	1,37	1,23	14	18,69	16,68	2,01	10,98	7,58	3,40	2,58	1,48	1,10	18,95	6,53	12,42
п.	-	-	-	-	-	-	i.	-	-	-	-	-	-	-	-	-	-	-	-	-	-
III. IV.	6	6	-	-	-	-	23	23		-		-	-	-	-	-	-	-		-	
¥. 042	32	1	21	3	3	:	:	:		:	1	:	:	:	:	2	- 1	:	1	:	:
<b>V3.</b> 055	2	2	-	51	51	-	6 -	6 -		87 1	86	1	22	22	:	1	:	:	4	4	-
VII. 064	10	8-	2 -	62	62	-	11	11		99	99	-	31	31 1	-	1	1	:	9	9	:
065 067 071	5	5		8	2 8 -		3	3		63 1	63 1	-	1011	61	-	-	-	:	3	3	:
072		-		1	1		-	-		5	5	-	-	4	-	-	-	-		-	-
VIII. 080	-	-		2,31 2,27	2,31 2,27			-		10 8	10 8	-		21		1	41		3	3	-
IX. 092	-	-	-	-	-			-			-		-	-			-	-	-		
X. 100 101	1	1	-	:	1		:	:		:	:	-	-	-	-	:	-	-	-	1	1
AI. 110	3	-	3	-	1.	-	-	-	-	1	-	1	78 57	<b>41</b> 38	37	-		-	7	1	6
112 113	1 2	-	1 2	-	-		-	:		:	-		17	= 2	17	-	-	-	4	-	4
XII. 120	-	:	-	:	:	-	-	-		-	:	:	29	27	2	:	:	:	-	-	:
123 XIII.	-	-	-	-	-	-	-	-		-	-	-	10	8	2	-	-	-	-	-	-
XIV. 140	2,50	1,87	<b>63</b> 20	-	:	-	1	1	•	2	1	1	4	31	1	:	:	:	4	4	:
141 143	62 45	49	13 28	-	:	1	:	:		-	-	-	-	-	-	-	-	-	ĩ	ī	:
XV.	1	1 2	-	71 44	71 43	-	2	2	-	8	8		- 1	- 1	-	1	-	-	1	1	:
XVII.	3	3	-	6	6	-	10	10	-	39	39	-	4	4	-	-	-	-	13	13	-
.181 181 182	58	56	2	1,31	1,30	1 -	28	28		1,77	1,66		98	95	3	1	-		-		:
183 184 186	-	:		-	:	-	i	-		-	:	:	-	-	-	=	-	:	-	-	:
187 188	57	55	- 22	1,31	1,30	1	ž	ž	• •	1,37	1,26	11	98	95	3	:	:	1	ŝ	ŝ	:
XIX.	1	1	-	3	3	-	3	3	•	10,00	9,46	54	20	17	3	2	1	1	5	3	2
191 194 195 203 206 206		-		:	-		-	i		1,50 94 03 96	94 83 96	-	1	-	-	1	-	-	-	-	-
205	:	-	-	:	:	-	:	:	•	2,00	1,77	23 15	1	-	-	:	:	-	-	-	-
XX. 210 211	15 3 12	10 3 7	5 5	5 4 1	4 4	1	22	2 2 -		22 14 8	18 12 6	4 2 2	1,17 73 44	97 64 33	20 9 11	:	:	:	9 9 -	77-	1 00
XXI. 220 221	19 10 9	3 2 1	16 8 8	45 15 30	22	23 15 8	28 9 19	17 17	11 9 2	-2,59 49 2,06	1,72 2 1,66	87 47 40	2,36 74 1,62	98 2 96	1,38 72 66	1,75 46 1,28	74 1 72	1,01 45 56	1,44 62 82	52 1 51	92 61 31
XXII. 231 233	2	2	:	1 -	1	-	6	3	3	8-	8	:	3,50	2,60	<b>90</b> 24	42	39	3	1	-	:
233 XXIII.	2	- 1	- 1	- 1	- 1		2 -	:	2 -	92	59	33	1.200	41 15	51 33	9	5	4	3,07	66	2,41
255 256 257 258	:	:	-	-	-		:	:		19	17	12	11	- 10	9		:	- 22	4 11 19	1	3 11 9
	-	-	-	-	-	-	:	-		6 2 74	5 1 20	11	1.	4	4	1 3			20	4	16
259 263 264 266		-		-	-		-			24	20 1 2 -		1 1		181	-	-		1,12	1 3 35	20
266 267	1	1		1	-	-		-	-	3	3	-	3	2	1	-	-	-	3	5	1
XXIV.	5	5	- 1	6 37	6 36	-	1	1 7	-	12	12 13	- 1	8	7	1	18 5	18 5	-	9 13,53	7 4,73	2 8,80
XXV. 280 282 287	-			1	1			i		-	-		-	-			Ē	-	1,33 7,04 1,91	1,02 30 67	31 6,74 1,24
296	1	1	-	2	2	-	-	-	-	2	2	-	3	3		1	1	-	50	81	1
XXVI. XXVII.	- 10	- 7	- 3	- 18	- 16	- 20.02	- 6	- 6	-	37	29		27	20	7		3	-	20	4	16
330	10	7	3	18	16	2	6	6	-	37	29	8	27	20	7	4	3	1	20	4	16

### Table A.6 Persons born in specified Commonwealth countries and colonial territories: Industry by Occupation by Sex - continued

-

And the second se					In	ndustry	Orders					
		XXIII			XXIV		-	Industry			1.00.0	
Cecupation		cellane Service			Public stratics	n and	1n	adequate	dy l		ce of wo ide the	
	Persons	Malos	Penalco	Persons	Males 3	Penales	Persona	Males 0	enales	Persona	Males F	enales
ALL BIRTHPLACES COMBINED						- 611			1		-	
Total in Employment	20,47	13,55	6,92	5,30	3,99	1,31	3,35	2,41	94	25	23	2
I. Farmers, foresters, fishermon	1	1		5	5	-		-		-	•	-
II. Miners and quarrymen	-	-	-		-	-	-	-				-
III. Gas, coke and chemicals makers	-	-	-	-	-	-	-	•	-	-		-
IV, Glass and ceramics makers	-				-		-	•	-	-	-	
Y. Purnace. forge. foundry, rolling mill workers 042 Moulders and corenakers (foundry)	-	-	-	-	-	-	-	-	-	-	-	-
VI. Electrical and electronic workers Obb Assemblers (electrical and electronic)	21	21	:	2 -	2 -	-	5 -	5 -	:	:	:	1
VII. Engineering and allied trades workers n.e.c. O64 Machine tool setters, setter-operators	1,26	1,24	2	15	15	-	30	25	5	:	-	-
065 Machine tool operators 067 Fitters, machine erectors, etc.	1,15	1,14	ī	5		-	8	6	· 10	-	-	:
071 Press workers and stampers 072 Metal workers n.e.c.	:	-	-	-	-	-	1 4	4	-	-	-	-
077 Inspectors (metal and electrical goods)	-		-	4	4	-	-	- 7	-	-		-
VIII. Woodworkers 080 Carpenters and joiners	3	3	-	7 6	ć	-	87	6	1	-	-	-
IX, Leather workers	20	20	-	-		-	-	-	-	-	-	-
C92 Cutters, lasters, sewers, footwear, and related workers	-	•	-	-	-	-	-	-	-	-	-	
X. Textile workers 100 Fibre preparers	1	:	-	-	:	-	4	4	-	1	:	1
101 Spinners, doublers, windors, roolers	-	•			-	-	2	2	-	-	-	
XI. Clothing workers 110 Tailors; dress, light clothing makers	5	4 3	5 2	1	1	-	18	43	14	-	:	:
112 Sewers and embroiderers, textile and light leather products	4	1	3	-	-	-	8	1	7 1	-	-	-
113 Clothing and related products makers n.c.c. XII, Food, drink and tobacco workers	2	1	1			-		- 2	-		-	1
120 Bekers and pastry cocks 123 Food processors n.e.c.	1 10	1	1	1	:		-		:	1	-	:
XIII. Paper and printing workers		-	-	2	2	-	-	-	-	-	-	-
XIV. Makers of other products	7	6	1		-	-	2	1	1	-	-	
140 Workers in rubber 141 Workers in plastics	1	-		Ē	-	-	-		3	-	-	-
143 Other production process workers	2	2	-	3	3		2	2	-	2	2	1 12
IV, Construction workers IVI, Painters and decorators	12	12			6	-	5	4	1	-	2	
XVII. Drivers of stationary engines, cranes, etc.	9	9	-	11	11	-	4	4	-	-	-	-
XVIII. Labourers s.e.c.	65	57	8	62	61	1	85	75	10	1	. 1	
161 Chemical and allied trades 182 Engineering and allied trades	-	-		-	-	3	-	-	3	-	-	-
185 Foundries in engineering and allied trades 184 Textiles (not textile goods) 186 Glass and ceramics	-	-	-	-	-	-	-	-	-	1	-	-
187 Building and contracting	-	-	-	-		-			-		-	-
188 Other	65	57		62	61	1	85	75	10	-	-	-
XIX. Transport and communications workers 191 Deck and engineroom ratings,	34	22	12	19	17	2	6	6	-	-	-	-
barge and boatnen 194 Railway guards 195 Drivers of buses, coaches, trama	-	-		-	-	-	-	-	-	-	-	-
203 Postnen, nail sorters 205 Bus and tram conductors	1	3	-	:	:	-	-	-	-	-	-	-
206 Porters, ticket collectors, railway	-	-	-	-	-	-	-	-		-	-	
XX. Warehousemen, storekeepers, packers, bottlers 210 Warehousemen, storekeepers and sasistants 211 Fackers, labellers and related workers	43 37 6	30 29 1	13 8 5	6 5 1	6 5 1		5	2	3	3	Ξ	-
XX1. Clerical workers	3,07	1,44	1,63	2,16	1,19	97	12	5	7		5	1
220 Typists, shorthand writers, secretaries 221 Clerks, esshiers, office machine operators	1,12 1,84	1,20	99 64	1,44	96	43 40	57	5	10 01	3	3	-
XXII. Sales workers 231 Proprietors and managers, non-food sales	23	15	8	1	1	-	1	-	-	2	21	-
233 Shop salesmen and assistants, non-food	12	7	5	-	-	-	-	-	-	-	-	-
XXIII. Service, sport and recreation workers 255 Lodging house, note: scepers, housekeepers,	11,75	7,37	4,38	65	47	18	11	5	6	-	1	-
atowards and matrons 256 Restaurateurs, walters, counter hands 257 Cooks	60 3,87 1,58	22 2,74 1,32	38 1,13 26	5 2		51		÷	2	-	-	-
258 Kitchen handa 259 Maids, valets and related	1,23	85	38	7	5	ź	2	ŝ	-	-		-
servico workers n.e.c. 263 Hairdressers, manicurists, beauticians	1,22	7 89	57 33	-	-	1	3	2	3 -	:	2	
264 Launderers, dry cleaners and pressers 265 Hospital or ward orderlies; ambulance men	1,49	43	1,06	2	1 -	1	1 -	1	1	1	-	-
267 Service, sport and recreation workers n.e.c.	63	54	9	8		4	-	-	-	-	-	-
XXIV. Administrators and managers /	37	35	2	21	17	4	-	-	-	3	3	
XXV. Professional, technical workers, artists 280 Medical practitioners (qualified)	97	75	22	29	24	5	6	3	3	92	9 2	-
262 Nurses 267 Teachers n.e.c.	8	2	6	i	1	-	-	-	-	i	ī	-
296 Accountants, professional; company secretaries and registrars	4	4	-	-		-	-	-	-	1	1	-
XXVI. Armed forces (British and foreign)	10	9	1	52	50	2	-	-	-		-	-
XXVII. Inadequately described occupations 330 Inadequately described occupations	44	28 28	16 16	7	5	2	1,32	<b>89</b> 89	43 43	2	1	1
			10	1		-	4,00			-		-

#### Table A.7 Persons born in specified Commonwealth countries and colonial territories: Industrial Status by Sex by Birthplace

6 Conurbations combined (10 per cent sample)

Note: For status definitions see General Explanatory Notes.

	Persons	Males	Femalos	Persons	Males	Penales	Persons	Males	Fenalos
	Bor	n in Jamai	ca	Bor	n in Rest inh Caribb	of	Bo	rn in Indi	8
Total Persons aged 15 and over	58, 95	32,71	26,24	38,03	21,91	16,12	68,65	36,97	31,71
Total Economically Inactive (ages 15 and over)	10,95	1,95	9,00	7,70	1,84	5,85	22,25	4,95	17,30
Institution Inmates Retired Students in educational establishments Other persons economically inactive	5 10 70 10,10	5 4 34 1,52	6 36 8,58	2 32 1,40 5,96	2 25 88 89	7 52 5,27	2 2,24 3,78 16,21	2 1,49 2,43 1,01	75 1,35 15,20
Total Economically Active	48,00	30,76	17,24	30,33	20,07	10,25	46,43	32,02	14,41
. Status									
In Employment	44, 59	28,58	16,01	28, 56	19,02	9,54	44,83	30,88	13,95
Self employed without employees Self-employed with employees large establishments small establishments	51 5 5	39 4 -	12 1 1	42 11 11	32 9 9	10 2 2	1,52 74 74	1,19 57	33 17 17
Managers	11	8	3	19	15		2,45	2.12	33
large establishments small establishments Foremen and Supervisors manual fore-manual	4 7 10 5 5	3 5 6 5 1	124	13 6 16 8 8	10 5 11 7 4	10 -1 0 -1 4	1,33 1,12 96 31 65	1,17 95 69 29 40	16 17 27 25
Apprentices, articled clerks and formal trainees Professional employees Other employees	1,61 7 42,14	46 5 27,50	1,15 2 14,64	1,35 20 26,13	37 17 17,81	98 3 8,32	1,78 2,03 35,35	1,50 1,72 23,09	26 31 12,26
Part-time workers (included above) Family workers (included above)	58	8	50	53	10	43	2,34	27 3	2,07
Out of Employment	3,41	2,18	1,23	1,77	1,05	72	1,60	1,14	46
Sick Other	70 2,71	34 1,84	36 67	35 1,42	14 91	21 51	43 1,17	27 87	10 30
and the second sec	Bor	n in Pakis	itan	Africa (e	Born in Acl. Unior	of S.A.)	Born in	Cyprus or	Malta
Total Persons aged 15 and over	14,10	12,20	1,90	18,54	12, 56	5,98	30,17	17,15	13,03
Total Economically Inactive (aged 15 and over)	2, 52	1,41	1,11	8, 59	5,75	2,84	8,71	1,54	7,17
Institution Innates . Ratired Students in educational establishments Other pergens economically inactive	14 62 1,76	11 56 74	3 6 1,02	4 16 6,49 1,90	4 14 5,28 29	2 1,21 1,61	7 40 1,11 7,13	5 29 74 46	2 11 37 6,67
Total Economically Active	11,58	10,79	79	9,95	6,81	3,14	21, 46	15,61	5, 85
Status In Employment	10,94	10,16	78	9,25	6,23	3,02	20, 41	14,69	5,72
Self-employed without employees	43	40	3	28	20	8	1,41	1,18	22
Self-employed with employees large establishments	25	23	2 - 2	4	3 -	1	1,43	1,32	11
small establishments	25	23		4	3	1	1,43	1,32	11
Managers large establishments small establishments Foremen and Supervisors manual	27 15 12 12 6	24 15 9 11 6	3 - 3 - 4 -	25 14 11 8 3	22 14 8 7 2	3 1 3 1 1	46 4 42 38 14	37 4 33 34 14	
non-manual Apprentices, articled clerks and formal	6	5	ī	5	5	-	24	20	
trainees Professional employees Other employees	33 23 9,31	27 20 8,71	60 60	37	68 33 4,70	81 4 2,04	57 19 15,97	42 17 10,89	15,06
Part-time workers (included above) Partly workers (included above)	10	4 4	6 2	31 2	9	22 2	52 31	13 7	31 24
Out of Employment	64	63	1	- 70	58	12	1,05	92	13
Stok	12	12	-	9	7	2 10	30	25	:

.

#### Table A.8 Persons born in specified Commonwealth countries and colonial territories: Out of Employment. Occupation by Sex by reason for being out of employment

6 Conurbations combined, Greater London Conurbation and Remainder (10 per cent sample)

					but of Empl	loyment			
Occupation	-	All			Sick			Other	
	Persons	Males	Penales	Persons	Males	Fenales	Persons	Males	Females
	6	CONURBATI	ONS COMBIN	ED					
All Occupations	9,17	6,50	2,67	1,99	1,19	80	7,18	5,31	1,87
I. Farmers, forestors, fishermen	8	7	1	1	-	1	7	7	-
II. Miners and quarrymen	-	-	-	-	-	-	-	-	-
III. Gas, coke and chemicals makers	4	4	-	-	-	-	4	4	-
IV. Glass and cerasics makers	1	-	1	-	-	-	1	-	1
V. Fursace, forge, foundry, rolling mill workers	11	11	-	3	3	-			
VI, Electrical and electronic workers	10	7	3	3	2	1	7	5	2
VII. Engineering and allied trades workers B.C.	63	50	13	13	8	5	50	42	8
065 Machine tool operators 067 Fitters, machine erectors, etc.	10 15	6 14	4 1	3	1	2	7 14	5 13	21
VIII. Woodworkers	16	16	-	3	3	-	13	13	
IX. Leather workers	8	6	2	1	1		7	5	2
X. Textile workers	3	1	2	1	-	1	2	1	1
XI. Clothing workers	28	6	22	10	-	10	18	6	12
112 Sewers and embroiderers. textile and light leather products	23	2	21	10		10	1.5	2	11
XII. Food, drink and tobacco workers	9	6	3	2	1	1	7	5	2
XIII. Paper and printing workers	6	2	4	3	-	3	3	2	1
XIV. Makers of other products	16	7	9	7	1	6	9	6	3
XV. Construction workers	5	5	-	-	-	-	5	5	-
XVI. Painters and decorators	17	17	-	5	5	-	12	12	-
161 Painters, decorators n.e.c.	16	16	-	5	5	-	11	11	-
XVII. Drivers of stationary engines, cranes, etc.	9	9	· · · ·	1	1			. 8	
XVIII. Labourers n.e.c.	1,26	1,19	7	28	25	3	98	94	4
162 Engineering and allied trades 187 Building and contracting 188 Other	35 28 54	34 28 48	1	7 5 14	7 5 11		28 25 40	27 23 37	1
XIX. Transport and communications workers	54	52	2	18	18	-	36	34	2
191 Deck and engineroom ratings, barge and boatmen	17	17	-	6	6		11	11	
IX. Warehousemen, storekeepers, packers,									
bottlers	41	25	16	12	6	6	29	19	10
210 Marchousenen, storekeepers and assistants	18	17	1	7	6	1	11	11	
211 Packers, labellers and related workers	23	8	15	5	-	5	18	0	10
XXI. Clerical workers	40	19	21	6	2	4	34	17	17
220 Typists, shorthand writers, secretaries	12	2	10	4	1	3	0	1	7
221 Clerks, cashiers, office machine operators	28	17	11	2	1	1	26	16	10
XXII. Sales workers	18	10		6	4	2	12	6	6
XXIII. Service, sport and recreation workers	95	62	33	23	10	13	72	52	20
256 Restaurateurs, waiters, counter hands 257 Cooks	23 13	21 12	2	4	4 3	ī	19	17	2
258 Kitchen hands 264 Launderers, dry cleaners and pressers	18 12	12	6	3 6	1	2 5	15 6	11 3	4 3
XXIV. Administrators and managers	4	4	-	-	-	174	4	4	-
XXV. Professional, technical workers, artists	2,29	1,32	97	48	25	23	1,81	1,07	74
280 Medical practitioners (qualified) 282 Murses 294 Stage managers, actors, entertainers,	11 23	9 1	2 22	10	-	10	11 13	91	12
musicians	1,83	1,15	68	35	22	13	1,48	9.5	55
XXVI. Armed forces (British and foreign)	-	-	-	-	-	-	-	-	
XXVII. Inadequately described occupations	96	73	23	5	4	1	91	69	22
330 Inadequately described occupations	26	73	23	5	4	1	21	69	22

#### Table A.8 Persons born in specified Commonwealth countries and colonial territories: Out of Employment. Occupation by Sex by reason for being out of employment - continued

					out of Emp	loyment	-		
Occupation		A11			Sick			Other	
	Persons	Males	Penales	Persons	Males	Fenales	Persons	Males	Fenale
	GRE	ATER LOND	ON CONURBAT	108					
11 Occupations	6, 50	4,37	2,13	1,47	78	69	5,03	3, 59	1,4
I. Farmers, foresters, fishermen	6	5	1	1		1	5	5	
II. Miners and quarrymen	-	-	-	-	-	-	1.00	-	
III. Gas, coke and chemicals makers	2	. 2	-	-	-	-	2	2	
IV. Glass and ceramics makers	1	-	1	-	-	-	1	-	
V. Furnace, forge, foundry, rolling mill workers	5	5		2	2	-	3	3	
VI. Electrical and electronic workers	10	7	3	3	2	1	7	5	
VII. Engineering and allied trades workers n.e.c.	35	29	6		5	3	27	24	
O65 Machine tool operators O67 Fitters, machine erectors, etc.	3 10	2 9	1	21	1	1	1 9	1 8	
VIII. Woodworkers	14	14	-	1	1	-	13	13	
IX. Leather workers	8	6	2	1	1	-	7	5	
X. Textile workers	1	-	1	-	-	-	1	-	
KI. Clothing workers	21	4	17	9	-	9	12	4	
112 Sewers and embroiderers, textile and light leather products	18	2	16	9		9	9	2	
XII. Food, drink and tobacco workers	7	4	3	1		1	6	4	
XIII. Paper and printing workers	4	2	2	2	-	2	2	2	
(IV. Makers of other products	12	4	8	7	1	6	5	3	
V. Construction workers	3	3	-	-	-	-	3	э	
CVI. Painters and decorators	14	14	-	4	4	-	10	10	
161-Painters, decorators n.e.c.	14	14	-	4	4	-	10	10	
KVII. Drivers of stationary engines, cranes, etc.	5	5	-				5	5	
XVIII. Labourers m.e.c.	81	74	7	15	12	э	66	62	
182 Engineering and allied trades 187 Building and contracting 188 Other	11 24 43	10 24 37	1 6	5.9	5 6		11 19 34	10 19 31	
XIX. Transport and communications workers	27	26	1	7	7	-	20	19	
191 Deck and engineroon ratings, barge									
and boatmen II. Warehousenes, storekeepers, packers,	5	5	•	1	1	•	4	4	
bottlers	33	21	12		4	4	25	17	
210 Warehousemen, storekeepers and assistants	14	13	1	5	4	1	9	9	
211 Packers, labellers and related workers	19		11	3	-	3	16	6	
XXI. Clerical workers	34	14	20	6	2	4	28	12	
220 Typists, shorthand writers, secretaries 221 Clerks, cashiers, office machine operators	12 22	2 12	10 10	4	1	3 1	8 20	1 11	
XXII. Sales workers	15		7		4	2		4	
XXIII. Service, sport and recreation workers	84	55	29	19		11	65	47	
256 Restaurateurs, waiters, counter hands	19	18	1	3	3	-	16	15	
257 Cooks 258 Kitchen hands 264 Launderers, dry cleaners and pressers	12 16 12	11 12 4	1 4 0	5 2 5	2 1 1	1 1 5	9 14 6	9 11 3	
CXIV. Administrators and managers	4	4	-	-	-		4	4	
XXV. Professional, technical workers, artists	2,24	1,31	93	47	25	22	1,77	1,06	1
280 Medical practitioners (qualified) 282 Murses	11 18	9	2 18	5	:		11 9	9	
294 Stage managers, actors, entertainers, musicians	1,83	1,15	68	35	22	13	1,48	93	:
XXVI. Armed forces (British and foreign)	-	-	-	-	-			-	
XXVII. Inadequately described occupations	-	-	-	-	-	-	-	-	
330 Inadequately described occupations		-			-	-		-	

• 1

#### Table A.8 Persons born in specified Commonwealth countries and colonial territories: Out of Employment. Occupation by Sex by reason for being out of employment - continued

and of the second s				c	out of Empl	loyment		1	
Occupation		A11			Slok		(Carrier	Other	
	Persona	Males	Females	Persons	Males	Females	Persons	Males	Penales
	REN	AINDER OF	CONURBATIO	MS					
All Occupations	2,67	2,13	54	52	41	11	2,15	1,72	43
I. Farmers, foresters, fishermen	2	2	-	-	-		2	2	
II. Miners and quarrymen	-	-	-	-	-	-	-		- 111 11
III. Gas, coke and chemicals makers	2	2		-	-	-	2	2	- 111 · -
/ IV. Glass and ceramics makers	-	-	-	-	-	-			a
V. Furnace, forge, foundry, rolling mill workers	6	6		1	1	-	5	5	. · ·
UVI. Electrical and electronic workers		-	-		-	-	1.	1.00.00	11.01 -
VII. Engineering and allied trades workers n.g. c.	28	21	7	5	3	2	23	18	5
. 065 Machine tool operators 067 Fitters, machine erectors, etc.	7 5	4 5	3	1 -	:	1.	6 5	4 5	2
VIII, Woodworkers	2	2	-	2	2	-	-	-	
IX. Leather workers	-	-	-	-	-	-	-		
X. Textile workers	2	1	1	1	-	1	1	1	
XI. Clothing workers	7	2	5	1	-	1	6	2	4
112 Sewers and embroiderers, textile and light leather products	5	-	5	1	-	1	4	-	. 4
XII. Food, drink and tobacco workers	2	2	-	1	1	-	1	1	a section
XIII. Paper and printing workers	2	-	2	1	-	1	1	-	1
XIV. Makers of other products	4	3	1	-	-	-	4	3	1
XV. Construction workers	2	2	-	-	-	-	-2	2	
XVI. Painters and decorators	3	3	-	1	1	-	2	2	-
161 Painters, decorators n.e.c.	2	8	-	î	1		1	1	
XVII. Drivers of stationary engines, crazes, etc.	4	4	-	1	1	-	3	3	-
XVIII. Labourers n.e.c.	45	45	-	13	13	-	32	32	- 10.14
182 Engineering and allied trades 187 Building and contracting 188 Other	24 4 11	24 4 11	:	7	7 5	3	17	17 4 6	
; XIX. Transport and communications workers	27	26	1	11	11	1	16	15	1
191 Deck and engineroon ratings, barge								-	
	12	12		5	5	-	7	1	-
a bottlers 210 Warehousemen, storekeepers and	8		4		2	2	•	2	2
- assistants 211 Packers, labollors and related	4	4	-	2	5	-	2	2	
= workers	4	-	4	2	-	2	2	-	5
XXI. Clerical workers	6	5	1	-	-	-	6	5	1
220 Typists, shorthand writers, secretaries 221 Clerks, cashiers, office machine	1	-	-	-	-	-	-		1
operators	6	5	1	-	-	-	6	5	*
XXII. Sales workers	3	2	1 4	4	2	2	3	2 5	1
256 Nestsurateurs, waiters, counter hands		3	1		1	-	3	2	
257 Cooka 258 Kitchen handa	9 at 02	1		11	1	ī	- 1	-	i
264 Launderers, dry cleaners and pressers		-	-	-	-	-		-	-
XXIV, Administrators and managers	-	-	-	-	-	17			TALK -
XXV. Professional, technical workers, artists	5	1	4	1		1	4	I	3
280 Medical practitioners (qualified) 282 Nurses 294 Stage managers, actors, entertainers,	5	ī	ã	ĩ	:	ī	ī	ī	3
musicians and the second secon	-	-	-	-	-	-	-	-	-
XXVI. Armed forces (British and foreign)	-	-	-	-	-			-	
XXVII. Inadequately described occupations	96	73	23	5	4	1	91	69	22
330 Inadequately described occupations	96	73	23	5	4	1	91	69	22

Table A.9 Persons born in specified Commonwealth countries and colonial territories: Persons qualified in Science and Technology by Age, Socio-economic Group and Industry

6 Conurbations combined (10 per cent sample)

I TAGANATY AND ANA MAN	6 100																-
and a second sec								30	Socio-ecceptic	droup :							
Industry	Total Persons	1. Snylovers and managers 1. ,inemneral foot bus forsers ,inemneral foot bus forsers , etter of the foot of the foot slammatidesco of the foot slammatidesco of the foot	ni sregenee bae sregelges (s ats. desreg, constructur sinemaifdelse lians	3. Professional workers - self-employed	4. Frofessional Morkers -	faunan-non statterera ayaanoo ayaanoo	erestos isumen-non roinut .0 7. Forenai service sorsors	6. Poremen and supervisors - 6.	sterios famos belits. 9	erserves feature belifie-incl01	11. Unskilled manual workers	(1amoleselorg nent redio) 22. (1amoleselorg nent redio)	13. Parasra - employers and managers	16, Marmora - ona account	atorialization featuring at	sport bases to erredam .81	17. Indefinite
Total Qualified Aged 15 and ower Total Economically Inactive Total Economically Active Out of Employment	124 121 121 2	01 ·	15 1	-,	Ξ.	85 ·	8-1 1	- 1	01.1								
Total in Esployment (aged 15 and over)	169	10	10		84	25	- 08	1	10			1			,	**	I
<ol> <li>Agriculture, forestry, flahing II. Minisg and quarrying III. Pool, drink and tobacco IV. Chemicals and allied industries V. Metal manufacture</li> </ol>	1		1 -1 -1 -1		1.120.01					11110							
VI. Engineering and electrical goods VII. Suppositing and marine VIII. Webicles VIII. Webicles IX. Metal goods not elemenere specified	ů := -	1 1 1	1 11.1		8 1 <sup>2</sup> 1	*			et 1.1. et						1 1.1		
<pre>X. Textles XI. Textles XII. Clothing and footwar XII. Clothing and footwar XII. Reichs, potery, glass, XIV. Timber, formiture, etc.</pre>																	
XV. Paper, printing and publishing XVI. Other manufacturing industries XVII. Construction XVII. Cass, electricity and water XVII. Transport and communication	44048	01 1 1 et et			10010	1 1 1 -1 72											
XX. Distributive trades XXI. Inserance, banking and fisance XXII. Professional and scientific XXII. Professional and scientific XXII. Miscellaneous services XXII. Miscellaneous services XXIV. Public administration and defence	8 4 (j <del>4</del> 1-	HI 10 1		1.1	an 64 4	161 2 1 1						1.1.1.4.1					

Table A.9Persons born in specified Commonwealth<br/>countries and colonial territories:<br/>Persons qualified in Science and<br/>Technology by Age, Socio-economic<br/>Group and Industry - continued

	Alternot	Total Qualified Aged 15 - 24	Total Sconomically Inactive	Total Beonomically Active Out of Employment	Total in Buployment (aged 15 - 24)	. Agriculture, forestry, fishing	II. Mining and quarrying	V. Chemicals and allied industries Metal manufacture	I. Bugineering and electrical goods	VII. Shipbuilding and marine engineering	VIII. Vehicles IX. Metal goods not elsewhere	apecation a	XI. Leather, leather goods and fur	III. Bricks, pottery, glass,	XIV. Timber, furniture, etc.	XV. Paper, printing and publishing XVI. Other manufacturing industrian	VII. Construction	IX. Transport and commication	XX. Distributive trades XXI. Insurance, banking and finance	XII. Professional and scientific services XIII. Miscallaneous services	XXIV. Public administration and defence
	Total Persons	25		16	16													1			
	1. Exployers and margers in transformer of the second second second transformer of the second second second second second sec				,	,					• •										
	<ol> <li>Employers and managers in industry, commerce, etc.</li> <li>amenication and an anti- anneal and an anti- anneal and an anti- anneal and an anti- anneal and an an</li></ol>				1																
	<ol> <li>Professional workers - self*employed</li> </ol>								,												
	4. Professional workers - espioyees				8				+								01.1			cu i	
	faunam-non statberrati .8 stokrow				1													1			
	eradrow fautaarmoon rolant .8				1				,								-				
	7. Personal service workers								,												
Scelo"economic	8. Forement and supervisors *																				
nonio Group	3. Skilled manual workers				1														• •		
	araarow jaunaa belil%s-ime8.01				1											***					
	arostow isunam belikan0 .it																				
	(iamoisseforg mad? vedbe() (iamoisseforg mad? vedbe()				1															1 -1	
	12. Marmers - employers and menagers																				
	14. Farmers - own account																				
	areaton ferutiuoitas .21											,									
	asorol bears lo systemsai								•												
	stallsbal .11			• •	•	i	• •	• •	•		• •				•	• •	• •		• •	• •	

Table A.9 Persons born in specified Commonwealth countries and colonial territories: Persons qualified in Science and Technology by Age, Socio-economic Group and Industry - continued

	<ol> <li>Supjoyers and managors in industry, commerce, elc.</li> <li>findustry, commerce</li> <li>frofessional workers</li> <li>fingloyed</li> </ol>	#1 #1	• • • • • • •		 	11 41 1 11 41 1
	<ul> <li>Frofessional vorkers - sestiones</li> <li>Frofessional - sectors</li> <li>Frofessional - sectors</li> </ul>	76 22	g	* * * *	 11144	
	6. Junior non-menual workers 7. Personal service workers	90 7 7	6. 1 1 0.1 1 6. 1 1 0.1 1	· · · · ·	 	
Scolo"economio	6. Foressen and supervisors -				 	
onomic Group	arashow faunam belitsä.e arashtew faunam belitsä-imeä.ot	n ' 		of 1.1 1	 	
	arearow faunam belithand .11				 	
	12. Own account workers (other than professional) 15. Parmers - employers and maragers					
	functos neo " stemte" .\$1				 	
	arohun iendiudiza .31				 	
	16. Wembers of armed forces 17. Indefinite					

6 Conurbations combined (10 per cent sample)

## Table A.10 Persons born in specified Commonwealth countries and colonial territories: Duration of residence by Sex by Marital Condition by Socio-economic Group

Notest: [1] Persons who fulled to answer the quantion and those who did not state duration of realdence have been excluded from this table.

											Address	Address a year ago	r ago											
			Persons	Persons who have not noved	ve not	pavos				MLET	Migramis within Great Britain	thin Or	eat Bri	nin			H	matgran	Insigrants from outside Great Britain	utalde	drest B	ritain		
		Males	-			Penales				Males				Penales				Males			fit.	Fomales		
	Single	Karrial	Married Bidowed Diversed	d'vorced	Single	farried 1	arrist Titowed Di	Inpred 2	Single W	Married Widowed	owid Dive	Diversed Str	telo Mar	ried Tid.	Single Married Widowed Diverced	ord Single		Married Thomed	ad Bil vorced	d Bingle	Marriel	Married Widowed Diverced	Diverced	
	R	0	B	0	2	6	a	1	×	1			0	P 1	2 2	1	1	2	A		н	2		
Total aged 15 and over	21,38	46, 62	82	41	15,32	33,85	4,33	111	10,84 1	16,63	17	11 6	6,03 11	11,28	67 2	20 3,46		7,17	10	6 5,45	5 5,04	40	9	
Students in educational establishments Others economically institue	5, 25 48	1,03	10 et	wheel	3,76 2,62	18,67	2,66	102	1,88	22	1 00		57 5	5,24	- 15	5 2,48	28	00	11	- 61	2,49	- 52		
Total Active and Notired	17,67	44, 95	8.8	33	11,95	15,00	1,67	68	8,76	15,71	15	11 4	4,86 5	5, 86	32 1	15 7.6	68 6,	6, 49	10	5 4,16	\$ 2,35	1 15	9	
Sosto-economic droup																								
1. Suplayers and managers in central government, industry, commerce, stc																								
2. Henlovers and managers in industry, commerce,	10	22.42	4	-		0	M	-	2%	-	•		-					0				•		
	802	2,20	000	10.1.4	:1**8	2no	010	1 010	11 9 28	2°2		1.411	****		04 H F		Der Co	C. 11 5-			- 1.4			
<ol> <li>Intermediate non-mammal workers</li> <li>Jumitor non-manual workers</li> <li>Ferenal service workers</li> </ol>	z, 53 59 59	1, 59 5, 41 1, 69	ыğ.	P0 60 64	23° 52 39 68	5,83 3,83 1,81	282	17 Fr 10	8115	383	1 15 1	लक ल	1,06 1	1,07	1910 41	104		338		222	1911	-4 01 35	1 ++10	
<ul> <li>Porement and supervisors - manual 9, Skilled manual workers 10, Sadd-skilled markail workers 11, Unskilled markail workers</li> </ul>	12 12 13 14 12 15 15 14 15 15 14	12,45 8,66 6,42	a 120	1004	2, 62 35 35	1, 60 6, 86 80	******	1.4.4.4	1, 110 1, 110 1, 110 1, 110	4, 89 3,48 2,48 2,48	14930	1.44.1.1	1828	- 38 20 20 20 20 20 20 20 20 20 20 20 20 20	1821	1 1 2 1 2 2 2 2 2 2 2 2 2 2 2 2 2 2 2 2		1,87 1,68 1,54	-1 -1 1 33	1,2,2,3,1	*周辺四	1 +1 1.24	1 1 22 -1	
12. Own account workers (other than professional)	29	1,60	+	•	6		10	15	۲	42			4	10	1	1	=	7		1		*		
13. Farmers - employers and managers 14. Farmers - can account 15. Agricultural workers	1.1.15	** 1 +1			1 04 00		1.1.01		+1+1	1.41.1								inn	***					
16. Members of armed forces 17. Indefinite	*168	82,1	61 m	-+ 02	41 41	19	+ 72	11	10 85	14	1.07		16	1 45	1.03	11	10	50 P	+1.15		18	1.83		

Table A.11	Persons born in specified Commonwealth countries and colonial territories: Population aged 15 and over by
	Terminal Education Age by Sex

Terminal Education Age	Persons	Males	Females
Total Population (aged 15 and over)	228,47	133,50	94,97
Ferminal Education Age not stated	40,91	25,67	15,24
Total (excluding not stated)	187, 56	107,83	79,73
Under 15 15 16 17-19 20 and over	56,59 40,63 25,90 35,85 14,47	33,33 22,28 13,19 18,83 9,95	23,26 18,35 12,71 17,02 4,52
Full-time education continuing	14,12	10,25	3,87

#### Table A.12 Persons born in specified Commonwealth countries and colonial territories: Persons enumerated in Non-private Households by Sex by Age by Type of Institution by Birthplace

#### 6 Conurbations combined and Greater London Conurbation (10 per cent sample)

						Birthpl	ace					
Institution Type	Jam	aica	Rest of Caril	British	In	iia	Pakt	Letan	(exc)	rica luding of S.A.)	Cy	alta
	Males	Females	Malea	Fenales	Males	Penales	Males	Penales		Fenales	Males	Fenales
6 Conurbations Combined		125			and the	1000	1000			-		
1. Notels												
Total all ages	2,67	1,74	1,11	52	2,36	71	3,02	6	62	21	43	16
0-4	1	2	1	-	3	2	-	1	-	1	2	1
5-14 15-24			35	10	19 52	13	36		20	-	19	ī
25+44 45+64	47 1,71 40	1,15	63 9	29 3	1,27	31 12	2,32	111	36	10	16	7 4
65 and over	-	-	3	-	5	10	-	-	-	-	1	
2, Psychiatric hospitals	1.82											
Total all ages	10	11	4	16	4	6	1	-	4		5	3
0-6	-	-	-	-	-	-	-	-	-	-	-	
5-14 15-24	1	ā	ī	ē	2	ī	:	:	-	ē	ī	2
25-44 45-64	9 1	7	13	9	2 2	23	1	:	4	11	3	2
65 and over	-	-	-	-		-	-	-	-	1		-
3. Other hospitals									-	-		
Total all ages	9	1,13	18	95	36	65	11		14	74	7	22
0-4	1	-		-	-	-						
5-14 15-24	1	2 62	3	39	13	20	1	15	2	1		1 8
25-44 45-64	7	46	14	54	27 4	27	5 4	1	11	41 32	12 13	7 5
65 and over		-	-	1	1	8					1	1
4. Homes for old and disabled				-	-							-
Total all ages	1	1	-	3	10	16	-	-	1	-	5	2
0-6				-	1					1		
5-14 15-24	-	-		-	1	-	-	-		-	ī	ī
25-44 45-64	1	-	-	1111	23	1114	Ξ	-	ī	-	ĩ	ī
65 and over		1			1 2	1000			-	-	-	-
5. Places of detention	-		-	-		10	-	-	-	-	3	-
	14		7		3			1 120			-	
Total all ages 0-4	30	1		-			2	-	5	-	8	-
5-14 15-24	16			-	÷	-	ī	-	:	-		-
25-44 45-64	6	-	3	-	1111	-	1	-	5	-	3	-
65 and over	1					-	-	1	-			
5. Defence establishments		-		-		-	-	-	-	-		-
Total all ages	1.000	1		1	6		1.	1		1		
			1			1	1	1	1	-	1	
5-14 14-24	-	ī			3	3	÷	-	-	-	-	-
25-44 45-64	-	-	-	-	2 4 92	1 -	1 -	-	1 -	-	ī	:
65 and over				1				-	-	-		-
7. Educational establishments	-	-		-		-	-	-	-	-	-	-
Total all ages			1.			1	-		1		- 100	-
0-4	3	3	4	6	19	6	1	2	11	3	•	7
5-14 15-24	1	2	-	-	3	22	-	-	-	- 2	ž	ŝ
25-44 45-64	2 -	1 -	4	3	12	-	1 -	1	4 6	1	ž	13
65 and over		-		-	-	-	-	1	-	-	1	3
8. Others	-	-	-	-		2		1-	1	-		
Total all ages	1						-	11	-	-	- 038	1000
	6	10	32	12	1,78	37	33	1	70	24	7	5
0-4 5-14 15-24	2	1	12	14 22 0	2	13	÷	-	1	111	1	ž
25-64 45-64	2 2	5 4	10	27	37 97	6 16	. 3 15 15	ī	28 35	14	23	12
	1 1 13		10	-	39	1	15	-	5	1	1	2
65 and over	-	-	-	-	2	4	-	-	1	1	-	-

106

#### Table A.12 Persons born in specified Commonwealth countries and colonial territories: Persons enumerated in Non-private Households by Sex by Age by Type of Institution by Birthplace - continued

						Birthpl	80 B					
Institution Type	Jan	aica	Rest of Carib	British	In	d1a	Pak	istan	(exc)	uding	Cyp or M	rus
	Males	Ponales	Males	Fenales	Males	Females	Malos	Penales		1000	Males	Penales
Greater London Conurbation										1		
1, Hotels												
Total all ages	1,10	85	77	30	1,32	51	59	3	48	19	32	12
0-4 5-14	- 5	23	1	1	27	2 0	-	7	- 2	1	1	:
15-24 25-44 45-84	16 67 22	10	24 44	9 16	29 72 18	20	1.8	-		7 9	14	36
65 and over		-	2	-							1	-
2. Psychiatric hospitals												
Total all ages	3	7	4	13	3	5	1	-	3	6	4	3
0-4	-	-	-	-	-	-		-		-		
5-14 15-24	-	3	ĩ	57	-	- 1	-	-	-	5	1	-
25-44 45-64	3	4	- 2	1	21	to Physics	1		3		2	21
65 and over	-	-	-	-	-	-		-	-	1	-	-
3. Other hospitals											and served	
Total all ages	5	84	13	82	17	55	5	5	11	52	6	20
0-4 5-14	ī	- 21	1		-	-	ĩ	-				
15-24 25-44 43-64	ā		11	35 45 1	13 13	17 21 11	2	4 		31 20	1 00 00	0 6 4
65 and over	-	-	-	1	1	6	-	-	-	-	1	1
4. Homes for old and disabled												
Total all ages	-	1	-	1	7	13	-	-	-	-	4	2
0-4 5-14	-	-	-	3	1	:	3					1
15-24 15-24 25-44	-		-	-	- 10	1	-	-	-		1	-
45-64		-	-	1	1	H SI	-				-	
65 and over	100	4	-	-	2	9		-	-	-	5	-
5. Places of detention												
Total all ages	11		6		2						7	
0-4 5-14	1		-	-		-		-	-			3
15-24 25-44 45-64	40		42	-	1	-		-	3	-	3	-
65 and over										_		
5. Defence establishments				100								
Total all ages		1	1	1	5	1	1		1	-	1	-
0-4	-	-	-	-	-	-		-	-	-		-
5-14 15-24	-		ī	-	- 3 -		1	-	1		-	
25-44 45-64		-	-	ī	i	-		2		-	1	-
65 and over		-	-	-	-	-	-	-		-	-	-
7. Educational establishments												
Total all ages	2	3	- 4	6	12	5	1	2	8	2	3	7
0-4	ĩ	* 2	:	-	3	1 24 22				-	ī	
15-24 25-44 45-64	1	1.1	-	10.00	7 2 -	2 =	-				1	13
65 and over	-	-	-	-		1	-	-	1	-		-
8. Others												
Total all ages	3	9	21	11	77	33	10	-	47	20	5	4
0-4 5-14	ĩ	ī	12	*1 00	- 2	13	-		-		1	ī
15-24 25-44 45-64	1	1 0 0 1	07 5 6	210	18 40 14	16	2 5	-	24	11 5 1	131	-
65 and over					3			-	1			-

#### Table B.1 Households with head or wife of head born in specified Commonwealth countries and colonial territories: Private Households by Size by Rooms Occupied by Sharing of Dwellings by Household Type

Note: For definitions of households, dwellings and rooms, see General Explanatory Notes.

Number of persons			Number of b	oussholds	occupying t	he followin	g number of	rooms			Total	Total	Total
present at Census	1	2	3	4	5	6	7	8	9	10 or sore	households		rooms
iousehold Types 1-3													
No family, one person One family, married o One family, child(ren	souple, no	othere	eeroonte)										
(a) Nouseholds in all	dwellings												
1 person(s) 2 3 4 5	14,39 5,35 2,42 1,12 28	2,10 3,58 2,25 1,94 90	1,04 2,78 2,54 1,99 74	50 2,01 1,94 1,82 1,11	42 2,26 2,41 2,46 1,49	33 1,11 88 1,07 64	3 29 30 43 31	2 15 17 7	2520 104	157 65	18,85 17,63 12,96 11,16 5,61	18,85 35,26 38,88 44,64 28,05	28,34 51,05 43,78 42,96 23,42
6 7 8 9 10 or more	10 1 -	33 7 5 1	41 12 3 4 -	59 21 5 3 3	54 23 10 4 8	30 9 10 2 3	0 10 10 10	831	3	2	2,49 80 38 16 17	14,94 5,60 3,04 1,44 1,82	10,61 3,62 1,79 72 91
Total households Total persons Total rooms	23,67 38,91 23,67	11,23 31,23 22,46	9,69 29,78 29,07	8,29 29,20 33,16	10,03 36,31 50,15	4, 57 16, 40 27, 42	1,58 6,40 11,06	66 2,51 5,28	26 96 2,34	23 82 2,59	70,21 192,52 207,20	192, 52	207, 20
(b) Households in shar	ed dwellin	nga											
1 person(s) 3 4 5	12,73 4,92 2,16 1,08 26	1,43 2,22 1,52 1,29 66	36 1,03 1,13 91 32	0 23 32 46 25	3 4 10 10 6	5 10 4 5 3					14,69 8,55 5,29 3,90 1,60	14,69 17,10 15,67 15,60 8,00	17,52 14,25 10,75 9,11 4,16
6 7 8 9 10 or more	9	21 7 4 -	23 8 12 -	17 22	4 2 - 1	2 - 1 - 1	1 1 1	1			78 20 9 2 3	4,68 1,40 72 18 30	2,35 63 26 6 18
Total households Total persons Total rooms	21,25 35,29 21,25	7,44 20,96 14,88	4,09 13,25 12,27	1,55 5,91 6,20	40 1,59 2,00	31 1,02 1,86	7 39 49	4 13 32		:	35,15 78,54 59,27	78, 54	59, 27
(c) Households in shar	ed dwellin	ngs without	t exclusi	ve use of	stove as	d sink	18	1				1	
1 person(a) 2 3 4 5	8,60 3,76 1,70 86 22	65 69 53 52 33	5 23 27 14 6	2022 47 10		302 N 11 +					9,56 4,73 2,58 1,60 67	9,56 9,46 7,74 6,40 3,35	10,56 6,08 3,95 2,66 1,35
6 7 8 9	8 1	8 4 1 -	3211	2	2	1 1	1	1	:		25 6 3	1,50 42 24	65 14 9
10 or more	-	-	-	-	1	-	-	-	-	-	1	.10	5
Total households Total persons Total rooms	15,43 26,52 15,43	2,85 8,19 5,70	80 2,50 2,40	20 73 80	9 41 45	10 31 60	1 5 7	1 6 8	:		19,49 38,77 25,53	38, 77	25, 53

Table B.1 Households with head or wife of head born in specified Commonwealth countries and colonial territories: Private Households by Size by Rooms Occupied by Sharing of Dwellings by Household Type - continued

Number of persons	2	-1	Runber of h	oursholds o	coupying th	e following	s number of	10088			Total	Total	Total
present at Census	1	2	3	4	5	6	7	8	9	10 or sore	households		rooms
lousehold Types 4-7													
Other one family hour Two or more families No family, related po No family, unrelated	preone, wit	h or with donestic	out other servants	anly									
(a) Households in all	dwellings												
2 persons 3 4 5	3,44 1,02 24 10	1,34 1,33 83 56	1,00 1,01 77	36 88 90 76	37 65 85 1.04	13 39 54 94	5 15 19 39	2 11 9 26	4 3 2 -	Có Co de Co	6,51 5,40 4,70 4,65	13,02 18,20 18,80 24,25	13,64 17,69 18,60 22,53
6 7 8 9 10 or more	3.4.1.1.4	33 12 2 - 1	68 19 6 5 2	80 27 16 11 8	1,05 50 28 12 23	90 57 40 32 34	33 27 10 11 22	20 10 8 2	7-14-55-6	9511	4,48 2,09 1,15 79 1,26	26,88 14,63 9,20 7,11 14,45	22,09 11,23 6,46 4,55 6,35
Total households Total persons Total rooms	4,85 11,75 4,85	4,54 15,88 9,08	4,49 18,87 13,47	4,12 20,00 16,48	5,09 27,04 25,45	4,55 27,72 27,30	1,81 11,39 12,67	1,06 6,73 8,48	32 2,34 2,88	40 2,82 4,51	31,23 144,54 125,17	144,54	125,11
(b) Households in shar	ed dwellin	68					-						
2 persons 3 4 5	3,18 92 22 9	85 1,03 56 43	34 51 62 44	7 18 27 32	4 12 3 10	4 3 7 6	1121	1 1 1			4,54 2,60 1,80 1,46	9,08 8,40 7,20 7,30	6.73 6.06 5.07 4.56
6 7 8 9 10 or more	311	29 9 - 1	38 13 3 3 -	32 12 6 2 3	11 6 1 1	9 4 3 1 2	4	10.11			1,29 50 13 8 9	7,68 3,50 1,04 72 98	4,51 1,95 56 41
Total bouseholds Total persons Total rooms	4,46 10,80 4,46	3,26 11,66 6,52	2,48 10,59 7,44	1,39 7,12 5,56	50 2,45 2,50	39 2,10 2,34	10 53 70	8 52 64	2 13 18		12,68 45,90 30,34	45,90	30, 34
(c) Housebolds in shar	ed dwellin	gs withou	t exclusi	ve use of	stove an	d sink							
2 persons 3 4 5	2,55 71 19 9	37 51 21 13	5 7 12 18	0.01010	1 1 1 1	1 2 1	1	:			3,01 1,39 59 48	6,02 4,17 2,36 2,40	3,65 2,41 1,30 1,23
6 7 8 9 10 or more	1	13 5 - 1	9 5 1 2 1	6 3 1 -	34	****	4	•			55 19 2 5 3	2,10 1,33 16 27 32	1,11
Total households Total persons Total rooms	3,57 8,67 3,57	1,41 5,00 2,82	58 2,76 1,74	28 1,34 1,12	13 74 65	8 39 48	4 23 28	:		:	6,09 19,13 10,66	19,13	10,60

#### Table B.2 Households with head or wife of head born in specified Commonwealth countries and colonial territories: Private Households by Size by Household Type by Birthplace of Head or Spouse

6 Conurbations combined and Greater London Conurbation (10 per cent sample)

Note: For definitions of households, dwellings and rooms, see General Explanatory Notes.

Type of Household			-	,	ersons in	household					Total	Total
The of gorseport	1	2	3	*	5	6	7	8	9	10 or sore	households	persons
Conurbations Combined											1	
						Born 1	n Janaio	a				
11 households	4,41	5,69	3,53	2,80	2,02	1,91	67	46	31	-46	22,26	75,4
1. No family, one person (and any domestic servants)	4,41	-	-	-		-	-	-			4,41	4,4
2. One family, married couple, no others		3,22	-	-		2		-		-	3,22	
5. One family, child(ren), no others 4. Other one family households		66	2,30	1,71 80	92 00	48 87	- 42	3 26	11	- 3	6,26 4,12	6,4 24,0 21,0
5. Two or more families 6. No family, related persons, with or				10	20	49	25	16	19	35	1,74	13,0
without others 7. No family, unrelated persons or		40	9	6	8	3	1	1		2	70	2,3
domestic servants only		1,41	21	13	5	4	-	-	-	-	1,81	4,:
					Born in	Rest of	British	Caribbe				
11 households	4,42	4,76	3,01	2,15	1,27	90	25	12	11	23	17,22	49,0
1. No family, one person (and any											4.40	-
domestic servants) 2. One family, married couple,	4,42		-	-		-	-	-		-	6,42	4,1
no others 3. One family, child(ren), no others		2,48	1,93	1,37	63	33		7	4	2	2,48	4,1
4. Other one family households 5. Two or more families			71	63	51 8	33 20	15 5	32	3		2,49 52	3,1
<ol><li>No family, related persons, with or without others</li></ol>		35	21	5	4	4	-	-	1	-	70	2,0
<ol> <li>No family, unrelated persons or domestic servants only</li> </ol>		1,44	16	7	1	-	1	-	-	-	1,69	3,1
		1990				Born	in India		-			1
11 households	4,98	8,14	6,96	6,30	3,80	2,18	1,02	47	27	40	34, 52	117,
1. No family, one person (and any												
domeatic servants) 2. One family, married couple,	4,98	-	-	-		-			1	-	4,98	4,
no others 3. One family, child(ren), no others		6,00	5,33	4,78	2,33	93	35	16	4			12,0
4. Other one family households 5. Two or more families			1,23	1,06	1,10 28	81 36	32 31	14 16	9 13		4,82 1,69	23,1
<ol> <li>No family, related persons, with or without others</li> </ol>		57	25	11	3	6	1	1		-	1,04	2,1
<ol> <li>No family, unrelated persons or domestic servants only</li> </ol>		77	15	17	6	2	3	-	1	-	1,21	3,3
						Born in	Pakista					
11 households	85	76	81	71	51	45	22	16	8	10	4,65	17,0
1. No family, one person (and any												
domestic servants) 2. One family, married couple,	85	-	-	-	-	-	-			-	85	
3. One family, child(ren), no others		35 6	46	44	23	11	ā	ā	3	22	1,43	6,
4. Other one family households 5. Two or more families			16	12	17	16	11 2	N C	3 22	21	82 12	4,
<ol><li>No family, related persons, withor without others</li></ol>		8	8	6	4	11	5	4	-	4	50	2,
<ol> <li>No family, unrelated persons or domestic servants only</li> </ol>		27	11	9	6	3		1		1	58	1,1
				Born in	Africa	Excludin	e Datas	of Bouth	Africa			1.001
11 households	3,02	2,17	1,41	1,05	67	26	10	3	3		8,76	22,1
1. No family, one person (and any	.,			.,								1
domestic servants) 2. One family, married couple,	3,02		-	-	-	-	-	-	-	-	3,02	3,0
no others 3. One family, child(ren), no others		1,33	92	73	35	10	3	ĩ	ī	2	1,33 2,28	2,0
4. Other one family households 5. Two or more families			28	24	24 5	11 5	6	1	1	-	95 20	8,0 4,1 1,1
<ol><li>No family, related persons, with or without others</li></ol>		20	8	-	-	-	-	-		-	28	4
<ol> <li>No family, unrelated persons or domestic servants only</li> </ol>		51	13	3	3	-					70	1,0
					-				-			
11 households	1,17	2,62	2,64	2,85	2,19	n in Cyp 1,27	63	29	15	22	14,03	54,3
1. No family, one person (and any		-,		.,								
domestic servants) 2. One family, married couple,	1,17	-	-	-	-	-	-	-	-		1,17	1,
no others 3. One family, child(ren), no others		1,69	2,02	2,13	1,15	54	22	7	3	-	1,89 6,42	3, 26, 14,
4. Other one family households 5. Two or more families			51	59	79 20	51 19	25	12	3 9	3	2,83	14,
<ol> <li>No family, related persons, with or without others</li> </ol>		14	5	2	3	3	-			-	27	
7. No family, unrelated persons or domestic servants only		37	6	5	2	-	1				50	1,2
			1		-							

## Table B.2 Households with head or wife of head born in specified Commonwealth countries and colonial territories: Private Households by Size by Household Type by Birthplace of Head or Spouse - continued

and the second second second second	-	Carl & Law	- ABLAR	Per	rsons in h	Pisshold.	122-13	a sugar			Total	Total
Type of Household	1	2	3	4	5	6	7	8	.9		households	persons
Greater London Conurbation			Contractor.	-	1000	-			-			
and the set of the second seco						Burn L	. Terrato	- Cath				
		1					n Jamaic			-	10.00	
All households	3,21	4,26	2,65	2,02	1,35	1, 34	45	30	19	26	16,03	52,4
1. No family, one person (and any domestic servants)	3,21	-	-	-	-	-	-	-	-	-	3,21	3,3
2. One family, married couple, no others		2,42	No. A.	-	1	1000	-	-		-	2,42	4,8
3. One family, child(ren), no others 4. Other one family households		57	1,71 67	1,24	62 52	39 58	20	2 18	18	-	4,63 2,83	17,4
5. Two or more families				8	14	32	17	9	10	22	1,12	7,1
<ol> <li>No family, related persons, with or without others</li> <li>No family, unrelated persons or</li> </ol>		31	9	4	6	2	1	1	-	2	56	1,1
domestic servants only		96	1.6	8	1	3	-	-		-	1,26	3,
	37523	-		32	Born in	Rest of	British	Caribbe	an	T TANK		AND A
11 households	3,81	4,12	2,66	1,85	99	63	17	9	10	15	14, 57	40,
1. No family, one person (and any												
domentic servants) 2. One family, married couple,	3,81	-	-	1 1	-	-	•	-	-	-	3,81	3,1
no others		2,12	1,67	1,16	47	20	4	5	-	ī	2,12 4,07	4,15,
<ol> <li>One family, child(ren), no others</li> <li>Other one family households</li> <li>Two or more families</li> </ol>			67	55 3	40	25 15	10	21 11	83	6	2,08	9,
<ol> <li>No family, related persons, with or without others</li> </ol>		31	16	5	4	3	34	1 10 M	1		60	1,
7. No family, unrelated persons or domestic servants only		1,26	16	8	1	-	1	1			1,50	3,
				-		-				-		
							in India					
All households	4,16	6,59	5,17	4,81	2,72	1,46	79	27	13	32	26,42	86,
1. No family, one person (and any domeatic servants)	4,16	11 -	1	1	-					-	4,16	4,
2. One family, married couple, no others		4,79		1	- 1	-		1	-	-	4,79	9,
3. One family, child(ren), no others 4. Other one family households		64	3,91	3,58	1,54	56	20 25	8 11	2 4	57	10,68	9, 41, 18,
5. Two or more families 6. No family, related persons, with or				17	25	26	25	8	6	20	1,27	8,
without others		4.6	16	9	1	4	-	-	-	-	80	2,
7. No family, unrelated persons or domestic servants only		68	12	10	3	-	1	-	1	-	95	2,
						Born in	Pakista	n			17.11.1	
All households	51	53	49	41	28	21	8	5	2	5	2,63	8,
1. No family, one person (and any												
domestic servants) 2. One family, married couple,	51			. 1	-	-	-	22 82	-	-	51	
no others		28	32	27	16	-		1	2	3	28	3,
3. One family, child(ren), no others 4. Other one family households 5. Two or more families				10	7	10	3	2	10.00	3	43	2,
6. No family, related persons, with or		10. 11	1	2	2	3	2		1	2	16	
7. No family, unrelated persons or domestic servants only		16	8	2	2	1		1 1	1		30	
domestic servants only	-	70		-	-	-		<u>.</u>		-		-
				Born in	Africa			of Sout	h Afric			
All households	2,61	1,78	1,13	86	46	20	8	1	3	2	7,18	17,
1. No family, one person (and any domestic servants)	2,61	-	1	1	-	-		-	1	-	2,61	2,
2. One family, married couple,		1,07		1				-	1000	-	1,07	2,
<ol> <li>One family, child(ren), no others</li> <li>Other one family households</li> <li>Two or more families</li> </ol>		10	72 24	58 21	22 17	7 9	2 5	ī	1	-	1,72	6, 3,
5. Two or more families				5	4	4	ĩ	-	ĩ	2	17	1,
6. No family, related persons, with or without others		17	7	-	-	-	-	-	-	-	24	
7. No family, unrelated persons or donestic servants only		44	10	2	3	-	-	-		-	59	1,
					Bor	n in Cyp	rus or M	alta			STREES.	
All households	1,11	2,44	2,41	2,55	2,04	1,23	53	27	14	19	12,91	50,
1. No family, one person (and any				-	-	-						
domestic servants) 2. One family, married couple,	1,11	-	-		-		1	-	-	-	1,11	1,
no others		1,75	1,84	1,06	1,08	52	. 17	ē	2	- 2	1,75 5,77 2,71	3, 23,
3. One family, child(ren), no others 4. Other one family households 5. Two or more families			47	58	76	50 18	24 12	11 10	3	2	2,71	13,
6. No family, related persons, with or		100	5	The state	3	3	1 60 M	and Participation	STATE AND		25	
Without others 7. No family, unrelated persons or domestic servants only		13 36	5	11.5	1		ar Hard	al. I'de.	×11 3	Test in a	47	1,
			-	0	-	-	-	-	-	-		- 1

#### Table B.3 Households with head or wife of head born in specified Commonwealth countries and colonial territories: Private Households by Tenure by Density of Occupation (persons per room) by Birthplace of Head or Spouse

		Noter	11- {1	L) Foi	r defs Ls tab	initic	res	f hous tricte	ehold d to	a, dwe	holds	of whi	ch i	ns, se	e Gena	eral nes	Explan ber we	atory	Note	at C	Insus
( and a long and a lon						1	Bouse	bolds a	e asro	erent d		ies (per	-	per ri	na)	-		140	-	54	-
Tenure	Total	Over 1	Over 1 and up to 11	1	i and over but under 1	over but	Leas than	Total	over 11	Over 1 and up to 5g		2 and 2 over but under u	eer but	than	Total	Over 13	Over 1 and up to 1#		t and over but under	but	Less than
53 183 Stores	-	Head			born	10	-					born				Head	or s		born	10	-
			Ja	maica				12-3	kest o	of Bri	tish	Caribba	ean					ndia			
Tymeside Conurbation						2								-	46	2		11		14	
1. Owner occupied				1	-	-	1	1			-	1		12	22		-				
2. Held by virtue of enployment	-	-	-	-	-	-	-	-					-	-	-		-		-		
<ol> <li>Bented together with farm or business premises</li> </ol>	1000	-	-	-	-	12	-	-	-	-	-	-		-	3	-	1	-	1	1	1
4. Rented from a Local Authority	-	-	- 11	2	-	112	-	1	-	1	1.02		-	-	6	-	5	-		1	10.
<ol> <li>Rented unfurnished from a private person or company</li> </ol>	1	-	-	1	-	-	-	11	-	-	- 11	.51	-	-	9	-	-	7	100	2	
<ol> <li>Rented furnished from a private person or company</li> </ol>	2	-	-	1	-	1	-	-	-	-	-	-	-		6	-	z	-	1	2	1
West Yorkshire Conurbation	10		1	1. 2	in the second se	-		12-1	16-					-	-	1122	-	11		125	1.
All tenures	65	20	11	20	3	8	3	73	33	10	15	8	3	4	1,27	11	14	40	19	29	14
1. Owner occupied	30	7	7	6	3	5	2	27	8	5	3	6	3	2	71	9	9	17	11	18	7
<ol> <li>Held by virtue of employment</li> </ol>	1	-	-	1	-	-	-	-	-			-		-	1		-	-	-	-	1
<ol> <li>Rented together with farm or business premises</li> </ol>	-		-	- 11	-	-	-		-	-			-	-	6	-	-	1	-	2	3
<ol> <li>Rented from a Local Authority</li> <li>Rented unfurnished from a</li> </ol>	2		1	-	- 1.1	1	-	3	12	2	1	144	-	-	14	-	2	4	5	2	11/1
6. Rented furnished from a	21	10	1	9	-	1	-	36	20	3	11	1	-	1	11	1	-	9	-	1	-
private person or company	11	3	2	4	-	1	1	7	5	-	15	1	-	1	24	1	3	9	3	6	2
West Midlands Conurbation																					
All tenures	4,17	1,75	70	1,17	20	25	10	1,09	49	11	29	8	9	6	3,04	59	53	61	36	55	40
1. Owner occupied	1,75	.44	55	38	12	19	7	31	7	8	3	4	4	5	1,90	41	36	27	25	34	27
<ol> <li>Held by virtue of employment</li> <li>Rented together with farm</li> </ol>	-	-	-	-	-	-	•	1	-	1	-	-	-	-	2	1	-	-	-	-	1
or business premises 4. Rented from a Local	2	-	-	1.14	1	1	-	-	-	-	-		-		6	-	-	1	3	1	1
Authority 5. Rented unfurnished from a	21	9	4	3	4	1	1	7	2	01	1	-	2	1	41	7	9	11	4	6	11/4
6. Rented furnished from a	1,90	1,09	8	67	1	3	2	62	34	1	23	i	3		34	7	3	16	-	5	3
private person or company	29	13	3	10	2	1	-	8	8	-	5	-	-	-	31	3	-5)	6	4	9	4
South East Lancashire Conurbatio	m																		10		
All tenures	31	6	3	11	.4	4	3	26	4	1	10	1	5	5	1,11	6	20	19	14	35	17
1. Owner occupied 2. Held by virtue of	15	2	1	5	3	2	s	11	-	-	4	1	3	3	54	s	9	10	9	17	7
employment 3. Rented together with farm	-	-	-	-	-	-	-	-	-	-	-	-	-	-	1	-	-	-	1	-	
or business premises 4. Rented from a Local		1.	-	-	1.014	-	11.4		-	-	-	-	-	-	4	-	-	1	-	2	1
Authority 5. Rented unfurnished from a	3	1	1	-	1		-	1	-		-	1000	-	1	20	1	7	5	1	5	4
5. Rented furnished from a	8	3	-	5	-	-	-	8	2	-	5	20	1	-	7	1	-	*	- 1	-	
private person or company	5	-	1	- 1	-	2	1	6	2	1	1	-	1	1	25	2		2	2	10	5
Merseyside Conurbation																					
All tenures	1,03	25	17	32	6	13	10	55	7	8	16	9	9	6	2,22	10	20	49	37	72	34
1. Owner occupied 2. Held by virtue of	50	2	11	14	5	10	8	31	1	6	6	5	7	6	1,21	5	8	16	55	47	23
5. Rented together with farm	1	-	-	1	-	3	-	-	-	-	-	-	-	-	1	-	-	-	1	-	1
or business premises 4. Rented from a Local		-	-	-			1	2	100			2.	-			-	:	-	-		116
Authority 5. Bented unfurnished from a private person or company	- 40	24		16	*	-	1	15				-	-	-	31	- 2		22	1	11	
6. Rented furnished from a private person or company	7	2	1	1	-	2	1	6	1	-	2	1	2	-	30	1	3	3	7	10	6
The Contract of the Contract o			100	-				19.1	-		1	100			100	11-1		3		Called St.	
Greater London Conurbation	110.00		9.40					10.00					-		28 42	2 40	3.04	7.07	3.25		4.00
All tenures 1. Owner occupied	16,03		2,49		61	1,26	27	14, 57		15	4,84	37 1	43		26,42		1,20				
2. Held by virtue of employment	4,92	4,00	4,69	1,03	**	1	20	-,20			-	-	-	-	7	-	1	3		2	1
<ol> <li>Rented together with farm or business premises</li> </ol>	9	1	3	2		2	1	12		-	3	1	3	1	64	2	16	11	14	14	7
<ol> <li>Rented from a Local Authority</li> </ol>	17	4	4	1 5	4	-	-	26	7		6	3	5	1	1,77	19	42	49	25	33	9
<ol> <li>Rented unfurnished from a private person or company</li> <li>Rented furnished from a</li> </ol>	8,65	4,34	73	3,09	1	45	3	9,98	4,97	64	3,83		45	5	6,38	1,31	64	3,27	25	72	19

6 Conurbations separately (10 per cent sample)

-					-	House	holds a	1 4100	arent d	lensiti	as (p		per r	(800	1		-				
	Bert	Over 1		t and	i and				Dver 1		and i	hand t				Over 1		f and	t and		Temre
Total	Over 11	and up to tig	1	but	but	LBAD.	Total	Over 1g	and up to ty	1	but	over but	Less than	Total	Over 11	to	1	but		than	
12,00				under 1	t	*			19		1 1	-t	*	That.		18		under 1	2 a	-	The states
-	Beat	t or s	pous	e bori	a in			Head	t or s	pouse	born	i in		-	Bead	t or i	spous	e borr	i in	-	and a second and a second
		Pa	Rist	an			Afri	Lea (1	fxclud	ling U	nion	of 5.	A.)		0	Cyprus	s or	Malta			
13	3	3	3	1	2	1	17	2	-	5		7	1	10	1	2	3	2	2	5 8	Typeside Conurbation
	2	3	2	1	1	-	5	-	1	-	-	3		4	2	-	1		1		1. Owner occupied
2	-	-	-	-	-		-	-	11-		-	-	-	-				-	-	-	2. Held by virtue of employment
-	-	-	-	-		-	-	-	-	-	-	-	-		-	-	-	-	-	-	<ol> <li>Rented together with farm or business premises</li> </ol>
-	•	-	-		-	-	5	-	-	3	-	2	-	1	-		1	-	-	-	<ol> <li>Rented from a Local Authority</li> <li>Rented unfurnished from a</li> </ol>
2	1	-	1	-	-	1	5	1	1	2	-	1	-	1	1	- 1	-	-			6. Rented furnished from a
2	-	-	-	-	2	30	2	•	1	-	-	*	1	4	-	1	4	1	1	-	private person or company
																					West Yorkshire Conurbation
56	19	12	15	3	4	3	23	1	2	12	1	6	1	12	1	4	1	4	2	-	All tenures
34	12	6	7	3	3	3	4	-	1	-	1	1	1	6	-	1	1	4	-	-	1. Owner occupied 2. Held by virtue of
		-	-		-		-	-		-		-	-	and a		-	-	-		-	employment 3. Rented together with farm
-	-	-	-	-	-	-	1	-	-	-	-	1	-	25-	-	-	-	-	-	-	or business premises 4. Rented from a Local
3	1	1	1	163	-	-	-	-	-	- 10	-	-	-	1	-	1	-	-	-		Authority 5. Bented unfurnished from a
12	5	5	2		-		13	1		20	-	6 2	-		-	-			2	-	6. Rented furnished from a
	-		-	-		-	-	-	-	-	-	-	-	-	-	-	-	-	-		private person or company
	-																				West Midlands Conurbation
1,01	37	27	19	3	11	-	28	8	-	8	4	7	1	36	5	9	7	7	5		All tenures
53	13	18	12	3	7	-	11	2	12	1	2	6	1	17	1	2		0	3	2	<ol> <li>Owner occupied</li> <li>Held by virtue of employment</li> </ol>
2	1	-			1	-	1		-		1	12	-	1	-			-	1	-	3. Rented together with farm or business premises
18	9	3	1		2	3	2	-	-	-	1	1	-	12	2	6	1	2		1	4. Rented from a Local Authority
23	13	3	6	-	1	-	13	5	-	8	-	-	-	3	1	-	2	-		-	5. Rented unfurnished from a private person or company
5	1	3	-	-	-	1	-	-	-	-	-	-	-	3	1	1	-	-	1	-	<ol> <li>Rented furnished from a private person or company</li> </ol>
-				Les"	-	1					197	-	141	1			17.		-		South East Lancashire Conurbatio
5	-	-	2	-	1	2	37	3	5	16	1		3	18	2	2	3	5	2	4	All tenures
2		-	1		-	1	15	1	3	3	1	5	2	6	1	2	1	1	1	-	1. Owner occupied
-	-	-	-		-	-	-	-	-	-		-	-	3	-	-	1	1	-	1	<ol> <li>Held by virtue of enployment</li> <li>Rented together with farm</li> </ol>
-	•	-	-	-	-	10-	1	-	-	-	-	1	-	-	-	-	-	-	-	-	or business premises 4. Rented from a Local
-	-	•	-	-	-	-	5	1	1	S	-	1	-	4	-	-	-	2	1	1	Authority 5. Rented unfurnished from a
	-	-	-	-	-	-	11	-	-	10	-	1	-	1	-	-	1	-	-	-	6. Rented furnished from a
3	-	-	1	-	1	1	5	1	1	1	-	1	1	4	1	-	-	1	-	2	private person or company
																					Merseyside Conurbation
27	3	4	7	5	4	4	53	7	7	15	8	10	6		3	8	7	3	9		All temures
13	1	3		4	1	1	22		2	4	6	3	4	22	1	6	3	10	5	5	1. Owner occupied 2. Meld by virtue of
1	ei	-	-	-	1	1	2	1	1	-	-	-	-		-2-	-		-		-	amployment 3. Rented together with farm
4	1	1	2			-	1				1	-		9	1	2	2	1	3	-	or business premises 4. Rented from a Local Authority
8	2	-	4	1	1	-	18	4	2	8	-	3	1	2	-	-	1	-	-1	-	<ol> <li>Rented unfurniahed from a private person or company</li> </ol>
1	-	-	1	-	-	-	10	1	2	3	-	3	1	3	1	-	1		-	1	<ol> <li>Rented furnished from a private person or company</li> </ol>
-							-														Greater London Conurbation
2,63	42	37	84	23	54	23	7,18	1,49	76	3,22	37	99	35	12,91	2,88	2,86	3,35	1,32	1.88	62	All tenures
99	11	19	15		26	13	1, 51	20	16	37	17	42		1000	1000	1,03			83	35	1. Owner occupied
3	-		1	1	1	-	1	-		-	-	-	1	32	7	7	7	z	5	4	2. Held by virtue of employment
6	1	-	1	-	4	-	6	-	-	1	-	4	1	17	-	4	7	3	3	-	<ol> <li>Rented together with farm or business premises</li> <li>Rented from a Local</li> </ol>
14	2	1	6	1	3	1	18	3	6	5	1	2	1	89	8	33	22	7	15	4	Authority 5. Rented unfurnished from a
92	21	10	46		11	3	12.5.0			2,39	14	30	8	1000			1,09	6	16	1	private person or company 6. Rented furnished from a
49		7	15	5	. 9	6	1,00	15	14	40	5	21	5	3,81	88	88	88	- 33	66	18	private person or company

#### Table B.4 Households with head or wife of head born in specified Commonwealth countries and colonial territories: Households by number of children and Children by Age by Birthplace of Head or Spouse

6 Conurbations combined and Greater London Conurbation (10 per cent sample)

	Number		Mumber o	f child	ren azed		Number		Number o	of childs	ren aged	
Number of Children in Nousehold	of house- holds	0-4	5-9	10-14	15 and over	Total	house- holds	0-4	5-9	10-14	15 and over	Total
6 Conurbations Combined			T		- Color	1000		-	1			
	3.	Er		spouse Jamaica	born in		The state	10 200	Bead or	spouse british (	born in	A Larger
All Children	22,26	13,48	3,87	2,18	57	20,10	17,22	8,47	2,62	1,80	84	13,73
0	12,25 4,31 3,01 1,63 72	3,04 4,36 3,39	55 96 93 76	45 57 48 35	27 13 9 5	4,31 6,02 4,89 2,88	10,10 3,31 2,18 96 42	2,36 2,96 1,63 97	57 65 68 40	33 47 45 17	25 28 13 14	3,31 4,36 2,89 1,68
5 or more	34	1,72	67	35	3	2,00	25	35	52	38	4	1,49
Contraction of the second			Head or	spouse	born in				Head or	spouse	born in	-
All Children	34, 52	11,85	9, 57	India 9,08	4,10	34,60	4,65	1,90	1,29	Pakistas 1,04	58	4, 81
0	17,42					Service States	2,54					
1445	7,02 5,66 2,68 1,04	2,52 4,16 2,61 1,32	96 3,07 2,62 1,55	1,93 2,76 2,17 1,11	1,61 1,33 65 18	7,02 11,32 8,05 4,16	89 54 34 15	41 47 38 25	10 21 42 18	17 31 19 9	21 9 3 8	1,08 1,02 60
5 or more	70	1,24	1,37	1,11	33	4,05	19	39	38	28	17	1,22
diversity diversity (1) - and an	116 0	Africa (	Head or Excludia	spouse g Union	born in of South	Africa	at at	-12.0	Head or	spouse us or Ma	born in	
All Children	8,76	3,14	1,33	67	2,29	7,43	14,03	7, 51	5,45	4,63	1,27	18,86
0	4,62 2,13 1,17 52	78 1,11 70	14 41 42	14 15 14	1,07 67 30	2,13 2,34 1,56	5,14 3,20 3,06 1,61	1,71 2,54 1,77	43 1,70 1,61	69 1,50 1,20	37 38 25	3,20 6,12 4,83
· · · · · · · · · · · · · · · · · · ·	25	41	22	1.6	21	1,00	68	69	1,04	83	16	2,72
5 or sore	7	14	14	8	4	40	34	80	67	41	11	1,99
Greater London Conurbation			Head or	spouse	born in			14	Head or	spouse	born in	
All Children	16,03	9,21	2,69	Jamaica 1,49	43	13,82	14, 57	8,69	lest of E	ritish C	aribbean 75	10,83
0	8,92			-		-	8,71		5 50	-		
1034	3,25 2,08 1,05 51	2,23 3,01 2,11 1,22	42 68 68 54	36 30 31 24	24 9 5 4	3,25 4,16 3,15 2,04	2,86 1,83 70 29	2,01 2,48 1,21 59	33 53 47 30	29 41 30 15	23 24 12 12	2,86 3,66 2,10 1,16
5 or more	22	64	37	20	1	1,22	18	40	35	26	- 4	1,05
			Head or	spouse India	born in			-	Head or	spouse		
All Children	26,42	7,97	6,56	6,50	3, 31	24,34	2,63	91	73	67	40	2,71
0 1	14,04 5,23	1,90	56	1,49	1,28	5,23	1,37	22	5	13	17	57
	4,27 1,76 67	1,90 2,93 1,67 80	2,33 1,75 1,01	2,17 1,37 74	1,11 49 13	8,54 5,28 2,68	30 22 9	20 24 12	14 28 11	21 11 5	538	60 66 36
5 or more	45	67	91	73	30	2,61	0	13	15	17	7	52
and the second second second second	1.4	italian (		spouse			- 4		Head or	spouse	born in	· 1
All Children	7,18	2,48	90	44	of South 1,84	5,66	12,91	6,79	4,89	4,28	1,23	17,19
	3,98	63	10	6	85	1,64	4,73	1.57	40	64	34	2.95
	97 37 17	91 56 28	34 23 14	13 7 12	56 25 14	1,94 1,11 68	2,82	1,57 2,32 1,61 65	1,53 1,50 95	1,41 1,14 76	34 38 25 16	2,95 5,64 4,50 2,52
5 or more	5	10	9	6	4	29	28	64	51	33	10	1,58

# Table B.5Households with head or wife of head<br/>born in specified Commonwealth countries<br/>and colonial territories: Households<br/>with children by Type of Marriage by<br/>birthplace of Head or Spouse and<br/>Children by Type of marriage by (child's)6 Conurbations combined and<br/>Greater London Conurbation<br/>(10 per cent sample)Image: Children by Type of Marriage by<br/>birthplace by descent6 Conurbations combined and<br/>Greater London Conurbation<br/>(10 per cent sample)

Notes:- (1) Birthplace 'Africa' relates to Africa excluding Union of South Africa throughout. (2) 12 one person households consisting of only children have been excluded from this table.


				75		Num	ber of chi	Idren		
Type of M	Marriage and head or spouse		Number 01 households		Born 1	n Great Br	itain	Be	orn elsewhe	50
	and or speak			Total	Total	Direct descent	Others	Total	Direct descent	Others
6 Conurbations Combined	AT 95,8	11.00	19.11							LANT
Born in Janaica Total			10,00	20,09	15,46	14,26	1,20	4,63	3,90	73
Nead	Spoure		10,00	20,00	10,40	14,20	1,00	4,05	3, 20	
In Janaica In Janaica In Janaica In Great Britain Elsewhere	In Janaica In Great Britain Elsewhere In Janaica In Janaica		6,70 1,00 28 17 3	15,00 2,53 56 31 5	10,31 2,42 36 29 5	9,69 2,35 34 28 5	62 7 2 1	3,49 11 20 2	3,11 9 13 2	38 2 7 -
Lone father born in Jamais Lone mother born in Jamais	a		1,03	1,64 1,20	1,21	82 73	39 9	43 38	23	20
Born in Rest of British Caribb	Dean	1000								
Total	Spouse		7,12	13,73	8,99	8, 38	61	4,74	3,95	79
In Rest of Br. Caribbean In Rest of Br. Caribbean In Rest of Br. Caribbean In Great Britain	In Rest of Br. Car: In Great Britain Elsowhere In Rest of Br. Car: In Rest of Br. Car:		3,81 95 46 25 6	8,01 1,83 86 43 17	4,73 1,72 67 30	4,49 1,70 65 37	24 2 2 1	3,28 11 19 5 6	2,98 7 17 5 5	30 4 2
Elsewhere Lone father born in Rest o Lone mother born in Best o	of British Caribbean	lopean	95 64	1,47	11 07 51	11 58 48	29	60 45	23 39	37
Born in India Total			17,10	34,60	24,28	23, 43	85	10,32	8,41	1,91
Nead In India In India In India In Oreat Britain	Spouse In India In Great Britain Elsewhere In India		4,76 5,02 1,21 3,78	11,00 9,41 2,47 7,67	4,72 8,86 1,61 6,76	4,51 8,75 1,55 6,69	21 11 6 7	6,28 55 86 71	5,55 44 71 64	73 11 15 7
Elsewhere Lone father born in India Lone mother born in India	In India		53 68 92	1,13 1,58 1,54	68 76 89	68 51 74	25 15	45 82 65	36 21 50	9 61 15
			17.0							
Born in Pakistan Total			2,11	4, 81	3, 38	3, 26	12	1,43	1,02	41
Neod In Pakistan In Pakistan In Pakistan In Great Britain Rizewhere	Spouse In Pakistan In Great Britain Elsewhere In Pakistan In Pakistan		52 75 28 20	1,33 1,70 68 43	65 1,61 49 34	63 1,61 49 34	2	68 9 19 9	63 6 15 8	
Lone father born in Pakist Lone mother born in Pakist	ian ian		33 3	61 6	26 3	16 3	10	35 3	53	30
Born in Africa	19-10-11 M			100			1000			Triot.
Total			4,03	7,32	4,51	4,29	22	2,81	1,16	1,65
Head In Africa In Africa In Africa	Spouse In Africa In Great Britain Elsewhere		1,04 97 36	1,88 2,15 70	92 2,02 39	09 1,96 38	361	96 13 31	54 8 20	42 5 11
In Great Britain Elsewhere	In Africa In Africa		30 10	65 15	63 11	63 10	ī	24	2 2	2
Lone father born in Africa Lone mother born in Africa			1,13	1,55	38 6	27 6	11	1,17	21 9	96
Born in Cyprus or Malta				10.00	12.48	12.11	37	6,38	5,78	60
Total	Spouse		8,89	18,86	12,48	12, 11			0,10	00
In Cyprus or Malta In Cyprus or Malta In Cyprus or Malta In Great Britain Elsewhere	In Cyprus or Malta In Great Britain Elsewhere In Cyprus or Malta In Cyprus or Malta		4,90 1,75 60 88 13	11,46 3,33 1,23 1,65 28	6,39 3,14 95 1,32 22	6,29 3,06 90 1,28 16	10 8 5 4 6	5,07 19 26 33 6	4,71 12 27 30 6	36 7 1 3
Lone father born in Cyprus Lone mother born in Cyprus	or Malta		26 37	32 59	19 27	19 23		13 32	4 28	9 4


Table B.5 Households with head or wife of head born in specified Commonwealth countries and colonial territories: Households with children by Type of Marriage by birthplace of Head or Spouse and Children by Type of marriage by (child's) birthplace by descent - continued

		And the second s	a destination	out parameter	Numb	er of chil	dren		The
Type of Ma Birthplace of	rriage and head or spouse	Number of households		Born 1	n Great Br	itain	Be	orn elsewhe	1.0
			Total	Total	Direct descent	Others	Total	Direct	Others
Greater London Conurbation		2,00	1,08	17 - 17 M	1.75.00	10.00	-		
Born in Janaica		20					-		
Total		7,10	13,81	10,24	9,52	72	3,57	3,00	57
Nead In Janaica	Spouse In Jamaica	4,84	10,00	7,58	7,01	37	2,62	2,36	26
In Janaica In Janaica	In Great Britain Elsewhere	55 25	1,12 48	1,06	1,05	12	20	13	27
In Great Britain Elsewhere	In Jamaica In Jamaica	9 3	13	12 5	12	and all in	1	-	1
Lone father born in Jamaic Lone mother born in Jamaic	a a set une	72 62	1,13	77 58	52 51	25 7	36 32	18 28	18
Born in Rest of British Caribb	ean	an almost	Street 1	0		11 21	LANST TT I	The same	
Total		5,86	10,83	6,91	6,48	43	3,92	3,18	74
Head	Spouse		1		100	and the second	Strap said	and he say	A ST COM
In Rest of Br. Caribbean In Rest of Br. Caribbean	In Rest of Br. Caribbean In Great Britain	3,09	8,21 1,37 75	3,64 1,26 56	3,48 1,24 54	16	2,57 11 19	2,31 7 17	26 4 2
In Rest of Br. Caribbean In Great Britain Elsewhere	Elaewhere In Rest of Br. Caribbean In Rest of Br. Caribbean	41 20 5	33	30	29	21	133	3	and all a
Lone father born in Rest o		85	1,22	63	44	19	59	23	36
Lone mother born in Rest o	f British Caribbean	55	84	44	41	3	40	34	6
Born in India							And Address		
Total		12,38	24,34	16,55	15,93	62	7,79	6,28	1,51
Head In India	Spouse In India	3,46	7,63	3,25	3,12	13	4,38	3,91	47
In India In India	In Great Britain Elsewhere	3,48	6,33 2,14	5,89	5,82	67	44 78	63	15
In Great Britain Elsewhere	In India In India	2,55	8,01 93	4,48	4,41	100 11-	53 43	46 34	9
Lone father born in India Lone mother born in India		65 74	1,18 1,12	50 57	33 45	17 12	68 55	10 41	50 14
Born in Pakistan		Alland and a	112	12 14			AZDAGE DAT		and the
Total		1,26	2,71	1,68	1,65	3	1,03	77	26
Neud In Fakistan	Spouse In Pakistan	30	75	26	25	1	49	46	3
In Pakistan In Pakistan	In Great Britain Elsewhere	39 20	73 52	67 37	67 37		6 15	5 11	14
In Great Britain Elsewhere	In Pakistan In Pakistan	18	39	30	30	tion of a	9	8	1
Lone father born in Pakist	an	17	29		6		21		17
		-	1	1	1000	and all	104 11		Sand In
Born in Africa		2.00					2,28	1,01	1,27
Total	Aug. 10	3,09	5, 55	3,27	3,13	14	2,20	1,01	1,21
In Africa In Africa	In Africa In Great Britain	90 64	1,66	65 1,29	83 1,25	24	81	51 8	30
In Africa In Great Britain	El sewhere In Africa	29 21	1,39 58 46	34	33	1	10 24	16	-
Elsewhere	In Africa	9	14	10	9	1	1. THE 4	2	2 5 2
Lone father born in Africa Lone mother born in Africa		84 12	1,15	17 6	11 6	6 -	98 11	21 5	77 6
Born in Cyprus or Malta	1 1 1 1	1144	4	1. 21		No.	and the second	the main	Sumal's Law
Total		8,18	17,19	11,11	10,78	33	6,08	5,50	58
Read In Cyprus or Malta	Spouse In Cyprus or Malta	4,73	10,80	5,92	5,82	10	4,88	4,54	34
In Cyprus or Malta In Cyprus or Malta	In Great Britain Elsewhere	1,49	2.84	2,66	2,60	65	16 28	11 27	7
In Great Britain Elsewhere	In Cyprus or Malta In Cyprus or Malta	63 11	1,18	93 21	91 15	2 6	25.4	22 4	
Lone father born in Cyprus	or Malta	26	32	19	19 23	and and a	13 32	4	
Lone mother born in Cyprus	or Malta	37	59	27	23	4	32	28	4

PRINTED IN ENGLAND FOR HER MAJESTY'S STATIONERY OFFICE BY THE MOUNT PRESS LTD.







#### Crown copyright 1965

Published by Her Majesty's Stationery Office

To be purchased from York House, Kingsway, London w.c.2 423 Oxford Street, London w.1 13A Castle Street, Edinburgh 2 109 St. Mary Street, Cardiff 39 King Street, Manchester 2 50 Fairfax Street, Bristol 1 35 Smallbrook, Ringway, Birmingham 5 80 Chichester Street, Belfast 1 or through any bookseller

S.O. Code No. 70-883