Reports of the Surgical Registrar, Resident Medical Officer, Obstetrical Registrar, Pathologist and Radiographer : 1925 / North London or University College Hospital.

Contributors

University College Hospital (London, England)

Publication/Creation

[London] : [publisher not identified] 1925

Persistent URL

https://wellcomecollection.org/works/fsgrt24g

License and attribution

This work has been identified as being free of known restrictions under copyright law, including all related and neighbouring rights and is being made available under the Creative Commons, Public Domain Mark.

You can copy, modify, distribute and perform the work, even for commercial purposes, without asking permission.



Wellcome Collection 183 Euston Road London NW1 2BE UK T +44 (0)20 7611 8722 E library@wellcomecollection.org https://wellcomecollection.org

NORTH LONDON OR UNIVERSITY COLLEGE HOSPITAL GOWER STREET, LONDON, W.C.

Nor

REPORTS

OF THE


SURGICAL REGISTRAR, RESIDENT MEDICAL OFFICER, OBSTETRICAL REGISTRAR, PATHOLOGIST, RADIOLOGIST,

ANÆSTHETIC REGISTRAR

1925

FOR

Copies of this Report can be obtained of Mr. H. K. LEWIS, 136, GOWER STREET, W.C.1.



NORTH LONDON or UNIVERSITY COLLEGE HOSPITAL GOWER STREET, LONDON, W.C.

REPORTS

OF THE

SURGICAL REGISTRAR, RESIDENT MEDICAL OFFICER, OBSTETRICAL REGISTRAR, PATHOLOGIST, RADIOLOGIST,

ANÆSTHETIC REGISTRAR

AND

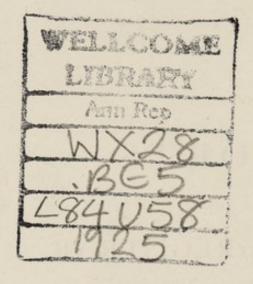
1925


FOR

London :

PRINTED BY JOHN BALE, SONS & DANIELSSON, LTD., 83-91, GREAT TITCHFIELD STREET, OXFORD STREET, W.

1927





REPORT

OF THE

SURGICAL REGISTRAR

FOR

1925

Digitized by the Internet Archive in 2019 with funding from Wellcome Library

-https://archive.org/details/b31713890

PREFACE.

THE Surgical Report consists of a Classified Table of Diseases and Injuries, followed by an Appendix. In this Appendix cases are described individually, and where treated by the Honorary Surgeons are indicated by their respective numbers in the Hospital Register; where treated by the staff of the Surgical Unit, by their numbers in the Surgical Unit Case Records.

JOHN B. HUNTER,

Surgical Registrar.

F. HUDSON,

3rd Assistant, Surgical Unit.

January 29, 1926.

1925.

SURGICAL	CASES	remaining in Hospital, December 31 1924	I, 140
Do.	do.	admitted during 1925	
		its gister) where franced by the last	1,834
SURGICAL	Cases	remaining in Hospital, December 3 1925	1, 120

CLASSIFIED TABLE OF INJURIES AND DISEASES.

And and the second second

The Table shows opposite each Disease or Injury the Total Number of Cases who were Discharged or who Died during 1925. Those who received Treatment in the Casualty and Out-patient Departments are not included.

		Discl	narged	D	ied	Reference	
DISEASES	Total	М.	F.	М.	F.	Appendix	
Diseases of the Pharynx, Naso- Pharynx and Larynx.						Page	
Tonsils and adenoids Peritonsillar abscess Malignant disease	$9\\1\\24$	4 7	5 1 2	 10	 5		
DISEASES OF THE NOSE AND ACCESSORY SINUSES.							
Injections Malignant tumours	2	1 	1	 1			
· EAR.							
Otitis	1			1			
DISEASES OF THE LUNGS AND PLEURÆ, TRACHEA AND MEDIASTINUM.			1.0	1.7.1		Ark	
Pneumothorax Effusion Empyema Injuries Lung abscess. Bronchiectasis Tuberculosis Lung Tumours Mediastinal tumours Pneumonia	1 15 1 1 2 1 4	 1 7 1 2 1	 4 3	1 3 1 1 	···· ··· ··· ··· ··· ··· ··· ··· ··· ·		
DISEASES OF THE SCALP, SKULL AND BRAIN. Hæmatoma Scalp wounds Injuries Traumatic intracranial hæmorrhage Fracture skull Sarcoma skull Cerebral tumours	$3 \\ 2 \\ 10 \\ 3 \\ 7 \\ 1 \\ 16$	3 1 8 6 8	 2 1 1 4		"i … … "i		
DISEASES OF THE NERVES AND NERVE PLEXUSES. Injuries Trigeminal neuralgia Neurofibromata Hysteria	3 5 3 2	3 2 3 	 3 2	••• ••• •••			

	Total	Disch	arged	Di	ied	Reference	
DISEASES		М.	F.	М.	F.	Appendix	
						Page	
GENERAL.							
Gunshot wounds	2	2					
Not yet diagnosed	3		3				
DISEASES OF THE SPINE AND SPINAL CORD.						Shunds	
Injuries	3	3				ane .	
Tuberculosis	8	6	2			1.18-	
Osteomyelitis	1				1	and a	
Tumours of the spine	1		1			36-32	
Inflammations and degenerations	1	1				Radi	
DISEASES OF JOINTS.	-			mail		eniii ilmăi	
Anlulasia	. 7	5	2			Land	
Ankylosis Baker's cyst	1	5 1		1.1		102	
Traumatic synovitis	2	2				Lines 2	
Suppurative arthritis	22	2			1	12.54	
Gonococcal arthritis	1		1			1	
Arthritis in urethral conditions	1	1				I III	
Tuberculosis—	10	Б	E			kequit)	
Hip	10 8	5	5		•••	179	
Knee Tarsus	0	1	130			mais	
Elbow	2	2				Partice -	
Shoulder	1	1				1	
Wrist	1	1				A	
Syphilis	1		1			AD-11TP	
Osteo-arthritis	6	4	2			FEIDIN	
Hysterical	1		1		11	A STREET	
Sprains	2	1	1				
Dislocations Injuries and diseases of semilunar—	4		4	/			
Cartilages	17	14	3			And The Party of t	
Loose bodies	2	1	1				
Pseudo-coxalgia	2	1	1				
DISEASES OF BONES.	1			a come		Taller	
and the second sec			- Bun re	al al a	Canada I	1 3	
Periostitis Osteomyelitis—	2	2			•	intention i	
Acute	12	6	5	1		in man	
Chronic	23	13	10			muttor	
Typhoid osteitis	1	1					
Tuberculosis	2	1	1			Carrier La	
Syphilis	2	$\frac{1}{5}$	1 5				
Osteoma and chondroma	10 2	2	5			A SUBURIE	
Sarcoma	2	1	1			1 million	
Brodie's abscess	2	2					
Divile a mode administration of the		-					

*

DISEASES	Total	Discharged		Died		Reference	
DISERGEO		М.	F.	М.	F.	Appendix	
						. Page	
FRACTURES AND SEPARATED	-					Colorado I	
EPIPHYSES.						at som	
Simple-	10		(A. (191)	a Burni		Easthill .	
Jaw	2	2					
Face	1	1					
Spine	2		1	1			
Clavicle Scapula	3	2 1				Successive.	
Humerus	11	8				Dansel	
Radius	6	2	4			a support	
Ulna	4	2	2			173	
Radius and ulna	2	1	1				
Hand	2	1	1			a Gardenia	
Ribs and sternum	2	1	1 3			Baker's	
Femur Patella	14 4	11 4			• • •		
Tibia	2	1	1				
Fibula	ī	ī			and they		
Tibia and fibula	15	8	7				
Compound-	-						
Jaw	2	2					
Humerus	1	1					
Ulna Hand	1	1				Rino	
Femur.	1	-		1			
Patella	î	1				1197	
Tibia	3	2	1				
Fibula	1	1					
Tibia and fibula	7	6	1				
			Eligites :	1000		C. D. Start	
DEFORMITIES OF THE SPINE AND						and a	
LIMBS.						Peak	
Talipes	4	2	2			1 1 1 1 1	
Club-hand	2	ĩ	1			1	
Cerebral paralytic deformities	4	4					
Infantile paralysis	4	1	3				
Flat-foot	2	2					
Hammer-toe	9	$\frac{4}{2}$	57			-	
Hallux valgus	9	2			· · · ·	Lunin	
Genu valgum	1		1			Energy T	
Scoliosis	1		1			Showed S	
Dupuytren's contracture	2	2				The second second	
Contracted tendon	1	1				Set Out	
Faulty stump	1	1				a damage	
Avulsion of limb	1	1				1	

Constant - Sale - Deguided		Disch	arged	Di	ed	Reference	
DISEASES	Total	М.	F.	M. F.		Appendix	
Astronom on the files, the Printer,						Page	
DISEASES OF THE SKIN AND SUB- CUTANEOUS TISSUES.						Preserve	
Boils and carbuncles	0		E	1			
Cellulitis and abscess	6 35	21	5 12	1	2		
Tuberculous nodules	1	1					
Varicose and chronic ulcer	3	2	1				
Gummatous ulcer	1	1					
Moles	2	1	1				
Sebaceous cyst	2	1	1				
Dermoid cyst Angioma	42	$2 \\ 1$	2		***		
Lipoma	7	2	5				
Rodent ulcer	4	4					
Epithelioma	4	3	1				
Sarcoma	1	1		Le			
Weak and ulcerated scars	2	1	1			1	
Painful scars	2	2				Automa a	
Skin grafts	5	2	3				
Whitlow	2	27					
Wounds and contusions Burns and scalds	9		2				
Needles in tissues	4	1	4				
Impetigo	1	1			112		
Onchogryphosis	i	1					
Endothelioma	i	1					
Callosity	1	1					
DISEASES OF THE MUSCLES, FASCIÆ							
AND TENDONS.			1 18				
			(interal	kholen hi			
Ruptured muscles and tendons	4	4					
Myositis and fibrositis	2	1	1				
Tenosynovitis Tuberculosis of muscle and tendon	22	2					
Tumours of muscles	3	1	2				
Contracted muscles	1	i	-				
Abscess of muscle	4	3	1				
DISEASES OF THE BURSÆ.							
Dentiti	C	,	0			the minutes	
Bursitis	6	4	2				
DISEASES OF THE CARDIO-VASCULAR SYSTEM.	BUS						
Tatustas	9	2		1			
Injuries	3	22					
Varicose veins	20	9	ii				
Aneurysm	2		2				
Gangrene	6	3	2		1		
				-	-		

The sugarger is their a statement		Disch	Discharged		ied	Reference	
DISEASES	Total	M. F.		M. F.		Appendix	
						· Page	
DISEASES OF THE LYMPHATIC SYSTEM.		181 50		MIL		ABRIEL	
Chronic simple lymphadenitis	7	4	3				
Tuberculous lymphadenitis	34 13	14 10	20 3			Cellulis .	
Acute lymphadenitis and lymphangitis Lymphadenoma	2	1	1			Tubaco	
Lymphosarcoma	1	1				Variation of	
Malignant invasion	5	3	1	1		Stoles	
Several and I have						Selaco -	
DISEASES OF THE NECK.						procession,	
Cut throat	2	2				Dicebook	
Congenital Cysts Colloid goitre	5	1 3	4			Renting	
Adenoma	11		10		1	Postar	
Toxic goitre	6		6			Paintal	
Exophthalmic goitre	18 1	4	13 1		1	Ship pa	
Torticollis	3	1	2				
			in the second			a enuis	
DISEASES OF THE JAWS.						Allowing and	
Hypertrophy of the gums	1	1				in the s	
Fibrous epulis	2	1	1			PURCHAR STR	
Diffuse periostitis Alveolar abscess.	1 7		1 3			in the	
Necrosis of jaw	4		4				
Dental cysts and odontomes	5	4	1				
Malignant tumours Impacted wisdom tooth	73	53		•••	2	1	
Inflammatory conditions	2	1	1			Terrery	
Second result for the second second second		ophy		Internal State		Tuberen	
DISEASES OF THE TONGUE.		1.1.1			trm be	ALTINO I	
				10000	inn hi	- south	
Non-malignant neoplasm	2	1	1			-	
Infarct	1	1					
Carcinoma	20	19	1			Flangel	
DISEASES OF THE SALIVARY GLANDS AND FLOOR OF THE MOUTH.		0.586.7	201000	TRANS.	381.28	Dissi	
Inflammation	3	1	2		1	enetal	
Salivary calculi	2	1	1			1 months	
Parotid tumour	3		3			A COMPANY	
Carcinoma of floor of mouth	4	1		3		Gingres	

DIGENCIES	Tatal	Disch	arged	Died		Reference
DISEASES	Total	М.	F.	м.	F.	Appendix
DISEASES OF THE FACE, LIPS, PALATE AND CHEEK.		eskin	ater a	haring		Page
Hare lip Cleft palate Injuries Carcinoma Tuberculosis Inflammation Diseases of lachrymal apparatus. DISEASES OF THE ŒSOPHAGUS.	2 9 1 13 1 1 1	2 5 9 1 1	 4 1 2 1 	 2 		
Foreign bodies Stricture Cardiospasm Carcinoma EYE AND ORBIT.	$\begin{array}{c} 3\\1\\1\\12\end{array}$	2 1 6	1 1 2	 4		
Tumours Loss of vision DISFASES OF THE STOMACH AND DUODENUM.	1 1	1				Berting Presses Subpits Tabura
Gastritis Gastroptosis Hæmatemesis Chronic atonic dilatation Infantile pyloric stenosis Gastric ulcer Perforating gastric ulcer Carcinoma of stomach Duodenal injury. Duodenal ulcer Perforating duodenal ulcer	$ \begin{array}{c} 1\\ 1\\ 1\\ 2\\ 32\\ 2\\ 17\\ 1\\ 28\\ 7\\ \end{array} $	1 1 1 17 1 7 18 6	 1 10 1 1 1 4 	 5 6 1 6 1	··· ··· ··· ··· ··· ··· ··· ···	Dreates Impeta Junget Junget Zoolda Provide Pr
DISEASES OF THE INTESTINES. Congenital deformity Visceroptosis Foreign bodies Fistulæ Bands Adhesions Intussusception Volvulus Constipation Colitis Diverticulitis. Carcinoma Abdominal pain.	$ \begin{array}{c} 1 \\ 1 \\ 2 \\ 4 \\ 2 \\ 3 \\ 2 \\ 1 \\ 15 \\ 1 \\ 7 \\ 15 \\ 34 \\ \end{array} $		$ \begin{array}{c} 1\\ 1\\\\ 2\\\\ 1\\\\ 6\\ 1\\ 3\\ 9\\ 25\\ \end{array} $	 1 1 1 2 	···· ··· ··· ··· ··· ··· ··· ··· ··· ·	Horaca and a sector a

		Discl	harged	D	lied	Reference	
DISEASES	Total	M.	M. F.		F.	Appendix	
DISEASES OF THE INTESTINES.		NT		10000	10.43	Page	
Enteritis Repair of colostomy Functional vomiting	1 1 1	1 1 	 1		··· ···	1 Marth	
HERNIA.	iner (ALTINITIAN (
Inguinal Strangulated inguinal Femoral Strangulated femoral Umbilical Strangulated umbilical Ventral	$ 138 \\ 5 \\ 11 \\ 6 \\ 11 \\ 1 \\ 11 1 $	$ \begin{array}{r} 123 \\ 3 \\ 6 \\ 1 \\ 4 \\ 1 \\ 8 \end{array} $	15 1 5 5 7 2	1 1	···· ··· ···		
DISEASES OF THE APPENDIX.						and a second	
Acute appendicitis	$\begin{array}{c} 150\\ 36 \end{array}$	81 14	$\begin{array}{c} 62\\22\end{array}$	4	3	ained .	
DISEASES OF THE PERITONEUM.							
Septic peritonitis Pneumococcal peritonitis Subphrenic abscess Tuberculous peritonitis Retroperitoneal sarcoma	4 1 2 2 1	1 1 1	 1 1 	 1 	3 		
DISEASES OF THE RECTUM AND ANUS.							
Imperforate anus Piles Anal fissure Ischio rectal abscess Fistula in ano. Proctitis Stricture Prolapse Adenoma Carcinoma of rectum Hypertrophy of anal sphincter Anal pain Rectal hæmorrhage DISEASES OF THE BILIARY APPARATUS AND PANCREAS.	$ \begin{array}{c} 3 \\ 19 \\ 3 \\ 3 \\ 12 \\ 1 \\ 1 \\ 1 \\ 12 \\ 1 \\ 1 \\ 1 \\ 1 \\ 1 \end{array} $	1 11 3 9 3 1 5 1 1	8 3 1 1 1 4 1 	2	··· ··· ··· ··· ··· ··· ··· ···		
Liver injuries Cirrhosis Liver carcinoma Hydatid cyst Cholecystitis Gall-stones Stone in the common duct Carcinoma of bile duct Carcinoma of the pancreas	$ \begin{array}{c} 1 \\ 4 \\ 2 \\ 2 \\ 7 \\ 19 \\ 4 \\ 1 \\ 4 \end{array} $	 3 6 1	 2 1 7 12 4 2	1 1 1	``1 		

DISEASES	Total	Disc	harged	Died		Reference	
DISEASES	Iom	M.	F.	M.	F.	Appendix	
DISEASES OF THE SPLEEN	7	3	4			Page	
DISEASES OF THE URINARY TRACT.				191		Saferia .	
Upper- Oliguria	1		1	1	00000	arrald a	
Bacilluria	1	1				And and a state of the state of	
Hæmaturia Pyuria Movable kidney	1 1 1	 1	1 1			(again)	
Perinephric abscess	4 1	3	1			NA.	
Pyelonephritis Pyelitis	9	2	7				
Pyonephrosis Tumours	10 1	4	6			i beleter	
Tuberculosis	3 17	1 8	2 9			Dine 1	
Renal pain Nephritis	8 1	1 1	7				
Lower- Frequency of micturition	3	3				-	
Retention	2	2				CD466	
Cystitis Tuberculous cystitis	2 1	1	1			Le NY	
Papilloma Carcinoma	1 5	1	1 2	2		14 11/2	
Calculus Foreign bodies	6 1	3	3			and and a	
Hypospadias Injuries	1 1	1 1					
Urethral calculus Stricture	1 11	1 11				13	
Peri-urethral abscess Urethral polypi	5 1	4 1		1	•••	- Incased	
Urethritis	1	1					
DISEASES OF THE MALE GENITAL TRACT.				151			
Tuberculous prostate Senile enlargement of prostate Carcinoma of prostate Ectopic testes	$\begin{array}{c} \vdots \\ 16 \\ 2 \\ 6 \\ 1 \end{array}$	$ \begin{array}{c} $		1 1 			
Epididymo-orchitis Tuberculosis Neoplasms	2 3 3	2 3 3	 		·		

DICEACEC		Discharged		Died		Reference	
DISEASES	Total	M. F.		M. F.		Appendix	
The same in the second second second							
and a second sec						Page	
DISEASES OF THE MALE GENITAL TRACT (continued).							
Hydrocele	13	13	Some N		10.00	Sate Of	
Hæmatocele	1	1				1	
Varicocele	1	1				1.10	
Lipoma of cord	1	1				Carl I	
Phimosis Carcinoma of penis	8	82				bearl - A	
Carcinoma of pents		4		1		rur!	
DISEASES OF THE FEMALE GENITAL TRACT.					i sintes	24	
Pelvic peritonitis	7		7		- sales	Peder	
Ruptured ectopic gestation	i		i			Tous	
Other gynæcological conditions	11		11			Partit	
					1. 1	199.9	
DISEASES OF THE BREAST.						No. I	
Acute abscess	1		1				
Chronic abscess	î		î				
Chronic mastitis	12		12				
Cyst of breast	3		3				
Hard fibro-adenoma	14 .		14				
Soft fibro-adenoma	1		1				
Duct papilloma	2 42		$\frac{2}{42}$				
Carcinoma Sarcoma	1		42				
Jarcona	-						
DISEASES OF THE UMBILICUS.							
Fæcal fistula	1			1			
International Activity of the second se						No.	
Orginatia of new Party of Person Press	100.00	TOP SA	States Pe		0 3123		
and the second							
Development and the second second							
			and the second				
						-	
•	-	-			a sectors		
	2				iners he		
	-		-		PROPERTY.		
		1	1.1.1.1.1.1.1		a alassi		
· · · · · · · · · · · · · · · · · · ·	128				1 (R)		

APPENDIX.

[The letter preceding each number is the initial of the Surgeon in whose Case Book the record of the case may be found, patients of the Surgical Unit being grouped together. Where patients have been treated by members of the honorary staff the registered Hospital numbers are employed, but the serial numbers of the Surgical Unit records are used for those treated by the Director or his assistants. All records are indexed under Name, Disease or Injury, and Number.]

W. = Mr. Gwynne Williams. $M_{.} = Mr. E. K. Martin.$

T. = Mr. Wilfred Trotter.U. = Mr. C. C. Choyce, or Mr.W. = Mr. Gwynne Williams.Julian Taylor, or Mr. F. J. F. Barrington.

DISEASES OF THE PHARYNX, NASOPHARYNX AND LARYNX.

TONSILS AND ADENOIDS.

M. 640, 2656. Enucleated.

U. 3060, 3076, 3186, 3219, 3346, 3464. Enucleated.

U. 3171. Hæmorrhage after tonsillectomy. Out-patients' Department.

PERITONSILLAR ABSCESS.

M. 3061. Septicæmia. Incision.

MALIGNANT DISEASES.

B

T. 125. Post-cricoid carcinoma. Excision. Died. Postmortem 37. Secondary hæmorrhage.

T. 844. Post-cricoid carcinoma. Inoperable.

T. 1275. Post-cricoid carcinoma. Inoperable. Gastrostomy. Readmission. Died. Post-mortem 75. Secondary hæmorrhage. T. 1098. Carcinoma pharynx. Excision. T. 1220. Carcinoma pharynx. Excision.

T. 1451. Post-cricoid carcinoma. Excision. No postmortem.

Excised.

Died.

Post-

T. 1523. Epithelioma of tonsil.

mortem 62. T. 1954. Carcinoma of pharynx. Excision. Died. Postmortem 131.

T. 2252. Pharynx. Excised. T. 2629. Epithelioma of tonsil. Died. Post-Excision. mortem 146. Broncho-pneumonia. T. 2931. Carcinoma of pharynx. Excised. Died. Post-

mortem 178. Secondary hæmorrhage.

MALIGNANT DISEASES—(continued).

T. 3119. Carcinoma of pharynx. Inoperable, Gastrostomy. Died. Post-mortem 182.

T. 3122. Post-cricoid carcinoma. Inoperable.

T. 3247. Carcinoma pharynx. Inoperable. T. 3285. Post-cricoid. Inoperable. T. 4131. Post-cricoid carcinoma. Inoperable. Died. Post-mortem 244. Broncho-pneumonia.

T. 4308. Endothelioma of tonsil. Excision glands. Radium. Primary growth.

T. 4414. Carcinoma pharynx. Inoperable. Tracheotomy.
W. 864. Sarcoma nasopharynx. Radium.
W. 2322. Carcinoma pharynx. Inoperable.
M. 2751. Carcinoma pharynx. Inoperable.
U. 2992. Carcinoma pharynx. Readmitted 3220 and 3243. Tracheotomy.

U. 3169. Carcinoma pharynx. Inoperable.

U. 3318. Carcinoma pharynx. Inoperable. Gastrostomy. U. 3376. and 3383. Sarcoma of tonsil. Radium. U. 3470. Carcinoma pharynx. Inoperable.

DISEASES OF THE NOSE AND ACCESSORY SINUSES. INFECTION.

T. 4285. Suppuration in antrum. Opened.

M. 2688. Suppurating hæmatoma of nasal septum. Opened.

MALIGNANT DISEASE.

T. 3808. Carcinoma ethmoid. Excision. Died. Post-mortem 205. Shock.

DISEASES OF THE EAR.

OTITIS.

T. 2768. Meningitis. Died. Post-mortem 157.

DISEASES OF THE LUNGS, PLEURÆ, TRACHEA AND MEDIASTINA.

PNEUMOTHORAX

U. 3461. Œsophagoscopy. Pneumothorax. Died. Post-mortem 228. Perforation.

EFFUSION.

W. 4446.

EMPYEMA.

T. 2430. Resection. Died. No post-mortem. W. 342. 374. 1097. 1222. 2089. 4240. Resection. W. 624. Resection. Died. Post-mortem 44. Abscess of lung. EMPYEMA—(continued).

M. 502. Resection. Died. No post-mortem.

M. 2674. Resection.

M. 4100. Resection. M. 4157. Sterile interlobar empyema. No operation.

U. 2894, 2914. Resection.

U. 3091. Resection. Died. Post-mortem 85. Peritonitis.

INJURIES.

U. 2982. Accident. Blood-stained sputum.

LUNG ABSCESS.

W. 3757. Also empyema. Drained. Died. Post-mortem 226.

BRONCHIECTASIS.

T. 1600. Also cervical abscess. W. 205. No operation.

TUBERCULOSIS.

U. 3020. Transferred to medical wards.

U. 3189. U. 3506.

TUMOUR OF LUNG.

W. 1427. Carcinoma. Explored. Died. Post-mortem 139.

TUMOUR OF MEDIASTINUM.

U. 3378. Died. Post-mortem 193.

PNEUMONIA.

M. 3601. U. 2941, 3006, 3154.

DISEASES OF THE SCALP, SKULL AND BRAIN.

SCALP WOUNDS.

M. 2689. Sutured.

U. 3439. Also Colles' fracture. Died. Post-mortem 217. Broncho-pneumonia.

HÆMATOMA.

T. 178. Suppurated. Opened. M. 1407. Suppurated. Opened. M. 2980. Suppurated. Opened.

INJURIES, &C.

T. 109, 780, 4387. Traumatic headache. Decompression.

- W. 4268. Concussion.
 W. 2846. Concussion.
 M. 7268. Concussion.
 M. 3001. Concussion.
 U. 3108. Concussion. Decompression.
- U. 3390. Cerebral irritation.

U. 3504. Concussion.

TRAUMATIC INTRACRANIAL HÆMORRHAGE.

T. 4578. Decompression. Died. Post-mortem 253. Hæmorrhage in posterior fossa and frontal region.

W. 397. Fell down lift shaft. Died. No post-mortem. M. 170. Died. Post-mortem 8. Hæmorrhage right frontal and temporal. Also fracture dislocation first and second cervical vertebræ.

FRACTURED SKULL.

T. 3831. Anterior fossa.

W. 275. Anterior fossa.

M. 119. Parietal region. U. 3147. Temporal. U. 3250. Temporal.

U. 3250. Temporal. U. 3263. Old case. Bone graft.

U. 3303. Parietal.

SARCOMA OF SKULL.

T. 3455. Secondary to tibia.

CEREBRAL TUMOURS.

23. Decompression and exploration. Τ.

T. 153. Also venous dilatation of longitudinal sinus. Decompression.

Τ. 463. Auditory fibroma. Removed: Died. Post-mortem 49. Broncho-pneumonia.

T. 1180. ? Subtentorial tumour. No operation.

T. 1271 and 2271. Pituitary tumour. Decompression. Later exploration.

T. 1578. Cerebellar cyst. Cyst opened.

T. 2116. Decompression.

T. 2469. Cerebral tumour, Emergency, Decompression, Died. Post-mortem 145.

T. 2535. Cerebral tumour. Decompression. Died. Postmortem 144.

 T. 3362. Cerebral tumour. Decompression.
 T. 3448. Cerebral tumour. Occipital. Decompression. Later removal.

T. 3687. Cerebral tumour. Decompression.

 T. 4042. Old case. Cerebral cyst opened.
 T. 4178. Cerebral tumour. Decompressed. Died. Post-mortem 238. Frontal glioma.

W. 3003. Cerebral thrombosis. W. 2515. Encephalitis lethargica. Transferred to medical ward.

TUMOURS OF MEMBRANES.

T. 586 and 2871. Decompression.

GENERAL.

U. 3055. G. S. W. No treatment. U. 3502. Foreign body removed from femur.

U. 3444, 3467, 3493. Not yet diagnosed.

DISEASES OF THE NERVES AND NERVE PLEXUSES.

INJURIES.

W. 935. Old dislocation. Deltoid paralysis. Abduction splint. 4523. Old fracture humerus. Muscular spiral palsy. Nerve sutured.

U. 2926. Partial division at wrist. No operation.

TRIGEMINAL NEURALGIA.

T. 493, 2477. Division of root.

M. 2493. No operation.
M. 3459. Injection third division with alcohol.
U. 3172. Injection of ganglion with alcohol.

NEUROFIBROMAS.

		Multiple. Local excisions.	
		Amputation index finger.	Excision
U.	3486.		

HYSTERIA.

W. 4600. U. 3064.

DISEASES OF THE SPINE AND SPINAL CORD.

INJURIES.

T. 3216. Dislocation fourth cervical vertebra. Manipulation. Plaster.

T. 3439. Fracture second dorsal vertebra. Plaster.

T. 4527. Fracture first lumbar vertebra. Compression paraplegia.

TUBERCULOSIS.

			Early paraplegia. Plaster.
W.	722.	Lumbar.	Right psoas abscess. Incision.
W.	948.	Lumbar.	Albee operation. Plaster.
W.	1341.	Lumbar.	Abscess aspirated.
W.	2328.	Dorsal.	Albee operation. Plaster.
W.	2436.	Lumbar.	Plaster.
W.	3200.	Lumbar.	Gluteal abscess aspirated.
W.	4558.	Dorsal.	Sanocrysin. Plaster.
U.	2427.	Cervical.	Retropharvngeal abscess opened.

OSTEOMYELITIS.

T. 3474. Dorsal. Paraplegia. Explored. Died. Post-mortem 233. Meningitis.

TUMOURS OF VERTEBRÆ.

T. 2326. Sarcoma of lumbar vertebræ. Inoperable.

INFLAMMATIONS AND DEGENERATIONS.

T. 2248. Paraplegia. Explored. Thought to be a tumour. Later tenotomies.

DISEASES OF JOINTS.

ANKYLOSIS.

W.	1024.	Knee. Osteotomy. Plaster.
W.	2585.	Shoulder. Fibrous. Manipulation.
W.	3560.	
Μ.	1645.	Knee. Fibrous. Extension.
U.	2937.	Ankle. Fibrous. Manipulation.
U.	3187.	Hip. Extension.
U.	3491.	Ankle. Manipulation. Plaster.

BAKER'S CYST.

U. 3667. Excised.

SYNOVITIS.

T. 1730. Splint. W. 3001. Knee.

SUPPURATIVE ARTHRITIS.

T. 3087. Hip. Opened. Died. Post-mortem 170. Sepsis. M. 544. Knee. Opened. Later amputation; and 2382. Reamputation. U. 3516. Knee. Opened.

GONOCOCCAL ARTHRITIS.

U. 3336. Tarsal. Rest.

ARTHRITIS IN URETHRAL CONDITIONS.

T. 1689. Knee. Opened. Also epididymitis.

TUBERCULOSIS.

Hit.

W. 622 and 3852. Plaster. W. 1637 and 3437 and 4224. Plaster. M. 2234. U. 2903 and 2981 and 3081. Plaster. U. 2960. Surgical boot. U. 2967 and 3192 and 3334. Plaster and aspiration of abscess. U. 3136. Double Thomas splint. U. 3137 and 3276 and 3323. Plaster. U. 3329. Extension. Tenotomy. Plaster. U. 3362 and 3505. Plaster. U. 3451. Extension. Plaster. Knee. W. 473. Old excision. Callip
M. 3614. Excision.
M. 3317 and 4247. Plaster. Old excision. Calliper. U. 2965. Plaster. U. 3048. Extension. Calliper.

- U. 3168. Plaster. U. 3208. Aspiration. Calliper. U. 3420. Extension. Amputation at hip.

TUBERCULOSIS-(continued).

Tarsus.

M. 3301. Plaster.

Elbow.

M. 1061. Plaster.

U. 3469. Plaster.

Shoulder.

W. 1212 and 2550. Pathological dislocation. Abduction splint. Sanocrysin.

Wrist.

U. 3104. Splint.

SYPHILIS.

T. 4251. Synovitis with gumma of the skin. Antisyphilitic treatment.

OSTEO-ARTHRITIS.

W. 2388. Both hips. Extension. W. 3366. Hip. Whitman's operation. Plaster. W. 4375. Hip. Manipulation. Elbow. Explored. M. 1416. M. 4520. Knee and hip. Rest. M. 4230. Knee. Manipulation.

HYSTERICAL.

M. 3773. Limping. Nil found.

SPRAINS.

M. 543. Knee. Rest. U. 3419. Hip. Rest.

DISLOCATIONS.

W. 1150. Recurrent dislocation of right patella. Tubercle of tibia transplanted down tibia.

M. 3564. Traumatic. Elbow. Reduced. U. 2922. Pathological. Shoulder following birth injury. Manipulation

U. 3442. Congenital. Manipulation. Plaster.

INJURIES AND DISEASES SEMILUNAR CARTILAGE.

T. 157. 2589. Excision.

W. 459. Excision.

W. 851. Explored. Nil found.

W. 3610. 4391. External semilunar excised.
M. 1585. Explored.
M. 2499. No operation.
M. 3223. Explored. Also melanoma foot excised.
M. 2472. Excision

M. 3473. Excision.

M. 3949. Explored.

U. 3050. 3191. 3296. 3310. 3503. Excision. U. 3358. Cyst of external semilunar cartilage. Excision.

LOOSE BODIES IN JOINT.

W. 3853. Knee. Removed. M. 3870. Knee. Removed.

PSEUDOCOXALGIA.

W. 3025. Plaster. U. 3261 and 3428. Plaster.

DISEASES OF BONES.

PERIOSTITIS.

- U. 3008. Os calcis. Spur removed. U. 3425. Tibia. Ulcer treated.

ACUTE OSTEOMYELITIS.

T. 263. Mandible. Opened.
W. 141. Scaphoid foot. Portion removed.
W. 4456. Tibia. Opened.
M. 142. Clavicle. Opened.
M. 1285. Great trochanter. Opened.
M. 2018 Right ilium. Opened. Also congenital dislocation
left hip. Keduced. Later empyema, rib resection.

- M. 2165. Mandible. Opened. M. 2834. Os calcis. Opened.

- M. 2964. Tibia. Opened. M. 4591. Tibia. Opened. U. 2987. Tibia. Opened.
- U. 3495. Costochondral junction. Pneumococcal. Infant, 3 months. Died. No post-mortem.

CHRONIC OSTEOMYELITIS.

- T. 309. Mandible. Cavity opened.
- T. 1221. Spine Sequestrum removed from first lumbar.

- W. 1221. Spine Sequestrum removed from first fumbar.
 W. 1221. Femur. Sequestrum removed.
 W. 1320. Tibia. Sinuses and cavity opened.
 W. 2289. Ilium. Sinuses opened.
 W. 2959. Scapula. Sinus opened.
 W. 1997. Occipital. Abscess opened.
 M. 282. Lesser trochanter. No operation; and 1867. Plaster.
 M. 658. Fibula. Portion removed.
- M. 773. Fourth metatarsal. Scraped.
- M. 1138. Tibia. No operation.
- M. 1993. Ulna. Sequestrum removed.
- M. 2789. Tibia, eight months history. Opened.

M. 3600. Femur. Sequestrum removed. M. 4593. Rib following. Femur. Open U. 2899. Humerus following radium in Rib following. Femur. Opened. Humerus following radium insertion. Head and upper third resected.

U. 2923. Phalanges thumb following whitlow. Removed. U. 2997. Os calcis. Sequestrum removed. Later abscess tibia. Opened.

U. 3072. Tibia. Sequestra removed. U. 3077. Tibia. Sequestrum removed.

CHRONIC OSTEOMYELITIS-(continued).

U. 3352. Terminal phalanx thumb, following whitlow. Removed.

U. 3389. Ulna. Old G.S.W. Opened, shrapnel removed. U. 3512. Femur. No operation.

TYPHOID OSTEITIS.

W. 1026. Abscess tibia. Opened.

TUBERCULOSIS.

U. 3042. Radius. Opened.

U. 2016. Femur. Scraped and closed.

SYPHILIS.

M. 2399. Tibia, also thigh. Antisyphilitic treatment. M. 4188. Tibia. Secondarily infected. Opened.

OSTEOMA AND CHONDROMA.

W. 973. Extosis tibia. Removed. W. 974. Multiple. Two removed from scapula. Brother of previous case.

W. 1189. Extosis humerus. Removed.

M. 277. Subungual extosis. Removed.
M. 4660. Chondroma finger. Removed.
U. 2969. 2991. 3211. 3322. Subungual extosis. Removed.
U. 3371. Bilateral extosis tibia. Removed.

SARCOMA.

W. 2614. Recurrent in amputation stump. Reamputation. M. 3684. Tibia. Amputation through thigh.

SECONDARY MALIGNANT DISEASE.

W. 1818. Subtrochanteric deposit in femur with fracture. Primary in breast 4¹/₂ years previously.

U. '3028. Mass in sternum. Primary hypernephroma.

BRODIE'S ABSCESS.

T. 3048. Femur. Opened .

U. 3162. Os calcis. No operation.

FRACTURES AND SEPARATED EPIPHYSES.

I. NOT COMPOUND.

Jaw.

M. 2354. Upper jaw. No operation. U. 3331. Lower jaw. Bandage.

Face.

M. 2330. Nasal bone.

Spine.

M. 3965. Coccyx. Removed. U. 3328. 'Lumbar, spine and pelvis. Death. No post mortem. NOT COMPOUND-(continued).

Clavile.

T. 4545. Strapped. W. 318 and 1628. Also ribs 345. Also injury kidney. Plaster. Later arm abducted.

M. 4342. Malunion. Excess callus removed.

Scapula.

M. 4115. Also three ribs.

Humerus.

T. 1716. Splint.

Comminution of head. T. 3103. Abduction splint and massage.

W. 1574. Lower end T-shaped. Plaster.
W. 3503. Lower end. Reduction. Collar and cuff.
W. 3418. Old fractured elbow. Plaster.
W. 4158. Anatomical neck. Also dislocation. Ope Anatomical neck. Also dislocation. Open operation. Reduction and fragments screwed.

M. 699. Separation lower epiphysis. Reduction. Collar and cuff.

M. 2078. Surgical neck. Massage.

U. 3101. U. 3377. Separation of capitellum. Fragment removed.

Lower end. Reduction.

U. 3511. Surgical neck. Massage.

Radius.

T. 3332. Old injury. Head of radius had been removed. Upper end of shaft rounded off.

T. 4528. Both radii, ribs, and lower end of humerus. shaped. Humerus plated. Plaster to other fractures. T-

W. 1241. Plated.

W. 1372. Old fracture lower end. Reduction by open operation.

M. 3740. Colles. Reduced.

M. 4060. Bilateral. Colles.

Ulna.

Olecranon. Wired. Olecranon. Wired. U. 3024.

U. 3061.

U. 3095. Plated. Also dislocation head of radius.

U. 3153. Old olecranon. Wired. Sinuses. Wire removed.

Radius and Ulna.

W. 2187. Old case. Refractured and reduced.

Reduced. Plaster. U. 3151.

Hand.

M. 3079. Malunion of phalanx. Replaced by open operation. U. 3438. Scaphoid. Removed.

Ribs and Sternum.

U. 2982. 3381. Ribs strapped.

Femur.

Τ. 575. Fracture through old ankylosis of knee. Back splint.

T. 064. Shaft. Extension and calliper.

NOT COMPOUND-(continued).

Femur-(continued).

Τ.	835.	Shaft. Plate	ed. Osteomyeliti	s. Plate removed.
Μ.	1440.	Shaft. Exte	ension and plast	er.
M.	2514.	Shaft. Exte	ension and plaster	r.
M.	3305.	Extracapsula	ar. Extension at	nd calliper.

Impacted. Neck of femur. Calliper. M. 4130.

Extension and plaster. U. 2883. Shaft.

Extension and calliper. U. 2966. Shaft.

Extracapsular. Plaster. And 3392. Calliper. U. 3075.

Extension and calliper. Also tabes. Shaft. U. 3326.

U. 3401. Shaft. Wired.

U. 3466. Shaft. Plated.

Also internal and external malleoli. U. 3173. Plated. Shaft.

Patella.

W. 4283. Also old poliomyelitis. Massage and calliper.

M. 1964. Bilateral. Right Wired.

Wired. U. 3023.

U. 3084. Wired.

Tibia.

M. 78 and 346. Delbet. Plaster sore. Back splint.

U. 3347. Ununited. Bone graft. Later suppurated and graft removed.

Fibula.

W. 4610. Delbet.

Tibia and Fibula.

T. 1316. Pin extension and plaster.

T. 2103. Involving knee joint. Pin extension and plaster.

T. 2796. Delbet.

T. 3088. Pin extension and Delbet.

W. 2015. Old Pott's. Fibula plated. Tibia screwed. W. 3544. Upper third. Delbet with Thomas splint.

W. 3544.

W. 3922. Screwed. Delbet.

Pott's. Delbet.

M. 132. M. 346. Ununited tibia plated. Later plate removed. Plaster.

M. 2030. Delbet.

M. 3071. Delbet.

M. 4088. Also dislocation of astragalus. Screwed.

M. 4506. Extension and plaster.

- and 3437. Pott's. Fibula plated. Later removed. U. 2938 Plated. U. 3199.
- 2. COMPOUND.

Jaw.

Mandible. T. 2733. T. 4150. Maxilla.

Humerus.

T. 3308. Involving elbow. Joint plated.

COMPOUND-(continued).

Ulna.

W. 1112. Screwed.

Hand.

Wound excised. U. 3053. First metacarpal.

Femur.

Crushing accident. Amputation. Death. No post-U. 3431. mortem.

Patella.

T. 3366. Sutured.

Tibia.

Old ununited fracture. Sequestra removed. W. 233.

W. 1936. Old case. Sequestra removed.

U. 3364. Wound excised. Pin extension. Non-union. Fibula.

U. 3501. Wound excised. Secondary suture.

Tibia and Fibula.

T. 4517. Pin extension. Delbet.

W. 418. Old case. Foot drop. Walking iron. W. 746 and 1527. Upper end. Wound excised. Secondary suture. Screw extension. Plaster.

W. 1834. Wound dressed. Later plaster.

W. 4246. Old case. Delbet.

W. 4294. Excision of wound. Pin extension. Delbet. M. 1307. Excision of wound. Pin extension. Later plated.

DEFORMITIES OF THE SPINE AND LIMBS.

TALIPES. (EQUINOVARUS.)

M. 2414. 3050. 4653. Tenotomy and plaster. M. 4175. Plaster.

M. 4175.

CLUB HAND.

M. 4274. Webbed fingers. Plastic.

U. 3343. Webbed fingers. Plastic.

CEREBRAL PARAPLEGIC DEFORMITIES.

T. 3646. Monoplegia left arm with athetosis. Posterior root division.

W. 1808. Hemiplegia. Tenotomy of tendo Achillis. Nervesto calf muscles injected with alcohol.

W. 3303. Hemiplegia. Arthrodesis of right wrist. To Cheyne.

U. 3420. Stoffel's operation.

DEFORMITIES DUE TO INFANTILE PARALYSIS.

W. 1920. Left and right legs. Tenotomy of tendo Achillis. Transplantation of flexor longus hallucis.

W. 3187. Both legs. Plaster. W. 3679. Right leg. Transplantation of peroneus longus. Plaster.

W. 3283. Old case. Left leg. Splints.

FLAT FOOT.

U. 2001. Sole plate.

U. 3311. Tenotomy of peronei. Plaster.

HAMMER TOE.

T. 1405. Excision of interphalangeal joint.

M. 1498. Excision of interphalangeal joint.

U. 2931. 2993. 3057. 3232. 3233. 3234. 3344. Joints excised.

HALLUX VALGUS.

T. 3275. Bursa and exostosis removed.

W. 199. 1960. Bursa and exostosis removed.
M. 1334. 3321. 4656. Bursa and exostosis removed.
M. 380. Suppurating bursa. No operation.
U. 3022. and 3190. Bursa and exostosis removed. Cuneiform osteotomy on left side.
U. 3268. Pain. Special boot.

HALLUX FLEXUS.

U. 2012. Metatarsophalangeal joint excised.

GENU VALGUM.

M. 663. Bilateral. Osteotomy.

SCOLIOSIS.

W. 2037. Plaster.

DUPUYTREN'S CONTRACTURE.

T. 2004. Excision.

U. 2958. Excision.

CONTRACTED TENDON.

M. 1031. Little finger. No operation.

FAULTY AMPUTATION STUMPS.

W. 2288. Left index finger. No operation.

AVULSION OF LIMB.

W. 1085. Right arm. Amputation.

DISEASES OF THE SKIN AND SUBCUTANEOUS TISSUES.

BOILS AND CARBUNCLES.

W. 702. W. 3876.	Excision.	Second	ary suture.			
M. 3025.	Excision.	Died.	Post-mortem	220.	Acute	endo-
M. 4365.						
U. 3292.						

- T. 185. Face. Incision. T. 3098. Foot. No operation.
- T. 3833. Stitch abscess. Opened.
- T. 4559. Popliteal abscess. Opened. W. 2516. Forearm. Opened.

W. 2826. Abdominal wall. Incised. W. 2836. Face. Cavernous sinus thrombosis. Died. No post-mortem.

- W. 2861. Face. Opened.
- W. 3868. Leg. Incised.

- W. 3808. Leg. Incised. W. 3877. Leg. Incised. W. 4253. Leg. Incised. M. 108. Axilla. Incised. M. 709. Axilla. Incised. M. 1312. Neck. Incised. M. 1388. Ankle. Incised.

- M. 1596. Cheek. Incised.

M. 1624. Face. Incised. Cavernous sinus thrombosis. Died. Post-mortem 89.

- M. 2014. Abdominal wall. Incised. M. 2021. Palm. Incised. M. 2361. Leg. Incised. M. 2663. Neck. Incised. M. 2000. Face. Incised.

- M. 2005. Face. Incised. M. 3287. Left arm. Incised. M. 3431. Neck. Incised. M. 3533. Foot. Incised. U. 2005. Forearm. Incised. U. 2010. Forearm. Incised. U. 3056. Popliteal abscess. Incised.

- U. 3079. Leg. Incised. U. 3142. Palm. Incised. U. 3254. Hand. Incised. U. 3421. Hand. Incised. U. 3433. Face. Incised.
- U. 3502. Sole. Incised.
- U. 3513. Foot. Incised.

TUBERCULOUS SUBCUTANEOUS NODULES.

U. 3167. Incised.

VARICOSE ULCERS AND CHRONIC ULCERS.

- U. 3065. Varicose ulcer.
- U. 3283. Chronic ulcer.
- U. 3294. Varicose ulcer. Excision and suture.

GUMMATOUS ULCERS.

U. 3145. Elbow. Antisyphilitic treatment.

MOLES.

W. 545. Excised. Graft. M. 217. Excised. Graft.

SEBACEOUS CYST. T. 3653. Excised. U. 3515. Excised. DERMOID CYSTS. M. 4043. Implantation cyst. Excised. U. 3023. 3297. 3446. Excised. ANGIOMAS. U. 3035. 3089. Excised. LIPOMAS. T. 2379. Excised. M. 1149. 1533. 2827. Excised. U. 3098. 3218. 3473. Excised. RODENT ULCERS. T. 1195 and 2721. Rodent of face. Excised. Plastic.
W. 2686. Old case. Tube graft.
W. 4148. Scalp. Diathermy.
M. 1849. Forehead. Excised. EPITHELIOMAS. W. 2323. Diathermy. M. 2502. Face. Also multiple ulcers. M. 3673. Pinna. Excised. Hand. Excised. U. 3418. SARCOMA. M. 3166. Foot. Local excision. Removal of glands of groin. SCARS. WEAK AND ULCERATED. U. 3070. Following R.I.H. Healed. U. 3073. After ingrowing toenail. Plastic. PAINFUL SCARS. U. 3244. Finger. Amputation. U. 3332. Following amputation of finger. Reamputation. SKIN GRAFT. T. 883. Injury. Face. M 280. Following burnt hand. W. 826. Avulsion of heel. U. 3237. Following breast operation. U. 3251. Injury. Leg. WHITLOWS. M. 4080. Thecal. Opened. Thecal. Amputation. U. 3227.

WOUNDS AND CONTUSIONS.

W.	026.	Tattooed scar. Excised.
		Cut hand. Sutured.
		1787. Contusions.
W.	4317.	Cut arm. Sutured.

WOUNDS AND CONTUSIONS—(continued).

- U. 3060. Contusion.
- U. 3109. Cut scalp. U. 3193. Contusion. U. 3284. Cut forearm.

BURNS AND SCALDS.

M. 3181. 4128. 4367. U. 3319.

NEEDLES IN TISSUES.

U. 3159. Hand. Removed.

IMPETIGO.

U. 3430.

ONYCHOGRYPHOSIS.

U. 3001.

ENDOTHELIOMA.

U. 2946. Lobulated tumour in thigh. Excised.

CALLOSITY.

W. 212. Excised.

DISEASES OF THE MUSCLES, FASCIÆ AND TENDONS.

RUPTURE AND DIVISION.

W. 1786. Extensor tendons wrist. Sutured.

W. 1832. Tibialis anticus. Sutured.

W. 2306. Extensor tendons thumb. Sutured.

M. 134. Quadriceps tendon. Rest.

MYOSITIS AND FIBROSITIS.

W. 3085. Rest. W. 3680. Exploratory incision thigh.

TENO-SYNOVITIS.

T. 2415. Flexors hand. Incised. U. 3087. Extensor tendons forearm. Suppurative. Incised.

TUBERCULOSIS.

U. 2006. Forearm. Incised. Primary suture.

U. 2010. Peroneal tendons. Incised. Primary suture.

TUMOURS.

M. 1138. Sarcoma of triceps. Removed. Later gland operation.

M. 3602. Myxoma thigh. Removed.

U. 2909. Recurrent endothelioma. Thigh. Excised. X-ray.

CONTRACTED MUSCLES.

U. 3455. Dystrophy. Transferred to medical side.

ABSCESS OF MUSCLE.

Τ.	1008.	Gluteal. Incised.
	362.	Quadriceps. Incised.
W.	2817.	Gluteal. Incised.
		Thigh. Incised.

DISEASES OF THE BURSÆ.

T. 3752. Gonococcal. Bursitis. No operation. M. 381. Semimembranosus. Excised. M. 1251. Acute prepatellar bursitis. Incised. U. 3202. 3405. Semimembranosus. Excised. U. 3275. Acute prepatellar bursitis. Incised.

DISEASES OF THE CARDIO-VASCULAR SYSTEM

ARTERIES, INJURJES.

Τ.	2732.	Division	of radial.	Ligature.	
W.	2206.	Divided	brachial.	Ligature.	
W.	3908.	Rupture	ileo-colic.	Died. Post-morten	1 204

THROMBOSIS.

W. 2476. Brachial. U. 3043. Saphenus varix.

VARICOSE VEINS.

T. 3705.	Excision. With ulceration. 1 2604. 4146. Excis			
	307. 1863. 2512.		4562.	Excised.
	3011. 3200. 3222. No operation.	3384. 3387	. 3464.	Excised.

ANEURYSM.

T. 2463. Ruptured aneurysm forearm. Vessel ligatured. W. 3037. Occipital. Ligature and excision.

GANGRENE.

 W. 713. Senile. Amputation.
 W. 854. Arterio-sclerotic. Arterio-venous anastomosis. Later local amputation. Later amputation thigh.

W. 3788. Diabetic. Amputation.
M. 111. Diabetic. Refused operation.
M. 4320. Diabetic gangrene. Syme's amputation. Later amputation through thigh.

U. 3443. Thrombotic. Amputation thigh. Died. No postmortem.

DISEASES OF THE LYMPHATIC SYSTEM.

CHRONIC SIMPLE LYMPHADENITIS.

Τ.	2885.	Neck.	No operation.
W.	4035.	Neck.	Glands excised.
Μ.	955.	Neck.	Enucleation of tonsils
Μ.	1380.	Neck.	No operation.
Μ.	1618.	Axilla.	Biopsy.
Μ.	1047.	Neck.	Biopsy.
U.	3085.	Neck.	No operation.

TUBERCULOUS LYMPHADENITIS AND LYMPHANGITIS.

T. 742 and 3601. Lymphangitis of face. No operation. T. 2627. Neck. Excision of glands.

- T. 2859. Abdominal. Appendicectomy.

- T. 2050. Abdommar. Appendicectomy.
 T. 2053. Abscess neck. Opened.
 T. 3046. Generalized. No operation.
 W. 460. Neck. No operation.
 W. 1151. Neck. Excision of glands.
 W. 2611. Abscess neck. Aspiration and sanocrysin.
- W. 3047. Abscess neck. Opened.
- M. 187. 1084. 1140. 1417. 1497. 3789. 3110 and 3987. Neck. Glands excised.
- Neck. Glands excised.
 M. 475. Parotid region. Ulcer scraped. Gland removed.
 M. 568. Inguinal. Glands removed.
 M. 4176. Sinus neck. Scraped.
 U. 2020. 2070. 2080. 3006. 3143. 3160. 3247. 3248. 3341.
 3447. 3480. Neck. Glands excised.
 U. 2053. Axilla. Glands excised.
 U. 3121. Abscess neck. Burst. No operation.
 U. 3217. Neck. No operation.
 U. 3383. Abscess neck. Opened.

Excised. ation.

ACUTE LYMPHADENITIS AND LYMPHANGITIS.

Τ.	1346.	Lymphangitis forearm.
W.	1121.	Abscess groin. Opened.
W.	4597.	Axillary abscess. Opened.
Μ.	610.	Abscess neck. Opened.
		Abscess groin. Opened.
		Abscess neck. Opened.
Μ.	3775.	Abscess neck. Opened.
		Abscess axilla. Opened.
		Lymphangitis forearm.
U.	2801.	Suppurating cervical gland.
U.	2802.	Lymphangitis groin. No oper
U.	3178.	Abscess groin. Opened.
U.	3200.	Abscess neck. Opened.

LYMPHADENOMA.

M. 262. Biopsy. U. 3203. Biopsy.

LYMPHO-SARCOMA.

T. 145 and 2066 and 4034 and 4510. Radium.

MALIGNANT INVASION.

T. 2482. Neck. Excision. Died. Post-mortem 141.
W. 2303. Axilla. Excision.
W. 3428. Neck. Excised.
M. 21. Lumbar glands. Laparotomy.
U. 3278. Neck. Biopsy. Radium.

DISEASES OF THE ORGANS OF THE NECK.

CUT THROAT.

M. 1631. Sutured. M. 3021. Sutured.

CONGENITAL CYSTS.

W. 4111, 4525. Thyroglossal cyst. Removed.
M. 1491. Thyroglossal sinus. Excised.
U. 3210. Dermoid neck. Excised.
U. 2948. Branchial cyst. Removed.

· COLLOID GOITRE.

- T. 2853. Hemithyroidectomy.
 T. 3957. Intrathoracic. Partial thyroidectomy.
 W. 46. Hemithyroidectomy.

U. 3474. Hemithyroidectomy.

ADENOMA OF THYROID.

- T. 555. Partial thyroidectomy.
 T. 2888, 3700, 3706. Enucleation.
 W. 1600. Enucleation.
 W. 2264. Enucleation.
- W. 3264. Enucleation.
- M. 281. Hemithyroidectomy. M. 1490. Toxic symptoms. Lugol's iodine. M. 2621. Hemithyroidectomy.

- M. 3931. Enucleation. U. 3411. Intrathoracic. Enucleated.

TOXIC GOITRE.

T. 914. Partial thyroidectomy. Died. Post-mortem 81. Dilated and hypertrophied heart.

T. 2375, 2886. Partial thyroidectomy. M. 843, 2800. Partial thyroidectomy.

M. 1148. No operation.

EXOPHTHALMIC GOITRE.

T. 88. Transferred to infirmary with mania. T. 115, 766, 1262, 2431, 2587. 2856, 3226, 3573, 3742. Partial thyroidectomy.

T. 1047. No operation.
M. 660. Superior thyroid arteries tied.
M. 862. Superior thyroid arteries tied.
M. 1477. No operation.
M. 2560. Hemithyroidectomy.

U. 3027, 3452. Partial thyroidectomy.

U. 3327. Partial thyroidectomy. Died. No post-mortem.

ACTINOMYCOSIS.

T. 4410. Incisions. Potassium iodide.

TORTICOLLIS.

2

	3007.			sternomastoid	
	3581.			sternomastoid	
U.	3454.	Portion	of	sternomastoid	removed.

DISEASES OF THE JAW.

HYPERTROPHY OF GUMS.

W. 3438 and 3730. Removed by diathermy.

FIBROUS EPULIS.

U. 3021, 3161. Removed.

DIFFUSE PERIOSTITIS.

U. 2027. Incision and drainage.

ALVEOLAR ABSCESS.

T. 1314, 3189. Drained. M. 2619, 3668. Drained.

U. 3165 and 3359, 3185. Drained.

U. 3277. No operation.

NECROSIS.

Τ.	1012.	Old case. Plastic.
	4497.	Opened and drained.
	4290.	Sequestrectomy.
	4650.	Drained.

DENTAL CYSTS AND ODONTOMES.

W. 132, 2119. Removed.
W. 2120. Dentigerous cyst. Excised.
U. 3206. Old case. Dental cyst. Discharging sinus. Opened.

U. 3465. Dentigerous cyst. Opened and scraped.

MALIGNANT TUMOURS.

T. 1167. Carcinoma upper jaw. Excised. Died. Post-mortem 67:

W. 1581. Carcinoma of gum involving upper jaw. Diathermy. W. 1612 and 3199 and 4521. Carcinoma of upper jaw. Excision with glands. Later radium.

W. 3202 and 4172. Carcinoma of upper jaw. Excision. Later recurrence removed with diathermy.

M. 057. Carcinoma of gum involving lower jaw. Removed with glands.

M. 2863. Carcinoma of lower gum involving jaw. Removed. U. 3349. Carcinoma of hard palate. Removed. Died. Postmortem 165.

- T. 2056. Removed.
- T. 2956. No operation.
- U. 3280. Removed.

INFLAMMATORY CONDITIONS.

U. 3082. Mass over ramus. Excised. Actinomycosis. U. 3100. Inflammatory mass excised. No evidence of actinomycosis.

DISEASES OF THE TONGUE.

NON-MALIGNANT NEOPLASMS.

M. 777. Papilloma. Excised.

U. 2940. Salivary tumour projecting from anterior aspect. Removed.

INFARCT OF TONGUE.

M. 3674. Excised.

CARCINOMA.

- 324. Excised. Recurred in glands. Glands excised T.
- T. 1766. Excised.
- T. 2704. Inoperable.
- T. 3273. Recurrence. ? Secondaries in liver.
- T. 3296. Inoperable. T. 3565. Local recurrence. Removed.
- T. 4336. Recurrence in glands. Removed.

W. 30 and 1058. Inoperable. Alcohol injection for pain. Later 5th nerve divided.

W. 458. Diathermy. Glands excised. W. 2368. Local recurrence. Diathermy.

- W. 2550 and 3302. Recurrence. Radium.
- W. 3541. Inoperable. Radium. W. 4499. Diathermy. Glands inoperable.
- M. 2243. Refused operation.
- U. 3080. Diathermy. Glands removed. Recurred. U. 3257. Inoperable. U. 3335. Excision. Glands removed.

- U. 3339. Local excision.
- U. 3450. Excision and glands. Recurred. U. 3478. Excision and glands. Recurred.

DISEASES OF THE SALIVARY GLANDS AND FLOOR OF MOUTH.

INFLAMMATION OF THE SALIVARY GLANDS.

T. 3122. Submaxillary abscess. Opened.

U. 3182. Enlargement of deep portion of submaxillary. Excised.

SALIVARY CALCULI.

U.	3200.	Parotid abscess.	Opened.	
Τ.	2057.	Submaxillary.	Removed.	11110222 157

M. 656. Submaxillary. Spontaneous discharge. .

PAROTID TUMOUR.

- T. 3230. Excised.
- Recurrence. Nodules excised.
- U. 3144. U. 3457. Excised.

CARCINOMA OF FLOOR OF MOUTH.

T. 1469. Excision. Died. No post-mortem. T. 3286. Excision. Died. Post-mortem 208. Bronchopneumonia. M. 1066. Excision with glands. U. 3111. Glands excised. Died. Post-mortem 90. Cerebral thrombosis.

DISEASES OF THE FACE, LIPS, PALATE AND CHEEKS.

HARE-LIP.

W. 1856. Old case. Incisor tooth turned into nasal cavity. Extraction.

M. 646. Plastic.

CLEFT PALATE.

- W. 1658. No operation.
- W. 4225. Repair. W. 3722. Teeth en M. 1322. Repair. Teeth extracted. M. 1965. Repair. M. 2058. Repair. M. 3820. Repair. U. 2085 and 3083. Teeth extracted and repair. -U. 3071. Repair. U. 3954. Repair.

INJURIES.

T. 2870. Cheek.

CARCINOMA.

T. 54. Cheek. Excised with glands.
 T. 401. Old case. Lip. Recurrence glands. Excised. Died.

Post-mortem 41. Broncho-pneumonia.

T. 1183. Orbital margin. Excised with eye. Recurrence.

T. 1481. Inoperable. Recurrence. Lip.

T. 3989. Cheek. Excised with glands.
T. 4021. Cheek. Excised.
T. 4434. Lip. Excised.
W. 29. Palate. Recurrence in glands. 20. Palate. Recurrence in glands. Inoperable, Collosol copper.

W. 45 and 2615. Local recurrence cheek. Diathermy. Later removal of sequestrum.

CARCINOMA—(continued).

M. 175. Soft palate. Inoperable. U. 2947. Lip. Glands excised. Died. Post-mortem 25. Mesenteric thrombosis.

U. 2996. Cheek. Local recurrence. Excision. U. 3265. Lip. Local excision.

TUBERCULOSIS.

U. 3078. Upper lip. Diathermy.

INFLAMMATION.

M. 2220. Sinus orbital margin. Excised.

CARCINOMA OF LACHRYMAL DUCT.

M. 3144. Refused operation.

DISEASES OF THE ŒSOPHAGUS.

FOREIGN BODIES.

M. 3160. Pin. Not found. U. 2050. Bone. Removed. U. 3353. Bone. Not found.

STRICTURE.

T. Old case. Post-cricoid. Carcinoma. Opened from neck and allowed to close.

CARDIOSPASM.

W. 1666. Dilated from stomach.

CARCINOMA.

T. 3719. Gastrostomy.

W. 554, 1663, 2967, 3090. Gastrostomy. W. 2291. Gastrostomy. Growth removed trans-pieural route, Died. Post-mortem 140. Broncho-pneumonia.

W. 2537. Gastrostomy. Trans-pleural exploration. Inoperable. W. 3379. Gastrostomy. Growth exposed trans-pleural route. Esophagus exposed in neck and growth drawn up through it. Died. No post-mortem.

W. 3741. Tracheotomy. W. 4002. Growth brought to surface over flap by trans-pleural

route. Died. Post-mortem 219. Broncho-pneumonia. M. 4516. Gastrostomy. Died. Post-mortem 251. Peritonitis. U. 2911. Gastrostomy.

DISEASES OF THE EYE AND ORBIT.

TUMOUR.

T. 2240. Recurrent melanotic sarcoma orbit. Glands. No operation.

LOSS OF VISION.

T. 2503. No cause found.

DISEASES OF THE STOMACH AND DUODENUM.

10.11 * 10.000

GASTRITIS.

W. 3576. Functional. Transferred to medical side.

GASTROPTOSIS.

U. 3274. No operation.

HÆMATEMESIS.

U. 3216. No operation.

ATONIC DILATATION.

U. 3350. Gastric lavage.

INFANTILE PYLORIC STENOSIS.

U. 3330, 3346. Ramsted's operation.

GASTRIC ULCER.

47. Sleeve resection. W.

243. Old case. No operation. W.

W. 320. Posterior gastro-enterostomy.

W. 841. Posterior gastro-enterostomy.

W. 1146. Ulcer invaginated. Gastro-enterostomy. To pos-terior wall over the colon.

W. 2112. Hour-glass. Sleeve resection.

W. 2281. Pyloric stenosis. Posterior gastro-enterostomy.

W. 2909. Ulcer invaginated. Posterior gastro-enterostomy.

W. 3005. Old case. No operation.

W. 3055. Old case. No operation.
W. 3692. Posterior gastro-enterostomy.
W. 3779. Ulcer invaginated. Posterior gastro-enterostomy.
W. 3810. Partial gastrectomy. End to side.
W. 4115. Ulcer freed from pancreas and invaginated.
W. 4221. Ulcer freed from pancreas and invaginated.

(In the above cases the diagnosis was confirmed by the gastroscope.)

M. 261. Old case. Readmitted with jejunal ulcer. Resection and closure of gastro-enterostomy.

M. 1268. Sleeve resection.

Partial gastrectomy end to side. Died. M. 1207. Postmortem 120.

M. 1407. Hour glass. Partial gastrectomy. Duodenum to stomach.

Sleeve resection. M. 1480.

Posterior gastro-enterostomy.

M. 1486. Posterior gastro-enterostomy. M. 1758. Pyloric stenosis. Posterior gastro-enterostomy. Died. Post-mortem 102. Patent vessel in ulcer.

M. 2076. Posterior gastro-enterostomy.

M. 2461. Posterior gastro-enterostomy.

M. 3059. Hour-glass. Sleeve resection.

Posterior gastro-enterostomy. M. 2727.

M. 3787. Severe hæmatemesis. Vessels to ulcer tied. Died. *Post-mortem* 200. Hæmorrhage. M. 4141. Hour-glas Ulcer adherent to spleen. Partial gastrectomy and splenectomy. End to side suture.

M. 4252. Hour-glass. Partial gastrectomy. Died. Postmortem 240. Broncho-pneumonia.

GASTRIC ULCER-(continued).

U. 2925. Partial gastrectomy. End to side. U. 3016. Pyloric stenosis. Thought to be stricture of œso-phagus. Gastrectomy. Died. *Post-mortem* 63. U. 3301. Posterior gastro-enterostomy. U. 3321. Refused operation

PERFORATING GASTRIC ULCER.

T. 3429. Sutured. M. 3415. Subphrenic abscess. Opened.

CARCINOMA OF STOMACH.

T. 549. Laparotomy. Inoperable. Died.
T. 853. Inoperable. Jejunostomy.
T. 1956. Inoperable. Laparotomy.
W. 1290. Anterior gastro-enterostomy. Died. No postmortem.

W. 1315. Partial gastrectomy. End to side. W. 1643. Partial gastrectomy. End to side. Died. No postmortem.

W. 2045. Cardiac end. Gastrostomy.

W. 3986. Perforated. Abdomen drained. Growth inoperable. M. 624. Posterior gastro-enterostomy. Died. Post-mortem

60. Acute dilatation.

M. 685. Partial gastrectomy. Died. Post-mortem 55.
M. 860. Partial gastrectomy. Died. No post-mortem.
M. 1961. Laparotomy. Died. Post-mortem 112. Bronchopneumonia.

M. 3008. Partial gastrectomy. Died. Post-mortem 164.

M. 3481. Posterior gastro-enterostomy.

U. 2002. Laparotomy. Inoperable. U. 3062. Laparotomy. Inoperable.

U. 3456. Partial gastrectomy. End to side. Died. Post-mortem 220. Perforation of acute gastric ulcer.

DUODENUM INJURIES.

U. 3407. Traumatic rupture. Abscess opened. Fæcal fistula. Died. Post-mortem 249. (Coroner.)

DUODENAL ULCER.

T. 2952. Posterior gastro-enterostomy.

W. 788. Partial gastrectomy. End to side. W. 1040. Blood transfusion. Ulcer invaginated. Posterior gastro-enterostomy.

W. 1292. Posterior gastro-enterostomy.
W. 4110. Posterior gastro-enterostomy.
W. 4139. Posterior gastro-enterostomy. Appendicectomy.
M. 67. Pyloric stenosis. Resection posterior end to side.

M. 710. Resection end to side.

M. 782. Resection. Posterior end to side.

M. 1583. Posterior gastro-enterostomy.

M. 1604. Resection. Posterior end to side. M. 1988. Posterior gastro-enterostomy. Died. Post-mortem 138. Broncho-pneumonia. M. 2155. Resection. Anterior end to side. Died. No post-

mortem.

DUODENAL ULCER-(continued).

M. 2196. Pyloric stenosis. Resection. Posterior gastro-enter-ostomy. Died. *Post-mortem* 133. Broncho-pneumonia. M. 2348. Partial gastrectomy. Resection. Posterior end to

side.

M. 2470. Posterior gastro-enterostomy.

M. 2743. Posterior gastro-enterostomy.

M. 3225. No operation.

M. 3225. No operation. M. 4255. Posterior gastro-enterostomy. Died. Post-mortem Patent vessel in duodenal ulcer.

M. 4616. Old case. Posterior gastro-enterostomy. Opening enlarged.

M. 4647. With cholecystitis. Posterior gastro-enterostomy and cholecystectomy.

U. 2885. Posterior gastro-enterostomy. U. 2963. Posterior gastro-enterostomy. U. 3067. Old case of perforation. Pylorectomy. U. 3116. Posterior gastro-enterostomy. U. 3141. Posterior gastro-enterostomy. Burst. Resutured. Died. *Post-mortem*. 101.

U. 3458. Pylorectomy. Died. Post-mortem 234. Pneumonia. U. 3517. Posterior gastro-enterostomy.

PERFORATION.

T. 1339. Suture and posterior gastro-enterostomy.
W. 3497. Suture and posterior gastro-enterostomy.
M. 12. Suture and posterior gastro-enterostomy. Died. Post-mortem o. Pneumonia.

M. 733. Suture and posterior gastro-enterostomy.

M. 1667. Suture.

M. 2038. Suture.

U. 2852. Suture and posterior gastro-enterostomy.

DISEASES OF THE INTESTINES.

CONGENITAL DEFORMITY. DIVERTICULA.

M. 2824. Laparotomy. Diverticulum from jejunum.

VISCEROPTOSIS.

U. 3174.

FOREIGN BODIES.

U. 2990. Perforation small intestine. Sutured. Enteroanastomosis.

U. 3267. Pin in large intestine. No operation.

FISTULA.

T. 1827. Fæcal fistula. Supposed to have had appendix removed. Track excised and appendix removed. W. 82. Fæcal fistula. Abdomen full of adhesions. Pro-

bably tuberculous peritonitis.

W. 1156. Fæcal fistula following appendicectomy. Numerous operations healed. Patient also had anterior poliomyelitis (leg). U. 3386. Following appendicectomy. Closed.

BANDS.

T. 1359. Strangulation by band. Band divided. Died. Post-mortem 75. W. 1398. Strangulation by band. Perforation. Resection of gut. Died. Post-mortem 77.

ADHESIONS.

T. 1428. Adhesions in right iliac fossa. Freed.

W. 3830. Adhesions. Freed. M. 2430. Acute obstruction. Freed.

INTUSSUSCEPTION.

U. 2032. 3212. Reduced.

VOLVULUS.

U. 2150. Freed. Died. Post-mortem. 122.

CONSTIPATION.

T. 4000. Enemata. T. 4277. Enemata. W. 336. Laparoton

336. Laparotomy. Died. Post-mortem 35. Pulmonary embolism.

W. 760. Enemata.

- W. 1320. 1803. Sigmoidoscopy.
- W. 4313. Enemata.
- M. 906. 3756. 3945. 4137. Enemata. U. 3213. Sigmoidoscopy. U. 3241. Laparotomy. U. 3293. 3307. Enemata.

COLITIS

U. 3224. No operation.

DIVERTICULITIS.

T. 164. Chronic obstruction. Pericolic abscess. Drained. Cæcostomy. Died. No post-mortem.

W. 716. Perforation. General peritonitis. Drained. Died. Post-mortem 52.

W. 3053. No operation.

U. 2000. Laparotomy.

U. 3102. No operation.

U. 3385. Pericolic abscess. Drained. U. 3417. Previous colostomy. No further operation.

CARCINOMA.

T. 1928. Acute obstruction. Inoperable. Pelvic colon. Cæcostomy. Later colostomy. T. 3423. Pelvic colon. Pericolic abscess. Drained. Cæco-

stomy. Later colostomy. T. 3567. Inoperable. Descending colon. Cæcostomy. T. 3074. Pelvic colon. Inoperable. Colostomy. W. 430. Acute obstruction. Splenic flexure. Cæcostomy.

Died. Post-mortem 40. Pulmonary embolism.

W. 1751. Small subcutaneous nodule found and removed (in abdominal wall). Primary growth not found.

CARCINOMA-(continued).

W. 2158. Acute obstruction. Cæcostomy. Died. Postmortem 120.

W. 3766. Pelvic colon. General peritoneal dissemination. Laparotomy. X-rays. W. 4249. Transverse colon. Cæcostomy. Resection.

Pelvic colon. Also gastric ulcer. Growth resected. M. 2634. Cæcostomy.

M. 258. Abdominal carcinoma with ascites. No operation. U. 3007. Pelvic colon. Inoperable. Pericolic abscess drained. Anastomosis of transverse and pelvic colons.

U. 3094. Descending colon. Inoperable. Colostomy. Later ileosigmoidostomy.

U. 3375. Pelvic colon. Acute appendicitis. Appendicectomy and cæcostomy. Later transverse colostomy.

U. 3509. Ascending colon. Inoperable. Ileotransverse colostomy.

ABDOMINAL PAIN.

T. 2393. Laparotomy.

3049. 3165. 4013. No operation. Appendicectomy. T. 2050.

T. 3072. Appendicectomy. W. 210. 1063. 1291. 2803. 3546. 3850. 3998. 4635. No operation.

W. 1003. Laparotomy.

W. 2010. Cystoscopy.

M. 2153. 2477. Appendicectomy.

M. 2685. No operation.

U. 2949. 2955. 3026. 3041. 3103. 3126. 3148. 3198. 3262. No operation.

U. 2888. 3052. Appendicectomy. U. 2803. 3074. 3183. Sigmoidoscopy.

U. 2803. 3074. 3183. Sigmoidoscopy. U. 3184. Four months pregnant. Laparotomy.

ENTERITIS.

U. 3135.

REPAIR OF COLOSTOMY.

M. 2308.

FUNCTIONAL VOMITING.

T. 3121.

HERNIA.

INGUINAL.

Removal of Sac.

T. 1389. M. 1055. 1709. 1790. 3290. 3403.

U. 2896. 2015. 2017. 2033. 2052. 2056. 2059. 3014. 3030. 3032. 3033. 3049. 3090. 3134. 3164. 3260. 3382. 3494.

Removal of Sac and Repair of Abdominal Wall.

Τ. 160. 764. 2447. 2591. 2639. 2866. 3033. 3657. 4018. 139. 565. 907. 923. 1506. 1871. 1975. 2179. 2449. 2645. W. 2722. 2966. 3097. 3368. 3393. 3395. 4127. 4413.

INGUINAL—(continued).

Removal of Sac and Repair of Abdominal Wall-(continued). M. 1. 81. 678. 1057. 1175. 1243. 1496. 1754. 1853. 1861. 3245. 3253. 3256. 3270. 3286. 3305. 3313. 3342. 3354. 3355. 3356. 3306. 3368. 3369. 3370. 3380. 3394. 3406. 3448. 3472. 3479. 3487. 3514. Recurrent. M. 1845. 2635. 2695. U. 2961. 3228. No Oberation. T. 4. W. 215. M. 1230. U. 2994. 3097. 3150. 3179. 3374. With Femoral Thrombosis. M. 1488. With Hydrocele. W. 550. M. 2698. With Undescended Testicle. W. 3203. U. 3235. With Cyst of Epididymis. W. 140. Sirangulated. T. 1729. 3380. W. 714. U. 3140. Died. No post-mortem. U. 3271. FEMORAL. T. 4353. W. 958. M. 2763. 2791. 3442. U. 2913. 3246. 3260. 3395. 3413. With Hydrocele. W. 4359. Strangulated T. 4215. W. 2174. M. 521. 3736. U. 3115. 3252.

UMBILICAL.

W. 4067. M. 290. 1127. 1633. 3404. U. 2939. 2957. 3004. 3133. 3188. 3518.

Strangulated

W. 2045.

VENTRAL.

W.	2305.	4432.	4552.	and meaning	
Μ.	668.	1171.			
Μ.	1232.	Died.	No	post-mortem.	Pneumonia.
Μ.	1375.	Also	fæcal	fistula.	
				3449.	

DISEASES OF THE APPENDIX.

ACUTE APPENDICITIS.

Appendix Removed. No Drainage.

Τ.				0. 992.				1718.	2080.
2155.	2378.	2405.	2458.	3058.	3812.	4202.	4271.		
W.	303.	313.	333. 30	64. 721	. 908.	1060.	1409.	1434.	1862.
1822.	1846.	2200.	2202.	2472.	2812.	2843.	3143.	3200.	3502.
				4498.					
Μ.	45.	66. 4	69. 50	0. 874	. 918.	920.	1313.	1622.	1649.
1760.	1788.	2024.	2339.	2671.	2976.	3009.	3042.	3328.	3334.
3670.				4138.					
U.	2968.	3012.	3019.	3068.	3015.	3124.	3177.	3180.	3182.
3230.	3273.	3340.	3391.	3510.					

Appendix Removed. Drained.

T. 569. 566. 585. 1347. 1731. 2102. 2387. 3450. 3810. 3841. 4564. W. 684. 1430. 1433. 2811. 3156. 3177. 3489. 3545. 3924. 4377. W. 1459. W. 258. Fæcal fistula and femoral thrombosis. Died. Post-mortem 15. General peritonitis. Also diabetic. W. 284. Died. Post-mortem 56. General peritonitis. Died. Post-mortem 87. General peritonitis. W. 1376. Died. Post-mortem 107. General peritonitis. W. 1824. Died. No post-mortem. W. 2837. 121. 499. 868. 1282. 1634. 1973. 2029. 3698. 3735. 3741. 4395. General peritonitis. Died. No *post-mortem*. Μ. 76. 1634. 1973. 2029. 2349. 2350. 2378. M. 1200. U. 2979. 3106. 3107. 3180. 3205. 3255. 3258. 3285. 3298. 3315. 3361. 3400. U. 3015. Residual abscess. Fæcal fistula. U. 3054. Femoral thrombosis. U. 3403. Fæcal fistula.

With Abscess. Appendix not Removed.

T. 1323. Died. Post-mortem 105. Abscess in lung.

T. 4001. W. 1902.

M. 2061. 3025.

U. 2004.

Residual Abscess after Closure.

M. 887.

CHRONIC AND SUBACUTE APPENDICITIS AND INTERNAL OPERATIONS.

Τ. 80. 110. 365. 645. 763. 1218. 2105. 2505. 3527. 3762. 3973. W.

W. 27. 387. 2367. 2973. 4023. 4098. 4147. W. 1161. Also salpingectomy and removal of fibroid.

M. 541. 1565. 2267. 2313. 2479. 2790. 2907. 3452. 3984. 4651.

M. 3446. Also ventral hernia repaired.

U. 2884. 3017. 3476. 3490. 3496. 3500.

PERITONEUM.

T. 231. Septic peritonitis. Drained. Died. Post-mortem

13. Pneumonia.
 T. 2434. Subphrenic abscess, later empyema. Both drained.
 W. 1087. Septic peritonitis, later subphrenic abscess. Drained.

Died. No post-mortem.

M. 2059. Septic peritonitis. Appendicectomy. Drained. M. 3304. Pneumococcal peritonitis. Drained. Died. Post-mortem 172.

M. 1862. Retroperitoneal sarcoma. Inoperable. U. 2075. Septic peritonitis. Drained. Died. Post-mortem 43. Tubo-ovarian abscess.

U. 3372. Subhepatic abscess. Drained. U. 2076. Tuberculous peritonitis. Pelvic abscess drained.

Later fæcal fistula. Died. Post-mortem 42.

U. 3408. Tuberculous peritonitis. Laparotomy.

DISEASES OF THE RECTUM AND ANUS.

IMPERFORATE ANUS.

M. 3306. Colostomy. Died. No post-mortem. U. 2898 and 2978. Discharged. No operation.

U. 3485. Rectum opened through perineum. Death eight weeks later from malnutrition. Post-mortem 242.

PILES.

T. 7. 2887. 4631. 1435. Excised. W. 2551. 3740. 4553. Excised. W. 2718. 3728. Carbolic injection. M. 1431. 3457. Excised. U. 2018. 3047. 3138. 3166. 3264. 3481. 3482. 3507. Excised. ANAL FISSURE.

M. 1393. 2795. Opened. U. 3163. Opened.

ISCHIORECTAL ABSCESS.

Τ.	640.	Opened.	
Τ.	965.	Opened.	
W.	4632.	Spontaneous	discharge.

FISTULA IN ANO.

W. 2035. Opened. M. 265. 661. 961. 1959. Opened. M. 3503. Colostomy. U. 3117. 3120. 3240. 3320. 3410. 3488. Opened.

PROCTITIS.

U. 2084. Flavine washout.

STRICTURE.

W. 4039. Colostomy. Transferred as mental.

PROLAPSE.

W.	3665.	3723. Portion excised	1
	3125.	No operation.	
U.	3231.	Portion excised.	

ADENOMA.

M. 2860. No operation.

CARCINOMA.

T. 267. Inoperable. Colostomy.

W. 1657. Refused operation.
W. 3197. Colostomy. Perineal excision. Died. Post-mortem
188. Both ureters involved.
W. 3910. Inoperable. Colostomy.
W. 4394. Colostomy. Perineal excision.
M. 3475. Colostomy. Perineal excision.
M. 4202. 4522. Inoperable. Colostomy.

M. 4302. 4522. Inoperable. Colostomy.

U. 2000. Inoperable. Colostomy.

U. 3092. Acute obstruction. Cæcostomy. Died. Post-mortem 84. Perforation of Ulcer. U. 3214. Colostomy. Perineal excision. U. 3423. Inoperable. Colostomy. Died. Post-mortem 212.

Peritonitis.

HYPERTROPHY OF ANAL SPHINCTER.

M. 3020. Dilated.

ANAL PAIN.

T. 1246. Examination.

RECTAL HÆMORRHAGE

W. 2085. No cause found.

DISEASES OF THE BILIARY APPARATUS AND PANCREAS.

LIVER INJURIES.

U. 3149. Ruptured liver. Laparotomy. Death. Coroner's Post-mortem. Also rupture of right kidney.

LIVER CIRRHOSIS.

U. 2051. Talma-Morrison operation. Died. Post-mortem. Cirrhotic liver with carcinoma.

U. 3272. No operation. U. 3414. Talma-Morrison operation. Died. Hepatic insufficiency.

U. 3475. Transferred to medical side.

LIVER CARCINOMA.

W. 1625. Laparotomy.

U. 3424. Laparotomy.

LIVER HYDATID.

M. 996. and 4226. Calcified hydatid removed.

U. 3306. Opened and drained.

CHOLECYSTITIS.

- T. 2057. Cholecystectomy.
- T. 2440. Cholecystectomy.
 W. 285. No operation.
 W. 3711. Cholecystectomy.

- M. 3860. Cholecystectomy.
- U. 3259. Laparotomy. Adhesions divided. U. 3471. No operation.

GALL-STONES.

T. 038. 1449. Cholecystectomy.

Τ. 008. Cholecystectomy.

W. 1424. 1513. 3128. 4551. Cholecystectomy.
W. 1766. Cholecystectomy.
W. 626. Cholecystectomy. Wound burst. Resutured. Died. No post-mortem.

M. 1494. 1955. 2263. 3130. Cholecystectomy.

U. 3221. 3086. 3242. 3281. 3445. Cholecystectomy.

U. 3351. Cholecystectomy.

STONES IN COMMON BILE DUCT.

W. 3559. Cholecystectomy and stone removed.

W. 4320. Stones removed.

M. 3894. Cholecystectomy. Stone removed.

U. 3436. Cholecystectomy and stones removed.

CARCINOMA OF BILE DUCT.

W. 4504. Explored. Died. Post-mortem 10.

CARCINOMA OF PANCREAS.

	Operation for double inguinal hernia. Died. Post-	
mortem 20.	Growth then found.	
W. 3956.	Cholecystgastrostomy.	
M. 2061.	Laparotomy.	
U. 3435.	Cholecystgastrostomy.	

D

DISEASES OF THE SPLEEN.

T. 3826. Rupture. Recovery. W. 1136. Hæmolytic jaundice. Splenectomy and cholecystectomy.

W. 2077. Septicæmia. Splenectomy.

W. 3488. Infarct of spleen. Splenectomy. Died. Post-mortem 207. Coarctation of aorta.

M. 3529. Acholuric jaundice. Splenectomy. U. 2889. Acholuric jaundice. Splenectomy. U. 3029. Abnormal mobility of spleen. Splenectomy.

DISEASES OF THE UPPER URINARY TRACT.

OLIGURIA.

U. 3155. Nil found.

BACILLURIA.

U. 3338. Medical treatment.

HÆMATURIA.

W. 3154. Cystoscopy.

PYURJA.

W. 1013.

MOVABLE KIDNEY.

U. 2037.

PERINEPHRIC ABSCESS.

W. 2162. Opened and drained.

M. 2060. Calculus. Nephrectomy. M. 2411. Calculus removed. Later perinephric abscess opened.

U. 3379. Accident. Suppurating hæmatoma. Spontaneous rupture into ureter.

PYELONEPHRITIS.

U. 2954. Old case of prostatectomy.

PYELITIS.

T. 1607. 2744.

M. 2026. 2031. 2364.

U. 2837 and 2986. U. 2964. Renal pelvis washed out with silver nitrate. U. 3090. Cystoscopy. U. 3388.

PYONEPHROSIS.

T. 2529 and 4112 Bilateral. Nephrostomy. Died. No post-mortem.

T. 4657. No operation.
W. 3887. Nephrectomy.
M. 3203. Kidney calcified No operation.

HYDRONEPHROSIS.

Τ.	613.	1371. Nephrectomy.
W.	315.	Bilateral. Nephrostomy
		3630. Nephrectomy.
W.	4529.	No operation.
U.	3030.	3519. Nephrectomy.
U.	3045.	3088. No operation.

TUMOURS.

T. 4276. Old case of nephrectomy for hypernephroma. Removal of recurrence in scar.

TUBERCULOSIS.

U. 2074. Cystoscopy. U. 3125. 3363. Nephrectomy.

CALCULUS.

W. 635. Stone passed.
W. 1659. Pyelotomy.
W. 1988. No operation.

U. 2977. Ureteric. No operation.

U, 3005. Nephrectomy.

U. 3119. Explored. ? appendix. Later nephrectomy.

U. 3110. Explored. F appendix. Eater hephrectomy.
U. 3127. Pyelotomy.
U. 3196. Ureteric. Removed.
U. 3107. Ureteric. Removed by operating cystoscope.
U. 3226. No operation.
U. 3287. Bilateral. Four stones removed from right kidney.
Later 3407. Stone removed from left.
U. 3288. No operation

U. 3288. No operation.

- U. 3200. Right nephrectomy.
 U. 3200. Right nephrectomy.
 U. 3201. Bilateral. Left nephrectomy. Later right pyelotomy.
 U. 3302. Pyelotomy.
 U. 3416. Nephrectomy.
 U. 3498. Nephrotomy.

RENAL PAIN.

		4239.				
W.	2830.	3577. Laparo	tomy.			
				and	pyelography.	

NEPHRITIS.

W. 3011. Decapsulation.

DISEASES OF THE LOWER URINARY TRACT.

FREQUENCY OF MICTURITION.

- M. 1178. Nocturnal.
- U. 3314. No cause found. . U. 3324. Nocturnal.

RETENTION.

U. 2890. 3462. No cause found.

ECTOPIA VESICÆ.

U. 2008.

CYSTITIS.

U. 3373. 3396.

TUBERCULOUS CYSTITIS.

W. 732. Cystoscopy.

PAPILLOMA.

U. 3044. Fulgurated.

CARCINOMA.

T. 2350. Inoperable. Exploration. Died. Post-mortem 132. T. 2011. Suprapubic removal.
T. 3433. Inoperable.
U. 2945. Suprapubic removal. Suprapubic removal. Inoperable. Died. No post-mortem. U. 3316.

CALCULUS.

U. 2908 and 3156. 3018. 4212. Litholapaxy. U. 3113. 3440. Removal by suprapubic route. U. 3132. Removed by Kelly's tube.

FOREIGN BODIES.

T. 2123. Glass tube in bladder. Removed.

HYPOSPADIAS.

M. 1072. Plastic after suprapubic drainage.

INJURIES.

U. 2020. Ulceration of posterior urethra.

URETHRAL CALCULUS.

U. 2073. Meatotomy.

STRICTURE.

Τ.	625.	Dilatation.	Catheter	fever.
and the set of				

- W. 2156. Dilatation.
 M. 3039. Extravasation of urine. Drained.
 M. 4059. Dilatation.

U. 3002. Internal urethrotomy.

U. 3034. Dilatation.

U. 3034. Dilatation.
U. 3229. Retention. External urethrotomy.
U. 3304. Dilatation.
U. 3308. Pyelonephritis. Dilatation.
U. 3415. Traumatic. Permanent suprapubic
U. 3422. Retention. External urethrotomy.

Traumatic. Permanent suprapubic drainage. Retention. External urethrotomy.

PERIURETHRAL ABSCESS.

T. 066. 1668. 2397. Opened and drained.

W. 4601. Drained. U. 3157. Stricture. Extravasation of urine. External urethrotomy and drainage. Died. Post-mortem 100.

URETHRAL POLYPI.

U. 3051. Fulgurated.

URETHRITIS.

U. 3303. [Gonorrheal, Irrigated.]

DISEASES OF THE MALE GENITAL TRACT.

TUBERCULOSIS OF THE PROSTATE.

U. 3460. No operation. Died. Post-mortem 224. Generalized tuberculosis.

SENILE ENLARGEMENT OF THE PROSTATE.

T. 1124. 2725. 2955. 3227. Prostatectomy. T. 847. No operation. W. 483. Prostatectomy.

M. 2356. No operation M. 2633. Prostatectomy. M. 4060. Prostatectomy. Died. *Post-mortem* 14. Empyema and broncho-pneumonia.

U. 2886. 3000 and 3280. 3170. 3312. 3337. 3345. Prostatectomy.

U. 3223. No operation.

CARCINOMA OF PROSTATE.

W. 1721. Inoperable. Suprapublic cystotomy. W. 4401. Inoperable. Colostomy.

ECTOPIC TESTIS.

T. 4400. Testis removed.
W. 2951. No operation. Bilateral.
M. 3580. Testis removed. Hernia repaired.
M. 4550. Testis replaced in abdomen. Hernia repaired.
U. 3013. Bilateral. Right removed. Left placed in scrotum.

U. 3204. Testis removed.

TESTIS TORSION.

T. 4040. Testis removed.

EPIDIDYMO-ORCHITIS.

M. 1391. No operation.

U. 2072.

TUBERCULOSIS.

- M. 3663. Bilateral. Both testes removed.
- U. 3131. Right testis removed. U. 3399. Epididymectomy.

NEOPLASMS.

M. 104. Recurrence in lumbar glands. X-ray. M. 3377. Sarcoma. Testis and cord removed. Inoperable. U. 3348. Sarcoma. Inoperable.

54

HYDROCELE.

W. 386. Excised. M. 2093. 2264. 2336. 3823. Excised. U. 3036. 3239. 3325. 3365. 3404. 3441. 3453. Excised. U. 3110. No operation.

HÆMATOCELE.

T. 1020. No operation.

VARICOCELE.

W. 4072. Excised. U. 3040. Excised.

LIPOMA OF CORD.

M. 3067. Also filaria. Lipoma. Excised.

SPERMATOCELE.

T. 1071. Removed.

PHIMOSIS

Τ.	1673.	1942.	Circur	mcision.
W.	400	874.	2324.	Circumcision.
U.	3050.	3360.	3484.	Circumcision.

CARCINOMA OF PENIS.

	Old case. Acute retention. Suprapubic cystotomy.	
	Amputation. Died. Post-mortem 59.	
U. 2028	and 3158. Amputation and gland operation.	

DISEASES OF THE FEMALE GENITAL TRACT.

PELVIC PERITONITIS.

T. 2730. Drained.

- T. 2465. 4579. No operation. W. 4338. No operation.
- M. 132. Right salpingectomy and appendicectomy.
- M. 2063. No operation.
- U. 2024. Right salpingectomy and appendicectomy.

RUPTURED ECTOPIC GESTATION.

W. 1441. Tube removed. Auto-transfusion.

OTHER GYNÆCOLOGICAL CONDITIONS.

T. 4479. Fibroids.

- W. 2600. Malignant ovarian tumour. Colostomy.
- M. 1310. Ovarian cvst. Removed.

- M. 1589. Malignant Ovarian Tumour. Inoperable.
 M. 2036. Twisted ovarian cyst. Removed.
 M. 2895. Ovarian cyst. Transferred to gynæcologist.
 M. 486. Dysmenorrhæa.
- M. 2000. Abscess rectovaginal wall. Opened.
- U. 3031. Ruptured lutein cyst. Ovariotomy. U. 3266. Carcinoma of cervix. Transferred.
- Malignant ovarian cyst. Laparotomy. U. 3282.

DISEASES OF THE BREAST,

ACUTE ABSCESS.

U. 3240. Opened.

CHRONIC ABSCESS.

M. 4242. Amputation.

CHRONIC MASTITIS.

Τ.	8.	With cysts. Sector removed.
Τ.	343.	Amputation. With intracystic growth. Amputation.
Τ.	2450.	With intracystic growth. Amputation.
Τ.	2687.	With cysts. Sector removed.
Τ.	3012.	Amputation.
W.	2721.	Amputation.
W.	2899.	Thought to be carcinoma. Radical removal
	4011.	
W.	4448.	With cysts. Sector removed.
U.	2944. 3225.	Bilateral. Both axillary tails removed.
U.	3225.	No operation.
U.	349:).	Bilateral. Amputation both breasts.

CYST OF BREAST.

W. 2065. 2004. 3210. Cyst excised.

HARD FIBRO-ADENOMA.

354. 1604. 1714. Excised. Τ. T. 1855. Also cystic mastitis. Amputation both breasts. W. 614. 615. 817. 2255. 364. 4418. Excised. M. 570. Excised. U. 2083. 2005. 3123. Excised.

SOFT FIBRO-ADENOMA.

U. 3463. Excision.

DUCT PAPILLOMA.

W. 3352. Excised. U. 3432. Excised.

CARCINOMA.

T. 325. 972. 1799. 2137. 2626. 2638. 3265. 3874. Radical operation. W. 1805. 1935. 3045. 3458. 3642. 4192. 4502. Radical

operation. M. 321. 466. 861. 1034. 1056. 1685. 2242. 2874. 3501. 4663. Radical operation.

M. 1484. No operation. U. 2980. 2988. 3093. 3118. 3295. 3300. 3317. 3357. 3402. 3434. Radical operation.

U. 3129. Inoperable.

Recurrence.

Τ.	538.	In scar. Excised			
Τ.	4333.	Inoperable.			
		Inoperable.			
		Opposite breast.	Radical	operation.	
U.	3122.	Skin. Excised.			

SARCOMA.

W. 3149. Melanotic. Radical operation.

DISEASES OF THE UMBILICUS.

M. 1759. Fæcal fistula. Excised. Died. Post-mortem 106. Peritonitis.


JOHN B. HUNTER, Surgical Registrar.

REPORT

OF THE

RESIDENT MEDICAL OFFICER.

1925.



PREFACE.

As in previous years this report deals only with cases admitted to the wards, and is in two parts. Part One consists of a set of statistical tables. Part Two is a case index arranged to correspond with the tables in Part One.

The case papers of each member of the staff are bound together, those for males and females being in separate volumes. They are indicated in this report by (1) the initial of the member of the staff as given below, (2) the sex of the patient, and (3) the hospital registered number. An index of these numbers is given at the beginning of each volume.

Exceptions to this arrangement are :--


(1) Those from the children's ward are bound together without regard to the sex of the child.

(2) Those of Sir Thomas Lewis are filed in the Cardiological Department.

(3) Those of the Surgical Unit are filed by the Unit.

S. = Dr. Batty Shaw. P. = Dr. F. J. Poynton. B. = Dr. C. Bolton. E. = Dr. T. R. Elliott. L. = Sir Thomas Lewis. W. = Dr. F. M. R. Walshe. W. T. = Mr. W. Trotter. G. W. = Mr. G. E. O. Williams. S. U. = The Surgical Unit. F. J. B. = Mr. F. J. Barrington. E. K. M. = Mr. E. K. Martin.

G. O. MONTGOMERY.



ACUTE SPECIFICS.								
Cases treated during 1925								
Total			Die	ed	REMARKS			
Total	М.	F.	м.	F.	The second second			
5	1	3	••••	1				
1	1							
17		17						
12	6	6						
9	4	5						
29	10	18		1				
1	1				in to spin the sold			
7	4	2	1					
1	1							
2	2							
1		1						
			-					
85	30	52	1	2				
	CAS Total 5 1 17 12 9 29 1 7 1 2 1 7	CASES TR Total Dischart M. 5 1 1 1 17 12 6 9 4 29 10 1 1 7 4 1 1 22 1 1 1 2 2 1	CASES TREATED 1925 Total Discharged M. F. 5 1 3 1 1 15 1 3 1 1 17 17 12 6 6 9 4 5 29 10 18 1 1 2 2 1 1 1 1	CASES TREATED DUR Discharged Dis Total M. F. M. 5 1 3 1 1 3 1 1 17 17 12 6 6 9 4 5 29 10 18 1 1 7 4 2 1 1 1 1 1 1 1 1 1 1 1 1 1 1 1	CASES TREATED DURING 1925 Discharged Died M. F. M. F. 5 1 3 1 1 1 3 1 1 1 3 1 1 1 3 1 1 1 12 6 6 9 4 5 1 11 1 1 19 4 2 1 11 1 12 6 6 11 1 12 2 1 13 1 12 2 2 1 1			

TABLE I.—GENERAL INFECTIVE DISEASES : INCLUDING ACUTE SPECIFICS.

onumania esteraria atra						
DISEASES	Total	Discharged Died		ied	REMARKS	
		М.	F.	М.	F.	
1. Miliary	1	1				
2. Pulmonary	75	26	27	11	11	
3. Peritonitis	6	3	3			
4. Glandular	4	-1	2		1	San Shanan I
5. Tabes mesenterica	1		1			and a second second
6. Meningitis	9	•••		4	5	Glassing Site . 11-
7. Spine	3	2	1		·	
8. Psoas abscess	1				1	e and the
9. Laryngitis	1	1	-			Billion Barrison B
10. Abscess of thigh	1	1				is alabapiti .
						- TELEVISION
Totals	102	35	34	15	18	

TABLE II.-TUBERCULOSIS.

AND DISEASES OF THE	DU	JCT	LE	55	GL	ANDS.
	ES TR	EATEI 1925	DURI			
DISEASES	Total		arged	urged Died		REMARKS
		м.	F.	М.	F.	
1. Diabetes mellitus	60	31	25	2	2	and and a second second
2. Diabetes insipidus	1		1			
3. Splenic anæmia	2		2			- miner talance
4. Graves' disease	30	8	21		1	1 martines and
5. Obesity	6	1	5			No ensurements A.
6. Myxœdema	1		1			
7. Gout	4	3	1			
8. Cretinism	2		2			
9. Debility	7	1	6			Street Start
10. Marasmus	10	4	• 4	1	1	
11. Addison's disease	J	1				
12. Mongolism	1		1			
13. Goitre	6		5		1	P.,
14. Static œdema	1		1			
15. Acromegaly	2		2			and many a
16. Acholuric jaundice	1		1			and a manager of the
					1	A CONTRACTOR
					17	Channie miest
		1			1	
					1	The second states of the
		1				in reconcert of
						200 m 2
						Ananalana an
						and the second second
Totals	13	5 49	78	3	5	
	1				1,	

TABLE III.—CONSTITUTIONAL AND METABOLIC DISEASES AND DISEASES OF THE DUCTLESS GLANDS.

TABLE IVDISEASES OF TH						I INACI.
internet designed where a	CA	SES T	REATE 1925	D DUI	RING	
DISEASES		Disc	harged	Died		REMARKS
		м.	F.	М.	F.	
1. Stomatitis	1	1				line and the
2. Diseases of tonsils	8	3	5			Anna and
3. Dental caries	1	1				his was a
4. Esophageal spasm	2	1	1			A. University March
5. Carcinoma of œsophagus	9	6	1	1	1	
 6. Diseases of stomach— Dyspepsia Gastric neurosis Gastric irritability 	$\begin{array}{c} 12\\ 24\\ 1\\ \end{array}$	5 8 1	7 16			
iv. Abdominal pain ? cause v. Hæmatemesis vi. Gastritis, chronic	$ \begin{array}{c} 10 \\ 6 \\ 13 \\ 49 \end{array} $	8 2 9 25				A Change and
vii. Gastric ulcer viii. Carcinoma of stomach ix. Gastric dilatation x. Pyloric stenosis xi. Pylorospasm	49 28 1 5 1	25 10 1 5-	9 	3 5 1	4 	
xii. Vomiting xiii. Diverticulum of stomach	1	1	 1		 i	
7. Duodenal ulcer	21	17	1	3		
8. Perigastric adhesions	1		1			The second second
9. Appendicitis		5	2			and the second second
10. Enteritis	6	5	1		••••	
11. Chronic intestinal obstruction	1	1				
 Colitis	13	2	10		1	
14. Perforation of bowel	1					
15. Constipation	23	9				
16. Hæmorrhoids	1		1			
17. Proctitis	1	1				
18. Carcinoma of rectum	2	2				

TABLE IV.-DISEASES OF THE ALIMENTARY TRACT.

DISEASES OF THE ALIMENTARY TRACT-continued.

65

	Cases treated during 1925					-	
DISEASES		Discharged		Died		REMARKS	
		М.	F.	М.	F.		
19. Diarrhœa	3		3				
20. Gastro-enteritis	23	8	9	4	2		
21. Visceroptosis	15		15			. Chalesysticity.	
22. Abdominal neoplasm	1		1			digitilistor(O A	
23. Pseudocyesis	1		1				
24. Tapeworm	2		2			A. Cardadata el	
25. Sprue	1	1					
26. Abdominal injury	1	1					
27. Colonic neurosis	1		1				
28. Epistaxis	1	1					
					Tp at	action or the Th	
		-			177.1	is sendening a sta	
					1		
	-				1		
					1		
Totals	302	142	134	17	9		

E

.

66

BILE PASSAGES, PANCREAS AND PERITONEUM. CASES TREATED DURING 1925. DISEASES REMARKS Discharged Died Total M. F. Μ. F. 1. Jaundice 8 3 5 2 5 3. Cholelithiasis 19 6 13 4. Cirrhosis of liver 10 7 3 ... 5. Carcinoma of liver 2 1 1 ... 6. Carcinoma of common bile duct 1 1 1 7. Family jaundice..... 2 1 1 . . 8. Banti's disease 3 1 2 9. Enlargement of liver 1 1 10. Acute necrosis of liver 1 1 11. Splenomegaly 1 1 12. Carcinoma of pancreas 10 2 2 5 1 13. Peritonitis 1 1 14. Ascites..... 1 1

TABLE V.-DISEASES OF THE LIVER, GAI L-BLADDER AND

Totals.....

18 37 10

3

67

TABLE	VI DISEASES	OF THE RESPIRATORY	SYSTEM
		MEDIASTINUM.	

CASES TREATED DURING 1925						
DISEASES		Discharged		Died		REMARKS
and the second s		М.	F.	м.	F.	No. of Concession, Name
1. Laryngeal spasm	1		1			
2. Bronchitis	38	16	20	2		
3. Lobar pneumonia	29	14	8	3	4	and the second second
4. Broncho-pneumonia	36	16	14	. 4	2	
5. Influenzal pneumonia	5	2	1	2		
6. Bronchiectasis	8	3	4	1		
7. Abscess of lung	4	2		1	1	1. 1. 1. 1. 1. 1. 1. 1. 1. 1. 1. 1. 1. 1
8. Neoplasm of lung	. 4	4				
9. Pulmonary fibrosis	14	9	4	1		
10. Carcinoma of bronchus	4			4		
11. Mediastinal tumour	9	5	2	2		
12. Empyema	9	5	2	1	1	
13. Pneumothorax-spontanecus	1		. 1			
14. Pleurisy	28	20	8			
15. Hæmothorax	1		1			
16. Thickened pleura	3	3				
17. Pleural adhesions	1		1	·		
18. Asthma	3	1	2	***		
19. Hæmoptysis	4	1	3			
Totals	202	101	72	21	8	

anne - sur - particular	CAS	SES TI	REATE: 1925			
DISEASES	Total	Discharged		Died		REMARKS
		м.	F.	м.	F.	in long and a
1. Nephritis, acute	10	3	6		1	
2. Nephritis, chronic	19	10	6	3		
3. Albuminuria	3		3			
4. Hæmaturia	2		2			
5. Renal glycosuria	3	1	2			
6. Pyuria	2	. 1	1			
7. Polyuria	1		1			
8. Coli bacilluria	2	1	1			
9. Hydronephrosis	1	1				
10. Congenital cystic disease of kidneys	1		1			
11. Renal calculus	7	4	3			
12. Pyelonephritis	1	1				
13. Pyelitis	5		5			
14. Cystitis	1		1			
15. Vesical neoplasm	1	1				
16. Dysuria	1	1				
17. Nocturnal enuresis	5	-2	3			
18. Uræmia	2			1	1	and the second second second
19. Renal colic	2	1	1			
20. Nephroptosis	2	1	1			
21. Perinephric hæmorrhage	1	1				
Totals						
	72	29	37	4	2	

TABLE VII.-DISEASES OF THE KIDNEY AND GENITO-URINARY SYSTEM.

+1

	ING					
DISEASES		Discharged		Died		REMARKS
	Total	м.	F.	м.	F.	
1. Symptomatic anæmia	4		4			1 Myportatio
1. Pernicious anæmia	11	6	4		1	h Disintes of
3. Aplastic anæmia	1				1	Canal (1)
4. Chlorosis	1		1			
5. Leukæmia	8	4	3	1		mine (e)
6. Polycythæmia vera	1	1				eginedi (v)
7. Lymphadenoma	5	3	2		•	(andi2-(in).
	7	5	2			A Longenitari
7. Purpura	1		1			ania sidanti aira
8. Acetonæmia			1			unatile aligned. 2
10. Septicæmia.	1			1		stand number of
						a home and ho
						10 Riemaniste
	í				0.20	U. Mpecaedial e
					1	to mergers Al
			2.74			in has allow . U
	2					institutiona i dir
			iii are	av	ie Anie	to. Cerebral arts
						17, Central dans
						18. Threader-any
						Lin Through a line
				1000	0.2	III. Seate gangin
a the second and the first					mility	the theory of the
	-				in the	The Corocardy with
						-
		10	17	2	2	
Totals	40	19	17	2	2	

.

TABLE VIII.-DISEASES OF THE BLOOD.

	CASES TREATED DURING 1925					
DISEASES		Discharged		Died		REMARKS
		М.	F.	М.	F.	-
1. Hypertension	14	6	6	1	1	1. Speiptomatto
2. Disorders of rhythm-		1			a lesses	us meininin 1
(i) Paroxysmal tachycardia	2	2	1			
(ii) Auricular fibrillation	24	16	6		2	and the second s
(iii) Disordered action of heart	2	1	1			a should be a
(iv) Auricular flutter	6	4	1	1		to Louisettes
(v) Bradycardia	1		1			
(vi) Sinus arrythmia	1		1			
3. Congenital heart disease	6	5		1		Series Seneral Stars
4. Mitral stenosis	64	24	81	4	5	T. Parpute 1
5. Double mitral disease	12	8	4			- 1
6. Aortic disease	7	2 .	4	1		Sector Sector
7. Angina pectoris	6	4	1		1	-10 Superside State
8. Rheumatic endocarditis	2	1		1		
9. Malignant endocarditis	16	4	1	7	4	
10 Rheumatic carditis	5	2	2	1		
11. Myocardial degeneration	8	5	2	1		
12. Aneurysm of aorta	8	6		2		
13. Aortic and mitral disease	37	24	6	6	1	
14. Coarctation of aorta	3	3				
15. Intermittent claudication	1	1				
16. Cerebral arterial degeneration	1		1			
17. Cerebral thrombosis	3	3				
18. Thrombo-angiitis	1	1				
19. Arterio sclerosis	4	2	1	1		
20. Thrombo phlebitis	2	1	1			
21. Senile gangrene of foot	1				1	
22. Functional cardiac condition	1	1				
23. Coronary artery disease	1			1		
2 2 92 05 00					*	
Totals	239	126	70	28	15	

TABLE IX.-CARDIO-VASCULAR DISEASES.

TABLE X.-DISEASES OF THE NERVOUS SYSTEM.

	Cas	ES TR	EATEI 1925	ING				
DISEASES	Discharged				scharged Died		ed	REMARKS
		М.	F.	м.	F.			
 Diseases of the Meninges— Meningitis Subarachnoid hæmorrhage Extradural hæmorrhage Endothelioma of falx	3 2 1 1 1	 1 1	3		 2 1	s. Newbalar en 9. Mesider's syn 10. Newal diage		
 Diseases of the Brain— (i) Cerebral tumour	$12 \\ 1 \\ 2 \\ 1 \\ 9 \\ 1 \\ 11 \\ 9 \\ 4$	2 5 1 5 4 4	3 1 2 4 5 	5 1 	2	10. Nyaithenia 0 10. Pasathenia 0 10. Pasathenia 0 10. Pasathenia 0 10. Pasathenia 0		
 3. Diseases of the spinal cord— (i) Meningo-myelitis		3 2 1 2 1 5 7	1 9 1 2 	 1	 	 Benermana Becqui tabes Becqui tabes Becqui tabes Becqui tabes 		
 4. Diseases of the Nerves— (i) Peripheral neuritis (ii) Bell's palsy (iii) Sciatica (iv) Neuralgia (v) Trigeminal neuralgia 	$ \begin{array}{c} 4 \\ 1 \\ 9 \\ 2 \\ 1 \end{array} $	1 1 7 	3 2 1	··· ··· ···	···· ··· ···			
 5. Functional— (i) Functional nervous disorder (ii) Neurasthenia (iii) Hysteria (iv) Facial tic (v) Spasmodic torticollis (vi) Migraine (vii) Epilepsy 	13 18 2 1 1 2 9	3 7 1 1 3	$ \begin{array}{c} 10 \\ 11 \\ 1 \\ 1 \\ 1 \\ 1 \\ 6 \end{array} $	···· ··· ···	···· ··· ···			
6. Chorea	25	7	18					
7. Huntington's chorea	1		1					

DISEASES OF THE NERVOUS SYSTEM-continued.

	Сл	SES T	REATE 1925.			
DISEASES	Total	Discharged		Died		REMARKS
	Totai	М.	F.	М.	F.	
8. Vestibular vertigo	1		1			te ter entrette 1
9. Ménière's syndrome	1	1				andras (a
 10. Mental disorders— (i) Mental deficiency (ii) Amentia (iii) Dementia (iv) Delirium tremens. (v) Paranoia 	2 1 2 1 1	1 1 1	1		···· ··· ···	
11. Myasthenia gravis	2	1	1	1		1-1-1-0 12
12. Primary myopathy	2	2				
13. Transient amauroses	1	1				
14. Papilloedema	4	2	2			
15. Angioneurotic œdema	1		1			
16. Neuromata	1	1				aminale (s)
17. Sacral tabes	1		1			and the
18. Hæmatorachis	1		1	'		approved by the
19. Charcot joint	1	1				- (in) Tabase
Pro Comberta reaction of the second s						
10. Thomas in all in a start				Innue		in Michael
						Press (i) Press
Totals	199	87	108	7	7	Pastalanti A

73

	And the second s	CASES TREATED DURING					
	DISEASES	Total	Disch	arged	Die	ed	REMARKS
			М.	F.	м.	F.	
1. Twisted derr	noid ovarian cyst	1		1			
	varian cyst	2		2			2. Catalochyoe
3. Pregnancy .	1	4		4			nels morner . H-
4. ? Carcinoma	of uterus	1				1	Lang book at
5. Carcinoma o	f cervix	1		1			
6. Hyperemesis	s	1		1			
7. Sterility		1		1			
8. Salpingitis .				1			
9. Vaginitis		1		1			
1							
- Annines							
an conversion							
						1	
an the spatio							
a series							
and the second							
			-				
		_		_			-
	Totals	. 13		12		1	

TABLE XI.-GYNÆCOLOGICAL AND OBSTETRICAL CASES ADMITTED TO MEDICAL WARDS.

TABLE XII.—POISONS.

Cause a manual de la company	CA	SES TR	EATE 1925	D DUI	RING	
DISEASES		Discharged		Died		REMARKS
		М.	F.	М.	F.	
1. Luminal	1	1				Investo Desnerarte 1
2. Paraldehyde	1		1			re microliets
3. Thyreid gland	1		1			. S. Frequency
4. Food	3	3 1				· · · Carcimana
	1	-				N Carlicome of
11 Manufacture Proved Street Contraction of the Street Str			10.00			alles benerits of
The Production of the Case of						A Vadalian
and the second						
a manual sales and a local sales and						
15. Dermandin						
The Charles parties again and a state of						
		1				
		-				
Totals	7	5	2			

•

	NG					
DISEASES.	Discharged		Die	d	REMARKS	
		м.	F.		F.	annin in
1. Periostitis	1	1				
2. Hypertrophic osteoarthropathy	1		1			
3. Epiphysitis	1	*	1			
4. Osteitis deformans	1		1			
5. Osteomyelitis of rib	1			1		
6. Sclerodermia	1	1	5			TREATERS A.
7. Erythema nodosum	1		1			
8. Mastoid	2	1	1			Rumus
9. Otitis media	1	1				
10. Lymphosarcomatosis	3		1	1	1	
11. Teratoma testis	1	1				
12. Melanotic sarcoma	1				1	14
13. Carcinoma of pelvis	1		1			
14. Abdominal tumour	1	1				-oarao +
15. Carcinoma of prostate	2	2				Davies (
16. Granuloma of bladder	1	1				
17. Endothelioma of thigh	1		1			
18. Muscular strain	1		1			S. Salasting
19. Cœliac disease	1	1				
20. Convulsions	2	1			1	Charles and Charles
21. Parotitis			1			
22. Lumbar pain		2				
23. Chronic abscess of neck		1				
24. Effort syndrome		1				- merilina
25. Nil abnormal detected			5			
26. Umbilical hernia		1	1			
27. Cleft palate					1	
28. Tetanus		1				
29. Non compos mentis	1		1			
30. Lumbago	2	1	1			
31. Caisson disease	2	2				
or calson mouse minimum minimum mini	-					
Total	43	19	18	2	4	

TABLE XIII.-VARIOUS.

Part II. CASE INDEX.

TABLE I.

GENERAL INFECTIVE DISEASES INCLUDING ACUTE SPECIFICS.

1. ENTERIC FEVER.

P.—Female, 2653 (B. typhosus, no post-mortem). B.—Female, 1369, 2483 (Para B.). E.—Male, 2514 (Para B, epiphysitis). E.-Female, 768 (broncho-pneumonia).

2. TETANUS.

E.-Male, 3711 (recovered).

3. RHEUMATOID ARTHRITIS.

S.—Female, 3947/24, 657, 1168, 1217, 1896 (mitral regur-gitation; ? splenic anæmia), 2189, 2508 (temporo-maxillary), 2125, 3448, 3624 (mitral regurgitation).

P.--Female, 4652/24, 389.

B.—Female, 1475, 1917, 4140. E.—Female, 3548, 4590 (achondroplasia).

OSTEO-ARTHRITIS.

S.-Male, 948 (spine; Albee's operation, G. W.), 1567, 3706 (right shoulder); Female, 1958.

P. Male, 1678; Female, 3985/24, 101.

B.-Male, 550; Female, 16. E.-Male, 2388 (manipulation, G. W.); Female, 1030, 3622 (rheumatic effusion, both knees; Wassermann reaction negative; extraction of teeth).

5. ARTHRITIS.

S.-Female, 421.

P.-Male, 4401, 809; Female, 3251 (old anterior poliomyelitis).

B.—Female, 220, 3539 (gonococcal).

E.-Male, 4546/24, 417; Female, 4491/24.

6. ACUTE RHEUMATISM.

S.-Male, 1969; Female, 2167, 2755 (subacute).

P. Male, 195, 775, 1802, 2620 (subacute), 3865; Female, 259 (carditis), 484, 903, 1137, 1368, 2019, 2072, 2160, 2437 (endocarditis, pericarditis, no post-mortem), 2672, 2677 (arthritis, carditis), 2898, 3570, 3763 (mitral stenosis).

B.-Male, 1900 (muscular), 2748 (mitral regurgitation; fluid right knee).

B.-Female, 2218 (abscess of breast; drainage, S. U.). E.-Male, 1550, 2268; Female, 4, 3453.

7. GLANDULAR LYMPHATIC ENLARGEMENT. P.—Male, 218.

8. INFLUENZA.

S.—Male, 3425 (pyorrhœa). P.—Male, 532; Female, 4315. B.—Male, 331. E.—Female, 3794. L.—Male, 4354 (basal artery thrombosis, *post-mortem* 237), 1281.

9. PERTUSSIS.

P.—Male, 1746 (broncho-pneumonia).

10. CONTINUED FEVER.

S.—Male, 2283 (? endocarditis, streptococci in blood). P.—Male, 2752 (secondary gluteal abscess, bronchopneumonia).

11. PELIOSIS RHEUMATICA.

S.—Female, 3365.

TABLE II.

TUBERCULOSIS.

I. MILIARY.

S.-Male, 3965/24 (with tuberculous pleural effusion).

2. PULMONARY.

S.—Male, 3605/24 (hæmoptysis), 196, 812, 934, 1015 (postmortem 73), 1325 (no post-mortem), 1420 (no tubercle bacilli found), 1540 (post-mortem 97), 1541 (post-mortem 116), 2013, 2216 (malignant endocarditis, post-mortem 129), 2278, 4365, 4393, 4461 (patent ductus arteriosus, empyema); Female, 797 (renal calculus), 863 (post-mortem 84), 1053, 1239, 1276 (no post-mortem), 1332 (post-mortem 86), 1425, 1426, 1500, 1744, 1750, 1777, 1783, 1854 (pleural effusion; empyema; resection of rib, G. W.; post-mortem 173), 1997 left artificial pneumothorax), 2002 (artificial pneumothorax tried), 3744 (left artificial pneumothorax, no post-mortem), 4384, 4474 (pregnant).

P.-Male, 184, 245, 3604 (tuberculous enteritis, postmortem 197); Female, 956, 1225, 3506 (tuberculous enteritis, post-mortem 198).

B.—Male, 4091/24, 4473/24, 84 (diabetes, hæmoptysis, no post-mortem), 179 (post-mortem 17), 204 (empyema, amyloid disease), 799, 2394 (right artificial pneumothorax), 2761 (tuberculous broncho-pneumonia, post-mortem 158), 2943 (tubercle bacilli present, right artificial pneumothorax), 3035, 3089, 3167 (left artificial pneumothorax), 3562, (postmortem 216), 3691 (ischio-rectal abscess, drained, S. U.), 2. PULMONARY (continued).

4187; Female, 4664/24 (with empyema, artificial pneumothorax, post-mortem 6/25), 4080/24 (no post-mortem), 542, 698 (intestinal obstruction, tuberculous enteritis, *post-mortem* 58), 735 (fits), 793, 2800, 2927, 3161 (left artificial pneumothorax), 3162 (right artificial pneumothorax), 3404, 3904 (ulceration of larynx, *post-mortem* 221), 4570 (diabetes, post-mortem 255).

E.-Male, 3330/24 (sanocrysin; glands of neck excised, E. K. M.), 694 (myxœdema), 2285, 3946 (Addison's disease, post-mortem 247); Female, 3830/24 (sanocrysin), 710, 1833.

3. PERITONITIS.

S.—Female, 3633 (laparotomy, S. U.). P.-Male, 605, 609. B.-Male, 4287/24. E.-Female, 3779/24, 1768.

4. GLANDULAR.

P.-Male, 3584; Female, 4036.

E.-Female, 1611 (ulceration, post-mortem 98), 1797 (pulmonary tuberculosis, Bazin's disease).

5. TABES MESENTERICA.

W.—Female, 3091 (old fracture fifth lumbar vertebra).

6. MENINGITIS.

S.—Female, 1745 (no post-mortem). P.—Male, 674 (post-mortem 54), 888 (post-mortem 61, miliary tuberculosis), 3521 (no post-mortem); Female, 1382 (no post-mortem), 1528 (no post-mortem).

B.-Female, 4020 (post-mortem 213).

E.-Male, 1715 (post-mortem 00).

W.-Female, 335 (primary, Fallopian tube, post-mortem 31).

7. SPINE.

S.-Female, 4092. P.-Male, 1806. E.-Male, 4558/24 (plaster, G. W.).

8. PSOAS ABSCESS.

B.-Female, 3975 (ascites, amyloid disease, post-mortem 227).

o. LARYNGITIS.

L.-Male, 3193.

10. ABSCESS OF THIGH.

S.-Male, 3200 (operation, G. W.).

TABLE III.

CONSTITUTIONAL AND METABOLIC DISEASES AND DISEASES OF THE DUCTLESS GLANDS.

I. DIABETES MELLITUS.

S.—Male, 4364/24, 561, 815, 1247, 1898, 3725, 4034 (septic tonsils), 4174; Female, 4260/24, 38 (retinitis), 126, 370, 602, 940, 2017, 2424, 2667, 2707 (hyperpiesia), 3480, 3611 (rheumatoid arthritis), 3727.

P.-Male, 4259/24, 35 (post-mortem 5), 927 (empyema, post-mortem 62), 921, 1361, 2173, 3296; Female, 1508.

W.-Female, 968 (psychasthenia).

B.-Male, 618, 747, 1344 (gangrene of toe).

B.—Female, 2188, 2944, 3259, 3742.

E.—Male, 6, 639, 771, 807 (gangrene right foot), 905, 1470, 1892, 2100, 2850, 3245 (bilateral glaucoma), 3718 (pulmonary tuberculosis, peripheral neuritis), 4119, 4286 (carbuncles), 3991, 4476.

E.—Female, 623 (gangrene; detached retinæ; operation, G. W.; *post-mortem* 46), 4640/24, 647 (osteo-arthritis), 1038 (cellulitis left foot), 261; 2253, 3212 (no *post-mortem*), 4392.

2. DIABETES INSIPIDUS.

B.—Female, 3939.

3. SPLENIC ANÆMIA.

B.—Female, 697 (splenectomy, S. U.). E.—Male, 4059/24 (splenectomy, S. U.).

4. GRAVES' DISEASE.

S.-Male, 360, 3540.

S.—Female, 152 (acute abdominal symptoms), 1926, 2716 (incomplete, enlarged tonsils).

P.—Male, 1521 (D.A.H.); Female, 410, 468 (neuritis), 914 (hemithyroidectomy, W. T.; *post-mortem* 81), 1094 (tonsillectomy).

B.—Male, 2316.

B.—Female, 4386/24 (diabetes), 1976, 2501, 2977 (early), 3426, 4607.

E.—Male, 465, 3573 (thyroidectomy, W. T.); Female, 115 (right hemithyroidectomy, W. T.), 226, 548, 655, 862 (ligature thyroid arteries, E. K. M.), 1262 (hemithyroidectomy, W. T.), 2800 (thyroidectomy, E. K. M.), 3146.

L.—Male, 1157 (tonsillectomy), 1477 (thyroidectomy, E. K. M.); Female, 2856 (auricular fibrillation; thyroidectomy, W. T.; quinidine).

W.-Female, 2875.

80

5. OBESITY.

S.—Male, 495 (? pituitary); Female, 1033. P.—Female, 3483. B.—Female, 1583. E.—Female, 1994, 2818.

6. MYXŒDEMA.

E.-Female, 644.

7. GOUT.

P.—Male, 761, 3726. E.—Male, 2960; Female, 2166.

8. CRETINISM.

P.-Female, 4026/24, 1859.

9. DEBILITY.

S.—Female, 112, 227, 4505, 4595. B.—Male, 177; Female, 4513/24. L.—Female, 3274 (following blood donation).

10. MARASMUS.

P.-Male, 823, 952, 1419, 1591, 1683 (no post-mortem); Female, 667, 866, 1460, 1858, 4327 (no post-moriem).

11. ADDISON'S DISEASE.

B.—Male, 2657.

12. MONGOLISM.

P.-Female, 2545.

13. GOITRE.

S.—Female, 1584. P.—Female, 3301 (colloid). B.—Female, 1194 (parenchymatous). E.—Female, 2518, 4269 (intrathoracic; removal, W. T.). W.—Female, 3066 (thyroidectomy, S. U., no *postmortem*).

14. STATIC ŒDEMA.

P.-Female, 886.

15. ACROMEGALY.

B.—Female, 3482. E.—Female, 2198 (hyperpiesia).

16. ACHOLURIC JAUNDICE.

E.—Female, 1136 (splenectomy and cholecystectomy, G. W.).

TABLE IV.

DISEASES OF THE ALIMENTARY TRACT.

I. STOMATITIS.

P.-Male, 822.

2. DISEASES OF TONSILS.

S.—Female, 3092 (enucleation).

P.—Male, 2390 (with adenoids, tonsillectomy); Female, 1274 (D.A.H.), 4212 (enucleation, G. S. H.).

B.-Male, 1899, 2848.

E.—Female, 349, 4084 (rheumatism; heart enlarged; tonsillectomy, G. S. H.).

3. DENTAL CARIES.

S.—Male, 2523 (debility, total extraction).

4. ŒSOPHAGEAL SPASM.

E.-Male, 3060 (? cause, dilatation); Female, 4669/24.

5. CARCINOMA OF ESOPHAGUS.

S.-Male, 3917.

P.-Female, 216 (post-mortem 12).

B.—Male, 4564/24, 554 (gastrostomy, G. W.), 1663 (gastrostomy; œsophagoscopy and dilatation, G. W.), 2923 (gastroscopy, G. W.), 3719 (gastrostomy, W. T.), 4516 (gastrostomy, E. K. M., *post-mortem* 251); Female, 2537 (gastrostomy; transpleural exploration, G W.).

6. DISORDERS OF STOMACH.

i. Dyspepsia.

S.—Male, 228 (flatulent, old thoracoplasty); Female, 4425/24, 582, 1644, 1778.

P.—Female, 4379 (nervous).

B.—Male, 197.

B.-Female, 412.

E.--Male, 4391/24, 377, 1647; Female, 241.

ii. Gastric neurosis.

S.-Male, 2603 (constipation).

P.-Female, 1563, 2460.

B.—Male, 198, 440, 767, 1404, 3973, 4171; Female, 3888/ 24, 4666/24, 106, 758, 1139, 1349, 1589, 1692, 1616, 1911, 2719, 3068, 4013, 4104.

E.—Male, 1219.

iii. Gastric irritability.

F

B.—Male, 1779

iv. Abdominal pain. ? Cause.

S.—Female, 1196.

P.-Male, 463; Female, 91.

B.—Male, 4665/24, 2084, 2464, 2524 (urticaria), 3094 (following gastro-enterostomy), 4228 (retroverted uterus).) E.—Male, 1340. v. Hæmatemesis.

B.-Female, 4227/24 (laparotomy, E. K. M.), 2311.

E.—Female, 1089.

L.-Male, 2103, 3830 (readmission; laparotomy, G. W.; adhesions round gall-bladder; appendicectomy).

W.—Female, 1160.

vi. Gastritis, chronic.

P.—Male, 4397/24, 4398/24, 1406 (mastoid operation, H. T.), 3248; Female, 4584/24, 741, 776, 3375.

B.-Male, 2652, 3405, 3984 (appendicectomy, E. K. M.), 4258.

E.-Male, 168.

vii. Gastric ulcer.

S.—Male, 4149/24 (chronic laryngitis), 133 (with melæna), 857 (?), 1070, 2842 (pyorrhœa), 2586 (nasal obstruction), 2909 (gastro-enterostomy, G. W.), 3499, 3535, 3692 (gastroscopy; gastro-enterostomy, G. W.).

S.—Female, 37, 320 (gastro-enterostomy, G. W.), 757, 1205 (mitral and aortic disease), 1278, 4007 (sleeve resection, G. W.).

P.—Male, 1944 (pylorospasm), 3808 (enlarged heart), 3811 (kyphosis): Female, 4221/24 (laparotomy, G. W.), 47 (resection, G. W.), 2117 (excision, G. W.), 3129.

B.—Male, 3819/24 (gastroscopy and excision, G. W.), 4115/24 (gastroscopy, G. W.), 733 (perforated; gastrojejunostomy, E. K. M.), 814 (gastro-enterostomy, G. W.), 1578 (gastro-enterostomy, *post-mortem* 102), 1662 (carcinoma, blood transfusion, *post-mortem* 111), 2281 (gastro-enterostomy, G. W.), 3919, 3779 (gastro-enterostomy, G. W.), 4260; Female, 4583/24, 4474/24, 900, 1464, 2168, 2457, 2669, 3498.

E.—Male, 1100, 2196 (resection, E. K. M.; post operative broncho-pneumonia; *post-mortem* 133), 2213, 3609, 719 (resection, E. K. M.); Female, 789, 1817, 3941 (hourglass).

· viii. Carcinoma of stomach.

S.—Male, 4521/24 (post-mortem 11), 83, 270 (melæna), 2594 (extraction of teeth), 2912 (no post-mortem); Female, 4477/24, 395 (post-mortem 50), 556 (readmission), 2634 (carcinoma; sigmoid colon; cæcostomy and resection, E. K. M), 3890, 4196 (post-mortem 225).

P.-Female, 1776.

B.—Male, 997 (*post-mortem* 88), 1284, 1315 (partial gastrectomy, G. W.), 2045 (laparotomy, G. W.; inoperable), 3809 (resection, S. U.; *post-mortem* 229), 3481 (laparotomy, E. K. M.; inoperable), 4136; Female, 3008 (partial gastrectomy, E. K. M.; *post-mortem* 164), 3205 (leather bottle), 3229.

E.-Male, 2713 (*post-mortem* 156), 3770, 3812; Female, 21 (laparotomy, E. K. M.), 685, 2564 (*post-mortem* 151).

ix. Gastric dilatation.

B.—Male, 885.

^{6.} DISORDERS OF STOMACH—(continued).

6. DISORDERS OF STOMACH-(continued).

x. Pyloric stenosis.

S.—Male, 1891.

P.-Male, 1073 (? carcinoma).

B.-Male, 3190.

E.-Male, 1500 (hypochlorhydria), 1525.

xi. Pylorospasm.

P.-Male, 4008 (laparotomy, S. U.; no post-mortem).

xii. Vomiting.

S.-Male, 4507 (recurrent and functional, attributed to coal gas fumes).

xiii. Diverticulum of stomach.

B.-Female, 2824 (laparotomy, E. K. M.).

7. DUODENAL ULCER.

S.-Male, 1122, 2809 (Wassermann reaction positive), 4145 (gastro-enterostomy, S. U.), 4153, 4318; Female, 2348 (excision, E. K. M.).

P.—Male, 788 (sleeve resection, G. W.), 3801.
B.—Male, 1040 (gastro-enterostomy, G. W.; *post-mortem* 83), 739, 1602 (?), 1604 (resection, E. K. M.), 2209, 3485.
3497 (perforated; gastro-enterostomy, G. W.; *post-mortem* 181).

E.—Male, 450, 559, 1804 (*post-mortem* 100), 3555, 4434. L.—Male, 3349 (gastro-enterostomy; appendicectomy, G. W.).

8. PERIGASTRIC ADHESIONS.

B.—Female, 1362.

9. APPENDICITIS.

S.-Female, 4198 (calcareous glands; laparotomy, S. U.). P.-Male, 4463/24 (?), 1902 (drainage, appendicectomy, G. W.).

B.-Male, 715, 3821; Female, 1161 (appendicectomy, salpingectomy, G. W.).

E.-Male, 898.

10. ENTERITIS.

S.-Male, 3593 (old pulmonary tuberculosis).

P.-Male, 2016 (worms), 3235 (Lamblia intestinalis found); Female, 3374. B.-Male, 1684.

E.__Male, 1707.

11. CHRONIC INTESTINAL OBSTRUCTION.

E.—Male, 58.

12. COLITIS.

S.-Male, 3495 (stasis); Female, 603 (mucous), 1444 (mucous).

P.—Female, 4317/24 (ulcerative), 200 (ulcerative), 470 (ulcerative), 1761 (ulcerative, readmission).

B.—Female, 2048 (colonic spasm, sarcoma of eye), 3627, 3881 (spastic colon).

E.-Male, 3056 (thickened colon after dysentery); Female, 2257 (post-mortem 166), 3264 (congenital deformity of hands; adenoma of thyroid; removal, G. W.).

13. CARCINOMA OF COLON.

P.-Male, 4240/24 (cæcostomy; resection, G. W.). B.-Male, 3995. E.-Female, 161 (transverse colostomy, S. U.).

14. PERFORATION OF BOWEL.

S.—Female, 1308 (laparotomy, G. W.; post-mortem 77).

15. CONSTIPATION.

S.-Male, 2067, 2728, 2042, 4410; Female, 1515 (pregnant), 4305.

-Male, 2648 (? Hirschsprung's disease); Female, 242, P.-2009, 3829.

B.-Male, 449; Female, 833, 1446, 2121.

E.-Male, 40, 3256; Female, 504, 821, 847, 1556, 3802, 4394.

L.-Male, 3530.

16. HÆMORRHOIDS.

P.-Female, 1524 (secondary anæmia; ligature, S. U.).

17. PROCTITIS.

S.-Male, 423.

18. CARCINOMA OF RECTUM.

S.-Male, 440 (colostomy, G. W.). B.-Male, 3540.

10. DIARRHŒA.

B.—Female, 445, 3828 (? cause), 2843.

20. GASTRO-ENTERITIS.

P.-Male, 4654/24, 2010 (stomatitis), 2197, 2304, 2475 (post-mortem 148), 2480 (post-mortem 143), 2637, 3012 (no post-mortem), 3289, 3441, 3774, 4006 (post-mortem 214); Female, 4429/24, 229, 1995 (rickets), 2284, 2428, 2754, 2769 meningitis (post-mortem 153), 2989, 3036 (whooping-cough), 3341 (post-mortem 169), 4097.

21. VISCEROPTOSIS.

S.-Female, 211, 1068, 1181, 1270, 1443, 2462, 3231 (pyorrhœa), 3500, 3710, 4161. B.—Female, 1894.

E.-Female, 481, 791, 3002 (abdominal belt), 4204.

22. ABDOMINAL NEOPLASM.

S .- Male, 3536 (primary unknown).

23. PSEUDOCYESIS.

P.-Female, 1807.

24. TAPEWORM.

P.—Female, 607. E.—Female, 2072.

25.—SPRUE.

P.—Male, 3140.

26. ABDOMINAL INJURY. B.—Male, 1865.

27. COLONIC NEUROSIS. B.—Female, 4009/24.

28. EPISTAXIS.

S.—Male, 1719.

TABLE V.

DISEASES OF THE LIVER, GALL-BLADDER AND BILE PASSAGES, SPLEEN, PANCREAS AND PERITONEUM.

I. JAUNDICE.

S.—Female, 3325 (catarrhal).

P.—Male, 1445, 4165 (catarrhal), 4444 (catarrhal); Female, 4412/24, 011 (? infective + liver and spleen), 3017 (catarrhal coli bacilluria). B.—Female, 1132.

2. CHOLECYSTITIS.

S.—Female, 130, 498 (? carcinoma).

P.-Male, 1199, 1438.

- E.-Female, 1449 (cholecystectomy, G. W.), 3786.
- W.—Female, 2406.

3. CHOLELITHIASIS.

S.—Male, 626 (cholecystectomy, no *post-mortem*); Female, 1948, 3069.

P.—Male, 1513 (cholecystectomy, G. W.): Female, 2509, 3937, 4245 (cholecystectomy, G. W.).

B.—Male, 1265, 1725, 363, 2108 (laparotomy, S. U.); Female, 181, 2027 (cholecystectomy, S. U.), 2673, 3044, 3073, 3701 (cholecystectomy, S. U.), 4001.

E.—Female, 794 (?).

4. CIRRHOSIS OF LIVER.

S.-Male, 3384 (post-mortem 183), 4479 (hæmatemesis, post-mortem 245),

P.—Female, 2543 (ascites), 2786 (syphilis, ascites), 284c (ascites, paracentesis).

B.—Female, 75, 553 (and pancreas, 4057) (paracentesis). E.—Male, 2830 (*post-mortem* 230); Female, 919.

5. CARCINOMA OF LIVER.

S.—Female, 1625 (laparotomy, G. W.). P.—Male, 873 (primary, *post-mortem* 68).

6. CARCINOMA COMMON BILE DUCT.

E.-Male, 4594/24 (laparotomy, G. W., post-mortem 10/25).

7. FAMILY JAUNDICE.

P.-Male, 3983; Female, 3032.

8. BANTI'S DISEASE.

P:-Female, 1348, 3488 (splenectomy, G. W., peritonitis, *post-mortem* 207). L.-Male, 2007.

9. ENLARGEMENT OF LIVER.

S.-Male, 3731.

10. ACUTE NECROSIS OF LIVER.

W.—Female, 1630 (no *post-mortem*, bilateral papillœdema).

11. SPLENOMEGALY.

P.-Male, 3883 (? cause).

12. CARCINOMA OF PANCREAS.

S.—Male, 1437 (post-mortem 115), 4261 (post-mortem 252). P.—Male, 2362 (head), 2709 (head, post-mortem 103).

B.—Male, 52 (no *post-mortem*), 2534 (?); Female, 3643 (cholecystgastrostomy, S. U.), 3956 (cholecystgastrostomy, G. W.).

E.-Male, 180 (post-mortem 22); Female, 3217 (secondary stomach, transverse colostomy, jaundice, post-mortem 171).

13. PERITONITIS.

P.—Female, 3699 (pneumococcal, post-mortem 196).

14. ASCITES.

S.-Male, 2008 (? Pick's disease).

TABLE VI.

DISEASES OF THE RESPIRATORY SYSTEM AND MEDIASTINUM.

I. LARYNGEAL SPASM.

P.—Female, 24.

2. BRONCHITIS.

S.-Male, 1532 (deflected septum), 2280, 4500 (laryngitis); Female, 1193, 1566 (functional aphonia), 1877, 1530 (with asthma; submucous resection, H. T.), 2982 (with emphysema), 3644.

P.-Male, 4612/24, 4617/24, 311 (emphysema), 105, 536 (post-mortem 51, purulent), 677, 1091, 2195 (emphysema), 2037 (with emphysema), 2178, 3104, 3512 (with emphysema, ? gastric ulcer), 4583 (convulsions); Female, 4427/2. (pleurisy), 317 (emphysema), 1103 (asthma and emphysema), 1279 (with asthma), 1962, 3027, 3131, 3376, 3902, 4210.

B.—Female, 950 (asthma), 4260.

E.-Male, 4602/24 (emphysema), 60 (with emphysema and heart failure, post-mortem 4); Female, 1601, 3800.

3. LOBAR PNEUMONIA.

S.-Male, 2467 (ozæna); Female, 286, 1977 (septicæmia, post-mortem 114).

P.-Male, 587 (with effusion), 774, 2227, 2360, 2754 (pneumococcal peritonitis, drainage, *post-mortem* 149), 2896, 3663, 4219; Female, 4638/24 (with effusion, *post-mortem* 7/25), 1153 (pleurisy), 2880, 3992.

B.-Male, 4636/24, 1258 (abscess of lung), 1535 (no postmortem); Female, 408, 589, 2473 (post-mortem 137).

E.-Male, 4599/24, 549, 1206, 1600 (no post-mortem); Female, 3923 (double), 4503 (empyema, pericarditis, postmortem 248).

L.-Male, 3501; Female, 523.

4. BRONCHO-PNEUMONIA.

S.-Male, 1681 (post-mortem 91), 2244 (post-mortem 127); Female, 987 (with fibrosis).

P.-Male, 4457/24, 1134, 1293, 1649, 2380, 2455, 2519, 2825, 3279, 3280, 3314, 3660, 4149, 4199, 4295 (diarrhœa, postmortem 240), 4240 (pleural effusion), 4301; Female, 183, 44, 310, 737, 1135, 1429, 1573, 1621, 2452, 2949, 3114, 4117, 4149 (bronchitis, *post-mortem* 222). B.—Male, 562 (no *post-mortem*). E.—Male, 855 (no *post-mortem*), 1860.

5. INFLUENZAL PNEUMONIA.

S.-Male, 3707 (spontaneous pneumothorax, pos'-mortem 206).

P.-Male, 1207; Female, 390.

E.-Male, 409, 2092 (hæmorrhagic, post-mortem 119).

6. BRONCHIECTASIS.

S.-Male, 1301, 4116 (acute bronchitis); Female, 4311.

P.—Female, 4481/24, 3411 (early ?). B.—Male, 3507 (fibroid lung); Female, 332, (hæmoptysis).

E.-Male, 4618 (amyloid disease, ascites, post-mortem 250).

7. Abscess of Lung.

S.—Male, 205 (right artificial pneumothorax), 1511 (artificial pneumothorax); Female, 3757 (empyema; resection rib, G.W.; post-mortem 226).

P.-Male, 1427 (exploration and drainage, G. W.: postmortem 130).

8. NEOPLASM OF LUNG.

S.-Male, 835, 2279 (readmission).

B.—Male, 1032 (?).

E.—Male, 2184 (secondary sarcoma).

9. PULMONARY FIBROSIS.

S.-Male, 2113 (hæmoptysis), 1617 (no tubercle bacilli, no post-mortem), 2238 (no tubercle bacilli), 3224 (no tubercle bacilli); Female, 2675 (?bronchiectasis).

P.—Male, 3004; Female, 2777 (bronchiectasis). B.—Male, 68, 1922, 3406 (no tubercle bacilli).

E.-Male, 1967, 3585; Female, 3556, 4080 (bronchiectasis).

10. CARCINOMA OF BRONCHUS.

B.-Male, 273 (post-mortem 16), 1561 (post-mortem 135). E.--Male, 516 (post-mortem 47), 3486 (post-mortem 190).

II. MEDIASTINAL TUMOUR.

S.—Male, 571 (obstruction right bronchus), 3188 (radium),

3717; Female, 3357. B.—Male, 1816; Female, 4634/24 (secondary). E.—Male, 370 (*post-mortem* 21), 3574 (*post-mortem* 193), 1774 (obstruction superior vena cava).

12. EMPYEMA.

S.-Male, 3612/24 (pneumococcal; drainage, S. U.); 1222 (resection of rib, G. W.).

P.-Male, 374 (staphylococcal; drainage, G. W.), 1097 (staphylococcal; drainage, G. W.); Female, 4240/24 (pneumococcal; drainage, G. W.).

B.-Male, 1299 (pneumococcal; resection rib, S. U.; postmortem 85), 2237 (old artificial pneumothorax); Female, 342 (pneumococcal; drainage, G. W.), 2820 (pneumococcal, resection rib, (no post-mortem).

13. SPONTANEOUS PNEUMOTHORAX.

E.-Female, 4560/24.

14. PLEURISY.

S.—Male, 4668/24 (with effusion, artificial pneumothorax), 2384. (with effusion), 3019 (with effusion), 3793 (with effusion), 4933 (with effusion, recurrent); Female, 725 (with (effusion), 2071 (with effusion, *nil grown*).

P.—Male, 3766/24 (with effusion), 4374/24, 391 (with effusion), 451, 627 (with effusion), 867 (with effusion), 1324 (with effusion), 2164, 2500 (with effusion), 2553 (with effusion; paracentesis, ? aneurysm, ? neoplasm), 3612; Female, 2039 (with effusion), 2089 (empyema; drainage, G. W.).

B.-Male, 899 (with effusion), 4398; Female, 4355 (with effusion).

E.-Male, 1008 (with effusion); Female, 4348/24 (with effusion), 2091 (with effusion, no tubercle bacilli).

L.-Male, 3070 (diaphragmatic).

W.-Female, 3174.

15. HÆMOTHORAX.

S.-Female, 4369/24 (? carcinoma).

16. THICKENED PLEURA.

S.—Male, 2215, 2459. P.—Male, 3386.

17. PLEURAL ADHESIONS.

E.-Female, 2453.

18. ASTHMA.

P.—Female, 1479. S.—Female, 3916. B.—Female, 3517. L.—Male, 127.

10. HÆMOPTYSIS.

S.—Female, 1626 (simple consumption). P.—Female, 2920 (no tubercle bacilli), 3844 (? pulmonary tuberculosis, Wassermann reaction positive). L.—Male, 279.

TABLE VII.

DISEASES OF THE KIDNEY AND GENITO-URINARY SYSTEM.

I. NEPHRITIS, ACUTE.

P.—Male, 2444 (with urethral stricture); Female, 224, 1086, 1933 (subacute).

B.—Male, 1946 (blood and pus, blood-urea 72 mgms); Female, 4561/24 (blood-urea 50 mgms), 419.

E.—Female, 1450 (of pregnancy), 1632 (pregnant, postmortem 94).

L.-Male, 2200 (subacute).

2. NEPHRITIS, CHRONIC.

S.-Male, 315 (suprapubic cystotomy; decapsulation of kidneys, G. W.; post-mortem 19).

P.-Male, 113, 942, 1067 (parenchymatous, post-mortem 78), 4069; Female, 1819, 1912.

B.—Male, 4324/24, 4389/24, 3011 (parenchymatous; de-capsulation, G. W.), 3043 (parenchymatous). E.—Male, 309, 1367 (broncho-pneumonia, ascites, *post-mortem* 79); Female, 1343, 1910, 2297, 1373 (parenchymatous).

L.—Male, 3363 (interstitial), 3999 (interstitial).

3. ALBUMINURIA.

S.—Female, 1328 (? cause). P.—Female, 4296 (pregnancy). E.—Female, 3591 (pregnancy).

4. HÆMATURIA.

P.-Female, 3157, 4012 (readmission).

5. RENAL GLYCOSURIA.

S.-Female, 1501. P.—Female, 4082 (neuritis). B.-Male, 3674.

6. PYURIA.

S.—Female, 415 (staphylococcal). P.-Male, 2338 (? nephritis, ? G.P.I.).

7. POLYURIA.

P.-Female, 3080 (functional).

8. Coli Bacilluria.

P.-Female, 3558. B.-Male, 3914.

9. HYDRONEPHROSIS.

E.-Male, 3575 (pyelography; right nephrectomy, S. U.).

10. CONGENITAL CYSTIC DISEASE OF KIDNEYS.

B.-Female, 4230/24.

11. RENAL CALCULUS.

S.-Male, 1084, 1457, 3921.

B.—Female, 2173 (ureteral, pyonephrosis, uretero-lithotomy, F. J. B.), 3518.

E.-Male, 70 (nephrectomy, F. J. B.); Female, 1821.

12. PYELONEPHRITIS.

B.-Male, 871 (pyelography, F. J. B.).

13. PYELITIS.

B.—Female, 3247 (pregnancy). E.-Female, 4417/24, 402, 3843, 4622.

14. CYSTITIS. E.-Female, 4181. 15. VESICAL NEOPLASM. S.-Male, 3592. 16. DYSURIA. P.-Male, 666. 17. NOCTURNAL ENURESIS. P.-Male, 4335; Female, 4220/24, 411, 1726. L.-Male, 4571/24. 18. URÆMIA. P.-Male, 2052 (no post-mortem). E.—Female, 1350 (no post-mortem). 19. RENAL COLIC. P.-Female, 3577 (? cause; pyelography, G. W.). B.-Male, 2496. 20. NEPHROPTOSIS.

> S.-Female, 3065. W.-Male, 2025.

21. PERINEPHRIC HÆMORRHAGE. P.-Male, 2548.

TABLE VIII.

DISEASES OF THE BLOOD.

1. SYMPTOMATIC ANÆMIA.

S.-Female, 795. P.—Female, 1088. E.-Female, 1330, 4489 (cardiac dilatation).

2. PERNICIOUS ANÆMIA.

S.—Male, 1487, 3825, 3857. P.—Female, 2150 (blood transfusion twice, G. W.), 2681 (post-mortem 150).

B.-Male, 4046/24, 2712, 3714; Female, 754 (blood transfusion), 836, 2498 (subacute combined degeneration of cord).

3. APLASTIC ANÆMIA.

P.-Female, 3817 (post-mortem 231).

4. CHLOROSIS.

B.-Female, 4336/24.

5. LEUKÆMIA.

S.-Male, 947 (lymphocytic, post-mortem 65), 4074 (lymphocythæmia, large spleen); Female, 2008 (mixedcelled leucocythæmia).

P.—Male, 2013 (acute lymphatic leukanæmia). P.—Female, 3784. B.—Male, 748 (myeloid).

E.-Male, 3339 (myelogenous); Female, 1224 (chronic myeloid).

6. POLYCYTHÆMIA VERA.

E.-Male, 1674.

7. LYMPHADENOMA.

P.-Male, 4570 (X-ray), 3607.

B.—Male, 3105. E.—Female, 3794 (Pel-Ebstein syndrome), 4045 (readmission).

8. PURPURA.

S.-Male, 4071 (Henoch's, tonsillectomy); Female, 225, 792 (simplex, tonsillectomy)

P.-Male, 975 (hæmorrhagica), 3613 (hæmorrhagica).

L.—Male, 2841 (splenomegaly), 4244 (readmission).

9. ACETONÆMIA.

P.-Female, 2650.

10. SEPTICÆMIA.

B.-Male, 2468 (post-mortem 138).

TABLE IX.

CARDIO-VASCULAR DISEASES.

I. HYPERTENSION.

S.-Male, 4539/24, 3213 (dropsy), 3792, 3867 (no post-mortem), 3990 (delirium tremens, epileptic convulsions). S.—Female, 294, 591 (glycosuria, œdema), 1646, 2758 albuminuric retinitis), 3472 (blood-urea 158 mgms, postmortem 223).

P.-Female, 692.

B.-Female, 3765 (bronchitis).

E.-Male, 600 (renal disease).

L.-Male, 3701.

2. DISORDERS OF RHYTHM.

(i) Paroxysmal tachycardia:

S.-Male, 278, 724 (tonsillectomy).

- 2. DISORDERS OF RHYTHM—(continued).
 - (ii) Auricular fibrillation:
 - S.-Female, 4263.
 - P.-Male, 951.
 - P.—Female, 2004 (cyst of breast; removal, G. W.).
 - B.-Male, 2832; Female, 2055 (post-mortem 118).

E.-Male, 3694 (blood-pressure 190); Female, 4316/24, 985, 2058 (with failure), 2760.

L.—Male, 528 (bronchitis), 540, 3094, 3444 (bronchitis), 3453, 3657 (chronic bronchitis), 3918, 4113 (normal rhythm with quinidine), 4285 (bronchitis and asthma), 4361 (normal rhythm with quinidine), 4439, 4532, 4538; Female, 3243 (cerebral embolism, *post-mortem* refused).

(iii) Disordered action of heart:

S.—Female, 2343 (palpitation, tachycardia). B.—Male, 1176.

(iv) Auricular flutter:

E.—Female, 1453 (myocardial degeneration).

L.—Male, 414, 1014 (auricular fibrillation and aortic regurgitation), 1452, 2864 (readmission, auricular fibrillation and aortic regurgitation, *post-mortem* 177), 3659 (heart block, cardiac failure).

(v) Bradycardia:

L.-Female, 3819 (facial tic).

(vi) Sinus arythmia:

E.—Female, 4132 (general debility).

3. CONGENITAL HEART DISEASE.

P.—Male, 610, 1267, 1767 (red blood cells 11,000,000, clubbing), 4004 (*post-mortem* 218), 4397 (bronchitis). E.—Male, 93.

4. MITRAL STENOSIS.

S.—Female, 936 (*post-mortem* 64), 3084 (tachycardia), 4237 (tonsillectomy).

P.—Male, 4570/24, 1770 (aortic regurgitation, adherent pericardium), 2258 (rheumatic), 3151 (hemiplegia).

P.—Female, 3823/24 (with auricular fibrillation), 4166/24 (rheumatic endocarditis), 207 (with auricular fibrillation, *post-mortem* 24), 633 (rheumatic endocarditis), 778 (Reynaud's disease), 946 (with auricular fibrillation), 2561, 2821 (tonsillectomy), 3135 (uterine fibroids), 3476, 3542 (auricular fibrillation), 3944 (rheumatoid arthritis).

B.—Male, 2623; Female, 4622/24 (with auricular fibrillation, *post-mortem* 2/25), 494, 1074, 1390, 2151 (pregnant), 2362, 3758, 4350.

E.—Male, 3152; Female, 4402/24, 4592/24 (with auricular fibrillation), 518 (pregnant), 654 (abdominal pain), 662, 1245, 3333 (auricular fibrillation, embolus of coronary arteries, *post-mortem* 174), 3338 (pleural effusion, marked failure).

L.-Male, 164 (auricular fibrillation), 255 (post-mortem 32), 366, 428 (auricular fibrillation, post-mortem 36), 496 4. MITRAL STENOSIS-(continued).

(auricular fibrillation), 879, 937, 1131, 1182 (old hemiplegia), 1229 (hæmoptysis), 1706, 1825 (auricular fibrillation), 2270, 2536 (auricular fibrillation), 2579 (? gastric ulcer), 3195 (with hæmoptysis),) 3892 (auricular fibrillation and hæmoptysis), 3382 '(auricular fibrillation), 4352, 4373 (post-moriem 239), 4648, 4687 (no post-mortem).

L.-Female, 18 (post-mortem 80), 1523, 2600. (with auricular fibrillation), 2681 (with auricular fibrillation and failure).

W.-Female, 1657 (auricular fibrillation, cerebral embolus).

5. DOUBLE MITRAL DISEAEE.

S.-Male, 240 (with auricular fibrillation), 383 (with auricular fibrillation), 2172, 2269 (with aortic regurgitation), 2417 (with auricular fibrillation), 3807; Female, 1603 (tachycardia), 1830 (tonsillectomy, H. T.), 3206 (embolic hemiplegia), 3732 (rheumatoid arthritis, psoriasis).

B.-Male, 4205.

E.-Male, 230 (with aortic regurgitation).

6. AORTIC DISEASE.

S.—Female, 1765 (with mitral regurgitation), 3563 (mitral regurgitation, pelvic peritonitis, erythema).

P.—Female, 1805 (double; bronchitis; carcinoma breast; amputation, G. W.), 3938 (aortic regurgitation and mitral stenosis, subacute rheumatism).

L.-Male, 2618 (stenosis, anginal), 2906 (double; regurgitation, no post-mortem), 3616 (aortic stenosis and regurgitation).

7. ANGINA PECTORIS.

S.-Male, 163, 2710 (vasomotonia).

P.-Female, 1317 (with nephritis and diabetes), 2112 (syphilitic aortitis, post-mortem 126).

L.-Male, 2605 (diathermy), 3605 (diathermy).

8. RHEUMATIC ENDOCARDITIS.

S.-Male, 3347 (myocardial degeneration, post-mortem 179).

L.-Male, 868.

9. MALIGNANT ENDOCARDITIS.

S.-Male, 4543/24; Female, 4172 (post-mortem 110), 2820 (subacute, mitral regurgitation), 3893 (post-mortem 236).

P.-Male, 1569 (subacute, post-mortem 130), 2068 (pleural effusion, streptococcal, post-mortem 136), 3148 (subacute), 3478 (post-mortem 211); Female, 3192 (no post-mortem). E.—Female, 3649/24 (streptococcal, no post-mortem).

L .- Male, 4152/24 (aortic regurgitation, subacute, postmortem 9/25), 77, 1277 (aortic regurgitation), 3064 (mitral stenosis, post-mortem 162), 3750 (post-mortem 254), 3807 (died).

10. RHEUMATIC CARDITIS.

P.-Male, 4272/24, 3313 (no *post-mortem*), 3394; Female, 389, 2877.

11. MYOCARDIAL DEGENERATION.

S.—Female, 359 (albuminuria).

P.—Male, 337 (? angina), 598 (infarct, gastric ulcer, pericarditis, *post-mortem* 48), 2595, 3845; Female, 2993 (obesity).

E.—Male, 405.

L.-Male, 2309 (pleural effusion).

12. ANEURYSM OF AORTA.

S.-Male, 4554/24, 316, 1197 (pyopericardium, postmortem 82).

B.-Male, 4055.

E.—Male, 3491 (broncho-pneumonia, post-mortem 191).

L.—Male, 1968 (thoracic and abdominal), 2410 (bronchiectasis), 4070 (paroxysmal tachycardia).

13. AORTIC AND MITRAL DISEASE.

S.—Male, 2590 (double aortic and mitral regurgitation); Female, 650 (mitral regurgitation), 2717 (double aortic, mitral regurgitation), 4056 (mitral regurgitation, bronchitis).

P.—Male, 235, 347 (rheumatic endocarditis), 2702 (with cardiac incompetence); Female, 4262 (hemiplegia, post-mortem 243).

B.—Male, 691 (post-mortem 45, syphilitic aortitis), 731; Female, 2708.

E.—Male, 999 (tabes dorsalis), 2214 (tabes dorsalis); Female, 1234 (mitral stenosis, broncho-pneumonia), 3510 (mitral regurgitation).

L.-Male, 87, 124, 292 (angina), 665, 726 (*post-mortem* 60), 932, 1670, 1851 (chronic bronchitis), 2148 (cardiac failure, *post-mortem* 125), 2602 (angina), 2764 (auricular fibrillation), 2804 (aneurysm), 2854, 2979 (acute rheumatism), 3013 (auricular fibrillation), 3437, 3463 (cardiac failure), 3571 (readmission, *post-mortem* 187), 3519 (pyrexia of unknown origin), 3967 (cardiac failure, *post-mortem* 210), 4580 (*post-mortem* 260), 4589.

14. COARCTATION OF AORTA.

L.-Male, 3797, 4170, 4284 (hypertension).

15. INTERMITTENT CLAUDICATION.

E.-Male, 3194 (?).

16. CEREBRAL ARTERIAL DEGENERATION.

E.—Female, 4419 (visual cortex).

17. CEREBRAL THROMBOSIS.

E.—Male, 3872, 4344 (cerebellar artery). L.—Male, 4124 (aphasia). 18. THROMBO-ANGIITIS.

S.-Male, 3168 (Wassermann reaction positive).

19. ARTERIO-SCLEROSIS.

S.—Male, 711 (death under anæsthetic), 3943 (cerebraľ arterial disease). E.—Female, 1064 (gangrene of toe). L.—Male, 5.

20. THROMBO-PHLEBITIS.

E.-Male, 858 (saphenous); Female, 1286.

21. SENILE GANGRENE OF FOOT.

S.-Female, 3981 (amputation, G. W.; no post-mortem).

22. FUNCTIONAL CARDIAC CONDITION.

S.-Male, 526.

23. CORONARY ARTERY DISEASE. L.—Male, 297 (aneurysm left ventricle, *post-mortem* 18).

TABLE X.

DISEASES OF THE NERVOUS SYSTEM.

I. DISEASES OF THE MENINGES.

(i) Meningitis :

P.—Female, 4545/24 (and bronchitis), 2446 (deafness, meningococcus), 3909 (cerebro-spinal).

(ii) Subarachnoid hæmorrhage:

S.-Female, 2005 (decompression, G. W.; post-mortem 117).

P.-Female, 368 (post-mortem 29).

- (iii) Extra-dural hæmorrhage: E.—Male, 2248.
- (iv) Endothelioma of falx: W.—Male, 1656.
- (v) Endothelioma of dura:

W.-Female, 2469 (decompression, W. T.; post-mortem 145).

2. DISEASES OF THE BRAIN.

(i) Cerebral tumour:

S.-Male, 492 (glioma, *post-mortem* 39); Female, 4180 (gliosarcoma right frontal lobe, *post-mortem* 246).)

P.—Male, 2018 (no *post-mortem*); Female, 3362 (decompression, W. T.).

- 2. DISEASES OF THE BRAIN-(continued).
 - (i) Cerebral Tumour-(continued).

B.—Male, 4467/24, 1980 (post-mortem 128), 2535 (glioma, decompression, W. T.; post-mortem, 144). W.—Male, 2116 decompression, W. T.), 4178 (decom-pression, W. T.; post-mortem 238); Female, 23 (decompression; exploration, W. T.), 3687 (decompression, W. T.), 4339 (glioma; decompression, W. T.; post-mortem 13/26).

(ii) Bulbar paresis:

S.—Female, 56 (bronchitis).

(iii) Cerebellar ataxy:

W.-Female, 2668, 2715.

- (iv) Cerebral hæmorrhage: B.-Female, 3026 (post-mortem 161).
- (v) Hemiplegia:

S.-Male, 1801 (adenoids removed).

P.-Male, 4390/24, 2404 (syphilitic arteritis), 2576.

B.—Female, 2679 (? thrombosis).

E.—Male, 4178/24.

W.—Female, 2043 (thrombosis), 2192 (thrombosis), 4482 (pharyngeal spasm).

(vi) Encephalitis:

S.—Male, 1027.

(vii) Hydrocephalus:

P.-Male, 2194 (post-mortem 123).

(viii) Encephalitis lethargica:

S.—Male, 889, 1326 (Wassermann reaction positive), 2096; Female, 2175 (Parkinsonism).

P.—Female, 4192.

B.—Female, 953 (right hemiplegia), 1876.

E.-Male, 1019.

W.-Male, 2217.

W.-Female, 4595/24, 1594.

(ix) Post-encephalitic syndrome:

406 (myoclonus and S.-Female, 4371/24, 4485/24, paresis).

P.—Male, 4195.

W.-Male, 128, 762, 1013; Female, 1610, 4328.

(x) General paralysis of the insane:

P.-Male, 989 (with tabo-paresis).

E.—Male, 3587.

W.-Male, 4483/24, 4541 (retention).

3. DISEASES OF THE SPINAL CORD.

(i) Meningo-myelitis:

S.-Male, 3838 (spastic paraplegia).

E.—Male, 2631 (syphilitic).

W.-Male, 3552 (? syphilitic); Female, 2879 (syphilitic).

3. DISEASES OF THE SPINAL CORD—(continued). (ii) Disseminated sclerosis: S.-Female, 2578. P.-Male, 159. E.-Female, 69. W.-Male, 4018. W.-Female, 44, 1161, 1842, 3513, 3913, 3970, 3986. (iii) Syringomyelia: W.-Male, 912; Female, 4477/24. (iv) Paraplegia: S.-Female, 2547. B.—Male, 736. W.-Male, 1815 (spastic). W.-Female, 2050 (spastic), 3474 (post-mortem 233). (v) Monoplegia: W.-Male, 1722. (vi) Anterior poliomyelitis: S.—Male, 3505; G. E. O. W.). Female, 3187 (Delbet plaster, P.-Male, 10 (talipes equino varus), 3606. E.-Male, 063 (vesical calculus; suprapubic cystotomy, F. J. B.), 3737 (post-mortem 194). W.—Male, 4349/24; Female, 4083. (vii) Tabes dorsalis: S.-Male, 276 (perforated ulcer, vesical atony). P.-Male, 2660. B.-Male, 2419, 3529. E.-Male, 999 (aortic regurgitation), 1780 (meningomvelitis). W.-Male, 1545. 4. DISEASES OF THE NERVES. (i) Peripheral neuritis: P.-Female, 3956/24, 2598, 3572. W.-Male, 3051. (ii) Bell's palsy: E.-Male, 517. (iii) Sciatica: S.—Male, 001 (? neoplasm), 3214, 4058 (pvorrhœa); Female, 3771. P.-Male, 4293/24, 581, 3620. W.-Male, 1260; Female, 1318 (pregnancy). (iv) Neuralgia: P.-Female, 4464 (facial, impacted tooth removed). B.—Female, 4213. (v) Trigeminal neuralgia: S.—Female, 2513.

5. FUNCTIONAL.

(i) Functional nervous disorder:

S.—Male, 1764; Female, 4370/24, 4384/24, 1785 (hystero epilepsy), 2801 (?encephalitis), 3424, 3477, 3494, 3638 (insomnia).

E.—Female, 3410 (paresis of legs, anteverted coccyx).

W.-Male, 3367, 3667; Female, 995.

(ii) Neurasthenia:

S.—Male, 4563/24, 1826, 3348 (dilated stomach, senile enlargement of prostate), 3469; Female, 367, 1949, 2467, 3292, 4294.

P.—Female, 162.

B.-Male, 79 (with arthritis); Female, 659, 1069 (cardiac enlargement), 4227.

E.-Male, 1305, 4577; Female, 1943, 2087.

(iii) Hysteria:

L.—Male, 4193. Hart.—Female, 506.

(iv) Facial tic:

W.—Female, 425.

- (v) Spasmodic torticollis: W.—Female, 3276.
- (vi) Migraine:

B.—Male, 3903. E.—Female, 3538.

(vii) Epilepsy:

S.—Male, 3255 (tonsillectomy); Female, 1235 (?). P.—Male, 2614, 2838; Female, 404 (grand mal), 2525 (?). E.—Female, 573, 994 (? cause).

W.-Female, 1422 (anæmia, grand mal).

6. CHOREA.

S.-Male, 1483 (tonsillectomy); Female, 4437/24.

P.-Male, 4613/24 (endocarditis), 4475/24 (cardiac dilatation), 860, 865, 2275, 3608.

tion), 860, 865, 2275, 3608. P.—Female, 3628/24, 9, 203 (rheumatic carditis), 608, 880, 1101, 1593, 1738, 2012, 2191, 3751 (hysteria), 3753, 4201, 4307 (endocarditis), 4463.

B.-Female, 3444, 3812 (left hemichorea).

7. HUNTINGTON'S CHOREA.

W.—Female, 2831.

8. VESTIBULAR VERTIGO.

W.-Female, 4095/24.

9. Ménière's Syndrome. L.—Male, 4125.

IC. MENTAL DISORDERS.

(i) Mental deficiency: P.—Male, 1536; Female, 606 (incontinence). 10. MENTAL DISORDERS—(continued). (ii) Amentia: P.-Male, 3492 (mitral stenosis). (iii) Dementia: S.-Female, 4259 (Wassermann reaction positive). W.-Male, 1096. (iv) Delirium tremens: B.-Female, 3152. (v) Paranoia: W.-Female, 2702. II. MYASTHENIA GRAVIS. W.-Male, 3813; Female, 4306. 12. PRIMARY MYOPATHY. W.-Male, 274 (acute anterior poliomyelitis), 2353 (scapulo-humeral). 13. TRANSIENT AMAUROSIS. W.-Male, 1870. 14. PAPILLŒDEMA. S.—Male, 586 (decompression, W. T.). W.—Male, 1271 (decompression, W.T.); Female, 4581/24, 4402. 15. ANGIONEUROTIC (EDEMA. P.-Female, 4557/24. 16. NEUROMATA. S.-Male, 4504 (cranial nerves, 5th and 7th). 17. SACRAL TABES. W.-Female, 3664. 18. HÆMATORACHIS. P.—Female, 1374. 19. CHARCOT JOINT. B.—Male, 424 (? tabes). TABLE XI. GYNÆCOLOGICAL AND OBSTETRICAL CASES ADMITTED TO MEDICAL WARDS.

I. PREGNANCY.

S.—Female, 62 (with mitral disease). P.—Female, 441 (with mitral disease), 2878. B.—Female, 2219 (pyelitis). 2. MALIGNANT OVARIAN CYST.

B.—Female, 1586, 3648 (exploratory laparotomy, Sir George Bracker).

- 3. TWISTED DERMOID OVARIAN CYST. S.—Female, 107.
- CARCINOMA OF UTERUS.
 E.—Female, 1635 (secondary anæmia, post-mortem 108).
- 5. CARCINOMA OF CERVIX. L.—Female, 856.
- 6. HYPEREMESIS.

E.—Female, 1113.

7. STERILITY.

E.-Female, 3882 (dyspareunia).

8. SALPINGITIS

S.-Female, 2346 (leucorrhœa).

9. VAGINITIS.

E.—Female, 1916.

TABLE XII.

POISONS.

I. LUMINAL.

E.—Male, 405 (epilepsy, bronchiectasis, thoracoplasty. *post-mortem* 26).

2. PARALDEHYDE.

E.—Female, 2033.

3. THYROID GLAND.

S.-Female, 2515 (therapeutic, 15 grains per day).

4. FOOD.

S.—Male, 3083. P.—Male, 3124. L.—Male, 3531.

5. LEAD.

B.-Male, 3781.

TABLE XIII.

VARIOUS.

1. PERIOSTITIS.

S.-Male, 3537 (traumatic periostitis of the xiphisternum).

2. HYPERTROPHIC OSTEO-ARTHROPATHY.

S.—Female, 4343/24 (? pulmonary or cardiac, congenital heart disease, pulmonary tuberculosis).

3. EPIPHYSITIS.

P.—Female, 2712 (?tuberculous).

- 4. OSTEITIS DEFORMANS. S.—Female, 4099.
- OSTEOMYELITIS OF RIB.
 P.—Male, 4435 (empyema; thoracotomy, S.U.; no postmortem).
- 6. SCLERODERMIA.

S.—Male, 15.

- 7. ERYTHEMA NODOSUM. B.—Female, 3863.
- 8. MASTOID.

S.—Male, 2077 (right radical, H. T.; splenectomy, G. W.). P.—Female, 1283 (double).

9. OTITIS MEDIA.

P.-Male, 1228 (spleen +).

10. LYMPHOSARCOMATOSIS.

S.—Male, 2454 (venous thrombosis, *post-mortem* 152); Female, 2423 (? carcinoma of stomach), 3159 (*post-mortem* 168).

II. TERATOMA TESTIS.

E.—Male, 104.

12. MELANOTIC SARCOMA.

E.—Female, 1065 (*post-mortem* 70, primary eye, removed 4 years before).

13. CARCINOMA OF PELVIS.

S.-Female, 476 (primary left breast).

103

- 14. ABDOMINAL TUMOUR. S.—Male, 1188 (? spleen, ? hypernephroma).
- 15. CARCINOMA OF PROSTATE. P.—Male, 800, 1721 (suprapubic cystotomy, G. W.).
- 16. GRANULOMA OF BLADDER.
 B.—Male, 1130 (?carcinoma; growth removed, F. J. F. B.).
- 17. ENDOTHELIOMA OF THIGH.

P.—Female, 3628 (secondaries, lung, and lower jaw; previous admission under S. U.).

- 18. MUSCULAR STRAIN. S.—Female, 1950.
- 19. CARDIAC DISEASE. P.—Male, 1717.
- 20. CONVULSIONS.

P.-Male, 729; Female, 4027 (post-mortem 258).

21. PAROTITIS.

W.-Female, 1400 (drainage, S. U.; pneumonia).

22. LUMBAR PAIN.

E.—Male, 2578 (Wassermann reaction positive). W.—Male, 4389.

23. CHRONIC ABSCESS OF NECK.

S.-Male, 945 (drainage, W. T.).

24. EFFORT SYNDROME.

E.—Male, 1051.

25. NIL ABNORMAL DETECTED.

P.—Female, 910 (vomiting), 1141 (wasting), 1688. B.—Female, 2171. E.—Female, 1895.

26. UMBILICAL HERNIA.

B.—Female, 1526.

27. CLEFT PALATE.

P.-Female, 3454 (deformity of chest, post-mortem 192).

28. TETANUS. E.—Male, 3711. 29. NON COMPOS MENTIS.

S .- Female, 4050 (Wassermann reaction positive).

30. LUMBAGO.

P.—Male, 3989. E.—Female, 4564.

٠

31. CAISSON DISEASE.

L.-Male, 2767, 2983 (readmission, sepsis of hands).

G. O. MONTGOMERY,

Resident Medical Officer.

REPORT

OF THE

OBSTETRIC REGISTRAR

FOR

1925

REPORT.

This report is arranged in a manner similar to that of 1924.

The gynæcological cases are bound in alphabetical order; the obstetric cases in the order in which they appear in the following report.

Further details of the cases treated with radium can be found in the Harker-Smith's Registrar's report.

LESLIE WILLIAMS.

PART I.

TABLE I.

GYNÆCOLOGICAL CASES.

DISEASES OF THE EXTERNAL GENERATIVE ORGANS.

(i) Senile changes. 1937.

2413.

- (ii) Vulvitis. 155. Examination under anæsthesia.
- (iii) Bartholm's cyst. 3132, 3650, 3813. Excision.
- (iv) Gonorrhaal warts. 3764. Excision.
- (v) Intact hymen causing dyspareunia.
 - A. Vaginal introit enlarged. 939, 3882.
 - B. Vaginal introit enlarged and curettage.
 - 1072.

c. Vaginal introit enlarged, curettage and inflation of Fallopian tubes.

3685, 3693.

- (vi) Caruncle.
 - A. Removal by cautery.
 - 572, 1186, 1215, 2741, 3241.
 - B. Excision. 1800, 3985.

(vii) Complete tear of the perineum.

- A. Repair with silver wire. 1381, 1421, 1465, 2208, 2738, 3031, 3354. B. Repair with catgut.

 - 2041, 3150, 3594, 3078.
- (viii) Epithelioma.
 - A. Excision and removal of glands.
 - 3462. Died 11 weeks later. Aortic stenosis also present. B. Radium treatment.

3112.

DISEASES OF THE VAGINA.

(i) Cyst of the vaginal wall.

Excision.

1020. See also under Ovarian cystadenoma. 2873.

DISEASES OF THE VAGINA-(continued).

(ii) Traumatic ulcer.

3934. Examination under anæsthesia.

(iii) Vaginitis.

3834. Palliative treatment.

(iv) Radium burns.

1260. Examination under anæsthesia.

(v) Sarcoma.

648. Case of vaginal recurrence after panhysterectomy for what was thought to be uterine fibroids. The case was examined under anæsthesia and radium implanted. Several subsequent applications of radium were given without anæsthesia.

DISEASES OF THE CERVIX.

(i) Chronic cervicitis.

2412. Cervix scraped.

3747. Examination under anæsthesia.

(ii) Mucous polypus.

A. Removal.

- 507, 4574.
- B. Removal and curettage.

706, 1007, 2041 (see also under " Complete tear "), 2749, 4628.

(iii) Fibroid polypus.

- A. Removal. 3208.
- B. Removal and radium. 4303.
- (iv) Fibro-adenomatous polypus.

Removal and curettage. 2750, 3246, 4644.

(v) Erosion.

Excision of piece of cervix. 505.

(vi) Carcinoma.

A. Palliative treatment.

- 350, 480, 637, 1304, 1582, 2185, 3137, 4047. B. Examination under anæsthesia.

3422, 3443, 4533.

c. Examination under anæsthesia and radium treatment for the first time.

2, 48, 357, 651, 730, 859, 1184, 1757, 2124, 2287, 2307, 3109, 4061, 4090, 4441.

D. Radium treatment continued.

65, 151, 266, 359, 444, 1010, 1418, 1810.

E. Examination under anæsthesia and vaginal implantation of radium needles.

1580.

DISEASES OF THE CERVIX—(continued).

(vi) Carcinoma-(continued).

F. Radium treatment by the vaginal route, supplemented by laparotomy and implantation of radium needles in the pelvic cellular tissue.

1480, 3176, 3835.

G. Examination under anæsthesia, and later incomplete Wertheim's operation.

2680.

H. Examination under anæsthesia and later Wertheim's operation.

1268. Returned, shortly after discharge, with retention of urine. This cleared up well under strychnine, &c.

I. Examination under anæsthesia, Wertheim's operation, and prophylactic radium.

286, 1694, 2554, 4235.

- J. Wertheim's operation. 2272.
- K. Recurrence after operation.
 - 3647. Radium treatment.
- L. Complicated by pyometra. 2532. Cervix dilated.

DISEASES OF THE BODY OF THE UTERUS.

(i) Endometritis.

3133. Curettage.

(ii) Mucous polypus.

2169. Curettage and radium.

- (iii) Fibroid polypus.
 - A. Removal.
 - 14, 2416.
 - B. Removal and curettage. 154.
- (iv) ? Hæmatometra.

755. Palliative treatment.

(v) Fibromyoma.

A. Palliative treatment. 1038.

B. Curettage and radium.

```
63, 98, 176, 206, 752, 1050, 1300, 1302, 1467, 1489, 1599, 1769,
2007, 2456, 3402, 3554, 3855, 4129, 4179, 4390.
C. Repetition of radium treatment.
```

131, 971, 2386.

- D. Sub-total hysterectomy.
 - 805. 2 lb. 11 oz. Left salpingo-oöphorectomy also. 2107.

2228. I lb. 12 OZ.

2370. 2 lb. 3 oz. Appendicectomy also.

2555. 3 lb. 3 oz. Appendicectomy and right salpingooöphorectomy also.

2876. 3 lb. Bilateral salpingo-oöphorectomy.

DISEASES OF THE BODY OF THE UTERUS—(continued).

(v) Fibromyoma-(continued).

2884. I lb. I oz.

3932. I lb. 14 oz.

E. Panhysterectomy.

846. 2 lb. 5 oz.

1328. 2 lb. 12 oz. Bilateral salpingo-oöphorectomy also.

1619. Appendicectomy also.

2042. 3 lb. 15 oz. Appendicectomy also. 2558. Right ovariotomy also.

2882. 131 oz. Bilateral salpingo-oöphorectomy.

2935. 8 lb. 71 oz.

3038. 1 lb. 6 oz. Bilateral salpingo-oöphorectomy.

3134. 1 lb. 13 oz. Left salpingo-oöphorectomy.

3880. 1 lb. 1 oz. Left salpingo-oöphorectomy.

F. Abdominal myomectomy.

1298. A case of an intra-ligamentary fibroid in a woman aged 71. The increase in the symptoms was due to degeneration taking place in the tumour. Cardiac disease being present, palliative treatment was first tried. Later operative treatment became necessary and was successful.

4470. I lb. 7 oz.

(vi) Carcinoma.

A. Curettage and radium.

1185. Death from general peritonitis took place on the fifth day. It would appear that the curette perforated the uterus and that the hole was enlarged by necrosis due to the radium. B. Radium treatment continued.

456.

(vii) Chronic metritis.

2700. Panhysterectomy. Left ovariotomy also for ovarian cyst.

(viii) Pyometra.

3440. Cervix dilated.

DISPLACEMENTS OF THE UTERUS.

(i) Prolapse.

A. Palliative treatment.

2531.

B. Anterior colporrhaphy and colpo-perineorrhaphy.

398, 1331, 1613, 1809.

1839. Femoral hernia also repaired.

2345, 2844, 2968, 2969, 3959. Displaced tooth excised from mandible at the same time.

4361, 4542. Curettage also done for sub-involution.

c. Anterior colporrhaphy, colpo-perineorrhaphy, and ventrofixation.

564. Curettage also performed.

1934, 4629.

D. Anterior colporrhaphy, colpo-perineorrhaphy, and amputation of cervix.

786.

DISPLACEMENTS OF THE UTERUS-(continued).

(ii) Retroversion.

- A. Examination under anæsthesia.
 - 4278, 4357.

B. Examination under anæsthesia and inflation of Fallopian tubes.

3267.

- c. Replacement under anæsthesia and pessary treatment. 455. Curettage also done.
 - 705, 787, 902, 1378, 1386, 2701, 2934, 3297, 3646, 3790.

DISORDERS OF MENSTRUATION.

- (i) Dysmenorrhæa.
 - A. Dilatation.

3955.

- B. Dilatation and curettage. 2256, 2530.
- c. Curettage and radium.

289, 1507, 3155, 3870. This case had previously been examined under anæsthesia and had had laparotomy performed to divide adhesions. This had relieved the intermenstrual pain, but the menstrual pain continuing, radium treatment was given.

- (ii) Menorrhagia.
 - A. Curettage.

688, 1414, 1708, 1798.

2095. Perineal tear also repaired.

2310, 2541, 2557, 3228. The curette removed two silk stitches remaining after a previous Cæsarean section.

3388, 3479, 3550, 3891, 3936, 4233, 4235, 4281.

B. Curettage and radium.

1482, 1868, 1886, 2597, 3856.

(iii) Metrorrhagia.

1408. Diagnostic curettage.

(iv) Menopausal symptoms.

4091. Palliative treatment.

(v) Menopausal hæmorrhage.

A. Curettage.

1044.

- B. Curettage and radium.
- 522, 978, 1485, 1654, 1693, 1914, 2425, 2556, 2723, 2746, 3063, 3514, 3776, 4443.
- c. Panhysterectomy.
- 1957. 54 oz. Appendicectomy also.

(vi) Post-menopausal hæmorrhage.

- A. Examination under anæsthesia.
- 904, 1522. B. Curettage.
- 1665.

(vii) Sterility.

A. Dilatation. 3556, 3806, 3961, 4646.

DISORDERS OF MENSTRUATION-(continued).

(vii) Sterility-(continued).

- B. Dilatation and inflation of Fallopian tubes.
- 2471.
- c. Dilatation and curettage.
 - 984, 1216, 2051, 3062, 3389.
- D. Dilatation, curettage, and inflation of Fallopian tubes. 3963.
- E. Pozzi's operation. 2933.

(viii) Dysmenorrhæa and sterility.

- A. Dilatation.
- 19, 3857.
- B. Dilatation and curettage.

4440.

DISEASES OF THE FALLOPIAN TUBES, PELVIC PERITONEUM AND PELVIC CELLULAR TISSUE.

(i) Acute pelvic peritonitis.

3330. Posterior colpotomy first done for pelvic abscess. Later bilateral salpingo-oöphorectomy and sub-total hysterectomy performed.

4323. Examined under anæsthesia and treated by palliative measures. Fibro-adenoma of breast excised.

(ii) Subacute or chronic pelvic peritonitis.

A. Palliative treatment.

3093, 3139, 3358, 3557.

B. Examination under anæsthesia.

3516, 3568, 3748, 4039.

c. Operative treatment.

99. Bilateral salpingo-oöphorectomy and shortening of sound ligaments.

190. Palliative treatment unsuccessfully tried. Laparotomy performed, but removal of tubes, &c., abandoned as impossible. Later vaginal hysterectomy and right salpingo-oöphorectomy was performed. Patient died two months later.

1762. Right salpingo-oöphorectomy. Left salpingectomy and appendicectomy.

2040. Bilateral salpingo-oöphorectomy and appendicectomy. Death from general peritonitis 30 hours later. *Post-mortem* 121.

2510. Adhesions freed. Appendicectomy.

2845. Right salpingo-oöphorectomy and appendicectomy.

3111. Left salpingo-oöphorectomy. Right salpingectomy. 3617. Right salpingo-oöphorectomy, left salpingectomy, and

3017. Right salpingo-oophorectomy, left salpingectomy, and appendicectomy.

3962. Left salpingo-oöphorectomy and sub-total hysterectomy.

4048. Right salpingo-oöphorectomy.

(iii) Tuberculous pelvic peritonitis.

1727. Examined under anæsthesia. Later, left salpingooöphorectomy and right salpingectomy performed. DISEASES OF THE FALLOPIAN TUBES, PELVIC PERITONEUM AND PELVIC CELLULAR TISSUE-(continued).

(iv) Pelvic cellulitis.

Palliative treatment. 271, 3170, 3288, 4014.

(v) Tubal gestation.

A. Palliative treatment.

552, 2317.

B. Operative treatment.

1254. Left salpingectomy. Severe internal hæmorrhage present. Death took place soon after the operation. 3076. Right salpingo-oöphorectomy.

DISEASES OF THE OVARY.

(i) Cystic ovary.

1885. Examination under anæsthesia and curettage.

3783. Examination under anæsthesia.

(ii) Lutein cysts.

2649. Partial left oöphorectomy. Subsequently the uterus had to be cleared out for an incomplete abortion.

(iii) Blood cysts.

51. Right ovariotomy. Myomectomy also.

4062. Bilateral salpingo-oöphorectomy.

(iv) " Dermoid " cysts.

240. Right ovariotomy. Left salpingo-oöphorectomy also for chronic pelvic peritonitis.

4297. Right ovariotomy. Appendicectomy and shortening of round ligaments also done.

(v) Cyst adenoma.

156. Left ovariotomy. Part of right ovary resected. 260. Left ovariotomy. Right salpingo-oöphorectomy and panhysterectomy also done because of uterine hæmorrhage. Later on this was found to be due merely to a mucous polypus.

Right ovariotomy. 881.

1029. Right ovariotomy.

2351. Right ovariotomy and appendicectomy.

2895. Left ovariotomy.

3300. Bilateral ovariotomy. Appendicectomy also.

4041. Bilateral ovariotomy. Appendicectomy also.

4270. Left ovariotomy.

4300. Left ovariotomy.

(vi) Twisted ovarian cysts.

1095. Right ovariotomy.

1263. Right ovariotomy.

1595. Right ovariotomy.

Right ovariotomy. Sub-total hysterectomy and left 2245. salpingo-oöphorectomy also done.

3261. Bilateral ovariotomy and sub-total hysterectomy.

4604. Bilateral ovariotomy. Both cysts later on were found to be dermoids.

DISEASES OF THE OVARY-(continued).

(vii) Malignant ovarian cysts.

- 351. Right ovariotomy.
- 1423. Palliative treatment.

2484. Bilateral salpingo-oöphorectomy and panhysterectomy for ovarian sarcoma. General peritonitis developed. Abdomen reopened and drainage established. Recovery.

3648. Exploratory laparotomy.

- 4063. Colpotomy and, later on, exploratory laparotomy.
- (viii) Ruptured ovarian cyst.

2740. Diagnosis doubtful. Palliative treatment.

(ix) Suppurating ovarian cyst.

392. Left ovariotomy. Right salpingectomy also done for hydrosalpinx. Patient developed signs resembling those of acute yellow atrophy, but recovered.

(x) Parovarian (fimbrial) cysts.

1187. Removal. Right ovariotomy also.

4506. Removal. Anterior colporrhaphy, colpo-perineorrhaphy and ventro-fixation also done for prolapse.

DISEASES OF THE URINARY SYSTEM.

(i) Incontinence of urine following excision of vulva.

63. Plastic operation on meatus urinarius.

(ii) Carcinoma of the urethra.

4044. Examination under anæsthesia and radium treatment.

MISCELLANEOUS.

- (i) Abdominal pain. ? cause.
 - A. Examined under anæsthesia. 2250, 2407.
- B. Transferred to medical side. 3881.
 - (ii) Pelvic pain. ? cause.
 - A. Examination under anæsthesia. 753, 1125.
 - B. Palliative treatment. 2678, 3456.
 - (iii) Adhesions following laparotomy. 203. Palliative treatment.
 - (iv) Stitch abscess.

3385. Stitch removed.

3935. Sinus excised.

(v) Hypodermic needle broken in abdominal wall. 3196. Needle excised.

(vi) Generalized carcinomatosis.

____. Extreme anæmia present. Died one month after admission. *Post-mortem* No. 186.

MISCELLANEOUS—(continued).

(vii) Peritoneal carcinomatosis.

1869. Fibroid size of the uterus at the 16th week of gestation also present.

3178. Exploratory laparotomy. Died two weeks later. Postmortem No. 176.

3295. Exploratory laparotomy.

(viii) Carcinoma of colon.

2699. Transferred to surgical side.

(ix) ? Cholecystitis.

2340. Transferred to surgical side.

- (x) Fæcal impaction. Palliative treatment. 834, 4015.
- (xi) Mesenteric cyst. 3342. Examination under anæsthesia. Later laparotomy and excision.
- (xii) Aerophagy.

1327. Palliative treatment.

(xiii) Aplastic anæmia.

1638. Admitted because of uterine hæmorrhage. Blood transfusion done. Transferred to medical side. Died. *Post-mortem* No. 108.

TABLE II.

OBSTETRICAL CASES.

PREGNANCY.

I. NORMAL.

901. Palliative treatment.

II. COMPLICATED BY :

A. Abortion.

(i) Threatened.

3803. Palliative treatment.4358. Palliative treatment.4407. Palliative treatment.

(ii) Complete.

2000.	19 weeks.	
3420.	16 weeks.	
3543.	8 weeks.	Palliative treatment.
3671.	16 weeks.	Palliative treatment.
4518.	18 weeks.	
4603.	24 weeks.	Manual removal of placenta.

PREGNANCY—(continued).

II. Complicated by-(continued).

A. Abortion-(continued).

(iii) Incomplete.

676. 16 weeks. Uterus cleared out.

708. 16 weeks. Uterus cleared out.

1021. 16 weeks. Uterus cleared out.

2032. 10 weeks. Uterus cleared out. Septicæmia developed. Recovery under palliative treatment.

2610. 16 weeks. Uterus cleared out.

2724. 8 weeks. Curettage.

4156. 12 weeks. Uterus cleared out.

4217. Uterus cleared out.

(iv) Septic.

539. Uterus cleared out. Recovery.

(v) Followed by hamorrhage or subinvolution.

1875. Palliative treatment.

2426. Curettage.

4582. Curettage.

(vi) History of repeated miscarriage.

3563. Curettage.

B. Carneous mole.

2000. Spontaneous expulsion.

c. Pyelitis.

1697. Palliative treatment.

D. Albuminuria.

(i) Chronic nephritis.

2970. Cæsarean hysterectomy performed because of extensive retinal changes. Good result.

(ii) Pregnancy kidney.

1888. Palliative treatment.

3591. Palliative treatment. Tran 4387. Palliative treatment. Spon

Transferred to medical ward. Spontaneous abortion at 24th

week. E. Excessive vomiting.

1113. Palliative treatment.

3887. Palliative treatment.

F. Asthma.

3117. Palliative treatment.

G. Hydramnios.

3417. Membranes ruptured. Stillborn premature child delivered.

H. Prolapse of anterior lip of cervix.

2779. Palliative treatment. Normal labour later.

I. Carcinoma of the cervix.

3316. Cæsarean Wertheim operation at about 36th week. Living child delivered. Male. 5 lb. 8½ oz. Technique of operation incomplete owing to vagina tearing. Later radium treatment and posterior colpotomy. Patient had a swinging temperature for weeks and left hospital at her own demand. LABOUR.

I. NORMAL.

A. Primipe	aræ, L.O	.A.				
145	147	213	461	513	679	808
894	1104	1203	1294	1303	1394	1597
1638	1641	1734	1813	1837	1890	1903
1925	2063	2139	2145	2147	2251	2401
2421	2566	2640	2642	2772	2808	2946
2991	3184	3271	3865	3868	4030	4031
4169	4413	4537	4615	4616	4659	
B. Multipa	træ, L.O	.A.				
256	828	1310	1346	1492	1811	2143
2295	3179	4028	4626			
c. Primipo	ıræ, R.O).A.				
371	378	1110	1201	2140	2617	2644
	2893	3052	3182	4081	4232	4605
4613	4713					
D. Multipe	aræ, R.O	.A.				
546	1355	1402	2205	3234	4231	4325
E. V. rota	ting to \	1				

1392, 3312, 4326, 4536, 4620.

F. V_4 rotating to V_1 .

222, 4614.

G. Spontaneous delivery "face to pubes."

3703, 3869.

H. Vertex. Position not specified. 3115, 3461, 4032, 4302.

II. COMPLICATED BY :

A. Placenta prævia.

1158. Palliative treatment. Living child delivered as a face presentation. Severe post-partum hæmorrhage followed, but the mother made a good recovery.

2403. External podalic version, followed by bringing down a leg. Child stillborn. Mother recovered.

4408. External podalic version, followed by bringing down a leg. Mother and child did well. 4608. Internal version and leg brought down. Mother and

child did well.

B. Accidental antepartum hæmorrhage.

(i) " Revealed."

2062. Spontaneous expulsion of stillborn child.

(ii) " Concealed."

4027. Admitted from district with vagina plugged and a binder applied. Vagina re-plugged and pituitrin given, but patient rapidly died undelivered. Post-mortem: Liver flabby and fatty with small subcapsular hæmorrhages. The uterus contained a large retroplacental blood-clot.

c. Adherent placenta needing manual removal.

2807. Mother recovered. Child died on 4th day. 3268. Mother and child did well.

LABOUR—(continued).

II. Complicated by-(continued).

D. Uterine fibroids.

4580. Normal labour.

E. Forceps delivery.

1676. After manual rotation of an "occipito posterior." 3579.

4121. Inertia.

F. Fibroid lung. ? Tuberculosis.

4075. Mother and child did well.

G. Precipitate labour.

248. Complete tear-repaired with catgut. Mother and child did well.

H. Post-maturity.

1843. Labour induced by bougies. Duration of induction 111 hours; of labour 24 hours. Child weighed 9 lb. 10 oz. Mother and child did well.

I. Gonorrhœa.

4324. Mother recovered. Child stillborn.

J. Twins.

3704. Mother did well, First child stillborn. Second child macerated.

K. Face presentation.

3766. Presentation diagnosed at ante-natal clinic and confirmed by X-ray examination. During labour the presentation changed to a vertex.

4292. Spontaneous delivery. Mother and child did well.

L. Breech presentation.

149. Extended legs, arms and head. Mother and child did well.

1732. Extended arms and legs. Child stillborn. Mother recovered.

1991. Version failed. Extended arms and head. Postpartum hœmorrhage. Mother recovered. Child stillborn. 2771. Mother and child did well.

4535. Version failed. Mother and child did well.

M. Mitral stenosis.

518. M2. Rapid normal labour. Mother and child did well.

588. P. Mother and child did well.

M. Spontaneous delivery. Mother and child did 785. well.

845. M₁. Normal labour. Mother and child did well. 909. P. Normal labour. Mother and child did well. 1110. P. Breech with extended legs. Leg brought down. Spontaneous delivery. Mother and child did well.

2136. M. Spontaneous delivery. Child did well. Mother also had pyelitis, which cleared up under palliative treatment. 2151. M., Spontaneous delivery. Mother and child did LABOUR-(continued).

II. Complicated by-(continued).

M. Mitral stenosis-(continued).

3320. M. Spontaneous delivery. Mother and child did well.

3777. M., Spontaneous delivery. Mother and child did well.

4623. M., Spontaneous delivery. Mother and child did well.

N. Contracted pelvis.

(i) Spontaneous premature labour.

1345. Breech presentation. Child stillborn. Mother did well. Diagonal conjugate 41 in. Outlet narrow. 3185. Old Cæsarean section case. Mother and child

(6 lb. 6 oz.) did well.

(ii) Forceps delivery.

92. Diagonal conjugate 41 in. Mother recovered. Child stillborn.

(iii) Premature labour induced by administration of ol. ric., quinine sulphate and enemata.

Register No.	Parity	Weeks	Inter- spinous	Inter- cristal	Ext. Conj.	Diag.Conj.	P		Time in hours	Remarks
2203 3050 3175	M_2 P M_5	37 37 37 37	91 91 91 8	10 ¹ / ₂ 10 ¹ / ₄ 9 ¹ / ₂	7 <u>1</u> 6 ² 7	 41 	$ \begin{array}{c} \text{lb. oz.} \\ 6 10 \\ 6 0^{\frac{1}{2}} \\ 6 14^{\frac{1}{2}} \end{array} $	M. Ch. G. G. G. G. G. G.	12 55 7	 2 previous bougie inductions. 4 previous induc- tions and one Cæsarean sec -
3702	М 1	38	10‡	10%	7호	4	7 151	G. G.	10	tion.

(iv) Premature labour induced by bougies.

Re ister No.	Parity	Weeks	Inter- spinous	Inter. cristal	Ext. Conj.	Diag.Conj.	Weight of Child		Kesult	Durat'n of induction in hours	Duration of labour in hours	Remarks
- 3	M ₂	37		4 66	The second		1b. oz. 7 O	M G.	Ch. G.	9	81	2 previous spon- taneous labours. Previous child, breech with ex- tended legs.
71 188 257	P P M ₂	37 37 37	9 10½ 9	10 $11\frac{1}{4}$ $10\frac{3}{4}$	8 7‡_7	414 44 44 44	$ \begin{array}{c} 6 & 13 \\ 5 & 8\frac{1}{2} \\ 5 & 10 \end{array} $	G. G. G.	G. G. G.	59 24 9	24 17 I	2 previous induc- tions

	(iv) Premature labour induced by bougies-(continued).												
Register No.	Parity	Weeks	Inter- spinous	Inter- cristal	Ext. Conj.	Diag. Conj.	Weight of Child		Result		Durat'n of induction in hours	Dutation of labour in hours	Remarks
352	Mı	37	10	104	7	41	lb. oz. 4 2		M. G.	Ch. D.	312	64	I previous induc- tion. Present child died soon after birth. P.M. intracranial hæ- morrhage found.
379	M1	37	9 ³ / ₄	$10\frac{2}{3}$	$7\frac{2}{3}$	41	5 14		G.	G.	11	104	I previous induc- tion.
482 511	P M	37 37	9 10	10 113	7 71	41 44 44	4 11		G. G.	G. G.	5	33 1 8	Bank In State
531	P	37	93	IO	64	. 41	5 1		G.	G.	3	10	
590 587	M ₂	39	9 81	93	6^2_3	4\$			G.	G.	20	10	
	M ₃	37		101	71	4		2	G.	G.	10	II	I previous induc- tion.
683 728	P P	37	9 101/4	10 10 ³ / ₄	74 63		5 14 6 8		G. G.	G. G.	54 101	24 85	Forceps delivery for inertia.
760	M 2	37	81	9 ³ / ₄	$7\frac{1}{2}$	4 <u>1</u>	5 12	23	G.	G.	66	8	2 previous induc- tions.
796	Р	36	101	II	7	41	5 8	31	G.	G.	48	301	Knee presentation. Extended arms and head
892 893	M P P	37 39 37	8 9 91	10 10 ¹ / ₈		4^{1}_{8} 4^{1}_{3}	6 7	71	G. G.	G. G. G.	48 11	8	
959 1041 1227	M ₁₀ M ₂	37 37 37	94 11 8 ¹ / ₃	12 91/2	$\frac{7}{7^{1}_{3}}$	43 4 41 41	5 4 5 5 2	4 52 2	G. G.	G. D.	4 29 <u>1</u> 102 <u>1</u> 102 <u>1</u>	291 543 84	2 previous induc- tions with living children. Pre- sent child still-
1236 1311	P M1	37 36	10 9 ¹ ₃	$11\frac{1}{2}$ $10\frac{1}{3}$	7 7‡	$4\frac{1}{2}$	6 I 4	31212	G. G.	G. D.	6 <u>1</u> 8	31 ³ 19 ¹ / ₂	born. I previous induc- tion with living child. Present
					1.10								child died eleven hours after birth.
1396	IP	38	91	101	174	4 ¹ / ₃	5 :	7	G.	G.	264	49	5 sets of bougies required to in- duce labour.
1401	P	37	91	104	71	-	6 :		G.	G.	40	291	auto nabouri
1682	P	36	912 81	101	712 714 613	41	5 6	12	G.	G.	IO	271	the second second
2149	M ₂	37	81	95		4	6 (6	G.	G.	III	71	2 previous induc- tions.
2420	P	36	9	103	7± 7±	41 PNF	5	4	G.	G.		161	Clinks and
2533	M	35	10	104	71	FNF	5	0	G.	G.	69½	234	Slight pelvic con- traction. First child delivered by Cæsarean sec- tion? for placenta prævia.

-

LABOUR—(continued). (iv) Premature labour induced by bougies—(continued). LABOUR-(continued).

						2.5	·	-				
Register No.	Parity	Weeks	Inter- spinous	Inter- cristal	Ext. Conj.	Diag.Conj.	Weight of Child	Dacode	VCentr	Durat'n of nduction in hours	Duration of labour in hours	Remarks
2703 2919 2929 3175	M ₁ P P M ₃	37 38 38 37	10494 94-978 78	11 ¹ 2334 9 ¹ 2 10 ¹ 2 9 ¹ 4	8 7 7 1 2 1 2 1 2 1 2 1 2	4 4 4 3	1b. oz. 6 2 6 10 6 0 6 8	M. G. G. G.	Ch. G. G. G. G.	19 36 72 —	10 111 8 —	4 previous induc- tions and one Cæsarean section. Present labour stated to have been rapid.
3179 3233	M P	11			11	11	6 5 4 11	G. G.	G. G.	60 280	12 8	Induction had to be completed by De Ribes' bag.
3234		-	91	103	8	41	3 2	G.	G.	-		Bar Bar
3445	P	38	7월	81	81	45	3 2 5 2 5 5	G.	G.	68	17	· · · · · ·
4029	M ₂	37	91/5	978	7	41	5 51	G.	G.	II	36	2 previous induc-
4168	M4	36	104	111	71	4‡	66	G.	G.	24	11	tions. 2 previous induc- tions. Some hydramnios pre- sent this time.
4530	М	37	9 3	101	71	4 ¹ / ₄	69	G,	G.	III	5	I previous induc- tion.
4454	M	-	ICI	II	7	$4\frac{1}{8}$	6 0	G.	G.	4	25	
4455	P	36	93	101	61	4	6 I1	G.	G.	21/2	291	
4588	P	36	91	IO	78		4 14	G.	G.	14	21	The State of the s
4637	P	38	91	101	7	41	4 91	G.	G.	59	134 834	
4639	P	37	9	IO	71	41/4	5 101	G. G.	G. G.	2	84 74	
4714	M 10	37	-		_	43	7 2	0.	u.	5	14	
		P.			1	1.	1	-				

(iv) Premature labour induced by bougies-(continued).

(v) Induction of premature labour followed by Cæsarean hysterectomy for obstructed labour due to shoulder presentation.

1226. Child stillborn. Mother recovered.

Register No.	Parity	Weeks	Inter- spinous	Inter- cristal	Ext. Conj.	Diag. Conj.	W eight of Child	Result	No. of previous Cæsarean Sections	Remarks
42	P	40				312	1b. oz. 7 O	M. C. D. D.	0	Admitted as emer- gency after at- tempts at forceps delivery with cervix not taken u p. Stillborn child delivered. Mother died 1 ¹ / ₄ hours after oper- ation. P.M. ex- tensive hepatic degeneration and renal changes.

(vi) Delivered by Casarean section.

122

	(vi) Delivered by Casarcan section—(continued).													
Register No.	Parity '	Weeks	Inter- spinous	Inter- cristal	Ext. Conj.	Diag.Conj.	Weight of Child	Result	No. of previous Cæsarean Sections	Remarks				
186 334	M2 M7	39 39	9 ¹ / ₂ 10	10 10 <u>1</u>	6 ³ / ₄ 7	3 ³ 4 44	7 7 7 I	G. G. G. G.	2 0	First five confine- ments resulted in spontaneous de- livery. The sixth and seventh were terminated by craniotomy				
1099	M,	39		-		34	68	G. G.	0	craniotomy. First child stillborn after difficult in- strumental de- livery.				
1481 1543	M ₁ M ₂	39½ 39½	8 ¹ / ₃ 8	83 94	6 1 7		5 14 ¹ / ₂ 8 12	G. G. G. G.	I O	True conjugate as measured by the abdomen 3½ in. This patient had had 1 stillborn child delivered at term and 1 induc- tion previously. Sterilization per- formed at time				
2230	M,	39	10	103	71	26010	68	G. G.	2	of operation. First two children stillborn. Sub- sequent ones all delivered by Cæsarean section.				
2592	Р	40	-		-	-	1	G. G.	o	Admitted in labour with head over- lapping pelvic brim.				
3146	Р	40	9 <u>1</u>	IO	8	4	9 71	G. G.	0					

PUERPERIUM.

LABOUR-(continued).

COMPLICATED BY :

A. Tonsillitis.

3721. Palliative treatment.

B. Pyelitis.

3249. Palliative treatment.

c. Septicæmia.

2606. Treated by antistreptococcic serum and injections of quinine. Died. Post-mortem 147.

D. Mitral stenosis.

4402. Admitted with cardiac failure following a premature labour. Transferred to medical side.

PART II.

TABLE I.

ABDOMINAL OPERATIONS.

Cases. Deaths. Hysterectomy :--(I) Sub-total 0 ... 0 ... (2) Total :--Fibro-myomata 10 0 Carcinoma I 0 ... Menopausal hæmorrhage ... 2 0 (3) Extended operation of Wertheim type 6 0 Myomectomy Ovariotomy Salpingo-oöphorectomy 3 0 21 0 8 I Salpingo-oöphorectomy plus hysterectomy ... 4 0 Salpingectomy for ectopic gestation ... 2 I Cæsarean section 0 I Cæsarean hysterectomy 2 ... 0 Cæsarean Wertheim's operation I 0 3 0 8 ... I Laparotomy and implantation of radium needles ... 3 0 Excision of sinus 0 ··· · 1 03 --- 4

TABLE II.

Cases. Deaths.

VAGINAL OPERATIONS.

Vulva and Perineum :								
Removal of caruncle					 7		0	
Excision of gonorrhœa					 I		0	
Excision of Bartholin'					 3		0	
Excision of vulva and					 I		I	
Plastic operation to en				roit	 3		0	
Plastic operation on m	eatus	urina	arius		 - I		0	
Repair of complete tea					 II		0	
Colpo-perineorrhaphy		***			 18		0	
Vagina :								
					2		~	
	•••					•••	0	
Colpotomy			* * *		 4		0	

Cervix :						Cases	1	Deaths
Removal of polypus						2		0
Removal of polypus p		curetta	ge			9		0
Dilatation						9		0
Pozzi's operation						I		0
Excision of "erosion						I		0
Carcinoma : Examina	tion	under	anæstl	nesia		13		0
Do.		D	ο.		plus			
radium						19		0
Body of Uterus :								
Examination under a	næstl	hesia				25		0
Do.		p	lus ir	nflation	n of			
Fallopian tubes						5		0
Replacement of retrov	ersio	n				IO		0
Curettage						38		0
Curettage and radium						41		2
						9		0
Vaginal myomectomy						3		0
Vaginal hysterectomy	•••				·	I		I
					-			
						235		4

PART III.

REPORT OF MATERNITY DISTRICT.

During the year 1925, 1,438 maternity cases were attended on the district; 1,230 by the students and 208 by the midwives. This is additional to the 195 cases delivered in the hospital and already reported in Part I.

In 1923, 1,570 cases were attended on the district, and in 1924,

						M	iltiparæ.	Primiparæ.		
I	/ertex						1,111		0	
	Breech						18		I	
	face						3		0	
	[ransverse						I		0	
	wins or						21		2	
I	Indetermin	ned (H	B.B.A.	or B.I	3.M.S.)		80		3	
		*					1,234		204	

MORTALITY.

1

Maternal .- One case died in an infirmary, of pneumonia, on the 6th day after delivery.

Fætal.—39. These can be clas	ssified	as fol	llows :-	
Full term children				 24
Premature or macerated				 15
				39

This list includes children dying on or before the tenth day.

MORTALITY-(continued).

The presentations in these fatal cases were :--

				Multiparæ.			Primiparæ.		
Vertex			 			23		. I	
Breech	·		 			2		2	
Malrepre		on	 			2			
Unknown	1		 			8			
Monster	•••		 			-		I	
						-		-	
						35		4	

Forceps were applied in 23 cases.

Detail :-

After rotation of an	occi	pito-po	sterior		 4
Extended head					 2
Inertia				· · · ·	 8
Maternal distress					 2
Cause not specified					 7
					-
					23

P.P.H. is noted in 15 cases.

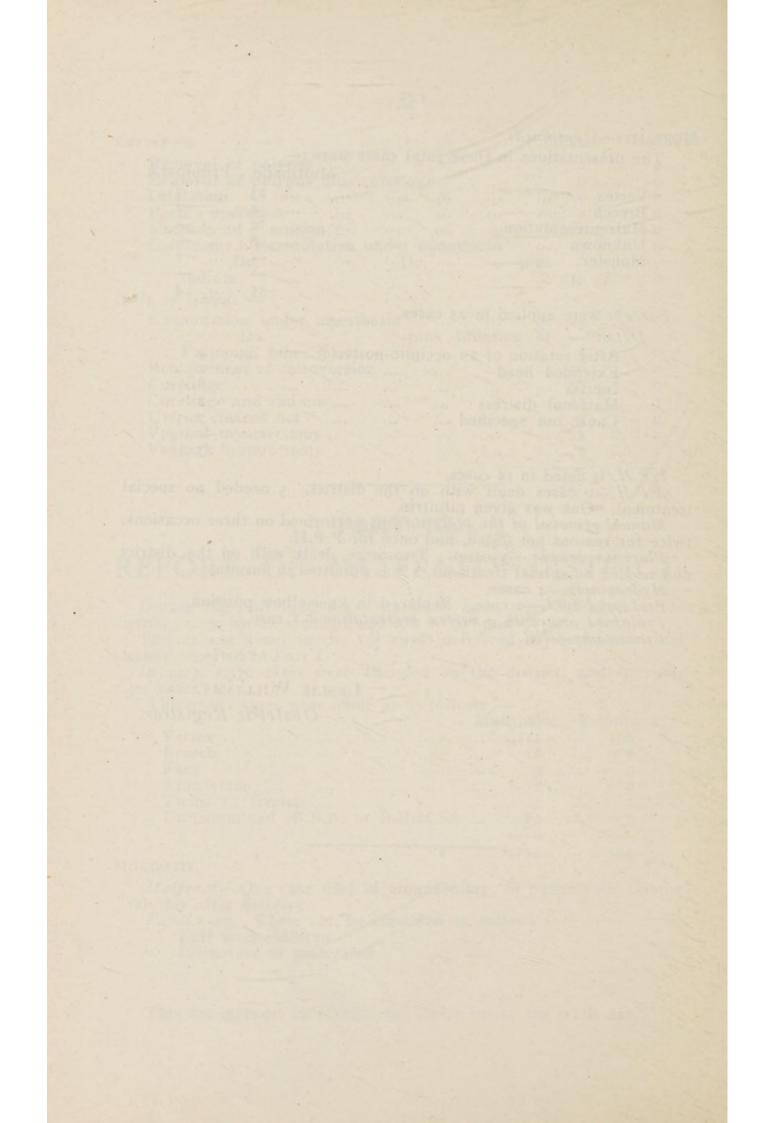
A.P.H.-6 cases dealt with on the district. 5 needed no special treatment. One was given pituitrin.

Manual removal of the placenta was performed on three occasions, twice for reasons not stated, and once for P.P.H.

Placenta prævia.—3 cases. Two were dealt with on the district and needed no special treatment, I was admitted to hospital.

Hydramnios.—4 cases. Prolapsed cord.—1 case. Replaced in knee-elbow position. Prolapsed arm with a vertex presentation.—1 case. Craniotomy.—Nil.

> LESLIE WILLIAMS, Obstetric Registrar.




REPORT

OF THE

PATHOLOGIST

FOR

1925



REPORT OF THE PATHOLOGIST FOR 1925.

The numbers are those of the P.-M. Register.

GENERAL DISEASES.

Addison's Disease: 247. Diabetes: 5, 15, 46, 62. Generally Disseminated Tuberculosis: 27, 54, 61, 97, 99, 227. Leukæmia: 65. Pernicious Anæmia: 150. Poison: 26, 95, 261. Toxæmia of Pregnancy: 3.

PERICARDIUM.

Adhesions: 64, 73, 130, 144, 163, 179, 185, 195, 223, 234.

Carcinoma: 21, 47, 112, 186, 193.

Hæmorrhage, petechial: 23, 30, 33, 66, 71, 72, 92, 108, 118, 152, 194, 199 (A) 236, 243, 254.

Hydropericardium : 2, 24, 65, 77, 94, 103, 121, 125, 193, 194, 220, 221, 236, 250, 254, 255.

Milk Spots: 24, 42, 46, 48, 51, 58, 85, 100, 114, 115, 118, 139, 178, 184, 188, 230, 233, 234, 247, 251, 253, 262.

Pericarditis: 7, 16, 21, 82, 143, 248, 249.

HEART.

I

Abscess: 220.

Atrophy: 1, 5, 6, 7, 10, 11, 12, 14, 16, 22, 25, 30, 31, 33, 37, 39, 40, 43, 49, 50, 55, 57, 59, 63, 67, 68, 70, 73, 79, 83, 88, 90, 93, 97, 98, 99, 104, 106, 113, 115, 116, 120, 128, 131, 135, 141, 156, 166, 168, 181, 182, 184, 190, 197, 198, 202, 207, 208, 216, 221, 229, 232, 244, 247, 255, 259.

Carcinoma: 76, 190, 193, 225.

Dilatations: 2, 24, 64, 72, 77, 158, 160, 162, 174, 175, 179, 239.

Endocarditis, acute: 2, 5, 107, 114, 129, 138, 158, 220, 239, 243, 249.

subacute: 9, 60, 110, 130, 136, 162, 211, 236, 254, 257.

chronic: 2, 24, 26, 28, 32, 45, 64, 80, 81, 115, 129, 136, 163, 177, 178, 199, 273, 253.

HEART-(continued).

Fatty Degeneration: 65, 91, 94, 103, 108, 111, 145, 150, 165, 167, 176.

Fenestration of Cusp: 26, 35, 122, 146.

Fibrosis of Myocardium: 18, 35, 155, 260.

Hæmorrhage, petechial: 8, 92, 108, 199, 220, 237, 245.

Hypertrophy: 4, 19, 34, 64, 66, 94, 100, 103, 109, 117, 158,

161, 162, 174, 179, 185, 206, 209, 210, 217, 223, 239.

Infarction of Myocardium: 155, 209, 235.

Malformation: 123, 192, 201, 205, 218, 222, 254, 257.

Thrombosis: 24, 48, 115, 118, 134, 174, 179, 205.

Valvular Incompetence, aortic: 187, 215.

, mitral: 144.

Stenosis, aortic: 250.

,, mitral: 2, 24, 36, 64, 80, 118, 174.

ARTERIES.

Aneurysm: 1, 82, 161, 178, 191, 210, 215. Atheroma, moderate: 5, 7, 11, 16, 20, 29, 30, 39, 50, 51, 66, 67, 69, 79, 80, 83, 84, 85, 87, 88, 90, 93, 94, 98, 102, 105, 106, 109, 111, 115, 119, 120, 124, 132, 137, 151, 152, 156, 161, 162, 163, 173, 175, 181, 182, 184, 186, 191, 199, 200, 207, 212, 232, 234, 237, 238, 243, 244, 245, 248, 249, 262. severe: 1, 8, 9, 10, 12, 14, 18, 22, 25, 33, 34, 35, 38, 40, 46, 52, 59, 62, 68, 74, 82, 97, 100, 107, 117, 128, 131, 133, 138, 139, 140, 141, 142, 140, 155, 178, 179, 185, 187, 190, 195, 206, 208, 209, 210, 211, 215, 217, 219, 220, 230, 235, 250, 251, 259, 200, 261. slight: 3, 6, 13, 21, 28, 31, 32, 37, 41, 42, 44, 48, 49, 55, 57, 58, 60, 61, 63, 70, 86, 89, 91, 92, 95, 99, 104, 110, 113, 114, 116, 118, 121, 122, 126, 127, 135, 147, 150, 160, 177, 180, 183, 189, 194, 197, 198, 202, 204, 216, 221, 223, 224, 225, 226, 227, 228, 231, 247, 253, 255.

ARTERIES—(continued).

Embolism, pulmonary: 24, 35, 40, 44, 50, 59, 87.

Hypertrophy of Muscularis: 66, 223.

Occlusion of Coronary: 18, 34, 126, 155, 174, 195, 209, 235.

Persistent Ductus Arteriosus : 23, 71, 72, 154, 159, 160, 199A, 201, 222.

Secondary Hæmorrhage: 37, 100, 183, 199, 200.

Stenosis of Aorta: 207, 209.

Syphilitic Aortitis: 1, 9, 45, 82, 126, 134, 140, 161, 187, 191, 210, 251, 260.

Thrombus in Basilar: 237.

- , Brachial: 27.
- , Carotid : 123.
- ,, Cerebral: 237, 243.
- ., Common Iliac : 136.
- ., Popliteal: 136.
- ,, Pumonary: 2, 25, 87, 134, 205.
- ,, Renal: 123.
- ,, Vertebral: 237.

VEINS

Phlebolith: 238.

Thrombosis of Cranial Sinus: 89, 90, 123.

- Femoral: 87, 115, 152.
- Iliac: 35, 50, 63, 98, 115, 147, 184, 205.
- Inferior Vena Cava: 59, 147, 157, 184.
- ,, Portal Vein: 184.

Varicosity: 183.

LYMPHATICS AND LYMPHATIC GLANDS.

Calcareous Nodules: 12, 24, 38, 40, 45, 60, 80, 82, 86, 132, 137, 142, 145, 147, 174, 199, 200, 227, 228, 233.

Carcinoma: 11, 12, 16, 20, 21, 25, 34, 47, 50, 67, 68, 88, 111, 112, 115, 132, 135, 137, 139, 141, 151, 156, 160, 164, 167, 168, 171, 182, 190, 193, 195, 202, 212, 219, 225, 252.

Hyperplasia: 34, 81, 82, 117, 119.

Inflammation: 19, 36, 60, 68, 117, 137, 149, 172, 231, 234, 241, 262.

Leukæmia: 65.

Sarcoma: 152, 160.

Tubercle, bronchial: 27, 43, 53, 54, 58, 61, 73, 86, 93, 98, 99, 104, 108, 116, 158, 197, 216, 224, 288.

mesenteric: 27, 43, 58, 98, 116, 197, 204, 216, 227, 258.

unspecified: 43, 58, 98, 108, 116, 158.

SPLEEN.

Abscess: 175.

Adhesions: 2, 6, 36, 52, 57, 91, 106, 136, 152, 175, 223.

Amyloid: 138, 216, 227, 259.

Atrophy: 8, 10, 12, 63.

Carcinoma: 11.

Cicatrix: 48, 91, 110, 150.

Infarct: 7, 9, 24, 48, 62, 110, 114, 115, 130, 136, 138, 152, 162, 220, 236, 243, 254.

Inflammation, acute: 44, 46, 60, 89, 117, 134, 138, 139, 146, 147, 180, 220, 236, 240.

Leukæmia: 65.

Passive Congestion : 2, 4, 18, 20, 21, 26, 28, 32, 36, 45, 47, 64, 79, 80, 81, 94, 103, 118, 126, 162, 177, 179, 187, 193, 210, 215, 223, 236, 239, 250, 255, 260.

Perisplenitis: 144, 163, 178, 182, 185, 230, 250.

Splenunculus : 31, 67, 102, 103, 122, 149, 150, 204, 236, 247. Tubercle : 27, 104.

NASAL FOSSÆ AND SINUSES.

Hæmorrhage: 109. Sinusitis: 69.

THYROID.

Adenoma: 69, 132. Atrophy: 18, 34, 79, 82, 91, 156, 190. Carcinoma: 112, 131, 135, 186. Fibrosis: 250. Hypertrophy, colloid: 31, 81. Inflammation: 250. Tubercle: 61.

PARATHYROID.

Amyloid: 227.

THYMUS.

Hæmorrhage: 125, 199A.

Hypertrophy and Late Persistence: 60, 64, 81, 157, 160, 204, 253.

LARYNX.

Abscess: 163. Carcinoma, secondary: 146. Œdema: 31. Tubercle: 53, 58, 221.

TRACHEA.

Compression: 191. Hæmorrhage, petechial: 243 254. Inflammation: 37, 235.

BRONCHI.

Bronchiectasis: 8, 26, 43, 49, 96, 177, 198, 259. Bronchitis: 2, 4, 8, 15, 31, 34, 36, 39, 44, 46, 70, 82, 95, 107, 117, 155, 222, 230, 231, 233, 235, 236, 248, 257, 253. Carcinoma: 76, 190, 225. ,, secondary: 182. Hæmorrhage, petechial: 254.

LUNGS.

Abscess: 5, 14, 44, 56, 76, 89, 105, 111, 112, 139, 147, 180, 220, 226.

Atelectasis: 23, 71, 72, 154, 159.

Broncho-pneumonia: 5, 9, 14, 16, 18, 20, 25, 30, 41, 45, 49, 51, 52, 56, 57, 62, 63, 66, 69, 79, 83, 84, 85, 90, 91, 96, 101, 102, 103, 105, 107, 108, 109, 110, 111, 112, 113, 115, 119, 120, 122, 125, 127, 128, 130, 131, 133, 143, 146, 149, 163, 164, 165, 170, 179, 182, 191, 192, 196, 202, 205, 206, 207, 208, 210, 212, 217, 219, 223, 224, 225, 226, 229, 236, 237, 240, 244, 249, 250.

Calcareous Nodule: 9, 12, 22, 31, 32, 77, 79, 82, 86, 107, 110, 117, 124, 142, 211, 248.

Carcinoma, primary: 16, 21, 47, 135, 139, 190, 193, 195, 225 ,, secondary: 11, 33, 88, 111, 112, 115, 156, 182, 186, 202.

Cavities: 43, 53, 58, 73, 79, 86, 93, 97, 104, 116, 173, 197, 198, 216, 221, 225, 228.

Collapse: 2, 4, 6, 7, 15, 28, 32, 37, 42, 44, 46, 50, 62, 65, 82, 87, 93, 99, 107, 140, 143, 173, 190, 194, 196, 206, 219, 220, 222, 228, 233, 236, 237, 248, 250, 254.

Congestion: 3, 7, 9, 31, 33, 35, 39, 40, 47, 52, 55, 59, 61, 66. 67, 76, 81, 87, 92, 94, 95, 103, 106, 110, 117, 118, 121, 123, 124, 126, 129, 132, 138, 139, 144, 147, 151, 153, 155, 157, 160, 168, 171, 172, 184, 185, 187, 188, 189, 194, 201, 209, 220, 237, 245, 246, 260.

Emphysema: 4, 8, 10, 12, 37, 42, 55, 66, 88, 91, 114, 124, 137, 138, 141, 142, 151, 167, 178, 184, 188, 190, 194, 206, 211, 220, 230, 231, 233, 242.

Fibrosis: 49, 97, 124, 132, 144, 152, 190, 211.

Gangrene: 96, 182, 225.

LUNGS—(continued).

Hæmorrhage: 19, 24, 30, 32, 35, 37, 55, 72, 94, 95, 103, 105, 106, 162, 178, 180, 199A, 237, 239, 243, 254, 260.

Induration, brown: 24, 32, 80, 130, 174, 177, 187, 230.

,, red: 9, 18, 24, 34, 36, 64, 77, 110, 136, 239.

Infarct: 2, 44, 48, 87, 162, 177, 260.

Laceration: 8.

Lobar Pneumonia: 13, 114, 137, 234, 241, 248, 262.

Œdema: 3, 24, 26, 31, 34, 35, 36, 45, 47, 53, 60, 65, 66, 67, 68, 70, 77, 80, 88, 91, 94, 100, 108, 111, 112, 121, 136, 139, 141, 147, 150, 157, 168, 171, 186, 188, 199, 200, 207, 211, 216, 220, 239, 245, 254.

Tubercle, chronic fibro-caseous: 6, 17, 43, 53, 54, 58, 61, 73, 79, 86, 93, 97, 98, 99, 116, 129, 158, 173, 197, 198, 215, 216, 221, 224, 228, 247, 255, 258, 262.

., miliary: 6, 27, 53, 54, 61, 73, 86, 93, 97, 98, 99, 116, 129, 197, 198, 216, 258.

pneumonic: 73, 78, 104, 116.

LUNGS-PLEURA.

Adhesions : 4, 6, 8, 9, 10, 14, 18, 20, 22, 24, 26, 28, 31, 35, 36, 38, 40, 41, 47, 51, 53, 56, 58, 61, 64, 70, 73, 79, 85, 94, 97, 99, 100, 101, 102, 104, 107, 108, 117, 124, 130, 133, 136, 139, 142, 144, 146, 152, 155, 161, 164, 166, 173, 174, 177, 179, 185, 187, 195, 196, 197, 202, 206, 209, 210, 211, 215, 216, 217, 221, 223, 230, 235, 236, 243, 245, 247, 248, 253, 255, 261, 262.

Calcareous Nodule: 79, 86.

Carcinoma: 112, 115, 132, 167.

Hæmorrhage, petechial: 23, 45, 71, 72, 89, 91, 92, 106, 108. 118, 125, 180, 199A, 201, 236, 254.

Hæmothorax: 8, 65, 140, 152, 204.

Hydrothorax : 2, 4, 24, 28, 32, 36, 45, 50, 60, 64, 65, 82, 87. 94, 103, 130, 136, 162, 193, 236, 250, 254, 255.

Laceration: 8.

Pleurisy, dry: 5, 13, 18, 51, 52, 56, 57, 77, 87, 89, 90, 113. 114, 131, 133, 137, 140, 144, 172, 182, 219. 225, 229, 234, 240, 244.

,, suppurative: 6, 7, 14. 44, 62, 85, 99, 173, 196, 208, 220, 226, 228, 248.

,, with effusion : 16, 18, 45, 83, 118, 135, 173, 221, 223. Pneumothorax : 6, 206, 228. Tuberculosis : 58, 98, 221. MEDIASTINUM.

Carcinoma : 21. Mediastinitis : 140.

MOUTH AND FAUCES.

Abscess: 100. Carcinoma of Tongue: 25. Cleft Palate: 192.

PHARYNX.

Carcinoma: 244. Inflammation: 211, 231. Tubercle: 58.

ESOPHAGUS.

Abscess: 19. Carcinoma: 12, 76, 182, 202, 219, 251. Corrosive Poisoning: 95. Ectopic Stomach in: 239. Hæmorrhage in Lumen: 245. , petechial: 254. Perforation: 182, 228. Ulcers: 69, 98, 182. Varicose Veins: 33, 68, 99, 183, 230, 245, 259.

STOMACH.

Adhesions: 20, 79, 100, 102, 208, 229. Carcinoma: 50, 88, 111, 151, 156, 164, 168, 251. Cicatrix: 79. Dilatation: 57, 102, 112, 201. Gastritis: 226. Hæmorrhage: 4, 48, 68, 70, 95, 100, 102, 105, 111, 154, 183, 200, 232. petechial: 109, 254. Mucous Catarrh: 231, 239. Perforation: 229. Pyloric obstruction: 63. Syphilis: 57. Ulcers, acute: 3, 4, 70, 154, 181, 182, 193, 197, 207, 208, 248, 249, 254. chronic: 48, 57, 63, 98, 100, 111, 200. ..

INTESTINES.

Abscess: 220. Adenoma: 110. INTESTINES—(continued). Adhesions: 14, 20, 30, 31, 38, 40, 43, 56, 58, 75, 78, 93, 98 105, 107, 121, 132, 198. Appendicitis: 105. Carcinoma, cæcum: 68. colon: 11, 40, 84, 120, 167. rectum : 212. Cicatrices : 35, 110. Colitis: 166, 205. Dilatation of Duodenum: 201, 240. Diverticulum : 38, 46, 52, 81, 178. Meckel's: 21, 25, 122, 155, 189. Duodenal Ulcer: 35, 83, 100, 101, 102, 132, 181, 232. Enteritis: 143, 148, 153, 169, 214. Fistula: 106, 113, 121. Gangrene: 25. Hæmorrhage in Lumen: 83, 100, 132, 200. Wall: 220, 236, 243, 254. Hernia, femoral: 38. inguinal: 8, 14, 20, 124, 190, 195. ,, umbilical: 38. .. Ileus: 84. Imperforate Anus: 242. Lipoma of Rectum: 177. Obstruction, acute: 38, 75. chronic: 58, 122. Parasites: 195. Perforation: 42, 52, 78, 84, 105, 106, 181, 198. Stricture: 201. Tubercle: 27, 43, 58, 77, 86, 98, 99, 104, 116, 129, 173, 197. 198, 216, 221, 258. Ulcers: 43, 58, 78, 86, 98, 99, 104, 116, 129, 148, 166, 167, 171, 173, 186, 197, 198, 205, 216, 221.

PERITONEUM.

Adhesions: 1, 6, 20, 31, 33, 43, 50, 51, 56, 57, 58, 91, 93, 106, 132, 152, 163, 178, 185, 230, 240, 250.

Ascites: 28, 36, 42, 50, 64, 65, 68, 70, 79, 103, 118, 130, 151, 162, 179, 183, 187, 215, 223, 230, 259.

Carcinoma: 11, 20, 30, 47, 50, 68, 88, 151, 156, 168, 171, 176, 186.

Hæmorrhage: 55, 65, 75, 204.

petechial: 108, 236, 254.

PERITONEUM-(continued).

Peritonitis, general: 13, 15, 42, 52, 74, 77, 84, 85, 87, 106, 107, 121, 122, 149, 172, 176, 181, 196, 198, 207, 212, 227, 251.

localised : 25, 56, 104, 105, 107, 108, 175, 229, 249.

Pneumo-peritoneum: 121.

Pyo-pneumo-peritoneum: 249.

Tubercle: 43, 58, 93, 98, 221, 224.

RETRO-PERITONEUM.

Hæmorrhage: 3. Suppuration: 13, 56, 87, 105, 147, 229.

LIVER.

Abscess: 10, 22, 220.

Adenoma: 2, 69, 86.

Adhesions: 57, 58, 106, 182, 244, 252, 259.

Amyloid: 138, 227, 259.

Atrophy: 1, 8, 12, 21, 25, 37, 41, 43, 50, 55, 57, 59, 63, 79, 80, 81, 84, 92, 98, 99, 100, 116, 120, 122, 128, 131, 132, 137, 141, 142, 177, 178, 181, 187, 198, 202, 205, 219, 232, 244, 245, 249, 250, 260.

Calcified Nodule: 34, 93, 121, 124, 251.

Carcinoma: 33, 34, 68, 184.

secondary: 11, 20, 22, 30, 47, 68, 88, 112, 115, 135, 151, 157, 168, 171, 176, 184, 186, 212, 225.
 melanotic: 20.4

Cholangitis: 10, 22.

Chronic Venous Congestion: 2, 4, 9, 18, 24, 28, 32, 36, 45, 47, 64, 79, 80, 81, 94, 103, 110, 118, 130, 136, 162, 177, 179, 184, 187, 193, 210, 223, 236, 239, 243, 244, 250, 254, 260, 262.

Cyst: 67, 179, 202.

Fatty Degeneration: 3, 5, 7, 24, 42, 44, 46, 80, 85, 91, 93, 98, 104, 107, 114, 121, 136, 137, 138, 139, 144, 145, 152, 169, 173, 174, 177, 180, 186, 189, 199, 205, 206, 207, 214, 220, 227, 240, 241.

Fibrosis: 4, 9, 33, 68, 79, 82, 134, 146, 174, 177, 183, 195, 230, 245, 251, 259.

Furrows: 4, 37, 38, 82, 90, 117, 120, 137, 142, 182, 184, 217. Hæmangioma: 20, 26, 35, 84, 101, 124, 146, 155, 215, 228, 260.

Hæmorrhage: 23.

LIVER-(continued).

Infarct : 207. Leukæmia : 65. Necrosis, focal : 3, 26, 62, 138, 221, 233, 234. Perihepatitis : 137, 144, 183. Tubercle : 27, 53, 93, 99, 104, 198, 221, 247, 258.

GALL BLADDER AND DUCTS.

Adenoma: 142. Carcinoma: 10, 30, 151, 171. Cholecystitis: 236. Dilatation: 22, 66, 135, 145, 163, 168, 252. Gall Stones: 10, 33, 79, 93, 145, 209, 243.

PANCREAS.

Atrophy: 5, 46, 62, 66, 68, 82, 137, 252. Calculus: 255. Carcinoma: 20, 22, 115, 135, 163, 212, 252. Ectopic: 107, 111. Fat Necrosis: 252. Sarcoma: 160.

BRAIN AND MEMBRANE.

Abscess: 243. Arterial Disease: 34, 59, 110, 142, 155, 215, 219, 235. Atrophy: 11, 33, 35, 40, 41, 46, 57, 59, 68, 79, 82, 83, 109. 113, 122, 127, 131, 132, 133, 138, 139, 151, 152, 155, 178, 182, 183, 187, 190, 191, 195, 205, 206, 209, 215, 217, 219, 220, 221, 245, 251, 252, 260. Carcinoma: 112, 135, 186, 190. Fibro-endothelioma: 145. Glioma: 39, 128, 144, 238, 246, 256. Hæmorrhage, cerebral: 110, 117, 142, 154, 161, 185, 254. extradural: 23, 238, 253. ,, subdural: 1, 8, 29, 111, 124, 220, 237. Hydrocephalus: 35, 69, 83, 97, 99, 112, 114, 123, 129, 224, 255, 258. Injury: 1, 8, 253. Meningitis, suppurative: 7, 22, 69, 89, 117, 153, 157, 189, 233, 257. tuberculous: 27, 31, 54, 61, 97, 99, 116, 213, 227. Œdema: 11, 24, 36, 44, 64, 65, 80, 84, 92, 93, 103, 118, 130, 137, 140, 143, 147, 149, 167, 177, 179, 187, 188, 191, 193, 210, 215, 217, 223, 225, 230, 241, 248, 251, 259.

BRAIN AND MEMBRANE—(continued). Pachymeningitis Hæmorrhagica: 130. Softening: 24, 49, 82, 90, 136, 219, 237, 260.

SPINAL CORD. Hæmorrhage: 8, 154. Poliomyelitis: 194.

EYE.

Cellulitis of Orbit : 189. Hæmorrhage : 1, 128, 142, 186. Sarcoma : 160.

EAR.

Abscess: 210. Hæmorrhage: 97, 186. Mastoiditis: 116, 117, 157, 180. Otitis Media: 97, 110, 127, 131, 148, 180, 193, 222. Tubercle: 116.

ADRENALS.

Adenoma: 100, 178, 181, 206, 252. Amyloid: 277. Atrophy: 66, 156. Carcinoma, secondary: 11, 112, 151, 156. Ectopic: 37, 159. Hæmorrhage: 154, 199A, 206. Tuberculosis: 84, 247.

KIDNEYS.

Abscess: 30, 134, 220.
Adenoma: 20, 25, 70, 105, 146, 150, 209.
Amyloid: 227, 259.
Arterio-sclerosis: 100, 178, 223.
Atrophy: 1, 10, 12, 25, 33, 34, 62, 66, 67, 82, 92, 98, 106, 117, 141, 142, 156, 181, 182, 185, 205, 217, 232.
Calculus: 97, 109.
Carcinoma, secondary: 11, 76, 135, 186.
Congenital Abnormalities: 26, 143, 148, 192, 196, 199A, 201, 208.
Cyst: 1, 6, 8, 25, 26, 30, 34, 36, 40, 48, 49, 64, 66, 81, 100, 101, 105, 106, 116, 128, 130, 131, 133, 134, 141, 142, 144, 146, 152, 155, 156, 179, 181, 182, 194, 197, 202, 209, 210, 212, 215, 219, 228, 229, 238, 249, 250, 251, 252, 254, 260, 261.

KIDNEYS—(continued).

Fatty Degeneration: 169, 199, 240, 241. Hæmorrhage: 8, 13, 65, 113, 147, 189, 209, 254. Hydronephrosis: 3, 13, 19, 30, 99, 132. Hypertrophy: 245. Infarct: 7, 24, 36, 60, 110, 114, 115, 123, 129, 130, 136, 162, 205, 207, 215, 220, 254. Laceration: 8. Leiomyoma: 28, 202. Nephritis, acute: 211, 236. chronic: 78, 79, 94, 171. subacute : 60, 172. Perinephric Abscess: 138. Pyelitis : 59, 109. Pyelonephritis: 79, 109, 134, 138, 248. Subcapsular Fibrosis: 48, 50, 51, 82, 105. Tubercle: 27, 31, 104, 216, 221.

URETER.

Carcinoma: 30. Congenital Abnormality: 26, 41. Dilatation: 19, 61, 109.

URINARY BLADDER.

Carcinoma: 88, 132. Cystitis: 14, 59, 109, 134, 138. Dilatation: 69, 153, 157, 167. Diverticulum: 101, 178. Hæmorrhage: 211. ,, petechial: 254. Hypertrophy: 14, 15, 19, 109, 120, 134, 146, 237.

VESICULÆ SEMINALE.

Tubercle: 61, 227.

PROSTATE.

Calculi : 16, 109, 138. Myo-adenomata : 18, 66, 100, 120, 138. Tubercle : 97, 224.

URETHRA AND PENIS.

Periurethral Abscess: 137. Stricture: 109, 134. TESTIS AND SCROTUM.

Adhesions: 237, 238.
Atrophy: 20, 63, 82, 90, 100, 115, 135, 140, 146, 178, 187, 209, 259.
Fibrosis: 9, 63, 82, 109, 119, 135, 191.
Hydrocele: 16, 100.
Inflammation: 109.
Pyocele: 109.
Tubercle: 224.
Undescended: 123, 194, 214, 218.
Varicocele: 155, 262.

VAGINA.

Laceration: 3. Ulcer: 108.

UTERUS.

Abscess: 108. Adhesions: 1, 31, 46. Anti-partum Hæmorrhage: 199. Atrophy: 198. Carcinoma: 108, 113. Endometritis: 24. Fibromyoma: 38, 44, 64, 81, 117, 145, 186, 255. Laceration of Cervix: 3, 147. Menstruating: 2, 89. Polyp: 34, 117, 142, 202. Pregnancy: 13, 199. Pyometra: 108. Rupture: 74. Subinvolution: 3, 13, 94, 147, 246.

FALLOPIAN TUBE. Hydrosalpinx: 33. Pyosalpinx: 13, 42. Tubercle: 31, 58, 221.

OVARY.

Adhesions: 31. Atrophy: 7, 29, 33, 34, 46, 64, 67, 70, 92, 98, 103, 142, 184, 198, 202, 248, 250. Carcinoma: 50, 151, 168, 186, 225. Corpus Luteum: 2, 3, 64, 80, 86, 89, 94, 117. Cysts: 2, 3, 81, 94, 126, 142, 161, 184, 233, 244, 245. Tubercle: 31.

BREAST.

Atrophy: 1, 7, 81, 92, 93, 98, 188. Carcinoma: 186. Chronic Mastitis: 184. Cysts: 80, 114, 243. Fibrosis: 6, 12, 37, 44, 55, 64, 67, 225, 244, 250. Physiological Hyperplasia: 3, 147, 199.

Skin and Subcutaneous Tissues.

Abscess: 35, 46, 68, 148, 170, 212, 220, 227. Cellulitis: 46, 89, 106, 109, 192, 205, 217. Cicatrix: 1, 5, 21, 26, 46, 97, 152. Clubbing: 139. Contusion: 1, 179, 204, 217, 253. Gangrene: 136. Hæmorrhage, petechial: 108, 156, 211, 236, 243, 259. Jaundice: 10, 22, 30, 70, 115, 135, 151, 163, 186, 252. Lipoma: 21. (Edema: 2, 4, 16, 24, 28, 36, 46, 60, 65, 87, 89, 98, 115, 130, 136, 138, 147, 149, 152, 177, 179, 183, 187, 215, 222, 230, 255. Papilloma, non-pigmented: 34. Pemphigus: 167. Pigmentation: 21, 64, 88, 103, 247. Sebaceous Cyst: 85. Ulcer: 36, 46, 122, 123, 179, 192, 189.

BONES.

Carcinoma, secondary: 88, 111, 112, 135, 156, 160, 186, 190. Chondroma: 142.

Fracture, ileum: 204.

,, radius: 217.

- ,, rib: 1, 8.
- , skull: 1, 8, 253.
- ,, sternum: 8.
- ,, ulna: 79.

Fracture dislocation: vertebral: 8.

Healed fracture: 5.

Leukæmia: 65.

Marrow: 16, 102, 108, 111, 115, 150, 151, 152, 193, 204, 231. Osteoma: 178.

Osteomyelitis: 97, 233.

Pelvis. contracted: 3.

Pernicious Anæmia: 150.

Bones-(continued).

Sarcoma: 160. Spinal Curvature: 123. Tuberculosis: 227.

JOINTS.

Ankylosis: 127. Osteoarthritis: 22. Suppurative Arthritis: 7, 68, 170.

MUSCLES.

Atrophy: 7. Carcinoma, secondary: 151. Tubercle: 98.

EXTREMITIES.

.

Abnormality: 7. Gangrene: 136.

WILLIAM G. BARNARD,

Pathologist.

INDEX TO ABSTRACT OF POST-MORTEM EXAMINATIONS, 1925.

P.M.R. Hosp. Register	P.M.R. Hosp. Register		Hosp. Register
I (1924) 4671	50 395	99	1715
2 (1924) 4622	51 536	100	
3 43	52 716	IOI	1741
4 60	53 73	102	1758
5 35	54 674	103	1453
6 (1924) 4667	55 885	104	863
7 (1924) 4638	56 284	105	1323
8 170	57 631	106	1759
9 (1924) 4152	58 698	107	10
10 (1924) 4597	59 700	108	1635
11 (1924) 4521	60 726	100	1512
12 216 .	61 888	110 (1924)	4172
13 23	62 927	111	1662
14 (1924) 4060	63 781	I12	1961
15 258	64 930	113	1757
15 273	65 947	114	1977
17 179	66 938	II5	1437
18 297	· 67 1167 68 873	116	1541
19 315	69 R.E.H.	117	2005
20 193	70 1065	118	2055
21 (1924) 3701	71 1185	CII	2002
22 180	72 1311	120	2158
23 396	73 1015	I2I	2040
24 207 25 167	74 1185	122	2159
25 167 26 405	75 1359	123	
27 437	76 1275	124P	2248
28 347	77 1398		I.D. 2112
29 368	78 1067	120 127	
30 52	79 1367	128	
31 335	So 18	120	
32 255	81 914	130	
33 (1924) 4245	82 1197	131	and the second
34 490	83 1040	132	
35 330	84 1503	133	2196
.36 428	85 1299	134	2397
37 125	86 1332	135	-
38 521	87 1370	136	
39 492	88 997 89 1627	137	
40 430		138	
41 401	70	130	and the second se
42 433 43 429	91 1081 92 1523	140 141	0
43 627	03 190	141	111
45 691	04 1632	142	0
46 623	95 B.I.D.	143	
47 516	96 1617	145	
48 598	97 1540	146	1
40 463	98 1611	147	1 1
	And the second sec		

INDEX TO ABSTRACT—continued.

P.M.R. Hosp. Register	P.M.R. Hosp. Register	P.M.R. Hosp. Register
148 2475	187 3571 188 3107	225 4196 226 3757
149 2754 150 2681	188 3197 189 3672	226 3757 227 3975
151 2564	190 3486	228 4134
152 2454	191 3491	229 3809
153 2769	192 3454	230 2830
154 2807 155 B.I.D.	193 3574	231 3817
156 2713	194 3737 195 B.I.D.	²³² 4255 233 3474
157 2768	196 3699	234 4051
158 2761	197 3604	235 B.I.D.
159 3010	198 3506	236 3893
160 1836 161 3026	199 O.A. 199a O.A.	237 4354
162 3064	200 3787	238 4178 239 4373
163 2709	201 B.I.D.	²³⁹ 4373 240 4252
164 3008	202 3741	241 4205
165 2994	203 3867	242 2631
166 2257 167 2054	204 3908 205 3808	243 4262
168 3159	205	244 4131 245 4470
169 3341	207 3488	245 4479 246 4180
170 3087	208 3286	247 3946
171 3217	209 B.I.D.	248 4503
172 3304 173 1854	210 3967 211 3478	249 4005
174 3333	211 3478 212 3871	250 3462
175 2783	213 4020	251 4516 252 4261
176 3178	214 4006	253 4578
177 2864	215 2148	254 3750
178 2031 170 3347	216 3562	255 4570
180 3294	217 3996 218 4004	256 4460
181 3497	210 4002	257 3806 258 4627
182 3119	220 4087	250 4618
183 3384 184 3484	221 3904	260 4580
184 3484 185 3615	222 414)	261 B.I.D.
185 3259	223 3472 224 4010	262 O.P.D.



ĸ

REPORT OF X-RAY DEPARTMENT FOR 1925.

RADIOTHERAPEUTIC.

tments	(rec	urrent,	exopl	nthaln	nic go	itre,	
							981
							476
worm)							260
							137
	disea worm)	diseašes worm)	diseases worm)	diseases worm)	diseases worm)	diseašes worm)	diseašes worm)

RADIOGRAPHY.

Barium	 	 		 	600
Bone	 	 		 	2,518
Cardiac	 	 		 	297
Chest	 	 		 	878
Dental	 	 		 	100
Œsophagus	 	 		 	II2
Skull	 	 		 	384
Urinary	 	 		 	393
			Total		

Total ... 5,921

R. W. A. SALMOND, Honorary Radiologist.

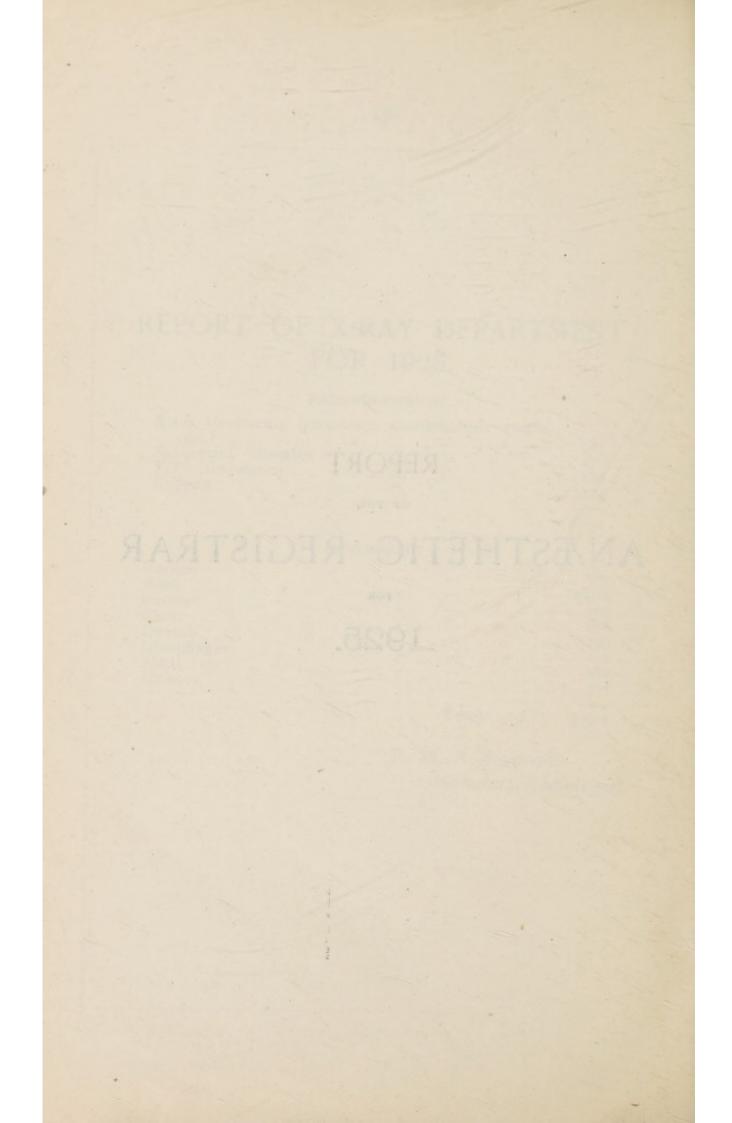
REPORT

OF THE

ANÆSTHETIC REGISTRAR

FOR

1925.



149

ANÆSTHETICS ADMINISTERED, 1925.

	General	Dental	Eye	Gynæcological	Throat	Total
Nitrous oxide Ethyl chloride Ether Intratracheal Chloroform Intratracheal	1,307 275 1,289 15 106 1	626 95 16 8 	1 2 11 1 	10 320 18 	84 43 343 4 	1,978 415 1,979 15 137 1
SEQUENCES. Gas ether	$220 \\ 5 \\ 19 \\ 29 \\ 1 \\ 58 \\ 2 \\ 4 \\ 5$	$ \begin{array}{c} $	 1 1 6 	29 6 1 7	6 14 2 297 	$255 \\ 5 \\ 72 \\ 52 \\ 7 \\ 403 \\ 2 \\ 11 \\ 5$
MIXTURES. Nitrous oxide oxygen Nitrous oxide oxygen ether Nitrogen oxide oxygen and novocain injection Chloroform ether, &c.	$11\\10\\1\\42$			 8	 2	11 10 1 52
Local, Regional – Novocain, &c. Ethyl chloride spray, &c. With general anæsthetic Sacral With general anæsthetic Spinal With general anæsthetic No anæsthetic Anæsthetic not stated	$355 \\ 6 \\ 19 \\ 3 \\ 8 \\ 6 \\ 141 \\ 55$	28* 10 13	61 1 	1 5 2 3	9 1 1 2 21	$454 \\ 7 \\ 20 \\ 3 \\ 8 \\ 11 \\ 156 \\ 92$
Total	3,996	850	- 85	410	824	6,165

* Certainly incomplete.

I

H. N. WEBBER, Anæsthetic Registrar.

