#### **Annual report of the Medical Health Officer / City of Winnipeg.**

#### **Contributors**

Winnipeg (Man.). Health Department.

#### **Publication/Creation**

[Winnipeg, [1965]

#### **Persistent URL**

https://wellcomecollection.org/works/v498cufb

#### License and attribution

This work has been identified as being free of known restrictions under copyright law, including all related and neighbouring rights and is being made available under the Creative Commons, Public Domain Mark.

You can copy, modify, distribute and perform the work, even for commercial purposes, without asking permission.



Wellcome Collection 183 Euston Road London NW1 2BE UK T +44 (0)20 7611 8722 E library@wellcomecollection.org https://wellcomecollection.org





THE ROYAL SOCIETY for the Promotion OF HEALTH LIBRARY

# CITY OF WINNIPEG HEALTH DEPARTMENT

# ANNUAL REPORT 1965

R. G. CADHAM, M.D., D.P.H. MEDICAL HEALTH OFFICER

RCB 30 (4)



Chairman and Members, Committee on Public Health and Welfare.

Madam and Gentlemen,

I have the honour to present the Annual Report of the City Health Department for the year 1965.

The year was free of any serious threat of illness of a major proportion among the citizens. There was an increase in the work-load of almost every phase of our endeavours. The Department was responsible for the enactment of some important and progressive legislation.


The City Council passed a By-law which established standards relating to the state of repair and maintenance of the exterior of residential buildings. However, the enforcement of this By-law will be delayed until Council appoints a "Better Housing Commission" to hear appeals which may result from our efforts to enforce this new By-law. This legislation will be of tremendous benefit in the prevention of housing blight in the City.

The Manitoba Public Health Act was amended to permit the Health Officer to require an annual chest x-ray of all hairdressers and barbers before they are licensed and this will take effect in Winnipeg in 1966. The Public Health Act was also amended to provide the Health Officer with the authority for a public health inspector to enter an occupied dwelling and inspect it without the consent of the owner or occupant. Through the efforts of the Department the Public Health Act now includes provision for the Health Officer to order the removal of unsightly old car bodies from property. This legislation has solved a problem which has plagued us for many years.

The Provincial Board of Health agreed to recommend to the Minister of Health that the Public Health Act contain a clause which would allow the local municipal Health Officer authority to require private caterers to pass a written or oral examination to demonstrate they have knowledge in safe methods of food preparation before being granted a licence. So far this proposed legislation has not been approved by the Provincial Cabinet but there is every expectation that this will occur in the near future.

The incidence of common communicable diseases was lower than usual. Our immunization programmes were continued in the Child Health Centres and in the schools. The incidence of infectious hepatitis in the community appears to be waning as only 110 cases were reported, the lowest since 1958. Only 5 deaths occurred from tuberculosis, which is by far the least number ever. The birth rate decreased to 20.5 per thousand population, the smallest number since 1948. No doubt the increasing acceptance of the oral contraceptive method of birth control was a factor in this reduction.

As you will see by the report on Public Health Nursing Services this division had an exceptionally busy year and once again it was necessary for us to decline requests for nursing services due to a shortage of staff. We are hopeful of having the public health nursing establishment increased in the coming year.



There was considerable expansion in the work of the Child Dental Services with appointments being increased from 15,273 in 1964 to 18,544 for this year. The immense value of a fluoridated water supply in the reduction of dental caries in the school children born since 1957 is depicted in the tables of the Child Dental Services.

Details of the work performed by the various Divisions of the Department during the year are contained in the following pages. The support of the Committee on Public Health as well as that of other elected representatives of the City Council has been appreciated by myself and all members of the staff. I should like to commend all members of the Department for their loyalty, diligence and efficiency in carrying out the many varied activities of the Department.

Respectfully submitted, Deaths of Winnipeg Residents by Cauxe, Age car

R.G. Cadham, M.D.,
Medical Health Officer.

R. M. Callan

RGC: lv

There was considerable expansion in the work of the Child Dental Services with appointments being increased from 15,273 in 1964 to 13,544 for this year. The immense value of a fluoridated water supply in the reduction of dental ceries in the sebool children born since 1957 is depleted in the tables of the Child Dental Services.

Details of the work performed by the various Divisions of the Dental Services.

the Department during the year are contained by the various Divisions of the Department during the year are contained in the following pages. The support of the Coumittee on Public Health as wall as that of other elected representatives of the City Countil has been appreciated by myself and stimembers of the staff. I should like to commend all sumbers of the Repartment for their loyalty, diligence and efficiency in carrying out the many duried activities of the Department.

Respectfully submitted

R. H. Cookson.

R.G. Cadhem, M.D., Medical Health Officer.

VI:308

# CONTENTS

Committee on Public Health and Welfare - Staff	1
Vital Statistics	
History, Area and Population	2
Vital Statistics as registered	3
Summary of Vital Statistics - Residents, 1965	3
Live Births	6
Order of Birth by Age of Mother	6
Vital Statistics Tables 1911 - 1965	7
Chief Causes of Death - Residents, 1965	8
Chief Causes of Death - Certain Age Groups	9
Deaths of Winnipeg Residents by Cause, Age and Sex	11
Infant Deaths	20
Deaths, Births, Stillbirths and Maternal Deaths by Statistical District.	21
Infectious and Other Diseases	
Infectious and Other Diseases	0.0
	22
Medical Care	28 29
Immunizations and Vaccinations	30
Tuberculosis Control	30
Child Dental Services	
	36
Public Health Nursing	
School Health Services 45 &	52
Home Visiting Service 48 &	56
Maternal Hygiene	48
Child Health Conference 49 &	54
Child Caring Institutions	49
Nutrition Service 50 &	56
Student Program and Special Projects	51 52
School Audiometric Tests	52
Eye Clinic Report	57
Victorian Order of Nurses	57
Consultant Child Care Services	58
Solidate and Sale Services 111111111111111111111111111111111111	-
Inspection Services	
	61
Inspections Branch	66
Dairy Division	67
Food Division	68
Housing Division	70
Sanitation and Hygiene	10
Financial Statement	72
Trianclar ocacement	

#### CONTENTS

nfections and Other Diseases
School Health Services  Some Visiting Service  Shild Seelth Conference  Shild Caring logitiutions  Student Program and Special Projects  Children Examined for Fresh Air Camps  Victoriam Order of Nurses  Consultant Child Care Services

#### COMMITTEE ON PUBLIC HEALTH AND WELFARE

Alderman E.J. Enns, Chairman,
Alderman P. Parashin, Acting Chairman,
Alderman E.I. Tennant,
Alderman M.H. Danzker,
Alderman L. Stinson,
Alderman I. Wolch,
His Worship Mayor S. Juba (ex officio)

#### STAFF

Medical Health Officer	R.G. Cadham, M.D., D.P.H.
Deputy Medical Health Officer	P. Constantinidis, M.D.
Consultant, Child Care Services	H. Medovy, M.D., F.R.C.P.(C).
Director of Dental Services	L.N. Konyk, D.D.S.
Director, Public Health Nursing	Miss L. MacKenzie, R.N., M.A., P.D.
Chief Health Inspector	E.J. Rigby, D.V.M.
Secretary	E. Singleton.

#### COMMITTEE ON FURLIC HEALTH AND WELFARE

Alderman F. Ferashin, Acting Chuirman, Alderman E.I. Tennant, Alderman M.H. Denakar, Alderman L. Stinson, Alderman I. Stinson, Alderman I. Wolch, His Worship Mayor S. Juba (ex officio)

#### STATE

				Consultant, Child Care Services

#### HISTORY

From a Hudson's Bay Company trading post (Fort Garry) in 1870, with a population of 215, Winnipeg has grown to the size and finish of a first-class city of approximately 258,000 people. When the City was incorporated in 1873 there was a population of 1,869.

The present Health Department may be said to date from 1900 when the late Dr. A.J. Douglas was appointed the first full-time Health Officer.

From 1881 to 1900 Winnipeg had a series of part-time Medical Health Officers.

In 1941 amalgamation with the School Medical Services occurred and the services increased and extended to all child-caring institutions in the City without distinction. This applies to Medical, Dental and Nursing Services.

The Child Health Services Board was set up to help the Department in a consultative manner, meetings being held at the call of the Chairman. This Board was replaced in 1955 by a monthly meeting of the administrative officers of the School Board and the Health Department.

The Department has now several Branches to carry out the provisions of the Public Health Act of Manitoba, the Health By-law of the City and a number of other City By-laws.

#### AREA AND POPULATION

The City covers a total area of 31 square miles -- land 30.27 square miles (19,196 acres), and water .73 square miles (469 acres). The density of the population is 13.3 persons per acre of land.

For statistical purposes the population for 1965 is 254,844, a decrease of 952 from 255,796 in 1964 as determined by the Assessment Commissioner. In 1965 the natural increase (live births less deaths) was 2541.

#### HISTORY

From a Hudaon's Ray Company trading post (Fort Carry) in 1870, with a population of 215, Winotpey has grown to the size and finish of a first-class city of approximately 258,000 people. When the City was incorporated in 1873 there was a population of 1,869.

The present Resith Department may be said to date from 1900) when the late Dr. A.J. Douglas was appointed the first full-time Health Officer.

From 1881 to 1900 Winnipeg had a series of part-rime Medical Health Officers.

In 1961 amalgamation with the School Medical Services occurred and the services increased and extended to all child-caring institutions
in the City without distinction. This applies to Madical, Deptal and
Nursing Services.

The Child Health Services Roard was set up to help the Department in a consultative manner, meetings being held at the call of the Chairman. This Board was replaced in 1955 by a monthly meeting of the administrative officers of the School Board and the Health Department.

The Department has now governal Branches to carry out the provisions of the Public Health Act of Hanttobs, the Health By-law of the City and a number of other City Sy-laws.

#### AREA AND POPULATION

The City covers a total area of 31 square miles -- land 30.27 square miles (469 acres).
The density of the population is 13.3 persons per acre of land.

For statistical purposes the population for 1965 to 254,864, a decrease of 952 from 255,706 in 1964 as determined by the Assessment Commissioner. In 1965 the natural increase (live births less deaths) was

### VITAL STATISTICS AS REGISTERED IN WINNIPEG, 1965

### (Including Non-Residents)

		1965	1964
Live Births	School sees 1 191 est	8,198	8,874
Deaths		3,190	3,175
Stillbirths	accounting for 36,7 ps Aldren 16,6 per cent	116	150
Summary of 1	/ital Statistics, Resid	lents 1965	
Julianary 01	rital beatistics, Resid	a numbered 103 s	1001
		1965	1964
Live Births	Male	2,741	2,838
	Female Undetermined	2,480	2,705
	Total	5,222	5,543
Rate per 1,000 populat	ion	20.5	21.7
Deaths	Male	1,571	1,557
of this report.	Female	1,109	1,049
	Undetermined Total	2,681	2,606
Rate per 1,000 populat Natural increase	ion re 70 seillbirths	10.5 2,541	10.2 2,937
Infant Deaths ( -1 year)	Male	62	77
	Female	40	51
	Undetermined Total	103	128
Rate per 1,000 Live Bi	rths		
Stillbirths	Male Market	39	34
	Female	30	49
	Undetermined Total		83
			15.0
Rate per 1,000 Live Bi	rths	13.4	15.0
THE DESIGNATION OF THE PROPERTY OF THE PROPERT			
	rths		

(Population - December 31, 1965 - 254,844

#### VITAL STATISTICS AS RECISTERED IN WINNIPEC, 1965

(Including Non-RasIdence)

#### LIVE BIRTHS

There were 5,222 live births to Winnipeg residents in 1965 compared with 5,543 in the previous year, with a decline in the rate per 1,000 population 21.7 to 20.5. The 1965 rate was the lowest recorded since 1948. As in previous years the statistics show an excess of male over female births. In 1965 there were 1,105 males born for every 1,000 females a substantial increase in the ratio of 1,049 males to 1,000 females, recorded in 1964. There was no significant difference in the order of birth from 1964, with first born accounting for 36.7 per cent, second children 26.5 per cent, and third children 16.6 per cent. Children born to mothers in the 15 year age group, 20-34 years numbered 3,901 or 74.7 per cent.

#### INFANT MORTALITY

Infant deaths under one year of age numbered 103 giving a rate of 19.7 per cent per 1,000 live births compared with a rate of 23.1 in 1964. Deaths occurring in the first week of life accounted for 68 per cent and 48.5 per cent occurred during the first day.

Congenital malformations (36), Immaturity (21), Injury at birth (12), postnatal asphyxia and atelectasis (11), and accidental causes (8), in that order, were the principal causes accounting for 85.4 per cent of infant deaths.

A detailed list of the causes of infant deaths is on page 20 of this report.

#### PERINATAL MORTALITY

In 1965 there were 70 stillbirths and 70 deaths of infants under one week, for a total of 140 which represents a perinatal death rate of 26.5 per 1,000 total births. Comparative rates for 1964, 1963, and 1962 show rates of 30.8, 28.9 and 29.7 respectively.

#### MATERNAL MORTALITY

For the second year in succession there were no deaths recorded from conditions pertaining to childbearing for Winnipeg residents.

#### GENERAL MORTALITY

A total of 2,681 deaths were recorded in 1965 giving a rate of 10.5 per 1,000 population, a small increase from the rate of 10.2 recorded in 1964.

Diseases of the heart continue to be the leading cause of death accounting for 933 or 34.8 per cent of all deaths, virtually unchanged from 1964. Mortality from heart disease is at a minimum to age 44 and increases thereafter without interruption to a maximum in old age, with 97.2 per cent of all deaths from heart disease occurring after 45. In general mortality from heart disease is higher among males than among females. Arteriosclerotic and degenerative heart disease is by far the most predominant type of heart disease and is almost twice as common among males than females.

#### LIVE SPETHS

compared with 5.563 in the previous year, with a decime in the rate per 1.000 copulation 21.7 to 20.5. The 1965 rate was the idwest recorded since 1968. As in previous years the similarities show an excess of male over female births. In 1965 there were 1,105 males born-for every 1,000 females a substantial increase in the ratio of 1,069 males to 1,000 females, recorded in 1964. There was no significant difference in the order of birth from 1964, with first born accounting for 36.7 per cent, second children 26.5 per cent, second children 26.5 per cent, second children 16.5 per cent. Children born to mothers in the 15 year age group, 20-14 years numbered 3,501 or 14.75 per cent.

#### INFANT MORTALLITY

Infant deaths under one year of age numbered 103 giving a rate of 19.7 per cent per 1,000 live births compared with a rate of 23.1 in 1984. Deaths occurring in the first week of life accounted for 65 per cent occurred during the lirst day.

Congenital maiformations (36), immatority (21), injury at birth (12), postnatel naphysis and stelectaria. (11), and scridered couses (8), in that order, were the principal causes accounting for 85.4 per cent of infant deaths.

A detailed list of the causes of infent deaths is on page 20 of this report.

### PERIMATAL MORTALITY

In 1965 there were 70 stillbirths and 70 deaths of infants under one week, for a total of 160 which represents a perinatal death rate of 26.5 per 1,000 total births. Comparative rates for 1964, 1963, and 1962 show rates of 30.8, 28.9 and 29.7 respectively.

# MATERNAL MORTALITY

For the second year in succession there were no desins recorded from conditions partaining to childbearing for Winnipeg residents.

# GENERAL MORTALITY

A corel of 2,681 deaths were recorded in 1965 giving a rate of 10.5 per 1,000 population, a small increase from the rate of 10.2 recorded to 1964.

death-accounting for 933 or 34.8 per cent of all deaths, virtually unchanged from 1954. Mortality from heart disease is at a minimum to age an and increases therefore without interruption to a maximum in old age, with 97.2 per cent of all deaths from heart disease occurring after 45. In general mortality from heart disease is higher among makes than among temples. Arrestoselarotic and degenerative heart disease is by far the host predominant type of heart disease and is almost twice as common among makes than females.

Deaths from Cancer accounted for 560 or 20.9 per cent of all deaths compared with 511 or 19.6 per cent in 1964. There were 313 male and 255 female deaths from cancer with 92 per cent occurring after age 44. Cancer of the trachea, bronchus and lung was the most common site among males, accounting for one quarter of all male deaths from cancer. Cancer of the breast was the most common site among females with over one half of the deaths occurring in the age group 35 - 59.

Vascular lesions affecting the Central Nervous System was the third leading cause of deaths accounting for 292 deaths or 10.9 per cent of all deaths unchanged from 1964. Most of these deaths occurred to people over 60 years of age.

Accidents, poisonings and violent deaths continue to take a heavy toll each year accounting for 170 or 6.3 per cent of all deaths in 1965. Motor vehicle accidents was the greatest single cause of accidental death, accounting for about 31 per cent of the total accidental deaths. Over twice as many males as females died as the result of motor vehicle accidents. 63 per cent of these deaths occurred between the ages 15 and 44. Accidental falls took 27 lives with 78 per cent occurring to people over 65 years of age. Suicides accounted for 39 deaths with almost three times as many males as females committing suicide. Most of these deaths occurred between the ages 40 - 69.

\* \* \* \*

Our appreciation and thanks are extended to all those who co-operated with us during the year in permitting us the use of the registrations of births and deaths or copies of them, and for the use of the tabulating machines.

Dearhs from Cancer accounted for 250 or 20.8 per cent of all deaths compared with 511 or 19.6 per cent in 1964. There were 313 male; and 255 female deaths from center with 92 per cent occurring after age 45. Cancer of the traches, bronchus and lung was the most compon site among males, accounting for one quarter of all male deaths from cancer. Cancer of the breast was the most common site among lemales with over one half of the deaths occurring to the age group 35 - 59.

Vascular lesions affecting the Central Nervous System was the third leading course of deaths are numbered for 292 deaths or 10.9 per cent of all deaths unchanged from 1954. Most of these deaths occurred to people over 50 years of age.

Accidents, polsonings and violent deaths continue to take a neavy toll each year accounting for 170 or 6.3 per cent of all deaths in 1965. Motor vehicle accidents was the greatest single cause of accidented death, accounting for about 31 per cent of the total accidented all deaths. Over twice as many males as femiles died as the result of the ages 15 and 66. Accidental falls took 27 lives with 78 per cent continue occurring to people over 65 years of age. Suitides addition 39 deaths with almost three times as many onless as femiles committing auticide. Most of these deaths occurred between the ages 40 - 69.

中 年 年 中

Our approclation and thanks are extended to all those who co-operated with us during the year to permitting us the use of the registrations of births and deaths or copies of them, and for the use of the cabulating

#### LIVE BIRTHS & INFANT DEATHS 1945 - 1965

	NUMBER OF	RATE PER	TNEANT	RATE PER
YEAR	BIRTHS	1,000 POPULATION	INFANT DEATHS	1,000 LIVE BIRTHS
1945	4,210	18.2	134	31.8
1946	5,223	22.6	184	35.2
1947	5,532	23.6	193	34.7
1948	4,779	20.4	153	32.0
1949	4,968	21.2	137	27.6
1950	5,045	21.1	133	26.4
1951	5,254	21.9	115	21.9
1952	5,417	22.5	131	24.2
1953	5,586	23.0	166	29.7
1954	5,920	24.3	145	24.4
1955	6,016	24.2	147	24.4
1956	5,908	23.3	144	24.4
1957	6,067	23.8	180	29.7
1958	5,892	23.1	155	26.3
1959	6,023	23.4	154	25.6
1960	6,281	24.5	158	25.1
1961	6,105	23.8	137	22.4
1962	5,938	23.2	135	22.7
1963	5,859	22.8	123	21.0
1964	5,543	21.7	128	23.1
1965	5,222	20.5	103	19.7

BIRTHS

# ORDER OF BIRTH BY AGE OF MOTHER 1965 (Percentage of Total compared with 1964)

N. C. C.	10-14	15-19	20-24	25-29	30-34	35-39	40 +	TOTAL	1965 % of TOTAL	1964 % of TOTAL
lst	8	651	848	290	84	30	7	1,918	36.7	36.4
2nd	5	150	625	373	173	50	11	1,382	26.5	26.7
3rd	15	19	246	311	188	83	20	867	16.6	16.4
4th	5-	2	88	164	108	65	17	444	8.5	8.9
5th	-	30-	26	72	92	45	11	246	4.7	5.0
6th & ove	r -	18-	15	84	108	101	46	354	6.8	6.4
Unknown	1	2	2	2	2	2	-	11	0.2	0.2
Total	9	824	1,850	1,296	755	376	112	5,222	100.0	100.0
Percent	0.2	15.8	35.4	24.8	14.5	7.2	2.1			

#### LIVE DIRTHE & INFANT DEATHS 1965 - 1965

### BERTHS

# ORDER OF BIRTH BY AGE OF MOTHER 1965 (Percentage of Total compared with 1966)

				10-16	

Table Showing Number of Births, Deaths, Infant Deaths And Maternal Mortality With Rates For Winnipeg For Years 1911-1965 \* \*\*

YEAR	BIRTHS	RATE PER 1,000 pop.	DEATHS	RATE PER 1,000 pop.	INFANT	RATE PER 1,000 L.B.	MATERNAL	RATE PER 1,000 L.B.
1911-15	5,369	29	2,022	11.1	813	152	35	6.5
1916-20	5,695	30	2,177	11.5	570	104	35	6.9
1921-25	5,371	27	1,677	8.5	415	77	25	4.7
1926-30	4,527	22	1,777	8.7	277	61	26	5.7
1931-35	3,944	18	1,512	6.9	170	43	20	5.1
1936-40	3,785	17	1,697	7.7	138	36	17	4.5
1941-45	4,037	18	1,985	8.7	159	39	10	2.3
1946-50	5,200	22	2,035	8.7	164	31	4	0.8
1951-55	5,639	23.2	2,220	9.2	140	24.8	4	0.7
1956-60	6,034	23.7	2,595	10.2	158	26.2	2	0.4
1959	6,023	23.4	2,738	10.6	154	25.6	2	0.3
1960	6,281	24.5	2,680	10.4	158	25.1	2	0.3
1961	6,105	23.8	2,566	10.0	137	22.4	3	0.5
1962	5,938	23.2	2,564	10.0	135	22.7	2	0.3
1963	5,859	22.8	2,745	10.7	123	21.0	2	0.3
1964	5,543	21.7	2,606	10.2	128	23.1	0	-
1965	5,222	20.5	2,681	10.5	103	19.7	0	-

Table Showing	Number of Dea	ths and Rate	Per 100,000	Population
				11 - 1965 * **

		. dod	Comm.	. dod		pop.	ro.	. dod
		PER 000 F	Acute (	PER 000	SEASES HEART	PER 000	FORMS	PER 000
YEAR	T.B.	100,	4 Act	RATE 100,	DISE,	RATE 100,	CANCER ALL FO	RATE 100,
1911-15	131	72	142	78	117	64	87	48
1916-20	136	72	135	72	138	73	135	72
1921-25	94	48	65	33	174	88	178	90
1926-30	86	42	37	18	233	115	209	103
1931-35	65	29	15	7	308	141	268	123
1936-40	52	24	11	5	450	205	283	129
1941-45	51	22	8	4	613	270	324	143
1946-50	34	14	4	2	676	291	333	143
1951-55	20	8	1	0.4	804	334	412	169
1956-60	17	6.5	1	0.5	952	374	466	183
1959	15	6	-	-	1010	392	482	187
1960	18	7	1	0.3	1005	391	494	192
1961	10	4	Cau 1 of	0.3	917	357	465	181
1962	8	3	2	0.8	934	365	499	195
1963	12	5	give parti	column a	913	356	512	200
1964	Test 11 0	4	ar 1205 cl	0.51 1/11/10	913	357	511	200
1965	B C 190 6 0 F 0	2	resided and	ording !	933	366	560	219

<sup>\* 1911-1930</sup> include non-residents. 1931-1965 include residents only.

<sup>\*\* 1911-1960</sup> show average figures for the periods.

<sup>#</sup> Measles, Scarlet Fever, Diphtheria, Whooping Cough.

Table Showing Number of Births, Deaths, Infant Deaths And Maternal Mortelity With Sales for Winnings For Vegrs 1911-1965 \* \*\*

839 2TAR				
2.0				
6.8				
6.9				
				1961
0.3				
-				

Table Showing Number of Desths and Sate Per 100,000 Fogularion

100,000 pop.				St. Age
84				
7.7				
169				
183				
187				
200				
22.9				
3.43				

e .1911-1930 include non-residents, 1931-1965 include residents only.

CHIEF CAUSES OF DEATH 1965 RESIDENTS ONLY

	All Ages	10		10	, ,
			65	190	04
No.	CAUSE OF DEATH	Number of Deaths	% of Total Deaths	Number of Deaths	% of Total Deaths
1	Diseases of the Heart	933	34.8	913	35.0
2	Malignant Neoplasms	560	20.9	511	19.6
3	Vascular lesions affecting Central Nervous System	292	10.9	282	10.8
4	Accidents, Poisoning and Violent Deaths	170	6.3	189	7.2
5	Pneumonia	140	5.2	118	4.5
6	Malformations and Diseases of Early Infancy	93	3.5	107	4.1
7	Diseases of Arteries	68	2.5	73	2.8
8	Diabetes Mellitus	44	1.6	31	1.2
9	Cirrhosis of Liver	- 37	1.4	25	1.0
10	Bronchitis	26	1.0	31	1.2
11	Ulcer of Stomach and Duodenum	24	0.9	20	0.8
12	Intestinal Obstruction and Hernia	24	0.9	20	0.8
13	Nephritis and Nephrosis	7	0.3	12	0.5
14	Hypertension without mention of Heart	7	0.3	5	0.2
15	Tuberculosis	6	0.2	11	0.4
	All other causes	250	9.3	258	9.9
	TOTAL	2,681	100.0	2,606	100.0

# Causes of Death

The following pages give particulars of the number of deaths of Winnipeg residents for the year 1965 classified according to cause, age and sex. The causes of death are coded according to the Seventh Revision of the International List of Diseases and Causes of Death.

# CHIEF CLOSES OF DEATH 1965 RESIDENTS ONLY

		Intentinal Obstruction and Hernia	
			41
			15

# Causes of Deading

The following pages give particulars of the number of deaths of winnings residents for the year 1955 classified according to touse, age and max. The causes of death are coded according to the deventh Revision of the farence loss List of Diseases and Couses of Death.

CHIEF CAUSES OF DEATH OF WINNIPEG RESIDENTS

	Cause of Death		age group		t all ages
	CHARLES OF THE PARTY.	Number	Percent	Number	Percent
lo.	0 - 1 year.	-		I S. Presser	
1	Congenital Malformations	25	24.3	32	78.1
2	Immaturity	21	20.4	21	100.0
3	Birth Injuries	12	11.6	12	100.0
4	Postnatal Asphyxia &	14 . 12	1 19.3		
	Atelectasis	11	10.7	11	100.0
5	Accidental Causes	8	7.8	170	4.7
6	Infections of the newborn	4	3.9	4	100.0
7	Haemorrhage disease of the	100			
	newborn	2	1.9	2	100.0
8	Haemolytic Disease of the				
	newborn	1	1.0	1	100.0
	All other causes	19	18.4	2428	0.8
	Total	103	100.0	2681	3.9
	1 - 4 years	260	35.8		
1#	Malignant Neoplasms	4	44.5	560	0.7
2*	Accidental Causes	3	33.3	170	1.8
3	Diseases of the skin &	43			
4	Musculoskeletal system	1	11.1	8	12.5
4	Non Meningococcal meningitis		11.1	5	20.0
16	All other causes	-1	-1.0	1938	-
	Total	9	100.0	2681	0.3
*	Fire - 1 Motor Vehicle - 1			-	
#	Leukaemia & Aleukaemia - 2	104	18.1	I HOR	
	Leukaeiiia a Aleukaeiiia - 2	576	100.0		
	5 - 14 years	The same of the same of		1	-
1#	Malignant Neoplasms	6	42.9	560	1.1
2*	Accidental causes	4	28.7	170	2.4
3	Bronchopneumonia	1	7.1	104	1.0
	Allergic Disorders		7.1	19	5.3
5	Congenital malformations of	1	1 1.1	19	3.3
2	the circulatory system	1	7.1	15	6.7
6	Psychoneurosis and disorders		/.1	15	0.7
0	of personality	1	7.1	4	25.0
	All other causes	1	/.1	1809	25.0
	Total	14	100.0	2681	0.5
		THE RESERVE TO SHARE	100.0	2001	0.5
*	Motor Vehicle - 2 Drowning -	2			
#	Leukaemia & Aleukaemia - 3	lease the same	-		
	15 - 24 years			1	
1*	Accidental causes	19	65.5	170	11.2
2	Malignant Neoplasms	5 2	17.2	560	0.9
3	Allergic Disorders	2	6.8	19	10.5
4	Vascular Lesions affecting			1	
27	the Central Nervous System	1	3.5	292	0.3
5	Other Diseases of the Nervou		1	1	1
	System & Sense organs	1	3.5	22	4.5
6	Ulcer of duodenum	1	3.5	13	7.7
	All other causes	-	-	1605	-
	Total	29	100.0	2681	1.1

### CHIEF CAUSHS OF DEATH OF WINNIFES RESIDENTS

				.0
1.0				
5;3				
				1.4
			Vascular Leatons affecting	
		63		
		THE RESERVE TO SERVE THE PARTY.		

CHIEF CAUSES OF DEATH OF WINNIPEG RESIDENTS
IN CERTAIN AGE GROUPS 1965

-	IN CERTAIN	Management of the Contract of	1965	11	
	Cause of Death	Deaths in		Deaths at	AND REAL PROPERTY AND PERSONS ASSESSED.
-		Number	Percent	Number	Percent
No.	25 - 44 years				
1	Malignant Neoplasms	29	22.5	560	5.2
2	Diseases of the heart	25	19.4	933	2.7
3	Motor vehicle accidents	12	9.3	38	31.6
4	Suicides	10	7.8	39	25.6
5	Cirrhosis of the liver	7	5.4	37	18.9
6	Vascular lesions affecting				
	Central Nervous System	4	3.1	292	1.4
7	Homicide	4	3.1	8	50.0
8	Accidental Poisoning	3	2.3	9	33.3
-	All other causes	35	27.1	765	4.6
	Total	129	100.0	2681	4.8
	45 - 64 years		10000		
1	Diseases of the heart	205	35.6	933	22.0
2	Malignant Neoplasms	166	28.8	560	29.6
3	Vascular lesions affecting	1	20.0	300	27.0
	Central Nervous System	45	7.8	292	15.4
4	Suicide	16	2.8	39	41.0
5	Cirrhosis of the liver	15	2.6	37	40.5
6	Pneumonia all forms	11	1.9	140	7.9
7	Motor vehicle accidents	7	1.2	38	18.4
8	Diabetes mellitus	7	1.2	44	15.9
0	All other causes	104	18.1	598	
		576	the same of the sa	2681	17.4 21.5
	Total	370	100.0	2001	21.3
-01	CI.T.P.R. N. H.				
	65 - 84 years	1 1 1 1 1	1 1 1 1 1 1	000	
1	Diseases of the heart	577	39.5	933	61.8
2	Malignant Neoplasms	303	20.7	560	54.1
3	Vascular lesions affecting		1		
	Central Nervous System	185	12.7	292	63.4
4	Pneumonia all forms	89	6.1	140	63.6
5	Arteriosclerosis	19	1.3	43	44.2
6	Diabetes mellitus	31	2.1	44	70.5
7	Bronchitis	15	1.0	23	65.2
8	Accidental falls	10	0.7	27	37.0
	All other causes	232	15.9	619	37.5
-	Total	1461	100.0	2681	54.5
	85 years and over		A Same	1 3 3	
1	Diseases of the heart	125	34.7	933	13.4
2	Vascular lesions affecting	2 2	1 2 - 5	1 4 6 6	
18	Central Nervous System	57	15.8	292	19.5
3	Pneumonia all forms	35	9.7	140	25.0
4	Malignant Neoplasms	47	13.1	560	8.4
5	Arteriosclerosis	19	5.3	43	44.2
6	Accidental falls	11	3.1	27	40.7
7	Hypertention without mention	The state of the s	1 2 3 1	1 22 2	
1	of heart	4	1.1	7	57.1
8	Diabetes mellitus	4	1.1	44	9.1
0	All other causes	58	16.1	635	9.1
-	Total	360	100.0	2681	13.4
				the same of the same of the same of	THE PERSON NAMED IN

CHIEF CAUSES OF DEATH OF WHICHES OF RESIDENTS

		Arterionologya	

DEATHS OF WINNIPEG RESIDENTS BY CAUSE, AGE AND SEX - 1965

															9			

Пикломп			,	1 1	1	1			,	1	1	,	1	1	1	1	1	,	1	1	1	1	,	1	,	,	,	,
+ sı£ 06	61		1	7	1		7 -	7	1	1	1	7	1	1	-	1	,	2	1	1	,	1	7	2		2	1	
85 - 89 yrs.	21	1	1	1 1	2	7	7 -		,	1		2	1	1	,	1	-	4	1		1	1	3	1	7	1	2	
80 - 84 yrs.	27		1		3	9	2 4	7 7	1	1	1	4	3	1	4	1	n	2	1	1	1	1	3	01	7	9	1	
75 - 79 yrs.	57	2	1	7 -	7	7	- 4	2	1	1	1	11	2	1	3	1	1	6	1	1	1	1	10	6	4	7	7	7
70 - 74 yrs.	55	1	•	4 1	7		7 u	2 0	2	1	1	12	7	1	7	1	7	6	1	•	1	1	10	14	2	7	2	7
65 - 69 yrs.	33	2 -	1		9	2		2	2	2	1	16	7	1	7	4	1	1	1	1	1	1	4	12	-	3		4
60 - 64 yrs.	36	17	1		3	- 0	7 0	7	1	2	1	14	2	1	1	1	m	3	,	,	1	1	7	6	2	7	-	1
55 - 59 yrs.	24	17	1	1 1	9	7	٦,	۱ ۱	1	7	•	9	7	1	4	3	7	7	1	1	1	•	4	4	2		- 0	7
50 - 54 yrs.	16	67	•		1	- 1	n c	7 7	1	1	•	2	1		11	7	-	'	1	1	•	1	3	7	-		٦,	1
45 - 49 yrs.	11	2 '	'	1 1	2	~ '	٦,		'	1	1	3	1	'	4	7	1	7	•	'	'	1	4	3	1		2	'
40 - 44 yrs.	1 a	0 1	1	٠ -	-		٠,	- 1	1		1	-	1	1	3	-	1	,	1	•	•		1	-	1			
35 - 39 yrs.	7	0 1	1	1 1	1	-	1 0	۷ ۱	•	1		1	1	1	7	7	1	1	1	1	-	1	-	1	•	1		1
30 - 34 yrs.	2	1 1	•	1 1	•	1		1 1	1	1	1	1	1	1	1	1	1	1	•	1	1	1	-	•	•	1	1	•
25 - 29 yrs.	9	7 1	1	1 1	1	1	•	1 1	1	1	1	1	1	1	1	-	-	•	1	•	1	1	1	1	•	1	•	•
20 - 24 yrs.	2 0	١ ٧	1	1 1	1	1	•	1 1	1	1	1	•	1	1	•	1	1	'	'	7		-	7	'	•	1	1	'
15 - 19 yrs.	1 -	٠,	1		1	1	1	1 1	1	•	•	1	1	•	1	1	•	'	1	•	1	•	1	1	1	'		'
10 - 14 yrs.	6		1	1 1	1	1		1 1	1	1	1	1	1	1	1	1	1	'	1	1	1	1	-	-	1	'	•	'
5 - 9 yrs.	2	1 1	1	1 1	•	1	1	1 1	1	1	1	1	1	1	1	1	1	'	1	•	1	'	-	1	•	-	•	1
1 - 4 yrs.	1 0	١ ١	1	1 1	1	•	1	1 1	'	1	1	1	1	1	1	-	1	'	1	1	1	'	1	2	1	1	'	-
28 d 1 yr.	1	1 1	1		1	1	1	' '	'	1	1	1	1	1	1	'	'	'	1	'	'	1	'	'	'	'	'	'
27 days	'		'	1 1	'	'	'	' '	'	'	'	'	'	'	1	'	'	'	'	'	'	'	'	'	_	'	_	_
Total	310			6 4			27						_	1	97	14		35		2			2					
	Σp	Y X	P	X P	X	124	ΣF	4 E	P	Σ	Dia.	Σ	[H	Σ	[H	H	Di	Σ	Σ	14	Σ	CH.	Σ	H	2	14	2	4
(Intermediate List) (7th Rev.)	- A59 All Malignant neoplasms	Buccal Cavity and Pharvnx		Oesophagus	Stomach		Intestine except rectum	Rectum		Larynx			specified as secondary	Breast		Cervix Uter1	Other &	Drostate			Bone and Connective Tissue		All other and unspecified sites				0	180, 181
Int'1 List No.	A44	A44		A45	A46		A47	A48		94A		A50		A51		A52	A53	A 5 4	A55		A56		A57					

Пикломп		
90 yrs. +	11111111 111111 010	V 1 - 1 - 1 - 1 - 1 - 1
85 - 89 yrs.	11114011 111111 446	0 1 1 1 1 1 1 1 1 1 1 1 1 1 1 1 1 1 1 1
80 - 84 yrs.	14401100 100414 004	7041111 111
75 - 79 yrs.	1 1 1 1 1 1 1 1 1 1 1 1 1 1 1 1 1 1 1 1	111 121150
70 - 74 yrs.	11601404 410111 601	100 1111 001
.esy 66 - 69	110011100 111011 011	1 1 1 1 1 1 1 1 1
.ery 46 - 06	10101141 114110 864	111 30110
55 - 59 yrs.	11-00101 110111 610	111 111 111
50 - 54 yrs.	10141110 111011 010	7 1 1 1 1 1 1 1 1
45 - 49 yrs.	HM	
· sak 77 - 07		
35 - 39 yrs.		
30 - 34 yrs.		1777 1111
25 - 29 yrs.	11114181 414111 111	
20 - 24 yrs.		
15 - 19 yrs.		< 1 1 1 1 1 → 1 1 1 1 · · · · · · · · · ·
10 - 14 yrs.		
5 - 9 yrs.	H 1 1 1 H 1 1 1 1 1 1 1 1 1 1 1 1 1 1 1	
I - 4 yrs.	14144411 111111 111	
28 d 1 yr.		
0 - 27 days		
	113 113 12 12 12 13 13 13 13 13 13 13 13 13 13 13 13 13	100 100 100 100 100 100 100 100 100 100
Total	<b>EREKEKE EKEKEK HE</b>	ENTERNE HER
(Intermediate List) (7th Rev.)	C. Brain and other parts of nervous system 193  D. Other  Leukaemia and Aleukaemia  Lymphosarcoma and other neoplasms of lympathic and haematopoietic system  A. Hodgkin's disease (201)  B. Other (201)  B. Other  III & IV. Allergic Disorders and endocrine metabolic and	Anemias Allergic disorders, all other endocrine, metabolic and blood diseases V. Mental, psychoneurotic and personality disorders
Int'1 List No.	A58 A60	A63 A66 A66

		Loknowa
		90 ALE: +
		1 05 - 89 yrs.
		80 - 84 yrs.
		75 - 79 yes.
		70 - 70 yrs.
		55 - 69 yrs.
		40 - 64 yes.
		(Inth Sav.) (Inth Sav.)

Unknown	1111	1111				certere
+ .sıy 09	1111	24	2	11110	27 39	221 28 28 2 2 2 2 2 2 2 2 2 2 2 2 2 2 2
85 - 89 yrs.	1111	37 119 119 117	0 1 1 1	11101	91 41 50	33 33 7
80 - 84 yrs.	1111	61 23 32 29 29			1889	32233
75 - 79 yrs.	1111	29 36 29 26	4 1 1 1	11167	011 24 77 77	3 4 1 7 3 3 8 4
70 - 74 yrs.		28 20 20 23 23 23	0111	44111	402 841 56	22 - 33 441
65 - 69 yrs.	7111	12 12 12 12 12 12 12 12 12 12 12 12 12 1	2 1 1 1 -		371 91 46	12 - 2 2 35 1
.ey 46 - 06	1111	25 9 16 9 17 18 18 18 19 19 19 19 19 19 19 19 19 19 19 19 19	1 2 1	1110	801 63 17	14 114
. 55 - 59 yrs.	1111	14 12 2 11 11 11 11 11 11	1 1 1		73	112 112 112 113
50 - 54 yrs.	1111	11 8 3 7 7	- 1 1 1 -		411 6	1 1 1 2 3 3 1
45 - 49 yrs.	1111	1000			22 4	111321
40 - 44 yrs.	1111	41410	7 1 1 1 0	4 1 1 1 1	10 10	101111
. 81y 9£ - 25	1111	1717			4411	141111
30 - 34 yrs.	1 1 2 1	2111			1 2 4 0	1641411
25 - 29 yrs.	1111	- 1 - 1 -			6121	
20 - 24 yrs.	1111	- 1-11-			1111	CELETIC
15 - 19 yrs.	1111					
10 - 14 yrs.	1111	1111			1111	
. sry 9 - 2	1141	1111			1 1 1 1	
1 - 4 yrs.	1111	- 1 - 1	1 1 - 1		1111	
28 d 1 yr.	1111					
0 - 27 days	1 1 1 1	1.1.1.1			1111	
Total	141	329 153 176 176	32 2	10 10 12	T1048 M 652 F 396	17 295 295 13 10 11 12
[etoT	ZHZH	HEMER		YZYZY	FERE	*****
				nervous	>	Arteriosclerotic and degenerative heart disease Other Diseases of heart Hypertension with heart disease
	so.	S	60	erv	VII. Diseases of the Circulatory System Chronic Rheumatic Heart Disease	rat
	Psychoses Psychoneuroses and disorders of personality	Diseases, of the nervous m and sense organs lar lesions affecting	central nervous system Non-meningococcal Meningitis Multiple Sclerosis		cul	eue
	ord	s	180	the	ire	t t eg
	65	e an	ni	f	ar C	nd de heart
0	P	th org	Me	s of tl	the	and he
Ĺst	and	of e s	al sis	ses	of t	of of
4170	8 >	sense organs	CCC	ea	at	wi wi
teev	it	se s	oco 1	Se	Ses	assasson
Jian B	s urc	nd 1e	ngococcal Meni Sclerosis	r pu	Rh	osclerotidisease Diseases ension w
of Death	sei	ar ar	ni ni	sy	ojis C	disease Disease Disease tension
eri	choses choneuroses personality	9 7	me ip	ot ot	. L	rt er er
(Intermediate List) (7th Rev.)	Psychoses Psychoneu of person	VI. Diseases, of the nerv system and sense organs Vascular lesions affecting	central nervous sy Non-meningococcal Multiple Sclerosis	Epilepsy All other diseases of the system and sense organs	VII. Diseases System Chronic Rheum	Arteriosclerotic and de heart disease Other Diseases of heart Hypertension with heart disease
	Ps)	N S	ŪŽ Ž	E 4 s	> 0 0	А С О Н Р
Int'1 List No.	8	0	71	73	A80	A81 A82 A83
Int List	A67 A68	A70	A71 A72	A73 A78	A.	A A

		> - 3 XEG
		Total
		(Jase of Death List)
		No.

90 yrs. ←	111111	111111		
.sry 98 - 28	127411	3 15 6 8 8 7 7 1 1 1 1 1 2 2 4 4 4		178 23
NAC AND ASSESSED.		611		
80 - 84 yrs.	100 2 2 2 2 2 2 2 2 2 2 2 2 2 2 2 2 2 2	3444		2 1 1 1 1 1 1 1 1 1 1 1 1 1 1 1 1 1 1 1
75 - 79 yrs.	110040	31 31 31 31 31 31 31 31 31 31 31 31 31 3		118
70 - 74 yrs.	1 1 4 8 11 0	212 210 100 100 100 100 100 100 100 100	-111011111	23 - 23 - 12 12 12 12
65 - 69 yrs.	222211	138	1111411411	100 100 2
60 - 64 yrs.	1 1 5 2 3 1 1	31. 4		
55 - 59 yrs.	111211	7971111		6 4 4
50 - 54 yrs.	111111	101150		11 844
45 - 49 yrs.	111711	1221336		
40 - 44 yrs.				
35 - 39 yrs.				
30 - 34 yrs.				
25 - 29 yrs.	11111			11 -1-
20 - 24 yrs.	11111			11 771
15 - 19 yrs.		111111		11 111
10 - 14 yrs.	11111			
5 - 9 yrs.	11111	717117		11-11-
1 - 4 yrs.	11111			
28 d 1 yr.	11111	011117	811111111	1 22 1
8 kBb 72 - 0				
Tetal	4 3 28 40 40 21 19	206 146 60 10 7 69 35	20 20 3 3 3 1 1 1 1 1 1 1 1 1 1 1 1 1 1 1 1	31 7 130 80 80 50
1,494	<b>EHEFE</b>	THE RESIDENCE OF THE PARTY OF T	<b>X II X II X II X II X II</b> X II X II X I	AND DESCRIPTION OF THE PERSON NAMED IN COLUMN
List)	Hypertension without mention of heart Diseases of Arteries Other diseases of Circulatory System	ss of the stem	ical, other ed pheumonia tis conic and sscess	piratory of the tem
Cause of Death (Intermediate (7th Rev.	Hypertension without of heart Diseases of Arteries Other diseases of Circulatory System	VIII. Diseases of respiratory system Lobar pneumonia Bronchopneumonia	Primary, atypical, other and unspecified pneumoni. Acute Bronchitis Bronchitis chronic and unqualified Empyema and abscess of lung Pleurisy	All other respiratory Diseases IX. Diseases of the Digestive System
Int'l List No.	A84 A85 A86	A89	A91 A92 A93 A95	A97

								1								
															(Jaki Sav.) in (Ith Sav.)	

Ппкпомп		
90 yrs. +	111100 111111 60111	
85 - 89 yrs.		1111111
80 - 84 yrs.	1 1 2 2 2 3 3 1 1 2 1 1 1 1 1 1 1 1 1 1	1100111
75 - 79 yrs.	11155 011111111111111	116111411
70 - 74 yrs.	0111100114110011110	11011011
65 - 69 yrs.	011-11-11-11-11-11-11-11-11-11-11-11-11-	
· sak +9 - 09	110101111001111 00111	
55 - 59 yrs.	114111111461184 11111	
50 - 54 yrs.	1111114411461141 44111	
45 - 49 yrs.		01111111
40 - 44 yrs.	1111111111111111 00011	14411111
35 - 39 yrs.	11141 141 1 181 1 141 84411	
30 - 34 yrs.		
25 - 29 yrs.		11111111
20 - 24 yrs.		
15 - 19 yrs.		11111111
10 - 14 yrs.		11111111
5 - 9 yrs.		
I - 4 yrs.		
28 d 1 yr.	1111110111111111111111	11111111
0 - 27 days		11411111
17301	1024 1146 3125 4 5113 1 1 4 9 1 1 0	4 142131715
IstoT	X 11 X 1	N P N N P P N N P P
	8.8	
Cause of Death (Intermediate List) (7th Rev.)	Ulcer of Stomach Ulcer of Duodenum Appendicitis Intestinal obstruction and hernia Gastro - enteritis and colitis except diarrhoea of new-born Cirrhosis of Liver Cholecystitis Other diseases of digestive system X. Diseases of the Genito Urinary System Acute Nephritis	Chronic, other and Unspecified nephritis Infections of kidney Calculi of Urinary System Hyperplasia of Prostate Other diseases of Genito Urinary System
Int'l List No.	A100 A102 A104 A105 A106 A106 A108	A110 A111 A111 A112 A114

	Unknown
	90 YEB, +
	92 - 93 New .
- I - I - DON I I I HOND DOMENT HOLD THOSE	50 - 54 MES.
H' / M' . ' T' . I E & MI HHI MHI HNI I HNHM	75 - 79 yrs.
WITHDITTO IN THE THE PROPERTY OF THE PROPERTY	10 - 74 yrs.
	65 - 69 978.
. THITTHEFT TO STATE OF THE PROPERTY OF THE PARTY OF THE	60 - ba yrs.
CITALINATE NOT COMPLETE OF THE PARTY OF THE	55 - 59 yrs.
	50 - 50 yrs.
	45 - 49 910.
1 1 1 1 1 1 1 H H L L L H H H H H H H H	40 - 64 yrs.
HIIIIII CHEN CHILIMITE CHILI	35 - 39 yza.
TITITE TO THE TENEDOR OF THE PERSON OF THE P	30 - 34 yra.
	25 - 29 yes.
	20 24 yra
	15 - 19 yzs.
. / / / / / / / / / / / / / / / / / / /	10 - 14 YES.
	5 - 9 yrs.
a contraction and a contraction	1 - 6 year.
	28 d 1 yr.
	0 - 22 days
NEXTERNATED PRESENTATIONS	Total
dentities de colifica de colif	
Truction  The and co  The and co  The and co  The and co  The disperti	
trucklo	9
TOURTY SYSTEM  TO PROPERTY  THE STATE  THE S	- 42
Triotry S  Strong of B  Shrings of B  Shring	V65
	(Jucarned Law.). (Jucarned Law.).
These of be disconstructed by the disconstruct of the disconstruct	200
Chicken Chicke	201
Son o sen sen sen nen sen se	
th h o o o o o o o o o o o o o	good Inter-
THE STATE OF THE S	100

USAUGUS AT					
Unknown	11		1111		111111
90 yrs. +	11		1111		111111
85 - 89 yrs.	1 1		1 1 1 1		111111
80 - 84 yrs.	1.1	1 1 1 1	1111	11111111	111111
75 - 79 yrs.	1 1	1 1 1 1	1111		111111
70 - 74 yrs.	1 1	4141	11114		111111
65 - 69 yrs.	1 1	1 1 1 1	1 1 1 1 1		111111
60 - 64 yrs.	1 1		11411		111111
55 - 59 yrs.	1.1	1 1 1 1	11411		111111
50 - 54 yrs.	1 1		11411		11111,1
45 - 49 yrs.	1 1	1 1 1 1	1111		111111
40 - 44 yrs.	1.1	1 1 1 7			111111
35 - 39 yrs.	11	1111	1111	11111111	111111
30 - 34 yrs.	11	1111	1111		111111
25 - 29 yrs.	11	1111	1111		111111
20 - 24 yrs.		1111	1111	11111111	111111
15 - 19 yrs.	1 1	1111	11111		111111
10 - 14 yrs.	1.1	1 1 1	11111		111111
5 - 9 yrs.	1.1	1111	1 1 1 1 1		111111
I - 4 yrs.	1.1		1111		111111
28 d l yr.	11.	1111	1 1 1 1 1	90414440	1 2 1 1 2 4 6
0 - 27 days		1 1 1 1	1111	111 8 8 8 9 9 9 9 9 9 9 9 9 9 9 9 9 9 9	24 33 4 4 4 4
19302	1 1	100	1 7 7 7 7 7 7 7 7 7 7 7 7 7 7 7 7 7 7 7	32 17 15 15 16 6	26 26 35 35 5
Total	HH	HEME	PEPE	HEMEMEMEM	HEMEMEM
"I Cause of Death (Intermediate List) (7th Rev.)	XI. Deliveries and complications of pregnancy, childbirth and the puerperium	XII & XIII. Diseases of the skin and musculoskeletal system		XIV. Congenital Malformations  27 Spina bifida and meningocele 28 Congenital malformations of circulatory system 29 All other congenital malformations	XV. Certain Diseases of Early Infancy 30 Birth Injuries 31 Postnatal asphyxia and atelectasis 1 sex undetermined included in Females
Int'1 List No.	8 . 4	A121	A122 A126	A127 A128 A129	A130 A131

n o m n o n -		
	All 6 Mill. Diseases of the skin and methodological system  All other diseases of skin and Alinchical system  All other congentral Melformstions  Spins billis and spendylittle  Spins billis and methogorels  Spins billis billis  Spins billis  Sp	
	VISS VISS VISS	

Опкломп		111111	1 1 1 1 1 1 1
90 yrs. +	1111111	1121213	1111100
85 - 89 yrs.		2121313	11 11 10 33
80 - 84 yrs.	1111111		042111
75 - 79 yrs.	1111111		8000111
70 - 74 yrs.		111111	2011111
65 - 69 yrs.			113
60 - 64 yrs.	1111111	111111	0 1 1 1 1 2 2 7 9
55 - 59 yrs.	1111111	111111	13
50 - 54 yrs.	1111111	111111	111 6
45 - 49 yrs.	1111111	111111	13
40 - 44 yrs.	1111111	111111	11 11 2 2 2 1 1 1 1 1 1 1 1 1 1 1 1 1 1
35 - 39 yrs.	1111111	111111	1410111
30 - 34 yrs.	1111111	111111	12 4 4 4 4 4 4 4 4 4 4 4 4 4 4 4 4 4 4 4
25 - 29 yrs.	1111111	111111	11 11 11 11 11
20 - 24 yrs.	1111111		111 2 2 4 1 1 1 1 1 1 1 1 1 1 1 1 1 1 1
15 - 19 yrs.	1111111		8 5 5 5 5 5 5 5 5
10 - 14 yrs.	1111111	111111	111111
5 - 9 yrs.	1111111	111111	46444
1 - 4 yrs.	1111111	111111	6461411
28 d l yr.		111111	1111700
0 - 27 days	11 11 113 113	111111	111111
*****	11 11 11 11 11 11 11 11 11 11 11 11 11	016000	170 107 63 26 12 4
Total	MUNDUNG	HERERER	HERERE
	>		
(Intermediate List) (7th Rev.)	Infections of the newborn Haemolytic disease of newborn All other defined diseases of early infancy Ill defined diseases peculiar to early infancy and immaturity unqualified	XVI. Symptoms, senility and ill defined conditions Senility without mention of psychosis Ill defined and unknown causes	XVII. Accidents, poisonings and violence  Motor Vehicle accidents  Other transport accidents
int'l List No.	A132 A133 A134 A135	A136 A137	A138

	(Sep deci)

Ппкпомп	1111	11	1 1 1 1	1111	1 1	1 1	1.1
90 yrs. +	1110	1 1	* * * *	1111	1 2		1.1
.sry 98 - 28	11100	1 1	4111	1141	60	1 1	1 1
80 - 84 yrs.	1110	1 1	1111	1171	2 2	1 1	
75 - 79 yrs.	1148	1 1	- 1 1 1	1114	20	7 1	1 1
70 - 74 yrs.	1181	1 !	1111		4 1	- 1	1,1 -
65 - 69 yrs.	1101	1 1			9	4 7	1.1
60 - 64 yrs.	1111	1 1	1-1-1-1	1 1 1 1	1	2 1	1 1
.azy 92 - 25	711	1 1	1611		9	1 2	1,1,
50 - 54 yrs.	1114	1 1	1 7 7 1	1181	4 2	2 3	1.1
45 - 49 yrs.	1 7 7 1	1 1			44	e 1	2 1
40 - 44 yrs.		1 1	1 1 1 1	11.5	9 7	7 7	
35 - 39 yrs.	1111	1 1		1 1 1 1	n 1	1 1	
30 - 3¢ yrs.	1 1 1 1	- 1		1 1 1 1	7	1 2	
25 - 29 yrs.		1 1	1111	1141	4 0	- 1	1.1.
20 - 24 yrs.		1 1	1 1		7	2 1	
15 - 19 yrs.		1 1	1111	1114	m m		
10 - 14 yrs.		1 1	1111	1 1 1 1	1 1	1 1	1 1
5 - 9 yrs.	1111	1 1	1111	1115	1 3	1 1	1.1
1 - 4 yrs.	1141	1 1	1411	1 1 1 1	1 2	1 1	1.1
28 d l yr.	1111		1114	1 1 9 1	9 7	1 1	1 1
0 - 27 days	1111	1 1	1111	1 1 1 1	1 1	1 1	1 1 3 5
	4 5 10 17	٦.	111	6 16 7	74	29	44
Total	MANA	Z N	MAMA	EMEM	ΣÞ	EM	EM
			al e	8 8			9.9
(Intermediate List) (7th Rev.)	Accidental Poisoning Accidental Falls	Accident Caused by machinery	Accident caused by fire and explosion of combustible material Accident caused by hot substance corrosive liquid, steam and	Accidental drowning and submersion All other accidental causes	All accidental causes	Suicide	Homicide and injury purposely inflicted by other persons (not in war)
Int'1 List No.	A140 A141	A142	A143 A144	A146 A147	005	A148	A149

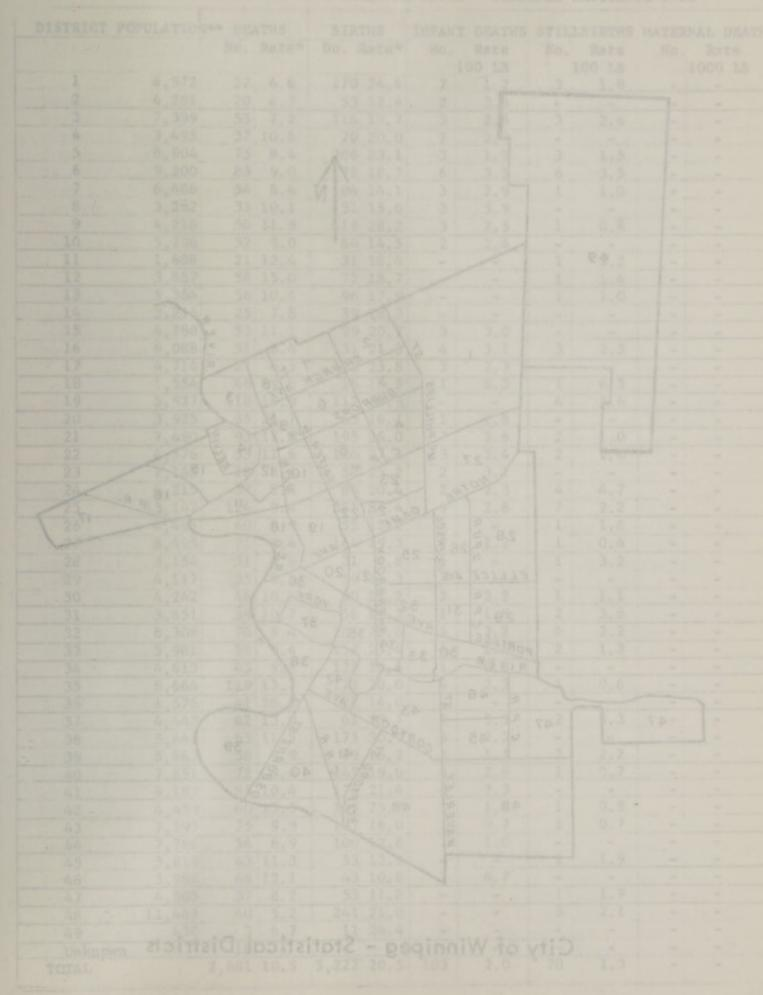
						-
						Doknovn
						90 yrs. +
						85 - 89 yrs.
						80 - 84 yrs.
						75 - 79 yrs.
						70 - 74 yes.
						65 - 69 yrs.
						60 - 64 yrs.
						55 - 59 yrs.
						50 - 54 yrs.
						45 - 49 yrs.
						40 - 44 yrs.
						35 - 39 yzs.
						30 - 34 yza.
						25 - 29 yes.
						20 - 24 yrs.
						15 - 19 yze.
						10 - 16 yrs.
						5 - 9 yrs.
						1 - 4 yrs.
						28 d 1 yr.
						0 - 27 days
						Total
						-
						(Jety saa*) (Jety saa*)
						lio.

								0			-	-	1
					9-0	-	7-13	_	14-20		21-27	28	+
age				,	Days		ay		ay		ay	Da	378
	Cause of Death	Total	Male	Female	Σ	E.	E,	Σ.	4	Σ	*	Ξ	-
89.2	c diseases	1	1.		•		-					-	-
	Meningitis except meningococcal and tuberculosis	1	-							-		-	
-	Acute and cubacute endocarditis	1	1		1					_		1 -	•
0.00	Acute and superator months	1	1		1			-	•	'		-	•
-	Primary atypical pheumonia	-	1		•	-			1	'	•	_	•
	Pneumonia, other and unspecified			-	'	,	-	-		'	•	'	-
	Bronchiectasis	٠,		•								-	•
60.2	ninal cavity - Umbilical	1				,					-	-	
0.00	Intestinal obstruction without mention of hernia	-				1				-		-	
0 000	Infections of kidney	1	7	. :			-	_		-			-
,	Monatrosity	7		*	1	7				-		_	-
	Coins hifids and meningocele	-		-		1							4 -
	optima trinca and malformations of nervous system	-		1	1	1	-	-	1		1		
53.1	5	12	6	3	7	2	1	-		-	•	_	_
	Congenital mallormations of criciacos, system	-		-	•	1			1	-	•	-	_
	Congenital malformations or digestive system	0	7	2	1	5	1		-	1		_	1
59	All other Congenital maltormations	12	0	. ~	00	6			1	-	1	-	1
192-092			, 4		7	7		-	'	'		2	-
	Postnatal asphyxia and atelectasis	11	-	, ,	-	-	-	-	-			'	1
	Pneumonia of newborn	0 -	4 -	,				-			'	-	•
	Other sepsis of newborn	٠.	-										'
	Haemolytic disease of newborn	- 0								-	'		'
	Haemorrhagic disease of newborn	7 .	-		1 7	4 6				_	_		-
4.15	Ill-defined diseases peculiar to early infancy	0,0	0	4 0	0	2 0					•	'	' '
174	Immaturity with mention of subsidiary condition	7	' :	7	' ;	7 0					-	-	'
776	Immaturity unqualified	16	11	0	:	C							
917	Accident caused by hot substance, corrosive			-					'		-	'	_
	liquid and steam	1		-							-		'
921	and ingestion of food	3	2									, -	_
700	Accidental mechanical suffocation in bed or cradle	-	-					1				_	_
925	Accidental mechanical suffocation in other and				2			-	_	-		-	_
	unspecified circumstances	3	7	1						-	+		+
	The state of the location of the states	103	62	77	39	31	7		-	W.	-	18	6

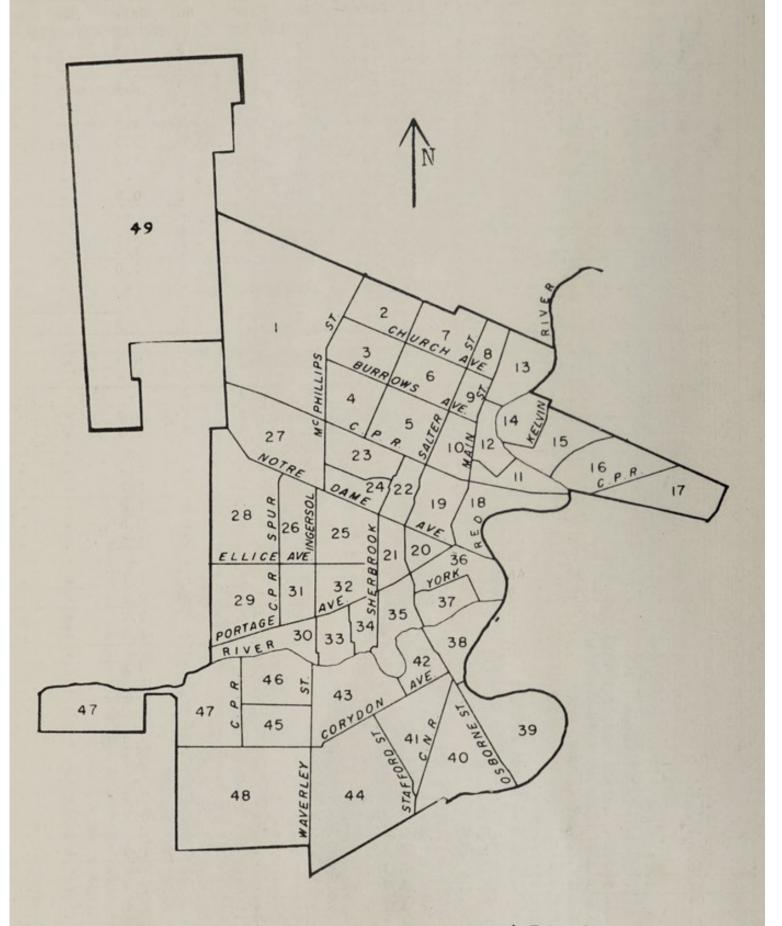
INFANT DEATHS, WINNIPEG RESIDENTS - BY CAUSE, SEX AND AGE 1965

MI SHI HHORDIOIII	MISHI PROPERDITION			
white where		uthorburnen	with or France reserved	with or harmon and a
	VII other Correctors of digestive system Confestors of signey astrone of digestive system Confestors of signey Con	All other Congenital melformerions  Ochicating opsitating melformerions  Ochicating obsitation atthout mention of peruis  Solution of kique  Congenital melformerions of theology system  Spins bitids and meningedess  Acontrols of kique  Intestinal opsitation atthout mention of peruis  States in the conference of the constants  Acontrols of the conference of the constants  Acontrols of meningedess  Acontrols of the conference of the	All other Cockenitus asticamericae Salue pities and ausbecities Salue pities and ausbecities Salue pities and austrona of elacion of peruja Salue pities and austronations of usabon of peruja Salue pities and austronations of chastical Salue pities and austronations of usabon of peruja Salue pities and austronations of chastical Salue pities and austronations of usabon of peruja Salue pities and austronations of chastical Salue pities and austronations of chastical Salue pities and austronations of chastical Salue pities and austronation Salue pities and austronation of chastical Salue pities and austronation of chastica	Parise and subscure endorardicis  Parise: and subscure; and unappertited  Parise: and unappertited  Parise billds and mentageous of nervous system  Spins billds and mentageous of direction of herats  Spins billds and mentageous of directions  Spins billds and mentageous of direction of herats  Spins billds and mentageous of directions  Spins billds and mentageous of direction

DEATHS, BIRTHS, INPANT DEATHS, STILL BIRTHS AND MATERNAL DEATHS



Rate per 1000 live births 19.7 13.4



City of Winnipeg - Statistical Districts

## DEATHS, BIRTHS, INFANT DEATHS, STILL BIRTHS AND MATERNAL DEATHS BY STATISTICAL DISTRICTS WITH RATES AS SHOWN - WINNIPEG RESIDENTS 1965

ISTRICT P	OPULATION		State of the last section in the last section	BIRTHS	Acres and the Control of the St.	DEATHS				NAL DEA
	S Distant	No.	Rate*	No. Rate*	No.	Rate	No.		No.	Rate
	( 070	20	, ,	****		00 LB		.00 LB		1000 LB
1	6,972	32		170 24.4	2	1.2	3	1.8		-
2	4,291	20	4.7	53 12.4	2	3.8	-		-	
3	7,399	53		116 15.7	3	2.6	3	2.6	inas	· · · · · · · · · · · · · · · · ·
4	3,495		10.6	70 20.0	2	2.9	-	1.6		
5	8,904	75		206 23.1	3	1.5	3	1.5	DAY-	-
6	9,200	83		172 18.7	6	3.5	6	3.5		
7	6,466	54		104 16.1	3	2.9	1	1.0	155.00	-
8	3,262		10.1	51 15.6	3	5.9	1	0.8	LONE TO	
10	4,218		9.0	119 28.2 84 14.5	2	2.4	-	-	-	-
11	5,796 1,688		12.4	31 18.4	ACCOUNT OF THE PARTY OF THE PAR	-	1	3.2	-	
12			15.0	72 18.7		-	1	1.4	-	
IN RESIDENCE PROPERTY.	3,857			96 17.9			1	1.0	-	-
13	5,364	25	7.8	59 18.3			-	-	-	-
14	3,216		11.1	99 20.7	3	3.0	-		-	-
Annual State of the Parket of	4,788	51		131 21.5		3.1	3	2.3	-	-
16	6,088	21		112 23.8	3	2.7	-		-	-
18	4,714		29.6	16 10.3	A CONTRACTOR OF THE PARTY OF TH	6.3	1	6.3	-	-
19	1,554 5,927	119	19.9	112 18.9	Account to the same of the	-	4	3.6	-	-
			21.7	63 16.1		1.6	-	-	-	-
20	3,925		12.4	195 26.0	7	3.6	2	1.0	-	-
21	7,490		11.6	124 27.1	3	2.4	2	1.6	-	-
22	4,576	18		54 25.2	A CONTRACTOR AND	3.7	-		-	-
23	2,145	37		86 20.4	A CONTRACTOR OF THE PARTY OF TH	2.3	4	4.7	+	-
24	4,215	124		321 24.4		2.8	7	2.2	+	-
25	13,147	40	The second second second	55 12.2		-	1	1.8	-	-
26	4,496	71	Company of the Parket of the Company	164 19.3		1.2	î	0.6	-	-
27	8,495	31		31 9.8		-	1	3.2	-	-
28	3,154	35	Action to the second of	59 14.3	A concession of the latest the la			-	+	-
29	4,117	1.6	10.8	90 21.2		2.2	1	1.1	1 -	-
30	4,242		10.7	56 15.3	-	1.8	2	3.6	-	-
31	3,651	78		186 22.4		2.2	4	2.2	-	-
32	8,308			152 25.4		2.6	2	1.3	-	-
33	5,981	56 45		122 26.4		0.8	-		+ -	-
34	4,613		13.7	173 20.0	_	2.3	1	0.6	-	-
35	8,664		26.0	22 14.0			-	-	-	-
36	1,576		13.9	61 13.7		3.3	2	3.3	-	-
37	4,447		11.5	175 30.9		2.3	-	-	-	-
38	5,669	58		89 15.2		1.1	2	2.2	-	-
39	5,863	72	AND DESCRIPTION OF THE PERSON NAMED IN COLUMN TWO IS NOT THE PERSON NAMED IN COLUMN TWO IS NAMED I	145 19.0		2,8	1	0.7	-	-
40	7,651		10.4	175 21,4		2.3	-	-	-	-
41	8,189		13.5	113 25.3		1.8	1	0.9	-	-
42	4,459 7,595		THE RESERVE AND ADDRESS.	137 18.0		0.7	1	0.7	-	-
43	7,786	54		100 12.8		1.0	-	-	-	-
44	3,819	And in case of the last of the	11.3	53 13.9	makes and the second se	-	1	1.9	1 -	BE 15-111
45	3,967		12.1	43 10.8		4.7	-	-	-	-
46	4,505			53 11.8		-	1	1.9	-	Har -
47	11,485			241 21.0		cho- n	5	2.1	-	1-1
48	450	- 00	6.7	11 24.4			-		Neset-	-
49		10			-	-	-		1 -	-
Unknow	II -	1	10.5	5,222 20.5	103	2.0	70	1.3		-

Rate per 1000 live births 19.7 13.4

\*\* Population according to Dominion Bureau of Statistics - 1961 Census

# DEATHS, BIRTHS, INFANT DEATHS, STILL BIRTHS AND NATERNAL DEATHS BY STATISTICAL DISTRICTS WITH RATES AS SHOWN - WINNIES RESIDENTS 1965

	3.2					
	ALL					
	6.1				100 3	
					3,651 8,308 8,308 8,668 8,668 8,668	
		62.53				38
						24
	1.3					

#### INFECTIOUS AND OTHER DISEASES

#### Infectious Diseases

Most of the serious ones are promptly reported to the Health Department as they usually necessitate immediate action to prevent their spread and investigation to trace their origin. The less serious ones are sometimes not reported and this results in a less complete picture of their incidence in the community; the extent of the morbidity that they may cause is not fully known therefore. Whereas the most important source is the practising physician, nurses, laboratories, news media, agencies interested in matters of health, or simply word of mouth, there are many others that contribute in providing the Health Department with useful information in that respect.

In the case of the disease known as infectious hepatitis (yellow jaundice) the Health Department provides a material called gamma globulin free of charge and this is used to provide protection for family contacts of the case. In this particular disease therefore notification is more complete.

Another index of prevailing disease is the weekly inventory carried out by public health nurses in City schools, covering groups of cases having similar symptoms. This work gives the Department a good idea as to infectious disease in the community at all times during the school year; such diseases are not ordinarily reportable by physicians.

#### Other Diseases

Health Departments are now being consulted more often by doctors and others in the community in diseases outside the traditional sphere of infectious illness. Thus we are often called to investigate and take measures in cases of industrial exposure to noxious substances, e.g. lead, mercury, etc. Industrial orientation and work by local health departments is a rewarding experience and has received insufficient attention so Hopefully there is a great deal of room for expanding preventive programs in that field.

Apart from industrial and occupational medicine there is a great need for epidemiological research today in non-infectious chronic diseases and physicians in the preventive medical field are becoming increasingly involved with studies of this nature in North America. We hope that we may be able in the future to become more engaged with such work in conjunction with the University and other groups of medical investigators.

## Comments on Particular Diseases

#### Impetigo:

Caused by certain types of micro-organisms, this skin infection is producing a great deal of trouble in our schools. It affects most the lower socio-economic groups and children living in crowded homes. It contributes substantially to absenteeism and the school nurses spend a great deal of time to combat this illness. During the year there was one outbreak in a north-end school which was unusually severe. It called for special measures

to being up, as was done in last

#### INFECTIOUS AND OTHER DISEASES

#### Infectious Diseases

Department as they usually necessitate immediate action to prevent their appread and investigation to trace their origin. The less serious ones are sometimes not reported and this results in a less complete picture of their incidence in the community; the extent of the morbidity that they may cause incidence in the community; the extent of the morbidity that they may cause is not fully known therefore. Whereas the most important source is the practising physician, curses, laboratories, news media, agencies interested in matters of health, or simply word of mouth, there are many others that contribute in providing the Health Department with useful information in that respect.

(yellow jaundica) the Health Department provides a material called gamma globulin tree of there and this is used to provide protection for family contacts of the case. In this particular disease therefore notification is more complete.

Applies index of prevailing disease is the weekly inventory darried out by public health norses in City schools, covering groups of cases having similar symptoms. This work gives the Department a good idea as to infectious disease in the community at all times during the school year; suc disease are not ordinarily reportable by physicisms.

## Other Discoors

Health Departments are now being consulted more often by doctors and others in the community in diseases outside the traditional aphere of infectious filters. Thus we are often called to investigate and take measures in takes of industrial exposure to nowlous substances, e.g. lead, mercury, e.g. lodustrial orientation and work by local health departments is a rewarding experience and has received lasufficient attention so far. Herefully there is a great deal of room for expanding preventive programs in that field.

Apart from industrial and occupational medicine there is a great need far epidemiological research today in non-infectious chronic diseases and physicians in the preventive medical field are becoming increasingly involved with studies of this nature in North America. We hope that we may be able in the future to become more angaged with such work in conjunction with the University and other groups of medical investigators.

## Compents on Particular Discason

: og i fa oml

Sacret by certain types of elero-organisms, this skin infection producing a great deal of trouble in our schools. It affects most the lower socio-economic groups and children living in crowded homes. It contributes substantially to absentacism and the school curses spend a great deal of time to combat this illusts. During the year there was one outbreak in a north-end school which was unusually severe. It called for special measure

to limit its spread and minimize absenteeism time; this included laboratory tests, the administration of special antibiotics by mouth to the affected children, and institution of local therapy in the school itself. This was made possible with the help of parental and school co-operation.

#### Ringworm:

This is another skin infection caused by micro-organisms called <u>fungi</u>. Children are the most frequent victims, usually of school age. On many occasions the infection can be traced to pet animals in the home, such as dogs and cats. Children are temporarily excluded from school to prevent further spread until there are signs of clearing following the application of treatment. Pet animals may be examined by veterinarians, often at the expense of this Department.

Again there was one unusual concentration of cases in one school in south Winnipeg. It would appear that this resulted from spread of the disease amongst the cats in that neighbourhood as many such animals were found to harbour such infection. In addition to the efforts of the public health nurses in the district directed towards eradication of the disease a health inspector was utilized for several days to help in searching for infected animals in the homes of affected children and their neighbours.

#### Infectious Hepatitis:

There was a drop in the total cases of infectious hepatitis from 133 in 1964 to 110, which is an improvement. Yet we have been concerned for a while about an excessive number of cases observed to originate in an area of a new housing development in west Winnipeg. The peak of this group of cases occurred in the Fall and considerable time was spent in an attempt to find a common source -- unfortunately with negative results. The virus which presumably causes this disease has not yet been cultivated in the laboratory and the diagnosis is essentially a clinical one. The housing development area was thoroughly inspected, the affected families were interviewed and samples of water were examined for fecal organisms -- all of these without any unusual observation or results. We are inclined to believe that changing level of immunity, the result of relocating from a poor sanitation area to this newer area might have been a contributary factor.

#### Poliomyelitis:

1965 went by without polio. There was one case in the neighbouring city of St. James occurring in a partially immunized child -- just to remind us of the still existent potential threat. Many Winnipegers who read it in the Press have recalled, no doubt, the days gone by when Polio claimed many victims in this City.

Oral Sabin vaccine is now generally used by both practising physicians and public clinics to provide prophylaxis against the disease. This material is now being dispensed in small dosage containers suitable for use by small groups. We do not therefore anticipate the necessity of conducting mass immunization campaigns as was done here in 1962 and 1964 -- at which time vaccine was available in packages suitable only for administration to a great number of people.

to limit its spread and minimize absenterism times, this included laboratory tests, the administration of special artiblectus by mouth to the affected children, and institution of local therapy in the school strelf. This was made possible with the help of parencal and school co-operation.

## Ringworm

This is another akin intection closed by micro-organisms on many occasions the infection can be traced to pet animals in the bose, such as dogs and cate. Children are temporarily excluded from school to prevent further apreced until there are temporarily excluded from school to tion of treatment. Fet animals may be examined by verniamistant, often at the expense of this Department.

Again there was one ususual concentration of cases in one school in south Winnipeg. It would appear that this resulted from spread of the disease amongst the tate in that her control to the case in the district of setting to the addition to the efforts of the public health nurses in the district directed towards eradication of the disease a health inspector was utilized for saveral days to help in searching for infected anissis is the hours of affected children and their noighbours.

## Infectious Hepstitle:

There was in 1964 to 110, which is an improvement, Yel we have been concerned for a while about an excessive number of cases observed to originate in an area of a new housing development in west Winnipeg. The peak of this group of cases occurred in the Fell and considerable line was spent in an attempt to it a common source -- unfortunately with assertive results. The virus which presumably causes this disease has not yet been cultivated in the label acory and the disposals is seasonfully a clinical one. The housing development area and the disposals is seasonfully a clinical one. The housing development area of water were examined for fecal organisms -- all of these without any unusual observation or results. We are intrinsed to believe that changing level of immunity, the result of relocating from a poor sanitation area to this newer area might have been a contributary factor.

## Policewelltis

1955 went by without point. There one case in the neighbouring city of St. Jemes occurring in a partially feminised child -- just to remind us of the still existent potential threat, Many Winbipegers who read
it in the Fress have recalled, so doubt, the days gone by when Folio claimed
many viction in this City.

physicians and public clinics to provide prophylaxis against the disease.

This material is now being dispensed in small desage containers suitable for use by small groups. We do not therefore anticipate the necessity of conducting mans immunization tempolity as was done here in 1962 and 1964 -- at which time vaccine was available in packages suitable only for administration to a great number of people.

of our increasing difficulty in persuading certain families of the necessity of keeping up with the immunization of their children -- in spite of absence of the disease in question. Whereas with many families this has now become an established routine, many others have become increasingly negligent in that respect.

#### Measles:

1965 became a year that saw an increasing acceptance of measles vaccine by both practising physicians and the public at large. The Schwartz further inactivated strain product is the one most commonly used. There is evidence that the vaccine constitutes a safe and reliable method of protection against the disease and its occasional undesirable side effects -- as rare as they might be. In some countries that are traditionally conservative in medical matters it has just started to gain universal acceptance. Local trends indicate that it may soon become a routine procedure in this City. Some authorities claim that long term safety of measles vaccine has not been proven yet and at the time this report is being written public opinion has been stirred again by news in the Press publicizing the occurrence of a serious complication from the vaccine in the United States. Although only time and further knowledge regarding these vaccine products will be needed the discovery of attenuated viral vaccines capable of providing protection for common diseases, such as measles, certainly represents a major break-through in preventive medicine. Measles vaccine is not yet available free of charge from Health Departments in Manitoba. Although it cannot be substantiated by exact figures -- as measles is not notifiable -- and although this may be coincidental, the impression of our Department is that there has been less measles in Winnipeg this year.

There were 81 deaths in Canada in 1962 (five in Manitoba) and 73 deaths in 1963 (six in Manitoba) and it will be quite rewarding to observe these disappear following adoption of a universal measles protective immunization program.

### Diphtheria:

There were four cases and one carrier discovered during the year with no deaths. One of these was a medical student who was found to harbour the organism in his throat after dealing with laboratory cultures of diphtheria. He was isolated until negative and there were no undesirable consequences. Two other cases involved a family which had just moved into Winnipeg from the Interlake area and had not been immunized; one of the children went on to develop a complication called diphtheritic "neuritis" affecting his legs but they all eventually recovered without permanent damage.

On one other occasion our Department became involved with some children living in Elmwood who were direct contacts of a case of diphtheria from Riverton, Manitoba. This child had also received no immunization and unfortunately he eventually died. None of the Winnipeg contacts which were placed under close observation in their own home went on to develop anything but in spite of all our efforts the mother refused to have them immunized -- partly because of her religious beliefs and partly because of distrust to immunizing agents and doctors. This example illustrates better some of the difficulties encountered with immunization and medical programmes in general.

## Dysentery:

There was no appreciable change in the number of reported cases of bacillary dysentery from last year and the total number of "unspecified" dysentery cases was 171. These latter represent incidents of diarrhoea in

of our increasing difficulty in persunding certain families of the necessity of Meeping up with the lamnifamition of their ensidees -d in spite of absence the disease in question. Macress with many families this has now become an established routine, many others have become increasingly negligent in that respect.

#### Meanles

vaccine by both practicing physicians and the public at large. The Schwartz further inscrivered atrain product is the one most commonly used. There is evidence that the vaccine constitutes a safe and reliable method of protection existence that the disease and its occasional undestrable side effects. -- as race against the disease and its occasional undestrable side effects. -- as race a medical matters it has just started to gain universal acceptance. Local tree indicates that it may soon become a routine procedure in this City. Some nuchorities claim that long term safety of measies vaccine has not been prove yet and at the time this report is being written public opinion has been prove again by new in the Press publiciating the occurrence of a serious occupication from the vaccine in the Press publiciating the occurrence of a serious occupication regarding these vaccine providing these vaccine providing protection for common diseases, such as measies vaccine is not yet away to present the providing protection for common diseases, such as measies vaccine is not yet away to be substantiated by exact figures -- as measies in Manito notifiable -- and although this may be coincidental, the impression of our notifiable -- and although this may be coincidental, the impression of our peparament is that there has been less measure in Minnipek this year.

There were 81 deaths in Canada to 1952 ( five in Manitoba ) and 23 depths to 1963 ( six in Manitoba ) and 12 will be quite rewarding to observate disappear following adoption of a universal measies protective immunitation program.

#### Diphinaria

There were four cases and one carrier discovered during the yearth no deaths. One of these was a medical student who was found to harbour the organism in his throat after dealing with laboratory cultures of diphthese was isolated until negative and there were no undesirable consequences. Interlake area and had not been immunized; one of the children went on to develop a complication called diphtheritic "neuritis" affecting his legs but they all eventually recovered without parameter dasse.

children living in Elegand who were direct contacts of a case of diphtheria from Biverton, Manitoba. This child had also received no immunization and onfortunately he eventually died. None of the Winnipes contacts which were placed under close observation in their que home went on to develop anything but in spite of all our efforts the mother cafesed to have them immunized partly because of her religious beliefs and partly because of distruct to immunizing agents and doctors. This example illustrates better nome of the difficulties accountered with immunization and medical programmes in general

#### Dysentery

There was no appreciable change in the number of reported car

children of above average severity without proof of aetiology as no organisms grew on culture. Presumably most of these are viral and largely unavoidable in poor overcrowded houses. The public health nurse tries to stress the value of personal hygiene in the home where these infections occur.

#### Typhoid:

During the year there was one person discovered to harbour typhoid organisms in her stools; she was not living in Winnipeg proper but was working in a Winnipeg shop. All the people working with her were examined with negative results.

Our Department was also involved in the investigation ( within Winnipeg ) of individuals and contacts of persons that had participated in a church dinner in Portage la Prairie which caused a small local epidemic of this disease. A typhoid carrier ( a person harbouring typhoid bacilli in his intestine without being obviously ill ) had participated in the preparation of the dinner and infection of many persons resulted. Two Winnipeg children were amongst those who developed symptoms of typhoid later and were treated at a Winnipeg Hospital with complete recovery. The Portage la Prairie episode was elucidated by the Provincial Health Department and was eventually traced to a "carrier" of the organisms, as stated above, who was treated with the newer drug ampicillin quite successfully and was cleared of the carrier status.

#### Scarlet Fever:

In 1963 and 1964 there has been quite a number of cases of scarlet fever reported with an unusual concentration of cases in the south and south-west parts of the City. As the causative organisms of scarlet fever had not been found in the cases examined and as the clinical course of the reported illnesses was unusually mild our impression was, at the time, that we were in fact dealing with a viral disease called "fifth disease" producing a rash simulating scarlet fever. After this virus went through the communities involved it resulted in the production of a relatively immune population of children and we stopped getting this illness in that area -- the toal number of reported scarlet fever cases dropping to 25 for the whole city -- which is a more reasonable figure for a disease which is easily combatted today with available antibiotic drugs.

#### Diarrhoea of the New Born:

There were only 8 cases reported -- same figure as for the previous year.

Early in 1965 the survey of new-born nurseries in Winnipeg hospitals was completed by this Department and the results were highly satisfactory as was written in a preliminary way in last year's report. Hospital staffs and pediatricians in charge showed an excellent co-operation and I trust that our report has proven useful to the hospitals concerned in obtaining some improvements that they themselves wanted to implement for their nurseries.

#### Smallpox:

Early in December an emergency was faced in this City following the arrival of two passengers from East Pakistan, suspected of having this disease. Clinically it was impossible to say whether this was real smallpox or not and two physicians of foreign origin experienced in this matter could not commit themselves one way or the other. Until laboratory confirmation was

children of above average severity without proof of acticlogy as no organisms graw on culture. Presurably most of these are viral and largely unavoidable in pour overcrowded houses. The public health norse riids to stress the value personal hygiene in the home where tages infections over.

#### Typhold

During the year there was one person discovered to harbour typhoid organisms to her stools; she was not living in Winnipeg proper but was working in a Winnipeg shop. All the people working with her were examined with negative results.

Our Department was also involved in the investigation ( within Winnipes ) of individuals and contacts of persons that had participated in a church disnar in Portage la Prairie which caused a small local epidemic of the disnare. A typhold carrier ( a person harbouring typhold bacilli in his intestine without being obviously ill ) had participated in the preparation of the dinner and infection of many persons resulted. Two Winnipes children were amongst those who developed symptoms of typhold later and were treated at a winnipes Bospital with complete recovery. The Fortage lo Prairie episode we riucidated by the Provincial Health Department and was eventually traced to a carrier of the organisms, as stated above, who was treated with the never drug-ampicillin quite successfully and was cleared of the carrier status.

## Scarlet Fever:

In 1963 and 1964 there has been quite a number of cases of scarlet fewer reported with an unusual concentration of cases in the south and south-west parts of the City. As the causative organisms of scarlet fewer had not been found in the cases examined and as the clinical course of the reported illnesses was unusually mild our impression was, at the time, that we were in fact dealing with a viral disease called "fifth disease" producing a rash simulating scarlet faver. After this virus went through the community involved it resulted in the production of a relatively immune population of children and we stonged getting this illness in that area -- the tool number reported scarlet fewer cases dropping to 25 for the whole city -- which is a more reasonable figure for a disease which is easily combatted today with available antibioric drugs.

## Distribues of the New Borns

There were only 8 cases reported -- same figure as for the

previous year.

Harly in 1965 the survey of new-born nerseries in Winnipeg hospitals was completed by this Department and the results were highly satisfactory as was written in a preliminary way in last year's report. Hospital staffs and pediatricians to charge showed an excellent co-operation and I truthat-our report has proven useful to the hospitals concerned in obtaining sociance that they increasives wented to implement for their nurseries.

## Small pox

Early in December an emergency was faced in this City following the arrival of two passengers from East Pakistan, suspected of having this disease. Clinically it was impossible to say whether this was real smallpox not and two physicians of foreign origin experienced in this matter could not

possible the Department had to take such measures as would be indicated in a case of smallpox to prevent spread of the disease. The cases were placed in isolation at the Municipal Hospitals while a total of 16 primary contacts were vaccinated and observed daily at home. A few hectic days went by but fortunately, a few days later the disease was disproven by the laboratory tests. It was a compliction due to the virus of cowpox, which is being used for immunization against smallpox. The news did not reach the Press until the final diagnosis was confirmed and panic did not accur; we wish to thank the Mayor and Aldermen for their prompt and excellent co-operation in that emergency.

#### Summary and Conclusions

No major outbreaks of any serious infectious illnesses were noted and the sum total of all notifiable diseases in that category is indeed a low figure (430); only 7 people died from this group of diseases, 5 of which were due to tuberculosis.

Venereal disease incidence has not been included in that list as this is under the jurisdiction of the Provincial Department of Health ( V.D. Control ).

This does not mean that there is no room for improvement. We do not like to see even a single case of diphtheria for example, as this should be entirely preventable. Yet the main public health problem of today lies, no doubt, outside the sphere of communicable disease in North America. Heart disease and cancer, traffic and other accidents, mental illness, alcoholism and social problems, are the main scourges of our population today and only prolonged and careful research into their causation may eventually provide a solution. These topics are therefore the ones where medical investigators -including public health epidemiologists -- should concentrate their efforts. The same is true of industrial and occupational diseases, and one can easily imagine how great a task this is if he considers the thousands of new chemical compounds that are discovered and used every day in industry. As the answer to these various problems is not an easy one and as the etiology of these conditions in depending on a multitude of factors and not a single item, as in the case of a particular organism causing a certain disease, the avenues of solution may be long and tedious but admittedly also quite challenging and interesting to the medical and related professions.

possible the Department had to take such measures as would be indicated in a of smallpox to prevent agreed of the disease. The cases, were placed in isolate the Municipal Hospitals while a total of primary contacts were vaccinated and observed daily at home. A few heatic days ugat by but fortunately, a few days later the disease was disproved by the laboratory tests. It was a couplified due to the virus of coupox, which is being used for immunisation against smallpox. The news did not reach the Frens until the final dispnosis was confirmed and panic did not accur; we wish to thank the Mayor and Aldermen for their prompt and excellent co-operation to that emergency.

## Summary and Conclusions

1965 was essentially a healthy year for the citizens of Winnig No major outbreaks of any serious infectious illnesses were noted and the successes of all notifiable diseases in that category is indeed a low figure (630 only 7 people died from this group of diseases, 5 of which were due to tuber-culosis.

Venereal disease incidence has not been included in that list as this is under the jurisdiction of the Provincial Department of Health (V.D. Control).

This does not mean that there is no room for improvement. We do not like to see even a single case of diphtheria for example, as this should not like to see even a single case of diphtheria for example, as this should be entirely preventable. Yet the main public health problem of today lies, a doubt, cutside the aphere of commissional disease in North America. Heart disease and cancer, traffic and other socidents, mental illness, alcoholism and social problems, are the mein scourges of our population today and only prologed and careful research into their causation may eventually provide a sclution. These topics are therefore the ones where medical investigators—including public health epidemiologists—should concentrate their efforts. The sace is true of industrial and occupational diseases, and one can easily imagine how great a task this is if he considers the thousands of new chruce compounds that are discovered and used every day in industry. As the answer to these warious problems is not an easy one and as the clology of these conditions in depending on a multitude of factors and not a single first, as in continue may be long and tedious but admittedly also quite challenging and interesting to the medical and related professions.

## TABLE OF REPORTABLE INFECTIOUS DISEASES

CASES AND DEATHS REPORTED	CASES 19	DEATHS	CASES 19	DEATHS
Diarrhoea of the New Born	8	eaching hos	8	-
Diphtheria	4	en the beed	10 appar	-
Diphtheria Carriers	1		6	-
Dysentery, Amboebic	-	died made	-	-
Dysentery, Bacillary	26	the Mantet	25	-
Dysentery, Unspecified	171	tie malie	160	-
Encephalitis, Infectious	man promise	al cartalia	-	-
Hepatitis, Infectious	110	2	133	1
Meningitis, (Meningococcal)	1	-	2	1
Meningitis, (Viral or Aseptic)	11		12	-
Poliomyelitis	arts and t	stenus pre-	estion at	-
Scarlet Fever	25	-	78	-
Smallpox		-	iven to C	
Tuberculosis, Pulmonary	60	5	56	10
Typhoid Fever & Paratyphoid Fever	2	-	2	-
Typhoid Fever Carriers	1	-	3	-
Undulant Fever	1	-	-	-
Whooping Cough	9	-	6	-
	430	-7	491	12

## TABLE OF BEPORTABLE INFECTIOUS DISEASES

Typhoid Faver & Paratyphoid Fever		
		-

#### MEDICAL CARE

Routine medical care is available to medically indigent people in the Outpatient departments of the teaching hospitals. To provide emergency medical care in the home when the need is apparent the Health Department employs a number of physicians on a fee for service basis, drugs being supplied where necessary. In 1965, 1,451 calls were made. On prescription from the medical staff of the Outpatient departments of the teaching hospitals the Health Department will provide dentures, eyeglasses and prosthetic appliances. In addition, the department supplies insulin, oral anti-diabetic drugs, vitamin B12, prophylactic penicillin or sulpha and gamma globulin to those people who meet the necessary requirements.

Vaccines for the prevention of poliomyelitis, pertussis and smallpox, and toxoid for diphtheria and tetanus prevention are distributed to physicians on request.

Pre-employment medical examinations are given to Civic and School Board employees. A summary of the medical care provided during 1965 is on page 29 of this report.

routine medical care is systlable to medically indigent people in the Dutpatient departments of the Lasching hospitals. To provide emergency medical care in the home when the need is imparent the Health Department imploys a number of physicians on a fee for service hasts, drugs being supplied where necessary. In 1965, 1,451 calls were made. On prescription from the medical staff of the Outpatient departments of the traching hospitals the Health Department will provide dentures, symplesses and proschetic appliances. In addition, the department supplies tosulfs, oral anti-disbutic drugs, without all, prophylactic panicilits or supple and gamma globulin to those people who neet the necessary requirements.

Vaccines for the prevention of policeyelitis, pertussis and smallpox, and toxold for dipathetis and tetanus prevention are distributed to physicians on request.

Pre-employment medical examinations are given to Civic and School Board ancloyees. A summary of the medical care provided during 1965 is on page 29 of this report.

#### COMPLETED IMMUNIZATIONS AND VACCINATIONS

		Under	1	2 - 5	6 - 16	Over	
		1 year	year	years	years	16 years	Total
Completed	Primary Immunizations for:	Position					
	DIPHTHERIA	171	333	467	96	14	1081
	PERTUSSIS	154	331	335	18	2	840
	TETANUS	171	358	429	60	16	1034
	POLIOMYELITIS	152	309	408	65	20	954
Completed	Reinforcing Immunizations for						
	DIPHTHERIA	5	45	761	8626	4	9441
	TETANUS	5	41	733	8621	14	9414
	POLIOMYELITIS	8	48	699	8681	18	9454
PRIMARY S	MALLPOX VACCINATIONS	399	178	297	54		954
	TOTAL IMMUNIZED	1065	1643	4129	26221	114	33172

## MEDICAL RELIEF AND OTHER SERVICES

Patients visited by District Physicians	1,451
Patients receiving Dentures	369
Adult patients receiving eyeglasses	608
Schoolchildren receiving eyeglasses	936
Patients receiving prosthetic appliances	196
Persons receiving Insulin (monthly average)	96
Persons receiving Liver Extract (monthly average)	1
Persons receiving Prophylactic Penicillin (monthly average)	305

(Persons with a history of rheumatic fever receive a daily dose of penicillin as a preventive measure against recurrence of the disease. The Health Department supplies this where indicated.)

## CONTRACTOR INMINISTRATIONS AND VACOURATIONS

oT.				

## MODICAL PRILIPE AND OTHER SERVICES

	-
	47
	45.
	b.K.
	Sel
	89
	195
	Per
	Per

Persons with a history of themsette fewer receive a daily done of pentrillin as a preventive measure against recurrence at the discuss Health Department supplies this where indicated he

## TUBERCULOSIS CONTROL

During 1965 there were only five deaths from tuberculosis of Winnipeg residents and in one of these, pneumonia was mentioned as the primary cause. This is the lowest figure ever recorded and we are certainly very happy to be able to report this. At the turn of the century in the large urban areas in North America, such as the City of New York tuberculosis was a leading cause of death and only sixty years later, we are in a position to speak about and hope for a total eradication of the disease. Before being over optimistic, however, it must be pointed out that tuberculosis has not been eradicated yet and much hard work and many more years are needed to achieve this goal. We feel that many people have died in this city during the year as a result of damage done years ago to the lung and, indirectly, to the heart, from tuberculosis, and the causes listed on the death certificate show only the pulmonary and cardiac condition without mention of tuberculosis, as this was inactive at the time of death. As more cases are being discovered and treated at an early stage today this hidden false impression is expected to diminish in years to come and two or three decades from now the tuberculosis death figure will be much closer to reality.

The following table illustrates the total deaths from tuberculosis and the rates per 100,000 population in several selected years since 1910 and is presented here for comparative purposes.

Deaths From Tuberculosis For Certain Years With Rates Per 100,000 Population
Winnipeg Residents

Year	Number	Rate per 100,000
1910	164	123.6
1940	52	23.0
1950	21	8.3
1960	16	6.3
1961	10	3.8
1962	7	2.7
1963	12	4.7
1964	10	3.9
1965	5	2.0

All five deaths occurred after the age of sixty and two were in people over eighty years of age.

#### New Active Cases of Tuberculosis

There were sixty-four new cases of tuberculosis in 1965, which is three cases less than the previous year and the second lowest figure ever reported.

Many of these cases were found in patients presenting to a physician with certain complaints and an x-ray of the chest followed as part of the investigation. Diagnostic x-ray, especially of the chest, is a routine procedure and is used very frequently by the physicians, the medical profession being well aware of its great value. There are many more x-rays taken today than there were a few years ago.

AND THE CONTRACTOR OF THE PARTY OF THE PARTY

Whentper residence and in one of these, measures are the telegrated at the primary cause. This is the lowest figure even recorded and he are reptainly very happy to be able to report this. At the turn of the contary in the large at the primary areas in North America, such as the City of hew York tuberculosis was a leading cause of death and only sixty years later, we are in a condition to over optimisatio, however, to must be putinted out that disease. Selecte being achieve this goal, we take the season are needed to been aradicated yet and much hard work and want to that disease. Selecte being achieve this goal. We feel that work and want and the years are needed to the year as a result of damage done years ago to the lung and, indirectly, to the heart, from tuberculosis, and the remake listed on the death certificate show only the pulmonary and the remake listed on the death certificate show only the pulmonary and the remake listed on the death certificate show only the pulmonary and one remake listed on the death certificate show only the pulmonary and one remake that the or the state of the state of the state of the turn of the death certific more than an appeared to distinctive at the time of two or three decades from now the independent death right or one that decades from now the independent death right or one the testies.

culputs and the range par too one population in several actionian since

Dealing From Tuberculosis For Larrain Years Milk Shees For 100, 000 Population

in people over sighty years of age

WEN ACCIVE CARES OF TODRICE OFF

is three cases less than the previous your and the second lovest report over reported.

physician with certain couplaints and an x-ray of the chest initiand as nere of the investigation of the investigation of the physicians and in used very iroquantly by the physicians, the modern procession belong well sware of its steel value. There are many more s-rays rabancheday

Although it is likely that tuberculosis cases in the population still remain undetected (never reached by diagnostic services), present day figures are closer to the actual incidence of tuberculosis than in the past. It is anticipated that as health services expand in the future to cover more thoroughly the relatively inaccessible portions of our population e.g. older people living alone, the situation will improve further so that fewer cases will pass unnoticed and foci of potential infection in the community will be further curtailed.

This may bring us closer to the ultimate goal of complete eradiction of the disease.

New Cases of Tuberculosis With Rates Per 100,000 Population for Winnipeg 1959-1965

Year	New Cases	Rate per 100,000 population	Found on Surveys
1959	79	26.5	4
1960	45	17.4	4
1961	68	26.5	3
1962	65	25.3	- 4
1963	74	28.8	6
1964	67	26.2	4
1965	64	25.1	1

Tuberculosis New Active Cases and Reactivations by Age Groups 1965

Age Group	New	Reactivations
0 - 4 5 - 14 15 - 24 25 - 39 40 - 59	7 12 18	1
60 - 79 80 +	9	4
	64	9

The majority of the new cases belonged to the adult and older age groups, but some cases were discovered among the young and on two occasions, infants were the victims of the disease. At the time this report is being written, the infants are both reported to be doing well, and making excellent progress.

During the year 28 new inactive cases were added to our file for follow-up. These people do not have active disease at the present time and either represent newcomers into the City (14), or were discovered when the disease has already been limited to a stage of quiescence by natural ways (14).

In 1965 there were eight reactivations of tuberculosis in the city, two less than last year. Although this figure appears small, yet, considering the total number of people at risk, which is the total of all inactive cases known to us, it still points out that a patient who has had tuberculosis during his lifetime is in much greater danger of getting a recurrence of his illness than a citizen who has never had the disease. These patients are also running a greater risk of developing a much more serious illness upon recurrence of their tuberculosis, as they already suffered tissue damage, and because drug

Although it is likely that tuberculosis cases in the population still remain undetected (never reached by diagnostic sarvices), present dev figures are closer to the actual incidence of tuberculosis than in the past. It is anticipated that as health services expand in the theorem to cover more theroughly the relatively inaccessible portions of our population e.g. older people living alone, the situation will improve further so that fever cases will pass unnoticed and foci of potential intection in the domaintry will be further curtailed.

This may bring us closer to the ultimate goal of complete or-

New Cases of Tuberquiosis With Rares Per 100, 000 Population for Minnipeg 1959-19

Found on Surveys		
4 6		
1		

Tuberculosis New Active Cases and Rescrivations by Age Groups 1965

The majority of the new cases to the adolt and older age groups, but some cases were discovered among the young and on two occasions, infants were the victims of the disease. At the time this report is being written, the infants are both reported to be doing well, and making excellent progre

During the year 25 new loadsive cases were added to our file for follow-up. These people do not have active disease at the present time and eith represent newcomers into the City (1A), or were discovered when the disease has already been limited to a stage of quiescence by natural ways (14).

In 1953 there were eight reactivations of tuberculosis in the city, two less than last year. Although this figure appears spell, yet, considering the total number of people at risk, which is the total of all inactive cases known to us, it still points out that a patient who has had tuberculosis during his lifeitme is in such greater danger of getting a requirence of his illness than a citizen who has never had the disease, These patients are also running a greater risk of developing a much were serious illness upon recurrence of their tuberculosis, as they already suffered tissue damage, and because drug

resistance may render the condition less treatable. They may also serve as important new spreaders of tuberculosis in the community. In spite of all this our Department's greatest difficulty in the field of tuberculosis control lies in convincing some of these patients that an adequate and regular follow-up is necessary year after year even though they may be feeling well and all previous check-ups have been consistently negative. Our public health nurses on these occasions have to make repeated visits, and we may not have any better results with a visit from a health Inspector or Doctor or a letter by registered mail. All in all, we believe that we have more successes than failures, and the whole program presents to us a challenging situation.

#### How New Active Cases and Reactivations Were Discovered

		New	Reactivations
General Ho	ospital	27	2
Private Ph	nysicians	8	1
Community	Surveys	5	-
Chest Clin	nics	24	6
Vital Stat		3	1
	Total	64	9
		==	

Hospital, chest clinics and private doctors are the main arteries of discovery of new cases.

It has become increasingly apparent in the last few years, that large community surveys aimed at obtaining an x-ray of everyone in a certain area or neighborhood are relatively less fruitful in results and definitely more expensive than other methods. During such surveys it is difficult to bring out those very people that are most likely to have the disease e.g. elderly individuals living alone, and in spite of all efforts to this effect, those that eventually participate in this screening procedures are those that already have access to regular health services.

In the spring of 1965, a large door to door survey was carried out in Central Winnipeg jointly by the Sanatorium Board of Manitoba and the Health Department. The area was selected on the basis of previously noted higher incidence of tuberculosis and was bounded by the Red River to the east and the C.P.R. tracks to the north, Sherbrook Street to the west, Notre Dame and Pioneer Avenue to the south.

A tremendous amount of effort was invested in the campaign and although the number of cases discovered was small (one case and two more among contacts of this case) the experience was worthwhile; this was a local example supporting what has just been said on the value of such tuberculosis discovery methods. Details on this survey will appear in the Health Department's Annual Report (Nursing Branch) and in the report by the Sanatorium Board of Manitoba.

In the fall of 1965, a partial follow-up was carried out on a number of children and adults, who were tuberculin tested in some city schools during the survey and found to be highly reactive. Tracing and visiting those people took the time of several nurses for almost two weeks; fortunately no active cases of tuberculosis were found.

portant new spreaders of tuberquiests in the community. In spite of all this our Department's greatest difficulty in the field of tuberquiests control ites in convincing some of these pattents that an adequate and regular follow-up is neressary year after year even though they may be feeling well and all previous clack-ups have been consistently negative. Our public health nurses on these occasions have to make repeated visite, and we may not have any better results with a visit from a health inspector or Doctor or a letter by registered mail.

How New Active Cases and Reactivations Mera Discovered

Hospital, chest clinics and private doctors are the main arteries

It has become increasingly apparent in the last few years, that large community surveys simed at obtaining an x-ray of everyone in a certain area or neighborhood are relatively less fruitful in results and definitely more expensive than other methods. During such surveys it is difficult to bring out those wary people that are most likely to have the disease e.g. elderly individuiting alone, and in spire of all efforts to this effect, those that eventually participate in this services.

In the spring of 1965, a large door to door survey was carried out in Central Winnipes jointly by the Sonatorium Board of Manitoba and the Health Department. The area was selected on the basis of previously noted higher incidence of toberculosis and was bounded by the Red River to the east and the G.P.R. tracks to the north, Sherbrook Street to the west, Notre Dame and Pioneer Avenue to the south.

A tremendous amount of effort was invested in the campaign and although the number of cases discovered was small (one case and two more among contacts of this case) the experience was worthwhile; this was a local example supporting what has just been said on the value of such subsecutoris discovery methods. Details on this survey will appear in the Health Department's Annual Report (Mursing Branch) and in the report by the Sanatorium Soard of Manitchs.

In the fell of 1965, a partial fellow-up was carried out on a number of children and adults, who ware tuberculin tested in same city schools during the survey and found to be highly reactive. Tracing and visiting those people took the time of several nurses for almost two weeks; fortunately no active cases of tuberculosis were found.

## Classification of New and Reactivated Cases for 1965

		New Cases	Reactivations
PULMONARY	Primary	10	-
	Minimal	20	2
	Moderately Advanced	8	2
	Far Advanced	9	1
	Unclassified	- 29,030	3
	Total	47	5

Note that not all of the pulmonary cases are "minimal" at the time of discovery.

		New Cases	Reactivations
EXTRA PULMON	IARY		
	Pleurisy	3	74 - 3
	Glandular	8	1
	Renal & Genital	3	tch Departmen 1 - 952
	Bone	-	1
	Meningeal	Mather of arrays	done by the -
	Miliary	3	54. There were two
	Peritonitis	number of somissio	on, indication a
	Other	CREATE ON FOR U	its disease, 11 cares
	Total	17	4
	TOTAL	64	9

Pulmonary tuberculosis in recent years diminished to a greater extent than the extra pulmonary types, and the total number of these latter cases tends to approach that of the pulmonary disease, which at one time was largely predominating, being the main contagious form of tuberculosis disease.

## Tuberculin Tests in Winnipeg

The total number of tests done during the 1965 surveys was 20,422 as compared with with 25,594 in 1964. No active cases were found.

	Tests	Tests Read	Positive	Negative
Schools	12,423	11,605 93.4	986 8.5	10,619 91.5
Colleges	1,705	not available	not available	1,561 91.5
Industrial	6,294	5,827 92.6	908 15.6	4,919 84.4
TOTAL %	20,422	17,432 85.3	1,894 10.9	17,099 98.1

8.5% of tuberculin tests were positive in the schools among students examined. 15.6% were positive among industrial workers.

Positive reactors were subsequently submitted to an x-ray examination.

## Classification of New and Reactivated Cases for 1965

Note that not all of the pulmonary cases are "minimal" at the time of discovery

Pulmonary tuberculosis in recent years diminished to a greater extent than the extra pulmonary types, and the total number of these latter cases tends to approach that of the pulmonary disease, which at one time was tarded to approach that of the pulmonary disease, largely oredowinating, being the main contagious form of tuberculosis disease,

# Toberculin Tests in Winnipsk

The total number of tests done during the 1965 were found.

Nega		
103		
4		
7.1		

8.5% of tuberculin tests were positive in the schools among students examined.

## X-ray Surveys in Winnipeg

	Number	New	Active Cases
Industrial	7,531		e dowine
Schools and Colleges	1,117		-
National Employment Services	4,145		1
Central Tuberculosis Clinic, Survey Unit	2,644		3
Central Winnipeg Survey	13,983		1
	29,420		5
	<u>1</u>	964	1965
Admissions to Sanatoria		74	53
Re-admissions to Sanatoria		1	7
Discharges from Sanatoria		74	55

Average number of cases under supervision by the City Health Department - 952

Note again that the total number of x-rays done by the Sanatorium Board has increased to 29,420 from 21,894 in 1964. There were two more discharges from Sanatoria than the number of admissions, indicating a further shortening of the period of hospitalization for this disease, all cases remaining in hospital for less than one year.

#### SUMMARY

During 1965, we had five deaths from tuberculosis in the City of Winnipeg, sixty-four new active cases and eight reactivations.

Our most important contribution in the tuberculosis control programme has been the investigation of the new cases and ensuring an adequate follow-up of approximately 1,000 patients listed in our active files as having had the disease sometime in the past.

Our greatest difficulty remains our inability to convince some of the above people that a regular follow-up is necessary; whatever methods of persuasion are to be used, we are not forseeing any quick solution to this problem and long range public education appears to be the only hope. Poor socio-economic conditions influence adversely the prevalence of this illness and it is in that same population that follow-up difficulties also arise.

In the spring of 1965, a large survey of tuberculosis was done in Central Winnipeg and a total of three new cases of tuberculosis was the result. The whole of our nursing staff participated and it was a useful experience for us. A screening test for diabetes was combined with that operation as a research project carried out by the Department of Endocrinology of the Medical School. Our contribution to this campaign covered, of course, only the public health aspects of the operation.

Our department extends its thanks and appreciation to the Sanatorium Board of Manitoba, without the work and help of which not one aspect of our public health tuberculosis prevention programme would be possible. The clinical and public health measures can only be effective when operating in combination, and the co-operation between the departments concerned was excellent

## Erray Surveys to Wentfeen

Admissions to Sanstoria Re-admissions to Sanstoria Discharges from Sanstoria

1904

74

\* Sanatorie 7/

Average number of cases under supervision by the City Sealth Department - 952

Note again that the total number of x-rays done by the Sanstorium Board has increased to 29.470 from 21.892 in 1962. There were two more discharges from Isastoria than the number of admissions, indicating a further shortening of the period of hospitalization for this disease, all case remaining in hospital for less than one year.

## SUMMARY

During 1965, we had five deaths from tuberculosts in the City o Winnipeg, sixty-four new active cames and sight respirations.

Our most important contribution in the tuberculosis control programme has been the investigation of the new cases and entering an adequate follow-up of approximately 1,000 settents itsied in our active files as having had the disease sometime in the past.

Our greatest difficulty temains our inshilty to convince some of the above people that a regular fullow-up is necessary; wherever methods of paramentan are to be used, we are not for seeing any quick solution to this problem and long range public advertion appears to be the only hope. Foor socio-economic conditions influence adversely the providence of this illness and it is in that wame population that lollow-up difficulties also arise.

In the spring of 1965. a large survey of tuberculous was the result. The whole of our nursing staff particulated and it was a useful experience for us. A screening test for disbetes was combined with that operation as a research project carried out by the Department of Indocripology of the Medical School. Our contribution to the caspaign covered, of course, only the public health aspects of the oversion.

Sanatorium hourd of Manitoba, without the work and help of which not not appearant public health tubarculosis prevention programme would be populate. The

in every respect. We also wish to thank all those who assisted us in our work, including our public health nurses and health inspector, Mr. G. McCulloch, who spared no efforts in helping us deal with our most difficult cases during the year.

In all fields of education as in dental health the most important step is to (a) create an interest. (b) notivate people to action, and (c) attempt to maintain improvements on a sustaining hasts Our programme places on jor emphasis on the primary school children up to the Grade III level, and their parents. This is arcceptished throught annual classroom dental inspections, parent notifications, and tall

Co-operation by the public health curses, the personnel of the City of Mindiper School Division No. 1, and the dental profession has indeed enhanced and produced a well belanced program.

are made available to all normes, principals, teachers, parants, and pupils to order to create an interest with a resultant positive action towards improving the decrei health of clisic community;

In addition, a supplementary dental health programms was instituted at the legisling of the 1900-86 School term. The material was generously supplied by use of the large conserved companies who are settly in the dental field. A new series of posters, passiblets, and tear ing outlines were distributed to all classrooms. Every grade one obtid received a reloging book sixed at dental health advection, and each grade three pupils dental instruction but I toothpasts and toothbrook). This programme was very well received and is espected to be continued during the 1960-67 school term.

rations sent to the parent on their child's dental health and a request for information on the family's artengament for providing dental services.

Supplementary to the advisory services provided through the treatment climit, the Uncountries of the Winniper Ceneral Rospital Welfare Dental Climit, downt Carmel Climit, and the Winniper School Board.

the annual in-service training programme for staff ambata we held on the first school day in September. The agenda included conferences on policy, film reports, sessions on rere and maintenance of dental equipment, organization, administration, and techniques. Dr. C.M. NeCornick.
Offector of Dental Services Province of Manitobs delivered a very informative last tree on the dental services carried out by the provincial deportment

including our public bealth nurses and health unsproud . Mr. G. McCulloch, whis apared do efforts in halpfur us deal with our cost difficult cases doring the year.

#### CHILD DENTAL SERVICES

The City of Winnipeg Child Dental Services Programme actively engages in the following health measures:

- (1) Dental Health Education
- (2) Studies of the Local Dental Health Problems
- (3) Utilization of Public Health Measures
- (4) Dental Treatment

#### 1. Dental Health Education:

In all fields of education as in dental health the most important step is to (a) create an interest, (b) motivate people to action, and (c) attempt to maintain improvements on a sustaining basis. Our programme places major emphasis on the primary school children up to the Grade III level, and their parents. This is accomplished through our annual classroom dental inspections, parent notifications, and talks by dentists with demonstrations in the classrooms.

Co-operation by the public health nurses, the personnel of the City of Winnipeg School Division No. 1, and the dental profession has indeed enhanced and produced a well balanced program.

Free Dental Health Education material and teaching aids are made available to all nurses, principals, teachers, parents, and pupils in order to create an interest with a resultant positive action towards improving the dental health of their community.

In addition, a supplementary dental health programme was instituted at the beginning of the 1965-66 school term. The material was generously supplied by one of the large commercial companies who are active in the dental field. A new series of posters, pamphlets, and teaching outlines were distributed to all classrooms. Every grade one child received a coloring book aimed at dental health education, and each grade three pupil a dental instruction kit (toothpaste and toothbrush). This programme was very well received and is expected to be continued during the 1966-67 school term.

Dental inspections are another positive approach in an education programme. Interest and action can be obtained through notifications sent to the parent on their child's dental health and a request for information on the family's arrangement for providing dental services.

Supplementary to the advisory services provided through the treatment clinics, the Director acted as a consultant to the Winnipeg General Hospital Welfare Dental Clinic, Mount Carmel Clinic, and the Winnipeg School Board.

The annual in-service training programme for staff members was held on the first school day in September. The agenda included conferences on policy, film reports, sessions on care and maintenance of dental equipment, organization, administration, and techniques. Dr. C.H. McCormick, Director of Dental Services Province of Manitoba delivered a very informative lecture on the dental services carried out by the provincial department of health.

## CHILD DESTAL SERVICES

The Chty of Minnipog Child Dental Services Programme ac-

- (1) Dental Health Education
- (2) Studies of the Local Dental Health Problems
  - (3) Etiltration of Public Health Measures
    - (6) Deates Treatment

#### Dental Health Education:

In all fields of education as in depth the most mortant step is to (s) create an interest, (b) motivate people to artion, and (c) attempt to maintain improvements on a sustaining basis. Our programma places major cupingle on the primary school children up to the Grade III lovel, and their parents. This is accomplished through our annual classroom dental inspections, parent notifications, and talks by dentists with demonstrations in the classrooms.

Go-operation by the public health nurses, the personnel of the City of Montages School Division No. 1, and the dental profession has indeed enhanced and produced a well balanced program.

Free Dental Health Education material and teaching aids are made available to all nurses, principals, teachers, parents, and pupils in order to create an interest with a resultant positive action towards improving the dental health of their community.

In addition, a supplementary dental health programmer was instituted at the teginning of the 1955-66 school term. The material was generously supplied by one of the large commercial companies who are series in the dental field. A new series of posters, pamphlers, and teaching optilizes were distributed to all classrooms. Every grade one child received a coloring book sized at dental health advention, and each grade three pupil a dental instruction bit ( toothpaste and toothbrush). This programme was were well received and is expected to be continued during the 1966-65 whose term.

duration programme. Interest and action can be obtained through notifications sent to the parent on that child's dental health and a request for refermation on the lamily's arrangement for providing dental services.

Supplementary to the advisory services provided through the tractment eligica, the Firector seted as a consultant to the Winnipes Consist Hospital Welfare Contai Clinic, Model Carmel Clinic, and the Winnipes School Board.

The snavel in-service training programs for staff weather was not the first school day in September. The agenda included conferences on solicy, filly reports, sessions on-cars and maintenance of dental equipment, organization, administration, and terbuiques. Dr. C.H. NcCormics, Streeter of Dental Services Province of Manitoba delivered a very informative lecture on the dental services carried out by the provincial department.

#### 2. Studies of the Local Dental Health Problems

Information collected through annual classroom inspections by the dental branch indicates a definite trend has developed toward an improvement in the oral health of the child population in Winnipeg.

Provision of comprehensive dental treatment for a select group (Social Welfare and Indigent children) by the dental branch seems to be effective in encouraging utilization of this service. Regular maintenance care through recall examinations and treatment planning spreads dental manpower hours over a larger group of children. Failure rates are kept to a minimum. The table below indicates that welfare recipients are seeking and co-operating in providing dental treatment for their children.

Welfar	e Children on Active	Files
1959		. 345
1960		659
1961		. 852
1962		. 877
1963		.1328
1964		.1576
1965		.1925

Dental supervision is available for pre-school children.

# 3. Utilization of Public Health Measures

# A. Classroom Dental Inspection Analysis

Table I is a compilation of data collected during the school terms 1959-60 to 1964-65. Comparing the terms 1959-60 to 1964-65 favourable progress can be observed in the decreased percentage of children with caries, Kindergarten 77% to 57%; Grade I 84% to 63%; Grade II 88% to 66%. On analysis of the caries free columns for the 1964-65 term (Kindergarten 43%; Grade I 36%; Grade II 34%; Grade III 34%) about 37% of the children inspected were in a preferred state of being caries free, as compared to 17% in the school term 1959-60. This increase must of necessity be mostly attributable to the benefits of fluoridation which was instituted in Winnipeg in the year 1957. It is interesting to note the progress in the percentage of children in the caries immune and dentistry completed columns.

The approval rate of about 20% (Grades I, II, III) is significant in projecting the requirements if this service is to be extended into the higher grades.

# B. D.M.F.T. (Decayed, Missing, Filled Teeth-Permanent) "Specials"

Table II is a compilation of data on a sample of children born and raised in the Metro area of Winnipeg. Information was collected

Provision of comprehensive dental treatment for a select group ( Social Welfare and Indigent children ) by the dental branch seems to be affective in ancouraging utilitation of this service. Regular maintenance care through recall examinations and treatment planning spreads dental manpower bours over a larger group of children. Failure rates are kapt to a minimum. The table below indicates that welfare recipients ore seeking and cu-operating in providing dental treatment for their oblidien.

Dental supervision is available for pre-school children

## Utildeacton of Public-Health Measures

# A. Classroom Dental Inspection Analysis

terms 1559-60 to 1956-65. Comparing the terms 1959-60 to 1956-65 favourable progress can be observed in the decreased parcentage of children with cartes, Kindergarten 77% to 37%, Crade I 56% to 83%, Grade II 86% to 65%.

On analysis of the cartes free columns for the 1956-65 term ( Kindergarten 43%; Grade I 36%; Grade II 36%; Grade III 36%; Grade III 36%; Orace IIII 36%; Orace III 36%; Orace III

The approval rate of about 20% (Grades I, II, III) is significant in projecting the requirements if this service is to be exceeded into the higher grades.

# s. p.M.F.T. (Decayed, Missing, Ellied Tooth-Fermanams) "Specials

Table II is a compilation of date on a sample of children born and retack in the Metro ares of Winnipeg. Information was collected

during regular school inspection visits, subjects selected on the basis of every tenth child according to the alphabetical listing of children in the school index card register. The age 7 group of children for the year 1965 show a reduction in the D.M.F.T. rate of 70%. The average D.M.F.T. decrease in all groups (7, 9, 11, and 13) from 1958 to 1965 is about 54%, a 9% increase from slightly over 43% in 1964. Fluoridation, education, and readily available dental care may be cited as the chief factors for this marked improvement.

Table III is a breakdown of data from 1958-65 compiled on the samples of the seven year old children born and raised in Metropolitan Winnipeg. During the past three years the average has been more than a 62% reduction in the incidence of affected teeth from the 1958 figure.

#### 4. Dental Treatment

(A) Dental Clinics

Dental treatment is provided at the following school clinics;-

- (1) 136 Ellen Street 2 chairs ( Emergency Clinic )
- (2) William Whyte School 2 chairs
- (3) King Edward School #2 2 chairs
- (4) John M. King School 2 chairs

Dental clinics are located in strategic areas of the school system in order to conveniently provide for the bulk of eligible patients. Emergency treatment for all school children (no economic or age barrier) is provided at our Ellen Street Clinic at any time during the school hours.

Comprehensive dental treatment ( some minor orthodontia ) is arranged for children whose families are on City of Winnipeg Welfare and resident children in Grade III and under ( including pre-school children) whose families require economic assistance. Application for this service is subject to the approval of the public health nurse at the school or in the area of residency. A new dental unit and chair were installed during the year in the John M. King Clinic with funds made available through a National Health Grant.

#### B. Treatment

In 1965, 6,462 children were treated during the course of 18,544 patient visits to the clinics. Patients completed and provided with maintenance dental care to the extent of facilities available totalled 4,482 or 69%. 14,355 individual teeth were attended and of these 3,383 teeth were removed and 10,972 teeth were restored to healthy functioning units. Three quarters of the patients accepted on an emergency treatment basis were 8 years of age and over and would account for a majority of tooth extractions. Preventive and conservative dental procedures are emphasized in the management of child patients.

during regular action temperation white, subjects relacied on the bests of every conth child according to the alphabetical listing of children in the action of the listing of children for the year 1965 show a reduction in the D.M.F.T. take of 70%. The average D.M.F.T. take of 70%. The average D.M.F.T. decrease in all groups ( ) 9, 11, and 17 ) from 1056 to 1965 is about 54%, a 9% increase from allegation and readily available denial care may be rised as the chief factors for this marked improvement.

Table III is a bresidous of the saven year old entidres born and retised in Metropolition Winnipog. Doring the past three wars the average was come nore
than a 62% reduction in the incidence of artested teeth from the 1958
figure.

## A. Dental Trans-ent

(8) Pental Clinics

Dental Prestment to provided at the Collowing at memory

- (wointle

- (1) Ib Elles Street 2 chairs ( Bourseney Citate )
  - (2) William Knytte School 2 chatca
  - (1) King Sduard School 62 2 Sharks
    - th) John M. King School 2 chairs

Pontal niveres to conveniently provide for the butk of eligible puttents, Epotember to conveniently provide for the butk of eligible of puttents, Epotember transformed for all echool children ( no economic or age barrier) is provided at our files Street chinds at any time during the school bours.

Comprehensive dental treatment ( some ulcor orthodontia)

is eristaged for children whose femilies are on city of wheilper Heifare
and regident children to brade lift and ander ( sociuding preschool children) whose inpulies require scondare assistance. Application for this
setying is subject to the application of the public health nurse at the
school of is the area of restance. A newspenial unit and what were
installed during the year to the load M. King Clinic with funds made
available through a nersonal health from:

# B. Trentment

#### C. Recall Systems

Further dental treatment coverage is extended to a large group of children from co-operative and interested families through a periodic recall system. Regular maintenance care has resulted in an increase in the number of children receiving benefits over a longer period of time. There were 6,271 patients recalled, and of these 3,195 or 50% were returned to optimum dental health on their first appointment.

Failed appointments are of major concern and precautions are taken to eliminate many of the causative factors. In 1965 out of 20,924 assigned appointments, 1,239 or 5.92% had failed (5.87% in 1964). Two hundred and five (205) of these failed appointments were new patients after having requested assistance and been approved by the public health nurse. The advantage of having clinics located in select schools permits replacement from within the school to fill the allotted time, thus reducing lost dental manpower hours to a minimum.

One thousand, one hundred and forty-one patients cancelled (5.45%) and arranged another suitable time. Courtesy of advising the clinics in advance of inability to keep an appointment suggests that the treatment service is appreciated by this clientele.

Table IV is a summary of the dental treatment groups by ages and Table V is an analysis of dental treatment services provided by the Health Department to school children for the year 1965.

## Handicapped Children

Provision of dental treatment for mentally retarded children attending a special school in the City was continued throughout 1965. Arrangements were made again to transport the eligibile students to one of the regular dental treatment centres. In the majority of cases a mentally retarded child can be treated using normal dental procedures and techniques. The chief problem is providing ways and means for families who have the burden of raising a handicapped child to obtain dental service for the child, followed by a programme to motivate the parents to take action in improving the child's dental health.

#### Adult Dental Services

The Winnipeg General Hospital Welfare Dental Clinic continued its operation throughout the year under the guidance of the Dental Branch. The need for this type of clinic may be seen in the waiting list of patients accumulated during the year. The clinic is located in the Out-Patients Department and is in operation only in the afternoon. The programme which is available for adult welfare and medico-dental indigents in Manitoba includes preventive, interceptive, and restorative dentistry to interested and co-operative patients. The clinic is financed by the Manitoba Hospital Commission. Resident patients of the City of Winnipeg are provided with appliances (dentures, partials, etc.) by the Health Department where indicated.

#### Staff

The Dental Branch includes a director, plus a professional establishment of six and one half full time dentists. Three dentists

Erreber dental treatment coverage is extended to a large group of children from co-operative and interested families through a periodic receil system. Regular enterconnect rate has resulted in an increase in the number of children receiving hemsilts over a longer period of time. There were 6,271 patients received and of these 7,195 or 502 were returned to optimen dental health on their first specialment

Failed appointments are of major concern and pre-autions are taken to alighed any of the causative factors. In 1905 out of 20,926 assigned appointments, 1,239 or 3.928 had failed (5.872 in 1904). Two bundred and five (705) of these failed appointments were new partients after having requested essistance and been approved by the public health nurse. The advantage of having clinical located in select achools permits replacement from within the school to fill the allocted time, thus reducting lost dental marpower hours to a minimum.

One throwend, one hundred and fortwoos partents cancelled ( 5.43% ) and arranged enother suitable time. Courtesy of advising the clinical in advance of inputility to keep an appointment suggests that the freelment survice is appreciated by this clientele.

Toble IV is a somery of the denial treatment groups by ages and Table V is an analysis of denial treatment services provided by the Health Department to school children for the year 1985.

# Handlyupped Children

Provided of description of descriptions for messaliv recarded shildren arteading a special action to the City was continued throughout 1965.

Are argular descriptions and a spain to transport the mightle streams a mentally the regular description of cares a mentally retarded child can be resulted using normal descript procedures and techniques, for entire problem is providing ways and messal for families who have the burden of raising a harding to be child to obtain description to improving the shild by a programme to motivate the parents to take script to improving the shild's decket beatth.

# Adult Bostel Services

Operation throughout the year under the guidance of the Dental Branch. The need for this type of ejimic may be seen in the varting list of partents are unulated during the year. The clinic is located in the Operation of the Continue of the programma voich is available for adult welfare and medico-deptal indicents in manifold includes preventive, interceptive, and restorative dantiery to interested and co-aperative pattents of the fire of Minimps are provided with application. Resident pattents of the fire of Minimps are provided with applicance (designer, partials, etc., ) by the Health Department where indicated and

Staff

( including the Director ) were retained on full time staff, and fifteen (15) dentists were employed on a sessional fee part-time basis. The auxiliary staff includes nine dental assistants and one clerk. The number of patients now being seen by our clinics would definietely necessitate the hiring of a dental hygienist, thus releasing the dentist for work more suitable to his capabilities. The position has been created but as yet the funds are not readily available.

( including the Director ) were retained on tuil time stelf, and fifteen ( 15 ) dentists were employed on a sessional lee part-time basis. The number auxiliary staff includes nine dental assistants and one cierk. The number of patients now being seen by our clinics would definitetely necessitate the hiring of a dental bygienist; thus releasing the dentist for work more suitable to his capabilities. The position has been created but as yet the funds are not readily available.

Class Room Dental Inspection information compiled by the City of Winnipeg Health Department on the general child population attending Kindergarten, Grade I, II, and III in the Winnipeg School Division No. 1. Permanent and Deciduous Dentition.

		Total .	Chi		Per	Percentage o	of Children	ua			SO WE	-
	School Term	Inspect.	Caries	Dentistry		Extrac-		Attend	Applied	Request	Approv-	Nil
	10		Imm. Free	Completed	Caries	tions	Filled	Dentist	Dentistry	Dentistry	pa	Int.
	1959-1960	-	9	6	17	15	27	59	37	13	10	12
	1960-1961	-		16	99	13	28	47	36	12	11	11
	1961-1962	181	26 39	13	19	10	28	47	34	14	12	12
	1962-1963			14	55	80	24	38	30	14	11	12
n1.	1963-1964	3,492	30 44	14	56	6	26	45	31	14	12	17
	1964-1965	3,581	28 43	15	57	11	28	84	33	14	12	18
	1959-1960	4,381		10	84	28	07	72	57	25	21	00
	1960-1961	4,686	9 25	16	75	27	07	79	55	21	20	8
9	1961-1962	4,601		19	69	23	43	79	52	23	20	6
PE	1962-1963	4,555	9	21	63	23	07	63	51	21	19	6
	1963-1964	609,4		20	62	21	33	09	47	21	19	16
,	1964-1965	4,668	00	18	63	22	39	63	65	22	20	14
	1959-1960	0	3 12	6	88	43	67		70	-		
	1960-1	0,	6 25	19	7.5	39	53		70		400	
ab de	_	0		21	72	37	55		72	,	To the	
EI	1962-1963	3,958		27	63	36	55		70		- 10 0	
9	1963-1964	1,	1	25	79	33	54	92	58	22	20	13
1	1964-1965	3,955	11 34	23	99	33	54	74	67	24	17	17
II	1964-1965	3,635	8 34	26	99	39	62	80	74	22	19	17
-	-	The same of the sa	THE R. P. LEWIS CO., LANSING, SQUARE, OR OTHER	the same party and the real party and the same of the last	-	-	-	-	The second name of the least n	The same of the sa	-	

Definition of Terms: -

Caries Immune - (natural or acquired) - No visible evidence of caries in the deciduous or permanent

teeth, x-rays not used.

Caries Free - Includes caries immune plus children whose dentistry has been completed by a dentist. Dentistry Completed - Children who attended a dentist and were in optimum dental health at time of

dental inspection.

Caries, premature extraction, filled - % of children with these conditions.

questionnaire regardless of evidence. Does not include caries immune - some Attend Dentist - As indicated by presence of extraction, or filling or reported by parent on

- Applied Dentistry - As indicated by the presence of a filling or premature extraction or both. of these children may have regular dental examinations.

- Nil Interest - Questionnaires not returned by parent.

LapidaT.

caped by the blacence of a printed on presentation

Table II

School Dental Examinations of Children born in Metropolitan Winnipeg showing age, number examined and the average number of decayed, missing, and filled teeth per child.

	Age	7	Age	9	Age	11	Age	13
Year	Number Exam.	D.M.F.T. per child	Number Exam.	D.M.F.T. per child	Number Exam.	D.M.F.T. per child	Number Exam.	D.M.F.T. per child
1958	106	2.1	80	3.8	99	5.2	81	8.3
1960	81	1.5	109	3.1	110	4.5	110	7.9
1961	221	1.4	192	2.7	174	4.3	44	6.0
1962	278	1.0	236	2.6	233	3.9	71	5.5
1963	243	.8	229	2.4	217	3.4	87	5.8
1964	238	1.0	276	2.3	214	3.4	57	4.5
1965	190	.6	180	1.7	153	2.9	50	4.5

1958, 1960	single examiner, selected schools (high, medium & low income)
1961	5 examiners, random sample
1962	6 examiners, random sample
1963	8 examiners, random sample
1964	10 examiners, random sample
1965	8 examiners, random sample

Table III

A sample of seven-year-old children born and raised in Metro Winnipeg showing premature lost, destroyed crowns, caries and restored permanent teeth. Average number of permanent teeth affected per child.

Year	Children Examined	Premature lost	Crowns Destroyed	Other caries	Restored	DMFT
1958	106	0.01	0.03	1.40	0.68	2.1
1960	81	0.00	0.00	0.86	0.65	1.5
1961	221	0.02	0.01	0.93	0.39	1.4
1962	278	0.00	0.02	0.67	0.34	1.0
1963	243	0.00	0.00	0.53	0.29	0.8
1964	238	0.00	0.00	0.63	0.33	1.0
1965	190	0.00	0.00	0.25	0.37	0.6

School Dental Examinations of Children born in Metropolitism Winnips showing age, number examined and the every number of decayed, missing, and filled teeth per divide.

1958, 1960 1961 1963 1964

single examiner, selected schools (high, medium & low income) & examiners, random sample

S examiners, random sample to examiners, random sample 6 examiners, random sample

#### III midel

A sumple of seven-year-old children born and raised in Matro Winnipes showing premature lost, destroyed excess, cartes and restored permanent teeth.

Average number of permanent teeth affected per child.

Table IV
Summary of Dental Treatment Groups
(Number of Children)
1965

					AGE					
No.	rays (alogle (time)	Preschool	5	6	7	8	9	10	Older	Total
Α.	Patients notified of Appointments	460	577	775	924	983	797	551	1,600	6,667
В.	Failed Initial Appointment	16	24	30	41	29	20	11	34	205
c.	Completed Patients	296	371	512	632	729	567	442	933	4,482
D.	Patients Recalled 6-8 months	223	352	552	822	1043	910	684	1,648	6,234
E.	Recalls - Completed lst visit	121	211	265	386	512	495	401	804	3,195
F.	Recalls Failed Appointments	13	21	25	40	59	35	25	81	299
G.	Emergency Patients	38	73	106	141	133	157	135	640	1,423

## Table IV - Definition of Terms

- A. Patients notified of appointments the number of patients applying and accepted for dental treatment.
- B. Failed initial appointment patients assigned to dental clinics for treatment following school inspections and approved by the school nurse.
- C. Patients completed children from Section A receiving comprehensive dental treatment as provided by the clinics.
- D. Patients recalled (6-8 months) following last appointment when completed, (1964-1965).
- E. Recalls completed on first appointment includes children whose maintenance care is attended to during the recall examination appointment.
- F. Patients failed recall appointment patients from D, who were contacted and failed to appear for scheduled appointment.
- G. Emergency Patients arrive at clinics for relief of pain and infection, no definite appointment scheduled.

Summer of Center Treatment Oronge (Shumber of Celifical)

## nest to columnia - VI wider

- A. Patterra norified of appointments the number of pattents applying and accepted for dental treatment.
- n. Pailed initial appointment pattents engined to dental chicke for treatment following school treatmentings and approved by the school nurse.
  - C. Pattante employed children from Section A receiving comprehensive destal treatment es provided by the clinica.
  - b. Pertunce mention (6-8 months) following feet appointment when com-
  - E. Recella-completed on items appointment includes children whose main-
- P. Patients failed recall appointment patients from D. who ware contacted
- nothing and intention of relief of pain and infertion,

## Table V

# Analysis of Child Dental Services provided by City of Winnipeg Health Department - 1965

X-rays (single films)	2,116
health centras, or in classes for expectant parants.	2,938
Exodontia - Deciduous Teeth	435
Anaesthetic (local)	9,287
Restorative - (Number Teeth Completed - Filled)	
- Deciduous	5,811 4,632
- Treatment Fillings	190 420
- Endodontics - Teeth completed	420
Crowns - Celluloid	22 70
possible so that the child will be capable of gatting the greatest !	
Space Maintainers	27
Prosthetic Appliances	12
Prophylaxis (Complete)	4,328
Topical Fluoride (Completed)	1,530
Fillings Polished	944
Parents Counselled	743
	9,779
Other treatments	
Refused (non co-operative)	50
Total Number assigned Dental Appointments	20,888
Cancelled Appointments	1,141
Failed Appointments	1,237
	04 8
Referred to Private Dentists	25
Recalls (6-8 months)	6,263
School Inspection Clinics	128
Classroom Dental Inspection (Approx. no. of children)	20,604

#### V SISST

# Analysis of Child Dencal Services on vides by City of Vienting Health Deportment - 995

Parante Consected

#### PUBLIC HEALTH NURSING SERVICES

The Public Health Nursing program provides health services to all age groups from the newborn to the senior citizen. The program covers such areas as maternal and child health; pre-school, school and adult health; non-communicable and communicable diseases including both tuberculosis and acute communicable diseases. These varied services may be directed towards an individual, a family, a group of people or the entire community and may be carried out in the homes, at school, at child health centres, or in classes for expectant parents.

The public health nurses who carry out this program, function as health educators and counsellors; demonstrating, supervising, and interpreting health practices and giving reassurance and support to individuals and families. The following paragraphs describe some of the ways in which the community benefited from these public health nursing services in 1965.

#### School Health Services

The health of school-age children is a vital concern to all, both now and in the future. The physical and emotional ills which so often start in childhood must be discovered and placed under treatment as soon as possible so that the child will be capable of getting the greatest benefit from his education.

To this end, an extensive health service program for school children is maintained in Winnipeg schools by the Health Department. It is a co-operative activity involving parents, educators, private physicians and treatment agencies.

The actual work in the schools is accomplished by eleven part-time physicians, seven full-time dentists and forty-nine public health nurses. The shortage of nursing personnel, the very core of the service, has been, for some time, the Health Department's biggest problem. To help with this problem during the past year, one full-time clerk and thirty volunteers have been assisting with routine clerical matters.

In the past three decades, revolutionary changes in morbidity and mortality in childhood have necessitated changes in school health programs in order to meet the health needs of children. The major group of illnesses occurring in children today are conditions that are pre-natal in origin, a considerable contrast to a generation ago when infectious diseases of various kinds prevailed. Because of advances in medical science, children with congenital malformations are now surviving to a much greater extent than formerly and therefore, this group of conditions is increasing as a major problem in childhood.

To make the school program more effective and responsive to present day problems, attention is focussed on problems accompanying growth and development, adolescence and handicapping conditions of childhood. As many of these problems originate in infancy, more attention is now being given to pre-school entrance examinations.

## FURLIC WEALTH NURSING SERVICES

The Public Health Mursing program provides health services to all age groups from the newborn to the senior citizen. The program covers such areas as maternal and child health; pre-school, school and adult health; non-communicable and communicable diseases including both tuberculosis and scute communicable diseases. These varied services may be directed towards an individual, a family, a group of people or the entire community and may be cerried out in the homes, at school, at child health centres, or in clauses for expectant parents.

The public health nurses who carry out this program, function as health educators and counsellors; demonstrating, supervising, and interpreting health practices and giving renesurance and support to individuals and families. The following paragraphs describe some of the vaye in which the community benefited from these public health nursing services in 1965.

#### School Health Services

The health of school-age children is a vital concern to all, both now and in the future. The physical and emotional ills which so often start in childhood must be discovered and placed under treatment as soon as possible so that the child will be capable of gatting the greatest benefit from his education.

To this end, an extensive health service program for school children is maintained in Winnipeg schools by the Health Department, it is a co-operative activity involving parents, educators, private physicians and treatment agencies.

The actual work in the schools is accomplished by eleven part-time physicians, seven full-time dentiats and forty-nice public health nurses. The shortday of nursing personnel, the very core of the scryice, has been, for some time, the Health Dapartment's biggest problem. To help with this problem during the past year, one full-time clerk and thirty volunteers have been sentating with routine clerical matters.

and morrality in childhood have necessitated changes is school health programs in order to meet the health needs of children. The major group of ill-nesses occurring in children today are conditions that are pre-oatal in origin, a considerable contrast to a generation ago when infectious discases of various kinds prevailed. Secure of savances in eadical aclence, children with congenital malformations are now surviving to a much greater extentions forwardy and therefore, this group of conditions is increasing as a major problem in childhood.

To make the achool program more effective and responsive to present day problems, attention is focusated on problems accompanying growth and development, adolustence and handleapping conditions of childhood. As many of these problems originate in infancy, more attention is now being given to pre-school entrance examinations.

In addition to encouraging parents to have these pre-school entrance examinations carried out privately, public health nurses arranged to have 148 pre-school entrance examinations done in child health centres in 1965. An additional 149 children of welfare families were given a comprehensive examination during July and August in a special clinic financed by a National Health Grant. The basis of this program is to present to the school a child already examined, already inoculated, and if a defect is found, already embarked on correction if it can be corrected. The details of the findings of this clinic will be found in another section of this report.

A child's ability to learn is closely related to the possession of normal vision. In Winnipeg schools, all pupils in elementary grades, as well as pupils in Grades 7 and 10 are given visual tests by teachers and public health nurses. In the past year, the vision of 46,364 pupils was tested. Eleven percent of these pupils were referred for further medical attention and approximately 65 percent required glasses or a change in their prescription.

For a number of years, the Winnipeg Health Department has carried out colour vision tests in the Technical Vocational School. The purpose of this test is to prevent boys from preparing for occupations for which a colour vision defect might render them unsuitable. In the past year, 169 boys were given an individual pseudo-isochromatic colour vision test by a public health nurse. Seven percent of these boys failed the test.

In 1965, the Health Department decided to change the routine testing of hearing in Grades 4 to Kindergarten and Grade 1. This change has both educational and health reasons. The educational reason is that this "sense" needs to be functioning at an optimum level if the pupil is to make full and comfortable use of his educational opportunities. The medical reason is that the most frequent hearing problems of childhood have their onset in the early years of life and are most susceptible to treatment at that time. Hearing problems tend to become worse and more difficult to correct as time goes on. They tend to linger on through childhood as permanent defects and are carried into adult life. Approximately 9,000 audiometric tests were given by a public health nurse during the year. Three hundred and sixteen were referred for further medical investigation.

The Winnipeg Health Department's Handicap Registry lists approximately 1,000 school children with various handicapping conditions such as heart disease, diabetes, convulsive disorders, neuromuscular and orthopaedic conditions and growth problems. Since these children suffer from disabilities which might affect their educational progress, they are kept under close medical surveillance by doctors and public health nurses. The majority of these children are able to participate in regular classroom activities. Some of the children are not able to take part in the physical training program and some require special classroom facilities in order to achieve a satisfactory scholastic standard.

Immunization statistics reflect the adequacy of pre-school child health supervision. Indications are that local school children have a fairly high degree of immunity as only 7 percent of children entering Winnipeg schools for the first time had no primary inoculations and 29 percent of these new admissions came from outside of Winnipeg.

entrance examinations carried out privately, subject nearly nurses arranged to have the standard out privately, subject nearly nurses arranged to have the privately subject nearly nurses arranged to have the private that the child health siven a comprehensive examination during this callered to writer families were to financed by a Mational Health Grant. The basis of this progress is to the private to the achieve and in another to the details of the riverse and in another sectors of this reports.

possession of normal vision in Winging schools, all pupils in elementary grades, as well as pupils in Grades I and 10 are given vision of
by teachers and public health nextes. In the rest year, the vision of
at. 364 pupils was tested to merse. In the rest year, the vision of
for inveher medical attention and approximately 55 percent required slass
or a change in their prescription.

carried out colour vision tests in the Minnipes Health Department has purpose of this test is to prevent have from proporting for cocupations for which a colour vision defect might render them casuitable. In the cocupations for year, lot boys were given an individual pseudo-isochromatic tolour vision test by a public health nurse. Neven parcent of them boys failed the test

testing of meating in Grades a to Minderparien and whole in this change that both educations and health reasons. The educational reason is that this "meason devel devel if the outlier is that to make tuil and confortable was of his ducational opportunities. The medical reason is that the meason is that the confortable was of his ducational opportunities. The medical reason is that the educations problems of childhood are most susceptible to have their onset in the early reason of life and are most susceptible to treatment at that the early reason on. They rand to become worse and core difficult to entreet as time town on. They rand to become worse and core hours are described and sixteen were given by a public health merse during the year 1,000 and only and sixteen were given by a public health merse during the year Three hundred and sixteen were reserved for further medical investigation.

approximately 1,000 school chlistes with various handicap Assistry lists such as heart disease, there exists the same that the conditions and growth state that the same that the conditions and growth state that these that the children aller and from disabilities which might affect that that aducational presents that are from the calout class medical sorventiance by decrease and public health more. The majority of these children are able to cartecipate in regular masses are ining program of the children are not able to take part of the physical actions require appropriate and color of the children are not able to take part of the physical schief of a satisfactory acholistic acondand.

description appared and temperature and the trace to the analysis of pre-school child health appared and temperature as only 3 percent of children oncertage whenther schools for the first time use no primary inoculations and 20 percent of these new admissions came from outside of Minstons.

In the past year, approximately 8,300 pupils in Grades 1, 4, and 8 were given a reinforcing dose of triad (diphtheria, tetanus and poliomyelitis) vaccine. In spite of the high level of immunity amongst Winnipeg school children, diphtheria is still present. In 1965, 4 cases were reported of which 1 was a school child.

Forty-five school children had infectious hepatitis last year. Fortunately these cases were mild and no known serious complications resulted.

The incidence of minor skin infections such as ringworm and impetigo has been fairly high. The infected pupils have received the close observation and attention of the public health nurses. Several children from a low-income area were treated with Erythrocin when it was discovered their impetigo lesions were not responding to treatment with neomycin ointment.

Since tuberculosis infection found in school children is an index of the prevalence of this disease in the community, arrangements are made each year by the Health Department to have high school students tuberculin tested. Last year, 11,646 tests were given to this age group; of these, 938 or 8 percent were positive. A follow-up x-ray of the positive cases did not reveal any active cases of tuberculosis.

In 1965, as part of a mass tuberculosis survey program of a section of Central Winnipeg, 2,688 children in 6 schools in this area were tuberculin tested. Two hundred and forty-nine had a positive reaction and were x-rayed. One case of minimal active tuberculosis was found and is being treated. Although the surveys do not reveal many active cases of tuberculosis, nevertheless, they are a means of picking up children who have been exposed to active tuberculosis within a recent period and therefore are an extremely important means of finding tuberculosis infection in the community.

Apart from the school tuberculin surveys, 9 cases of active tuberculosis occurred in school age children in 1965, and 9 cases of tuberculosis in pre-school children. Seven of the 9 school children are in the early elementary grades which indicates that there is a need for tuberculin testing in the pre-school years.

One of the chief purposes of the school health program is to screen out children with health problems that might impede educational progress and to follow up these health impairments until they are corrected. Success in this particular endeavour and in the entire school program depends mainly on the public health nurse who as a health teacher, counsellor, interpreter and co-ordinator, spends more than 51 percent of her time in this area of service. The nurse in the school not only deals with the individual pupil who is referred to her because of a problem, but she also counsels and supports each member of the school staff in the management of health problems within the school. She communicates these findings to parents and other health agency personnel in the community. More than 119,000 such conferences were held during the past year.

In the past year, approximately 5, 00 septim to trades 1, 0, and 8 mere viewen a relatoraling loss of tried (distinction telemon (and politonyelizis) yearing. In spite of the break level of immunity amongst Monday school vididien, dightenerie is small present. An 1005, 4 cases were reported of which I was a school child.

Porty-five acted children bad infections meratris last year. Fortunately these cases were mild and no known serious compileation resulted.

impetigo has been fairly bigh. The infected copies have received the close observation and attention of the public hearth nurses. Several children from a low-income area were created with arythrocia when it was discoved thair impetigo lesions were not responding to trantment with necessin sintent.

Since tuberculosis infertion found in school children is an index of the grevalence of this disease in the community, arrangements are made each year by the Health Department to have high school atodents, tuberculin tested, hast year, il, has rests were given to this are group; of these, 936 or 6 percent were positive. A inline-up x-ray of the positive cases of tuberculosis.

esection of deniral Minnipeg, J. 588 children in 6 achools in this area were tuberculin tested. Two hundred and forty-nine had a nositive reaction and were x-rayed. One case of minimal active toherbulosts was found and is being treated. Although the serveys do not reveal many active cases of tuberculosis, nevertheless, they are a mesos of picking up children wild have been exposed to sective tuberculosis within a racent period and thurst are as extraoely important means of finding tuberculosis indication to the community.

Apart from the school tubercuits surveys, 9 cases of sctave tubercuicsis occurred to school age children in 1965, and 9 cases of tuberculosis in pre-school children are to the early elementary grades which indicates that there is a need for tuberculin tenting in the pre-school years.

to serven out children with realth problems that alked impede educational progress of the serven out children with realth problems that alked impede educational progress and to follow up these health impairments until they are corrected, Success in this pastituder andsayout and in the solite school progression, interpreter and co-ordinator, spends more than it percent of her time individual pupil who is referred to her because at a problem, but she also counsels and supporte each member of the school again in the season of health problems within the school. She communicates these findings to persons and other than health problems within the school. She communicates these findings to persons of the such consumity. More than 119,000 such conferences were held during the past year.

#### Home Visiting Service

In the past year, public health nurses spent approximately 18 percent of their time visiting the homes of 16,738 Winnipeg citizens.

In the home visiting program, one nurse is responsible for meeting the health and welfare needs of all members of the family. A variety of services might be given in one home, such as guiding a young mother in the care of her newborn child, or assessing the progress of a member of the family who has recently been discharged from a mental institution to determine whether this person was having any side effects from his medication and whether the daily routine was meeting his rehabilitation needs. Some health problems are simple and easily solved, while others are complex and time consuming.

During the past ten years there has been a shift in patient caseloads which has affected public health nursing responsibilities considerably. This shift includes a significant increase in public health nursing in such areas as the care of patients with non-communicable diseases, in care of the aged and mentally ill at home, in accident prevention, in the home care of patients with tuberculosis, and in group teaching of patients and their families. Furthermore, the increasing knowledge of human behaviour, interpersonal relations, and broadening concepts of mental health, have enlarged the nurses' supportive role in working with family groups and improved the quality of service.

## Maternal Hygiene Service

Public health nurses made 1,267 home visits to teach prenatal hygiene in 1965. This is a slight decrease over the number of similar visits made in 1964. However, statistics indicate that there were approximately 300 fewer births during the year.

The number of expectant mothers registered at pre-natal day classes and at evening parents' classes was 458, an increase of 109 mothers over 1964. Since the majority of expectant mothers attending these classes are primiparas, it would appear that more than 25 percent of mothers of first children attend the Winnipeg classes.

In the past year a request for special classes for unmarried expectant mothers had to be declined due to limitations in public health nursing staff. Although these unmarried expectant mothers are welcome to attend our regular classes, we hope an increase in our nursing personnel next year will enable us to arrange special classes for unmarried mothers.

Over the years, statistics indicate that the lower income families are a segment of our population who include high-risk pre-natal patients. Because it is these mothers who receive inadequate pre-natal care, our public health nurses made a special effort in their home visiting to encourage them to obtain regular medical supervision and attend pre-natal classes. Printed material explaining the importance of early regular medical supervision is also given to these mothers.

Home Visiting Service

In the past year, public health nucses spent approximately is percent of their time visities the homes of 15,738 Winnipes citizens.

In the home visiting program, one nurse is responsible for meeting the health and welfare needs of all members of the family. A variety of services might be given is one home, such as guiding a young mother in the care of her newborn child, or assessing the progress of a member of the family who has recently been discharged from a meatal institution to determine whether this person was having any side effects from his medication and whether the daily routine was meeting his rehabilities needs. Some health problems are simple and easily solved, while others are complex and rime consuming.

During the past ten years there has been a shift in patient caseloads which has affected public health norging responsibilities. Considerably. This shift includes a significant increase in public health nutsing in such areas as the care of patients with non-communicable diseases, in care of the aged and mentally ill at home, in accident prevention, in the home care of patients with buberculosis, and in group reaching of patients and their lamilies. Furthermore, the increasing knowledge of human behaviour, interpersonal relations, and broadening concepts of mental basish, have enlarged the nurses' supportive role in working with family groups and improved the nurses' supportive role in working with family groups and improved the nurses' supportive role in working with family

## Material Bygiene Service

Public health nurses made 1, 167 home visits to seach prematel bygiene in 1965. This is a slight decrease over the number of similar visits made in 1966. However, statistics indicate that there were approximately 300 fewer hirths during the year.

The number of expectant mothers registered at pre-nated day classes and at eventng parents' classes was 458, an increase of 109 mothers over 1966. Since the majority of expectant mothers attending these classes are primiparas. It would appear that more than 25 percent of mothers of first children actend the Windspor classes.

In the past year a request for special classes for commerced expectant mothers had to be declined due to limitations in public scritic nursing staff. Although these uncarried expectant mothers are welcome to attend our regular classes, we hope an increase in our nursing personnel next year will enable us to attange special classes for unmarried mothers.

Over the years, statistics indicate that the lower income families are a segment of our population who include high-risk pre-natal patients. Because it is these mothers who receive inadequate pre-natal care, our mubits health nurses made a special effort in their home visiting to encourage them to obtain regular medical supervision and attend pre-natal riseses. Frinted material explaining the importance of early regular medical supervision is also given to these mothers.

In order to keep up to date in this field of medicine and to share information, the Manitoba Medical Obstetrical Committee planned a joint two-day meeting in April 1965, for obstetricians and public health nurses. A doctor and public health nurse from the Health Department participated in this program which included speakers from both Canada and the United States.

#### Child Health Conference Service

During the past year the Holy Trinity Child Health Conference was discontinued. This action became necessary because of the decline in the residential population in the area with the result that the attendance at this Centre was consistently low. In September, Chalmers Community Child Health Conference was transferred to more suitable accommodation in Grey Street United Church.

At present, the Health Department operates 9 Child Health Conferences. These Conferences offer well-child supervision to mothers of children who, because of finances or geographic reasons, are not able to attend a private doctor. Doctors, public health nurses and a nutritionist offer guidance and advice to mothers. Children are examined and immunized against diphtheria, tetanus, whooping cough, poliomyelitis and smallpox.

In the past year, 2,317 infants and 2,834 pre-school children were enrolled at these Centres. During the year, 11,752 inoculations were given and 522 tests to detect phenylketonuria were done. All tests were negative.

In order to give a better picture of the development of each child, doctors and public health nurses have been appraising the Child Health Conference record. It is hoped that a new record can be drafted by next year which will give a better picture of the health status and growth and development of each child.

# Child Caring Institutions

Four day nurseries, 16 nursery schools, 11 child caring institutions and approximately 293 children's boarding homes received regular public health nursing visits and were recommended for licenses by the Nursing Division in 1965.

Throughout the year, several interviews were held with citizens to interpret the regulations in the Welfare By-law governing day nurseries and nursery schools. The lack of training facilities in Manitoba to prepare personnel for nursery school work, continues to be the greatest difficulty the Nursing Division faces in maintaining desirable standards in these institutions. Now that the public schools are offering pre-kindergarten classes for children in the lower income areas, it is hoped that the Department of Education will soon consider establishing courses for prospective teachers of nursery schools.

In order to keep up to dete in this Iteld of medicine and to share information, the Manitoba Hedical Obstetrical Constitute planned a joint two-day meeting in April 1955, for obstetricians and public health nurses from the Health Department participated in this program which included apeakers from both Casada and the United States.

### Child Health Conference Service

Ouring the past year the Holy Irinity Child Health Conference was discontinued. This section become necessary because of the decilne in the result that the attendance at this Contre was consistently low. In Suprember, Chalmers Community Child Realth Conference was transferred to more suitable seconmodation in Grey Street United Church.

At present, the Health Department operates 9 Child Health Conferences. These Conferences offer well-child supervision to mothers of children who, because of finances or geographic tensors, are not able to extend a private doctor. Doctors, public health nurses and a nutritational offer geldence and advice to mothers. Colidren are examined and immonized against dipheherra, tetanus, whooping dough, pollomyalitis and smallsox.

In the past year, 2,817 intagts and 2,834 pre-school children were appoiled at those dentres. During the year, 11,752 inoculations were given and 522 tests to detect phenylketonuris were done. All tasts were negative.

In order to give a better picture of the development of each child, doctors and public health nurses have been appreciate the trill Health Conference record. It is hoped that a new record can be drafted by next year which will give a better picture of the health and avelopment of each child.

## Obild Carine Institutions

Pour day nurseries, to nursery echapis, it child caring institutions and approximately 200 children's hearding homes received regular public health nursing visits and were recommended for licenses by the Nursing Division in 1965.

Throughout the vent, several interviews were Held with day misseries and nursery sencein. The lack of training for the government the greatest to prepare personnel for nursery sencei work, continues to be the greatest difficulty the Nursing Styleton faces in addictioning desire and able standards to these Nursing Styleton faces in addictioning desire of the course pre-kindergards riangle of the course properties of addiction will soon condition of the courses for prospective teachers of nursery schools.

### Nutrition Service

The nutrition service was established by the Health Department to develop educational programs which would improve the health and nutritional status of Winnipeg citizens.

Nutrition education is an important aspect of the work of all branches of the Health Department, particularly public health nursing. A City Nutritionist is employed to act as a consultant on Nutrition to Health Department personnel and the general public.

In 1965, 383 consultation visits regarding diets and problems of home management were made by the City Nutritionist. These visits covered a variety of problems including:

- 1) Referrals from private doctors and hospital out-patient departments of patients requiring assistance with therapeutic diets.
- Investigation and assistance to ex-tuberculosis patients requesting supplementary food allowances.
  - 3) Visits to diabetics receiving insulin or anti-diabetic drugs from the City to assess and assist them with the management of their diets.
- 4) Referrals from public health nurses and public welfare workers of people needing assistance in home management, budgeting and meal planning.
- 5) Investigation of disabled citizens referred for the "Meals on Wheels" service.
- 6) Visiting persons with a positive blood sugar test following a mass survey to detect diabetes in order to make
  arrangements for them to receive further tests at the
  Winnipeg General Hospital.

In addition, the Nutritionist held 44 consultations with public health nurses and public welfare workers regarding families whom they were helping with food and budget problems.

During the year the diets of 289 pre-natals were assessed and advice given where improvement in the diet was indicated.

An investigation of the food allowance for infants on public welfare was made by the Nutritionist at the request of the Medical Health Officer.

A survey of the food intake of pupils in Grade 3 in four different economic areas of the City was carried out by the Nutritionist at the request of the Director of Dental Services. The findings of this survey are still being assessed.

Nucrition Service

The nucrition service was established by the Hesish

Department to develop educational programs which could improve the
health and notificional viatum of Winniuse citiesses of the Work

of all branches of the Health Department, particularly public health
nursing. A City Murritionist is employed to set at a conscitant on
Nutrition to Health Department personnel and the general public.

problems of hume management were made by the City Mutilibert. These vists covered a variation of problems toclocies:

- 1) Referrals from private doctors and hospital out-partent departments of pathents requiring sustainer with the shareporte diete.
- 2) Investigation and assistance to excluderial patients requesting supplementary food-allowances.
  - 3) Vistor to disbertes receiving taguite or sett-disberte drugs from the City to seems and assist them with the management of their elects.
- Referrals from public health muraus and public welfare workers of papels panding avaletance to home management, budgeting and west planelse.
- 5) Investigation of dispuled citizens referred for the "Meals on Marketa" savice.
  - by Visiting persons with a positive blood augor test following a mass curvey to detect disheres in order to ease accangements for them to receive further tests at the Winnipeg General Hospital,

In addition, the Nutritionist held in consultations with public health nurses and cubit weignes-workers regarding that the whom they were helping with food sed budger procless.

During the year the dieta of the pro-navals were assessed and salvice given where improvement in the oter was indicated.

An investigation of the food allowaton for latents on public weither was made by the Newtonnian an the request of the Hodicald Resident Officer.

A survey of the fued intake of purils in Crade Side fuer different economic areas of the fitty was carried out by the lightification at the request of the Director of Seeral Services. The Hadings of this survey are still being assessed.

Each of the 9 Child Health Conferences were visited on a regular basis once a month by the Nutritionist and discussions held with mothers on problems of infant feeding, general nutrition of the family, poor appetites, food fads, and the purchasing of food.

During the year the Nutritionist participated in the orientation program of new nursing personnel. She assisted in the revision of the nutrition section of the nursing manual, and conducted regular meetings one afternoon a month in each of the four district nursing offices. The purpose of these meetings was to assist in integrating nutrition education into the nursing program and to keep nurses up to date on nutrition information.

### Student Program and Special Projects

As part of their educational preparation, the Nursing Division in 1965, provided experience through observation for second year nursing students from the Children's, St. Boniface General, Victoria General and Winnipeg General Hospitals. Supervised field practice was also arranged for 16 students in public health nursing from the University of Manitoba. Eight fourth year medical students spent an afternoon visiting with public health nurses.

In the Spring, the Nursing Division assisted Dr. P.

Barsky with his project on "Well Child Conferences in Manitoba".

They also continued assisting Dr. D. Grewar with his follow-up survey on "Low Birthweight Children"

Division have participated in an appraisal of the nursing program, procedures and records. This study has resulted in a complete revision of the nursing manual, the setting up of priorities in home visiting and in certain schools, and the development of a new daily work report.

Once again, may I express my personal appreciation to every member of the Nursing Division staff who by their efforts and devotion to the best interest of public health, have helped to maintain the high standards of nursing service.

s regular bests once a month by the wart's tonier and discussions held with mothers on problems of totant feeding, general matrician of the feeding, general matrician of the feeding, goor appended, food tods, and the purchasing of tood.

Orientation program of new norsing personnel one cantained in the religious program of new norsing personnel one cantained in the revision of the nutrition of the museleg maneral, and conducted regular restings one afternoon a court to each of the liber of the fiber of the secting was to available to each of the secting was to available to each of the secting program and to keep nutrition education theoremical

### Student Program and Special Projects

Division in 1365, provided experience through observation for become year nursing year nursing students from one Contines a. St. Soniface General, Victoria General and Similary Contines Rospicals. Supervised Field precise was size arranged for to students in public health nursing from the University of Manitobs. Significantly year addict students apart an afternoon visiting view public health nurses.

In the Spring, the Sursing Division essiated Or. P. Bareky with his project on "Hell Child Conferences in Henttons".
They also continued marketing Dr. D. Grover with his follow-up mavey on "Low Stribweight Children"

For the participated in to appreciate of the marking progress, procedures and records. This study has resulted in a complete revision of the mursing assuel, the setting so of priorities is home visiting and in certain schools, and the development of a new daily work report.

Once again, may I express my personal appreciation to every eacher of the business and devotion to the best totories of piblic health, have helped to estatein the bigh etspelates of oursing service.

# REPORT OF HEALTH INSPECTION OF SCHOOL CHILDREN

		DIS	TRICTS		
	South	West	East	North	Total
Pupils examined in Health Service Ro	oom				
corn whatte to schools					
On Exclusion					
Pediculosis	13	69	113	127	322
Skin Conditions (e.g. Impetigo)	815	1,631	1,820		
Suspect Communicable Diseases	430	266	217	875	1,788
Miscellaneous	2,938	2,071	2,341	4,494	
Total	$\frac{2,938}{4,196}$	4,037	4,491	7,641	20,365
Treatments given	5,784	7,310	5,628	11,629	30,351
TOTAL	9,980	11,347	10,119	19,270	50,716
	and market		named and a		-
Classroom Inspections					
Acute Communicable	13	24	21	97	155
General	117	211	256		957
Total	130	235	277	470	1,112
Conference re pupil (with pupil,					
parent, teacher, etc.)	30,537	25,454	22,713	40,511	119,215
Health Education ( Group Discussion	s) 103	160	264	518	1,045
Accidents in Schools	360	475	292	290	1,417
SCHOOL AUD	IOMETRIC	TESTS			
Eye 91					0.016
Total Number of Children Tested				19	9,046
Children receiving i	first te	st		. 7,421	
Children receiving r	re-test.			. 1,625	
Digestive				9,046	
a transfer of the further modifies	al ovemi	nation			316
Children referred for further medical Teachers tested	ar exami	macron			
Other school personnel tested					
Other school personner concernition					
Rentalogical	ED HOD T	DECU ATE	CAMPS		
CHILDREN EXAMINE	ED FOR F	KESH AIR	CAPIFS		
Camp Morton 2	90 3	W.C.A.			153
odine iteration	Total Control	akeside	Camp		113
our racton many		Camp Fun			104
	15		-28 4		4.1
			MBER OF		2,142
- 100 Part	22		EXAMINED		
Camp Tikvah	25		EARTINED		

### REPORT OF REALTH INSESCTION OF SCHOOL CHILDREN

		The same of	

# SCHOOL MEDICAL EXAMINATIONS

		Dia	stricts		
Medical Statistics	South	West	East	North	Total
Doctors visits to schools	142	111	133	183	569
Number of Children examined by Doctor	1167	863	1014	1448	4492
Number of parents invited to medical exam.	821	500	794	1217	3332
Number of parents present at medical exam.	512	287	382	571	1752
Diphtheria and Tetanus Booster Inoculations	2131	2099	1421	2666	8317
Poliomyelitis Booster Inoculations	2150	2100	1422	2679	8351
Number of defects reported by school doctors	464	525	484	496	1969

# CLASSIFICATION OF DEFECTS REPORTED BY SCHOOL PHYSICIANS

			1	Etiolog	ica	Class	ific	ation	1
Systemic Classification	Congenital	Traumatic	Infections or Inflammatory	Allergic or Rheumatic	Neoplastic	Nutritional Metabolic Endocrine	Psychogenic	Idiopathic or Unknown	TOTAL
Eye	86	9	24	1	-	-	2	34	156
Ear, Nose & Throat	14	9	202	8	-	25	3	19	280
Dental	13	1	201	-	-	39	-	217	471
Digestive	2	1	22	-	-	9	36	7	77
Respiratory	anui-		28	10	-	-	-	-	38
Cardiac	33	0-0	13	2	-	-	2	87	137
Neurological	8	2	2	-	-	1	25	16	54
Musculo-Skeletal	56	53	14	2	-	10	5	20	160
Genito-Urinary	22	1	7	1	-	12	26	27	96
Skin	13	20	108	49	1	28	4	16	239
Miscellaneous	12	1	21	1	1	84	85	56	261
TOTAL	259	97	642	74	2	208	188	499	1969

### SCHOOL MEDICAL REALINATIONS

Total			
38			
200			
333			
175			
158			
835			
196			

### CLASSIFICATION OF DEFECTS REPORTED BY SCHOOL PHYSICIANS

								Eye
								Cardiac
56 2	85	84	1	1	21	1	12	Miscellaneous

Child Health Centre	Statistics		South	Dis	East	North	Total
Number of Child Health Cer	ntres		1	3	** 2	3	9
Number of Child Health Cen		s held	52	153	134	111	450
* Enrollment at Child Hea	Infants	new	253	558	314	419	1544
	Intancs	old	212	164	174	223	773
		Total	465	722	488	642	2317
	Pre-school	new	252	416	295	546	1509
		old Total	296 548	357 773	343 638	329 875	1325 2834
	School	new	68	146	104	188	506 222
		old	25	$\frac{61}{207}$	$\frac{65}{169}$	71 259	728
	95	Total	93	10	162	32	211
	Adult	new old	2	2	147	18	169
Chalmens (Gray St. Oct. 1/		Total	- 5	12	309	50	380
dn. ulaita		Total					30
*Re-visits	Infants		458	1531	478	627	3094
	Pre-school		440	1017	546	659	2662
	School School		30	72	87	111	300
	Adult		5	7	169	16	197
		Total	933	2627	1280	1413	6253
* TOTAL ATTENDANCE			2048	4341	2884	3239	12512
Discharges							
Discharges	Infants	new	2	24	1	2	29
		old	51	170	19	30	270 93
	Pre-school	new	6	31	160	55 548	1678
		old	222	739	169	21	70
	School	new	6 78	56	7	209	350
	11.16	old	-	7	_	7	14
	Adult	new old	5	5	-	8	18
Language		010	370	1071	201	880	2522
TOTAL DISCHARGES			11000	-		20	380
Socializing							
Transfers		In	18	109	54	33	214
		Out	23	68	25	36	152
TOTAL TRANSFERS		Total	41	177	79	69	366
Doctors Examinations & C	onsultations				500	534	2053
DOCCOTO DITALENTA	Infants		331	660	528 278	417	1768
	Pre-school		379	31	10	36	83
TOTAL MEDICAL EXAMINATION	School ONS & CONSULT	ATIONS	716	1385	816	987	3904
			1923	3907	2579	3343	11752
Number of Immunizations Number of Individuals In	munized		1367	2793	1864	2354	8378
	(* Enr	ollment -	old- al	rtendin	g for I	IISL CAM	E TIL TO
* TOTAL ATTENI	(* Re-	visits in	cludes	new & o	ld enro	llment f	or 1965

\*\* Trinity CHC closed end of Aug./1965.

#### CHILD HEALTH CENTRES

SECTION			
SECTION			
SECTION			
OTAL DISCHARGES			
OTAL DISCHARGES OCIOES HAMISTERS			
CARACTES CARACTES OF CARACTES CARACTERS CARACT			
OTAL DISCHARGES OCIOES HAMISTERS			
OTAL DISCHARGES OCIOES HAMISTERS			
CTAL DISCHARGES  CHAL TRANSPERS  OCIGES HAMISTONS &  OTAL MEDICAL EXAMINAT			

# ATTENDANCE AT CHILD HEALTH CENTRES

Name of Centre	Total Immunizations	Total Consultations & Exams.	Total Sessions
St. Lukes	1,923	620	52
St. Matthews	1,818	471	52
St. Judes	1,279	364	49
Sparling	810	550	52
St. Andrews	1,418	370	51
Holy Trinity (Closed End of	375	149	33
August) Chalmers (Grey St. Oct.1/65)	786	298	50
Mount Carmel	351	12	10
Robertson House	1,402	646	49
McGregor	1,590	339	_52
TOTAL	11,752	3,819	450

# CHILD HEALTH CENTRE FINDINGS & REFERRALS

Child Health Centre Findings	South	West	East	North	Total
Physical	501	531	392	340	1,764
Neuro-Motor	183	40	129	33	385
Language	227	51	112	41	431
Socializing	190	23	155	20	388
Feeding & Nutrition	402	259	522	204	1,387
Elimination	237	78	181	44	540
Sleeping	237	71	183	. 53	544
Family (Unsatisfactory Family Relations)	174	19	55	28	276
P.K.U. Tests	119	241	67	95	522
Pos.	1.12	240	344	200	994
Referrals to: C.H.C. Doctors	110 28	340 67	62	102	259
Hospital Clinics Private Doctors	29	29	21	45	124
Community Agency	7	3	2	5	17
Home Visits	32	66	10	2	110

## ATTENDANCE AT CRIED HEALTH CENTRES

## CHILD HEALTH CENTRE FINDINGS & REFERRALS

				Neuro-Motor
				Socializing
				Family (Unsatisfactory Family Relations)
2	10	66	35	Home Vigits

# PERSONAL SERVICES TO PATIENTS BY PUBLIC HEALTH NURSES (During Home Visits and Telephone Consultations)

TYPE OF VISITS Health Promotion, Mobidity & Unclass.	South	DIS'	TRICTS East	North	Total
Newborn	1,129	1,207	1,029	1,164	4,529
Under 1 Year	1,517	1,327	1,434	1,998	6,276
Pre-school	3,165	3,005	3,629	5,954	15,753
School School	3,034	2,579	3,521	6,200	15,334
Adult	3,349	3,255	4,138	5,854	16,596
Pre-natal	203	275	286	503	1,267
Post-natal	1,177	1,305	1,085	1,256	4,823
Tuberculosis	528	374	402	823	2,127
Acute Communicable	156	335	322	670	1,483
Non-Communicable	401	482	601	1,436	2,920
Mental Health	292	105	301	406	1,104
Special Activity	403	520	964	944	2,831
Not Found	1,474	1,503	1,541	1,626	6,144
Inspection for licensing of Welfare Institutions	36			27	112
TOTAL	16,864	16,301	19,273	28,861	81,299
*Total number of homes visited	3,407	3,918	3,617	5,796	16,738
Attendance at Pre-natal classes	1,224	764	399	443	2,830
New registrants to Pre-natal classes	167	100	60	65	392
Attendance at Evening Pre-natal Clas	ses 358	-	-	03.	358
Registrants at Evening Pre-natal Cla	sses 64	-	-	94 -	64
Number of people viewing films	1,634	849	392	550	3,425
NUTRIT	IONIST'S	REPORT			
Consultations with patient re diet o	r home m	anagement			383
Consultations with P.H.N. or Agencie					
Pre-natal diet assessments					289
Meetings with nurses or others * Beginning Sept. 1/65 these home vi					

# PENSONAL SERVICES TO PATHONS BY FUNDED HEALTH MURSES (Darting Home Visits and Taleshore Con-ultations)

		0.207
		4,52
		6,27
		15,75
		15,33
		16,59
		1,26
		4,82
		2,12
		88,1
		2,92
		1,10
		2,8
		6,20
		81,25
		16,73
		2,83
		35
		35
		3,4

# CHILDREN'S HOSPITAL - EYE CLINIC REPORT

Clinics held			215
Children Examined			
New	433		
	1,005		
Total		1,438	
Refractions			
Refractions completed			
Not needing glasses	172		
No change in prescription	353		
Glasses discontinued	7		
Glasses prescribed	706	1,238	
Refractions Not Completed			
Refractions not needed	38		
Returned for observation	162	200	
Total		1,438	
Number of Children with 1/3 or Number of Out-patient consultat Number of Children referred to	ions (Winnipeg	residents)	453
VICT	ORIAN ORDER OF	NURSES	
New Cases			2,370
	Nursing Care Visits	Health Instr. Visits	Total
		The second secon	111111111111111111111111111111111111111
Pre-natal	34	78	112
Post-natal	24	315	339
Newborn	273	786	1,059
Infant	700	303	1,003
Pre-school	1,108	174	1,282
School	581	50	631
Adult	57,742	tive to School Musich	57,742
Total	60,462	1,706	62,168
Patients not seen	physical and	equetes and peneral	553
			26
Night Calls included in above .			896

Number of Children referred		
Number of Children referred New Cases		
Number of Children referred New Cames		
Number of Children referred New Canes		
Number of Children referred New Cases		
Number of Out-parises consultanted Number of Children referred New Cones		
Number of Children referred New Canes		
Number of Out-parises consultanted Number of Children referred New Cones		
Number of Children referred New Conce.		
Number of Out-parises consultanted Number of Children referred New Cones		
Number of Out-parises consultation of Children referred New Cases Past-natel Research		
Number of Children referred New Conce.		
Number of Out-parises consultation of the consultation of Children referred Parises Remonth Research R		
Number of Out-parises consultation of Children referred New Cases Past-natel Research		
Number of Onliden referred New Cones Past-natel Reuborn Reuborn Reiborn		
Number of Out-parises consultation of the consultation of Children referred Parises Remonth Research R		

### CONSULTANT, CHILD CARE SERVICES

During 1965 further development of a program to ensure an adequate pre-school medical examination for all Winnipeg children was made possible by support from a National Health Grant. For the second successive year a top-ranking Third-Year Medical student, Miss Annette Finkel, received a preliminary intensive training course at the Children's Hospital and then proceeded to examine 149 pre-school children from Welfare families on a regular appointment basis during June, July and August. Appointments were made by Public Health Nurses often after repeated home visits and telephone calls. A specially designed examination form was used which included information on emotional, social and physical development, and stressed the assessment of ability to see, hear and speak normally. Urine and blood examinations were also performed on each child by the examiner. Examinations were conducted in one of the medical examining rooms at City Hall under conditions comparable to those in private physicians' offices. Not more than eight appointments were made for a half-day session. A summary of the main findings is shown in Table I.

Regular meetings were held of the school physicians to review problems arising in the operation of the School Health Program. Subjects which formed the basis of some of the meetings were obesity, the visually handicapped school child, the causes of school failure, and the optimum content of a school medical examination. The Grade 7 and 10 Questionnaire results for 1964-65 were reviewed and discussed.

Monthly meetings of the School Health Committee were attended, in the offices of the Winnipeg School Board. These meetings constitute an important device for exchange of medical, nursing, dental, educational and public health information.

It is a pleasure to report the excellent co-operation of individual private physicians in respect to recommendations concerning their school-age patients. This has led to effective and prompt forwarding of important clinical information to the doctor about his patient. It has made possible the delegation of full responsibility to the private physician in making recommendations concerning the health and activity of school children under his care. The Children's Hospital Outpatient Department has been most cooperative not only in providing medical care for school children referred by the Public Health Nurse, but in supplying information for the school handicap registry.

The Consultant on Child Care Services attended the meeting of the Canadian Conference on Children in Montreal as a delegate of the Canadian Medical Association, and the annual meeting in Ottawa of the Medical Advisory Committee to the Minister of Health and Welfare. The November 1965 Issue of Pediatric Clinics of North America on School Health Problems was published under his Editorship and contained articles by five Winnipeg physicians on subjects relative to School Health as practiced in Winnipeg. A Spanish edition is being published in 1966.

Most Child Health Centres were visited during the year. It is necessary to point out the physical inadequacies and general unattractiveness of the space used for these centres. It is recommended as a matter of urgency and in the interest of the health of the less privileged children in Winnipeg, that clean, well lighted and heated and better equipped

During 1965 further development of a grogram to ensure an adequate pre-school moderal examination for all Woning children was made possible by support from a Mattonal Mesich Grant! For the sacend successive year a top-tenking Third-Year Medical acudent. Miss Annette Finkel, received a pre-tenking Third-Year Medical acudent. Miss Annette Mospital and then proceeded to examine 1849 pre-school children from Meliare Immiliars on a regular appointment basis during June. Joly and August. Appointments were made by Public Health Norman office after repeated home visits and calephone calls. A specially designed examination form was used which included information on emotional, social and physical development, and streamed the assessment of ability to sue, has and speak normally. Arths and blood examinations were also performed on each cold by the examiner. Examinations were conducted in one of the medical examining rooms at the Mail under conditions comparable to the medical examining rooms at the Mail under conditions comparable to the medical examining rooms at the Mail under conditions camparable to the medical examining rooms at the Mail under conditions caparable to the made for a half-day seeson. Not more than eight appointments were rable for a half-day seeson. As summary of the main thatings is shown in Table I.

Regular mustings were hold of the school physicians to review problems arising is the specition of the School Health Program. Subjects which formed the basis of some of the meetings were obseity, the visually handicapped school child, the causes of school failure, and the optimum content of a school medical examination. The Grade 7 and to Questiconsire results for 1906-05 were reviewed and discussed.

Monthly mentings of the School Health Countries were atteed, in the effices of the Winniped School Heard. These mentings constituute an important device for exchange of andreal, nursing, dental, educational and public health information.

It is a pleasure to report the excellent co-operation of individual private physicians is respect to recommendations concerning their school-age patients. This has led to effective and prompt forwarding of important clinical information to the doctor about his patient. It has made possible the delegation of full responsibility to the private physician in making recommendations concerning the health and activity and activity account children under his care. The Children's Rospital O that lent because the partment has been most cooperative qui only in providing medical care for school children telegative qui only in providing medical care for school children telegative has been most cooperative qui only in providing medical care for school children telegative pagistry.

of the Canadian Conference on Children in Mortreni as a dategate of the meeting of the Canadian Hedical Association, and the senual meeting in (stance of the Madical Advisory Committee to the Minister of Health and Juliane. The Forember 1965 Issue of Pediatric Clinics of Morth America on School Health Problems was poblished under him Editorship and contained states by five Minnips physicians on Subjects relatively and contained states by five Minnips physicians on Subjects relatively so School Health as practiced in Minnips. A Spanish edition is being published in 1906.

Most Child Realth Contres were visited during whe vest of is necessary to point out the physical inadequation and general unaturated the space ward for these capters. It is recommended as a most of urgancy and in the interest of the health of the less provideged elif

facilities for Child Health Centres are needed. Only in this way can we hope to increase attendance of those infants and children who most require preventive health measures.

The cooperation of the Administration of the School Board and the Director of the Child Guidance Clinic is acknowledged with thanks.

·Complete to date

facilities for Child Huslen Centres are needed. Only in this way can we hope to increase strendance of those infants and children who must require preventive health measures.

The cooperation of the Administration of the School Board and the Director of the Child Guidance Clinic is asknowledged with thanks.

Summary	of	Findings	of	Medical	Examination	of	Pre-School	Children

	THUREUT COM	1965 1964	
Total appointments	made	233 226	
Re-appointments	Table Spel Supposes		
Children for whom a	appointments made	180 226	
Appointments kept		149 -83% 146 -	64.6%
Children examined		149 146	
Children with no de	efects		49.3%
Children with defea	ets	82 -55% 74 -	50.6%
Total Number of des	fects found	110 116	
MAJOR DEFECTS - 52		MINOR DEFECTS - 58	
No. of children -	43	No. of children -	39
Good medical care -	35 - 81%	Good medical care -	23 - 59%
Poor medical care -	8 - 19%	Poor medical care -	16 - 41%
1 Water	12	1 Pantal Carios	36
1. Vision Refractive error	8	1. <u>Dental Caries</u>	one Study
Strabismus	4	2. Adenoid obstructi	on 3
Prev. known	3 majest market	Prev. known	2
2. Enuresis	15	3. Minor Articulation	n 8
Prev. known	te 7 cerrespondence	Prev. known	3
2 Pagningtony	2	4. Skin	8
3. Respiratory Prev. known	2	Prev. known	4
The intermedia provi	ed in up-to-late, as	theritative and of conside	
4. Cardiac	3	5. Orthopaedic	2
Prev. known	3	Prev. known	2
5. Hearing	3	6. Ptosis (mild)	Benlei
Prev. known	by 1se Hamiltons Dept	Prev. known	1
a Rational Health Gran	0	NO DEFECTS - 67	
6. Speech Prev. known	7	NO DEFECTS - 67	
rrev. known	To not pressive to	No. of children -	67
7. Behavior	4	Good medical care -	56 - 84%
Prev. known	art louist Thekly	Poor medical care -	11 - 16%
8. Albuminuria	2	TOTAL DEFECTS	
9. Anaemia (8 gms)	Col the disease to	Children with no defe	cts 67
7. Allaemia (o gma)	Wimipug but as the	Children with 1 defe	
10. Inguinal Hernia	Too I on dog proses	Children with 2 defe	
Prev. known	This mean	Children with 3 defe	cts 4
			149

# IMMUNIZATION

Complete to date 78 - 52% Incomplete 71 - 48%

### I BJEAT

	Hearing	
	Prev. known 1	

MOSTASIRUM

complete to date 78 - 522

### INSPECTIONS BRANCH

Dairy Principal Inspector R. Bentham, Cert.R. San.I.

Food Principal Inspector R.C. Morrow, D.V.M., C.S.I.(C).

Housing Principal Inspector G.W. Kelly, Cert. R. San. I.

Sanitation & Hygiene Principal Inspector A. Cross, C.P.H.I.(C)., M.R.S.H.

Chief Health Inspector E.J. Rigby, D.V.M., B.S.A., C.S.I.(C).

The personnel of the branch, in addition to those listed above, consist of 26 qualified inspectors and 2 clerks. During the year two inspectors attended courses conducted by the United States Public Health Service. One course was entitled "Urban Planning for Environmental Health" and the other "Insect and Rodent Control". Both courses were financed by National Health Grants. Such courses are of invaluable help in keeping our inspectors abreast of modern thinking and techniques.

The United States Public Health Service also present Home Study Courses. Seventeen Health Inspectors in this branch enrolled in one of three eleven-lesson courses. The subject matter of the courses are: (1) Basic Mathematics for the Sanitarian, (2) Control of Insects and Rodents, and (3) Communicable Disease Control. The United States Public Health Service provided the lessons, tests by correspondence, set examination papers and issued a certificate to those successfully passing the examinations at the end of the courses. These courses are for home study and require the inspectors to do several hours of study each week for a period of at least eleven weeks. The information provided is up-to-date, authoritative, and of considerable value to our inspectors in their daily work. Once again, the cost of participating in the courses is not borne by the City.

The fifteenth annual In-Service Training Institute for Health Inspectors, sponsored by the Manitoba Department of Health and financed under a National Health Grant, was held April 19-23, 1965. These Institutes serve as a means of acquainting inspectors with current trends and methods in public health inspection work and impress upon inspectors the importance of their routine duties. As it is not practical to have all inspectors attend all sessions efforts were made to have inspectors attend those sessions that were of interest in their particular field.

Rabies: This disease appears to be endemic in Manitoba as 2 dogs, 3 cats, 1 bat, 51 skunks and 11 cattle, making a total of 68 animals were reported positive for the disease in the Province during 1965. No positive cases were reported in Winnipeg but as the disease has been reported from various areas in the Province dog owners are advised to have their animals immunized against the disease. This measure is particularly important if the dog is apt to come in contact with skunks, foxes, coyotes or other wild animals. The Poundkeeper or Health Department should be advised of all instances where an animal bites a person so that steps may be taken to keep the offending animal under observation for a period of fourteen days, as provided for in the Pound By-law. The importance of this procedure cannot be over emphasized.

Principal Inspector S.C. Morrow, D.V.M., C.S.J. (C)

Principal Inspector G.M. Relly, Cart. R. San. 1.

Sanitation & Mysians Principal Inspector A. Gross, C.P.R.I. (C) . M.R.S.R.

M.J. Rigby, D.V.M., R.S.A., C.S.I.

Chief Hesith Issuector

The personnel of the personnel of the branch, in addition to those listed about consist of 25 qualified inspectors and 2 clerks. During the year two inspectors attended courses conducted by the United States Pabelt Health's end the One course was satisfied "Urben Planning for Environmental Seath and the other "Insect and Indeed Control", Soth courses were timented by National Mealth Grants. Such courses are of invaluable help in resping our imprector abreast of modern thinking and techniques.

Courses. Seventeen Hasith inspectors in this beauth carpilled in one of the cleven-lesson courses. The subject matter of the courses are: (1). Beaut Hathemarics for the Sanitarian, (2) Courses of insects and hodents, and (1) Communicable Disease Course. The United States Public Health Service provided the lessons, tests by correspondence, say assembling mapers and lague a westificant to those successfully passing the examination papers and lague the fourses. These courses are for home study and require the impectors to the desertal hours of study says week for a paried of at lance clevel recess the information provided is up-to-date, such or the rest of considerable values to out inspectors in the information provided is up-to-date, such or the rest of considerable value to out inspectors in the common provided is not borne by the City.

The fifteenth annual In-Service Transing institute for Health Inspectors, opensored by the Health Registrate of Health opensored by the Health Registrate There institutes serve as mesos of acquainting inspectors with current transa and methods in publicable inspection work and important the importance of their routing duties. As it is not presented to have all inspectors attend all sessions after all inspectors attend the sessions that were said to have inspectors attend these sessions that were said to have inspectors attend these sessions that were said to have inspectors attend these sessions that were said to have inspectors attend these sessions that were said to have inspectors attend these sessions that were said to have inspectors attend these sessions that were

Subject That, I bet, It should end it cattle, meking a total of oh animals were proported positive for the disease totals province during 1905, to postates people of the time disease totals are posted from various ateas in the Province dog senera are advised to have that animals the dog in the Province dog senera are advised to have that animals the dog in apt to come in course with savour to particularly important if the foundament of dealth animals animals. The foundament of dealth savour to be advised at a state wild at an attack any total and the offending sminul under coverence as that store may be taken to keep the offending sminul under coverence for that store may be taken to keep the offending sminul under coverence for that store the fourteen days, as provided for in the Pound Su-law. The importance of ible procedure contact be

Ringworm: Pups and kittens were found to be the probable source of this skin infection in three different areas of the City. In one district twelve kittens were examined and eight were found to be infected. Generally, these kittens were strays that had been picked up and taken into the homes by children. The assistance of the Poundkeeper in picking up and arranging for the examination of suspected animals is appreciated.

### Dairy Division:

The volume of milk received by pasteurization plants increased from 14,000,000 to 14,900,000 lbs. per month although the number of producers decreased from 685 to 671.

All milk is now transported from the farm to the plant by bulk tank trucks. There are 26 such trucks which collect the milk from the refrigerated tanks on the farm every second day. Due largely to the efficient refrigeration, the use of bulk tanks has been instrumental in effecting an improvement in the quality of raw milk entering the pasteurization plants.

The practice of collecting and testing samples of each producers' milk twice monthly was continued. A plate loop count of 100,000 or less was considered acceptable milk, and producers shipping milk with a count below 50,000 per ml were paid a bonus of 10¢ per hundred. During 1965, 16,363 samples were collected of which 96% had a plate loop count less than 100,000 per ml and 91.5% qualified for the bonus.

All cattle in the area have been tested for tuberculosis and brucellosis and all reactors to either test slaughtered.

There are eight pasteurization plants processing milk for sale in Winnipeg and all milk and milk products are pasteurized. The plants are inspected at frequent intervals and samples of the finished products are collected; 2279 of such samples were collected during the year. These, when tested, were found to comply with recognized standards for the Coliform, Standard Plate Count, Butterfat and Phosphatase tests. The quality of milk and milk products sold in Winnipeg is good and no disease traceable to milk or milk products was reported during the year.

#### Food Division:

This division is responsible for the inspection and sanitary supervision of all premises where food is manufactured, processed, stored, sold or served in the City. There are approximately 1800 such premises. Licences to operate are required for 817 premises and for 528 food and drink vending machines. The licensed premises include 539 restaurants, 59 caterers, 87 dance halls, 56 hotels and 10 sausage manufacturers. Retail and wholesale food stores, bakeries, canteens, fish processing and a number of other food premises while subject to inspection do not require a licence to operate. An effort is made to inspect restaurants and bakeries at least once a month with re-inspections made where warranted.

The Red River Exhibition presents an annual problem due to the number of temporary refreshment booths located throughout the grounds and midway. Two inspectors were assigned to duty at the Exhibition during the

Source of this skin intection in three different areas of the Gity. In one district twelve kittens were examined and eight were found to be infected. Generally, these kittens were strays that had been picked up and taken into the homes by children. The assistance of the Poundkeeper in picking up and arranging for the examination of suspected sounds is appreciated.

### Dafry Division:

from 14,000,000 to 14,900,000 lbs. per worth although the number of producer decreased from 565 to 571.

belk tank trucks. There are 26 such trucks which collect the milk from the refrigerated tanks on the farm every second day. Due largely to the efficie refrigeration, the use of bulk tanks has been instrumental in effecting on improvement in the quality of raw milk entering the pastourisation plants.

The practice of collecting and tearing emples of each producers' milk twice monthly was continued. A plate loop count of 100,000 or less was considered acceptable milk, and producers shipping milk with a count below 50,000 per mi were paid a bonus of 10¢ per hundred. Boring 1965.

16,363 samples were collected of which 96% had a place loop count less than 100,000 per mi and 91.5% qualified for the bonus.

All cattle in the area have been tested for tuberculosis and brucellosis and sil reactors to either test slaughtered.

There are eight pasteurization plants processing mik for sale in Minnipeg and all milk and milk products are pasteurized. The plants are inspected at frequent intervals and samples of the finished products are collising a such samples were collected during the year. These when tested, were count, auth foregulard standards for the Collisma, Standard Plate Count, Butterfat and Phosphatase tests. The quality of milk and milk products sold in Winnipeg is good and no disease traceable to milk or milk products.

### : Food Division:

supervision of all premises where food is manufactured, processed, stored, sold of served in the City. There are approximately 1800 such premises. Likenees to operate are required for 817 premises and for 528 food and drink wending machines. The liteness premises include 539 restaurants, 59 caterers 82 dance halls, 56 hotels and 10 saucage manufacturers. Retail and wholesale food stores, bakeries, canteens, fish processing and a number of other food premises while subject to inspection do not require a liteness to operate. An effort, is made to imaped restaurants and bakeries at least oute a south with re-inspections made where varranted.

The Red River Exhibition presents an annual problem due to the humber of temporary refreshment booths located throughout the problems and and way. Two inspectors were assigned to date of the problems and and

afternoons and evenings and the period required for setting up and dismantling the booths and fixtures.

There are ten wholesale sausage manufacturers in the City, all of which use only federally inspected meats for the processing of sausage and meat products. During the year one such manufacturer completed a new modern plant and came under Federal inspection. No difficulty was encountered in enforcing the by-law requiring that all meat sold in the City be from animals slaughtered under Federal Government supervision.

The practice of reviewing plans for the construction or alteration of food handling premises was continued. Plans for 15 new premises and alterations to 51 others were approved. Two hotels, eight restaurants, two bakeries and ten food stores were expropriated in the Urban Renewal Redevelopment program in either Lord Selkirk Park Development area or the area set aside for development by the Centennial Commission.

The condemnation of 7,726 pounds of foodstuffs was due to damage done by fire, flooded basements or during transit.

During the year 40 fire calls, mostly outside working hours, in food premises were attended.

The swab testing of dishes, glasses and other utensils to determine if they had been properly washed and sanitized was continued during the year. The test used has considerable educational value and owners and operators are appreciative of the value the test has in educating employees to follow approved methods of dishwashing.

### Housing Division:

In 1965 the housing regulations under the Manitoba Public Health Act were improved by a consolidation and revision. Several amendments were made to the Act one of which strengthened our power of entry into a dwelling. Another enabled the making of regulations respecting means of preventing accidental injury or death and prescribing safety measures not dealt with specifically under any other Act of the Legislature. It is conceivable that the time may not be distant when the health inspectors may have safety regulations to enforce in residential buildings in addition to their present duties. During the year City Council passed a by-law to establish standards relating to the state of repair and maintenence of the exterior of all residential buildings in the City, and of buildings of all types and uses in any district classified as residential under any zoning by-law. Owner-occupied single family dwellings are exempt. This by-law was not tested during the year as the required appeal board was not appointed until September, and the requisite form of notice as required by the bylaw had not been provided by the end of the year. However our health inspectors did commence a survey of the City to determine the locations of the premises which appear to violate this new by-law.

At the beginning of the year there were 83 houses placarded "Unfit for Occupancy". During the year, 37 additional houses were placarded, 19 were renovated, 29 were demolished leaving 72 houses placarded at the end of the year.

eftermoons and evenings and the period required for setting up and dismonti-

There are ten ubalesale sanage menufacturers to the City, all which use only federally inspected meats for the processing of sausage and meat products. During the year one such manufacturer completed a new modern plant and came under Federal inspection. No difficulty was encounter in enforcing the by-law requiring that all meat acid in the City be from animals slaughtered under Federal Government supervision.

The practice of reviewing plans for the construction or elter tion of food handling premises was continued. Plans for 15 new premises and alterations to 51 others were approved. Two hotels, sight restaurants, two bukeries and ten food stores were expropriated in the Urban Renewal Pedevelo meat program in either Lord Selkirk Park Development area or the area set.

The condemnation of 7,720 pounds of foodstuffs was doe to damage done by fire, flooded basements or doring transit.

During the year AO fixe calls, mostly outside working hours, in food premises were attended.

The swab teating of dishes, glasses and other utentile to det mine if they had been properly washed and sanitized was continued buring the year. The test used has considerable aducational value and owners and operate appreciative of the value that test has in educating employees to follow approved methods of dishwashing.

## Housing Division

In 1965 the housing regulations under the Mantroke Public Health Act were improved by a consolidation and revision. Several amondments were made to the Act one of which strongchened our power of entry this a dwelling. Another Susbied the maring of regulations respecting means of preventing escidental injury or death and prescribing safety essevers not dealt with specifically under any other Act of the legislature. It is conceilable that the time may not be distant when the health inspectors may have safety regulations to enforce in residential buildings in addition to their present duties. During the year City Council passed a by-law to establish standards relating to the state of rapair and maintenant of the extentor of all residential buildings in the City, and of buildings of all types and uses in any district classified as residential under any zoning the law. Owner-occupied single family dwellings are exempt. This by-law was not cested during the year as the required appear not appoint and until September, and the requisite form of notice as required by the hyllaw had not been provided by the end of the year. However our health law bad not been provided by the end of the year. However our health the premises which appear to violate this new by-law.

At the beginning of the year there were 33 houses placerded "Unifit for Occupancy". During the year, 37 additional houses were placerded at the ed, 19 were renovated, 29 ware demailaned leaving 22 houses placerded at the end of the year.

The Council of the Metropolitan Corporation of Greater Hinnipeg passed a Building By-law superseding the former City of Winnipeg Building By-law. Unfortunately the new by-law lacks certain safety regulations contained in the former By-law, however it is likely that this newly created vacuum in the field of safety will not be tolerated for very long.

The housing inspectors investigated 1,331 complaints. When a complaint is being investigated the entire building is inspected for violations of the Public Health By-laws and regulations relating to the type of building. In addition the inspectors are on the alert for violations of by-laws enforced by electrical, fire, building, zoning or weed inspectors. 190 referrals in writing were made to the Metropolitan Corporation and other agencies.

The Housing Division issued 19 Police Court Summonses, resulting in 11 convictions, 6 withdrawals and 2 dismissals. Total fines including court costs were \$214.70.

In November an employee of the City of Edmonton spent three weeks as an observer in the Housing Division.

### Sanitation & Hygiene Division:

This division is responsible for the routine inspection of factories, workshops, offices, swimming and wading pools, and for the abatement of nuisances due to insects, vermin, smoke, dust, fumes or other unsanitary condition. Samples of the City's water supply are collected on a daily routine basis for bacteriological tests.

During the latter part of June, two public health inspectors from the Division assisted in the instruction given to the temporary help hired as operators of the City's wading pools. In July and August one of these inspectors assisted in the supervision of the thirty-five wading pools and throughout the season collected samples of the water in the pools for bacteriological analysis. In all two hundred and sixty-two (262) samples were submitted to the laboratory. The results of the bacteriological analysis of all thirty-five wading pools complied with the empirical standards set by the Provincial Department of Health. Each time a sample of water was obtained the public health inspector made orthotolidine tests for residual chlorine and measured the pH. Instructions are issued to all the operators to make orthotolidine tests and pH measurements every two hours. Endeavours are made to maintain a chlorine residual of 0.75 ppm.

Swimming pools exclusive of private pools now number twentyeight and when in operation routine weekly inspections are made, and poolwater samples taken for bacteriological analysis.

The routine inspections of over three thousand factories and workshops continues. At least two inspections annually are made at each place. Some special inspections were made regarding the compounding of organic mercury chemicals. Hairdressing establishments receive periodic inspections.

The Division continues its efforts in the control of pigeons, and during the year shot 2,210.

The Council of the Metropolitan Corporation of Greater Himsipes Himsipes passed a Spilding Sy-law supersecting the former City of Minsipes Spilding By-law: Unfortunately the new-by-law lanks cortain safety regulations contained in the former Sy-law; however it is likely that this newly characted for the field of safety will not be tolerated for very long-

The housing inspectors investigated hill commission. When

a complaint is being investigated the entire building is inspected for violations of the Public Health By-lave and regularions relating to the type of building. In addition the inspectors are on the elect for violations of by-laws enforced by electrical, fire, building, soning or weed inspectors.

190 referrals in writing were eads to the Metropolitan Corporation and othe agencies.

The Housing Division tasued 19 Folice Court Surrouses, resulting in 11 convictions, 5 withdrawals and 7 dismissals, Total fines including court costs were \$214.70.

In November as employee of the City of Discordon spent three weeks as as observer to the Housing Division.

### Santzation & Mygiene Division:

Inte division is responsible for the routine inspection of factories workshops, offices, swimming and wading pools, and for the abavement of sulsances due to insects, variety, sooks, dust, fuses or other questillary condition. Samples of the City's water supply are collected on daily routine basis for barteriological tests.

From the Division assisted in the instruction given to the temporary help from the Division assisted in the instruction given to the temporary help inspectors assisted in the supervision of the Chiefy-five vading pools and throughout the sesson collected samples of the Chiefy-five vading pools and to the chiefy-five (162) samples to bacte to the laboratory. The results of the herteriological analysis of all this tive wading pools compiled with the empirical standards set by the Provinct Department of Health. Each time a sample of water was obserted the Provinct bealth inspector sade orthogolddise tests for residual objective and measure the pit instructions are issued to all the operators to cake orthogoldise the pit instructions are issued to all the operators to cake orthogoldise the pit of the provincing the pit seather of 0.75 ppm

Swimsing pools exclusive of private now number transvergers and when in operation routing wants inspections are sude, and pool-water samples taken for bacteriological analysis.

has astropal baseout sends reon to and incent antroop and

workshops continues. At least two inspections amountly are made at each place. Some special inspections water made reparting the compounding of orm in moreury chemicals. Hairdrekeing establishments receive periodic inspect

menting to learners and all experts and countries not street

and during the year shot 2,210.

A perusal of the Division's statistics will show that the staff made 21,895 inspections and re-inspections, held 1,992 interviews, collected 3,222 water samples and dealt with 4,419 defects requiring 4,133 notices.

The tabulated reports of the various divisions follow:

A perusal of the Division's statistics will show that the staff made 21,895 inspections and re-inspections, held 1,992 interviews, collected 3,222 water samples and dealt with 4,419 defects requiring 4,133 notices.

The tabulated reports of the various divisions follow:

# DAIRY DIVISION

	INSPECTIONS	CONTACTS
COUNTRY:		
Milk Producers	2,520	237
Prospective Producers	47	17
	2,530	1,
Bulk Milk Tanks	2,550	
CITY:		
CIII.		
Pasteurization Plants	207	1,726
Ice Cream Manufacturers	198	
Counter Freezers	449	
Butter Plants	202	
Cheese Plants	200	
	39	
Tests of Equipment	21	
Milk Trucks Inspected	601	
Tanker Trucks Inspected		
Vehicles - Delivery		
	7,093	1,980
GAMPI EG.		
SAMPLES:		
Milk Shippers		16,170
Milk Retail		1,495
Milk Special		266
Cream		518
Ice Cream		599
Ice Gream		76
Bottles for sterility		61
Water		576
Special Samples Tested		
		19,761
		-
GENERAL:		
AND AND ADDRESS OF THE PARTY OF		. 0/6
Calls		1,246
Compleints		25
Tattore cent re: Premises		301
Tattors cent re: Quality of Milk		41
Notification Cards sent re: Quality of Milk		16,170
Permits Cancelled		27
Permits Issued		15
Temperatures Taken		152
Temperacuted Taxon		16
		17,979

### ROISINIG ANIVO

# FOOD DIVISION

HOWER DEVELOR	INSPECTIONS	CONTAC	CTS
Bakeries	476	172	
Banquet Halls	115	66	
Beer Parlors	268	145	
Breweries and Bottling Plants	6	25	
Candy Manufacturers	39	53	
Canteens & Hotel Kitchens	188	115	
Caterers	208	74	
Cereal Mills	25	9	
Cocktail Lounges	275	181	
Dance Halls	167	32	
Egg & Poultry Wholesale	23	0	
Fish-filleting, cold storage etc	100	56	
Food Processing	93	75	
Frozen Food Locker Plants	13	13	
Ice Houses and Depots	13	0	
Pickle & Vinegar factories	21	16	
Poultry Slaughterhouses	33	28	
Private Clubs	73	84	
Producer's Markets, Vegetable Stalls	174	95	
Restaurants	5,558	1,476	
Retail Food Stores, Grocer, Butcher etc	3,228	992	
Sausage Manufacturers	214	161	
Wholesale - Groceries & Vegetables	169	36	
Fires in Food Premises	40	65	
Vehicles	49	5	
Vending Machines	352	18	
Special Calls	838	369	
Mace externingers Total	12,758	4,361	
		101000	
Complaints 227 Samples: Water			
morrow, increase in the same and the same an		. 900	
Written 225			
PRINCIPLE BOARD BO			
Plans Examined 131 Plans Approved	249 66	. 00	
Bacteriological Tests - Restaurants & Beer Parlors.			
Compression of the contract of			
Number of Premises 744 Number of Utensils .		. 2,904	
Condemnations (destroyed in City Incinerator)			
Baked Goods 619 lbs. Plastic Cups			
Candy 163 lbs. Detergent		. 50	lbs
Canned Goods 714 lbs. Fish			lbs
Cereal 227 lbs. Flour			lbs
Coffee 515 lbs. Poultry			lbs
Jams		The second second	lbs
Meat 2473 lbs. Soft drinks		. 613	lbs
Vegetables & Fruit 1076 lbs.			

### FOOD DIVISION

THOO		
37		
6		
AL .		
2		
5		
11		
7		
80.53		
81 -		
3	191	
3		
7		
1		
2		
18		
6		
17471		
156		
92		
E .		
de la companya della		
396		
100/4		IntoT
2		
106		
99		Plans Examined 131 Plans Approved
2,904		
S. Oak		
enn's		
300,1		
25		
52		
02 1 - 0		
- 4.0		
		AND ALM THEFT WASHINGTON

# HOUSING DIVISION

Primary inspections of dwellings	497
Primary inspections of rooming houses and lodging houses	253
Primary inspections of apartment blocks, duplexes,	
dwellings connected to commercial premises, hotels,	
nursing homes, welfare institutions	180
Other inspections and re-inspections	11,570
	12,500

# Violations of the Health Act Regulations remedied during the year under orders from the Housing Division

Houses placarded "Unsanitary"	37	buildings
Overcrowding remedied	68	families
Damp or dark cellars vacated	11	cellars
Dark, low-ceilinged attics vacated	4	attics
Additional windows constructed and lighting improved in		
previously dark attics	4	attics
Bedbugs exterminated	298	buildings
Cockroaches exterminated		buildings
Silverfish, lice, mites, fleas, beetles,		
ants and sowbugs exterminated	73	buildings
Rats exterminated		properties
Mice exterminated		buildings
Defective cellars repaired		buildings
Leaky roofs repaired		buildings
Walls, ceilings, floors repaired		buildings
Defective eavestroughing repaired or renewed		buildings
Defective heating equipment repaired or renewed		buildings
Fly screens and/or storm sashes provided		buildings
Defective plumbing repaired		buildings
Additional plumbing installed		buildings
Hot water facilities provided or improved		buildings
Additional heat provided		buildings
Redecorated		buildings
Gas stoves removed from bedrooms		buildings
Floor coverings renewed		buildings
Additional electric light provided		buildings
Blinds provided for windows		buildings
Filthy or torn mattresses or bedding and filthy or		
dilapidated furniture cleaned, repaired or renewed	112	buildings
Floors, walls washed		buildings
Garbage nuisances corrected		properties
Miscellaneous defects remedied		buildings
misceriancous defects remedies	-	

### NOISING DIVISION

	Defective cellars repaired
	Hot worter facilities provided or improved

### Placarded Houses as at December 31, 1964: 83

During 1965 - 37 additional houses were placarded "Unsanitary".
19 were renovated; 29 were demolished in that year.
Placarded houses as at December 31, 1965: 72

Notices Issued:		warnings notices	6,900 2,301
Complaints attend	ed to:	Lack of heat	181 1,150

### 19 Police Court Cases: 11 convictions, 6 withdrawals, 2 dismissals

### 11 Police Court Convictions

Failed to exterminate mice	\$ 23.30
Allowed placarded cellar suite to be occupied	28.30
Failed to exterminate bedbugs (2)	26.60
Failed to exterminate cockroaches	43.30
Failed to provide sufficient heat	reprimanded
Failed to install a wash basin	28.30
Failed to provide screens	28.30
Failed to repair plumbing	18.30
Obstructed a health inspector	reprimanded
Failed to provide garbage cans	18.30
Total fines (including costs of Court)	\$ 214.70

# Violations of other by-laws discovered by our inspectors and referred in writing to the proper departments for their action.

Electrical Inspectors	hazardous wiring	88	buildings
Fire Inspectors	fire hazards	13	buildings
Building Inspectors	other safety hazards	68	buildings
Zoning Inspectors	zoning violations	5	buildings
Plumbing Inspectors	plumbing permit required	5	buildings
Public Welfare Department		5	families
Weed Inspector		6	premises
Total referrals	in writing	190	

	Complaints attended to:

	Building Inspectors
	Flumbing Inspectors
	Public Selfare Department

DIVISION OF SANITATION AND HYGIENE	1	210
Common Driving Comp	t.	Inspections
OFFICES, WORKSHOPS AND FACTORIES		7,442
HAIRDRESSING ESTABLISHMENTS		717
HAIRDRESSING ESTABLISHMENTS		1,222
LICENSED PREMISES:		
Billiard Parlors	149	
Bowling Alleys	46	
Hatcheries and Pet Shops	11	
Junk Yards	102	
Laundries	129	
Massage Parlors	70	
Poultry Keepers	2/2	
Second-hand Stores	242	
Skating Rinks	9	
Soap Manufacturing	10	
Tanneries and Hide Curing	10	
Undertaking Parlors	15	
Theatres & Stadium		817
Total Licensed Premises		011
OWIND THE DESTINANCE.		
OTHER INSPECTIONS:	303	
Comfort Stations	234	
Garbage and Refuse	2,913	
Lanes, Streets and Lots	5,994	
Outbuildings	90	
Schools	8	
Swimming Pools	808	
Wading Pools	356	
Wells	57	
Workmen's Closets	1,740	
Miscellaneous	416	
Total Other Inspections		12,919
		21 005
TOTAL NUMBER OF INSPECTIONS		21,895
		1 002
INTERVIEWS		1,992
WATER SAMPLES		3,222
DELIVERIES		973
COMPLAINTS		2
PROSECUTIONS		
NOTICES:		
Verbal	3,440	
Letter	417	
Informal	215	
Specification	22	
Mandatory	39	
Total Notices		4,133

	Allilard Parlors
	Bowling Atleys
	Hatcheries and Pet Shops
	Laundries seinbnusi
	Poultry Keepers
32	
	Comfort Stations
	Schools sloads
	Swimming Pools
1.740	
314	
	DELIVERIES
	Ismolal

### DEFECTS DISCOVERED & DEALT WITH:

Cleanliness, Lack of	219
Common Drinking Cups	73
Covered Waste Receptacles	233
Dampness	1
Drinking Facilities (Water)	2
Garbage and Refuse	1,242
Gas Installations	25
Heating: Lack of	29
Lanes, Streets and Lots	1,215
Lighting: Natural or Artificial	24
Noises	40
Overcrowding	3
Plumbing: Lack of	5
Defective	33
Insufficient	6
Dirty Fixtures	176
Legible Signs, Lack of	56
No Water Supply	3
Privacy, Lack of	2
Pigeons and Poultry, Illegal	62
Rest Rooms: Dirty	9
Furnishings	2
Matron, Lack of	1
Rodent: rats	34
mice, other	5
Smoke, Dust, Fumes, Odors	362
Soap and Towels, Lack of	74
Stagnant Water	2
Structural Defects: Roofs & Ceilings	13
Cellars, floors and walls	12
Screen doors and windows	1
Storm doors and windows	1
	66
Swimming Pools, Wading Pools	38
Ventilation	12
Workmen's Closets	120
	218
Miscellaneous	
Total Defects and Irregularities	4,419

### DEFECTS DISCOVERED & DEALT WITH:

Cleanliness, Lack of
Common Drinking Cups
Covered Waste Receptacles
Dampness
Orinking Facilities (Water)
Hearing: Lack of
Lancs, Streets and Lots
Lighting: Natural or Artificial
Not see
Plumbing: Lack of
Dirty Fixtures
Privacy, Lack of
Pigeons and Poultry, Illegal
west wooms: Dirty Yari
Furnishings
Smoke, Dust, Fumes, Odors
Soap and Towels, Lack of
Stagnant Water
Cellars, floors and wells
Ventilation
Vermin
Total Defects and Irregularities

## CITY HEALTH DEPARTMENT

## Summary of Expenditures, 1965

100	Personal Services	\$632,395.00
200	Outside Services	90,130.00
300	Materials Supplies & Repairs	62,090.00
400	Equipment, Additions and Replacements	14,002.00
600	Other Expenses	1,263.00
800	Automobile Expenses	23,004.00
	Total	\$822,884.00

		Total	Salaries	Other Expenses
314-010	Administration and Statistic	s \$ 38,773.00	\$ 35,495.00	\$ 3,278.00
314-011	Communicable and Other Disea	ses 87,008.00	29,143.00	57,865.00
314-012	Inspection Services	141,863.00	128,513.00	13,350.00
314-013	Child Medical Services	38,902.00	5,184.00	33,718.00
314-014	Child Dental Services	108,597.00	63,445.00	45,152.00
314-015	Nursing Services	280,099.00	266,475.00	13,624.00
314-016	Health Services Extension	127,642.00	104,140.00	23,502.00
	Total	\$822,884.00	\$632,395.00	\$190,489.00

## Sources of Revenue

National Health Grants	\$ 86,816.00	10.6%
Provincial Government Grant	90,265.00	11.0%
Milk Control Board Grant	4,320.00	.5%
Dental Clinic at General Hospital	8,359.00	1.0%
Social Allowances Act	126,060.00	15.3%
City of Winnipeg	507,064.00	61.6%
Total	\$ 822,884.00	100.0%

Cost per capita

\$3.23

### CITY REALTH DEPARTMENT

### Sugmary of Expenditures, 1965

			Other
316-010			\$ 3,278.0
			57,865.0
			13,350.0
			33,718.0
			45,152.0
			13,626.0
314-016			23,502.0
			10.6
	Provincial Government Grant		11.0
			2.
	Dental Clinic at General Hospital		0.1
			15.3
			61.6

