The first annual report of the Brighton County Borough Asylum, Haywards Heath : being the 46th annual report since the opening of the asylum, for the year 1904.

### Contributors

Brighton County Borough Asylum. Reeves, E. J. Purvey, George. Walker, Edward B. C. Little, E. R. D. Urmson, G. Harold. Cook, E. Marriott.

### **Publication/Creation**

Haywards Heath : printed by C. Clarke, "Mid-Sussex Times" Offices, 1905.

### **Persistent URL**

https://wellcomecollection.org/works/cjcr8ksz

### License and attribution

Conditions of use: it is possible this item is protected by copyright and/or related rights. You are free to use this item in any way that is permitted by the copyright and related rights legislation that applies to your use. For other uses you need to obtain permission from the rights-holder(s).



Wellcome Collection 183 Euston Road London NW1 2BE UK T +44 (0)20 7611 8722 E library@wellcomecollection.org https://wellcomecollection.org

# THE FIRST ANNUAL REPORT

OF THE

# BRIGHTON COUNTY BOROUGH ASYLUM,

HAYWARDS HEATH,

BEING THE 46TH ANNUAL REPORT

SINCE THE

OPENING OF THE ASYLUM,

FOR THE YEAR 1904.

BURGEONS

HAYWARDS HEATH. C. CLARKE, PRINTER, "MID-SUSSEX TIMES" OFFICES.

1905.

# CONTENTS.

P	AGE
LIST OF THE COMMITTEE OF VISITORS	3
LIST OF THE OFFICERS OF THE ASYLUM	4
FORTY-SIXTH ANNUAL REPORT OF THE COMMITTEE OF VISITORS	5
THE MEDICAL SUPERINTENDENT'S FORTY - SIXTH	
ANNUAL REPORT	17
THE CHAPLAIN'S FORTY-SIXTH ANNUAL REPORT	25
APPENDIX.	
STATISTICAL TABLES	29
THE REPORT OF THE COMMISSIONERS IN LUNACY	45

4

### LIST OF THE VISITING COMMITTEE.

ALDERMAN FREDERICK BLAKER (Mayor), 61 St. George's Road, Brighton. ALDBRMAN WILLIAM BOTTING, J.P., 80 Grand Parade, Brighton. ALDERMAN JOHN COLBATCH CLARK, J.P., 28 Ditchling Road, Brighton. ALDERMAN EDWARD MARTIN, 46 Compton Avenue, Brighton. ALDERMAN EDWARD JAMES REEVES, J.P. (Chairman), 86 Queen's Road, Brighton, and Hove Dene, Cromwell Road, Hove. ALDERMAN WILLIAM SENDALL, J.P., 131 Preston Road, Brighton. ALDERMAN JOHN EDWARD STAFFORD, J.P., 166, 168 Western Road, 1 and 2 Crown Street, Brighton, and 52 Wilbury Road, Hove. COUNCILLOR EDWARD JOHN BUTT-THOMPSON, 13 Richmond Terrace, Brighton. COUNCILLOR JAMES COLBOURNE, 24 Preston Park Avenue, Brighton. COUNCILLOR SAMUEL MANNING KIDD, 93 Lewes Road, Brighton. COUNCILLOR CHARLES LYNN, 3 Buckingham Road, Brighton. COUNCILLOR JOSEPH PANNETT, 87 St. George's Road, Brighton. COUNCILLOR JOHN PRETYMAN SLINGSBY ROBERTS, 3 Powis Villas, Brighton. COUNCILLOR JOSEPH STRINGER, 7 Wellington Road, Brighton COUNCILLOR JOHN WHITTOME, Stanford House, 2 Stanford Avenue, Brighton

# LIST OF THE OFFICERS.

Medical Superintendent-E. B. C. Walker, Esq., M.D.

First Assistant Medical Officer-C. Planck, Esq., M.A. Camb: M.R.C.S. and L.R.C.P.

Second Assistant Medical Officer (Pathologist)-M. D. Wood, Esq., M.D.

Third Assistant Medical Officer-H. J. Forster, Esq., L.S.A. Lond: L.R.C.P. Ire:

Chaplain-The Rev. E. R. D. Litle, M.A.

Clerk of the Asylum-Mr. G. Purvey.

Assistant Clerk-Mr. E. C. Thompson.

Storekeeper-Mr. E. E. Doughty.

Housekeeper-Mrs. E. L. Woodhouse.

Head Attendants-Mr. John Backhouse (Male Department). Miss M. A. Buckle (Female Department).

Assistant Female Officer-Miss Mary Darbyshire.

Treasurer-B. Y. Bevan, Esq.

Clerk to the Visitors-Hugo Talbot, Esq.

# Brighton County Borough Asylum,

HAYWARDS HEATH.

# FIRST ANNUAL

REPORT OF THE VISITING COMMPLTEE (Pursuant to Sec. 190 of the Lunacy Act, 1890). BEING THE FORTY-SIXTH ANNUAL REPORT SINCE THE

FOUNDATION OF THE INSTITUTION.

THE VISITING COMMITTEE report that on the 30th September, 1903, the partnership between Brighton and East Sussex in the matter of Asylum accommodation came to an end owing to the withdrawal of the County Council under the provisions of the Award made by Mr. H. D. Greene, K.C., dated the 19th June, 1897.

The Committee desire to place on record their sense of the unvarying courtesy at all times extended to them by the representatives of the County Council upon the late Visiting Committee, and their satisfaction at the fact that the adjustment of all matters between the County Council and the County Borough was carried out in a manner entirely satisfactory to both parties.

The Committee appointed as Clerk to the Visiting Committee Mr. Hugo Talbot, then Deputy Town Clerk of Brighton, who acted in that office without remuneration until his appointment as Town Clerk of Brighton on the 30th June, 1904, since which date the performance of the duties of Clerk to the Visiting Committee have formed part of the duties of his office as Town Clerk.

The Committee appointed as their Treasurer Mr. B. Y. Bevan, Borough Treasurer of Brighton.

The Borough Accountant (Mr. H. M. Stevens) has kindly undertaken the audit of the accounts of the Clerk of the Asylum and Storekeeper, and the Committee have to express to him their thanks for the assistance which they have received from him.

The Committee continued in their offices the following gentlemen who held corresponding appointments under the late Joint Visiting Committee, viz. :---

- Dr. E. B. C. WALKER, Medical Superintendent.
- Dr. CHARLES PLANCK, Senior Assistant Medical Officer.

Dr. M. D. Wood, Second Assistant Medical Officer. Mr. H. J. FORSTER, Third Assistant Medical Officer. Rev. E. R. D. LITLE, M.A., Chaplain.

Mr. GEORGE PURVEY, Clerk to the Asylum.

The Committee also continued in their several offices the Storekeeper and other officers who held corresponding appointments under the late Joint Committee, and the Committee appointed Mr. J. G. Gibbins, of Brighton, as Surveyor to the Institution in the place of the County Surveyor, Mr. Wood, who had theretofore held that office.

The East Sussex patients were removed to the Asylum at Hellingly on or before the 31st October, 1903, and there were on that date 538 patients remaining in the Asylum, as compared with 1,030 at the date when the East Sussex County Council commenced to withdraw their patients.

It should be explained that the number of patients at the Asylum at the date of the withdrawal of East Sussex (1,030) was 150 in excess of the original capacity of the Asylum, viz.: 880, and that the accommodation for this excess had been provided by means of temporary iron buildings, the use of which was sanctioned by the Lunacy Commissioners for five years only, and by the occupation of beds in the Sanatorium which was temporarily available for the accommodation of patients.

On the removal of the East Sussex patients, the Visiting Committee were no longer able to utilize the temporary means of accommodation above referred to, owing to the withdrawal of the sanction of the Lunacy Commissioners.

In consequence of the reduction in the number of patients, the Visiting Committee found it necessary to fix the maintenance rate for County Borough patients during the quarter ended 31st December, 1903, at 12s. 6d., as compared with 10s. in respect of the September quarter of the same year.

The Committee at once took steps to make it known to other Asylum Authorities that they were in a position to receive patients in the Institution, and they subsequently entered into the following contracts :—

With the County Borough of West Ham for the reception of 30 males and 30 females.

With the County Borough of Cardiff for the reception of 100 males and 110 females. By reason of the increased number of patients in the Asylum, the Committee have been able to reduce the maintenance rate for the County Borough patients, with the result that for the June quarter the rate was 11s. 1d., for the September quarter 10s. 9d., and for the December quarter 10s. 6d.

The number of patients on the books of the Institution on the 30th September, 1903, was 737, and on the 30th September, 1904, 847, and the Committee do not at the present time deem it advisable to enter into contracts for the reception of additional patients.

The Committee have under consideration the question of building a small Isolation Hospital and thus setting at liberty the Sanatorium, containing from 30 to 40 beds, for the use of the ordinary patients. By this means they would be able to increase the number of patients received under contract, and they estimate that the receipts in respect of such additional patients would suffice to pay the debt charges on the Isolation Hospital and leave a balance of profit in addition, and they will report specially to the Council in the event of their coming to the conclusion that such further provision is desirable.

The Committee have appointed three Sub-Committees, namely, Farm, Finance, and Stores, each of which meets monthly and reports to the Visiting Committee.

During the year Deputations from the Boards of Guardians of the Brighton and Steyning Unions have visited the patients chargeable to their respective Unions and have testified to the care bestowed upon them.

The principal repairs and alterations executed during

the past year included the plastering of the Female Infirmary Ward and provision of an additional exit therefrom, and the repairing and redecoration of Male Ward No. 6.

The general conduct of the attendants, Nurses, and Servants has been good.

Mr. Russell Ford, Farm Bailiff, who had been in the service of the Institution for 25 years, resigned his appointment on the 30th September last, and was granted a superannuation allowance on the usual scale, which will be contributed to by East Sussex, West Sussex, and Brighton, in proportion to the length of service during the period when those authorities were partners in the Asylum as by law required. The Committee have appointed as Farm Bailiff Mr. Reginald Bateman, of Manor Farm, Ash, near Aldershot.

Emma Ware, Charge Night Nurse, having been incapacitated by confirmed illness from carrying on her duties, resigned her appointment, and left on the 10th March last, and was granted a superannuation allowance on the usual scale, but died on the following 20th April.

On the 11th May and 6th September, Committees of the Cardiff Town Council visited the patients received under the Cardiff contract, when they left a report to the effect that they were thoroughly satisfied with the appearance of their patients and that all were duly cared for.

The temporary iron buildings no longer available for use at the Asylum have been made over to the Education Committee, in accordance with the authority given by the Council. Part of the buildings have been removed by the Education Committee, but the remainder are still awaiting removal.

Two of the Commissioners in Lunacy made their annual inspection of the Asylum in June last.

An inquest was held on the body of a male patient, who was admitted to the Asylum in a semi-conscious condition, and died shortly afterwards, and the Jury returned a verdict that death was due to softening of the brain, caused by cerebral hæmorrhage.

The number of patients on the books on the 30th September, 1904, was:-

Males					369	
Females					478	
						847

This number is divided as follows :---

From Brighton Union	510
From the .part of Steyning Union	
within the County Borough	45
County Patients chargeable to	
Brighton	4
Criminal	
Out-County	274
Private	
	847

The Committee desire to record their appreciation of the zeal and ability with which Dr. E. B. C. Walker discharges the duties of Superintendent, and are also able to report favourably of the manner in which his medical colleagues and the officers generally have performed their respective duties.

On the 28th May last, the Committee reported to the Council with a synopsis of the accounts for the halfyear ended 31st March last, and these accounts will be published in the Committee's Annual Blue Book, which will appear in the early part of next year.

The Committee have satisfaction in informing the Council that there now stands to the credit of the Building and Repair Fund Account a sum of £829 3s., consisting of excess arising from the receipts in respect of maintenance of patients taken under contract from other Authorities or otherwise chargeable to Unions outside the County Borough of Brighton up to the 30th June last, and since that date a further sum of £811 os. 8d. has been derived from the same source but not handed over to the Fund, which, when this is done, will amount to £1,640 3s. 8d., being excess up to 30th September, 1904.

On behalf of the Visiting Committee,

### E. J. REEVES,

The Asylum,

Chairman.

Haywards Heath, 29th October, 1904. BRIGHTON COUNTY BOROUGH ASYLUM, HAYWARDS HEATH.

BALANCE STATEMENT for the Quarter ending March 31st, 1904.

DEBITS. 1904. £ s. d. Mar. 31. To Amounts due to Sundry Tradesmen, on Account of Maintenance. Renairs.	2719 1		Surplus Balance 4143 7 7 £7373 10 3	f April, 1904. (Signed) GEO DIDVEV
1903. Dec. 31. Brighton Borough Council (Repairs) £ s. d. 1904	66	16 5 690 8 10 8 47 2 687 10	Cash in Banker's hands 1155 3 4 ,, Clerk's ditto	Submitted to the Finance Committee this 30th day of April, 1904.

Clerk of the Asylum.

# BRIGHTON COUNTY BOROUGH ASYLUM, HAYWARDS HEATH,

RECEIPTS and EXPENDITURE for the Half-Year ending 31st March, 1904.

#### MAINTENANCE ACCOUNT.

	RECE	IPTS.							Ι	1	EXPEN	DITURE			
		QUARTERS	ENDING			1	Tot	al			1	QUARTERS	ENDING.		Total year ending
	1903. June 30th.	Sept. 30th.	Dec. 31st.	M	1904. Iarch 31		year en March				1903. June 30th.	Sept. 30th.	Dec. 31st.	1904. March 31st.	March 31st.
	£ s. d.	£ s. d.	£ s. 0	-	£ 8.	-	£	s. d	1.	Salaries and Wages :	£ s. d.	£ 8. d.	£ s. d	£ s. d.	£ s. d.
Received from Borough Treasurer			3786 1 5	5			3786	1 5		Officers			$ \begin{array}{cccccccccccccccccccccccccccccccccccc$	$\begin{array}{rrrrrrrrrrrrrrrrrrrrrrrrrrrrrrrrrrrr$	$\begin{array}{rrrrrrrrrrrrrrrrrrrrrrrrrrrrrrrrrrrr$
Goods Sold, viz. : Farm and Garden Sales Old Stores, &c.			31 0 6 29 14 4		$ \begin{array}{ccc} 62 & 0 \\ 11 & 7 \end{array} $	76	41	1 1		Provisions Malt Liquor, Wine and Spirits (not			1774 2 5	1752 14 0	19 13 3
Sundries Sums received on Account of the			62 8 9	0	58 7	3	120	16 (		included in ordinary diet) Farm and Garden Expenses			$\begin{array}{cccccccccccccccccccccccccccccccccccc$	465 11 9	743 0 5
Maintenance of Pauper Patients :										Clothing : For Patients For Attendants			$170 \ 12 \ 1 \\ 80 \ 18 \ 3$	92 19 7 7 3 8	$     \begin{array}{r}       263 11 & 8 \\       88 & 1 & 11     \end{array} $
Parishes within the Contribu- tory Counties and Borough			4273 4	3 4	4289 9	3	8562	13 (	6	Necessaries (including Fuel, Light- ing and Washing)			971 16 5	$ \begin{array}{cccccccccccccccccccccccccccccccccccc$	1987 2 11 27 11 9
From Guardians of other Unions and Parishes From the Treasurer of Contribu-			319 6		77 8			14 1		Surgery and Dispensary Furniture and Bedding				$   \begin{array}{ccccccccccccccccccccccccccccccccccc$	91 3 4 50 6 9
tory County Borough From the Treasurers of Non-Con-			16 8	7	16 5	0	32	13	7	Funeral Expenses. Transfers to the Building and Repairs Fund Account, viz.:-			14 0 1		
tributory Boroughs and of Counties in respect of Non-										For Ordinary Repairs (53 Vic., c. 5, s. 271 [2]) Excess of Weekly Charge on				49 14 3	49 14 3
Contributory Boroughs for excess of weekly charge above ordinary rate (30 & 31 Vic., c.	9									" Out Borough " Patients			51 0 8	99 3 8	150 4 4
106, s. 23) From the Treasurers of other			60 6	0			60	6	0	Other Payments:			294 11 <sup>•</sup> 10 45 17 9	31 16 7 27 6 10	326 8 5     73 4 7
Asylums, for Patients received under Contract or Arrangement	1		105 0	0	690 8	4	795	8	4	Freight and Carriage Poor Rates			$ \begin{array}{rrrrrrrrrrrrrrrrrrrrrrrrrrrrrrrrrrrr$	$ \begin{array}{r} 8 14 3 \\ 10 9 4 \\ 14 9 6 \end{array} $	24 0 4 437 15 4 51 10 4
Other Receipts, viz. :- Private Patients Criminal Patients :			63 19		86 16 9 2			15 6		Incidentals			37 0 10		01 10 0
From Parliamentary Vote	-		94	0	9 2		18	0	0						
From Guardians of Unions and Parishes	d 		15 4	3	47 2		6	6							
Other Receipts : Fines, &c. Cottage Rents			1 0 2 16	6	2 8	8 0	35	8 17	61						
E.S. County Asylum (Clerk' Salary)	8		21 13				-	13	4				5743 16 0	5127 13 5	10871 9 5
Total Receipts To Goods supplied by Farm				34	5353 10 452 0	5 4	14151 863		75	Total Expenditure Balance in hand March 31st, 1904			5745 10 U	0127 18 0	4148 7 7
To Goods supplied by Farm			9208 15	7	5806	1 6	15014	17	0	Total of Expenditure and Balances					15014 17 0


# BUILDING AND REPAIRS FUND ACCOUNT.

		QUARTERS	ENDING.		Total	EXPENDITURE.	-	QUARTERS	S ENDING		Total year ending
RECEIPTS.	1903. June 30th.	Sept. 30th.	Dec. 31st.	1904. March 31st.	year ending March 31st.		1903. June 30th.	Sept. 30th.	Dec. 31st.	1904. March 31st.	March 31st.
	£ s. d.	£ s. d.	£ s. d.	£ s. d		Ordinary Repairs	£ s. d.	£ s. d.	£ s. d. 329 10 8	£ s. d. 332 4 4	£ s. d. 661 15 0
From Borough Council for : Ordinary Repairs			329 10 8	282 10 1 320 4 8	612 0 9 320 4 8	Additions, Alterations, and Im- provements (under £400) New Buildings and Extraordinary				320 4 8	320 4 8
New Buildings and Extraordinary						Outlay Rates, Taxes, and Insurance			45 17 6	84 15 3	130 12 9
Outlay Rates, Taxes, and Insurance Transfers from the Maintenance			45 17 6	84 15 3	130 12 9 1062 18 2				375 8 2	737 4 3	1112 12 5
For Ordinary Repairs (53 Vic.,				49 14 3	49 14 3						
Excess of Weekly Charge on "Out Borough" Patients			51 0 8	99 3 8	150 4 4						
· · ·						D. Lucas, Plat Marsh 1904					150 4 4
			426 8 10	836 7 11	1262 16 9	Balance-31st March, 1904 TOTAL					1262 16 9

Examined by the Finance Committee, 30th April, 1904.

(Signed) S. M. KIDD.

(Signed) GEO. PURVEY, Clerk of the Asylum.



# BRIGHTON COUNTY BOROUGH ASYLUM, HAYWARDS HEATH,

RECEIPTS and EXPENDITURE for the Year ending 31st March, 1905.

#### MAINTENANCE ACCOUNT.

	RE	CE	IPT	8.										EXPEN	DITURE	).			
			QUA	RTER	S EN	DING				year	otal				QUARTERS	8 ENDING.			Iate
	1904 June 3		Sept	. 30th.	Dec	. 31st.	Ma	1905. rch 3		Marc				1904. June 30th.	Sept. 36th.	Dec. 31st.	1905. March 31st.	Marc	h Sist.
Goods Sold, viz, : Parm and Garden Sales. Old Stores, &c. Sundries Sums received on Account of the Maintenance of Pauper Patients : From Guardians of Unions and Parishes within the Contribu-	£ 8 61 5 17 18 60 18	0		8. d 9 3 10 5 17 9	e9 15	8. 0 17 8 16 7 12 11	1	£ 8. 11 11 36 5 67 16	11	460 91	*. 3 1 10 1 5	11	Salaries and Wages : Officers Attendants and others Provisions Mait Liquor, Wine and Spirits (not included in ordinary diet) Farm and Gardon Expenses	£ s. d. 618 4 10 909 3 3 1577 2 5 3 1 4 549 19 2	£ 8. d. 648 19 0 905 8 4 1700 16 1 10 1 0 428 15 8	£ s. d. 635 0 0 973 7 9 1854 16 0 20 6 0 551 19 3	£ s. d. 635 0 0 933 16 2 1625 1 0 3 18 0 704 2 10	3842 6757 37	8. d. 3 10 14 5 15 6 6 4 16 11
From Grardians of other Unions and Parishes From the Treasurer of Contribu-	3866 10 83 18		3890 89	6 8 13 3	3894 90	8 0 4 0		25 10 97 1	6 0	15478 359	15 16		Clothing : For Patients For Attendants Necessaries (including Fuel, Light-	305 6 7 77 16 0	263 16 7 41 15 4	374 15 11 137 18 3	317 0 3 63 12 2	321	19 4 1 9
From the Treasurers of other Asylums, for Patients received under Contract or Arrangement Other Receipts :	14 5 2435 0	-		5 3 14 7		12 0 18 11		24 16 15 2		91 10377	11		ing and Washing) Surgery and Dispensary Furniture and Bedding Franceal Expenses. Transfers to the Building and	767 16 4 12 7 10 92 4 9 16 3 1		973 6 4 33 8 8 200 14 9 14 10 8	1059 9 0 16 12 3 133 8 6 19 0 10	561	3 1 15 11 4 4 4 7
Private Patients	144 13 9 2		197 9		185 9	8 6		9 0	0.84		15 1 10		Repairs Fund Account, viz.:- For Ordinary Repairs (53 Vic., c. 5, s. 271 [2]) Excess of Weekly Charge on "Out Borough" Patients		 811 0 8	220 4 6 853 13 5	75 5 4 859 9 3		9 10 2 0
Parishes Other Receipts :- Fines, &c Cottage Rents Clerk's Salary (E.S.A., H. Heath) Banker's Interest.	17 18 1 10 3 1 10 0 11 11	600	12	10 2 16 0 19 0	13	18 0 15 6 5 6		33 8 1 2 2 14 ,	0	6 11 10	4 4 19 0 18	0 6 0	Other Payments:	$\begin{array}{rrrrrrrrrrrrrrrrrrrrrrrrrrrrrrrrrrrr$	70 14 1 29 11 8 10 19 4	64 8 4 48 18 0 14 5 7 493 9 8	$ \begin{array}{cccccccccccccccccccccccccccccccccccc$	155 59 1002 6	4 1 3 4 6 0
Deliters Interest					32					•	15	3	Incidentals	24 17 6	42 7 4	20 9 11	19 12 4	107	7 1
Total Receipts Balance31st March, 1904	6737 1	2		5 5	7062	8 10	70	10 13	0	28036 4143		57	Total Expenditure Balance in hand March 31st, 1905	6256 12 9	5804 9 9	7484 13 0	6000 9 2	26155 6024	
Total of Receipts and Balances										32179	16	0	Total of Expenditure and Balance					32179	16 0
		1	BU	IL:	DIN	1G	A	N	D	R	EI	PA	AIRS FUND ACC	гило	1.				

RECEIPTS.		QUARTERS	BNDING.		Total year ending	EXPENDITURE.		QUARTER	8 ENDING.		Total
RECEIPTO.	1904. June 30th.	Sept. 30th.	Dec. 31st.	1905, March 31st.	March 31st		1904. June 30th.	Sept. 30th.	Dec. 31st.	1905. March 31st.	year ending March 31st.
From Borough Council for :-	£ s. d. 288 8 11	£ 8. d. 361 14 0	£ s. d.	£ s. d. 339 2 7	£ s. d.	Ordinary Repairs	£ s. d. 298 8 11	£ s. d. 361 14 0	£ s. d. 498 5 8	£ s. d. 640 17 11	£ s. d. 1789 6 6
Ordinary Repairs. Additions, Alterations, and Im- provements (under £400) Rates, Taxes, and Insurance			100000000		209 17 7 35 5 3	Additions, Alterations, and Im- provements (under £400)	93 12 9	100 0 0 6 15 0	76 4 10 18 10 3		209 17 7 25 5 3
Other Receipts : Bankers' Interest Transfers from the Maintenance Account, viz. :			952	***	952		382 1 8	468 9 0	503 0 9	640 17 11	2084 9 4
For Ordinary Repairs (53 Vic., c, 5, sec. 271 [3]) Excess of Weekly Charge on			220 4 6	75 5 4							
"Out Borough " Patients	678 18 8	811 0 8	853 13 5	859 9 3	3203 2 0						
Balance-31st March, 1904	1061 0 4	1279 9 8	1455 19 4	1273 17 2	5070 6 6 150 4 4						8136 1 6
TOTAL					5220 10 10	Тотаь			***	-	5220 10 10


Examined by the Finance Committee, 29th April, 1905.

#### (Signed) S. M. KIDD.

(Signed) GEO. PURVEY, Clerk of the Asylum.

Examined-H. M. STEVENS, 27th April, 1905.

			QUA	RTER	S EN	DING.				erage for
	190 June		Sept	. 30th.	Dec	31st.		05. 1 31st.	and the second	
Provisions Clothing Salaries and Wages. Necossaries (e.g., Free), Light, Washing, &c.) Surgery and Dispensary Wines, Spirits, Porter. Furniture and Bedding Garden and Farm. Miscellancous, viz. : Poor Rates, &c. Stationeery, &c.	3 1 0 0 1	d. 1899 660 00 300 1124	s.30210000 .0	d. 34 9 101 34 001 34 001 34 9 35 9 35	30210000	d. 34 61 10+ 82 02 25 11 10 32	20	d. 9111111111111111111111111111111111111	8.30210001 0001	d.080000000 43
Less Moneys received for Articles, Goods and Produce Sold (exclusive of those consumed in the Asylum)	10 1		9	72	10	10	10	21	10	31
Total Average Cost per Week	10	_	9	11	10	61	9	103	-	111



BRIGHTON COUNTY BOROUGH ASYLUM, HAYWARDS HEATH.

BALANCE STATEMENT for the Quarter ending 31st March, 1905.

MAINTENANCE ACCOUNT.	1905.       DEBITS.       £ s. d.         March 31. To Amounts due to Sundry Tradesmen on Account of Maintenance, Repairs, &c. 3770 13 6       £ s. d.         Moneys Paid in Advance on Private Patients' Account Tradesmen on S59 9 3	LIDIO 19 0 AND REPAIR FUND ACCOUNT.	1905.         I
MAINTENAN	1905.       ASSETS.       £ s. d.         March 31.       Due from Farm Sales       £ s. d.          Stores ditto       5 11 6          Stores ditto       67 16          Sundry ditto       67 16          Stores ditto       8 1          Stores ditto       8 1          Stores ditto       67 16          Contributory Borough Council       24 16          Treasurers of other Asylums for       21 1          Treasurers of other Asylums for       23 16          Patients received under Contract 2615       2 16          Patients received under Contract 2615       2 16          Private Patient       9 0       0          Patients received under Contract 2615       2 16       7          Patients       2 26       10       1          Repairs Fund       2 226       10       1          Repairs Fund       2 330 14       2          Cash in Banker's hands       3 30 14       2          Clerk's ditto       3 20 14       2	BUILDING AND REP	1905. March 31. Due from Maintenance Account

Clerk of the Asylum.

GEO. PURVEY,

Submitted to the Finance Committee this 29th day of April, 1905. S. M. KIDD. (Signed)

# BRIGHTON COUNTY BOROUGH ASYLUM, HAYWARDS HEATH.

Farm and Garden Accounts for the Half-Year ending 31st March, 1904. mr.

~							-
1903Sept. 30th.	£ s. d.	£ s. d.	1904March 31st.	£ s. d.	£	s.	đ,
To Estimated Value of			By Sale of-				
Live Stock			2 Calves	4 0 0			
Estimated Value of			30 Sheep	70 4 0			
Dead Stock			Pigs				
Estimated Value of			Hides and Skins	4 15 6			
Tenant's Valuation			Swedes	2 7 4			
Estimated Value of			Wheat				
Provender			Нау	10 1 9			
		250 10 0	Use of Stock				
904March 31st.			Sundries	1 12 6			
To Purchase of-					93	1	-
Labour-			By Produce supplied to H	louse-			
Wages of Bailiff,			4,784 lbs. Beef	104 13 1			
Gardener, Cowman,			176 lbs. Suet	3 17 0			
Carters, and other			12,259 lbs. Pork	255 7 11			
Servants employed			108 lbs. Mutton	2 7 3			
on Farmand Garden		324 19 8	Bells, Livers, &c	2 2 1		-	
OH F M Mund G M G G					368	7	4
Stock, Live and Dead-			6,5941 gals. Milk	247 5 9			
Bulls			2,128 No. Eggs	8 17 4			
3 Cows and Beasts	74 0 0		99 ,, Poultry	12 7 6			
Calves			156 ,, Rabbits	6 10 0		0	
21 Sheep	37 6 0			10.11.0	275	0	
Horses			931 bus. Cabbage	46 11 0			
Pigs			1051, Onions	10 11 0			
Implements	35 5 8		554 ,, Potatoes	69 5 0			
Impromotion		146 11 8	,, Peas	0 0 0			
rovender-			23 ,, Beans	2 6 0			
Oil Cake	58 0 0		26 ,, Carrots	2 12 0			
Bran and Sharps	45 11 6		325 ,, Parsnips	32 10 0			
Oats			257 ,, Turnips	10 14 2			
Barley and Maize	42 10 0		2,470 No. Cauliflowers	15 8 9			
Straw	45 0 4		Other Vegetables	$   \begin{array}{ccccccccccccccccccccccccccccccccccc$			
Grains	30 19 7		Fruit and Rhubarb	3 0			
		222 1 5	Vegetables and Fruit				
eeds and Manures-			supplied to Medical	e 19 e			
Seeds, Manures & Lime		20 6 7	Superintendent	6 13 6	208	11	
			Foon of House House			14	
ther Payments-			Keep of House Horse		11	1.4	
Thrashing & Thatching	8 15 0		By Estimated Value of				
Railway Carriage	1 8 11		Live Stock	850 14 0			
Medicine and Shoeing	14 14 4		Estimated Value of				
Valuation			Dead Stock	443 7 8			
Sundries	4 2 10		Estimated Value of				
		29 1 1	Tenant's Valuation	533 14 9			
Rates and Taxes	12 4 6		Estimated Value of	000 0			
stimated Rent on Land	100 0 0		Provender	230 2 4		10	
		112 4 6			2057		
			Balance against Fa	rm	91	1	
		105 14 15			09 105	14	1
	£3,	,105 14 11	A CONTRACTOR OF		£3,105	14	11

Examined by the Farm Committee, 30th April, 1904.

E. J. REEVES (Chairman), (Signed) E. J. BUTT THOMPSON, JOHN WHITTOME.

(Signed)

GEO. PURVEY, Clerk of the Asylum.

Cr.

# BRIGHTON COUNTY BOROUGH ASYLUM, HAYWARDS HEATH.

Dr. Farm and Garden Accounts for the Year ending 31st March, 1905. Cr.

												_
904March 31st.	£	8.	d.	£	8.	d.	1905.—March 31st.	£	8.	d. £	s.	d
To Estimated Value of	-						By Sale of-					
Live Stock	850	14	0				13 Calves	22	0	0		
Estimated Value of	000		~						15			
	419	-	~				156 Sheep					
Dead Stock	443	1	8				Swedes		6			
Estimated Value of							Hides and Skins		17 1			
Tenant's Valuation	533	14	9				Wool	11	11 1	1		
Estimated Value of							Wheat	62	8	7		
Provender	230	2	4				Нау	16	0	7		
	-00	~	-	2057	19	0	Use of Stock		100			
005 Mouch Olat				2001	10	9	Chandradan	1		0		
905March 31st.							Sundries	1	3			
To Purchase of-										- 480	3	1
abour-							By Produce supplied to H	ouse	-			
Wages of Bailiff,							8,204 lbs. Beef		61	0		
Gardener, Cowman,							280 " Suet			8		
Carters, and other							18,640 " Pork	388		4		
Carters, and Other							9 504 Mutton					
Servants employed							2,504 ,, Mutton			0		
on Farm and Garden				771	6	7	32 ,, Lamb	1	6			
tock, Live and Dead-							Bells, Livers, &c	4	71	0		
	10	0	0							- 649	1	
1 Bull		0					14,647 gals. Milk	549	5	2		
8 Cows	178	7	6				7,416 No. Eggs	30		ō		
Calves												
178 Sheep	387	14	0				131 " Poultry	16		6		
1 Horse	50		0				5 ,, Rabbits		4	2		
										- 596	14	1
4 Sows and 18 Shuts		0				6	2,120 bus. Cabbage	106	0			
Implements	46	12	7				156 " Onions	15	12	0		
			-	701	14	1	1,2243 " Potatoes		11			
rovender-						1000	ol Doos	100				
Oil Cake	143	2	6				81 ,, Peas	10		6		
Bran and Sharps	86		õ				1951 ,, Beans	19		6		
Oate							881, Carrots	8	17	0		
Oats		17	6				352 " Parsnips	35	4	0		
Barley and Maize	11	9	9				801 ,, Turnips	3	7	1		
Straw							4,637 No. Cauliflowers	28		7		
Grains	56	5	5					30		2		
		1	_	373	7	2_	Other Vegetables					
eeds and Manures-				0.0		100	Fruit and Rhubarb	21	17	4		
Seeds, Manures & Lime				946	17	1	Vegetables and Fruit					
Seeus, manures a Linie				246	11	1	supplied to Medical					
ther Payments-							Superintendent	17	19	4		
Thrashing & Thatching	39	9	0								18	
							Voor of House House					
Railway Carriage		15					Keep of House Horse			20	8	
Medicine and Shoeing	33						By Estimated Value of					
Valuation	5	5	0				Live Stock	905	11	0		
Sundries	49	15	4				Estimated Value of					
Insurance		3					Dead Stock	500	3	4		
111501101100	-			190	10	0	Estimated Value of	000		*		
aton and Manag	0.5		-	139	12	0		200	177	0		
ates and Taxes		11					Tenant's Valuation	900	17	8		
stimated Rent on Land	200	0	0				Estimated Value of			_		
	-			227	11	9	Provender	248	6	2		
										- 2220	18	
							Balance against F	arm			2	
						24	Danance againer x	cer m		100	~	1
			5	1 510	-	-				P4 510	77	
			*	24,518	7	D				£4,518	1	

(Signed) E. J. REEVES (Chairman), JOHN WHITTOME, CHARLES LYNN, E. J. BUTT THOMPSON.

(Signed) GEO. PURVEY, Clerk of the Asylum.

#### THE ESTABLISHMENT.

#### OFFICERS.

d House Coals Veretables

Medical Superintendent £800	and Laundry.
1st Assistant Medical Officer £257 10s. 2nd Assistant Medical Officer and	Lodging, Board, Washing, and Atten-
Pathologist 200,	)
3rd Assistant Medical Officer 200 Chaplain 250	
Chaplain             250         Clerk of Asylum            260	None.
Assistant Clerk 100	/
Storekeeper 125 Head Attendant (Male) £112 10s.	House, Coals, and Gas.
Head Attendant (Female) 115	Lodging Board Washing and Atten-
Head Attendant (Female)115Housekeeper65Female Assistant Officer55	dance.
Female Assistant Officer 55, Total	12
TOTat	

### ATTENDANTS AND SERVANTS.

		A	TTTTT	/h	L 1	. ~	1	TT.		NAS.		dealer de V		•	100	1	
			MALES.		4	A	nn.	1			FE:	MAL	ES.		- P	An	n.
			annus.													£	8.
						£	8.		-			0					
*1	Organist	and	Schoolm	aste	r	80	0	1	Day	Nurs	e (11	nfirm	ary)				10
1	Hall Port					43	0	2		,,							10
*1	Night At					70	0	2	,,	,,						29	10
*1						69	0	1	,,							25	10
*1	,,,	,,			111	62	0	1								24	10
*2	,,	,,				59	0	i								23	10
4						45	10	4		,,						22	0
- 18	Day Atte	indaa	ats			44	10	3		,,						21	0
2		,,					10	5	,,	,,						20	ŏ
2	,,	.,				43			1.9	,,						19	ŏ
1	**	,,,	(Dining	Hall	)	43	10	5	,,	,,		• •••				18	ŏ
3	,,	,,				41	10	12				• •••					
1	.,		(Farm)			40	10	1	Nigh	nt Nu	rse					28	0
1	,,	,,	(ditto)			39	10	1	,,							22	0
2		,,				38	10	1	,,	,,						21	0
1			(Bathro	om)		38	10	2								20	0
î	,,,	"	(Durner o			36	10	1	Dini	ng Ha	all M	aid				29	10
2		,,				33	10	1		nstres						28	10
ĩ	,,,	,,				33	0	li	Cook							38	0
1		,,			••••	32	ŏ			ndry 1						29	0
1	,,,	,,			•••	30	ŏ	i				(				21	10
2		,,,					10	3	,,		,,					20	0
1	**	,,			••••	29	-	3		se Ma	i'de					18	ŏ
9		,,				29	0	1.1						**		18	0
1	. ,,	,,	(Farm)	)		29	0			hen M				•••			~
								1	vege	etable	Roo	m Me	and			16	0
								1	Hall	Port	er's	wife		B	oar	1 01	ny
_								-	6								

42

57

The Male Attendants are allowed one day's leave in 10. Married Attendants are allowed £3 per annum in lieu of washing, £6 10s. per annum for lodging money, and 1s. per day in lieu of rations during absence from sickness. The Female Attendants are allowed one day off duty every 13 days, and an annual holiday of 14 days.

All Attendants and Servants have uniform, and 10 or 14 days' leave granted during the year, and board wages at 1s. 6d. per day paid during this leave. Bandsmen are paid £1 per year, with an additional 1s. for every performance or practice at which they play. \* Are neither boarded nor lodged.

ABTISANS. &c.

Anti	ISANS, CC.
1 Bricklayer * Wk. £1 11	1 10   1 Florist Wk. £1 4 0
1 10	0 10 1 Fitter 1 4 0
1 (Labourer) 11	1 10 1 Garden Labourer 0 19 10
1 ji (Lanoouror) i a	6 11 1 ,, ,, 0 18 0
1 Danot in in in in in i	5 11 1 General Labourer & Sweep 1 5 0
· ,,	o II I General Intoonter a briefp a o
I DUSTON HURDE	
I DUDCHCI	6 11   1 Matmaker 1 5 10
1 Cabinet-maker 1 12	
1 Carpenter 1 11	1 10 1 Painter 1 7 10
1 1 10	0 10 2 Stokers 1 6 0
1 1 1	1 11 1 Shoemaker 1 6 10
1 001001 11 11	1 0 1 Store Porter 1 6 10
1 .,	
	a o i berrage antiberra er in in ere e
	2 11 1 Stockman 0 17 0
1 " (Assistant) 0 19	9 0 1 Tailor 1 6 10
1 Bailiff	Veek £1 10 0)
1 Front Ground Labourer	
	a 1 F Hanne Charle and Car
1 Engineer	
1 Blacksmith	1 5 0 House and Gas.
Teaching and the second s	

Made up on 31st March, 1905.

Officers	 	 	12
Attendants and Servants	 	 	99
Artisans, &c	 	 	36

Total of Staff ... ... ... 147

GEO. PURVEY, Clerk of the Asylum.

# EAST SUSSEX COUNTY ASYLUM, HAYWARDS HEATH, '

RECEIPTS and EXPENDITURE for the Year ending 31st March, 1904.

#### MAINTENANCE ACCOUNT.

	RECE	IPTS.					EXPEN	DITURE	G.		
		QUARTERS	S ENDING.		Total			QUARTER	S ENDING.		Total year ending
	1903. June 30th.	Sept. 30th.	Dec. 31st.	1904. March 31st	year ending March 31st		1903. June 30th.	Sept. 36th.	Dec. 31st.	1904. March 31st.	March 31st.
Goods Sold, viz. : Parm and Garden Sales	2 s. d. 27 14 9 20 18 4 69 2 9 7206 12 5 156 18 4 45 6 9 52 3 8  325 0 10 10 8 0 9 2 0 22 13 0 1 10 6 2 18 6	3 1 0			£ s. d 174 12 1 43 9 11 131 1 6 13559 19 4 341 10 1 88 4 5	Periodicals and Amsements Freight and Carriage Poor Rates Patients on Trial Incidentals East Sussex County Council Brighton Borough Council	$\begin{array}{cccccccccccccccccccccccccccccccccccc$	$\begin{array}{cccccccccccccccccccccccccccccccccccc$	£ s. d. 74 3 4  1 1 0    45 19 10 15 10 0   4487 16 7 2740 4 10	£ s. d. 45 0 0         	$\begin{array}{cccccccccccccccccccccccccccccccccccc$
Total Receipts			65 15 5 		15171 9 3 6984 6 6 929 5 7						
Total of Receipts and Balances					23085 1 4	Total Expenditure	. 8689 0 6	6807 14 5	7364 15 7	223 10 10	23085 1 4


#### BUILDING AND REPAIRS FUND ACCOUNT.

and the second second		QUARTERS	ENDING.		Total	PYDPNDI/FILDF			QUARTER		Total year ending	
RECEIPTS.	1903. June 30th.	Sept. 30th.	Dec. 31st.	1904. March 31st.	year ending March 31st.			oth.	Sept. 30th.	Dec. 31st.	1904. March 31st.	March 31st.
Ordinary Repairs	£ s. d. 638 18 11	£ s. d. 858 18 11	£ s. d.	£ s. d.	£ s. d. 1497 17 10	Ordinary Repairs	638 18	. d.	£ s. d. 879 1 2	£ s. d. 40 7 2	£ s. d.	£ s. d. 1558 7 3
Additions, Alterations, and Im- provements (under £400) New Buildings and Extraordinary						Additions, Alterations, and Im- provements (under £400) New Buildings and Extraordinary						
Outlay		18 13 5			18 13 5	Other Payments :			18 13 5			18 13 5
Other Receipts : Banker's Interest Transfers from the Maintenance	39 5 10	15 6 8			54 12 6	East Sussex County Council Brighton Borough Council				$\begin{array}{cccccccccccccccccccccccccccccccccccc$		2114 15 0 1488 17 0
Account, viz. : -			45 19 10		45 19 10						1	
For Ordinary Repairs (53 Vic., c. 5, sec. 271 [2])		20 2 3			20 2 3							
Excess of Weekly Charge on "Out County" Patients	63 9 6	66 5 1			129 14 7							
Balance-31st March, 1903	741 14 3	979 6 4	45 19 10		$\begin{array}{cccccccccccccccccccccccccccccccccccc$		-			-		
ToraL					5180 12 8	TOTAL	638 1	8 11	897 14 7	3643 19 2		5180 12 8

LAW. H. WRAITH, District Auditor. Audited.

3rd August, 1904.

(Signed) GEO. PURVEY, Clerk of the Asylum.



#### THE

#### MEDICAL SUPERINTENDENT'S REPORT.

THE MEDICAL SUPERINTENDENT has the honour to First Annual submit the First Annual Report to you as the Committee of Visitors of the Brighton County Borough Asylum, being the Forty-sixth since the opening of the Asylum. He also takes this opportunity of sincerely thanking you for continuing his services under your management.

The Admissions during the year ending September Admissions. 30th, 1904, have been—Males, 196; Females, 237; Total, 433.

The Discharges during the year have been—Males, Discharges. 101; Females, 173; Total, 274.

The Deaths during the same period have been—Deaths. Males, 21; Females, 28; Total, 49.

The Average Number Daily Resident during the Mean Annual year has been—Males, 308; Females, 404; Total, 712.

The Numbers in the Asylum this day, 30th Septem-Numbers this day, September, 1904, are—Males, 369; Females, 478; Total, 847. <sup>30th, 1904</sup>.

All the Patients chargeable to East Sussex Unions and to the County Borough of Hastings were removed to the new East Sussex Asylum at Hellingly by the 31st October, 1903, with four exceptions, and at that date there remained in the Asylum—Males, 226; Females, 312; Total, 538, whose chargeability was—

To Brighton Parish		Females. 279	Total. 478
To the portion of Steyning Union included in the			
County Borough of Brighton		24	41
To the County Borough of Brighton		I	2
To the Prison Commissioners		_	I
To Out-County Unions	5	6	II
Private Patients	3	2	5

There being more accommodation in the Asylum than was required for the Brighton Patients, you entered into a contract with the Borough of West Ham Asylum Committee for the reception of 30 Male Patients, who were received by the end of November, also with the same authority for the reception of 30 Females, who were received in January, and with the Lunacy Committee of the Cardiff Town Council for the reception of 100 Male Patients and 110 Females, who were received during the months of March, April and June.

Taking into account the requirements of Brighton and allowing for the reception of a few Private Patients you deemed it inadvisable to enter into further contracts at present. The Admissions during the year from the Parish of Admissions. Brighton and from the portion of Steyning Union in the County Borough of Brighton have been—Males, 59; Females, 85; Total, 144. The Admissions, excluding transfers, considered from the point of view of their curability, have not been satisfactory, that of the Males being 5 per cent. and that of the Females 10 per cent. lower than those of last year. Excluding the transfers from other Asylums the percentage of those discharged as recovered within the year is 9 per cent. lower than last year.

# TABLE I.—Shewing the Expectancy of Recovery on Admission.

Sex.	Number.	Good.	Fair.	Bad or Hopeless.	Actively Suicidal.
Males	65	12	IO	43	21
Females	85	16	12	57	25

### TABLE II .- SHEWING THE AGES ON ADMISSION.

	0—5.	5—15.	15-35.	35-55.	55—75.	75 and upwards
Males		3	26	23	II	2
Females	·	2	29	40	II	3

# TABLE III.—Shewing the Form of Mental Disorder of Year's Admissions.

- The second state of the second	Males.	Females.	Total.
Insanity with Epilepsy	3	I	4
Idiocy without Epilepsy		I	I
", with Epilepsy	I		I
Imbecility without Epilepsy	4	3	7
" with Epilepsy	2	I	3
General Paralysis	2	I	3
Dementia	5	12	17
Mania	32	25	57
Melancholia	16	41	57
Total	65	85	150

TABLE IV.—Shewing the Further History of the Year's Admissions.

	Males.	Females.	Total.
Discharged Recovered	9	12	21
" to Care of Friends	3	2	5
Transferred to other Asylums	3	I	4
Died	4	3	7
Remain in Asylum	46	67	113
Total	65	85	150

The Discharges were 274, of whom 101 were Males Discharges. and 173 Females.

Of the 101 Males who were discharged, 17 had recovered, this being a percentage of 26.1 on the admissions, excluding transfers, five were discharged to the care of friends, three were discharged relieved to the Workhouse, 76 were removed to other Asylums.

Of the 173 Females who were discharged, 32 had recovered, this being a percentage of 37.6 on the admissions, excluding transfers, five were discharged to the care of friends, one was discharged relieved to Workhouse, 135 were transferred to other Asylums.

Forty-nine deaths occurred, viz.: 21 Males, 28 Deaths. Females. Of the total deaths three were due to phthisis, three to bronchitis or pneumonia, five to heart disease, 14 to general paralysis, two to old age, and the remaining 22 to various forms of brain disease or other constitutional disorder.

	0—5	5-15	15-35	35-55	55-75	75 and upwds	Total deaths from allcauses and at allages.
Males			4	10	5	2	21
Females			4	7	14	3	28
Total			8	17	19	5	49

TABLE V.-AGES AT DEATH.

The Mean Age at Death for both sexes was 52.4 years-Males, 47.7; Females, 55.8.

The Total Number of Patients under treatment during the year was 1,170, and the death rate on the average number daily resident is 6.9 per cent., 6.8 for Males, 6.9 for Females.

Inquest.

All deaths were reported to the Coroner, and he considered it necessary to hold an inquiry concerning the death of one Patient, viz., a man who was admitted into the Asylum in a semi-conscious condition, and died on the fourth day after admission. The jury returned the verdict that death was due to softening of the brain caused by cerebral hæmorrhage.

Accidents.

The accidents involving fractures of bones have been six in number, all of them happening to Female Patients. They were caused by accidental falls, with the possible exception of a fractured arm. The Patient who received this injury was not seen to fall, and she was too lost to give any account as to how it occurred. The accidents were reported to you at the time, and all the Patients recovered.

There have been two escapes. Both patients were

brought back to the Asylum after a few hours' absence.

Escapes.

Infectious Disease. There have been two cases of scarlet fever in the Asylum. The first case was that of an Attendant, who, shortly after joining the Staff in April last, was found to have the disease. He was removed to the Isolation Hospital where infectious cases from the local rural district are sent. The second case was that of a Male Patient, who was found to have contracted the disease on the fourth day after the Attendant had been removed. He was isolated at the Cottage, and recovered in due course. Three weeks later a married Attendant living in the district came into the Asylum suffering from the disease. He was sent back to his home. There has been no spread of the infection in the Asylum.

Two of the Commissioners in Lunacy visited the Commissioners. Asylum on the 15th June.

Committees of Guardians from Brighton and Steyning <sup>Visits of</sup> Guardians, &c. visited their Patients. Committees, also, of the Cardiff Town Council have visited the Patients received under contract from Cardiff. They reported satisfactorily as to the care bestowed on their Patients and as to how their comfort was studied.

As the Asylum gets older more repairs are necessary, Repairs, &c. and the whole of the time of the Staff of Artisans is required to cope with the work. The plastering of the walls, therefore, of the Infirmary Ward for Female Patients and of the single rooms adjoining, together with the construction of an extra exit into the Laundry yard, the re-decoration of Male Ward No. 6, and alterations and improvements to the Cow House at the Farm have been executed by firms under contracts.

Two members of the Staff, viz., the Charge Night Pensions. Nurse and the Bailiff, have retired during the year and been granted a pension. The Nurse had been in the service of the Institution for 16½ years, and had performed her duties in a highly satisfactory manner. She resigned owing to ill-health, and died six weeks after leaving. The Bailiff resigned and left in September. He had been 25 years in the service of the Institution, and had been a trustworthy and valuable servant, maintaining the Farm in an efficient state of cultivation. Owing to the removal of East Sussex Patients to the new Asylum consequent upon the separation between the County of East Sussex and the County Borough of Brighton, it was necessary to reduce the Staff of Attendants and Nurses. This was done by giving notice to terminate the engagements of those who had been in the service the shortest time. On entering into contracts for the reception of Out-County Patients, it has been necessary to increase the Staff. With these exceptions, it is gratifying to state that the changes have not been so frequent as in late years. The conduct of the Staff generally has been good.

Officers.

With the exception of the promotion of Mr. Ernest C. Thompson, Assistant Clerk, to the Official Staff, there has been no change among the Officers. It was a source of great pleasure to your Medical Superintendent to find that, by retaining in your service the Officers, most of whom had held their several appointments for many years under the joint Committee, he was still to be associated with the same colleagues. He wishes to express his appreciation of their work, and of the ready assistance they have at all times given him. That the changes consequent on the removal of the East Sussex Patients and the reception of the Patients under contract have been completed without any mishap reflects great credit on them.

For the kindness, consideration and support your Medical Superintendent invariably receives from you, he tenders his grateful thanks.

> EDWARD B. C. WALKER, M.D., Medical Superintendent.

OCTOBER, 1904.

### THE CHAPLAIN'S

# FORTY-SIXTH ANNUAL REPORT.

There has been no alteration in the Sunday Services or in those held daily in the Dining Halls. The Patients thoroughly appreciate the Chapel Services, and join heartily in the responses and hymns. The music is always simple, and the Choir, consisting of four Nurses and two men, does its part well in leading the congregation.

There have been Celebrations of the Holy Communion on the great Festivals and on the first Sunday of each month. The attendance of the Female Patients has always been good, and this year there has been a large increase in the attendance of men.

Three Nurses, at their own request, were prepared and presented for Confirmation by the Bishop of Chichester in St. Wilfrid's Church, Haywards Heath.

Visits have been paid regularly to the Wards, Workshops and Infirmaries, and special visits have been paid to the sick after the Daily Prayers. The Patients on both sides of the house seem pleased to see the Chaplain, and often consult him in their difficulties. There have been 49 Deaths in the Asylum during the year, and 29 Burials in the Cemetery. More than half the Cemetery is now filled, and the lower portion, for sanitary reasons, is now being used.

The money granted by the Committee for books has been spent, and 300 volumes in good condition have been purchased and distributed to the Wards.

During the Chaplain's holiday in September the duties were undertaken by the Rev. A. E. Hollins, Diocesan Secretary for the Waifs' and Strays' Society.

In conclusion, the Chaplain desires to place on record his gratitude to the gentlemen of the Committee for their kindness to him during the year.


(Signed) E. R. D. LITLE, M.A.

SEPTEMBER 30TH, 1904.

# APPENDIX,

CONTAINING

# STATISTICAL AND OTHER TABLES,



# CONTENTS.

	Yo		AGE.
Table	NO. I.	Showing the Admissions, Re-Admissions, Discharges, and	29
.,	IA.	Showing (1) the previous Attacks among Persons Admitted during the year 1904.	30
**	II.	Showing the Admissions, Re-Admissions, Discharges, and Deaths, from the Opening of the Asylum to the 31st December, 1904	31
"	IIA.	Showing the Admissions and Recoveries of Persons from 25th July, 1859, to the present date, 31st December, 1904 (45 <sup>1</sup> / <sub>2</sub> years)	32
••	III.	Showing the Admissions, Discharges, and Deaths with the Mean Annual Mortality and Proportion of Recoveries per cent. of the Admissions for each year since the Opening of the Asylum	33
"	IV.	Showing the History of the Annual Admissions since the Opening of the Asylum, 25th July, 1859, with the Discharges and Deaths, and the Numbers of each year remaining on the 31st December, 1904.	34
,,	V.	Showing the Causes of Death during the year 1904, together with the Ages at Death	35
,,	VI.	Showing the Length of Residence in those who have Re- covered, and in those who have Died during the year 1904.	36
,,	VII.	Showing the Duration of the Disorder on Admission in the Admissions, Discharges, and Deaths during the year 1904.	37
., 1	VIII.	Showing, in Quinquennial Periods, the Ages of those Admitted, Recovered, and Died during the year 1904, and of those remaining on 31st December, 1904	38
"	IX.	Showing the Condition as to Marriage in the Admissions, Recoveries, and Deaths during the year 1904	39
.,	Х.	Showing the Probable Causes of Insanity in the Patients Admitted during the year 1904	40
,,	XI.	Showing the Form of Mental Disorder in the Admissions, Recoveries, and Deaths of the year 1904, and the Form of Mental Disorder of the Inmates on the 31st December,	
,,	XII.	1904	41
The	Dieta	ury	43
Repo	rt of	Commissioners in Lunacy	45

# TABLE I.

Showing the Admissions, Re-Admissions, Discharges, and Deaths during the Year ending 31st December, 1904.

U						
	М.	F.	т.	М.	F.	т.
In Asylum, January 1st, 1904 Cases Admitted—				256	314	570
First Admissions Not First Admissions		224 12	389 19			
Total Cases Admitted during the Year				172	236	408
Total Cases under Care during the Year				428	550	978
Cases Discharges— Recovered Relieved Not Improved Died	9	36 14  26	$54 \\ 23 \\ 3 \\ 46$			
Total Cases Discharged and Died during the Year				50	76	126
Remaining in the Asylum, 31st December, 1904			-	378	474	852
Average Number Resident during the Year	339	441	780			
the Year <sup>+</sup>	424	548	972			
Persons Admitted ,, Recovered Transferred from other	171 18	$235 \\ 36$	$\begin{array}{c} 406\\54 \end{array}$			
Asylums		154	247			
" to other Asylums	4	2	6			

\* Persons, *i.e.*, separate persons, in contradistinction to "Cases," which may include the same individual more than once.

† Total Cases, minus Re-Admissions of Patients Discharged during the current year.

### TABLE IA.

Showing the Number of Previous Attacks among those Admitted during the Year 1904, distinguishing those Attacks that have been treated to Recovery (and Discharge) in this and other Asylums.

			Pati	ents h	aving	had I	Previo	us At	tacks.	
Number of Prev	ious Attack	:s. A	ll Atta	cks.	fol Dise Reco	Attack lowed charge overy s Asyl	by e or from	tre Rec ar	Attack eated covery ny oth asylun	to in er
		М.	F.	т.	М.	F.	т.	М.	F.	Т.
Have had 1 Pre	vious Atta	ck 26	31	57	6	4	10	11	27	38
,, 2	,. Attac	cks 4	12	16	2	3	5	,2	5	7
., 3	,, ,,	1	1	2	1	1	2			
,, 4										
,, 5										
,, more th	an 5 Attac	ks	2	2		1	1			
		-								
	Total	31	46	77	9	9	18	13	32	45

# TABLE II.

# Showing the Admissions, Re-Admissions, Discharges and Deaths, from the Opening of the Asylum to the 31st December, 1904.

_	М.	F.	т.	М.	F.	т.
Persons Admitted during the Period of $45\frac{1}{2}$ years		4499	8754		•	-
Re-Admissions	719	964	1683			
Total Cases Admitted				4974	5463	10437
Discharged Cases-						
Recovered	1307	1630	2937			
Relieved	597	755	1352			
Not Improved	794	841	1635			
Died	1898	1763	3661	-		
Total <i>Cases</i> Discharged and Died since the Opening						
of the Asylum				4596	4989	9585
Remaining 31st Dec., 1904				378	474	852
Average Number Reside		Male.	Fe	emale	. T	OTAL.
during the $45\frac{1}{2}$ Years.		332	_	421		753
Transferred from other Asylums		752		723	1	475
Transferred to other Asylun	ns	863		909	1	772

### TABLE IIA.

Showing the Admissions and Recoveries of Persons<sup>\*</sup> from 25th July, 1859, to the present date, 31st December, 1904 ( $45\frac{1}{2}$  years).

	Male.	Female.	TOTAL.
Persons Admitted during the $45\frac{1}{2}$ years	4255	4499	8754
Persons Discharged Recovered during the same period, being 26.9 per cent. of Persons Admitted	1058	1295	2353
Of whom were Re-Admitted, Relapsed	346	530	876
Recovered Persons who have not Relapsed	712	765	1477
Relapsed Persons Discharged Recovered	173	259	432
Nett † Recovered Persons, being 21.8 per cent. of Persons Admitted		1024	1909

\* Persons, *i.e.*, separate persons in contradistinction to "Cases," which may include the same individual more than once. "Re-admission" applies only to Re-admission into this Asylum.

 $\dagger$  *i.e.*, Recovered Persons same at the present time, so far as the Asylum Statistics show.

**TABLE III.**—Showing the Admissions, Discharges, and Deaths, with the Mean Annual Mortality and Proportion of Recoveries per cent. of the Admissions for each Year since the Opening of the Asylum, July 25th, 1859.

											-							200			1.5.5																																
Per centage of Deaths on Average Daily Nos. Resident	Both	Sexes.	11.5	10.7	20		1.0 01	12.0	12.7	13.0	12.9	84			8.4	10.6	10.1	10	0.0	13.9	15.2	10.51	12.9	181	10.01	10.0	0.01	8.2	9.3	9.5	10.1	8.5	8.8	11.6	9.4	11.6	12.2		15.1	96		19.4	0.0		#				0.0	0.0			
centage of s on Averag Nos. Resider	E		6.11	0.00	1.9	i of	0.0	10.4	10.3	10.1	11.8	7.3			0.5	9.0	8.6		0.0	10.1	13.9	9.4	4 11	19.9	0.11	11.0		7.2	5.6	8.1	7.0	8.1	6.0	10.5			4.4	13.3	5.4	44	601	7 4	1	10.0	000	0.0	# 0	0.0	100	100	5.8	16	
Per Death Daily	N		0.9	13.5	0.0		C.11	10.1	15.8	16.7	14.3	96	0.01	R'OT	8.4	12.5	11.8	19.0	0.01	18.3	16.7	11.7	19.7	19.0	0.01	0.01	14.0	9.7	14.1	11.3	14.4	9.1	12.6	0	10			0		10.01	. 0	10	0 8	1 2 4 1	101	101	10	0.0	0.11	0.11	5.8	9.5	
age eries vions.	Both	Sexes	12.9		0 66		0.0.0	6.71	26.6	26.4	25.9	95.0	0.00	30.0	36.7	54.3	95.0	E LO	1.00	T.67	22.0	36.2	0 46	306	0.00	0.10	34.0	35.5	52.8	39.5	11.9	29.6	43.9	40.3	28.8	27.9	27.2	6 66	18.8		95.4	10	33.1	8 46	010	001	000	0 0 0 0	00.00	10	o io	186	
er centage Recoveries	A	2010	4.0	0.11	1 66	1.02	0.00		29.8	28.2	29.0	2	21	- 1	38.5	4.7	33.8		20	6	25.0	40.1	10	0 00		# 0	0		6	38.6	45.7	0	45.6	10	6		00	67	100	-	1 00	-	> 10	2	+ 0	00	> 0	0.0	10	- 0	00	10	
of Per			1.4 7		0 00		2.0	n o	23.8 2	4.2 2	1	1	- <	0 0	5	53.8 5	9	20	5.	4	18.8 2	00	1	. 0	10	- 0		44.0 2	-	1	H	7.1 3	-	1	9.7 2	0	10	1	. 0	-	4	0	10	o	10	- 10	5 0	0 -	+-	10	10	0	
baily lent.	E	1000	1 706	-	181	101	1041	P JE		535 2	556 21			No. of Lot.	6763	649 5	66411	-			7861	78932	1000	1000	Contraction of the local division of the loc	-	-		835 38.	83840.	844 38.	839 2'	83742.	835 37	849 29	84430.	-	844 34.	81315	-	-	COLUMN 2	CV-	88019	STREET, SQUARE, SQUARE	0 0		20 95	003 31	ACCRET OF A	80 22	53 26	
Average Daily No.Resident	E I		151	166	076	956	020	007	187	296	312	396	0000	000	344	345	369	303	200	604	422	424	426	430	UVV	OTT	011	472	475	478	483 8	480	480 8	4748	485	483	485	481	466	508	482	482	490		2 00	2420	0 VBS	10000	5770	.0	4417	4217	
	×	-	0 1 3 3							3239	7244					2304	5 295	0 337	10000		2364	4365			The state of the s						2361	359	1 357				1356	363	347	360	381	378	875	365	365	000	Ang	DOL	416	373	339	332	
Remaining 31st Dec. in	Li I di		005 466	931 450				100 0/2		303 543	315 567	395 647	10000	332 050	352 691	341 602		. 1	- 1	22	419 77	423 794	1	1.	- 1		03 802	89 846	3 839	8834	7 832	496 853	73 824	9833	8876					3 898	3 888	7847				1000	1900 J	100 00	200	4 570	4 852	ner cent	
Rem 31st ]	M I N	- 13	1201	6 866	10	10	10 200	7 077	233 27	240 3(	252 3	399 39		010 30	3393:	26134	332 35	106 678	CO DE	309 41	353 41	371 45	358 45	254 45	OF UNG	01 00	549 403	357 489	366 473	356478	355 477	357 49	35147	4	378 498	340 480	363 481	339 453	367 490	335 493	395 493	380 467	373 509	351 404	101 100	192 N06	100 400	010 200	419 564	256 31	378 47	Aver.or ner cent	
	E		24		-						72 2		-			69 2	1.5	20 19				83 3		-	-		_	69 3			86 3	72 3	74 3	97 3	80 3		103 3	116 3														3661 1	
Died.	E	: 0	0 0	19	18		10	17	RZ.	30	37	24	100	200	RZ	31	32	26	-	-	59 1	40		-		-	70	34	-		34	39	29	20		44	1 02	64 1				-	•	-	-							7633	
I	M	1	4 20	56	63	001	000	00	36	40	35	28	200	00	202	38	35			40	61	43	46	47	10	-					52	33	45			54		52	-	10												898 1/	
ed.	E		N IS	28	0	34	HO	0.	0	1	10	2	1 11	•		49	00	0 00		NI	27	17	28	16	-		10					10	38		6	86		90		131				05		-			-	-		635 18	
Improved	-	:		1 00	0,00			<del>.</del>	4		4		. 0	0		1	-	6	9.		18	9	F	.01	2 0	10	n		9	67	4	1	31	4	4	51 8		48	5					32 1(	4	4	1	10	14	287 5		841 16	
Not In	M		4	- 9	1	33	4	÷ 1	-	1	1	2	10	4		48	2	-	4.0	- 0	6	11	21			H Q	0 0	50	67	:	00	4	1	~	10	35	1	42	1	42	. 00		4	100			6	96	2 10	223 2		794 8	
	F	;	: "	0 4	1		1	101	12	13	19	10		21	2	24	18	TUP	2 6	17	55	36	47	34	10	14	1 9	-17	30	68	42	10	40	25	44	43	12	2014	36	16	38	42	42	25	16	16	. 22	94. 6			23	352 7	
Discharged Relieved.	- 14		: 00		. 9	0.00	10	1 0	0	8	13	10		<del>7</del> 0	2	00	11	96		10		20	22	4	00		_		20	38	28	26	26	10	25	16	23	50		25	9	-	0			T	6				4	55 1	
Disc	M		: 0	0 00	,	10	2 10	0 0	9	20	9	10	00	01	e	16	1	14	R O	0	35	16	22	00	2 10	200	2		10	000	4	4	4	5	6	1	6 6	00	20	E L	67	00	0	6	0 00	0	0.00	0	20	- 10	6	1 46	
-	E		30	29	30	39	10	# C	55	42	42	48	AG ST	2:	19	63	12	73	2 0	RO	57	90	60	69	0	200	00	6	3	95 8	1	72 ]	87 ]	90	67 1	61 2	1 4	82 2	50 ]	66 2	61 19	62	76 5	62	56	220	26	14	13	96	54	2937 5	_
Recovered	-	+	* 0													35	44					47		-	1	2.5				1.2	10	-	47 8	44 5		-	38 7	41 8	34 5	4	33 6	-		42		-	-	-		55		1630 25	
Reco	M	0					-			-	15		-				23			-		43 4			-	-			-	+	42 4		40 4	46 4			39 8	41 4		22 4	-		-			-	_	-				1307 16	
	-	1.	184	1691		-	-	-		-	162 1	-	-		-		-	-	-		-		-					-	-	-	-	-		-		-		-	-			-								-		3713	
itted.	E	1				-	-	_	-		93 16	3 19		071 0		_	_		_	1.07 0						0000	_			7 240			0 210					5 306									9 265	_			6 408	3 10437	
Admitted	E.	1		-						0		1				_	8 130					1 117						120		28		6 114		1		20		1 175													2 236	4 5463	İ
	X	140	1 00	103	9	16	2		:	2 .	. 6	119	9			. 5	. 138	100	OLL .	11 .	. 122	. 131	105	112	104	STL .		-	1115	-	-	-	-	. 124	12	. 109	-	. 131	. 117	13	159		-	-		-			-	. 169	. 172	4974	
YEAR.		1050	1860.	1861.	1862	1863	1864	1965		T866.	1867	1868	1869	010	TO/OT	871	1872.	1873.	1974		10/9.	1876	1877	1878	1879	1880	001		1882.	1883	1884	1885	1886	1887	1888	1889	1890	1891	1892	1893	1894	1895	1896.	1897	1898	1899	1900	1901	1902	1903.	1904	TOTAL.	
		1		-	-	_	-	-		-	-	-	_	-	-	-	-	-	-	1 -	-		I	-	-	-	1-			-	-	-	-	-	-	-	-	-	-	-	-	-	-	-	T	-	-	-	H	Ч	-	5	1

TABLE IV .- Showing the History of the Annual Admissions since the Opening of the Asylum, with the Discharges and Deaths, and the Numbers of each Year remaining on the 31st December, 1904.

	1	H.	00			
		YBAR	1869 1860 1861 1863 1864 1865 1865 1865 1865 1866 1877 1877 1877 1877 1877 1877 1877			
of each year's	1904	Tot.	852 852 852 852 852 852 852 852			
uch y	Admissions Dec.31st,190	E	1         1           1         1			
ofea	Dec	M.	338 1 :2 : : : : : : : : : : : : : : : : : :			
		Tot.	$\begin{array}{cccccccccccccccccccccccccccccccccccc$			
	Died	F.	121 121 121 121 121 121 121 121 122 122			
1903.		M.	115 388 388 388 388 388 388 388 38			
Der, ]	ed.	Tot.	$\begin{array}{c} 16\\ 2\\ 2\\ 2\\ 2\\ 2\\ 2\\ 2\\ 2\\ 2\\ 2\\ 2\\ 2\\ 2\\$	Both Sexes.	28.1 12.9 15.7 35.1 8.2	
ceml	Not Improved	E.	$\begin{array}{c} 24\\ 20\\ 20\\ 20\\ 20\\ 20\\ 20\\ 20\\ 20\\ 20\\ 20$	Se	81158 w	1
t De	Im	W.	$\begin{array}{c} 111\\ 111\\ 111\\ 111\\ 111\\ 111\\ 111\\ 11$	Female.	29.8 13.8 32.3 8.7	
318	q.	Tot.	1132 11 11 11 11 11 11 11 11 11 1	Fer	81118°°	
Admissions to 31st December, 1903.	Relieved		$\begin{array}{c} 100 \\$	Male.	26.3 12.0 16.0 38.1 7.6	
issio	Re	W.	11         11           12         11           13         11           14         11           15         11           15         <	M		
Adm	ed.	Tot.	288 288 288 288 288 288 288 288			
no T	Recovered	E	150 150 150 150 150 150 150 150			
	Rec	W.	111 111 111 111 111 111 111 111			
		Tot.	8	ons.		
Died in 1904.	Died.	E	8 <u>1</u> 1 1 1 1 1 1 1 1 1 1 1 1 1 1 1 1 1 1	issic	:::p :::	
nas		N.	S ∞ 4 № - 1	Adn	prov d	
PCILIAN	ed.	Tot.	······································	Total Admissions	Recovered Relieved Not Improved Dead Remaining	
14.	Improved	E		I Jo		
in 1904.	Im	W.	·····································	ary	Cases	
Died in	d.	Tot.	2 1 1 1 1 1 1 1 1 1 1 1 1 1 1 1 1 1 1 1	Summary	of	
20	Relieved	E	2 CON-LI LI L	02	tage	
Iear	Re	W.	0 0 M - 1 1 1 1 1 1 1 1 1 1 1 1 1 1 1 1 1 1		Percenta	
eacn	ed.	Tot.	2 32 <sup></sup>		Pe	
OI 68	Recovered	F.	······································			
	Rec	M.	18 18 20 1 1 1 1 1 1 1 1 1 1 1 1 1 1 1 1 1 1			
		Tot.	307 1184 1189 1189 1189 1189 1189 1189 1189			
	ed .	E.				
ted.	Relapsed Cases.	M. ]	1			
Admitted	100		10			
A	New Cases.		$\begin{array}{c ccccccccccccccccccccccccccccccccccc$			
	-	-				
		Y BAR.	1860 1861 1862 1865 1865 1865 1865 1865 1875 1875 1875 1877 1877 1877 1877 187			

TABLE V.

Showing the Causes of Death during the Year 1904, together with the Ages at Death.

			_	_	_	_	_	_	_	-	_		_			_	_							
AL.	T		+ 00 0				:		- 0	10	a	00	-	-	÷		101		-	:	1	63		46
TOTAL.	MF		:010	0:0			1	-			_	01			1	-	. 6		-	:	-			28
R	E		: :	H	:		1		-		-		1		:	-					-	-		120
Not	-				:		1		-	:	: :		1	:	:	:	: :		:	:	:	:	1	-
×	M	1 1	: :		1	: :	4	1	1	:			-	-	-	:	1		:		-	:	1	-
5 and under 100.	H			1.1	:	11	:	:	1	:	: :		1	-	÷	:	: :	:	:	-	:	1	1	
10 mn	X	:	: :	: :	1	: :	1	:	:	:	: :	1	÷	:	÷	:	: :	:	:	1	:	: :	1	1.1
Fred Street Street Street Street	154		: :	11	:		:	:	:			-	:	:	:	:		1	:	;	1	: :	1,	-
80 and under 85.	M	: :	: :	: :	:	: :	:	;	:	: :	: :	:	:	:	:	:		:		:	:	: :	1	
	16						-	-										•				-		-
75 and under 80.	-			: :	*		-		1	•		-		:	:	:		:	:	:	:	: :	1.	-
-	X	: :		: :	: :		1					-	1	-	-	: :		1	:	-	-	: :	1.	
75.	E	-	: :	: :	:	: :	1	:	÷		•	1	:	:	1	:	: :	:	:	-	:	: :	1	3
28	M	1	: :	: :	1	: :	:	-	:	:		1	:	:	:	-	. :	:	:	:	:	: :	10	2
	154 1	: :	:		: :	:	:	-	: :				:	1	:		:	:	:	:	:	: :	1.	·
55 and under 70.	N	: :	: :	: :	: :	:	:	:		:	:	:	:	:	:	: :		:		:			-	
	1						-					•	-	•	-		-		:	•			-	-
60 and under 65.	H	: :	:	: :	: :	-	1	-	:	: :		-	:	:	-	1		-	:	-		: :	1	*
09 m	XI					:	1	-	: :		:	-	:	-	-		-			-	-	11	1	-
and nder 60.	121	11	:	: :,	-	:	-	1	:		:	-	1	1	-	:	-	:	-	:	-	: :	1 -	
55 and under 60.	MI	: :	:	ŝ	: :	:	1	:	-	. :	:	:	:	:	:	: :		:	:	:	:	: :	1.	-
	日 1	: :	: :	: :	: :	:	:	:	: :		:	1.	-	:	:	: :	1	:	-	:	:		1	
50 and under 55.	XI		:	63	: :	:	:	:	: :			:	:	:	:	: :		;	:	:	:		-	N
100 n	-						-	-	-			-	-	-	-			-						-
45 and under 50.	F4	: :	: :	-	: :	:	:	:		-	:	:	:	:	:		:	1	1	:	-	-	10	2
34 1	M	-	-	63	1		:	1-	1			-	1	:	:	1		1	-	-	-	11	1-	
and der 15.	E	11	: :	: :	11	:	1	1	: :		:	-	:	1	:	: :	1	:	1	÷	:	1 1	1.	-1
40 and under 45.	XI	:	: :		: :	:	:	:	: :		:	1	:	:	÷	: :		:	:	:	:	: :	1.	-
	1=1	: :	:	01	: :	:	:	:		:	:	:	:	:	1		:	:	;	÷	:		10	
35 and under 40.	21		: :	_	: :	:	:	·				;	:	:	:			:		-	•	: :	-	- 1
35 UI	AI	: :		-	: :		:		-	_	-	-	-	-	:			:		-		-	1-	
30 and under 35.	<b>E</b>	11	: :		11	:	:	1		-	:	1	:	:	:		:	:	:	:	:	: :	1	
30 a	XI	11	: :	01	: :	:	:	-	: :	-	:	1	:	1	:	: :	1	-	-	:	÷	11	10	4
er .	E	11		:	1	:		:		-	:	:		:	:		1	:	:	-	-	: :	14	
25 and under 30.	W	: :	: :	:	: .	:	:	:	: :		:	:	:	:	:	: :	:	:	:	:	:	. :	T	
r u						_			-	-				-	-		-		-	-			-	
20 and under 25.	154			_	1 1	1	-			-	-			-				-		:	:		-	1
20 un	N	11	1 1		: :	1	:	1	-	-		-	:	1	-		:	:	:	-	:	11	1-	1
15 and under 20.	M F	11	- :	:	1	1	:	: 1		:	-	:	:	:	1	: :	÷	:	:	÷	1	: :	1-	
15 f	NI	: :	- :	:	: :	:	:	: :	:	-	:	1	:	:	:	: :	1	÷	-	:	:	: :	1-	
ar l	E	: :		:	: :	1	:	:		-	1	-		1	1		:	1	:	1	:		1	
Under 15 and 20 and 25 and 30 and 35 and 15 under under under under under 25. 30. 35. 40.	MI	: :	: :	:	: :		:	: :		:	:			:		:	:	:	:	:		: :	1	* *** ***
P A		: :			_		-				-			-					-	-				
CAUSE OF DEATH.	Cerebral Diseases.	Brain Softening Brain Atrophy	Meningitis Epilepsy	ve Paralysis of the	,, Melancholia	Cerebral Hœmorrhage	Thoracic Diseases.	Broncho Pneumonia	Pneumonia.	Phthisis	Pleuro Pneumonia	Morbus Cordis Paritonitis	Abdominal Diseases.	Gastric Ulcer	Cancer of Bladder	Nephritis	Cancer of Breast	Other Diseases	Purulent Arthritis	Centuluis	clerosis	Decay of Old Age.	TOTALS	

Number of Post-Mortem Examinations :---Males, 14; Females, 17; Total, 31.

# TABLE VI.

Showing the Length of Residence in those Discharged Recovered and in those who have Died during the Year 1904.

	REC	OVER	ED.		DIED.	
LENGTH OF RESIDENCE.	м.	F.	т.	М.	F.	т.
Under 1 month				3	2	5
From 1 to 3 months	5	10	15	1	2	3
,, 3 ,, 6 ,,	9	15	24	6	7	13
,, 6 ,, 9 ,,	1	7	8	3		3
,, 9 ,, 12 ,,		1	1	2	6	8
" 1 year to 2 years	3	1	4	2		2
" 2 to 3 years		1	1	1		1
,, 3 ,, 5 ,,		1	1		1	1
,, 5 ,, 7 ,,					2	2
,, 7 ,, 10 ,,				1	1	2
,, 10 ,, 12 ,,						
,, 12 ,, 15 ,,					2	2
,, 15 ,, 20 ,,					1	1
,, 20 ,, 25 ,,						
,, 25 ,, 30 ,,						
,, 30 ,, 35 ,,						
,, 35 ,, 40 ,,					1	1
Upwards of 40 years				1	1	2
TOTAL	18	36	54	20	26	46

TADLE VII.

Showing the Duration of the Disorder on Admission, in the Admissions, Discharges, and Deaths

	1
	~
1	-
	-
1	-
1	90
	1
	1
	~
•	-
	9
	ear
1.	~
- 2	2
	-
	Ð
2	~
	the
	1
	-
	-
	na
	23
	52
	25
	~
	5
	25
	3
-	27
10	3
	~

			.iatoT	22	νΩ	œ	7	00	1	46
		DEATHS.	Female.	II	73	9	4	5	1	26
			Male.	11	eo	5	00	1	:	20
		lieved, ise.	.льтоТ	11	e0	ũ	1	1	5	26
		Removed, Relieved, or otherwise.	Female.	4	67	4	:	:	1	14
	ARGES.	Removor	.9[ßM	4	1	1	1	1	4	12
·tra	DISCHARGES	d.	.латоТ	28	1	18	61	:	5	54
that mar		Recovered.	Female.	18	1	12	1	:	4	36
_		R	.9laM	10 ·	:	9	1	:	I	18
and fair inm		.00.	.льтоТ	84	28	44	227	10	15	408
	CALCULAR OF A	ADMISSIONS.	Female.	50	16	28	135	4	3	236
	A.	4	Male.	34	12	16	92	9	12	172
		CLASS.		FIRST CLASS— FIRST CLASS— Three Months on Ad- mission	FIRST ATTACK, above Three and within Twelve Months on Admission	Nor FIRST ATTACK, and within Twelve Months on Admission	FIRST ATTACK OR NOT, but of more than Twelve Months on Admission	Congenital	Not Ascertained	TOTAL

TABLE VIII.

Showing, in Quinquennial Periods, the Ages of those Admitted, Recovered, and Died, during the Year 1904, and of those remaining on the 31st December, 1904.

H				5
I904.	.latoT	$ \begin{array}{c}       22 \\       66 \\       22 \\       74 \\       76 \\       74 \\       76 \\       74 \\       76 \\       76 \\       77 \\       76 \\       76 \\       76 \\       76 \\       77 \\       76 \\    $	852	45.5
NTS RE DEC.,	Female.	2330 $253$ $255$ $253$ $255$ $255$ $255$ $255$ $255$ $255$ $255$ $255$ $255$ $255$ $255$ $255$	474	46.9
PATIE 31st	Маle.	+: 200 333 334 5151 1: 225 333 334 5151 1: 225 333 334 512 1: 225 34 512 1: 225 51	378	43.8
	.JATOT	::21-42421-46421221-:::	46	49.9
DEATHS.	Female.	: : - : 4 :	26	50.8
I	.9[вМ	::==::0==404:=0=:::::	20	48.9
Đ.	.латоТ	:		41.1
RECOVERED.	Female.	::07401004004004004	36	40.0
RE	.9[вМ	: :. :+	18	43.3
vs.	.latoT	L 9 4 4 6 9 9 9 9 9 9 9 9 9 9 9 9 9 9 9 9	408	42.8
ADMISSIONS	Female.	$\begin{array}{c} & & & & & \\ & & & & & \\ & & & & & \\ & & & & & \\ & & & & & \\ & & & & & \\ & & & & & \\ & & & & & & & \\ & & & & & & & \\ & & & & & & & \\ & & & & & & & \\ & & & & & & & \\ & & & & & & & \\ & & & & & & & \\ & & & & & & & \\ & & & & & & & \\ & & & & & & & \\ & & & & & & & \\ & & & & & & & \\ & & & & & & & \\ & & & & & & & & \\ & & & & & & & \\ & & & & & & & \\ & & & & & & & \\ & & & & & & & \\ & & & & & & & & \\ & & & & & & & & \\ & & & & & & & \\ & & & & & & & \\ & & & & & & & \\$	236	44.0
AI	Male,	1: 12123655951551586833:	172	41.2
	AGES.	From 5 to 10 years 10, 15, 20, $15$ , $15$ , $20$ , $15$ , $20$ , $20$ , $25$ , $20$ ,	Total	Mean Age

# TABLE IX.

Showing the Condition as to Marriage in the Admissions, Recoveries, and Deaths

during the Year 1904.

CONDITION IN REFERENCE TO	Marriage.	Single	Married	Widowed	Unknown	TOTAL 1
ADMIS	Male.	91 109	59 8	13 3	6	172 236
ADMISSIONS.	Тотаle. Тотаl.	9 200	89 148	37 50	1 10	6 408
RB	Маle.	9	10	5	:	18
THE RECOVERIES.	Female.	16	16	4	:	36
ss.	.льтоТ	22	26	9	:	54
I	Male.	6	10	1	:	20
DEATHS.	Female.	10	80	80	:	26
	Total.	19	18	6	:	46

•

enumerated as both predisposing and exciting in the case of any individual patient. + The figures in the Total column represent the entire number of instances in which the several causes (either alone or in combination " causes, it must be understood that no single cause is Male. [Female.] TOTAL. 164 : 10 11 6 79 218 1001 4 - 1 28 102 œ 0940 14 TOTAL.T \$ 19 09 100-\* 138 :08 ŝ 10 10 4 10 00 4 3 ÷ 4 Showing the Probable Causes of Insanity in the Patients Admitted during the Year 1904. :01 0 5 1 21 33 74 \* 00 15 ł Number of Instances in which each Cause was Assigned. Total, 408. Male. |Female. TOTAL. Exciting (where these 4 03 27 As Predisposing or 3 ÷ ÷ ÷ 1 ÷ 3 be distinguished). could not :07 13 1 1 3 ÷ .... ÷ 01 No. of Cases. 3 F. 236. 14 : 21 01 3 1 ÷ Male. |Female.| TOTAL. : :1~10 : 01 00 10-01 ŝ :10 ÷ -12 1 10 0 4 10 24 As Exciting Cause. 172. \* With reference to the distinction between " predisposing " and " exciting :00 :101-M. : 4 01 : ŝ 4 2 ÷ ÷ 00 -4 10 00 4 ÷ ~ :01 10 ÷ ł ADMISSIONS ... 3 00 00 1 ーーゆ 3 4 00 ----As Predisposing Cause.\* TOTAL. 28 5 2 3 1 : 03 -÷ ÷ -Female. 99 : : : : 8 ÷ : ÷ ÷ 3 ÷ ÷ ÷ 63 -3 : ÷ Male. 33 : ÷ 22 ÷ ÷ : : : ÷ : : 1 Hereditary Influence (direct and Relatives and Friends) ... ..... ŝ ŝ ţ Mental Anxiety and Worry (not in-Domestic Trouble (including Loss of cluded under the above two heads) Business Anxieties & Pecuniary State. Love Affairs (including Seduction) : : i : ; Congenital Defect Ascertained : Parturition and the Puerperal -Fright and Nervous Shock ... 1 1 Uterine and Ovarian Disease Other Ascertained Causes CAUSES OF INSANITY. and Overwork ... ... ; .... ..... Intemperance in Drink ... Privation and Starvation Adverse Circumstances PHYSICAL. collateral) ... ... Religious Excitement .... ŝ Other Bodily Disease Sexual MORAL. Self-Abuse (Sexual) Accident or Injury Venereal Disease Over-exertion ... Change of Life ... Previous Attacks Difficulties) ... 1 Pregnancy Fevers ... Sunstroke Unknown Lactation Old Age Puberty

X

TABLE

The excess of the aggregate of such causes over the number of patients

A the montel disorder.

- mart

TABLE XI.

Showing the Form of Mental Disorder in the Admissions, Recoveries, and Deaths of the Year 1904, and the Form of Mental Disorder of the Inmates on 31st December, 1904.

		and the second sec	_
SXLUM.	TOTAL.	23 70 54 54 51 46 34 5 34 8 34 8 8 13 8 170 13 8 8 170 8 8 3 8 8 3 8 8 8 8 8 8 8 8 8 8 8 8 8	852
RBMAINING IN ASYLUM.	Female.	9 27 32 32 122 138 4 5 3 3 3 3 3 3 3 3 3 3 3 3 3 3 3 3 3 3	474
RBMAIN	Male.	14 16 16 16 16 16 16 16 16 16 16 16 16 16	378
	TOTAL.	881-55 P.88       4.8-   -   18.84	46
DEATHS.	Female.	010 10-0 1 1 1 1 0 m	26
	Male.		20
<u>si</u>	TOTAL.	· · · · · 41 · · · · · · · · · · · · · ·	54
RECOVERIES.	Female.	9   1   1 + 3   1   1   1   1   1   1   1   1   1	36
Rı	Male.	::::: xo :ex xo :: xo ::::::::::::::::::	18
8	TOTAL.	14 22 22 22 23 28 28 28 28 28 28 28 28 28 28 28 28 28	408
ADMISSIONS.	Female.	4 11 8 8 8 8 1 1 8 8 1 8 1 8 1 8 8 1 8 8 1 8 8 1 8 8 1 8	236
A	Male.	10 11 11 11 11 11 11 11 11 10 20 20 20 20 20 20 20 20 20 20 20 20 20	172
FORM OF MENTAL DISORDER.		Congenital or Infantile Mental Deficiency (a) with Epilepsy Epilepsy-Acquired General Paralysis of the Insane Mania : ,, Chronic ,, Becurrent ,, Puerperal Melancholia : , Acute ,, Senile ,, Puerperal ,, Senile ,, Puerperal ,, Senile ,, Puerperal ,, Senile ,, Puerperal ,, Senile ,, Primary ,, Senile ,, Organic ,, Organic ,, Curse brain ,, Cursous, &c.) ,, Organic	TOTALS

TABLE XII.

Showing the Station or Occupation of Patients admitted during the Year 1904.

	42
NO.	
FRMALES.	Wife of Bricklayer Coal Dealer Coal Dealer Collier Collier Coal Trimmer Coal Trimmer Fitter Fitter Hobbler Labourer Mason Plasterer Mason Plasterer Mason Plasterer Mason Plasterer Mason Plasterer Mason Plasterer Mason Plasterer Comman Schip's Captain Seaman Widow of Brass Caster Chinney Sweep Foreman Commer Shipping Agent No Occupation Not Known Tot Known
ON.	11111122111337 <u>1</u> 11122259191 0. 172 29
MALES.	No Occupation TOTAL TOTAL TOTAL TOTAL TOTAL FEMALES. FEMALE
NO.	
, MALES.	Marine Pensioner ""Engineers Newspaper Boy Navy" Newspaper Seller Newspaper Seller Newspaper Seller Newspaper Seller Plasterer Porters Printer Printer Printer Royal Engineer Royal Engineer Royal Engineer Retired Army Officer Rag and Bone Dealer Retired Army Officer Rag and Bone Dealer Stablemen Stab
NO.	
MALES.	Artist.       Artist.         Boiler Maker's Clerk       1         Bakers       4         Butchers       2         Butchers       2         Bricklayers       2         Beerhouse Keeper       1         Beerhouse Keeper       4         Coal Weigher       1         Coarter       1         Correst       1         Correst       1         Correst       1         Carter       1         Dock Labourers       1         Dock Labourers       2         Draper       1         Farmer       1         Farmer       1         Farerer       1 <tr< td=""></tr<>

### DIET SCALE.

	BREAKFAST At 8.0 A.M.				DINNER at 1.0 P.M.											SUPPER at 6.0 P.M.																	
	Males. Females.					Males.								Females.							Males.					Females.							
	Bread.	Butter.	Cocoa.	Bread.	Butter.	Coffee.	Bread.	Meat Pudding.	Plum Dumpling	Suet Pudding.	Uncooked Meat.	Cheese.	Pea Soup.	Irish Stew.	Vegetables.	Bread.	Meat Pudding.	Plum Pudding.	Uncooked Meat.	Cheese.	Pea Soup.	Irish Stew.	Vegetables.	Bread.	Cake.	Butter.	Jam.	Tea.	Bread.	Cake.	Butter.	Jam.	Tea.
Sunday	oz. 6	oz.	pt. 1	oz. 5	οz.	pt. 1	oz. 4	oz.	oz.	oz. 12	oz. 6	oz.	pt.	oz.	oz. 16	oz.	oz.	oz.	oz. 8	cz.	pt.	pt.	oz. 12	oz.	oz 6	oz.	oz.	pt. 1	oz.	oz. 5	oz.	oz.	pt
Monday	6	1	1	5	÷.	1	6				6	1	1		8	2			4				12	6		-		1	5		-		
Tuesday	6	1 5	1	5	1g	1	4	12			4				12	4			4			1	8	6		3		1	5		-		
Wednesday	6	a de la de	1	5	ł	1			16							2	12		4				12	6		3		1	5		-		
Thursday	6	· 출	1	5	13	1	4				8				16			12						6			2	1	5			2	
Friday	6	12	1	5	1g	1	4	12			4				12	6			6	1	1		8	6				1	5		1		
Saturday	6	ł	1	5	12	1	4				4			1	8	2	12		4				12	6		aja		1	5		-		
Weekly Total	42	31	7	35	31	7	26	24	16	12	32	1	1	1	72	18	24	12	30	1	1	1	64	36	6	17	2	7	30	5	17	2	-

Bread is given practically ad libitum.

### DINNER.

	Male Patients.	Female Patients.		Male Patients.	Female Patients.			
Sunday	Meat and Suet Pudding, with Rice and Fruit in season.	Roast Meat, with Rice and Fruit in season.	Friday	Meat Pudding. Every other Friday, \$tb. of Fresh Fish, 12oz.	Pea Soup.			
Monday	Pea Soup.	Boiled Meat & Vegetables ; Peas Pudding or Rice.		Potatoes and 4oz. Bread and Sauce.				
Tuesday	Meat Pudding or Pie.	Irish Stew.	Saturday	Irish Stew.	Meat Pudding. Every			
Wednesday	Plum Dumpling and Sauce.	Meat Pudding or Pie.			other Saturday, 10. of Fresh Fish, 120z. Potatoes and 40z.			
Thursday	Roast Meat.	Plum Pudding & Sauce.			Bread and Sauce.			
			Bread and Vegetables Daily.—When Rice and Fruit Pudding is give Sunday, 402. less Suet Pudding to Males, and 102. less Meat to Femu Yorkshire Pudding or Fruit Tart occasionally substituted for other Pudd					

 Extra Diet for Siek.—Minced Meat, Steak, Mutton Chop, Fowl, Fish, Eggs, Mutton Broth, Beef Tea, Essence of Beef, Milk, Arrowroot, Rice Pudding, Batter Pudding, Sago, Barley Water, Gruel, Oranges, Biscuits, Call's Foot Jelly, Porter, Bitter Ale, Port Wine, Sherry, Brandy, Gin, Whisky, Rum, Lemonade, Soda Water.

 Extra Diet for Male Working Patients.—1 Pint Gingerette or other Non-alcoholic Liquors, 202. Bread, 102. Cheese at 11 A.M., and 1 Pint Gingerette at 4 P.M. Tobacco and Snuff given as indulgences.

 Ditto
 Female Working Patients.—2 Pint Cocca, 202. Bread, 102. Cheese at 11 A.M., and 2 Pint Gingerette at 4 P.M. Tobacco and Snuff given as indulgences.

 Ditto
 Kitchen, Dining Hall and Laundry Patients.—0. Bread, ioz. Cheese at 11 A.M.

 Cocca for One Hundred Patients.—3 ths. Cocca, 4 fibs. Sugar, 2 Gallons Milk, or more, if the Dairy yields it.

 Coffee
 Ditto

 14 Bbs. Coffee, 3 th. Chicory, 3 fibs. Sugar, 2 Gallons Milk.

 Pea Soup
 Ditto

 15 The Liquor of the Cooked Meat, Bones, &c.; 18lbs. Split Peas; Carrots, Cabbage, Parsnip, Leeks, Conions, Artichokes, or other Vegetables, Herbs, Salt, and Pepper.


 Meat Pudding or Pie Ditto
 25 lbs. Meat; 25 lbs. Flour; 64 lbs. Sue; 73 lbs. Raisins; 73 lbs. Currants.

 Sue Pudding
 Ditts
 Golbs. Flour; 11 bbs. Suet.

 Meat Pudding
 Ditts
 Golbs. Flour; 11 bbs. Suet.

 Meat Pudding or Pie Ditto
 25 lbs. Meat in a Stew, with Potatoes and other Vegetables mixed with 3 bbs. Rice.

 Plum Pudd EDWARD B. C. WALKER, M.D., Medical Superintendent. 31st March, 1905.



REPORT OF COMMISSIONERS IN LUNACY.

BRIGHTON COUNTY BOROUGH ASYLUM.

### June 15th, 1904.

Since the visit paid to this Institution in May of last year the removal of the East Sussex Patients to the Asylum for East Sussex, consequent on the dissolution of the Union between that County and the Borough of Brighton, has been carried out. Consequent upon this removal the temporary buildings-to the dangerous character of which, in the event of fire, our colleagues called attention-were immediately closed, and have since been disposed of. Their removal is taking place at the present moment. The Sanatorium, where our colleagues made certain suggestions for the better safety of the Patients in case of fire, has also been, and still remains, closed. The idea is to ultimately use this building for the accommodation of chronic adults and not for the idiot children, whom it is proposed to remove under contract to the Idiot Block at the East Sussex Asylum.

Before, however, the Sanatorium is used again for the reception of Patients we hope all the fire precautions recommended by our colleagues will be carried out.

At our visit to-day we found that the walls of the Female Infirmary have been plastered and an additional fire exit provided from this quarter. Some of the Male Wards have been re-decorated, a process which we hope will soon be extended to both Male and Female No. 6 Wards, where are the more troublesome Patients. In the Male No. 6 additional Lavatory provision is needed; at present the 29 inmates have only 2 tin basins and one towel between them.

We found the Asylum generally in good order: the day rooms clean and well ventilated and the bedding in good condition.

Some better ventilation is needed in some of the padded rooms and many of the single rooms. This could be easily effected by the introduction of woven galvanized iron, with fine meshes, in the upper part of the shutters.

We think the present means of dealing with an outbreak of fire are inadequate. We gave a fire alarm this afternoon, and it was nearly a quarter-of-an-hour before a manual engine, which required a large number of men to work, was brought into play. We would suggest for the favourable consideration of the Committee the desirability of laying a fire main round the buildings, and of providing in connection with it a steam fire pump.

Since our colleagues' visit of last year, 509 Patients have been admitted, 617 have been discharged, of whom the large majority were removed to the East Sussex Asylum at Hellingly, and 75 have died. There are to-day on the books the names of 829 Patients—358 Males and 471 Females; of these 12 are Private, and 270 are Out-County cases, of whom 202 are chargeable to Cardiff, and 60 to West Ham.

Omitting the Sanatorium from the calculation there is estimated vacant accommodation for 24 Males and 17 Females. The weekly maintenance charges are 115. 1d. for the Home Patients, 14s. to 17s. 6d. for the Out-County, and from 16s. to 42s. for the Private cases.

Among the recently admitted cases from Cardiff are many Roman Catholics. The total number of Patients of this faith now number 83. They have the services of a Priest, who is, we regret to say, not paid, and who also attends only occasionally. We hope arrangements will be made for regular services to be held.

We gave the Patients, all of whom are in residence, full opportunity of speech with us. We were glad to find a large number of them usefully employed; in the Laundry was as many as 66 at work.

We had many complaints in reference to the dietary, especially as regards the frequency of the soup dinners. Having regard to the fact that this dinner is never popular, we think it should not be given oftener than once a week.

The dinner to-day was for the men boiled mackerel and potatoes, and was enjoyed; the women had boiled beef and potatoes and broth; the meal was on the whole a good one, but the meat was unevenly distributed.

The Male Patients were neat and tidy, and contrasted somewhat favourably in these respects with some of the women, many of whose dresses were ill-fitting and shabby.

Post-mortem examination followed in only 54 per cent. of the deaths since the last visit, and bedsores existed in the high proportion of 10.6 per cent.; 26.6 per cent. of the deaths were due to general paralysis and only 5.3 per cent. to phthisis. In three of the deaths Inquests were held. In one case the Jury found that the Patient had died from syncope, following exhaustion of acute mania, aggravated by the heat of the journey from Brighton, and added a rider in reference to the provision of better appliances and special attendants in future similar cases. In another case the Jury found that the Patient had died of pneumonia, following upon a fracture of the leg, caused by a fall when one of the Attendants was endeavouring to restrain him from smashing a window, and acquitted the Attendant from undue violence.

The remaining Inquest calls for no special mention.

There have been 7 serious casualties not ending fatally, in all cases but one resulting in fractures of bones, due either to accidental falls or to being pushed down by other Patients, the remaining case being a severe cut and contusions due to a fall downstairs.

The general health of the Patients is satisfactory. We found 4 Men and 24 Women confined to bed: among the latter were 10 who were convalescing from dysentery, which attacked in all 14 Patients, all Females, since the last visit. The only other zymotic disease has been scarlatina, which attacked 1 Male Patient and 3 Members of the Staff.

There is no record of the use of mechanical restraint or seclusion.

Dr. Walker still has the assistance of 3 Medical Officers.

The case books and medical records are well and carefully entered up.

G. HAROLD URMSON, Commissioners E. MARRIOTT COOK, Lunacy.