Fiftieth annual report of the County and City of Worcester Lunatic Asylum for the year 1902, and financial statements, 1902-3.

## Contributors

County and City of Worcester Lunatic Asylum. Brinton, John. Braine-Hartnell, George. Morgans, S. Knight, W. Osmund. Hadley, John G. Giffard, Hardinge F. Coupland, Sidney.

### **Publication/Creation**

Worcester : printed at the Herald Office, 1903.

#### **Persistent URL**

https://wellcomecollection.org/works/uzxd476v

### License and attribution

Conditions of use: it is possible this item is protected by copyright and/or related rights. You are free to use this item in any way that is permitted by the copyright and related rights legislation that applies to your use. For other uses you need to obtain permission from the rights-holder(s).



Wellcome Collection 183 Euston Road London NW1 2BE UK T +44 (0)20 7611 8722 E library@wellcomecollection.org https://wellcomecollection.org

## FIFTIETH

# ANNUAL REPORT

OF THE

County and City of Morcester

# LUNATIC ASYLUM

FOR THE YEAR 1902,

AND

FINANCIAL STATEMENTS, 1902-3.

WORCESTER : PRINTED AT THE HERALD OFFICE, 72, HIGH STREET.

1903.

# CONTENTS.

	PAGE
List of Committee of Visitors and Principal Officers	3
Annual Report of the Committee of Visitors	5
Chaplains' Reports	10
Report of Commissioners in Lunacy	14
Financial Statement of Mortgage Debt	18
Financial Statement of the New Buildings Account	. 20
Financial Statement of Repairs Account	22
Annual Report of Medical Officer and Superintendent	25
Statistical and Medical Tables	31
Financial Statement of the Maintenance Account	51
Receipts and Payments	52
Abstract of Accounts	61
Average Weekly Cost	62
Farm and Garden Account	63
Salaries and Wages of Staff	65
Number of Lunatics chargeable to each Union	67
Contract Prices of Articles of Consumption	69
Regulations as to the Admission of Private Patients	70
Diet Scales	71
Chief Attendants' Returns of Employment of Patients	73

#### Committee of Visitors for 1902.

#### FOR THE COUNTY OF WORCESTER.

JOHN BRINTON, Esq. (Chairman), Moor Hall, Stourport.
JAMES BEST, Esq., Holt Castle, Worcester.
THE REV. H. W. COVENTRY, Severn Stoke, Worcester.
HARRY E. DIXEY, Esq., M.D., Woodgate, Malvern.
G. W. GROSVENOR, Esq., Broome House, near Stourbridge.
MAJOR W. C. HILL, The Cottage, Malvern Wells.
A. R. HUDSON, Esq., Wick House, Pershore.
GENERAL SIR CHARLES C. JOHNSON, G.C.B., The Hill, Upton-on-Severn.

C. PELHAM LANE, Esq., Moundsley Hall, King's Norton, Birmingham.E. V. V. WHEELER, Esq., Newnham Court, Tenbury.THE REV. J. B. WILSON, Knightwick Rectory, Worcester.

#### FOR THE CITY OF WORCESTER.

WALTER HOLLAND, Esq., MAYOR OF WORCESTER. ALBERT BUCK, Esq., Worcester. ERNEST DAY, Esq., Worcester. JOHN MILLINGTON, Esq., Worcester.

#### Hedical Officer and Superintendent. GEO. M. P. BRAINE-HARTNELL, M.R.C.S., Eng., L.R.C.P., Lond.

# Henior Assistant Medical Officer and Deputy Huperintendent.

W. BUBB, M.R.C.S., Eng., L.R.C.P., Lond.

### Jecond Assistant Hledical Officer. J. O. VEITCH, M.B., C.M., Edin.

#### Third Assistant Medical Officer.

HAROLD B. BUTLER, M.R.C.S., Eng., L.R.C.P., Lond.

Chaplains. Treasurer. REV. S. MORGANS, B.A. ARTHUR C. CHERRY, Esq. REV. W. O. KNIGHT (R.C.)

> Clerk to the Committee of Yisitors. MR. W. PRICE HUGHES.

Asylum Clerk and Steward. Auditor. MR. J. G. HADLEY. MR. F. A. WHEELER. Digitized by the Internet Archive in 2018 with funding from Wellcome Library

https://archive.org/details/b30313533

# FIFTIETH ANNUAL REPORT

THE

#### THE COMMITTEE OF VISITORS

OF

THE COUNTY AND CITY OF WORCESTER

#### LUNATIC ASYLUM

FOR THE YEAR 1902.

Presented to the County Council of the County of Worcester and to the Town Council of the City of Worcester, pursuant to the 190th Section of the Lunacy Act, 1890.

1.-. The Committee of Visitors of the County and City Asylum now place before the Local Authorities, by whom their powers of management of the affairs of the Asylum are delegated, the 50th Annual Report which has been made to those bodies since the Asylum was opened in the month of The Committee may perhaps take the August, 1852. opportunity of referring to the extension of the Asylum since that period. The total number of Patients in the Asylum on the 1st November, 1852, the date of the last visit of the then House Committee, was 175. On the 31st December, 1902, it amounted to 1158, exclusive of the 45 Female Patients whom we have been obliged to board out; the percentage of recoveries on admission was then 3.7, it is now 39.50. The Asylum was then constructed for the reception of 202 Patients, it now accommodates no less than 1159, though, as the Councils are aware, that is not sufficient to provide for the needs of the County, it having been become necessary to embark in the erection of a new Asylum, the construction of which is about to be proceeded with. We need hardly point out that the large and growing increase in the number of our Inmates adds very much to the responsibilities of those who are entrusted with their care and management.

2.-We noticed in our last report the appointment of Mr. Harold Butler as our third assistant Medical Officer, though he was not actually appointed until after the end of the year. Mr. Butler, purely from private and family reasons was compelled in the month of September last to tender his resignation, after having been with us for about nine months. We regretted to lose his services as we found him efficient and attentive in the discharge of his duties. Mr. H. C. Manning has been appointed to fill the post which was rendered vacant by Mr. Butler's resignation. In other respects the Medical Staff remains unchanged, and we would wish to express our appreciation of the manner in which Mr. Braine-Hartnell, the Medical Superintendent, and the Assistant Medical Officers acting under him, have continued to discharge the very responsible duties which devolve upon them.

3.—A few changes have been made in the House Staff, consequent on the resignation of Mr. E. E. Doughty, the Storekeeper, on his obtaining a more lucrative appointment at the East Sussex Asylum, Mr. Thomas Parry, who had been the Medical Superintendent's Clerk, being promoted to the post vacated by Mr. Doughty, the Medical Superintendent appointing a new Clerk in Mr. Parry's place.

Our Chaplain (the Rev. S. Morgans), on receiving Church Preferment in the Diocese, resigned his appointment in the month of October last. We regret very much to lose the benefit of Mr. Morgans' services, as during the period he has filled the office of Chaplain, he has discharged his duties to our complete satisfaction. We have appointed the Rev. T. J. L. Davies to occupy the position hitherto filled by Mr. Morgans. Mr. Davies will enter upon his duties at the end of the present month of January, when Mr. Morgans leaves us. We append to this Report copies of the Annual Reports made to us, both by Mr. Morgans, and the Rev. Father Knight (the Roman Catholic Chaplain), who (like Mr. Morgans), has carried out his sacred duties faithfully and efficiently. The conduct of the Officers and Attendants has been generally satisfactory.

With the sanction of the Councils, a Superannuation allowance of £26 per annum was, in the month of February, granted to Miss M. A. Harford, late Charge Nurse, who, on account of ill health, had to resign her situation. She had been in the service of the Asylum for 13 years, and had, during that time, discharged her duties to the satisfaction of the Committee and the Medical Superintendent.

4.-The two pairs of new Cottages for the accommodation of Married Male Attendants, the erection of which was sanctioned by the Councils, and approved by H.M. Secretary of State, have been completed, and are now in the occupation of Asylum Employés. They have been found to be a great convenience, and the provision of Dwellings for Attendants and others employed at the Asylum has been, as on previous occasions, found to conduce to the engagement of more eligible persons to fill situations which become vacant in and about the Asylum. The full cost of erection of these Cottages has not yet been ascertained, but a Special Report in this respect will shortly be made to the Councils, and we have no reason to apprehend that the expenditure will exceed the estimate. The subject of providing further Cottage accommodation is under consideration, it being now found most difficult for Attendants, for whom dwellings are not provided by your Committee, to find suitable Cottages within a reasonable distance of the Asylum, and where they can be fairly accessible to their work. We shall, of course, make a full Report to the Councils should we consider it desirable, in the interests of the Asylum, to provide further Cottage accommodation.

5.—We have held the usual Monthly Meetings and one Special Meeting. The House Committee has also met as required by the Rules, when all the Patients in the Asylum have been visited by Members of our Body. The several Sub-Committees have also met as necessity arose, and we are much indebted to those Gentlemen, who have acted on the Agricultural and Engineering Sub-Committees, for the services they have rendered. The following is a Table of the Attendances of the Committee :---

Special Committe Meetings. Meeting	
John Brinton, Esq. (Chairman) 11 5	
James Best, Esq 9 6	
Rev. H. W. Coventry 13 6	
Harry E. Dixey, Esq., M.D 9 5	
G. W. Grosvenor, Esq 7 1	
Major W. C. Hill 6 5	
A. R. Hudson, Esq 8 0	
Gen. Sir Charles C. Johnson, G.C.B. 2 3	
C. Pelham Lane, Esq 12 2	
E. V. V. Wheeler, Esq 4 0	
Rev. J. B. Wilson 11 5	
The Mayor of Worcester (Walter	
Holland, Esq.) 2 2	
Albert Buck, Esq 9 4	
Ernest Day, Esq 10 3	
John Millington, Esq 7 2	

6. — Deputations from Boards of Guardians of the several Unions of the County and City having Patients in the Asylum chargeable to their respective Unions, have visited it during the year. The reports made by these Deputations express the greatest satisfaction with the manner in which the Patients are treated, and with the general management of the Asylum.

7.—In May last the Committee found it desirable that the maintenance charge then existing, of 7s. 7d., should from the 1st April last revert to the former one of 8s. 2d. per head per week, at which it is now maintained.

8.—Two of the Commissioners in Lunacy visited the Asylum on the 17th June, 1902; a copy of their Report will be found in Appendix (Schedule III.).

9.—The Accounts of the Asylum for the year ending the 31st March, 1902, were audited by Mr. W. D. Easterby, the Local Government Board District Auditor, in the month of October last, and his Report thereon was received at the end of the year. 10.—The following Table shows the number of Patients in the Asylum at the last Meeting of the House Committee in each of the following years :—

	Male.	]	Female	э.	Total.
1897	 482		609		1091
1898	 490		624		1114
1899	 515		635		1150
1900	 527		638		1165
1901	 527		654		1181
1902	 526		685		1211

In consequence of the increased and increasing number of Patients sent to the Asylum, our accommodation being, as the Councils will no doubt remember, under the regulations laid down by the Commissioners in Lunacy limited to 1159 Patients, though our latest extension was intended to provide for 1200, we have been compelled to make arrangements with two neighbouring Asylums for the reception as Out-Patients of a number of Female Patients from this Asylum, so as to provide accommodation for cases of emergency which might be sent to Powick. and to which otherwise we might have been compelled to refuse admission. We have, therefore, entered into Agreements with the Committee of Visitors of the Derby County Asylum for the reception of 30, and with the Committee of Visitors of the Northampton County Asylum for the reception of 15 Female Patients, as Out-Patients from this Asylum; to the Committee of Visitors of the first-named Asylum we pay 15s. 2d., and to the latter 14s. per head per week for each Patient.

The above numbers for the year 1902 include 30 Female Patients now in the Derby County Asylum, and 15 Female Patients now in the Northampton Asylum.

11.—We append to this Report the following :-

- I. Chaplain's (Rev. S. Morgans) Report.
- II. Roman Catholic Chaplain's Report.
- III. Report of Commissioners in Lunacy.
- IV. Table showing state of Mortgage Debt.

JOHN BRINTON,

Moor Hall, Stourport, 29th January, 1903.

CHAIRMAN,

# [SCHEDULE I.] CHAPLAIN'S REPORT (REV. S. MORGANS).

COUNTY AND CITY ASYLUM,

WORCESTER, DEC. 31st, 1902.

MR. CHAIRMAN AND GENTLEMEN,

I respectfully beg to submit to you my Annual Report as Chaplain of your Asylum for the year ending to-day.

At the beginning of the year I examined the stock of Hymn Books, Prayer Books, and Bibles, removed those that were found defective, and supplied the Wards with the following numbers of new Books: 97 Prayer Books, 111 Hymn Books, and 18 Bibles.

The Services have been duly performed every week-day morning and twice every Sunday, and Special Services have been held on Good Friday and Christmas Day. Services of a short and simple character have also been held alternately in the Centre and Annexe Hospitals for those who have not been able to attend Chapel. The Harvest Thanksgiving Services were held on October 19th, when the Rev. C. Chaytor, Rector of St. Helen's, Worcester, preached an appropriate sermon.

During the year I have celebrated the Holy Communion for the patients every month, the average number of Communicants being 37. There has been during the latter part of the year a decrease in the number of Communicants. This is accounted for by the fact that among the Patient, who have died, or been transferred to another Asylums there were a few of our regular Communicants. I have also celebrated the Holy Communion privately in the sick wards whenever necessary. The behaviour of the patients during Divine Service has been on the whole attentive and devout. A large proportion of those who attend listen with great attention to the lessons and sermon, and join heartily in the musical portions of the services.

The Holy Communion has been celebrated for Officers and Attendants 12 times during the year at 7 a.m., and the average number is 18. The offerings received at these Services amounted to £3 Ss., which has been sent to the East London Church Fund.

The number of Burials at which I have officiated during the year, in the Asylum Cemetery, has been 57.

I have visited the Wards twice a week, and occasionally the Laundry, Shops, and other places where the patients may be employed in work. My visits, whether in or out of doors, have been cordially received.

The Library is still much used and keenly appreciated, and there are few days in the year when books are not asked for or returned. The 129 modern books which have been purchased with the amount allotted on two occasions have greatly added to the value of the Library, and most of them are in constant circulation.

During the time I have been your Chaplain, two of the Staff have received the Sacrament of Baptism, 33 have been prepared for Confirmation, and, through the kindness of the late Bishop of Worcester, and the Bishop Suffragan of Coventry, the rite has been administered to them in the Asylum Chapel. It has been my privilege to institute Special Celebrations of the Holy Communion for Officers and Attendants. These have been well attended and much valued. Among Officers and Attendants there are at present 73 names on the Communicants' Roll.

You have enabled me also to renew the interior fittings and furniture of the East End of the Chapel, a list of which I enumerated in last year's Report.

I have paid some attention to the outdoor recreation of the Staff and Patients. The improvement made to the Cricket Ground has added somewhat to the enjoyment of the game, and both those who play and those who watch the matches take a keen interest in them. During the last two seasons our efforts have been attended with considerable success, and out of 16 matches played we have only suffered defeat on one occasion.

In concluding this (my last) Report allow me to heartily thank you for the great consideration you have extended to me during the  $4\frac{1}{2}$  years I have been your Chaplain. I desire also to record my appreciation of the kindness and courtesy I have received from the Medical Superintendent and the Officers of this Institution, and the ready co. operation and attention given me by the Staff in the performance of my duties.

I have the honour to be,

Your faithful and obedient Servant,

S. MORGANS,

To the Committee of Visitors, County and City Asylum, Worcester.

# [SCHEDULE II.] ROMAN CATHOLIC CHAPLAIN'S REPORT.

THE PRESBYTERY, CALLOW END, NEAR WORCESTER, JAN. 3RD, 1903.

MR. CHAIRMAN AND GENTLEMEN,

I have the honour to submit to you my Report for the past year.

On all Sundays, without exception, I have held a Service for the benefit of the Roman Catholic Patients and Staff in the Asylum. On an average throughout the year about 25 attend, and behave respectfully and reverently.

A Quarterly Mass has been celebrated in the Chapel, and I have prepared beforehand and admitted to the Sacraments such of the Patients as were capable of understanding what they were doing.

Each week I have visited either the Male or Female Wards, in rotation, and have helped the Patients to the best of my ability. On Sundays I have an opportunity of speaking for a few minutes after the Service to those who wish to see me, and to those who, by reason of working on the farm, are not so accessible during the week.

I have always visited the Wards on receiving notice of sickness, and have prepared the Patients for death, and in case of death I have buried them in the Asylum Burial Ground.

At all times I have been greatly helped in my work by the kindness and courtesy of the Medical Superintendent, the Assistant Medical Officers and the Staff of the Asylum, and I take this opportunity of thanking them.

I have the honour to be, Gentlemen,

Your obedient Servant, W. OSMUND KNIGHT, ROMAN CATHOLIC CHAPLAIN.

TO THE COMMITTEE OF VISITORS, COUNTY AND CITY ASYLUM, WORCESTER.

#### [SCHEDULE III.]

# REPORT OF COMMISSIONERS IN LUNACY.

#### WORCESTER COUNTY AND CITY ASYLUM,

#### 17th June, 1902.

This Asylum, all parts of which we inspected vesterday, continues to be overcrowded, there being 30 women over and above the number for which there is adequate accommodation. Apart from the inconvenience occasioned by this excess-to which, we think, was due the restlessness and excitement which we noticed in some parts of the Female Division-the Wards were comfortable; they were also bright and cheerful and well supplied with objects calculated to amuse and interest the patients. The Dormitories and bedding were in excellent condition throughout, but we regret to report that the two urinals on the male side which were here at the last visit have not been removed. We desire to call attention to the great importance of frequently testing the fire exits from the Dormitories. Yesterday one of these could not be opened, and we were informed that it had not been tested for four months. This interval we consider much too long.

Since our colleagues' visit the following improvements have been effected. A Cemetery has been laid out and is now in use; a Thresh's Disinfector has been provided, and, in addition to the above, we may mention that two pairs of cottages for the use of Attendants and Artizans are now in course of erection.

There are to-day on the books of this Institution the names of 1,183 Patients, of whom 524 are men, and 659 are women. Of these 39 are Private Patients, and seven are now absent on trial. There remains, therefore, in residence 1,176 Patients, all of whom we have seen and spoken with.

We can report very favourably on the dress and personal tidiness of the Patients, and also on their behaviour, which, with the exceptions on the Female side, to which we have already drawn attention, was quiet and orderly. We received, however, a very considerable number of appeals for discharge, and complaints that adequate time was not given by the Visiting Committee for the consideration of the Patients' mental condition. The other complaints which were preferred were obviously the outcome of delusions, with the following exception, to which we desire to call attention. A Male Patient complained that between 1899 and the beginning of this year the Guardians of the Pershore Union, to which Union he is chargeable, had paid no visit to this Asylum. This statement proved to be correct. To a private Female Patient we gave an interview, whose case is referred to in the Patients' Book.

The health of the Institution appears to be very satisfactory, only 15 Patients being confined to bed, of whom not more than a few were seriously ill.

The dinner, which we saw served in the Wards yesterday, consisted of pressed mutton, potatoes, and bread for the Patients in the Main Building, and Irish Stew for those in the Annexe. The latter dinner we thought very poor, it being composed mainly of potatoes mixed with a very small proportion of meat.

Of the entire Patients at present in the Asylum 1 per cent. are General Paralytic;  $18\cdot1$  per cent. are Epileptic; and  $1\cdot9$  per cent. are considered to be actively suicidal. The two classes last mentioned have the benefit of constant night supervision. 2.1 per cent. of the Patients were reported as having wetted their beds last night.

49.1 per cent. usually attend Divine Service in Chapel on Sundays, but we regret to report that for the 51 Patients who profess the Roman Catholic Faith, Mass is celebrated only once a quarter.

About 42.2 per cent. are usually present at the Associated Entertainments. 51.7 per cent. usually walk out weekly, or oftener, beyond the Asylum Estate. 28.6 per cent. usually walk out daily beyond the Airing Grounds, to which 11.5 per cent. are confined because physically unable or unwilling to go beyond them, and 10.5 per cent. because of violence or dirty habits.

Of the men  $63\cdot3$  per cent. and of the women  $67\cdot5$  per cent. are usefully employed.

Since this Asylum was last visited by two members of our Board, nearly 15 months ago, 307 Patients have been admitted, 161 discharged, 119 having recovered, 129 have died. The causes of death verified in 87.6 per cent. by P.M. Examination included 15.5 per cent. from Senile Decay, 13.1 per cent. from General Paralysis, 12.4 per cent. from Colitis, and 11.6 per cent. from Phthisis. One Patient died from Typhoid Fever. Bedsores existed at death in 11 cases, or 8.5 per cent. of the total number. There have been four Inquests, the death in each case being from natural causes.

There have been 14 serious but non-fatal casualties, due for the most part to accidental falls, two being dislocations, the rest fracture of bones.

Dysentery has recurred during the past 15 months. Since the last visit 84 Patients—50 males and 34 females have been attacked by this disease, 16 cases being fatal. No Member of the Staff has been attacked, and there is one case under treatment at the present time.

Three male Patients have recently suffered from Typhoid Fever, one with fatal results; the cause has not been ascertained.

The other zymotic affections have been one case of Erysipelas and one of German Measles.

Mechanical restraint has been employed in the case of one Patient, to prevent self injury, on six occasions for a total duration of 84 hours. 51 Patients have been secluded on 157 occasions for a total period of 805 hours.

The Staff consists of 7 men and 9 women for night duty, and 45 of the former and 51 of the latter for day duty. The number of day attendants gives 1 man for every 11½ male, and 1 woman for every 13 female Patients. These figures show therefore that the Staff is somewhat weak. The record of service is very good, only 19.2 per cent. of the men and 22 per cent. of the women having served under one year, while so many as 57.7 per cent. of the men and 30.5 per cent. of the women have been in the service of the Asylum more than five years.

No Attendant has been dismissed or allowed to resign to escape dismissal since the last visit.

The Case Books and other Medical Records continue to be very well kept.

In the absence of Mr. Braine-Hartnell, Mr. Bubb, the Senior Assistant Medical Officer, accompanied us during our inspection, and afforded us every assistance.

> HARDINGE F. GIFFARD, COMMISSIONERS SIDNEY COUPLAND, IN LUNACY.

## [SCHEDULE IV].

#### For the County. For the City. Total. £ s. d. 7,111 2 4 £ s. d. 64,000 0 0 £ s. d. 56,888 17 8 77,327 16 4 10,976 14 0 88,304 10 4 Borrowed since ..... 134,216 14 0 18,087 16 4 111,913 6 0 9,842 16 4 Principal Paid off ..... 22,303 8 0 \*8,245 0 0 ,, Remaining unpaid. 30,548 8 0

STATEMENT OF MORTGAGE DEBT.

\*£2,932 14s. 10d. stands at credit of the Loans Fund towards paying off the above balance of £8,245.


#### JOHN BRINTON,

Chairman.



## NEW BUILDINGS

# Statement showing Receipts and Payments RECEIPTS.



# ACCOUNT.

from 1st April, 1902, to 31st March, 1903.

# PAYMENTS.

Mr. C. Evans, Iron Fencing	24	0	
			3
Advertising	4	9	10
	1	17	6
	)30		

## REPAIRS

# Statement showing Receipts and Payments


## RECEIPTS.

County Council City Council Excess of weekly charge on :—	£	s.	D.	£ 624 78	s. 3 0	D. 10 5
Out County Patients Private Patients Criminal Patients Rept of Cottages	15 614 16	13	5 7 2	646 96		20
Maintenance Account, re Funerals				4	0 7	6
				-		
Balance due to Treasurer Clerk	1,135 47	18 0	9 1	1,182	18	10
				2,632	8	9

# ACCOUNT.

# from 1st April, 1902, to 31st March, 1903.

#### PAYMENTS.



### THE FIFTIETH ANNUAL REPORT

#### OF THE

# MEDICAL OFFICER & SUPERINTENDENT.

To the Committee of Visitors of the Worcester County and City Asylum.

#### MR. CHAIRMAN AND GENTLEMEN,

I beg to submit to your consideration the Annual Report on the management and condition of your Asylum for the year ending December 31st, 1902. Appended thereto are the usual statistical tables and the Financial Report for the year ending March 31st, 1903. These have been, as usual, prepared by the Asylum Clerk.

The changes that occurred among the patients were as follows:

						Males.	Females.	Total.
Number of Pa	tients in	n Asy	lum, J	anuary	1st.			
1902						525	655	1,180
Admitted						114	152	266
Discharged						57	115	172
Died						65	51	116
Number of Pat			m 31st	Decen	iber,			
1902, ir	cluding	g 45	Femal	es boa	rded			
out						517	686	1,203

These figures show a net increase of 23 patients. The men have decreased by 8, and the women have increased by 31. The average number resident was 524 males, 665 females, total 1,189.

As this is the fiftieth report I think it might be instructive to trace the growth of the Asylum from its beginning.

The Asylum was opened in August, 1852, for 200 patients. In January, 1853, there were 81 males, 97 females, total 178, in residence.

In 1856 additional accommodation was provided for 110 male and female patients.

In 1861 pressure on the female side necessitated the erection of an Infirmary Ward to contain 45 beds.

In 1863 it was found needful to open another ward for 100 females. This was for chronic well-behaved patients.

In 1867 a house was built for the then Superintendent, and his residence in the Asylum used for the Assistant Medical Officer, and 54 male patients were placed in the upper part.

In 1871 the male patients having increased, a ward was opened to contain 134 patients.

In June, 1885, the Annexe was opened for 70 males and 140 females, total 210.

In 1893 additional wards for 140 male patients were erected.

Finally, in 1898, four Dormitories and a Nurses' block were added, thus enabling two wards which were utilised as dormitories to be used as Day Rooms, and giving room for 140 more female patients.

The beds in the Asylum, at the present time, in accordance with the requirements of the Commissioners in Lunacy, ought to be for 530 males, 639 females, total 1,169.

It will thus be seen that there were 13 vacant beds on the male side, and an excess of 2 on the female side, excluding those boarded out, at the end of the year.

It may be interesting to compare the ratio of patients per 1,000 of population in the geographical County of Worcester for the years 1861 and 1901. The ratio per 1,000 was, in

1861	 	 	 1.88
1901	 	 	 2.87

These figures include all the patients in the Asylum, Workhouses, and with friends. In 1861 there were 580 patients in a population of 307,397. In 1901 there were 1402 in a population of 488,338, so that if the same ratio had obtained from 1861—1901, there ought to have been 921 instead of 1,402 insane people in the County. This shows that the insane community of Worcestershire during these 40 years has increased by 481 *beyond* or *in excess* of the number we should expect having regard to the natural increase of population.

ADMISSIONS.—Two hundred and sixty-six patients were admitted during the year—114 males and 152 females, the highest number since the opening of the Asylum. The following table shows the state of the bodily health of those admitted:

#### BODILY HEALTH OF THOSE ADMITTED.

	Males.	Females.	Total.	
In Good Bodily Health and Condition	9	14	23	
In Indifferent Health and Reduced Condition	61	108	169	
In Bad Health and Exhausted Condition	44	30	74	

Thirty-five of those admitted have been discharged "Recovered." Thirty-one have died. Ten males and 28 females have been under Asylum treatment on a previous occasion.

DISCHARGES.—Ninety-six patients were discharged "Recovered," being at the rate of 36.79 males, 41.60 females; total 39.50 per cent. on number admitted excluding transfers from other Asylums. This is 4 per cent. lower than last year, but equal to that for all the Asylums for England and Wales for 1901.

DEATHS.—The deaths numbered 116, and the rate calculated on the daily average number resident was 9.75 per cent., being slightly higher than last year. Colitis caused the death of 8 males and 8 females.

The following is a short summary of the causes of death. Full details will be found in Table V.

#### SUMMARY OF CAUSES OF DEATH.

		Males.	Females.	Total.
Diseases of Brain and Spinal Cord	 	20	9	29
", Heart and Lungs	 	20	19	39
,, Abdominal Organs	 	10	13	23
Senile Degeneration	 	11	8	19
Other Causes	 	4	2	6

Post-Mortem examinations were made in 94 out of 116 deaths.

PRIVATE PATIENTS.—The private patients were 7 less at the end of the year. Twelve, including one criminal, were admitted, 11 were discharged, 6 died, 4 were transferred from pauper to private, and 2 from private to pauper class. INQUEST.—One inquest was held during the year. The Jury returned the following verdict: "That the said J.F. died from Syncope and Cerebral Tumour."

ACCIDENTS.—The accidents have been more numerous during the past year. Four were fractures of ribs, two of the lower jaw, four of the hip, two of the leg, one of the arm, one of a finger, two were dislocation of the shoulder, and one man lost an eye through a piece of iron flying up into it while at his work. All these were either the result of accident or from the violence of other patients. They were reported to your Committee from time to time as they happened.

ESCAPES.—Four patients escaped during the year, and were all re-captured in a short time, except one man who avoided re-capture for the statutory period. His name was consequently removed from the books.

HEALTH.—Two male Attendants and five male patients were attacked with Measles. Two male patients developed Typhoid Fever, from which one died. The origin of the infection could not be discovered. Two male patients had Scarlet Fever. The source of infection was not traced, but Scarlet Fever was prevalent in the neighbourhood at the time. Influenza has been rife among the Staff, and some of the patients have suffered. Twenty-five male and 46 female patients have had Colitis. A female patient was found to be suffering from Cancer of the Breast. Amputation was performed by Mr. Bubb. She made a good recovery.

BIRTH.—A married female patient was confined a fortnight after her admission. She still remains a patient.

STAFF.-Mr. H. B. Butler resigned the post of 3rd Assistant Medical Officer to go into private practice. Mr. H. C. Manning was appointed in his place. The Rev. S. Morgans, the Chaplain, resigned his post on obtaining preferment in the Diocese. Both these Officers carried with them the good wishes of the Staff for their success in their new spheres of work. The Rev. T. J. L. Davies was appointed Chaplain, and enters on his work early in 1903. Mr. E. E. Doughty, Storekeeper, was appointed Storekeeper to the Hayward's Heath Asylum. Mr. Parry, Superintendent's Clerk, was promoted to the vacant post, and Mr. Jackson became Superintendent's Clerk. Mary Ann Harford, Charge Nurse, who had been ill for some time and had to resign, was granted by your Committee a pension of £26 a year. This has been confirmed by the Councils of the County and City. One Male Attendant and the Cook at the Centre Building resigned through ill health. The latter, I regret to say, has since died.

W. A. Jones, Senior Attendant in the Male Hospital, I am sorry to have to report, developed Pneumonia and died after a few days' illness. Several of the Charge and Senior Nurses left to be married, and many resigned owing to restlessness and want of change. Attendant W. Stevens returned from the War and was re-instated by your Committee in his old post.

My thanks are due to my Medical Colleagues for the great interest they exhibit in the welfare of the patients, and for their loyal assistance on all occasions. The other Officers continue to exercise great care over their several departments of work.

The following is a numerical statement of the Staff :--

NUMERICAL	STATEMENT OF	THE STAFF.
-----------	--------------	------------

	Males.	Females.	Total.
Superintendent and Medical Officer	1		1
Assistant Medical Officers	3		3
Other Officers	8	4	12
Ward Attendants (including five Artizan			
Attendants)	45	52	97
Ward Night Attendants	7	9	16
Tradesmen and Artizan Attendants who do			
no Ward Duty	10		10
Storekeeper's and Engineer's Assistants,			
Stokers, &c	11		11
Gardeners and Farm Servants	15		15
Porters, Cooks, Laundry Maids, and other			
Domestic Servants	2	14	16

COMMISSIONERS IN LUNACY.—Mr. Giffard and Dr. Coupland, two of the Members of the Board of the Commissioners in Lunacy, paid their annual visit on 16th and 17th of June. The Report has already been under your notice.

GENERAL MATTERS.—The charge for patients, which had previously been 7s. 7d. was raised from April 1st, 1902, to 8s. 2d. per head per week.

The average weekly cost per patient for the year ending March 31st, 1903, was 7s. 11gd.

Owing to the prevalence of Small Pox in the County your Committee decided to have those of the patients and Staff vaccinated who had not been done a few years ago. This has been carried out, and the result as regards successful vaccination was very good.

Your Committee have been good enough to grant an extra week's holiday to all members of the Day Staff of 12 years' service, and to those Night Nurses and Attendants of like standing, two instead of one night a quarter. This has been much appreciated. Owing to the difficulty in finding houses for the married Attendants, your Committee obtained the sanction of the Councils to build four Cottages at Wick's Close, which were occupied in November last.

The Coronation Festivities were interfered with by the weather, and, in consequence, the Sports were held on August 11th, in Pursers, instead of on the day originally fixed. 397 males and 515 female patients were present; a very enjoyable afternoon was spent.

In consequence of the overcrowding on the female side, your Committee entered into an agreement with the Committees of the Derby and Northampton County Asylums for the reception of 30 and 15 female patients. They were duly transferred in December last.

The following Boards of Guardians have visited the Asylum :-Bromsgrove, Dudley, Droitwich, Evesham, Kidderminster, King's Norton, Martley, Pershore, Shipston-on-Stour, Solihull, Stourbridge, Tewkesbury, Upton-on-Severn, West Bromwich, and Worcester. We would gladly welcome a visit from every Union sending patients to the Asylum.

The Farm shows a profit of  $\pounds 1,126$  10s. 5d. This is due to an increase of stock, and to the value of the produce sent in to the Asylum having been much more than in any previous year.

In conclusion, I beg to tender my thanks to your Committee for the kind consideration and assistance which you have always afforded me.

I am, Mr. Chairman and Gentlemen,

Your obedient Servant,

GEO. M. P. BRAINE-HARTNELL.

May 2nd, 1903.

# STATISTICAL

AND

# MEDICAL TABLES

1903.

#### TABLE I.

Showing the Admissions, Re-admissions, Discharges, and Deaths during the year ending 31st December, 1902.

	M.	F.	т.	М.	F.	т.
In Asylum January 1st, 1902 Cases admitted— First admissions Not first admissions	104 10	124 28	228 38	525	655	1180
Total cases admitted during the year				114	152	266
Total cases under care during the year				639	807	1446
Cases discharged — Recovered Relieved Not improved Died Total cases discharged and died during the year	39 9 9 65	57 6 52 51	96 15 61 116	122	166	288
Remaining in the Asylum 31st } December, 1902				517	641	1158
Average number resident during } the year				524	665	1189
Persons * under care during the year +				635 114 39 8 13	803 150 56 15 50	1438 264 95 23 63

\* Persons, i.e , separate persons in contradistinction to "cases" which may include the same individual more than once.

+ Total cases, minus re-admissions of patients discharged during the current year,

 $\ddagger$  Patients transferred from one asylum, &c., to another, even when re-certified, are regarded as transfers.

## TABLE IA.

Showing (1) the Previous Attacks among Persons admitted during the year 1902, and (2) the number of Times they had previously Recovered in this or any Asylum.

(1) NUMBER OF PREVIOUS ATTACKS.		PERSONS.						
		Male.		Female.		Total.		
Have had 1 attack	. 1	6	22		38			
,, 2 attacks		2	12		14			
,, 3 ,,				1	1			
,, 4 ,,			1		1			
" 5 ", or more		••						
,, several attacks		2		2	4			
(2) Number of Times Patients Recovered.			T. M. F. T.					
	M.	F.	1.	M.				
Once	. 7	15	22					
Twice		7	7					
Three		1	1					
Four								
Five								

\* This information is not given owing to the impossibility of supplying it with accuracy.

## TABLE II.

# Showing the Admissions, Re-admissions, Discharges, and Deaths from the opening of the Asylum to the 31st December, 1902.

	M.	F.	T.	M.	F.	Т.
Persons admitted during the period of 50 years and 4 months	3757	3708	7495			
Re-admissions	498	649	1147			
Total Cases admitted				4285	4357	8642
Discharged Cases : Recovered Relieved Not improved	$1197 \\ 263 \\ 362$	$1613 \\ 255 \\ 320$	$2810 \\ 518 \\ 682$			
Died	1946	1528	3474			
Total Cases discharged and died since the opening of the Asylum }				3768	3716	7484
Remaining 31st December, 1902				517	641	1158
Average number resident during the 50.39 years }				312	394	706
Transferred to the Asylum	1			424	376	800
,, from the Asylum			2 /	450	398	848

# TABLE IIA.

Showing the Admissions and Recoveries of Persons\* from 11th August, 1852, to the present date, 31st December, 1902. (50.39 years.)

HISTORY OF RECOVERIES OF PERSONS.					The same only omit- ting all Persons transferred from other Asylums, &c.			
	M.	F.	Т.	М.	F.	Т.		
Persons admitted during the 50.39 years }	3787	3708	7495					
Of whom were discharged re- covered during the same period, being 30°3 per cent. of <i>Persons</i> admitted	992	1281	2273					
Of whom were re-admitted re- lapsed + }	250	358	608					
Leaving recovered <i>Persons</i> who have not relapsed }	742	923	1665					
Relapsed Persons discharged } recovered }	101	136	237					
Net    recovered <i>Persons</i> being 25.3 per cent. of persons admitted	843	1059	1902					

\* Persons, *i.e.*, separate persons in contradistinction to *Cases* which may include the same individual more than once.


Re-admission applies only to re-admission into this Asylum.

+ i.e., Persons who have relapsed one or more times.

‡ i.e., After last re-admission, if relapsed more than once.

|| *i.e.*, Recovered persons same at the present time so far as the Asylum statistics show.

¶ This information is not given owing to the impossibility of supplying it with accuracy.



#### TABLE III.

Dates.	Ad	mitte	a	- main	and a	÷	Dise	harge	ed.	· · ·				Died			nained			verag		Per	-cent of	age	Per-	centa	
				Rec	over	ed.	Re	lieve	d.	Not	Impr	oved		Dieu	1011	clos	e of Y	lear.		sider			nissio	ons.		age N Resid	
From Aug. 11th	Males.	Females.	Total.	Males.	Females.	Total.	Males.	Females.	Total.	Males.	Females.	Total.	Males.	Females.	Total.	Males.	Females.	Total.	Males.	Females.	Total.	Males.	Females.	Total.	Males.	Females.	Total.
to Dec. 31st, 1852	79 855 106 90 98 80 80 80 80 80 80 80 80 80 80 80 80 80	74 82 85 82 70 83 83 83 83 87 77 103 86 87 103 80 88 87 102 108 82 112 108 82 112 108 82 112 108 82 108 82 80 108 108 83 83 83 83 83 83 83 83 83 83 83 83 83	192 97 88 101 120 120 122 130 0 155 159 170 0 155 156 156 156 156 156 174 155 174 155 174 155 174 155 174 155 174 155 174 155 174 155 176 176 160 172 180 160 172 180 160 172 180 160 172 180 160 172 174 175 174 180 166 172 201 188 10 199 199 201 215 25 209 201 215 225 247 225 247 225 247 225 247 225 247 225 247 225 247 225 247 225 247 225 247 225 247 225 247 225 247 225 247 225 247 225 247 225 247 225 247 247 247 247 247 247 247 247 247 247	-	$\begin{array}{c} 2\\ 16\\ 14\\ 19\\ 9\\ 26\\ 20\\ 24\\ 31\\ 22\\ 24\\ 31\\ 22\\ 23\\ 43\\ 35\\ 37\\ 31\\ 39\\ 36\\ 28\\ 27\\ 31\\ 35\\ 37\\ 31\\ 35\\ 37\\ 34\\ 34\\ 44\\ 29\\ 6\\ 34\\ 35\\ 37\\ 42\\ 23\\ 29\\ 40\\ 0\\ 37\\ 7\\ 49\\ 9\\ 50\\ 37\\ 7\\ 49\\ 39\\ 40\\ 30\\ 50\\ 37\\ 7\\ 49\\ 9\\ 50\\ 37\\ 7\\ 40\\ 9\\ 50\\ 37\\ 7\\ 40\\ 9\\ 10\\ 10\\ 10\\ 10\\ 10\\ 10\\ 10\\ 10\\ 10\\ 10$	$\begin{array}{c} 7\\ 25\\ 222\\ 388\\ 42\\ 299\\ 313\\ 388\\ 42\\ 46\\ 500\\ 56\\ 579\\ 67\\ 52\\ 554\\ 666\\ 657\\ 64\\ 662\\ 557\\ 64\\ 662\\ 557\\ 64\\ 662\\ 557\\ 64\\ 662\\ 557\\ 64\\ 662\\ 557\\ 64\\ 662\\ 557\\ 64\\ 662\\ 557\\ 64\\ 653\\ 568\\ 557\\ 799\\ 799\\ 796\\ 96\\ 74\\ 63\\ 557\\ 799\\ 799\\ 796\\ 87\\ 796\\ 796\\ 796\\ 796\\ 706\\ 706\\ 706\\ 706\\ 706\\ 706\\ 706\\ 70$	225712453437521921311426114521653112462214341113232276223759	335 i 247774431 137555 153255749777535 1231111747672653438186	$\begin{array}{ c c c c c c c c c c c c c c c c c c c$	$\begin{array}{c} 1 \\ 1 \\ 1 \\ 2 \\ 3 \\ 3 \\ 1 \\ 1 \\ 2 \\ 2 \\ 3 \\ 4 \\ 1 \\ 2 \\ 2 \\ 2 \\ 4 \\ 2 \\ 1 \\ 1 \\ 2 \\ 2 \\ 2 \\ 2 \\ 4 \\ 2 \\ 1 \\ 1 \\ 2 \\ 2 \\ 2 \\ 2 \\ 4 \\ 2 \\ 1 \\ 1 \\ 2 \\ 2 \\ 2 \\ 2 \\ 2 \\ 2 \\ 2$	$\begin{array}{c} \vdots 2 \\ \vdots \\ \vdots \\ \vdots \\ \vdots \\ 1 \\ 1 \\ 1 \\ 1 \\ 1 \\ 1$	1 3 : : 2 3 1 2 0 2 3 3 4 2 4 12 4 9 4 21 0 5 32 2 4 : : 24 3 2 4 33 2 9 7 2 6 5 9 12 5 3 3 7 2 4 1 3 3 2 5 7 20 9 7 161	$\begin{array}{ c c c c c c c c c c c c c c c c c c c$	51	4 31 51 33 0 29 8 40 0 41 54 57 0 77 8 16 157 55 22 87 98 60 91 66 86 70 92 7 16 68 69 92 57 57 29 66 94 75 66 91 108 108 109 128 816 100 100 100 100 100	81 102 104 116 157 159 172 261 290 296 290 296 313 352 290 296 313 352 349 3352 349 3352 349 343 355 309 340 347 358 349 344 345 359 340 347 352 349 344 345 352 344 345 352 364 373 344 345 355 309 340 347 355 309 340 355 355 309 340 355 355 355 309 340 347 355 355 309 340 347 355 355 355 355 357 340 347 355 355 357 340 355 357 357 357 357 357 357 357 357 357	$\begin{array}{c} 114\\ 123\\ 135\\ 161\\ 179\\ 215\\ 236\\ 329\\ 332\\ 351\\ 329\\ 332\\ 351\\ 354\\ 365\\ 379\\ 335\\ 364\\ 3356\\ 379\\ 335\\ 364\\ 3356\\ 401\\ 422\\ 442\\ 442\\ 442\\ 442\\ 442\\ 442\\ 44$	1788 2211 218 2230 2511 318 4408 4408 4408 4408 4408 4408 4408 44	69 90 104 110 114 124 264 265 221 1254 2254 2253 2255 2253 2255 2253 2255 2253 2255 2253 2255 2253 2255 2253 2255 2253 2255 2253 2255 2253 2255 2253 2255 2555 2555 25555 2555 25555 2555 2555 2555 2555 2555 2555 2555 2555 25555	112	1946 216 231 244 273 330 362 359 417 435 558 603 627 633 627 739 755 7747 775 7747 775 7747 775 7747 775 853 919 8852 8876 8852 8876 8852 8876 8852 8876 8852 8876 8852 8876 8852 8876 8852 8876 8852 8876 8852 8876 8852 8876 8852 8876 8852 8876 8852 8876 8852 8876 8852 8876 8852 8876 8852 8876 8852 8876 8852 8877 8852 8876 8852 8876 8852 8876 8852 8877 8852 8876 8852 8876 8852 8877 7771 7771 7771 7771 7771 7771 777	$\begin{array}{c} 1958\\ 35293\\ 2430\\ 300\\ 3295\\ 8\\ 300\\ 3295\\ 8\\ 371\\ 1\\ 380\\ 8\\ 8\\ 8\\ 8\\ 7\\ 6\\ 1\\ 1\\ 7\\ 1\\ 1\\ 1\\ 2\\ 1\\ 1\\ 1\\ 1\\ 1\\ 1\\ 1\\ 1\\ 1\\ 1\\ 1\\ 1\\ 1\\$	$\begin{array}{c} 3558602298622910101010101010101010101010$	$\begin{array}{c} 2570 \\ \hline 8 \\ 8 \\ 3322 \\ 375 \\ 533 \\ 288 \\ 3390 \\ 0 \\ 280 \\ 6 \\ 4 \\ 280 \\ 6 \\ 6 \\ 4 \\ 280 \\ 6 \\ 6 \\ 4 \\ 280 \\ 6 \\ 6 \\ 6 \\ 1 \\ 4 \\ 280 \\ 6 \\ 6 \\ 1 \\ 1 \\ 1 \\ 1 \\ 1 \\ 1 \\ 1 \\ 1$	$\begin{array}{c} 25 \cdot 6 \\ 21 \cdot 8 \\ 9 \cdot 4 \\ 16 \cdot 0 \\ 9 \cdot 4 \\ 16 \cdot 0 \\ 112 \cdot 4 \\ 16 \cdot 0 \\ 113 \cdot 2 \\ 113 \cdot 5 $	$\begin{array}{c} 115334\\ 122234\\ 10076777\\ 116804\\ 56816877871\\ 437657844663335873\\ 648534582557\\ 5911568534965759\\ 1156533496555867\\ 5911568534965558\\ 595677881\\ 18766759\\ 1156853496\\ 597687359\\ 118766\\ 59768735\\ 118766\\ 59768735\\ 118766\\ 59768735\\ 11876\\ $	$\begin{array}{c} 23693.668500.778500.77899981088088888888888888$
Total	428	5 435	7 8642	1197	1613	2810	263	255	518	362	520	002	1010	1010	1	C	entage							121-221			

Showing the Admissions, Discharges, and Deaths, with the Mean Annual Mortality and proportion of Recoveries per cent. of the Admissions for each year since the Opening of the Asylum, 11th August, 1852.

During the years so marked there were resident :--s.-30 Male Patients from the Bedford Asylum. .-30 Female " Abergavenny Asylum. .-30 " " Oxford Asylum. .-45 " " Asylum. .-45 Male Patients from the Durham Asylum. .-12 " and 30 Female Patients from the Northampton Asylum. .-20 " Patients from the Stafford Asylums. n.-25 Male and 30 Female Patients belonging to the County and City of Worcester, boarded out at the Rubery Hill Asylum.
o.-25 , and 30 Female Patients from the Essex Asylum.
p.-29 , Patients belonging to the County and City of Worcester, boarded out at the Derby Borough Asylum.
q.-55 , Patients belonging to the County and City of Worcester boarded out, 30 at the Derby Borough Asylum and 25 at the Joint Counties' Asylum, Abergavenny.
r.-25 , Patients belonging to the County and City of Worcester, boarded out at the Joint Counties' Asylum, Abergavenny.
r.-26 , and 30 Female Patients from the Stafford Asylum.
t.-45 Female Patients belonging to the County and City of Worcester boarded out, 30 at Derby Cu ny Asylum, and 15 at Northampton County Asylum. -24 -15 -12 -20 -30 ... and '5 Female Patients' belonging to the County and City of Worcester boarded out at the Rubery Hill Asylum.

#### TABLE IV.

Years.	1	A	dmi	ttee	d.	1		Of	each	Yea	r's A Died	dmi dur	ssion	s Di 1902.	scha	rged	and	1 -	1	Total	Dis	cha	Adu	and nissi	Die ons.	d of	f ead	h Ye	ar's	_		h Ye	tar's
1 1 20000000000000000000000000000000000		ew ses.	la	Reapse	bd.	1.2	Re	cove	red.	R	eliev	red.	11	Not		1.4	Died	- 14	Re	covered	L	B	eliev	ed.	Im	Not		100	Died.		31st	Dec r, 19	ens-
	M.	F		Lase		Total.	M.	F.	Total.	М.	F.	Total.	M.	F.	Total.	<b>M</b> .	F.	Total.	М.	F	Total.	M.	F.	Total.	M.	F.	Total.	M.	F.	Total.	M.	F.	Total.
1852         1853         1854         1855         1856         1857         1858         1859         1859         1860         1861         1862         1863         1864         1865         1866         1867         1868         1869         1870         1871         1872         1873         1874         1875         1876         1877         1878         1879         1878         1878         1880         1881         1882         1884         1885         1886         1887         1888         1885         1890         1891         1892         1893         1894         1895         1896         1897         1838         1899         1901         1902 <t< td=""><td>51           388           47           366           556           566           667           677           777           777           777           777           777           777           777           777           777           777           777           777           777           777           777           100           99           777           777           777           777           777           777           777           777           777           100           99           97           100           92           100           92           100           110           110</td><td></td><td><math display="block">\begin{array}{c} 43\\ 444\\ 45\\ 365\\ 557\\ 661\\ 365\\ 565\\ 660\\ 660\\ 660\\ 660\\ 553\\ 775\\ 562\\ 667\\ 666\\ 688\\ 889\\ 978\\ 899\\ 103\\ 899\\ 1121\\ 1124\\ </math></td><td>15</td><td>23331153857121111140914312517516166177516166177516166177516166177516166177516161331138111581001149133198815581000114913329881558100000000000000000000000000000000</td><td><math display="block">\begin{array}{c} 1992\\ 977\\ 888\\ 1011\\ 800\\ 922\\ 1200\\ 132\\ 130\\ 140\\ 155\\ 156\\ 156\\ 156\\ 156\\ 156\\ 156\\ 156</math></td><td></td><td></td><td></td><td></td><td></td><td></td><td></td><td></td><td><math display="block">\begin{array}{c} \vdots \\ \vdots </math></td><td></td><td><math display="block"> \begin{array}{c} 1 \\ 1 \\ 1 \\ 1 \\ 1 \\ 1 \\ 2 \\ 2 \\ 2 \\ 2 \\ 2 \\ 2 \\ 2 \\ 2 \\ 2 \\ 2</math></td><td><math display="block">\begin{array}{c} 2\\ \vdots\\ \vdots\\</math></td><td>53 30 15</td><td><math display="block">\begin{array}{c} 14\\ 17\\ 22\\ 16\\ 11\\ 17\\ 23\\ 29\\ 27\\ 26\\ 33\\ 24\\ 28\\ 29\\ 27\\ 26\\ 33\\ 42\\ 29\\ 29\\ 32\\ 43\\ 9\\ 45\\ 28\\ 39\\ 45\\ 39\\ 45\\ 39\\ 45\\ 39\\ 45\\ 33\\ 34\\ 46\\ 30\\ 9\\ 29\\ 18\\ 39\\ 42\\ 37\\ 31\\ 41\\ 42\\ 45\\ 36\\ 39\\ 42\\ 37\\ 31\\ 41\\ 42\\ 45\\ 36\\ 35\\ 36\\ 33\\ 52\\ 20\\ 7\\ 1613\\ 2\end{array}</math></td><td><math display="block">\begin{array}{c} 99855623523341554478655068747558564537559956450468570669577707682823345564506874755856457559956450665777076828235664565777076828235665766672682356657666726823566576667268235665766672682356657666726823566576667268235665766672682356657666726823566576667268235665766672682356657666726823566576667268235665766672682356657666726823566576672682355657667268235565766726823556576672682355657667268235565766726823556565766726823556576672682355657667268235565766726823556576672682355657667268235565766726823556576672682355565657667268235555656576672682355556565657667268235555656565766726823555565656576672682355556565657667268235555656565766726823555555555656565766766726823555565656566576676672682355555555555555555555555555555555555</math></td><td><math display="block">\begin{array}{c} 7\\ 12\\ 13\\ 5\\ 10\\ 4\\ 7\\ 4\\ 3\\ 5\\ 4\\ 3\\ 5\\ 4\\ 3\\ 16\\ 7\\ 7\\ 10\\ 9\\ 9\\ 1\\ 10\\ 9\\ 1\\ 10\\ 2\\ 5\\ 5\\ 5\\ 5\\ 6\\ 6\\ 6\\ 6\\ 6\\ 7\\ 7\\ 7\\ 7\\ 1\\ 1\\ 1\\ 0\\ 0\\ 0\\ 1\\ 0\\ 0\\ 0\\ 0\\ 0\\ 0\\ 0\\ 0\\ 0\\ 0\\ 0\\ 0\\ 0\\</math></td><td>3 4 4 1 4 1 4 7 6 2 15 6 3 5 0 1 5 7 3 3 6 4 0 6 6 9 5 6 6 3 2 9 7 2 2 2 6 5 5 5 3 5 2 6 6 4 3 4 5 5 8 5 3 3 5 2 6 4 4 5 5 8 5 3 3 5 2 6 4 4 5 5 8 5 3 3 5 2 6 4 4 5 5 8 5 3 3 5 2 6 4 4 5 5 8 5 3 3 5 2 6 4 4 5 5 8 5 3 5 2 6 4 4 5 8 5 3 5 3 5 2 6 4 4 5 8 5 3 5 3 5 2 6 4 4 5 8 5 3 5 3 5 2 6 4 4 5 8 5 3 5 3 5 2 6 4 4 5 8 5 3 5 3 5 2 6 4 4 5 8 5 3 5 3 5 2 6 4 4 5 8 5 3 5 3 5 2 6 4 4 5 8 5 3 5 3 5 2 6 4 4 5 8 5 3 5 3 5 2 6 4 4 5 8 5 3 5 3 5 2 6 4 4 5 8 5 3 5 3 5 2 6 4 4 5 8 5 3 5 3 5 2 6 4 4 5 8 5 3 5 3 5 2 6 4 4 5 8 5 3 5 3 5 2 6 4 5 8 5 3 5 3 5 2 6 4 5 8 5 3 5 3 5 2 6 4 5 8 5 3 5 3 5 2 6 4 5 8 5 3 5 3 5 2 6 5 4 5 8 5 3 5 3 5 2 6 5 4 5 8 5 3 5 3 5 2 6 5 5 5 8 5 5 3 5 2 6 5 5 5 8 5 5 3 5 2 6 5 5 5 8 5 5 3 5 2 6 5 5 5 8 5 5 5 5 5 8 5 5 8 5 5 5 5 8 5 5 5 8 5 5 5 5 5 8 5 5 5 8 5 5 5 5 8 5 5 5 5 8 5 5 5 8 5 5 5 5 5 8 5 5 5 5 8 5 5 5 5 8 5 5 5 5 5 8 5 5 5 5 5 8 5 5 5 5 5 5 5 5 5 8 5</td><td><math display="block">\begin{array}{c} 111\\8\\8\\2\\9\\9\\12\\2\\3\\7\\7\\9\\12\\2\\3\\3\\1\\8\\2\\2\\1\\1\\1\\3\\1\\8\\2\\2\\2\\1\\1\\1\\1\\2\\1\\3\\1\\8\\2\\2\\2\\1\\1\\1\\1\\2\\1\\3\\1\\1\\2\\1\\3\\1\\1\\1\\2\\1\\3\\1\\1\\1\\2\\1\\3\\1\\1\\1\\2\\1\\3\\1\\1\\1\\2\\1\\3\\1\\1\\1\\2\\1\\3\\1\\1\\1\\2\\1\\3\\1\\1\\1\\2\\1\\3\\1\\1\\1\\2\\1\\3\\1\\1\\1\\2\\1\\3\\1\\1\\1\\2\\1\\3\\1\\1\\1\\2\\1\\3\\1\\1\\1\\2\\1\\1\\1\\2\\1\\1\\1\\1</math></td><td>2 3 15 9 11 8 4 15 3 10 7 5 6 11 28 13 18 13 275 5 2 28 13</td><td><math display="block"> \begin{array}{c} 11 \\ 14 \\ 7 \\ 3 \\ 25 \\ 7 \\ 11 \\ 4 \\ 5 \\ 11 \\ 8 \\ 8 \\ 8 \\ 3 \\ 3 \\ \end{array} </math></td><td><math display="block">\begin{array}{c} 7 \\ 4 \\ 1 \\ 1 \\ 1 \\ 4 \\ 19 \\ 1 \\ 6 \\ 2 \\ 4 \\ 2 \\ 16 \\ 25 \\ 5 \\ 4 \\ 13 \\ 8 \\ 8 \\ 22 \\ 7 \\ 19 \\ 16 \\ 14 \\ 18 \\ 13 \\ 11 \\ 15 \\ 10 \\ 13 \\ 11 \\ 18 \\ 587 \\ 22 \\ 297 \\ 214 \\ 7 \\ 212 \\ 12 \\ 6 \\ 13 \\ 14 \\ 15 \\ 10 \\ 10 \\ 10 \\ 10 \\ 10 \\ 10 \\ 10</math></td><td><math display="block">\begin{array}{c} 64\\ 33\\ 20\\ 28\\ 26\\ 25\\ 29\\ 47\\ 35\\ 32\\ 45\\ 52\\ 35\\ 45\\ 52\\ 35\\ 45\\ 32\\ 47\\ 35\\ 35\\ 52\\ 35\\ 35\\ 52\\ 34\\ 45\\ 46\\ 40\\ 0\\ 39\\ 48\\ 33\\ 35\\ 54\\ 44\\ 44\\ 44\\ 41\\ 32\\ 42\\ 42\\ 32\\ 42\\ </math></td><td><math>\begin{array}{c} 30\\ 51\\ 33\\ 22\\ 21\\ 27\\ 26\\ 38\\ 25\\ 36\\ 27\\ 43\\ 23\\ 22\\ 30\\ 23\\ 0\\ 14\\ 7\\ 14\\ \end{array}</math></td><td><math display="block">\begin{array}{c} 140\\ 56\\ 40\\ 55\\ 51\\ 57\\ 53\\ 59\\ 62\\ 66\\ 88\\ 70\\ 77\\ 84\\ 86\\ 68\\ 70\\ 78\\ 48\\ 68\\ 70\\ 78\\ 68\\ 79\\ 68\\ 79\\ 68\\ 79\\ 68\\ 79\\ 68\\ 72\\ 75\\ 54\\ 56\\ 68\\ 70\\ 68\\ 88\\ 70\\ 70\\ 68\\ 88\\ 70\\ 70\\ 68\\ 88\\ 70\\ 68\\ 88\\ 70\\ 70\\ 68\\ 88\\ 80\\ 66\\ 66\\ 66\\ 68\\ 88\\ 80\\ 88\\ 80\\ 80\\ 88\\ 80\\ 80\\ 80\\ 8</math></td><td><math display="block">\begin{array}{c} 1 \\ \vdots \\ \vdots \\ \vdots \\ \vdots \\ 1 \\ \vdots \\ 1 \\ \vdots \\ 1 \\ \vdots \\ 3 \\ 4 \\ 2 \\ 2 \\ 2 \\ 6 \\ 6 \\ 6 \\ 5 \\ 6 \\ 6 \\ 6 \\ 1 \\ 9 \\ 5 \\ 5 \\ 7 \\ 6 \\ 6 \\ 8 \\ 6 \\ 1 \\ 9 \\ 5 \\ 5 \\ 7 \\ 6 \\ 6 \\ 8 \\ 6 \\ 1 \\ 9 \\ 1 \\ 1 \\ 1 \\ 2 \\ 2 \\ 2 \\ 2 \\ 2 \\ 5 \\ 3 \\ 3 \\ 0 \\ 1 \\ 1 \\ 1 \\ 1 \\ 1 \\ 2 \\ 2 \\ 2 \\ 2 \\ 2</math></td><td><math display="block">\begin{array}{c} 10\\ 10\\ 10\\ 14\\ 9\\ 10\\ 13\\ 7\\ 20\\ 16\\ 15\\ 14\\ 18\\ 24\\ 25\\ 32\\ 41\\ 51\\ 56\\ 113\\ \end{array}</math></td><td>58 40 39 44 41 61 57 71 81 107 184</td></t<>	51           388           47           366           556           566           667           677           777           777           777           777           777           777           777           777           777           777           777           777           777           777           777           100           99           777           777           777           777           777           777           777           777           777           100           99           97           100           92           100           92           100           110           110		$\begin{array}{c} 43\\ 444\\ 45\\ 365\\ 557\\ 661\\ 365\\ 565\\ 660\\ 660\\ 660\\ 660\\ 553\\ 775\\ 562\\ 667\\ 666\\ 688\\ 889\\ 978\\ 899\\ 103\\ 899\\ 1121\\ 1124\\ $	15	23331153857121111140914312517516166177516166177516166177516166177516166177516161331138111581001149133198815581000114913329881558100000000000000000000000000000000	$\begin{array}{c} 1992\\ 977\\ 888\\ 1011\\ 800\\ 922\\ 1200\\ 132\\ 130\\ 140\\ 155\\ 156\\ 156\\ 156\\ 156\\ 156\\ 156\\ 156$									$\begin{array}{c} \vdots \\ \vdots $		$ \begin{array}{c} 1 \\ 1 \\ 1 \\ 1 \\ 1 \\ 1 \\ 2 \\ 2 \\ 2 \\ 2 \\ 2 \\ 2 \\ 2 \\ 2 \\ 2 \\ 2$	$\begin{array}{c} 2\\ \vdots\\ \vdots\\$	53 30 15	$\begin{array}{c} 14\\ 17\\ 22\\ 16\\ 11\\ 17\\ 23\\ 29\\ 27\\ 26\\ 33\\ 24\\ 28\\ 29\\ 27\\ 26\\ 33\\ 42\\ 29\\ 29\\ 32\\ 43\\ 9\\ 45\\ 28\\ 39\\ 45\\ 39\\ 45\\ 39\\ 45\\ 39\\ 45\\ 33\\ 34\\ 46\\ 30\\ 9\\ 29\\ 18\\ 39\\ 42\\ 37\\ 31\\ 41\\ 42\\ 45\\ 36\\ 39\\ 42\\ 37\\ 31\\ 41\\ 42\\ 45\\ 36\\ 35\\ 36\\ 33\\ 52\\ 20\\ 7\\ 1613\\ 2\end{array}$	$\begin{array}{c} 99855623523341554478655068747558564537559956450468570669577707682823345564506874755856457559956450665777076828235664565777076828235665766672682356657666726823566576667268235665766672682356657666726823566576667268235665766672682356657666726823566576667268235665766672682356657666726823566576667268235665766672682356657666726823566576672682355657667268235565766726823556576672682355657667268235565766726823556565766726823556576672682355657667268235565766726823556576672682355657667268235565766726823556576672682355565657667268235555656576672682355556565657667268235555656565766726823555565656576672682355556565657667268235555656565766726823555555555656565766766726823555565656566576676672682355555555555555555555555555555555555$	$\begin{array}{c} 7\\ 12\\ 13\\ 5\\ 10\\ 4\\ 7\\ 4\\ 3\\ 5\\ 4\\ 3\\ 5\\ 4\\ 3\\ 16\\ 7\\ 7\\ 10\\ 9\\ 9\\ 1\\ 10\\ 9\\ 1\\ 10\\ 2\\ 5\\ 5\\ 5\\ 5\\ 6\\ 6\\ 6\\ 6\\ 6\\ 7\\ 7\\ 7\\ 7\\ 1\\ 1\\ 1\\ 0\\ 0\\ 0\\ 1\\ 0\\ 0\\ 0\\ 0\\ 0\\ 0\\ 0\\ 0\\ 0\\ 0\\ 0\\ 0\\ 0\\$	3 4 4 1 4 1 4 7 6 2 15 6 3 5 0 1 5 7 3 3 6 4 0 6 6 9 5 6 6 3 2 9 7 2 2 2 6 5 5 5 3 5 2 6 6 4 3 4 5 5 8 5 3 3 5 2 6 4 4 5 5 8 5 3 3 5 2 6 4 4 5 5 8 5 3 3 5 2 6 4 4 5 5 8 5 3 3 5 2 6 4 4 5 5 8 5 3 3 5 2 6 4 4 5 5 8 5 3 5 2 6 4 4 5 8 5 3 5 3 5 2 6 4 4 5 8 5 3 5 3 5 2 6 4 4 5 8 5 3 5 3 5 2 6 4 4 5 8 5 3 5 3 5 2 6 4 4 5 8 5 3 5 3 5 2 6 4 4 5 8 5 3 5 3 5 2 6 4 4 5 8 5 3 5 3 5 2 6 4 4 5 8 5 3 5 3 5 2 6 4 4 5 8 5 3 5 3 5 2 6 4 4 5 8 5 3 5 3 5 2 6 4 4 5 8 5 3 5 3 5 2 6 4 4 5 8 5 3 5 3 5 2 6 4 4 5 8 5 3 5 3 5 2 6 4 4 5 8 5 3 5 3 5 2 6 4 5 8 5 3 5 3 5 2 6 4 5 8 5 3 5 3 5 2 6 4 5 8 5 3 5 3 5 2 6 4 5 8 5 3 5 3 5 2 6 5 4 5 8 5 3 5 3 5 2 6 5 4 5 8 5 3 5 3 5 2 6 5 5 5 8 5 5 3 5 2 6 5 5 5 8 5 5 3 5 2 6 5 5 5 8 5 5 3 5 2 6 5 5 5 8 5 5 5 5 5 8 5 5 8 5 5 5 5 8 5 5 5 8 5 5 5 5 5 8 5 5 5 8 5 5 5 5 8 5 5 5 5 8 5 5 5 8 5 5 5 5 5 8 5 5 5 5 8 5 5 5 5 8 5 5 5 5 5 8 5 5 5 5 5 8 5 5 5 5 5 5 5 5 5 8 5	$\begin{array}{c} 111\\8\\8\\2\\9\\9\\12\\2\\3\\7\\7\\9\\12\\2\\3\\3\\1\\8\\2\\2\\1\\1\\1\\3\\1\\8\\2\\2\\2\\1\\1\\1\\1\\2\\1\\3\\1\\8\\2\\2\\2\\1\\1\\1\\1\\2\\1\\3\\1\\1\\2\\1\\3\\1\\1\\1\\2\\1\\3\\1\\1\\1\\2\\1\\3\\1\\1\\1\\2\\1\\3\\1\\1\\1\\2\\1\\3\\1\\1\\1\\2\\1\\3\\1\\1\\1\\2\\1\\3\\1\\1\\1\\2\\1\\3\\1\\1\\1\\2\\1\\3\\1\\1\\1\\2\\1\\3\\1\\1\\1\\2\\1\\3\\1\\1\\1\\2\\1\\3\\1\\1\\1\\2\\1\\1\\1\\2\\1\\1\\1\\1$	2 3 15 9 11 8 4 15 3 10 7 5 6 11 28 13 18 13 275 5 2 28 13	$ \begin{array}{c} 11 \\ 14 \\ 7 \\ 3 \\ 25 \\ 7 \\ 11 \\ 4 \\ 5 \\ 11 \\ 8 \\ 8 \\ 8 \\ 3 \\ 3 \\ \end{array} $	$\begin{array}{c} 7 \\ 4 \\ 1 \\ 1 \\ 1 \\ 4 \\ 19 \\ 1 \\ 6 \\ 2 \\ 4 \\ 2 \\ 16 \\ 25 \\ 5 \\ 4 \\ 13 \\ 8 \\ 8 \\ 22 \\ 7 \\ 19 \\ 16 \\ 14 \\ 18 \\ 13 \\ 11 \\ 15 \\ 10 \\ 13 \\ 11 \\ 18 \\ 587 \\ 22 \\ 297 \\ 214 \\ 7 \\ 212 \\ 12 \\ 6 \\ 13 \\ 14 \\ 15 \\ 10 \\ 10 \\ 10 \\ 10 \\ 10 \\ 10 \\ 10$	$\begin{array}{c} 64\\ 33\\ 20\\ 28\\ 26\\ 25\\ 29\\ 47\\ 35\\ 32\\ 45\\ 52\\ 35\\ 45\\ 52\\ 35\\ 45\\ 32\\ 47\\ 35\\ 35\\ 52\\ 35\\ 35\\ 52\\ 34\\ 45\\ 46\\ 40\\ 0\\ 39\\ 48\\ 33\\ 35\\ 54\\ 44\\ 44\\ 44\\ 41\\ 32\\ 42\\ 42\\ 32\\ 42\\ $	$\begin{array}{c} 30\\ 51\\ 33\\ 22\\ 21\\ 27\\ 26\\ 38\\ 25\\ 36\\ 27\\ 43\\ 23\\ 22\\ 30\\ 23\\ 0\\ 14\\ 7\\ 14\\ \end{array}$	$\begin{array}{c} 140\\ 56\\ 40\\ 55\\ 51\\ 57\\ 53\\ 59\\ 62\\ 66\\ 88\\ 70\\ 77\\ 84\\ 86\\ 68\\ 70\\ 78\\ 48\\ 68\\ 70\\ 78\\ 68\\ 79\\ 68\\ 79\\ 68\\ 79\\ 68\\ 79\\ 68\\ 72\\ 75\\ 54\\ 56\\ 68\\ 70\\ 68\\ 88\\ 70\\ 70\\ 68\\ 88\\ 70\\ 70\\ 68\\ 88\\ 70\\ 68\\ 88\\ 70\\ 70\\ 68\\ 88\\ 80\\ 66\\ 66\\ 66\\ 68\\ 88\\ 80\\ 88\\ 80\\ 80\\ 88\\ 80\\ 80\\ 80\\ 8$	$\begin{array}{c} 1 \\ \vdots \\ \vdots \\ \vdots \\ \vdots \\ 1 \\ \vdots \\ 1 \\ \vdots \\ 1 \\ \vdots \\ 3 \\ 4 \\ 2 \\ 2 \\ 2 \\ 6 \\ 6 \\ 6 \\ 5 \\ 6 \\ 6 \\ 6 \\ 1 \\ 9 \\ 5 \\ 5 \\ 7 \\ 6 \\ 6 \\ 8 \\ 6 \\ 1 \\ 9 \\ 5 \\ 5 \\ 7 \\ 6 \\ 6 \\ 8 \\ 6 \\ 1 \\ 9 \\ 1 \\ 1 \\ 1 \\ 2 \\ 2 \\ 2 \\ 2 \\ 2 \\ 5 \\ 3 \\ 3 \\ 0 \\ 1 \\ 1 \\ 1 \\ 1 \\ 1 \\ 2 \\ 2 \\ 2 \\ 2 \\ 2$	$\begin{array}{c} 10\\ 10\\ 10\\ 14\\ 9\\ 10\\ 13\\ 7\\ 20\\ 16\\ 15\\ 14\\ 18\\ 24\\ 25\\ 32\\ 41\\ 51\\ 56\\ 113\\ \end{array}$	58 40 39 44 41 61 57 71 81 107 184

Showing the History of the Annual Admissions since the opening of the Asylum, 11th August, 1852, with the Discharges and Deaths, and the number of each Year's Admissions remaining on the 31st December, 1902.

Summary of the Total Admissions from August 11th, 1852,

to December 31st, 1902.


Percenta	re of Car	es Recovered	Mates. 27.93	Females. 37.02	Total. 32.51
"	 	Relieved Not Improved Died	6.13 8.47 45.41	5.85 7.35 35.07	5.99 7.89 40.19
"	21	Remaining	12.06	14.71	13.42
- April and a second	and an other		100.00	100.00	100.00

and the second se		1	-	-	-	-	-	-	-		-					toget	_	_			-	_		-	-	-		1						-	-
Cause of Death.	Under 5 Years.	5 and unde 10	d 1	10 and under 15	15 an unde 20	4 20 r u	and nder 25	25 au und 30	sd - 1	10 and under 35	35 ur 4	and der 0	40 an unde 45	d 4	5 and ander 50	50 : un	der i5	55 au uod 60	er t	0 and inder 65	1 1	der 70	70 an unde 75	er i	under 80	a s	0 and ander 85	1 80	and ader 90	90 a und 90	der 5	95 s und 10	ler 0	т	otal.
	MF	M	F 1	MF	M	F M	F	M	F	4   F	M	F	M	F M	F	M	F	M	F N	1 1	M	F	M	F	MF		1	M	F	M	F	M	¥	MI	T
CEREBRO-SYLVAL DISEASES.								2 : : : 1 : :		9	9 ; ; 1 1 ; ;		8	1 1		1:1 10.1:	:::::		1		111111	::::::						111111	::::::	:::::	::::::			10	11 11 18 86 11 1
THORACIC DISEASES.		· · · · · · · · · · · · · · · · · · ·			: :::	··· ···		9 ; 1 · · · · ·	1	s 1	111.11	3	1	1 1 	1 1 1 ··· 1 ···	2 :1 :: :			1		11111	11.111		11			11111		11111					9 1	0 19 3 9 1 1 1 4 6
AEDOMINAL DISEASES. Colleis			::::		::::			::::	1		1	1111	1	2 .	· · · ·		::::	1	1  	9	1 1	1222	1	::::	1	1		1		::::		::::	::::	8122	8 :0 1 9 4
GENERAL DISEASES.											-										1 :	1	4	8		4	1	1	. 1					8	11 19
Senis Deay								1		1.1.1.1			11111	1			11111		11111		1			11111		11111			. 1					11 .11	11 19 1 1 1 1 1 1 1
Total				1				7	4	6	2	7 5	7	6	7	8	6 1	3	4	3	6	6	8 5	5	1	8	1	3		1.				65	51 11

TABLE V.

1902 t

the



# Showing the Length of Residence in those Discharged Recovered, and in those who have Died, during the Year 1902.

						RE	COVE	RED.	Γ	Dier		
		PERI	OD 0	F RES	NDENCE.	Males.	Females.	Total.	Males.	Females.	Total.	Statement of the local division of the local
U	nder 1 w	eek .							1		1	
U	nder 1 n	nonth.				1	1	2	4	3	7	I
1	month a	nd un	der 3	month	18	4	1	5	4	4	8	I
3	months	,,	6	,,		13	16	29	6	5	11	I
6	,,	,,	9	,,		7	18	25	3	4	7	
9	"	,,	12	**		7	11	18	3	2	5	
1	year	,,	2	years		3	6	9	9	5	14	I
2	years	,,	3	,,		1	1	2	7	5	12	I
3	,,	,,	5	,,		2	1	3	8	4	12	
5	,,	,,	7	,,		1	1	2	3		3	
7	,,	,,	10	,,			1	1	5	5	10	
10	,,	,,	12	,,					3	4	7	
12	,,	,,	15	,,					1	2	3	
15	,,	,,	20	,,					2	1	3	
20	,,	,,	25	,,						1	1	
25	,,	,,	30	,,					3	1	4	
30	,	"	35	,,					1	2	3	
35	,,	,,	40	,,					2	1	3	
40	,,	,,	45	,,								
45	"		50	,,						2	2	
											-	
	Т	otal				39	57	96	65	51	116	

TABLE VII.

Showing the Duration of the Disorder on Admission in the Admissions, Discharges, and Deaths during the year 1902.

		Total.	34	21	11	23	16	11	116
	DEATHS.	Femalea.	11	9	œ	12	00	9	51
	н	Males.	23	15	00	11	80	10	65
	D VED.	Total.	13	14	16	13	5	15	76
	RELIEVED OR NOT IMPROVED.	Females.	10	11	14	п	10	1-	58
RGES.	R	Males.	63	60	. 61	63	:	00	18
DISCHARGES.	ED.	Total.	47	7	26	4	:	12	96
	RECOVERED.	Females.	27	4	17	~	:	9	22
	B.R.	Males.	20	60	6	1	:	9	39
	NS.	Total.	100	55	57	21	14	19	266
	ADMISSIONS.	Females.	58	53	39	14	9	9	152
	Ar	Males.	42	26	18	2	8	13	114
	Line and	CITASS.	First ClassFirst attack, and within 3 months on admission	Second Class.—First attack, above 3 and within 12 months on admission	Third Class.—Not first attack, and within 12 months on admission	Fourth Class.—First attack or not, but of more than 12 months on admission	Fifth ClassCongenital	Unknown	Total

TABLE VIII.

Showing in Quinquennial Periods the Ages of those Admitted, Recovered, and Died during the year 1902, and those remaining on 31st December, 1902.

s t 1902.	. [atoT	$\begin{array}{c} & & & & & & \\ & & & & & & \\ & & & & & $	1158	46.4
Patients Resident 31st Dec., 1902.	Females.	. 1 2 10 2 2 2 2 2 2 2 2 2 2 2 2 2 2 2 2	641	47.6
31st	Males.	···· + 252555555555555555	517	44.9
	Total.	$\begin{array}{c} 1 & 1 & 1 \\ 1 & 1 & 1 \\ 1 & 1 & 1 \\ 1 &$	116	52.7
Deaths	Females.	IIII4000004000000	51	57.3
	Males.	::=::P@PPP@@@@DHH ::::	99	49-0
d.	.IntoT	1 : : : : : : : : : : : : : : : : : : :	96	38.3
Recovered.	Females.	1111 1200440000 11111	49	37-4
B	Males.	H H M M M M M M M M M M M M M M M	39	39-7
ls.	Total.	1:: 2 2 2 2 2 2 2 2 2 2 2 2 2 2 2 2 2 2	266	40.6
Admissions.	Females.	:0.92 0 2 2 2 2 2 2 2 2 2 2 2 2 2 2 2 2 2 2	152	40.3
Ad	Males.	: : 1 8 4 4 5 5 6 6 6 6 6 6 7 8 8 5 9 7 9 7 9 7 9 7 9 7 9 7 9 7 9 7 9 7 9	114	1.15
			• :	:
			:	:
			:	:
1.			:	1
Arne	60.99 94	10 years 15 years 20 years 33 years 35 years 50 years 50 years 55 years 85 years 85 years 90 years 95 years 95 years		:
		nder nder nder nder nder nder nder nder	:	:
		Under 5 years 5 years and u 10 years and u 15 years and u 20 years and u 30 years and u 45 years and u 45 years and u 65 years and u 75 years and u 85 years and u 90 years and u 17 years and u 17 years and u 17 years and u 17 years and u 10 years and u	Total	Mean Age
		Under 5 years an 5 years an 10 years an 15 years an 20 years an 30 years an 45 years an 55 years an 55 years an 60 years an 65 years an 860 years an 870 years an 860 years an 870 years an 90 years an 80 years a	F	Men

TABLE IX.

Showing the Condition as to Marriage in the Admissions, Recoveries, and Deaths during the year 1902, and of Patients Resident 31st December, 1902.

ſ	t Ist.	.IntoT	;	:	:	:	:	:
	Patients+ Resident, December 31st.	Females.	:	:	:	:	:	:
	P Dece	Males.	1	:	:	:	:	:
ľ		Total.	22	42	19	:	:	116
	Deaths.	Females.	28	11	12	:	:	51
		Males.	27	31	1-	:	:	29
	ų ų	.IntoT	41	50	10	:	:	96
	Discharged. Recovered.	Females.	25	29	60	:	:	29
	Di	Males.	16	21	63	:	:	39
	ls.	.IntoT	107	128	21	7	00	266
	Admissions.	Females.	68	66	15	00	:	152
	Ad	Males.	39	62	9	-14	~	114
	1911	1.	11	:	:	:	:	:
			:	;	;	:	:	:
	3	3						Total
	Condition	riage.	:	:	:	:	:	Te
	Cond	in reference to Marriage.	:	:	:	:	:	
	4	=	:	:	:	:	:	
				pa	ved		UMO	
	11111		Single	Married	Widowed	Idiots	Unknown	
	And in case of the local division of the loc	CONTRACTOR OF TAXABLE PARTY OF TAXABLE	Contraction of the local division of the loc	-	the second	COLUMN TWO IS NOT	-	

+ This information is not given owing to the impossibility of supplying it accurately.

### TABLE X.

# Showing the Probable Causes of the Insanity in the Patients Admitted during the Year 1902.

	Inst	mber ance	s in	cer tot	al m	n (per o the umber
CAUSES OF INSANITY.	ca	use v igneo	vas	mit	Year	ts ad- luring
	М.	F.	T.	M.	F.	Т.
MORAL.						
Domestic Trouble (including loss of relatives and friends)	3	5	8	2.6	3.2	3.0
Anxieties and Pecuniary Difficulties) Mental Anxiety and Worry (not included under	6	1	7	5.2	.6	2.6
the above two heads), and Over-work Religious Excitement Love Affairs (including Seduction)	5	1	6	4.3	·6	2.2
Love Affairs (including Seduction) Fright and Nervous Shock	1	$\frac{1}{2}$	$\frac{2}{2}$	*8 	6 1.3	7.7
PHYSICAL.						
Old Age Epilepsy General Paralysis	5 7 8	$     \begin{array}{c}       12 \\       16 \\       \dots     \end{array} $	$\begin{array}{c}17\\23\\8\end{array}$	$4^{\cdot 3}_{6^{\cdot 1}}_{7^{\cdot 0}}$	7.8 10.5	6.3 8.6 3.0
Fevers	 5 1	:83	$\begin{array}{c} \begin{array}{c} \begin{array}{c} 13\\ 8\\ 1\end{array} \end{array}$	4·3 4·3 •8	5·2 1·9	4·8 3·0 '3
Over-exertion	 2		2	i.7	•••	7
Puberty Change of Life		ï	ï		•6	3
Lactation Pregnancy Parturition and the Puerperal State Uterine and Ovarian Disorders	···· ····	$\begin{array}{c} \ddots \\ 1\\ 10 \end{array}$	 1 10	••••	 6.5	··3 3·7
Congenital Defect	 8 11	6 13	14 24	7.0 9.6	3·9 8·5	5·2 9·0
Hereditary Influence Family Predisposition (rot direct Heredity) Intemperance in Drink	$\frac{12}{10}$	38 3	$\begin{array}{c} 50 \\ 13 \end{array}$	10.5 8.7	$25.0 \\ 1.9$	18·7 4·8
,, Sexual Venereal Disease	 1		ï	 ·8		
Self-abuse, Sexual Previous Attacks	17	39	56	14.9	25.6	21.0
Other ascertained causes Unknown	38	 30	68	33.3	19 <sup>.7</sup> 7	25.5
					1	

+ These are the entire number of instances in which the several causes (either alone or in combination with other causes) were stated to have produced the mental disorder. The aggregate of these totals (including "Unknown"), of course, exceeds the whole number of Patients admitted ; the excess is owing to the combinations. TABLE XI.

Showing the Form of Mental Disorder in the Admissions, Recoveries, and Deaths of the year 1902, and the form of Mental Disorder of the Inmates on 31st December, 1902.

FORM OF MEXTAL DISORDER.         ADMISSIONS.         RECOVERIES.         DEATHS.         REMAINS of the Advisord o		1	1									1	
ADMISSIONS.         RECOVERIES.         DEATHS.           M         F         T         M         F         T         M         F         T         1           iency         M         F         T         M         F         T         M         F         T         1           iency         B         T         M         F         T         M         F         T         1           iency         B         T         M         F         T         M         F         T         1           S         3         5           S         4         7         1            5         13         18         3         1         4         8          8          8          8          8          8          8          8         10         10         20         33         27         9         9         11         13         27         9         1 <td< th=""><th>NG IN</th><th>H</th><th></th><th>60</th><th>93</th><th>149</th><th>11</th><th>492</th><th>132</th><th>214</th><th>4</th><th></th><th>1158</th></td<>	NG IN	H		60	93	149	11	492	132	214	4		1158
ADMISSIONS.         RECOVERIES.         DEATHS.           M         F         T         M         F         T         M         F         T         1           iency         M         F         T         M         F         T         M         F         T         1           iency         B         T         M         F         T         M         F         T         1           iency         B         T         M         F         T         M         F         T         1           S         3         5           S         4         7         1            5         13         18         3         1         4         8          8          8          8          8          8          8          8         10         10         20         33         27         9         9         11         13         27         9         1 <td< td=""><td>MAINI</td><td>A</td><td></td><td>30</td><td>42</td><td>76</td><td>1</td><td>289</td><td>83</td><td>116</td><td>4</td><td></td><td>641</td></td<>	MAINI	A		30	42	76	1	289	83	116	4		641
ADMISSIONS.         RECOVERIES.         DEATHS.           M         F         T         M         F         T         M         F           M         F         T         M         F         T         M         F         T         M         F           M         F         T         M         F         T         M         F         T         M         F           m         2         3         5            3         4         F            5         13         18         3         1         4         8          5         4            54         62         116         25         266         51         19         19         19            11         5         6         14         13                  DEATHS.            54         7         9         7         9         9          DEATHS.            11         1         1	RE	M		30	51	73	10	203	49	98	ŝ		517
ADMISSIONS.         RECOVERIES.           M         F         T         M         F         T         M           iency         M         F         T         M         F         T         M            2         3         5           3         3            6         3         9           5         3            5         13         18         3         1         4         8            54         62         116         25         266         51         19            19         200         39         1         5         6         14                     8           8           8          8           8           8           8 <td></td> <td>H</td> <td></td> <td>1-</td> <td>6</td> <td>11</td> <td>80</td> <td>38</td> <td>16</td> <td>27</td> <td>:</td> <td></td> <td>116</td>		H		1-	6	11	80	38	16	27	:		116
ADMISSIONS.         RECOVERIES.           M         F         T         M         F         T         M           iency         M         F         T         M         F         T         M            2         3         5           3         3            6         3         9           5         3            5         13         18         3         1         4         8            54         62         116         25         266         51         19            19         200         39         1         5         6         14                     8           8           8          8           8           8           8 <td>DEATHS</td> <td>H</td> <td>-</td> <td>4</td> <td>4</td> <td>ŝ</td> <td>:</td> <td>61</td> <td>8</td> <td>13</td> <td>:</td> <td></td> <td>51</td>	DEATHS	H	-	4	4	ŝ	:	61	8	13	:		51
ADMISSIONS.         RECOVERIES           M         F         T         M         F           iency         2         3         5              2         3         5              6         3         9              5         13         18         3         1            54         62         116         25         26            19         20         39         1         5                     19         20         39         1         5                          19         20         39         1	I	М		3	u,	80	8	19	œ	14	:		65
M         F         T         M           M         F         T         M           iency         2         3         5             2         3         9          3            5         13         18          3             54         62         116         22	ES.	T		:	:	4	:	51	35	9	:		96
M         F         T         M           M         F         T         M           iency         2         3         5             2         3         9          3            5         13         18          3             54         62         116         22	COVERI	F	-	:	:	1	:	26	25	10	:		57
ADMISSIONS. ADMISSIONS. M F M F M F 1 1 1 1 1 1 1 1 1 1 1 1 1	RE	М		:	:	ŝ	:	25	10	1	:		39
	48.	T		2	6	18	60	116	11	39	:		266
	MISSION	Æ		ŝ	63	13	:	62	19	20	:		152
lency	ADI	M		2	9	10	80	54	20	19	:		114
FORM OF MENTAL DISORDER. Congenital or Infantile Mental Deficier ., a with Epilepsy ., b without Epilepsy Depending upon acquired Epilepsy Depending upon General Paralysis Mania Melancholia Dementia Dementia On Trial Total	1		tcy	:	:	:	:	:	:	:	:		:
FORM OF MENTAL DISORDER. Congenital or Infantile Mental D ., a with Epilepsy , b without Epilepsy Depending upon acquired Epileps Depending upon General Paralys Mania Melancholia Dementia Dementia Dementia Dementia			eficier	:	:	···· A	g	:	:	:	:		:
FORM OF M DISORDE Congenital or Infantile h ., a with Epilepsy ., b without Epilepsy Depending upon acquired Depending upon General Mania Melancholia Dementia On Trial	ENTAL B.			:	:	Epileps	Paralys	:	:	:	:		Total
Fogm DI Congenital or Infa ,, a with Epile ,, b without El Depending upon ac Depending upon G Mania Melancholia Dementia On Trial	OF M		ntile A	bsy	oilepsy	quired	eneral	:	:	:	:		
Congenital or ,, a with ,, b with ,, b with Depending ur Depending ur Mania Melancholia Dementia On Trial	PORM		Infai	Epile	out El	on ac	on Ge	:	:	:	:		
Congeni ,, a ,, b Dependi Mania Melancl Dement On Tris	I		tal or	with	with	in Su	In Sui	:	holia	ia	T		
° ĂĂĂĂŐ			ingeni			pendi	pend	ania	elanci	ement	n Tris		
			ů			Ď	Ă	W	M	Ã	0		

### TABLE XII.

# Showing the Station or Occupation of Patients admitted during the Year 1902.

MALES.		FEMALES.	
Auctioneer         Bricklayer         Boarding House Keeper         Boatman         Bakers and Confectioners         Basketmaker         Congregational Ministers         Chainmaker         Carpenters         Corn Miller         Clerk         Carpet Weavers         China Decorator         Cab Proprietor         Commission Agents         Drapers         Engineer         Farmers         Fishing Rod Maker         Fork Drawer at Steel Works         Fish Hook Filer         Fendermaker         Gardeners         Gun Viewer         General Dealer         Grocer         Hairdresser         Hotel Keepers         Hawkers         Iron Turner         Labourers         Labourers         Labourers         Labourers         Stokers         Schoolmaster         Solicitors         Sinker         Soldiers         Saddler	111512161131122131111411112219811141212	FEMALES.         Artificial Flydresser         Assistant to China Merchant         China Scourer         Cooks         Charwomen         Domestic Servants         Field Workers         Factory Hands         Governesses         Housekeepers         Hospital Nurse         Machinist         Nailmakers         School Teachers         Shop Assistants         Warehouse Woman         None         Idiots	$1\\1\\2\\2\\4\\2\\6\\2\\6\\4\\1\\1\\4\\1\\5\\2\\1\\2\\9\\3$
Tinman Vicemakers Wheelmakers Works Manager. Unknown None. Idiots	$     \begin{array}{c}       1 \\       2 \\       2 \\       1 \\       1 \\       6 \\       5     \end{array} $		
Total	114	Total	52

### TABLE XIII.

Showing the number of Admissions, Discharges, and Deaths in each Month of the Year 1902.

· · · · · · · · · · · · · · · · · · ·	AD	MISSI	ONS.	DIS	CHAI	GES	D	EATI	IS.
Months.	Males	Females.	Total.	Males.	Females.	Total.	Males.	Females.	Total.
January	5	19	24	7	5	12	3	5	8
February	14	5	19	6	3	9	7	7	14
March	6	12	18	5	6	11	11	3	14
April	14	17	31	2	4	6	2	2	4
May	12	8	20	5	7	12	7	7	14
June	11	3	14	4	8	12	2	5	7
July	10	12	22	3	4	7	2	1	3
August	15	10	25	2	4	6	6	1	7
September	10	20	30	9	12	21	4	2	6
October	9	21	30	1	2	3	5	5	10
November	4	9	13	8	7	15	7	5	12
December	4	16	20	5	53	58	9	8	17
Totals	114	152	266	57	115	172	65	51	116

#### TABLE XIV.


### Showing the Condition of those Admitted in reference to Education.

	Males.	Females.	Total.
Good or Fair Education	10	5	15
Can Read and Write	80	117	197
Can Read only	2	6	8
Can neither Read nor Write	9	18	27
Idiots	8	6	14
Unknown	5		5
Total	114	152	266

#### TABLE XV.

Showing the Religious Persuasion of those Admitted.

	Males.	Females.	Total
Church of England	83	114	197
Roman Catholics	3	3	6
Wesleyans and Methodists	12	16	28
Baptists	3	5 2 2	28 8 6 2
Congregationalists	4	2	6
Plymouth Brethren		2	2
Countess of Huntingdon's Connexion		1	1
Jew	1		$\frac{1}{3}$
Society of Friends		3	0
Idiots	8	6	14
Total	114	152	266



# MAINTENANCE ACCOUNT,

# DIETARY TABLES,

AND

# MISCELLANEOUS RETURNS.

1902-3.

# County and City of Morcester Lunatic Asylum.

## MAINTENANCE ACCOUNT.

General Statement of the Receipts and Payments from the 1st day of April, 1902, to the 31st day of March, 1903.

#### RECEIPTS.

		-			_	_
From Unions within the contributory			1			
County and City of Worcester, viz. :-						
	£.	S.	D.	£.	s.	D.
Alcester Bromsgrove	491 1,889	32	0			
Cleobury Mortimer	1,005	12	5			
Droitwich	1,682	6	5			
Dudley	2,357	18	4			
Evesham	812	16	10			
Kidderminster	2,606	4	5			
King's Norton	$1,538 \\ 50$	17 5	9 10			
Ledbury Martley	852	17	8			
Newent	55	13	4			
Pershore	897	5	4			
Shipston-on-Stour	366	3	7			
Solihull	912	16	4			
Stourbridge	2,980	4 18	$\frac{2}{4}$			
Stow-on-the-Wold Stratford-on-Avon	20 21	11	2	Trans		-
. Tenbury	409	îî	9	11/0		1.
Tewkesbury	125	10	0			
Upton-on-Severn	1,690	17	3			
West Bromwich	1,285	.9	10			
Worcester	2,906	15	9	24,056	1	7
From non-contributory Unions and Parishes, viz. :				24,000	-	
Ampthill	1	18	0			
Aston	$\frac{1}{6}$	12	0			
Birmingham Burton-on-Trent	4	10	ŏ			
Coventry	-	16	Õ	1		
Edmonton	9	2	0			
Monmouth	9	1	6			
Stourbridge	$\frac{2}{2}$	$\frac{6}{12}$	0			
West Bromwich	2	12		38	1	6
				00	-	~
From Treasurer of the Council for the						
County of Worcester for patients adjudged chargeable thereto	- 5			42	4	4
From Ireasurer of the County Council,				12		
under Section 269 (9) of the Lunacy	3					
Act, 1890				30	4	5
From Treasurer of the City Council,						
under Section 269 (9) of the Lunacy				3	15	7
Act, 1890				3	10	'
Charles & America S				24,170		5
Carried forward	1			21,170	'	0
	- ALCONOMIC -	-	-		-	-

Brought forward	£	s.	D.	£ 24,170 1,454	s. 7 10	D. 5 4
Prison Commissioners Sums received for goods sold, viz. : Farm and Garden Kitchen Stuff and Old Stores Sundries	530 10 297	$\begin{array}{c} 16\\ 3\\ 15\end{array}$	$2 \\ 10 \\ 2$	39	4	0
				838	15	2
Total				26,502	16	11

# RECEIPTS—(Continued).

# PAYMENTS.

			-			
SALARIES AND WAGES. Officers Servants	£. 2,911 4,415	8. 18 5	D. 5 0	£. 7,327	s. 3	D 5
PROVISIONS.						
Ale	$\begin{array}{r} 4\\ 695\\ 7\\ 41\\ 21\\ 19\\ 463\\ 176\\ 14\\ 117\\ 1\\ 47\\ 1\\ 318\\ 1,517\\ 7\\ 27\\ 1,501\\ 381\\ 16\\ 6\\ 3\\ 11\\ 125\\ 11\\ 209\\ 15\\ 10\\ 2\\ 9\\ 59\\ 362\\ 273\\ 17\\ \end{array}$	7	$\begin{smallmatrix} 0 & 0 \\ 0 & 0 \\ 0 & 6 \\ 8 & 6 \\ 0 & 3 \\ 0 & 0 \\ 0 & 3 \\ 6 & 0 \\ 4 \\ 1 \\ 6 & 3 \\ 1 \\ 0 & 9 \\ 6 \\ 1 \\ 6 \\ 4 \\ 1 \\ 9 \\ 0 \\ 1 \\ 7 \\ 8 \\ 6 \\ 5 \\ 7 \\ 6 \\ 8 \\ 2 \\ 1 \\ 0 \\ 1 \\ 7 \\ 8 \\ 6 \\ 5 \\ 7 \\ 6 \\ 8 \\ 2 \\ 1 \\ 1 \\ 0 \\ 1 \\ 7 \\ 8 \\ 6 \\ 5 \\ 7 \\ 6 \\ 8 \\ 2 \\ 1 \\ 1 \\ 1 \\ 1 \\ 1 \\ 1 \\ 1 \\ 1 \\ 1$	6,916	16	8
WINES AND SPIRITS.						
Wines Spirits	16 45	9 8	0	61	17	0
Carried forward				14,305	17	1

Brought forward	£.	8.	D.	£ 14,305	8. 17	р. 1
FARM AND GARDEN.         Advertising         Bailitt's Expenses, Markets, &c.         Beans         Blacksmith         Boiler Insurance         Bran         Brooms         Brushes         Bull         , Fees         Bullocks         Candles, Carriage         Cardes, Carriage         Carter's Expenses         Cows         Cord, Tarred         Cows	$\begin{smallmatrix} 6 \\ 28 \\ 18 \\ 1 \\ 56 \\ 1 \\ 31 \\ 2 \\ 509 \\ 4 \\ 4 \\ 1 \\ 2 \\ 319 \\ 75 \\ 21 \\ 11 \\ 29 \\ 3 \\ 9 \\ 3 \\ 40 \\ 6 \\ 4 \\ 2 \\ 8 \\ 24 \\ 1 \\ 48 \\ 4 \\ 253 \\ 512 \\ 2 \\ 37 \\ 2 \\ 8 \\ 39 \\ 66 \\ 6 \\ 36 \\ 6 \\ 6 \\ 6 \\ 6 \\ 6 \\ 6 \\$	$\begin{array}{c}2 \\ 15 \\ 0 \\ 16 \\ 12 \\ 11 \\ 16 \\ 9 \\ 10 \\ 8 \\ 19 \\ 5 \\ 3 \\ 7 \\ 12 \\ 14 \\ 12 \\ 3 \\ 2 \\ 6 \\ 10 \\ 10 \\ 14 \\ 6 \\ 10 \\ 6 \\ 18 \\ 12 \\ 13 \\ 0 \\ 0 \\ 0 \\ 6 \\ 10 \\ 11 \\ 4 \\ 4 \\ 15 \\ 0 \\ 5 \\ 13 \\ 15 \\ 15 \\ 18 \\ 7 \\ 3 \\ 13 \\ 12 \\ 15 \\ 6 \\ 8 \\ 2 \\ 19 \\ 16 \\ 1 \end{array}$	$\begin{smallmatrix} 0 & 3 & 0 & 0 \\ 1 & 0 & 3 & 0 \\ 6 & 0 & 0 & 0 \\ 6 & 0 & 6 & 0 \\ 0 & 0 & 0 & 0 \\ 0 & 0 & 0 & 0 \\ 0 & 0 &$			
Carried forward	1,628	11	7	14,305	17	1

# PAYMENTS (Continued).

PAY	MEN	TS (	Continued)	

Brought forward	£. 1,628	s. 11	D. 7	£. 14,305	s. 17	D. 1
Rent         Rugs         Sacks, Repairing         Seeds         Sharps         Sheep         ,, Shearing.         Subscriptions to Madresfield Agricultural Club         Timber         Travelling         Veterinary Surgeon and Medicine.         Wash Cowls         Watering Cans         Waterproof         Wire Fencing         ,, Strainer         Workmen's Insurance.         Wages, Bailiff and Wife         ,, Servants	585 1 90 58 152 2 9 25 10 4 1 1 121 643	5920 1518 17 0723 104 12310 17656	$ \begin{array}{c} 1 \\ 0 \\ 9 \\ 3 \\ 6 \\ 9 \\ 0 \\ 10 \\ 9 \\ 0 \\ 6 \\ 2 \\ 6 \\ 8 \\ 0 \\ 10 \\ 10 \\ \end{array} $	3,344	9	8
Bonnets         Boots         Boot Laces         Buttons         Calico, Lining         Capes, Oilskin         ", Women's         Capes, Material         Flannel         Forfar         Hats, Straw         Hose         Jackets, Moleskin         ", Khaki         Leather and Grindery         Pocket Handkerchiefs         Presents to Patients         Stays         Minbrellas, Repairing	$\begin{array}{c} 7\\ 223\\ 7\\ 7\\ 36\\ 18\\ 11\\ 3\\ 91\\ 121\\ 48\\ 17\\ 2\\ 109\\ 111\\ 11\\ 98\\ 8\\ 6\\ 4\\ 100\\ 64\\ 7\\ 4\\ 25\\ 21\\ 90\\ 14\\ 51\\ 0\\ 24\\ 131\\ 132 \end{array}$	$\begin{array}{c} 5 \\ 16 \\ 19 \\ 10 \\ 8 \\ 2 \\ 12 \\ 16 \\ 10 \\ 3 \\ 14 \\ 12 \\ 3 \\ 9 \\ 0 \\ 13 \\ 12 \\ 19 \\ 0 \\ 4 \\ 14 \\ 5 \\ 16 \\ 10 \\ 11 \\ 8 \\ 12 \\ 2 \\ 0 \\ 7 \\ 18 \\ 14 \\ 3 \end{array}$	$\begin{smallmatrix} 0 & 3 & 4 & 0 & 3 & 6 & 0 & 0 & 0 & 2 & 8 & 0 & 8 & 3 & 1 & 0 & 4 & 8 & 8 & 10 & 0 & 1 & 0 & 4 & 5 & 6 & 8 & 0 & 6 & 2 & 10 & 0 & 1 & 0 & 4 & 5 & 6 & 8 & 0 & 6 & 2 & 10 & 0 & 1 & 0 & 4 & 5 & 6 & 8 & 0 & 6 & 2 & 10 & 0 & 0 & 0 & 0 & 0 & 0 & 0 & 0 & $	1,616	18	10
Carried forward				19,267	5	7

Brought forward       #. S. D.       #. S. D.       #. S. D.       #. S. D.         ATTENDARTS' UNIFORM.       199       5       8       7         Males       173       8       10       372       14       6         Necressances       173       8       10       372       14       6         Nath Ericks       1       7       3       372       14       6         Backing       1       7       3       372       14       6         Backing       1       7       3       372       14       6         Backing       1       7       3       372       14       6         Colles       1       7       0       372       14       6         Backing       2       10       2       0       372       14       6         Colles       101       10       2       0       372       14       6         Backing       103       2       0       373       16       17       373         Colles       1011       13       35       13       26       13       14       11       14       11 <th< th=""><th></th><th></th><th></th><th>_</th><th></th><th></th><th>_</th></th<>				_			_
Males       199       5       8       10         Stath Bricks       7       3       372       14       6         NECESSARIES.       7       3       3       72       14       6         Baskets       7       3       1       7       0         Backing       2       13       0       31       6       0         Backing       2       13       0       1       7       0         Backing       2       13       0       1       7       0         Backing       2       10       2       1       0       2       6         Backing       3       1       10       2       6       0       1       3       0         Backing       13       3       1       3       1       3       0	Brought forward	£.	8.	D.	£. 19,267		
Females       173       8       10         372       14       6         NECESSARIES.         Baskets       7       3         Bath Bricks       1       7       0         Bees' Wax       34       6       0         Blacking       2       13       0         Bath Bricks       1       7       3         Bees' Wax       34       6       0         Blacking       2       13       0         Bath Bricks       1       7       0         Backing       2       13       0         Bath Calles       4       2       10         Coller Solution       4       2       10         Candles       103       2       6         Coal-Cannel and Wigan Gas       873       10       3         , Bart House       1,366       15       1         , Stard Cobbles       12       13       3         , Bast House       101       1       8         Filters and Charges       22       19       8         Gas Globes       2       11       7         Gas Globes <td>ATTENDANTS' UNIFORM.</td> <td></td> <td></td> <td></td> <td></td> <td></td> <td></td>	ATTENDANTS' UNIFORM.						
Baskets       7       3         Bath Bricks       1       7       0         Blacking       34       6       0         Blacking       1       7       0         Black Lead       1       7       0         Bile       9       9       0         Boiler Solution       4       2       0         Brushes       82       3       0         Candles       4       3       1         Chambers, India Rubber       10       2       6         Coal-Cannel and Wigan Gas       109       2       3         , Best House       109       2       3         , Best House       101       1       8         Coal-Cannel and Wigan Gas       326       11       7         , Sceneed Nuts       1366       1       3       3         , Hard Cobbles       326       11       7       6         Query       17       6       4       8       16         Cutlery       17       6       4       101       1       8         Gas Globes       3       8       10       0       1       10 <td< td=""><td>Males Females</td><td></td><td></td><td></td><td>- 372</td><td>14</td><td>6</td></td<>	Males Females				- 372	14	6
Baskets       7       3         Bath Bricks       1       7       0         Blacking       34       6       0         Blacking       1       7       0         Black Lead       1       7       0         Bile       9       9       0         Boiler Solution       4       2       0         Brushes       82       3       0         Candles       4       3       1         Chambers, India Rubber       10       2       6         Coal-Cannel and Wigan Gas       109       2       3         , Best House       109       2       3         , Best House       101       1       8         Coal-Cannel and Wigan Gas       326       11       7         , Sceneed Nuts       1366       1       3       3         , Hard Cobbles       326       11       7       6         Query       17       6       4       8       16         Cutlery       17       6       4       101       1       8         Gas Globes       3       8       10       0       1       10 <td< td=""><td>NECESSARIES.</td><td></td><td></td><td></td><td></td><td></td><td></td></td<>	NECESSARIES.						
Bees' Wax       34       6       0         Black Lead       1       7       0         Blue       9       9       0         Boiler Solution       4       2       0         Brushes       82       3       10         Chambers, India Rubber       10       2       6         Coal-Cannel and Wigan Gas       878       10       3         , Best House       109       2       3         , Hard Cobbles       326       11       7         , Screened Nuts       1,366       16       1         , Streened Nuts       1,366       16       1         , Starobers       38       18       18         Gas Globes       38       18       18         Gas Globes       38       18       18         Mangle Cloth       3       7       6         Matches       21       10       0         Soda       299       9       1       16	Baskets		7				
Black Lead       1       7       0         Blue       9       9       0         Grandles       82       3       10         Candles       4       3       1         Chambers, India Rubber.       10       2       6         Candles       10       2       6         Candles       10       2       6         Candles       10       2       6         Candles       10       2       6         Cadles       326       11       7         .       Hard Cobbles       326       11       7         .       Screened Nuts       1,366       16       1         .       Smith's Breeze       101       1       8         Gas Globes       2       19       8       6         Gas Globes       3       3       7       6         Hatches       2       11       0       0         Soaps       299       9       11       0         Soaps       299       9       1       0         Soda       30       5       0       0         Sundrebeses       97	Bees' Wax	-	6	Ő			
Boiler Solution       4       2       0         Brushes       82       3       10         Candles       4       3       1         Chambers, India Rubber.       10       2       6         Cadles       4       3       1         n       Bets House       10       2       6         n, Eest House       10       2       3       5         cooperage       1       3       5       5         Cooperage       8       11       0       1       8         Gas Globes       3       8       9       1       1       8         Gas Globes       3       8       1       8       1       6         Mangle Cloth       3       7       6       4       0       0         House Flannel       88       1       8       1       8       1       8         Mangle Cloth       2       11       0       0       1 </td <td>Black Lead</td> <td></td> <td>7</td> <td>Õ</td> <td></td> <td></td> <td></td>	Black Lead		7	Õ			
Candles       4       3       1         Coal-Cannel and Wigan Gas       109       2       3         , Best House       109       2       3         , Hard Cobiles       13.36       16       1         , Streened Nuts       1,366       16       1         , Smith's Breeze       1       3       5         Cooperage       8       11       0       2         (Lattery -       17       6       4       4       0         Cutlery -       17       6       4       6       0         Cutlery -       17       6       4       0       0         House Flannel       88       15       0       0       0       0       0         House Flannel       22       11       7       6       4       0	Boiler Solution	4	2	Õ			
Coal—Cannel and Wigan Gas       878 10 3         , Best House       109 2 3         , Hard Cobbles       326 11 7         , Streened Nuts       1,366 16 1         , Smith's Breeze       8 11 0         Cutlery       17 6 4         East House       101 1 8         Filters and Charges       22 19 8         Gas Globes       3 8 9         Gas Globes       3 8 11 8         Mangle Cloth       3 7 6         Matches       2 11 0         Oils       26 18 6         Soaps       299 9 11         Soda       30 5 0         Spoons, Horn       12 18 0         Starch       3 14 8         Thermometers, Repairing       5 0 0         Turpentine       60 12 5         Wages, Gas Stokers       99 7 0         , Laundry Men       117 0 0         , Laundresses       99 7 0         , Laundresses       99 7 0         , Water Supply Man       51 19 7         Wages, Gas Stokers       95 4 10         , Laundry Men       117 0 0         , Water Supply Man       51 19 7         Wages, Cas Stokers       99 7 0         , Laundry Men       23 8 1<	Candles	4	3	1			
", Hard Cobbles       326       11       7         ", Screened Nuts       1,366       16       1         ", Smith's Breeze       1       3       5         Cooperage       17       6       4         Earthenware       101       1       8         Filters and Charges       22       19       8         Gas Globes       3       8       9         Glass Tumblers       4       0       0         House Flannel       88       15       0         Ironmongery       52       11       7         Lime for Gas Works       38       11       8         Margle Cloth       3       7       6         Matches       2       11       0         Soda       30       5       0         Soda       30       5       0         Starch       12       18       10         Tapers       314       8         Thermometers, Repairing       10       11       7         "Mages, Gas Stokers       95       4       10         "Mater Supply Man       51       19       7         "Mater Supply Man	Coal—Cannel and Wigan Gas	878	10	3			
", Smith's Breeze       1 3 5         Cooperage       8 11 0         Cutlery       17 6 4         Earthenware       101 1 8         Filters and Charges       22 19 8         Gas Globes       3 8 9         Glass Tumblers       4 0 0         House Flannel       88 15 0         Ironmongery       52 11 7         Lime for Gas Works       38 11 8         Margle Cloth       2 11 0         Oils       26 18 6         Soaps       299 9 11         Soda       30 5 0         Spoons, Horn       12 18 0         Starch       19 18 10         Tapers       7 0         Typentine       60 12 5         Wages, Gas Stokers       99 7 0         ", Laundresses       99 7 0         ", Laundry Men       117 0 0         ", Laundry Men       51 19 7         ", Water Supply Man       51 19 7         Juit 1 3 3       315 13 8         Surgery AND DISPENSARY.       23 8 1         Disinfectants       23 8 1         Disinfectants       23 8 1         Instruments       315 13 8	,, Hard Cobbles	326	11	7			
Cutlery       17       6       4         Earthenware       101       1       8         Filters and Charges       22       19       8         Gas Globes       4       0       0         House Flamel       88       15       0         House Flamel       88       15       0         Ironmongery       52       11       7         Lime for Gas Works       38       11       8         Matches       2       21       0       0         Oils       26       18       6       0         Soaps       299       9       11       0       0         Soda       299       9       11       0       0         Soda       20       5       0       0       0         Starch       21       18       0       0       0       12       18       0         Tapers       314       8       10       17       0       0       17       0       0       17       0       117       0       117       0       117       0       117       0       11       11       11       14       11	,, Smith's Breeze	1	3	5			
Filters and Charges       22       19       8         Gas Globes       3       8       9         Glass Tumblers       4       0       0         House Flannel       88       15       0         Ironmongery       52       11       7         Lime for Gas Works       38       11       8         Mangle Cloth       3       7       6         Matches       211       0       0         Oils       26       18       6         Scaps       299       9       11         Sodda       30       16       6         Spoons, Horn       12       18       0         Starch       3       14       8         Thermometers, Repairing       60       12       5         Wages, Cas Stokers       95       4       10         ,       Laundresses       99       7       0         ,       Laundresses       99       7       0         ,       Laundry Men       117       0       0         ,       Water Supply Man       23       8       1         Drugs       28       11       4	Cutlery	17	6	4			
Glass Tumblers.       4       0       0         House Flannel       88       15       0         Ironmongery       52       11       7         Lime for Gas Works       38       11       7         Mangle Cloth       2       11       0         Matches       2       11       0         Oils       26       18       6         Soda       30       5       0         Soda       30       5       0         Soda       30       5       0         Soda       30       5       0         Spoons, Horn       12       18       0         Starch       16       6       7         Sugar Paper, Waste Paper, &c.       19       18       10         Tapers.       3       14       8         Thermometers, Repairing       60       12       5         Wages, Gas Stokers       95       4       10         ,       Laundresses       99       7       0         ,       Laundry Men       117       0       0         ,       Water Supply Man       23       8       1      <	Filters and Charges	22	19	8			
Ironmongery       52       11       7         Lime for Gas Works       38       11       8         Mangle Cloth       37       6         Matches       2       11       0         Oils       26       18       6         Soaps       299       9       11         Soda       30       5       0         Soda       30       5       0         Soda       30       5       0         Starch       16       6       7         Sugar Paper, Waste Paper, &c.       19       18       10         Tapers       3       14       8         Thermometers, Repairing       5       0       0         Turpentine       60       12       5         Wages, Gas Stokers       99       7       0         ", Laundresses       99       7       0         ", Uaundry Men       117       0       0         ", Water Supply Man       117       0       11         Sunderry AND DISPENSARY.       23       8       1         Drugs       11       4       11       14         Instruments <td< td=""><td>Glass Tumblers</td><td>4</td><td>0</td><td>0</td><td>-</td><td></td><td></td></td<>	Glass Tumblers	4	0	0	-		
Mangle Cloth       3       7       6         Matches       2       11       0         Oils       26       18       6         Soaps       299       9       11         Soda       30       5       0         Spoons, Horn       12       18       0         Starch       12       18       0         Starch       16       6       7         Sugar Paper, Waste Paper, &c.       19       18       10         Tapers.       3       14       8         Thermometers, Repairing       5       0       0         Turpentine       60       12       5         Wages, Gas Stokers       95       4       10         ,       Laundresses       99       7       0         ,       Laundry Men       117       0       0         ,       Water Supply Man       51       19       7         ,       Water Supply Man       23       8       1         Drugs       23       8       1       11       14       3         Instruments       315       13       8       315       13 <td< td=""><td>Ironmongery</td><td></td><td></td><td></td><td></td><td></td><td></td></td<>	Ironmongery						
Oils       26       18       6         Soaps       299       9       11         Soda       30       5       0         Spoons, Horn       12       18       0         Starch       16       6       7         Sugar Paper, Waste Paper, &c.       19       18       10         Tapers       3       14       8         Thermometers, Repairing       5       0       0         Turpentine       60       12       5         Wages, Gas Stokers       95       4       10         ,       Laundresses       99       7       0         ,       Laundry Men       117       0       0         ,       Water Supply Man       51       19       7         ,       Water Supply Man       51       19       7         ,       Water Supply Man       23       8       1         Drugs       11       4       11       14       3         Instruments       315       13       8	Mangle Cloth						
Soda       30       5       0         Spoons, Horn       12       18       0         Starch       16       6       7         Sugar Paper, Waste Paper, &c.       19       18       10         Tapers.       3       14       8         Thermometers, Repairing       5       0       0         Turpentine       60       12       5         Wages, Gas Stokers       95       4       10         ,       Laundresses       99       7       0         ,       Laundry Men       117       0       0         ,       Water Supply Man       51       19       7         ,       23       8       1       11       14       3         Drugs       Instruments       315       13       8       315       13       8	Oils			11			
Starch       16       6       7         Sugar Paper, Waste Paper, &c.       19       18       10         Tapers.       3       14       8         Thermometers, Repairing       5       0       0         Turpentine       60       12       5         Wages, Gas Stokers       95       4       10         ,       Laundresses       99       7       0         ,       Laundry Men       117       0       0         ,       Water Supply Man       51       19       7         ,       Water Supply Man       51       19       7         Surgery AND Dispensary.       23       8       1         Drugs       23       8       1       11       14       3         Instruments       315       13       8       3       3       3	Soda	12	18	0			
Thermometers, Repairing       5       0       0         Turpentine       60       12       5         Wages, Gas Stokers       95       4       10         ", Laundresses       99       7       0         ", Laundry Men       117       0       0         ", Water Supply Man       51       19       7         Wages       4,014       3       9         Surgery and Dispensary.       23       8       1         Disinfectants       23       8       1         Instruments       315       13       8	Starch Sugar Paper, Waste Paper, &c	19	18	10	-		
Wages, Gas Stokers       95       4       10         ", Laundresses       99       7       0         ", Laundry Men       117       0       0         ", Water Supply Man       51       19       7         Wages, Gas Stokers       23       8       1         Surgery and Dispensary.       23       8       1         Disinfectants       23       8       1         Instruments       11       14       3       315       13       8	Thermometers, Repairing	5	0	0			
,, Laundry Men       117       0       0         ,, Water Supply Man       51       19       7         ,, Water Supply Man       4,014       3       9         Surgery AND Dispensary.       23       8       1         Disinfectants       23       8       1         Instruments       111       14       3	Wages, Gas Stokers	95	4	10			
SURGERY AND DISPENSARY.         Disinfectants         Drugs         Instruments	Laundry Men	117	ò	0			
Disinfectants         23         8         1           Drugs         23         8         1           Instruments         23         8         1           11         14         3         315         13         8	,, Water Supply Man		19		4,014	3	9
Disinfectants         23         8         1           Drugs         23         8         1           Instruments         23         8         1           11         14         3         315         13         8	SURGERY AND DISPENSARY.						
Drugs		23	8	1			
	Drugs	280					
Carried forward 23,969 17 6					315	13	8
	Carried forward				23,969	17	6
	Carrieu forward						

# PAYMENTS (Continued).


.

	Statement and the second s			Contract of the Owner of the Owner of the	
Brought forward	£	8.	D.	£ s 23,969	17 <sup>D</sup> 6
FURNITURE AND BEDDING.					
Bagatelle Rubber	5	17	11		
Bedsteads	$\frac{15}{24}$	12 16	0		
Blankets	143	3	8		
Blind Cord	2 27	9	6		
Carpet Chairs, Repairing	1	7	6		
Chintz	6	11	9		
Clocks, Winding and Repairing Cloth Cuttings	20 1	0	0		
Counterpanes	1	10	0		
Curtains	77	13 6	0 8		
Flocks	5	12	0	and the second	
Huckaback	57	11	9	-	
, Book Case	3	16 7	6 10		
Matting	4	7	9	Course of the	
Mattress Twine	2	17	6 6	1.	
Polish	$\frac{2}{2}$	11	ő	100 C	
Sea Grass		19	4	Conservation of the second	1
Sheeting—Forfar	61 46	14 8	3	a New York	
,, Twilled Calico	162	18	8		
Wages, Upholsterer	65	4	4	745 1	9 9
				110 1	
MISCELLANEOUS.					
	-				
Advertising	. 20	3	3		
Allowance to Attendants for Special Services	25	0	0		
Analyst's Fees	63	14	7		
Bird Seed	9	18	ő		
Boiler Insurance	8	10	6		
Books, Periodicals, &c " Hymn and Prayer	33 8	0 14	2 6		
. Binding	4	11	10		
Broadfields Hospital, Expenses in connection with	14	9	3		
Carriage of Goods	6	19	4		
Coloured Paper, &c., for Ward Decorations	4	18	3		
Consultation Fees Escapes	5	58	$\begin{array}{c} 0 \\ 6 \end{array}$	N. Constant	
Flower Pots	9	8	0	1.000	
,, Seeds, &c Grants to Patients	6 3	8843	0 7 9 0		
Law Charges	10	1	0		
Lawn Mower	7	11	0	1	
Letter Bag Fees Licenses, Porters	5 1	0 10	0	- etaale	
Maintenance of Parish Churchyard	5	0	0	-	
Carried forward	255	1	0	24,715 1	7 3

# PAYMENTS (Continued.)

		_	_			
Brought forward	£ 255	s. 1	D. 0	£ 24,715	8. 17	р. З
Marking Ink	$     \begin{array}{c}       3 \\       1 \\       48 \\       87 \\       63 \\       18 \\       646 \\       8 \\       2 \\       20 \\       6 \\       1 \\       1 \\       2 \\       119 \\       5 \\       9 \\       30 \\       3 \\       9 \\       2 \\       3     \end{array} $	$\begin{array}{c}10\\1\\4\\1\\3\\10\\10\\17\\18\\9\\5\\0\\17\\0\\5\\5\\1\\5\\9\\3\\5\\11\\6\\6\end{array}$	$\begin{array}{c} 0\\ 10\\ 10\\ 11\\ 4\\ 0\\ 2\\ 2\\ 3\\ 4\\ 0\\ 0\\ 3\\ 0\\ 0\\ 10\\ 8\\ 10\\ 0\\ 2\\ 5\\ 0\\ 6\\ 0\\ 0\\ 6\end{array}$	1,350	18	0

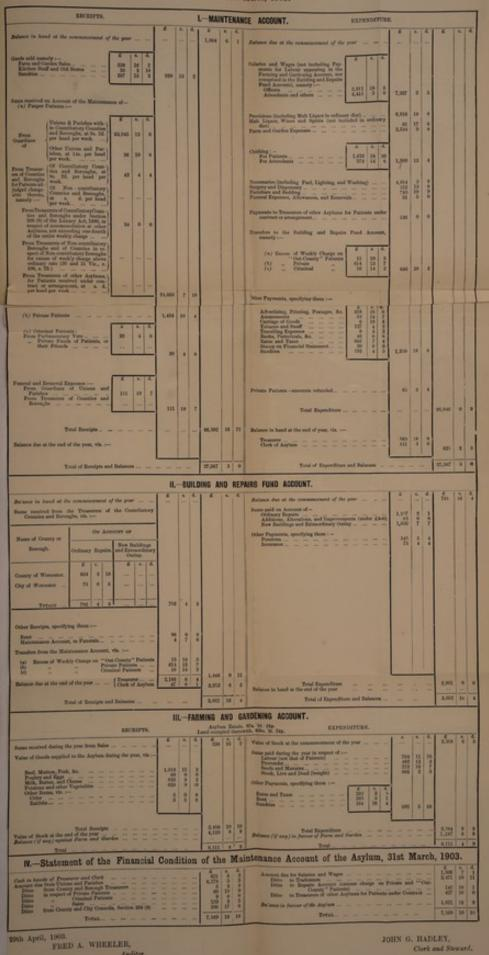
# PAYMENTS (Continued).




# Worcester County & City Lunatic Asylum.

# FINANCIAL STATEMENT.

Statement of the Receipts and Expenditure of the Viniting Committee of the above-named Lunatic Arylum during the Year ended the 31st March, 1903.





Statement	showing	the	Average	Weekly	Cost	per	Patient
	on	the	Net Ex	penditur	e.		

ITEMS OF EXPENDITURE.	Ave	rage.
Salaries and Wages	s. 2	D. 48
Provisions (including Farm and Garden Expenses)	2	113
Wines and Spirits		4
Clothing		78
Necessaries	1	38
Surgery and Dispensary		11
Furniture and Bedding		3
Miscellaneous		51
	8	03
Less received for Goods Sold from Stores		11/4
Average Weekly Cost	7	118
		-

#### Statement showing the Receipts and Expenditure ended 31st

#### RECEIPTS.

Value of goods supplied to the Asylum during the year, viz. :       4       5       5       5       5         3,4073 Gallons New Milk       9d.       127       15       7       1         17,2953 , Seconds Milk       6d.       432       9       2         1943 Pints Cream       7d.       5       13       5         4491 Ibs. Butter       18. 2d.       259       11       1         17,2953 doz. Eggs       18. 0d.       62       13       6         *47,578 Ibs. Beef       17.6       6       17       6         *47,578 Ibs. Bacon       74.       197       14       1         *15,211 Ibs. Pork       140       10       4       3       5       6         *15,211 Ibs. Pork       64       3       5       6       620       9       10         Value of Goods sold, viz. :       3032 Gallons Cider       44.       3       5       6       620       9       10         Value of Goods sold, viz. :       303 Fowls       28. 31.       3       15       9       204.       49       13       12       6         204 doz. Eggs       18. 0d.       15       16       15       6		-					
during the year, viz. :       3,4073 Gallons New Milk		£	s.	D.	£	8,	D.
17,2984       Seconds Milk       6d.       432       9       2         1944       Pints Cream       7d.       5       13       5         1449       Ibs. Butter       1s. 0d.       62       13       6         154       Fowls       2s. 3d.       17       6       6         *47,578       Ibs. Bacen       73/d.       21       10       10         *15211       Ibs. Pork       410       10       4         *15211       Ibs. Pork       410       10       4         *15211       Ibs. Pork       410       10       4         *00       Gallons Cider       4d.       5       0       0         131       Rabbits       6d.       3       5       6         *20          13       12       6         21          13       12       6         224          13       12       6         2204       doz.       Eggs       1s. 0d.       10       4       6         430       Bushels Wheat       12       10       1							
1944       Pints Cream       .7d.       5       13       5         1494       Diss. Butter       .1s. 2d.       259       11       1         1,2533       doz. Eggs.       .1s. 2d.       259       11       1         1,2537       bbs. Butter       .1s. 2d.       17       6       6         *7,325       bbs. Bacon       .1287       0       0       7         *7,325       bbs. Bacon       .74d.       .11       10       10         678       bbs. Bacon       .74d.       .21       10       10         800       Gallons Cider       .4d.       .5       0       0         131       Rabbits       .6d.       3       5       6         +Vegetables and Fruit              2035       Bos Butter                 2034       Bos Butter	3,407 <sup>3</sup> / <sub>4</sub> Gallons New Milk9d.		15	7			
$4495$ lbs. Butter       1s. 2d.       259 11 1       1 $1,2533_4^2$ doz. Eggs       1s. 0d.       62 13 6       62 $154$ Fowls       2s. 3d.       17 6 6       6         *47,575 lbs. Beef       1.287 0 0       0         *7,325 lbs. Mutton       197 14 1       1         *15,211 lbs. Pork       410 10 4       4         678 lbs. Bacon       74d.       5 0 0         300 Gallons Cider       44 5 0 0       3 5 6         +Vegetables and Fruit       620 9 10       3,450 19 10         Value of Goods sold, viz. :-       303§ Gallons New Milk       9d.       13 12 6         24          17 2 5         35 Fowls       2s. 3d.       3 18 9       9         204 $d_0 z_c$ Eggs        10 1 6       6         430 Bushels Wheat        72 10 0       20 Calves       10 1 16         20 Calves       10 1 16       15 6       11 15 0       9       13 0         14 Horse           11 15 0         9 12 00       10 1 6             202 Calves	17,2984 ,, Seconds Milk6d.						
1.253J doz. Eggs.       1s. 0d.       62       13       6         *47,578 lbs. Beef       2s. 3d.       17       6       6         *7,325 lbs. Mutton       197       14       1         *15,211 lbs. Pork       410       10       4         678 lbs. Bacon       72d.       21       10       10         400 Galtons Cider       4d.       5       0       0         131 Rabbits       6d.       3       5       6         +Vegetables and Fruit       620       9       10       3,450       19       10         Value of Goods sold, viz. :-       303 Gallons New Milk       .9d.       2       2       7       8       9       13       12       6       620       9       10       3,450       19       10         Value of Goods sold, viz. :-       35       Fowls       24.3       3       18       9       3       3       12       6       12       17       2       5       3       15       17       3       10       14       6       10       14       6       15       10       16       15       15       11       15       0       10       16       15			100.00				
154 <sup>2</sup> Fowls       2s. 3d.       17       6       6         *47,578       lbs. Beef       1,287       0       0         77,325       lbs. Matton       197       14       1         *15,211       lbs. Bacon       74d.       21       10       10         300       Gallons Cider       4d.       5       0       0         131       Rabbits       6d.       3       5       6         +Vegetables and Fruit       6d.       3       5       6         24      ,,       1s. 0d.       2       7         363g       Gallons New Milk       9d.       13       12       6         24      ,,        16.       17       2       5         305       Fowls       2.3.       3       18       9       2       17       2       5         305       Fowls       2.3.       3       18       9       2       10       4       6         20       Galves       42       4       9       1       16       16       16       16       16       16       16       16       16       16       1			-	-			
*7,325       lbs. Mutton		20 To 100		6			
*15,211 lbs. Pork							
67s       base Bacon       74d.       21       10       10         300       Gallons Cider       4d.       5       0       0         131       Rabbits				-			
300 Gallons Cider       id.       5 0 0       3 5 6         ill Rabbits				-			
+Vegetables and Fruit       620 9 10       3,450 19 10         Value of Goods sold, viz. :       363§ Gallons New Milk       9d.       13 12 6         24         2 7         389 Pints Cream        7d.       2 12 1         2033 lbs. Butter       1s. 2d.       17 2 5       35         35 Fowls        2s. 3d.       3 18 9         2044 doz. Eggs.       1s. 0d.       10 4 6         430 Bushels Wheat       72 10 0         20 Calves       42 4 9         65 Lambs       115 17 9         1 Horse       25 17 3         372 lbs. Wool       10 1 6         5 Boar Pigs       16 15 6         4 Store Pigs       11 15 0         Vegetables       4 10 9         8 tore Pigs       6 15 0         Vegetables       6 15 0         526 4 1       9 13 0         Hailing and other Horse Work for the Asylum       6 15 0         Stock, 31st March, 1903       164 7 6         Hauling, and other Horse Work for the Asylum       4,129 8 9         FRED A. WHEELER, Auditor.       9 13 0	300 Gallons Cider4d.						
Value of Goods sold, viz. : 363g Gallons New Milk			100	- 2			
Value of Goods sold, viz. : 3634 Gallons New Milk       9d.       13       12       6         24         1s. 0d.       2       7         294 Pints Cream          12       12       1         2033 Ibs. Butter           2       17       2       5         35 Fowls            10       4       6         430 Bushels Wheat <td>Tyegetables and Fruit</td> <td></td> <td>9</td> <td></td> <td>3,450</td> <td>19</td> <td>10</td>	Tyegetables and Fruit		9		3,450	19	10
363§ Gallons New Milk							
21         1s. 0d.       2       7         293       Pints Cream          17       2       5         35       Fowls          17       2       5         35       Fowls           17       2       5         35       Fowls           17       2       5         35       Fowls          10       4       6         430       Bushels Wheat                 20       Calves                 20       Calves	3633 Gallons New Milk 9d	13	12	6			
2934 los. Butter       1s. 2d.       17       2       5         35       Fowls       2s. 3d.       3       18       9         2044 doz. Eggs       1s. 0d.       10       4       6         430       Bushels Wheat       72       10       0         20 Calves       42       4       9         65       Lambs       115       17       9         1       Horse       215       17       3         372 lbs. Wool       10       1       6         5       Boar Pigs       16       15       6         4       Store Pigs       11       15       0         Vegetables       4       10       9       8         8 tons 2 qrs. Mangolds       6       0       4         Hides, Skins, and Fat       97       14       8         Bull and Boar Service       3       12       6         Reep of Donkey       6       15       0         4       10       9       13       0         Hauling and other Horse Work for the Asylum       9       13       0         Stock, 31st March, 1903       4       129       8	24 ,, ,, ,, .,	10	2				
2934 los. Butter       1s. 2d.       17       2       5         35       Fowls       2s. 3d.       3       18       9         2044 doz. Eggs       1s. 0d.       10       4       6         430       Bushels Wheat       72       10       0         20 Calves       42       4       9         65       Lambs       115       17       9         1       Horse       215       17       3         372 lbs. Wool       10       1       6         5       Boar Pigs       16       15       6         4       Store Pigs       11       15       0         Vegetables       4       10       9       8         8 tons 2 qrs. Mangolds       6       0       4         Hides, Skins, and Fat       97       14       8         Bull and Boar Service       3       12       6         Reep of Donkey       6       15       0         4       10       9       13       0         Hauling and other Horse Work for the Asylum       9       13       0         Stock, 31st March, 1903       4       129       8	894 Pints Cream7d.	2					
204 1 doz. Eggs       is. 0d.       10       4       6         430 Bushels Wheat       72       10       0         20 Calves       42       4       9         65 Lambs       115       17       9         1 Horse       25       17       3         372 lbs. Wool       10       16       15         5 Boar Pigs       16       15       6         4 Store Pigs       11       15       6         4 Store Pigs       11       15       6         4 Store Pigs       11       15       0         8 tons 2 qrs. Mangolds       6       0       4         9 tons 2 qrs. Mangolds       6       10       9         8 tons 2 qrs. Mangolds       6       15       0         8 bull and Boar Service       3       12       6         Rent of Cottages and Land       64       16       3         Keep of Fat Stock       9       13       0         Hauling and other Horse Work for the Asylum       164       7       6         Stock, 31st March, 1903       4,129       8       9         FRED A. WHEELER, Auditor.	2933 lbs. Butter1s. 2d.				and the second		
430       Bushels Wheat       72       10       0         20       Calves       42       4       9         65       Lambs       115       17       9         1       Horse       25       17       3         372       Ibs. Wool       10       1       6         5       Boar Pigs       10       1       6         4       Store Pigs       11       15       6         4       Store Pigs       11       15       6         4       Store Pigs       11       15       0         8       tons 2       qrs. Mangolds       6       0       4         Hides, Skins, and Fat       97       14       8         Bull and Boar Service       3       12       6         Rent of Cottages and Land       64       16       3         Keep of Fat Stock       9       13       0         Hauling and other Horse Work for the Asylum       9       164       7         Stock, 31st March, 1903       4,129       8       9         FRED A. WHEELER, Auditor.       4,129       8       9			-				
65 Lambs       115 17 9         1 Horse       25 17 3         372 lbs. Wool       10 1 6         5 Boar Pigs       10 1 6         4 Store Pigs       11 15 0         Vegetables       4 10 9         8 tons 2 qrs. Mangolds       6 0 4         Hides, Skins, and Fat       97 14 8         Bull and Boar Service       3 12 6         Rent of Cottages and Land       64 16 3         Keep of Donkey       6 15 0         Va'ue Keep of Fat Stock       9 13 0         Hauling and other Horse Work for the Asylum       164 7 6         Stock, 31st March, 1903       4,129 8 9	430 Bushels Wheat	72	10		and a		
1 Horse       125 17 3         372 lbs. Wool       10 1 6         5 Boar Pigs       10 1 6         4 Store Pigs       11 15 0         Yegetables       4 10 9         8 tons 2 qrs. Mangolds       6 0 4         Hides, Skins, and Fat       97 14 8         Bull and Boar Service       3 12 6         Keep of Donkey       6 15 0         Va'ue Keep of Fat Stock       9 13 0         Hauling and other Horse Work for the Asylum       164 7 6         Stock, 31st March, 1903       4,129 8 9         FRED A. WHEELER, Auditor.       9							
372 lbs. Wool       10       1       6         5 Boar Pigs       16       15       6         4 Store Pigs       11       15       0         Vegetables       4       10       9         8 tons 2 qrs. Mangolds       6       0       4         Hides, Skins, and Fat       97       14       8         Bull and Boar Service       3       12       6         Rent of Cottages and Land       6       16       3         Keep of Donkey       6       15       0         Va'ue Keep of Fat Stock       9       13       0         Hauling and other Horse Work for the Asylum       164       7       6         Stock, 31st March, 1903       4,129       8       9         FRED A. WHEELER, Auditor.       4,129       8       9				100			
5 Boar Pigs       16       15       6         4 Store Pigs       11       15       0         Vegetables       4       10       9         8 tons 2 qrs. Mangolds       6       0       4         Hides, Skins, and Fat       97       14       8         Bull and Boar Service       3       12       6         Rent of Cottages and Land       6       15       0         Keep of Donkey       6       15       0         Va'ue Keep of Fat Stock       9       13       0         Hauling and other Horse Work for the Asylum       164       7       6         Stock, 31st March, 1903       4,129       8       9         FRED A. WHEELER, Auditor.       4,129       8       9	372 lbs. Wool						
Vegetables       4       10       9         8 tons 2 qrs. Mangolds       6       0       4         Hides, Skins, and Fat       97       14       8         Bull and Boar Service       3       12       6         Reen of Cottages and Land       6       16       3         Keep of Donkey       6       16       3         Va'ue Keep of Fat Stock       9       13       0         Hauling and other Horse Work for the Asylum       164       7       6         Stock, 31st March, 1903       4,129       8       9         FRED A. WHEELER, Auditor.       4,129       8       9	5 Boar Pigs						
8 tons 2 qrs. Mangolds       6 0 4         Hides, Skins, and Fat       97 14 8         Bull and Boar Service       3 12 6         Rent of Cottages and Land       6 15 0         Keep of Donkey       6 15 0         Va'ue Keep of Fat Stock       9 13 0         Hauling and other Horse Work for the Asylum       9 13 0         Stock, 31st March, 1903       164 7 6         FRED A. WHEELER, Auditor.       4,129 8 9							
Hides, Skins, and Fat       97       14       8         Bull and Boar Service       3       12       6         Rent of Cottages and Land       6       16       3         Keep of Donkey       6       15       0         Va'ue Keep of Fat Stock       9       13       0         Hauling and other Horse Work for the Asylum       9       13       0         Stock, 31st March, 1903       4,129       8       9         FRED A. WHEELER, Auditor.       Auditor.       4,129       8	8 tons 2 grs. Mangolds		-				
Rent of Cottages and Land	Hides, Skins, and Fat	97			bert have		
Keep of Donkey       6       15       0       526       4       1         Va'ue Keep of Fat Stock       Hauling and other Horse Work for the Asylum       9       13       0         Stock, 31st March, 1903       164       7       6       4,129       8       9         FRED A. WHEELER, Auditor.       Auditor.       10       10       10       10       10	Bull and Boar Service						
Va'ue Keep of Fat Stock     526     4     1       Hauling and other Horse Work for the Asylum     164     7     6       Stock, 31st March, 1903     4,129     8     9			-				
Hauling and other Horse Work for the Asylum Stock, 31st March, 1903 FRED A. WHEELER, Auditor.	Keep of Donkey				526	4	1
Hauling and other Horse Work for the Asylum Stock, 31st March, 1903 FRED A. WHEELER, Auditor.	Value Keen of Fat Steels				0	13	0
AsylumStock, 31st March, 1903 FRED A. WHEELER, Auditor.							
FRED A. WHEELER, Auditor.	Asylum					7	6
Auditor.	Stock, 31st March, 1903				4,129	8	9
Auditor.	The second second second second	TALE TO TO T					
Auditor.							
Auditor.							
Auditor.							
Auditor.	FRED A. WHEELER.						
4001 April, 1905.	29th April, 1903.						
8,280 13 2					8,280	13	2

\* These are carried out at the same rate as the net cost of Live Stock bought in the market, viz :- Midsummer 6§d. lb., Michaelmas 6§d. lb., Christmas 6§d. lb., and Lady-Day 6§d. lb.

† These are charged each quarter at the current wholesale Evesham market prices.

‡ In this Account no charge is made for the labour of Patients employed on the Farm, or that of the Ward Attendants engaged supervising them. in respect of the Farm and Garden for the year March, 1903.

### EXPENDITURE.

	Contraction of the second	-				
Value of Stock, 1st April, 1902 Sums paid during the year in respect of	£	8.	D.	£ 3,569	s. 6	D. 5
‡Labour				764	11	10
Provender – Bran and Sharps Maize, Grains, and Beans	115 1+3	$\begin{array}{c} 6 \\ 13 \end{array}$	$\frac{6}{4}$			
Linseed and Cotton Cake	253	13	4	482	13	2
Seeds and Manures – Seeds Manures	90 122	$0 \\ 15$	9 10			
Stock, Live and Dead (bought)-				212	16	7
Bull Bullocks	$31 \\ 522$	$     10 \\     19   $	$^{0}_{6}$			
Cows, Milking Horse.	76 40	0	0			
Poultry Rams	2 8	6 10	e 0			-
Sheep Implements, Harness, &c	157 52	18 18	- 6 3			
Rates and Taxes -				892	2	3
Imperial Poor and District	39 66	2 19	5			
Tithe Land Tax, Redemption of	63 48	16 0	0			
Licenses for Servants, &c	40		0	999	2	5
Rent	-			585	5	1
Sundries : Blacksmith	18	16	10	000	0	-
Fire and Workmen's Iusurance	14	8 0	10			
Repairing Harness	26	16	11			
Steam Cultivating Timber	21 9	14 7				
Veterinary Surgeon & Medicine Miscellaneous	25 59		9 11	104	10	
Presumed Rent of Freehold				184 90	18 0	0
Wash and Grains from Asylum Bones, estimated value for manure				40 7	0	0
Additional Help Approximate value of allowances to 2				30	0	0
Farm Servants (board, lodging, and washing)				43	6	8
Coal supplied for Farm Purposes				30	0	0
And the second se				7,154		9
Balance in favour of Farm				1,126	10	5
				8,280	13	2
ACREAGE OF LA	ND.	А.	R. I		R. J	e.
Freehold Of which sites of Buildings, Airing Cou	rts,&c.		$     \begin{array}{c}       1 & 2 \\       0 & 2     \end{array} $	5	0 3	39
Rented Of which Sub-let		40 33		4		
		-		- 367	1 :	34
Net acreage under cultivation by As	ylum			436	2	33

# SALARIES AND WAGES OF STAFF.

### 31st MARCH, 1903.

	Per Year.
OFFICERS.	£ s. d.
Medical Officer & Superin- tendent	800 0 0 Furnished House, Coal, Gas, Garden Produce, and Washing.
First Assistant Medical Officer and Deputy Superintendent Second Assistant Medical Officer Third ditto	250 0 0 160 0 0 140 0 0
Chaplain Ditto, Roman Catholic Clerk to Committee of Visitors Auditor	$ \left. \begin{array}{cccc} 2 & 0 & 0 & 0 \\ 52 & 10 & 0 \\ 120 & 0 & 0 \\ 54 & 0 & 0 \end{array} \right\}$ Non-resident.
Clerk and Steward	250 0 0 House Rent.
Assistant Clerk Organist	$ \begin{array}{ccc} 115 & 0 & 0 \\ 45 & 0 & 0 \end{array} \right\} $ Non-resident.
Engineer	145 0 0 Furnished House, Coal, and Gas.
Storekeeper Superintendent's Clerk	$\begin{array}{cccccccccccccccccccccccccccccccccccc$
Chief Male Attendant Housekeeper Chief Female Attendant. Assistant Chief Female Attendant	$ \left. \begin{array}{cccc} 75 & 0 & 0 \\ 70 & 0 & 0 \\ 60 & 0 & 0 \\ 42 & 0 & 0 \end{array} \right\} $ Furnished Apartments, Board, Washing, Uniform, and Attendance.
Farm Bailiff Farm Bailiff's Wife	$\begin{array}{cccccccccccccccccccccccccccccccccccc$

#### MALE ATTENDANTS AND SERVANTS.

One Male Attendant Eleven ditto (each) One ditto (each) Four ditto (each) Two ditto (each) Seven ditto (each) Six ditto (each) Eight ditto (each) Six Night Attendants (each) One ditto One Painter Attendant (including £7 a year as Band Instructor) One Plumber Attendant One Vhitewasher ditto One Tailor ditto One Carpenter ditto One Brewer and Store- keeper's Assistant One Upholsterer Attendant Two Rosters (each)	$\begin{array}{cccccccccccccccccccccccccccccccccccc$	0 0 0 0 0 0 0 0 0 0 0 0 0 0	nd
Two Porters (each)	40 0	0 )	
One Assistant Engineer One Gardener	$\begin{smallmatrix}96&4\\67&12\end{smallmatrix}$	$\begin{pmatrix} 0 \\ 0 \end{pmatrix}$ Non-resident.	

				r Ye		
One Stoker One ditto			58	10 8	00	Washing, Cottage, and Uniform. Working Clothing.
One Baker At	tendant		65	0	0	Board, Washing, and Working Clothing.
Two Laundry	Men (ea	ich)	57	4	0	Washing, and Working Clothing.
One Under-ga One Market (			$\frac{30}{26}$	0 0	0 0	Board, Lodging, and Washing.

The Married Male Attendants, under certain conditions, are allowed £6 a Year for Lodgings.

					a	genger
		I	er	Wee	ek.	
One Carpenter			1	3	3	10.17.1. 11.
One Painter			1	6	9	Board, Lodging, and Washing.
0						
One Carpenter	***		1	13	3	1
One Cowman		See		19	0	
One Mason and Bri	icklay	er	1	10	9	
One Water Supply	Man		1	0	0	
One Shoemaker			1	7	0	
One ditto			1	4	0	and the second se
One Tailor			1	6	0	N. 13 .
One Painter			1	6	6	>Non-resident.
One Gas Stoker			1	2	Ő	
One Plough Boy				6 2 8	0	
One ditto				7	0	
One Farm Carpente	er		1	1	0	
One Farm Servant			1	0	0	
One Farm Carter				18	0	]
One Shepherd				15	0	1
One Farm Servant				16	0	
Three ditto (each)				15	0	- Cottage, Garden, and Coal.
						Conage, Ourden, and Court
One Gas Stoker			1	.4	0	
One Excavator				15	0	)
One Butcher				19	6	Board and Washing
One Night Watchn			1	3	Ő	Uniform, Non-resident.
one right waterin	Interna			0	0	onitorin, avoirtestucite.

#### FEMALE ATTENDANTS AND SERVANTS.

		Per	Ye	ar.	
One Female Attendant		32	0	0	)
Eight ditto (each)		26	0	0	
Two ditto (each)		24	0	0	
Eleven ditto (each)		22	0	0	
Seven ditto (each)		20	0	0	
Ten ditto (each)		18	0	0	
Twelve ditto (each)		16	0	0	
One Night Attendant		30	0	0	
One ditto		28	0	9	
Three ditto (each)		21	0	0	
Two ditto (each)		22	0	0	
Two ditto (each)		20	0	0	[ Board, Lodging, Washing, and
One Cook		32	0	0	[ Uniform.
One ditto		:6	0	0	
One Kitchen Maid		18	0	0	
One ditto		16	0	0	
Two ditto (each)		14	0	0	
One ditto		12	0	0	
One Dressmaker Attenda	ant	26	0	0	
Two Housemaids (each)		18	0	0	
One Laundress		30	0	0	
One Laundry Maid		22	0	0	
One ditto		18	0	0	
One ditto		14	0	0	
One ditto		12	0	0	

£5. 6s. 6d. per annum can in course of time be obtained by Attendants for good conduct and special attention to duty.

Annual Statement showing the number of Lunatics and Idiots chargeable to the several Unions in the County and City of Worcester, whether confined in Asylums or otherwise, on 1st January, 1903.

Unions.		County Jum.		other lums.		Work- ouse.		ith ends.		Tota	ls
	Maies.	Females.	Males.	Femalos.	Males.	Females.	Males.	Females.	Malcs.	Females.	Total.
Alcester Bromsgrove Bromyard Cleobury Mortimer Droitwich Dudley Evesham Kidderminster King's Norton Ledbury Martley Newent Pershore Shipston-on-Stour Solihull Stourbridge Stow-on-the-Wold Stratford-on-Avon Tenbury Tewkesbury Upton-on-Severn West Bromwich Worcester , County of Totals	$\begin{array}{c} 11\\ 36\\\\ 1\\ 32\\ 58\\ 13\\ 62\\ 28\\ 1\\ 13\\ 2\\ 19\\ 6\\ 20\\ 65\\\\ 7\\ 4\\ 32\\ 25\\ 65\\ 2\\ 502\\ \end{array}$	$\begin{array}{c} 11\\ 48\\\\ 5\\ 43\\ 54\\ 25\\ 54\\ 46\\ 2\\ 27\\\\ 24\\ 12\\ 32\\ 76\\ 1\\\\ 12\\ 2\\ 43\\ 31\\ 71\\\\ 619 \end{array}$		$\begin{array}{c} 1 \\ 4 \\ \vdots \\ 3 \\ 2 \\ 1 \\ 7 \\ 5 \\ \vdots \\ 1 \\ \vdots \\ 1 \\ 1 \\ 1 \\ 2 \\ \vdots \\ 1 \\ \vdots \\ 2 \\ 3 \\ 9 \\ \vdots \\ 4 \\ 5 \\ 4 \\ 5 \\ \end{array}$	$\begin{array}{c} & & & \\ & & & & \\ & & & & \\ & & & \\ & & & & \\ & & & \\ & & & & \\ & & & & \\ & & & & \\ & &$	$ \begin{array}{c} 1\\1\\1\\.\\.\\.\\.\\.\\.\\.\\.\\.\\.\\.\\.\\.\\.\\.\\.\\.$	$\begin{array}{c} & & & \\ & & & & \\ & & & \\ & & & \\ & & & \\ & & & \\ & & & \\ & & & \\ & & & \\ & & &$	$ \begin{array}{c}                                     $	$\begin{array}{c} 11\\ 44\\ \\ \\ \\ \\ \\ \\ \\ \\ \\ \\ \\ \\ \\ \\ \\ \\$	$\begin{array}{c} 13\\ 59\\ 5\\ 51\\ 115\\ 26\\ 71\\ 62\\ 2\\ 33\\\\ 36\\ 13\\ 33\\ 99\\ 1\\ 1\\ 14\\ 2\\ 53\\ 46\\ 95\\\\ \end{array}$	$\begin{array}{c} 24\\ 103\\ \\ & \\ & \\ & \\ & \\ & \\ & \\ & \\ & \\ & \\$
Totals last year	507	628		1	66	113	41	62	614	804	1418

Unions, &c.	Males.	Females.	Total.
Alcester	11	9	20
Bromsgrove	37	45	82
Cleobury Mortimer	1	4	5
Droitwich	32	43	75
Dudley	59	54	113
Evesham	12	22	34
Kiddermiı ster	61	57	118
King's Norton	34	49	83
Ledbury		2	2
Martley	12	26	38
Newent	2		2
Pershore	20	23	43
Shipston-on-Stour	6	11	17
Solihull	19	33	52
Stourbridge	67	71	138
Stow-on-the-Wold		1	1
Stratford-on-Avon			
Tenbury	7	13	20
Tewkesbury	4	2	6
Upton-on-Severn	32	44	76
West Bromwich	27	31	58
Worcester	66	72	138
,, County of	2		2
	511	612	1,123
	14	21	35
Private Patients	1		1
Criminal ,,			
Totals	526	633	1,159

Number of Patients in the Asylum chargeable to each Union on the 31st March, 1903.

Land Landston Bank						
ARTICLES.	Midsammer Quarter, ,902.	Michaelmas Quarter 1902.	Christmas Quarter, 1902.	Lady-Day Quarter, 1903.	Average for the Year 1902- 1903.	Average for the Year 1901- 1902.
<ul> <li>*Bacon, per lb.</li> <li>*Bath Bricks, per 100</li> <li>*Beans, Haricot</li> <li>*Black Lead, per cwt.</li> <li>*Blacking, per gross</li> <li>*Blue, per lb.</li> <li>Bran, per cwt.</li> <li>*Candles (Dips.), per 12lbs.</li> <li>*Cheese, per cwt.</li> <li>*Chicory, per cwt.</li> <li>Coal (Hard Cobbles), per ton, (Wigan Gas), per ton, (Wigan Gas), per ton, (Cannel), per ton, (Cannel), per ton, (Engine Nuts), per ton, (Engine Nuts), per ton, (Best House), per cwt.</li> <li>*Fish, per lb.</li> <li>*Four (Seconds), per 224lbs</li> <li>Ditto (Thirds), ditto, "*Matches, per gross</li> <li>*Mustard, per lb.</li> <li>*Matches, per gross</li> <li>*Mustard, per lb.</li> <li>*Oatmeal, per cwt.</li> <li>*Matches, per gross</li> <li>*Mustard, per lb.</li> <li>*Oatmeal, per cwt.</li> <li>*Pepper (whole), per lb.</li> <li>*Raisins, per cwt.</li> <li>*Salt, per ton</li> <li>Sharps, per cwt.</li> <li>*Soap (Soft), per 64 lbs.</li> <li>*Soda, per cwt.</li> <li>*Soda, per cwt.</li> <li>*Soda, per cwt.</li> <li>*Soda, per cwt.</li> <li>*Sugar (Lump), per cwt.</li> <li>*Ditto (Glenfield), per cwt.</li> <li>*Ditto (Glenfield), per cwt.</li> <li>*Ditto (Glenfield), per cwt.</li> <li>*Ditto (Raw), per cwt.</li></ul>	s.       p.                 19       3         23       6         28       0         17       6         21       6             16       9         15       9             18       0             5       6	s. d. $7\frac{1}{4}$ $16^{9}$  $4^{9}$ $56^{0}$ $18^{6}$ $23^{3}$ $27^{6}$ $16^{6}$ $21^{6}$ $6^{21}$ $6^{12}$ $0^{}$ $17^{9}$ $16^{9}$ $4^{7\frac{1}{2}}$  $17^{9}$ $16^{9}$  $17^{9}$ $16^{9}$  $17^{9}$ $16^{9}$  $17^{9}$ $16^{9}$  $17^{9}$ $16^{9}$  $17^{9}$ $16^{9}$  $17^{9}$ $16^{9}$  $17^{9}$ $16^{9}$  $17^{9}$ $16^{9}$  $17^{9}$ $16^{9}$  $17^{9}$ $16^{9}$  $17^{9}$ $16^{9}$  $17^{9}$ $16^{9}$   $17^{9}$ $16^{9}$  $17^{9}$ $16^{9}$  $17^{9}$ $16^{9}$   $17^{9}$ $16^{9}$   $17^{9}$ $16^{9}$   	S.         D.               4         6               19         0           23         3           27         6           16         9               17         6           16         9               17         6           16         9               17         0	$ \begin{array}{cccccccccccccccccccccccccccccccccccc$	$ \begin{array}{cccccccccccccccccccccccccccccccccccc$	$ \begin{array}{c} \text{s. } \text{ D. } \\ \begin{array}{c} 7\frac{1}{4} \\ 5 \\ \end{array} \\ \begin{array}{c} 0 \\ 4 \\ 3 \\ 5 \\ \end{array} \\ \begin{array}{c} 0 \\ 4 \\ 3 \\ 5 \\ 4 \\ 3 \\ 1 \\ 2 \\ 3 \\ 1 \\ 1 \\ 1 \\ 1 \\ 1 \\ 1 \\ 1 \\ 1 \\ 1$

### Contract Prices for the several Articles of Consumption for the year ending 31st March, 1903.

Those marked \* are contracted for yearly. ,, + ,, half-yearly. The remainder ,, quarterly.

# Conditions under which Private Patients are admitted into the Asylum.

I. The charge for Patients coming from, or having a settlement in, some Union in the County or City of Worcester is 15s. a week, payable quarterly in advance.

II. The charge for maintenance covers all ordinary expenses, but in cases of prolonged bodily disease an additional weekly charge may be made to cover the cost of special medicines and stimulants.

III. In the event of the death or discharge of any Private Patient before the maintenance moneys, paid in advance, have been exhausted by effluxion of time, the balance will be refunded to the person who made the last payment in respect of such Patient.

IV. The Patients may wear their own clothes, but will have the same accommodation in all respects as the other Patients.

V. Application for the admission of a Patient on the private class must be made in the first instance to the Medical Officer at the Asylum, who will supply all the various blank forms for the order and medical certificates.

VI. The excess charge made for Private Patients beyond the ordinary pauper weekly rate of maintenance is carried to the credit of the Repairs Account. ATTENDANTS' DIETARY SCALE.

	Cheese.		8 ozs.	8 025.	
	Bacon.		16 ozs.	8 028.	
WEEKLY.	Fresh Butter.		8 028.	8 ozs.	
1	Lump Sugar.		12 ozs.	12 ozs.	
	Tea.	-	3 ozs.	3 ozs.	
	Vegetables (varied in season).		1 lb.	1 lb.	
	Milk.		å pt.	å pt.	
DAILY.	Beer.		24 pts.	1 <u>4</u> pts.	
	Cooked Meat (free from bone).		8 ozs.	6 028.	_
	Bread.		1 lb.	1 lb.	
			MALES	FEMALES	

Puddings or Tarts are given twice weekly. If preferred 6 ozs. Coffee is given in lieu of Tea. When necessary 12 ozs. Salt Butter is issued instead of 8 ozs. Fresh.

SCALE. GENERAL DIETARY PATIENTS'

_	_								
TEA, 6 P.M.	Females.	1 pint tea, 6 oz. bread, åoz. butter.		8.E					
	Males.					2	1	:	
DINNER, 12.39 P.M.	Females.	4 oz. fresh roast meat, cooked without hone: 12 oz potatoes, or other vege- tables; 3 oz. bread.	Steve, I pint, composed of :4 oz. fresh meat, 12 oz. poiatoes, 2 oz. carrots, 1 oz. onions, hurbs; or, 4 oz. tinned meat, served cold; 12 oz. potatoes, 3 oz. bread.	16 oz. fish, cleaned and uncooked; or 4 oz. meat, cooked without bone; 1. 0z. potatoes, or other vegetable; 3 oz. bread.		Pie, 12 oz., composed of to the 1lb.:-5 oz fresh meat, 4 oz. flour for erust, 4 oz lard or dripping, 12 oz. potatoes; 4 oz onions, herbs.	4 oz. boiled or roast pork, couked with out bone; 12 oz. putatocs, or other vegetables; 3 oz. bread.	Soup, I pint, composed of :2 oz. fresl, meat, or bacon scraps, dc., meat liquor 34 oz. split peas, 2 oz. potatoes, 1 oz carrots, 4 oz. leeks or ontons, herbs, 5 oz. breud; or, 4 oz. meat, cook d without bone, 8 oz. potatoes or ether vegetables, 1 oz. cheese, 3 oz. bread.	
	Males.	5 oz. fresh roast meat, cooked without bone; 12 oz. potatoes, or other vege- tables; 4 oz. bread.	Stew, 13 pints, composed of to the pint : 40z. fresh meat, 12 oz. potatoes, 2 oz. carrots, 1 oz. onions, heibs; or, 5 oz. tinned meat, served cold; 12 oz potatoes, 4 oz. bread.	16 oz. fish, cleaned and uncooked; or, 5 oz. meat, cooked without bone; 12 oz. potatoes, or other vegetables; 4 oz. bread.	5 oz. tinned meat, 8 oz. suet pudding, 4 oz. bread.	Pie, 16 oz., composed of :5 oz. fresh meat, 4 oz. flour for crust; ½ oz. lard or dripping, 12 oz. potatoes, ½ oz. onious, herbs.	5 oz. bolled or roast pork, cooked wi h- out bone ; 12 oz. potatoes, or other vegetables ; 4 oz. bread.	Soup, 13 pints, composed of to the pint:2 oz. fresh ment or bacon scraps, &c.,meat liquor, 34 oz. split peas, 2 oz. potatoes, 1 oz carrots, 4 oz leeks or onlons,herbs, 6 oz. bread; or, 4 oz. meat, cooked with- out bone; 8 oz. potatoes or other vege- tables, 1 oz cheese, 6 oz. bread.	
BREAKFAST, 7 A.M.	Females.	1 pint coffee, 6 oz. bread, 3 oz. butter.						:	
	Males.	1 pint coffee, 1 pint coffee, 8 oz. bread, 6 oz. bread, 3 oz. butter.	:	=				:	
		And the second se	MONDAY	TUESDAY	WEDNESDAY	THURSDAY	FRIDAY	sATURDAY	

BREAKFAST.—To make one gallon of coffee—§ oz. coffee, § oz. coffee, § oz. culcory, 4 oz. sugar, 12 oz. milk.
DINNER—Potatoes are weigi ed when peeled and uncooked. Some patients are allowed half-pint of beer with their dinner.
On Wedrosday the such pudding is served with treacte or sugar, rhubarb or fresh fruits being added when in season.
TEA.—To make one gallon of tea—1 oz. tea, 4 oz. sugar, 12 oz. milk.
TEA.—To make one gallon of tea—1 oz. tea, 4 oz. sugar, 12 oz. milk.
TEA.—To make one gallon of tea—1 oz. tea, 4 oz. sugar, 12 oz. milk.
TEA.—To make one gallon of team of the Wards of the stand, and § pint broth at 9.30 a.m.; the broth being composed of—for the pint—1 pint meat liquor, 2 oz. barley, § oz. oatmeal, herbs.
The Diet of the Patients resident in the Wards of the Annexe is varied in the following particulars :—Bread and milk is largely given for Breakfast, and some cheese for Dinner. The amount of meat and bread is somewhat smaller.

	How Employed.	No. of Days
failors Shoemakers		687 1,117 978
Carpenters	d Hair Pickers	$962 \\ 1,755$
Assisting Engin ,, Painte ,, Masor	eer, Smith, Stoker, and Gasmaker er, Glazier, Whitewasher, and Plumber and Bricklayer.	2,834 2,251 525
,, Clerks	dants	2,690 879 49,036
,, on Fa	rms and Garden	38,009
т	otal number of week-days	101,723
Daily Average 1	Number of Patients employed	327
	Number of Patients employed	

### Chief Male Attendant's Return of Male Patients Employed during the Year ending 31st December, 1902.

### Chief Female Attendant's Return of Female Patients Employed during the Year ending 31st December, 1902.

How Employed.	No. of Days
In Sewing	54,655
In Netting and Knitting In Laundry	5,581 20,819
Assisting Attendants	38,390
" in Kitchens	9,546 621
" Housemaids	80
,, at Farm	624
,, as Hair Pickers	122
Total number of week-days	130,438
Daily Average Number of Patients Employed	419
Employed 63.0 per cent. of the average number of F Patients resident throughout the year.	emale