Contributors

Durham County Asylum (Sedgefield, England) Burdon, Rowland. Smith, Robert. Barnes, J. W. Lowes, Richard.

Publication/Creation

Hartlepool : Printed by John Bell, "Mercury" office, 1868.

Persistent URL

https://wellcomecollection.org/works/zfgcwvjt

License and attribution

This work has been identified as being free of known restrictions under copyright law, including all related and neighbouring rights and is being made available under the Creative Commons, Public Domain Mark.

You can copy, modify, distribute and perform the work, even for commercial purposes, without asking permission.



Wellcome Collection 183 Euston Road London NW1 2BE UK T +44 (0)20 7611 8722 E library@wellcomecollection.org https://wellcomecollection.org NINTH REPORT

OF THE

Jurham County Asylum.

SUBGEONS OF . EALTHAND

FOR THE YEAR 1867.

HARTLEPOOL :

PRINTED BY JOHN H. BELL, "MERCURY" OFFICE,

VICTORIA AND MIDDLEGATE STREETS.

1868.

Digitized by the Internet Archive in 2018 with funding from Wellcome Library

https://archive.org/details/b30306930

COMMITTEE OF VISITORS

FOR 1868.


ROWLAND BURDON, Esq., Chairman.

GEORGE HEPPLE RAMSAY, Esq. EDWARD JOHNSON, Esq. Hon. HENRY GEORGE LIDDELL, M.P. *JOHN FOGG ELLIOTT, Esq. WILLIAM ANDERSON, Esq. ROBERT HENRY ALLAN, Esq. ANTHONY WILKINSON, Esq. RALPH CARR, Esq. THOMAS CHARLES THOMPSON, Esq. GEORGE JOHN SCURFIELD, Esq. JOHN FAWCETT, Esq. JOSEPH LAYCOCK, Esq. *ANGUS BETHUNE, Clerk. John Harrison Aylmer, Esq. *William Edward Surtees, Esq. *Charles Trotter, Esq. Arthur Hill Talmadge, Esq. Stephen Robinson, Esq. *Thomas Wood, Esq. *Charles Henry Ford, Clerk. *Christoper Maling Webster, Esq. *W. Mayor, Clerk. *Lieut.-Col. Hall. John Henderson, Esq. William S. Grey, Esq.

* House Committee.

OFFICERS :--

Medical Superinten	dent	 	ROBERT SMITH, M.D.
Assistant Medical O	ficer	 	JOHN WALLIS, L.R.C.P.E.
Chaplain		 	The Rev. J. A. DOLAN.
Clerk and Steward		 	MR RICHARD LOWES.
Matron		 	MISS DUCE.
Clerk to Visitors		 	J. WATSON, Esq., Solicitor.
Treasurer		 	J. W. BARNES, Esq.



REPORT

OF

COMMITTEE OF VISITING JUSTICES.

TO HER MAJESTY'S JUSTICES OF THE PEACE FOR THE COUNTY OF DURHAM, IN GENERAL QUARTER SESSIONS ASSEMBLED.

THE Committee of Visitors of the County Asylum have to REPORT that the Admissions to the Asylum during the last year have been more numerous than in any previous year since the Asylum was opened. The physical condition of the new Patients has also been unusually unfavourable to recovery, many of them being so feeble as to die within a few weeks of Admission.

On December 31st, 1866, t	the	Patients	in	the	9		
					Males.	Females.	Total.
Asylum were :					215	191	406
Admissions in 1867		nendi a			92	87	179

307 278 585

000

		0		Males.	Females,	Total.
Brought over,				307	278	585
	Males.	Females.	Total.			
Recovered	36	37	73			
Relieved	3	1 .	4			
			2.12			
Not Improved	4	2	6		* *	
N7 . T						
Not Insane	1	0	1			
Died	25	24	49	69	64	133
Died	20	24	40	05	04	100
				238	214	452
HOR SONAS BOR						
				Males.	Females.	Total,
Average Daily Numbers	s reside	nt		237	209	446
· · · · · · · · · · · · · · · · · · ·	BRA A	ROTAR		112010		
Average Daily Numbers	s for ye	ar 1866		211	188	399

The Recoveries in proportion to admission are 41 per cent. In 1866 they were 46.2 per cent.; and the Deaths are 10.9 per cent., against 9 per cent. last year. The crowded state of the wards, alluded to in last year's Report, has been very much relieved by the new Temporary Dormitories since completed, and by the very cheerful Convalescent Room since built adjoining the Laundry. The Corridor now in progress, to connect the main building with the proposed new wing, and which is intended to be used as a Day Room for Females, will still further relieve the pressure which still exists in some of the Male Wards, by adding to the male side rooms now occupied by females.

15

The plans for the new wing, to accommodate upwards of 200 additional Patients, are now ready, and the work will be proceeded with in the Spring.

The conduct of the Officers and Attendants last year has given entire satisfaction to the Visitors.

(Signed)

R. BURDON. THOMAS WOOD. J. F. ELLIOTT. GEORGE HALL. W. E. SURTEES.

AVERAGE COST PER WEEK OF EACH PATIENT DURING THE YEAR ENDING 31st DECEMBER, 1867.

	-								
Provisions							s. 2	"	р. 5·42
Clothing							1	,,	1.07
Salaries and Wages							1	,,	8.20
Necessaries							- 1	"	1.87
Surgery and Dispensary							0	"	·89
Wine, Spirits, and Porter							0	,,	5.11
Furniture and Bedding							0	,,	7.04
Garden and Farm							2	,,	11.84
Miscellaneous							0	,,	2.52
							-		
					•		10	,,	7.96
Less by Sales during t	he 1	Year	•				0	,,	6.92
							-		
						-	10	,,	1.04

INCOME FOR THE YEAR ENDING 3st DECEMBER, 1867.

Quarter ending 25th March, 1867 £2,595	2	8
Quarter ending 25th June, 1867 2,769	17	8
Quarter ending 29th September, 1867 2,886	10	9
Quarter ending 25th December, 1867 2,669	1	9
Cash from Sales, &c., during the year 669	5	3
		-
£11,589	18	1
Total Cost of Maintenance for the Year £12,442	18	10

REPORT OF MEDICAL SUPERINTENDENT.

GENTLEMEN,—I have the honour of laying before you the Ninth Annual Report of this Asylum. The number of Inmates continues to increase rapidly. During the year, the average number resident has been 446, against 399 in 1866; and the number remaining at the end of the year was 452, against 406 at the commencement.

There were 179 Admissions—92 men and 87 women; while 75 were discharged Recovered, 5 Relieved, and 4 Not Improved; 49 died.

Notwithstanding the large increase of Patients, and consequent overcrowding of the day wards, the general health of the Asylum has been good. There has been no epidemic, and we have to be thankful that no serious accident has occurred.

With the exception of the year 1859, when, in addition to the ordinary admissions, upwards of 120 were received as transfers from other Asylums, the number of admissions last year exceeded that of any previous year. 92 men and 87 women were received, 23 being re-admissions.

Fifty-seven were in delicate health, and 74 were more or less feeble; 30 were admitted labouring under general paralysis, and 5 were epileptics. Considering, therefore, the condition in which the 179 Patients were received, it is not wonderful that so few during the past year have recovered.

The Recoveries numbered 75, 38 men and 37 women, or 41.9 per cent. calculated on the admissions; but this number includes seven very doubtful cases, persons labouring under general paralysis —a hitherto incurable disease—who, when absent on leave, were certified recovered by the Union Officers, and several of whom are included among the re-admissions. The two men who were not

insane on admission are also placed among the recoveries. Were these cases deducted, the percentage of recoveries would be only 37. No doubt, the reception of only urgent cases during the latter half of the year, when there was so little room, influenced unfavourably the recoveries. Owing to the same cause, the mortality was considerably above the average. Those received were such as, from ill health or the advanced state of their disease, could not be conveniently kept either in the Workhouse or at home, or be removed temporarily to Asylums at a greater distance than our own. The number of deaths was 49, 25 men and 24 women, or 10.9 per cent., calculated on the mean numbers resident. The mortality among the women was proportionately higher than in any previous year, 11.4 having died during this last year; while in 1862, the next highest year, 9.8 died. The average percentage of deaths among the women during ten years has been only 7.3, whereas of the men 12.3 have died.

A new Ward has been built between the main building and the laundry block. This has proved of very great service. Not only has it afforded additional accommodation to twenty-two patients, but it provided a comfortable, though rather small, temporary Infirmary for the women, and has enabled the night supervision to be extended to the patients who inhabit the dormitories in connection with the laundry. A corridor, intended to connect the proposed Infirmary block with the main building, is also in course of erection, and will, it is hoped, be shortly opened, affording day space to about sixty-five patients.

The plans for the Female Infirmary block have also been approved by the Commissioners in Lunacy; and will, no doubt, at an early date, be sanctioned by the Secretary of State.

I have to thank Mrs Bramwell, of Picktree Hall, for a large supply of old Illustrated Papers; Mr Grey, of Norton, for the *Illus*trated London News; Miss Manning, of Colchester, for a continued supply of monthly Illustrated Periodicals; and the Editors of the Durham Advertiser, Hartlepool Mercury, and South Durham Herald, for gratis copies of their newspapers. As this Report may fall into the hands of those who have it in their power to supply our wants, I take this opportunity of stating that old books, pictures, periodicals, illustrated papers, or newspapers, are much appreciated by the patients, and that donations of such will be most thankfully received by me.

The conduct of the Attendants and Officers has, with the exception of the few instances brought under your notice at the time, been worthy of much commendation.

I have the honour to be,

GENTLEMEN,

Your faithful and obedient Servant,

ROBERT SMITH.

January, 1868.

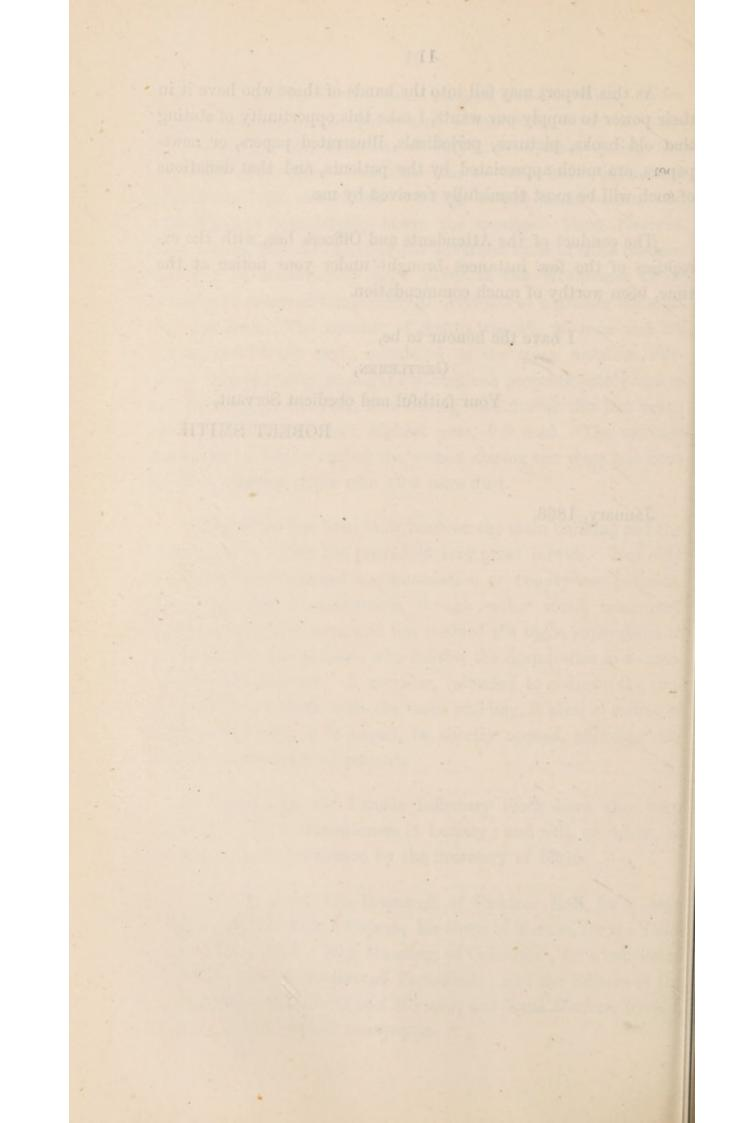


TABLE I.

Shewing the Annual Admissions, Discharges, and Deaths, with the Average Percentage of Recoveries and Deaths, since the Opening of the Asylum in 1858.

			-	oõ	6	0	0	10	.9	00	0	6	. 0
loe	n the bers t.	T.	1.1	8.8	12.9	8.0	11.0	9.5	9.6	12.3	9.0	10.9	9.9
Percentage of Deaths,	ulculated on th mean numbers Resident.	·F.	7.0	4.3	7.0	3.2	9.8	6.1	7.7	8.2	8.5	11.4	7.3
Perc	calculated on the mean numbers Resident.	M.	7.3	12.5	18.4	12.3	12.6	12.1	12.1	16.2	• 9.4	10.5	12.3
	العدة	т.	97.5	203.2	292.5	324.1	877.9	387.2	410.0	403.5	399.0	446.0	334.0 12.3
mhor	siden				_						-		
A varaca Numbar of	Patients Resident	F.	42.8	91.7	140.9	153.5	177.2	181.7	194.9	194.0	188.0	209.0	157.
Avore	Patie	W.	54.7	111.5	151.4	170.6	200.7	205.5	215.0	209.5	211.0	237.0	176.6 157.3
	9	F.	9.2	26.0]	43.2]	00	52.6	55.2	6	40.3	46.2 2	41.9	37.8
age	on the	F				4 37.			1 36.				-
Percentage of Recoveries	calculated on the Admissions.	F.	11.2	28.9	50.7	46.4	60.8	61.4	39.1	44.8	58.0	42.5	43.1
Pe	calcu	M.	7.8	22.5	36.4	30.4	46.4	50.0	34.7	36.6	33.9	41.3	33.1
bug		E	145	265	291	342	377	387	416	383	406	452	
Remaining	the Year.	A.	58	124	139	164	174	641	199	186	191	214	
Ren	the	W.	18	141	152]	178]	203]	208]	217]	197]	215]	238	
		H	4	181	38 1	26 1	42 2	37 2	412	501	36 2	49 2	44
.58	Dead.	F.	00	4	10	2	17	12	15	16	1.6	24	2 122 344
	q	м.	4	14	28	21	25	25	26	34	20	25	222
011	d.	H.	\$	4	2.2	4	13	4	19	219	4	4	112 2
ES.	Not Improved.	F.	67	0	00	10	1	67	00	29	0	67	581
DISCHARGES.	Imp	M. 1	F	1	4	01	C4	67	11	282	1	67	545
SCH	-	E	01	9	6	11	67	4	3	3	67	10	14
DIG	Relieved.	F.	0	ŝ	10	00	1	00	61	0	01	1	20
	Re	м.	01	3	4	00	1	Г	1	\$	0	4	27
	.ba	т.	16	52	61	58	16	04	54	52	56	75	585
	Recovered.	F.	8	31	34	33	45	35	29	26	36	37	314
	Re	м.	8	21	27	25	46	35	25	26	20	38	271
685	ons.	T.	173	200	141	153	173	125	146	129	121	179	1540 271 314 585
	Admissions.	F.	17	107	67	11	74	57	74	58	62	87	728
	dbA	M.	102	93.1	74	82	66	68	72	11	59	92	812
	Year.	1	1858	1859	1860	1861	1862	1863	1864	Q 1865	1866	1867	Total.

1

TABLE II.

General	Results	from	the	Ope	ning	of	the	Asylum,	on
		13th	A	pril,	1858	8.			

Admitted from	13th	April,	1858, to	31st	М.	F.	т.
December,	1867				750	660	1410
Readmissions					62	68	130
Total u	nder t	reatme	ent		812	728	1540
Discharged-							
- 1.16 19		М.	F.	т.			
Recovered		271	314	585			
Relieved		27	20	47			
Not impro	oved	54	58	112			
Died		222	122	344			
То	tal Di	scharg	ed]		574	514	1088
Remaining Dec	ember	r 31st,	1867	·	238	214	452

TABLE III.

General Results of the Year 1867.

			М.	F.	т.
Remaining December 31st	, 1866		215	191	406
Admitted during the year		····]	80	76	156
Readmitted during the sam	ne period		12	11	23
Total under treatm	ent		307	278	585
Discharged-					
М.	F.	т.			
Recovered 38	37	75			
Relieved 4	1	5			
Not improved 2	2	4			
Died 25	24	49			
Total discharg	;ed	¥	69	64	133
Remaining December 31st	, 1867		238	214	452
			-	1 3	

Daily Average of Patients :----Males. Females. Total. 237 209 446

TABLE IV.

	A	dmissi	ions.	R	ecover	les.	I	Deaths	
	м.	F.	т.	М,	F.	т.	М.	F.	т.
January	19	9	28	1	0	1	2	5	7
February	7	9	16	2	2	4	1	2	3
March	11	6	17	3	0	3	4	3	7
April	7	14	21	0	3	3	1	1	2
May	8	2	10	2	1	3	5	3	8
June	6	8	14	5	6	11	3	1	4
July	6	6	12	6	2	8	1	3	4
August	3	6	9	3	4	7	1	1	2
September	6	10	16	5	6	11	1	2	3
October	7	7	.14	2	5	7	2	1	3
November	4	6	10	8	3	11	2	1	3
December	8	4	12	1	5	6	2	1	3
	92	87	179	38	37	75	25	24	49

Shewing the Monthly Admissions, Recoveries, and Deaths.

TABLE V.

Shewing the Ages on Admission of those Admitted, Recovered, and Dead.

and the second	1	Admit	ted.	Re	cove	ered.		Dea	d
-	М.	F.	т.	М.	F.	т.	М		
Under 10 years	0	0	0	0	0	0	. 0	0	0
From 10 to 15 years	0	0	0	0	0	0	0	0	0
" 15 " 20 "	1	7	8	1	3	4	1	1	2
" 20 " 25 "	8	9	17	6	4	10	1	0	1
" 25 " 30 "	12	16	28	4	5	9	2	3	5
" 30 " 35 "	11	15	26	_ 5	3	8	2	4	6
" 35 " 40 "	11	10	21	6	4	10	4	2	6
" 40 " 45 "	13	9	22	5	4	9	5	2	7
,, 45 ,, 50 ,,	12	7	19	2	5	7	4	5	9
" 50 " 55 "	9	6	15	6	5	11	2	1	3
" 55 " 60 "	6	5	11	0	2	2	2	1	3
" 60 " 65 "	3	1	4	3	1	4	1	0	1
" 65 " 70 "	3	1	4	0	1	1	1	2	3
70 75	1	0	1	0	0	0	0	1	1
75 80	1	0	1	0	0	0	0	0	0
80 85	Ō	1	1	0	0	0	- 0	0	0
,, 80 ,, 85 ,, Unknown	1	0	1	0	0	0	0	2	2
	92	87	179	38	37	75	25	24	49

TABLE VI.

	Ad	mitte	d.	R	ecover	ed.		Dead.	
	м.	F.	т.	М.	F.	т.	М.	F.	т.
Married	 52	58	110	23	26	49	13	11	24
Single	 31	24	55	12	9	-21	9	5	14
Widowed	 6	5	11	3	2	5	2	6	8
Unknown	 3	0	3	0	0	0	1	2	3
	92	87	179	38	37	75	25	24	49

Shewing the Social Condition of those Admitted, Recovered, and Dead.

TABLE VII.

Religious Persuasions of those Admitted.

				Males.	Females.	Total.
Church of England				43	46	89
Wesleyan Methodists				13	17	30
Roman Catholics				7	13	20
Primitive Methodists				. 9	- 5	14
United Presbyterians				• 7	3	10
Baptists		· ·	•	3	1	4
Church of Scotland				3	0	3
Independents				0	2	22
Congregationalists				1	0	1
Swedenborgian				. 1	0	1
Methodist New Conne	exion			1	0	10
Not known				3	0	3
None				1	0	. 1
				un t	5 05	
				92	87	179

TABLE VIII.

Professions or Occupations of those Admitted.

					М.	F.	T.
Actress					0	1	1
Baker, Wife of					0	11	1
Blacksmith				,	2	0	2
Bolt Maker					1	0	1
Bottle Maker					1	0	1
Bricklayer		1			1	0	1
Butcher	·				1	0	1
Cap Maker					0	1	1
Coal Miners					12	0	12
" Wives of					0	2	2
" Daughter	of				0	1	1
Cooper					1	0	1
Domestic Servants					0	10	10
Draper, Wife of					0	1	1
Dressmakers					0	3	3
Engine Driver					1	0	1
" Wife of					0	1	1
Fireman					1	0	1
Furnaceman, Wife of	·				0	1	1
Gardener			3		1	0	1
Glass Cutter			• • • •		1	0	1
Grocer					1	0	1
Groom, Wife of					0	1	1
Housekeeper					0	1	1
Housewives		\			0	12	12
Iron Sawyer				·	1	0	1
Joiners					7	0	7
Labourers					16	3	19
" Wives of					0	8	8
" Daughters	of				0	2	2
" Son of					1	0	1
Lead Miners					2	0	2
Lodging House Keepe	er.				0	1	1
	arried fo	orward			53	48	101

	Brought f	orward			51	50	10
arble Polisher	,				1	0	
arried Women					0	14	1
ason, Wife of					0	1	
ssionary					1	0	
il Maker					1	0	
Occupation					1	5	
inter				••••	1	0	
" Wives of					0	2	
eture Frame Make	er, Wife	of			0	1	
asterer					1	0	
liceman				?	1	0	
ddler					1	0	
,, Wives of					0	2	
arryman	• • • •		10		1	0	
", Wife of					0	1	
ilway Station Ma	ster				1	0	
ddler					1	0	
pper and Miner, V	Wife of				0	1	
amen					9	0	
" Wives of	·				0	2	
ipwright				·	2	0	
", Wife of				7	0	1	
ipbrokers' Clerk,	Wife of				0	1	
oemakers					6	0	
" Wives of					0	2	
ater					1	0	
ldier					1	0	
insters					0	2	
one Masons					2	0	
ilors					4	0	
me Keeper					1	0	
nknown					2	2	
aggon Wright					1	0	
ater Man					1	0	
					0.0	07	15
					92	87	17

TABLE IX.

Shewing	Unions	from	which	those	Admitted,	Recovered,	and Dead	
			have	been	received.			

	A	dmit	Re	cove	red.		Dead.				
	M.	F.	т.	М.	F.	т.	М.		т.		
Auckland	. 8	10	18	4	4	8	4	2	6		
Chester-le-Street	. 2	4	6	1	5	6	0	2	2		
County	. 0	0	0	0	0	0	1	0	1		
Darlington	. 1	5	6	1	0	1	0	2	2		
Durham	. 7	8	15	4	3	7	0	0	0		
Easington	. 8	3	11	4	1	5	1	1	2		
Gateshead	. 15	18	33	3	8	11	2	5	7		
Hartlepool	. 4	3	7	1	1	2	1	0	1		
Houghton-le-Spring	0	1	1	0	0	0	1	0	1		
Lanchester	. 4	6	10	2	2	4	2	3	5		
Sedgefield	. 2	2	4	0	0	0	0	0	0		
South Shields	. 10	5	15	3	5	8	2	3	5		
Stockton	. 6	2	8	1	1	2	3	0	3		
Sunderland	. 19	16	35	14	6	20	6	4	10		
Teesdale	. 5	2	7	0	1	1	2	1	3		
Weardale	. 1	2	3	0	0	0	0	1	1		
	92	87	179	38	37	75	25	24	49		
9. 9 0 0 0											

TABLE X.

Shewing the Mental Condition of those Admitted, Recovered, and Dead, with the more serious Complications.

	Ad	mitte	d.	Re	cover	red.		Dead	1.
	М.	F.	т.	М.	F.	т.	М.	F.	т.
Dementia	36	45	81	15	14	29	9	12	21
" with Epilepsy	2	3	5	1	0	1	1	0	1
" with General Paralysis	18	4	22	4	1	5*	9	2	11
Imbecility		0	1	0	0	0	0	0	0
Mania	18	24	42	12	15	27	2	7	9
,, with Epilepsy	0	0	0	0	0	0	1	1	2
" with General Paralysis	6	1	7	2	0	2*	2	0	2
Melancholia	9		18	2	7	9	1	2	3
" with General Paralysis	0	1	1	0	0	0	0	0	0
Not Insane	2	0	2	2	0	2	0	0	0
FT & 0 00 0 01 01	92	87	179	38	37	75	25	24	49

* Certified "Recovered" when out on leave.

TABLE XI.

Shewing the Physical Condition of Patients admitted..

Good Health	 	 	Males, 25	Females. 23	Total. 48
Delicate	 	 	20	37	57
Feeble	 đ	 	47	27	74
E de grader			92	87	179

TABLE XII.

Shewing Cause of Mental Disease in those Admitted, Recovered, and Dead.

	A	dmi	tted.	Recover	red.	Dead.
	м.	F.	т.	M. F.	т.	M. F. T.
Adverse Circumstances	0	0	0	0 0	0	1 0 1
Brain Fever	1	1	2	0 0	0	2 0 2
Change of Life	0	4	4	0 0	0	0 0 0
Domestic Affliction	0	4	4	0 1	1	0 2 2
Disappointed Affection	1	0	1	0 2	2	0 0 0
Depression	0	0	0	0 1	1	0 0 0
Epilepsy	1	2	3	. 0 0	0	0 0 0
Excessive Study	2	0	2	2 0	2	0 0 0
Fever	0	1	1	0 0	0	0 0 0
Hereditary	4	4	8	$1 \ 2$	3	044
Injury to Head	7	0	7	4 0	4	1 0 1
Inattention to Diet with Hard Work	>1	0	1	0 0	0	0 0 0
Intemperance	6	1	7	5 0	5	3 0 3
Jealousy	0	1	1	0 1	1	0 0 0
Loss of Employment	2	0	2	0 0	0	2 0 2
Lead Mining	1	0	1	0 0	0	0 0 0
Loss of Sight	0	1	.1	0 0	0	0 0 0
" Blood	0	0	0	1 0	1	0 0 0
Carried forward	26	19	45	13 7	20	9 6 15

Brought	forv	var	d	26	19	45	13	7	20		9	6	15
Monetary Difficult	ies			3	0	3	0	0	0		0	0	0
Nervous Debility				0	0	0	0	1	1		1	0	1
Over Excitement				0	1	1	0	0	0		0	0	0
Paralysis				2	0	2	0	0	0		0	0	0
Puerperal State				0	3	3	0	3	3		0	0	0
Religious Excitem	ent			3	1	4	- 1	1	2		0	0	0
Sun Stroke				3	1	4	. 1	0	1		0	0	0
Small Pox				1	0	1	0	0	0		0	0	0
Uterine Disorder				0	0	0	0	0	0		0	1	1
Unknown				54	62	116	23	25	48		15	17	32
										-	-	9 11	
				92	87	179	. 38	37	75		25	24	49

TABLE XIII.

Shewing the Duration of Mental Disease prior to Admission, in those Admitted, Recovered, and Dead.

				Ad	mitte	ed.	Ree	covei	ed.			Dead	1.
				м.	F.	-т.	М.	F.	т.	**	м.	T F.	т.
1	Month and	under	0.0	39	38	77	26	20	4 6		8	10	18
1	to 2 Months			11	12	23	2	6	8		1	-	5
2	" 3 "			9	8	17	2	3	5		1	1	2
3	1,, 4 62 ,,	7.5.	88.37	8	•6	14	1	5	6		3	1	4
	,, 6 ,,			5	4	9	2	• 0	2		1	0	1
6	" 9 "			5	5	10	. 0	0	0		1	2	3
9	Months to 1	Year		4	1	5	0	1	1		1	0	1
1	to 2 Years			• 2	3	5	0	2	2		3	1	4
3	" 3 "		Decelle	0	3	3	0	0	0		0	1	1
U	pwards		statt.	1	õ	6	1	0	1		2	0	2
C	ongenital		18	- 1	0	1	0	0	0		0	0	0
U	nknown			- 7-	2	. 9	. 4	0	4		4	4	8
							 				100	-	
				92	87	179	38	37	75	-	25	24	49
							D						

-

TABLE XIV.

Shewing the Duration of Residence in the Asylum of those Recovered and Dead.

											Re	cover	red.		Dead	
											м.	F.	т.	м.	F.	т.
1	M	ont	h ar	nd u	nde	er					1	0	1	3	6	9
1	to	2	Mon	ths							. 1	1	2	2	0	2
2	"	3	,,								2	1	3	1	0	1
3	"	4	,,								7	2	9	4	0	4
4	,,	5	,,	83							2	2	4	0	0	0
5	"	6	,,								3	1	4	1	1	2
6	,,	7	,,	105			·				2	4	6	0	0	0
7	,,	8		,							3	3	6	1	1	2
8	"	9	,,								2	2	4	0	0	0
9	,,	10									2	2	4	0	0	0
10	,,	11									2	1	3	1	1	2
11	"	12									0	2	2	0	0	0
1	,,	2	Year	rs							7	8	15	3	2	5
2		3	,,								2	4	6	1	2	3
3	,,	4	,,								1	2	3	2	1	3
4		5	,,								0	1	1	4	3	7
5		6	,,								0	0	0	0	2	2
6	,,	7	>>								0	1	1	0	3	3
7	"	8	,,			•					0	0	0	0	0	0
8		9	22					*			1	0	1	1	1	2
9		10									0	0	0	1	1	2
									1.4.2	-	90	97	75	 95	94	10
											38	37	75	25	24	49

TABLE XV.

Shewing the Causes of Death.

General Pa	ralysis			 Males. 12	females.	Total. 13
Disease of	Brain			 0	- 4	4
Apoplexy			0	 1	0	1
C	arried for	ward		 13	5	18

	Brought forward		8	13	5	18
Disease	of Heart			1	3	4
Phthisi	s			6	8	14
Bronch	itis			1	0	1
Chronie	e Bronchitis			0	1	1
Pneum	onia			1	1	2
Exhaus	tion from Diarrhœa			0	1	1
. ,,	" Carbuncle a	nd Be	d Sores	0	. 1	1
Dysent	ery (died while out on	leave)	0	1	1
Periton	nitis			1	0	1
Disease	of Kidneys			0	1	1
Asphyx	ia during an Epileptic	Fit		. 1	0	1
Erysipe	elas			0	1	1
Caries of	of Humerus and Hecti	ic Fev	er	1	0	1
Disease	of Knee Joint			0	1	1
				25	24	49

Buezestesteste

.

1-
9
186
-
5
ŝ
-
2
23
07
n
G
5
3
3
.3
2
2
t
0,
99
2.
3
3
-
3
2
le
3
ž
~
3
3
2
et
23
5
*
2
20
st
A bst
A
1
I.V
A
5
R
5.2
E
T
B
-
T
H


GRAND	TOTAL	44	27	16	39	15	93	23	27	18	II	06	25	162	46	6	41	a			686
Total.	8 . F.	41	17	12	17	29	43	1	H	00	9	49	13	16	27	9	15	ai	1	hiai neb	344
Tot	м.	27	10	4	22	10	50	16	16	10	2	: 41	12	71	19	6	26	Bry		ino anu	342
With Friends or in Lodgings.	F.	4	0	0	1	1:1	6	0	3	E	0	26	0	15	T	0	0	110		et land	61
With Friends in Lodgings.	0	2	-0 -	0	ŝ	5	17	0	1 :	0	0	6	0	9	1	0	0	ei. 190		isti	41
chouses.	P.	2	2	0	5	: 0 :	4	2	: 3	2	3	: 4	4	37	18	1	0	B I	11	dis .	90
In Workhouses.	1 ;; ;;	4	5	. 0	8	0	10	5	67	1	1	33	3	31	8	0	0	1.30		SR9	81
Asylums.	F.	1	67	0	0	0	s	0	0	0	0	0	0	0	1	0	0		1		4
In other Asylums.	м.	0	1	0	1	0	2	0	0	0	0	0	0	0	1.	0	0				ð.
Asylum.	F.	10	13	12	11	4	27	5	5	5	00	19	9	39	-	5	15				186
In County Asylum.	м.	21	4	4	10	8	21	11	13	6	4	29	6	34	6	3	26				215
		:	:	:	::	:	:	:	:	:	:	::		. :	:		:				1
		:	:	:	:	:	::			::		:		:						1	, 1867,
	, œc.	•••	:	::	:			:		::	::	:	:	:			:			,	January
O NOTIVI	UNIONS, &C.	:	ot						Dring												ne, 1st
		Auckland	Chester-le-Street	Darlington	Durham	Easington	Gateshead	Hartlepool	Houghton-le-Spring	Lanchester	Sedgefield	South Shields	Stockton	Sunderland	Teesdale	Weardale	County			* · · ·	Total Insane, 1st January, 1867,

1.50
n
200
ž
8
1868.
1.8t,
0
-
-
ury 1
3
2
3
Janua
3
-
n.8.
2
8
°eo'
2
-
2
4
6
~
00
2
8
Q.
Clen
0
2
2
-
ade by
2
1
1000
m
m
m
m
m
urns m
urns m
urns m
urns m
urns m
Returns m
Returns m
urns m
Returns m
Returns m
Returns m
ract of Returns m
ract of Returns m
ract of Returns m
ract of Returns m
Returns m
ract of Returns m
ract of Returns m
ract of Returns m
ract of Returns m
ract of Returns m
ract of Returns m
ract of Returns m
ract of Returns m
ract of Returns m
X VII Abstract of Returns m
5 X VII Abstract of Returns m
5 X VII Abstract of Returns m
5 X VII Abstract of Returns m
BLE XVII.—Abstract of Returns m
BLE XVII.—Abstract of Returns m
X VII Abstract of Returns m


1

GRAND	TOTAL.	49	25	20	44	21	101	26	29	16	16	93	21	188	50	12	43	754	686	89
Total.	Р.	23	16	16	23	9	44	8	15	8	6	48	6	109	25	7	15	381	344	37
Tot	ж.	26	6	4	21	15	57	18	14	8.	4	45	12	64	25	5	28	373	342	31
With Friends or in Lodgings.	P.	4	0	0	1	1.	4	0	5	1	0	24	0	20	3	0	0	66	61	5
With Friends in Lodgings.	м.	2	0	0	1	3	16	0	1	0	0	8	0	4	1	0	0	39	41	_2
chouses.	F.	2	4	0	4	0	9	1	4	67	4	1	33	46	14	1	0	101	06	11
In Workhouses.	M.	3	4	0	6	0	13	20	1	1	53	9	1 .	39	11	1	0	96	81	15
In other Asylums.	P.	2	5	0	0	0	0	0	0	0	0	0	0	0	0	0	0	4	4	-3
In other	M.	0	0	0	0	1	0	0	0	0	0	0	0	67	0	0	0		5	-2
/ Asylum.	F.	15	10	16	15	õ	31	4	9	20	5	17	9	43	8	9	15	210	186	24
In County Asylum.	м.	21	ũ	4	11	11	28	13	12	4	5	31	11	31	13	4	28	235	215	20
		:	:	::		::			:	:		::	::.	••••	:	::	:	:		:
		:	;				:	::	::	:		::		::	::	::	:	, 1868.	, 1867,	:
NG Pro	UNIONS, &C.		::				::	::	:	:	::	::	::		::		:	st January	1st January, 1867,	. :
INT VIEW	IOTNIO .		Street	1	••• ••		:	··· I	Houghton-le-Spring	г		elds		ıd		;;		Total Insane, 1st January, 1868.	Total Insane, 1	Increase
		Auckland	Chester-le-Street	Darlington	Durham .	Easington	-Gateshead	Hartlepool	Houghton	Lanchester	Sedgefield	South Shields	Stockton	Sunderland	Teesdale .	Weardale	County .	Tota	Tota	

.



1867.		1	BAROM	IETER	L								G TH	ERMO	METER	s.			Hro	ROME	TRY.		RAIN	ı.					WINI	D .					c	ZONE	ε.		CLOU	D.
	ted	ted	ted	ding.	ading.	Range.	Month.	1 4	n Air	-	L	- 11	mange.	1 3	fax. Sun.		rrest.			-	jo o		It lell.	ly	No.	of Da	ys it	Blew	in Ce	ertai	n Dir	rectio	ons.	cal- - 10.	1	- 10	0.	1	- 1	0.
Монти.	Mean Correc Morning.	Mean Corree Evening.	Mean Correc Daily.	Highest Rea	Lowest Read	Monthly Rai	Highest in N	Lowest in Month	Monthly Range	ting a	Highest. Mean of all the	Lowest.	an Dauy an Temp	Highest.	Mean.	Lowest.	Mean.	Dry Bulb.	Wet Bulb.	Dew Point.	Elastic Foro Vapour.	Sat. = 100.	Amount.	Greatest Daily Amount.	N.	N.E.	B.	S.E.		S.W.	W.	N.W.	Calm or Variable.	culated at 1	Mean.	Highest.	Lowest.	Mean.	Highest.	Lowest.
January	29.612	29-605	29.608	80.079	28.569	1.510	51.7	90	42.7 5	25-2 3	5-4 2	8.1 10	0.6 31	8 86.0	53.1	9 2	2 25-7	32.5	32.0	31-0	174	94 2	9 3 905	-740	0	1	7	1	4	6	6	2	4	1.8	3.7	9	Û	5.1	9	1
February	29 885	29-908	29.896	30.602	28.557	2.045	52 0	22.0	30.0 1	19-0 4	5.4 3	5 9 11	1.0 40	7 89.0	69.0	22 (31.1	41.6	39.7	87.3	223	84 1	6 -925	.250	0	0	2	2	3 1	16	3	0	2	2.7	6.0	9	0	4.9	9	1
March	29.840	29 788	29.814	30*809	28-980	1.829	54.0	20-2	33-8 2	23.5 3	9-2 3	1-1 10	0 8 35	7 921	68 5	20-5	2 29 6	34.6	34.1	33-3	190	95 2	4 2.420	•450	1	8	7	1	4	4	4	1	1	2 6	5-9	10	0	5-3	9	1
April	29.974	29 952	29-963	30-225	28.869	1-356	60-0	30.7	29-2 2	23-7 5	1.3 4	0.8 1	4 2 46	1 102.0	84.0	30 5	2 39.3	45.9	48.5	40.8	255	82 2	6 2.365	•470	1	1	1	1	4 1	11	7	1	3	2.3	5.8	9	0	5.7	10	1
May	29-917	29.915	29-916	30 182	29.427	-755	74.0	32.0	42.0 2	26.5 5	4.2 4	3.1 1	4.7 48	7 116 0	89-3	32 0	41.4	48.5	45.5	42.3	270	79 2	2 2-270	.720	0	7	8	1	8	2	1	0	4	1.4	4.6	io	0	5.6	8	1
June	30-060	30.053	30.056	30 630	29.492	1.138	77.0	34-7	42-2 3	30.7 6	1.1 4	8.2 1	6-6 54	7 118 0	99%	34.0	46.1	54.5	51.1	47-9	-334	78 1	2 1.390	·600	0	5	3	1	2	7	8	2	2	1-2	3.0	9	0	5.2	8	1
July	29-834	29.842	29-838	30.320	29 267	1.058	75.0	39-5	85.5 5	26.0 6	2 7 4	9.4 1	6.4 56	0 118 0	99.1	39.0	47 3	55 9	52-6	49.5	-855	79 2	2 3 010	·480	1	3	5	3	4	5	6	3	1	1-3	3-7	10	0	6.3	8	1
August	29-903	29.920	29 961	30.157	29 514	·643	82.5	43-5	39-0 3	81.0 6	67 5.	1 3 1	9 9 59	0 116 0	103.7	41 1	2 48.6	59-0	55-6	52.6	-397	79 1	4 2.695	·640	0	0	1	1	7 1	10	5	1	6	1.3	2.8	8	0	4.8	8	1
September	29-982	29.981	29 981	30.230	29.561	-969	69.0	35-0	34.0 5	27.2 5	9-2 4	851	4.5 53	9 108 0	94-9	84.1	5 46-2	54.2	51.2	48.9	-847	82 2	0 2.015	·600	0	2	2	1	7 1	10	4	1	3	2.0	4.7	9	0	5.2	9	1
October	29-804	29.794	29-799	30.551	29.179	1.172	64.5	27.5	37.0	21.2 5	1-1 4	1.3 1	4.5 46	2 99 0	78.5	27 3	2 38 7	46.5	45.0	43.4	-282	88 2	4 1.455	-240	0	1	1	2	8	9	10	0	0	1.7	2.5	9	0	5.4	9	1
November	30-250	30 221	30-235	30.614	29 293	1.321	54.5	26.5	28 0 3	20-0 4	5.5 3.	5-9 1	2 0 40	7 844	60.8	26.0	0 84-8	40.6	39.1	87.2	-222	87 1	1 .890	-210	1	2	0	0	1	5	16	2	3	1.7	1.5	8	0	4.9	9	1
December	29 935	29-929	29-932	30.420	29.080	1.340	54.5	23.0	31.5	17-7 4	10.6 3	30	9-7 86	8 724	53.8	23.	0 31.1	36-9	36.3	35.5	-208	94 1	8 2.170	.540	1	1	0	0	1	9	11	4	4	2.1	2.6	9	0	50	9	1



							N	
10	SUPPER. FEMALES.	1 pint Tea 6 oz. Bread § oz. Butter ½ oz. Sugar	Ditto	Ditto	Ditto	Ditto	Ditto	Ditto
	SUPPER. MALES.	1 pirt Tea 8 oz. Bread § oz. Butter ½ oz. Sugar	1 pint Coffee 8 oz. Bread § oz. Butter ½ oz. Sugar	Ditto	Ditto	Ditto	Ditto	Ditto
	DINNER. Females.	Roast Beef 4 oz. Potatoes 6 oz. Bread	Boiled Beef 4 oz. Potatoes 6 oz. Bread 3 oz.	Peas Soup1 ¹ / ₂ pints Bread 6 oz. Potatoes 6 oz.	Baked Pies (beef) 8 oz. Bread	Boiled Beef 4 oz. Bread 3 oz. Potatoes12 oz.	Soup14 pints Bread 6 ov. Potatoes 6 oz.	Sea Pies 8 oz. Bread 3 oz. Potatoes 6 oz.
	DINNER. MALES.	Roast Beef (cooked, free from bone)6 oz. Potatoes or other vege- tables10 oz. Bread 4 oz. Rice Pudding 8 oz.	Boiled Beef 6 oz. Potatoes 8 oz. Bread 4 oz.	Peas Soup1 ¹ / ₂ pints. Bread	Baked Pies (beef)10 oz. Bread 4 oz. Potatoes 8 oz.	Boiled Beef 6 oz. Bread 4 oz. Potatoes16 oz.	Soup14 pints Bread 7 oz. Potatoes 8 oz.	Sca Pies 10 oz. Bread 4 oz. Potatoes 8 oz.
	BREAKFAST. FEMALES.	1 pint Coffee 7 oz. Bread § oz. Butter ½ oz. Sugar	Ditto	Ditto	Ditto	Ditto	Ditto	Ditto
	BREAKFAST. MALES.	1 pint Coffee 8 oz. Bread 4 oz. Sugar 8 oz. Buiter	14 pints Porridge § pint Milk	Ditto	Ditto	Ditto	Ditto	Ditto
· · · · · · · · · · · · · · · · · · ·	DAYS.	Sunday	Monday	Tuesday	Wednesday	ra Thursday	Friday	Saturday

DIETARY SCALE.

D

CLOTHING MADE BY FEMALE PATIENTS DURING THE YEAR 1867.

Men's Day Shirts		344	Night Caps		40
Men's Night Shirts .		200	Day Caps		600
Flannel Shirts .: .		322	Counterpanes (hemmed)		160
Flannel Drawers .	and the second second	339	Sheets do.		394
Neckerchiefs		600	Pillow Cases		300
		219	Roller Towels		190
Stockings, knitted (pai		122	Hand Towels		142
do. footed do.		429	Toilet Covers		24
CT1 1		434	Table Cloths		19
701 1 (01 1	53 (S.S.)	309	Bonnets (trimmed)		192
		238	Window Valences		12
The second secon		301	Hair Bed Ticks		214
771 1 1		200	Hain Dillon Thate		300
		9	Mattress Cases		124
Stays		147	Cil		61
		239	Comete		4
Print Gowns :		300	Window Contains		69
Aprons	• ••	000	window Curtains	••	00

ARTICLES REPAIRED BY FEMALES.

Men's Shirts	 		Petticoats	 	 419
Flannel Shirts	 		Night Gowns	 	214
Gowns	 			 	 2148
Chemises	 	 1429			

ABSTRACT OF SHOEMAKERS' WORK DONE DURING THE YEAR 1867.

NEW WORK.

Men's Boots (pairs) Men's Shoes do. Men's Slippers do. Women's Boots do. Women's Shoes do. Women's Slippers do.	 36Carpet Boots (pairs)242Carpet Slipppers do.2Leggings do.52Clogs do.66Braces do.252	 5 2 10 11 94
Men's Boots (pairs) Men's Shoes do	 REPAIRS. 71 Women's Shoes (pairs) 306	 7

ABSTRACT OF TAILORS' WORK DONE DURING THE YEAR 1867.

				NEW Y	WORK.		
Coats		 		2014 DO 184	Trousers	 	285
Jackets		 			Quilt	 	1
Vests	• •	 	• •	191			
				REP	AIRS.		2 2
Jackets		 		394	Trousers	 	1556
Vests		 ••		445			

$\begin{array}{c ccccccccccccccccccccccccccccccccccc$	19 3
1 1 <th>1 23</th>	1 23
	0
f f f f f f f f	,16
7. d d 1 1 1 1 1 2 1 2 1 2 1 2 1 1 1 1 1 1	£22,163 19
67 8 8 0 0 0 0 0 0 0 0 0 0 0 0 0	2
1 8 1 8 	
ec.,]	
on :: : : 000	
t 1 eest est	
11.s sion sion to,	
Co Co Co	
n. to 31st De Commissioners : Swan, ditto, Swan, ditto, tto Commissioners : others, ditto d from Interest on encement iture :	
COM COM CC CC CC CC CC CC CC CC CC CC CC CC CC	
<i>uts from 1st Jam. to 31st De</i> Exchequer Loan Commissioners: Repayment H. O. Hamilton, Esq., ditto Mr. James Sutton, ditto Mr. James Sutton, ditto Exchequer Loan Commissioners: Interest on Loan Sound Swan, ditto Exchequer Loan Commissioners: Interest on Loan Source Messes Hoggett and others, ditto Messes Hoggett and others, ditto Bonds since commencement Provisions Provisions Surgery and Dispensary Wine, Spirits, and Porter Furniture and Bedding Surgery and Dispensary Wine, Spirits, and Porter Furniture and Bedding Miscellaneous Functions Miscellaneous Function and Farm Miscellaneous Function for pur- chase of Fat Stock Balance in Steward's hands	
L L L L L L L L L L L L L L L L L L L	
10 10 10 10 10 10 10 10 10 10	
 <i>from 1st J</i> <i>from 1st J</i> <i>Strom 1st J</i> <i>Sxchequer Loan</i> <i>Repayment</i> <i>O. Hamilton, E</i> <i>essrs Watson and</i> <i>cone Tax deduct</i> <i>Bonds since commerate esses</i> <i>Bonds since commerate esses</i> <i>Bonds since commerate esses</i> <i>Come Tax deduct</i> <i>Bonds since commerate esses</i> <i>Bonds since commerate esses</i> <i>Surget and Wag</i> <i>Surgery and Disponse for the esses</i> <i>Bonds since deduct</i> <i>Miscellaneous</i> <i>Funeral Expense</i> <i>Imperial Fire Instance of Fat Stock</i> <i>Mancein Steward</i> <i>Mancein Steward</i> <i>Mancein Steward</i> <i>Mancein Steward</i> 	
the from 1st J Exchequer Loan Repayment H. O. Hamilton, E Messrs Watson and Mr James Sutton, G Exchequer Loan Interest on Loans Exchequer Loan Interest on Loans Exchequer Loan Messrs Hoggett and Income Tax deduct Bonds since com Bonds since com Bonds since com Repairs Furniture—Capital Building Repairs Furniture—Capital Building Salaries and Wag Necessaries Surgery and Dis Wine, Spirits, an Furniture and Ba Garden and Farn Miscellaneous Funeral Expense Imperial Fire Ins Advanced to Farr chase of Fat Stoo Balance in Steward Treasure	
H H H H H H H H H H H H H H H H H H H	
By By By	H.
ay 0 0 0 0 0 0 0 0 0 0 0 0 0 0 0 0 0 0 0	100
P 12 12 12 12 12 12 12 12 12 12 12 12 12	19
s and F a £ s 3,740 19 2,012 8 2,012 8 2,012 8 2,012 8 41 18 38 5	£22,163 19
: and 3,740 3,740 2,012 2,012 2,012 2,012 41 41 38	22,1
ipts 8 d	. 43
ceij 	
Reco. Reco. 1	
f - 55 2 2 2 2 2 2 2 2 2 2 2 2 2 2 2 2 2	л.
Teneral Statement of	dite
by Juby Len	Au
Tr. Tr.	E,
ral State surer's hand arad's ". " " " " " " " " " " " " " " " " " "	IN
RNN	UA NA
eneral , Treasurer' Steward's Steward's CEE INCOME Duarter Duarter e : e : e : e : e : e : e : e : e : e : f Messrs I s dated 1s man dated 1s man dated 1s n ad ted 1s n ad ted 1s n ad ted 1s n ad ted 1s man dated 1s n ad ted 1s n ad ted 1s man dated 1s man dated 1s n ad ted 1s	SQ
W. W.	C.
Image: Contract of the second of the second state	THOS. C. SQUANCE, Auditor.
Ar A	CHC
Iance """"""""""""""""""""""""""""""""""""	L 1
 Mr. General States March Quarter's hands March Quarter March State March March J. W. BARNES, T 	2
24th	

MAINTENANCE ACCOUNT.-Income and Expenditure from the 1st Jan. to the 31st Dec., 1867.

EXPENDITURE.		£ s d	13]	1.264 0 10	18	1,340 18 2		-	680 18 11	1-	242 15 11	40 11 1	13-19 . 3								2 0 12	10 18 20		10 0 18 IS		A 0 00	12 10 10			12,442 18 10
			Provisions	Clothing	Salaries and Wages		Surgery and Dispensary	ter	Furniture and Bedding	:		Funeral Expenses	nce Compar					and the second s	and throw throws of a second				V anninetoners		T TIT DIVIDE T	J. W. BAKNES, TREASURER.				THUS. C. SQUANCE, AUDITOR.
TOTAL INCOME.			petal in the pe	Picciel Picchane	and and they	And num in party	arrow who w	and Manuel in	Carl Warne	and a second	Sector Poor Party	and and		solver retba	··· ·· ···	The second second		tion and the source of the	unitali Sall go	N. Trolling un	Hullinger	Stort We Tour	and sound	total Muttor	0	07/ 0 10	A1 19 5	10	9 10,920 12 10	11,589 18 1
	December 25.	£ s d	5 0	115 11 5	59 0 10	59 0 10	281 8 8	106 5 6	347 5 1	107 4 7	81 10 10	443 6 6	107 3 0	94 10 9	223 18 3	114 13 10	106 12 3	1	2 16 7		4 2 3		2	260 18 8					2,669 1 9	
INCOME FROM WEEKLY RATES FOR QUARTERS ENDING	September 29.	8	161 10 7	61	6]	1	12	123 11 9	16	0	97 15 11	499 5 7	8	12 1	249 1 4	11 1	114 3 6	1	8 4 7	8 4 7	8 4 7	1 12 9	16	266 9 5				AL ALES	2,886 10 9	AND ADDRESS AND
M WEEKLY RAT	June 25.	£ s d	148 8 10	12	13	63 12 9		113 7 4		106 14 5	94 0 9	489 2 0	104 15 9	89 17 2		113 15 7		1 9 10	7 17 9	7 17 9	. 7 17 9	2 2 1		248 11 8					2,769 17 8	
INCOME FRO	March 25.	£ s d		106 18 7		52 1 1	289 7 4	109 19 0	325 3 1	92 19 8	91 2 3		107 15 3	18	12		104 4 3	2 10 3	7 14 3	7 14 3	7 14 3	1	1	245 8 5			1 1 1 1 1 1 1 1 1 1 1 1 1 1 1 1 1 1 1	- A - A - A - A - A - A - A - A - A - A	2,595 2 8	
From Unions, Parishes, County Treasurer, &c., &c.			Durham Union	Darlington ,,	Sedgefield	Weardale ",	South Shields ,,	Houghton-le-Spring ,,	Gateshead ,,	Stockton ,,	Lanchester ,,	Sunderland ,,	Chester-le-Street ,,	Easington ,,	Auckland "	Teesdale	Hartlepool ,,	Saddleworth ,,	Erpingham ,,	Dartford	Newmarket ",	West Ward ",	East Ward ",	County Treasurer	Deduction and Farm	C.1. F A.1.1	Sale of Articles manufac-	suitenny rautenne		

HI IN IN IN I

I

PAYMENTS MADE IN THE YEAR 1867.

Pvovisions.			£	s.	d.	£	s. d	
Advertising Te	enders		 4	. 2	4			
Arrowroot,	28	lbs.	 1	5	2			
Barley (Pearl)		lbs.	 6	16	6			
Brewers' Yeas	t, 244	galls.	 18	6	0			
Butter,	$4,446\frac{3}{4}$	lbs.	 226	8	11			
Biscuits .			 0	1	0			
Bacon.	94	lbs.	 0	5	5			
Cheese,	$2,190\frac{4}{3}$	lbs.	 56	16	$10\frac{1}{2}$			
Carriage of Go			 12	15	11			
Coffee,	4,434	lbs.	 248	9	10	1		
Currants,	952	lbs.	 12	6	3			
Cornflour,	87	lbs.	 2	13	1			
Caraway Seeds			 0	1	9			
Cocoa,	56	lbs.	 2	15	0			
Coffee Mill .			 3	18	0			
Eggs			 1	19	0			. 1
Flour,	5581 St	acks.	 1278	3	0			
771 1			 75	19	5			
Fruit .			 2	0	6			
Geese .			 4	0	0			
German Yeast,		lbs.	 25	18	8			
Gelatine			 0	12	4			
Haricot Beans			 6	0	0			
Loaf Sugar,		lbs.	 10	13	$4\frac{1}{2}$			
Lemon Peal,		lbs.	 0	17	10			
Lemons			 0	1	10			
Meal (Red Who			 201	3	0			
	86		 4	16	0			
Oatmeal,	62 Sa	icks.	 143	19	4			
Peas (Split),	3,640	lbs.	 24	0	3			
Pepper,	155	lbs.	 3	9	6			
Potatoes			 42	2	6			
Rice,	2,968	lbs.	 22	8	4			
Raisins,	98	lbs.	 1	14	111			
Riceflour			 0	1	0			
Repairing Coffe			 0	10	5			
Sugar (Raw),	12,338	lbs.	 206	14	111			
	Carried	forward	2654	8	- 3			

				0			-		
				£	s.	d.	£	s.	d.
	Brough	t forwa	rd	2654	8	3			
Sago,	56 lb	s.		0	13	1			
Salt, 6,7	76 lb	5.		6	16	0			
Saltpetre				0	1	9			
Spices				0	14	3			
Tea, 1,7	68 lb	5.		176	14	3			5
Turkeys				1	12	0	3		
Tin for Baker				0	7	0			
Vinegar,	$37\frac{1}{2}$ ga			1	15	5			
Wrapping Paper				0	10	0			
mapping ruper							2843	12	0
Clothing.							-010		~
Advertising Tenders				4	6	10			
				1 0	8	3			
Back Straps				1	16	9			
Buttons				12	10	0			
Bonnets									
Barathea				38	18	9			0 1
Carriage of Goods				2	2	10			3.5
Cloth				7	14	7			33
Calico				115	13	$9\frac{1}{2}$			0
Check Muslin				11	2	0			0
Cotton Reels				13	6	8			0
Casban				2	11	6			
Coat Canvas				8	16	5			
Dimity				0	12	0			
Drugget Skirting				17	14	9			
Flannel				60	2	4			
Gingham				3	15	0			•
Hat				0	10	6			
Holland				1	15	8			
Hessian					14				
Hose					16	4			
Jaconet Muslin				1	1	õ			
Jean					18	4			
Linen Check				25		11			
				154		1			
Leather Machine Silk					100300				5
				1	17-0	5			K.
Mackintosh Sheeting				2	0	0			0.
Moleskin				113	15	10			
Night Caps		•••		0	18	0			3
Needles			•••	5	8	0			9
Nuns Lace				4	17			No.	1
Pins			•••	1	0	5			1
Plaiding				42	11	0			28
Prints				67	6	10			
Shuttle, (Machine)				0	6	2			20
	Carried	forwar	d	830	2	41	2843	12	0
						-			

*

.

	1 3			£	s.	d.	£	s.	d.	
	Brought	forw	vard	830	2	$4\frac{1}{2}$	2843	12	0	
Shawls				37	2	6				
Sundries				4	8	5				
Shirting				35	3	1				
Stays	'			33	0	6			100.1	
Stripped Skirting				48	12	9				
Surge				6	1	11				
Selicia				2	2	2				
Tapes			· · · · ·	19	6	3				
Thimbles				0	10	81				
Tweed				59	19	8				
Tartan				6	18	0				
Thread				14	3	5				
Worsted				21	14	1				
Wages				30	15	4				
Winsey				113	19	8				
					Shere .		1264	0	10	
Salaries and Way	jes.									
Salaries and Wages	of Office	ers ar	nd Servar	nts			1967	18	4	
Necessaries.										
Advertising Tenders	5 201			0	3	6				
Brushes, Whiteners		24	No.	4	14	0				
Brushes, Shoe		36	,,	2	14	0				-
Brushes, Scrubbing		108	,,	9	2	0		1011	2	
Brushes, Black Lead	1	36	,,	3	5	0				
Brooms, Coir		6	,,	0	15	0				
Bird Seed,		53	lbs.	0	15	6				
Black Lead,		156	lbs.	2	3	0				
Bath Bricks.		156	lbs.	0	15	2				
Blacking,		13	Gross	2	1	6				
Baskets, Clothes				1	9	0				
Beeswax				- 1	1	9				
Cutty Pipes				3	3	4				
Colza Oil				- 2		8				
Candles, Dips		54	lbs.	1	5					
Candles, Composite		36	lbs.	1	6	3				
Carriage of Goods				2	0	7				
Coals, Leading				187	13	ò				
Coals, Best	Tons		15	435	8	8				
Coals, Cannel		109		101		9				
Coals, Nuts		581		206		8				
Copperas				0	6	4				
Combs, Ivory				3	6	0				
Combs, Dressing				2	14	0				
Combs, Back				0	13	0				
Comos, Dack					10	0	-	-		
1 11 2027 9 1	Carried	forw	ard	977	1	8	6075	11	2	

				~					
	-	2		£	s.	d.	£	8.	d.
	Brou	ight forwa	ard	977	1	8	6075	11	2
Disinfecting Powder	r			6	12	0			
Fire Lighters				9	16	6			
Iron Spoons				1	10	0			
Lime				7	10	4			
Lamp Wick				0	3	0			
Linseed Oil				2	15	8			
T . (T)'				0	12	0			
Matches,				6	12	3			
Pipe Clay				6	9	6			
Paraffin Oil				3	4	0			
				0	6	0			
		11.		8	2				
Starch,		lbs.				9			
Soft Soap				0	8	0			
Scouring Cloth				12	18	9			
Sundries				1	0	2			
Smalts,		lbs.		1	10	6			
Snuff,	3	lbs.		0	16	2			
Soap, 13,	373	lbs.		175	12	8			
Soda, 4,	995	lbs.		14	0	2			
O1 1 m1				0	6	0			
Tobacco				102	3	3			
Wrapping Paper				1	6	10			
							1340	18	2
These sheeped and						-	1340	18	2
Surgery and Dis	penso	urý.		1	13	2	1340	18	2
Surgery and Dis Carriage of Goods	penso 	urý. 		15	13	2	1340	18	2
Surgery and Dis Carriage of Goods Consultation Fees	penso 	ury. 		5	5	0	1340	18	2
Surgery and Dis Carriage of Goods Consultation Fees Feeding Bottles	penso 	ury. 		5 0		0 0	1340	18	2
Surgery and Dis Carriage of Goods Consultation Fees Feeding Bottles Linseed Meal	penso 	ury. 		5 0 2	$5 \\ 6 \\ 1$	0 0 6	1340	18	2
Surgery and Dis Carriage of Goods Consultation Fees Feeding Bottles Linseed Meal Leeches	penso	ury. 		5 0 2 0	$5 \\ 6 \\ 1 \\ 2$	0 0 6 0	1340	18	2
Surgery and Dis Carriage of Goods Consultation Fees Feeding Bottles Linseed Meal Leeches Medicines	penso	ury. 		5 0 2 0 58	$5 \\ 6 \\ 1 \\ 2 \\ 18$	$ \begin{array}{c} 0 \\ 0 \\ 6 \\ 0 \\ 2 \end{array} $	1340	18	2
Surgery and Dis Carriage of Goods Consultation Fees Feeding Bottles Linseed Meal Leeches Medicines Medicine Glasses	spenso 	ury. 		$5 \\ 0 \\ 2 \\ 0 \\ 58 \\ 0$	$5\\6\\1\\2\\18\\5$	$ \begin{array}{c} 0 \\ 0 \\ 6 \\ 2 \\ 6 \end{array} $	1340	18	2
Surgery and Dis Carriage of Goods Consultation Fees Feeding Bottles Linseed Meal Leeches Medicines Medicine Glasses Surgical Instrument	spenso 	ury. 		$5 \\ 0 \\ 2 \\ 0 \\ 58 \\ 0 \\ 15$	$5 \\ 6 \\ 1 \\ 2 \\ 18 \\ 5 \\ 15$	$ \begin{array}{c} 0 \\ 0 \\ 6 \\ 0 \\ 2 \\ 6 \\ 0 \\ 0 \end{array} $	1340	18	2
Surgery and Dis Carriage of Goods Consultation Fees Feeding Bottles Linseed Meal Leeches Medicines Medicine Glasses	spenso 	ury. 		$5 \\ 0 \\ 2 \\ 0 \\ 58 \\ 0$	$5\\6\\1\\2\\18\\5$	$ \begin{array}{c} 0 \\ 0 \\ 6 \\ 2 \\ 6 \end{array} $	inni inni inni inni inni inni inni inn		2
Surgery and Dis Carriage of Goods Consultation Fees Feeding Bottles Linseed Meal Leeches Medicines Medicine Glasses Surgical Instrument	spenso 	ury. 		$5 \\ 0 \\ 2 \\ 0 \\ 58 \\ 0 \\ 15$	$5 \\ 6 \\ 1 \\ 2 \\ 18 \\ 5 \\ 15$	$ \begin{array}{c} 0 \\ 0 \\ 6 \\ 0 \\ 2 \\ 6 \\ 0 \\ 0 \end{array} $	1340	18 2	2
Surgery and Dis Carriage of Goods Consultation Fees Feeding Bottles Linseed Meal Leeches Medicines Medicine Glasses Surgical Instrument	epenso 	ury. 		$5 \\ 0 \\ 2 \\ 0 \\ 58 \\ 0 \\ 15$	$5 \\ 6 \\ 1 \\ 2 \\ 18 \\ 5 \\ 15$	$ \begin{array}{c} 0 \\ 0 \\ 6 \\ 0 \\ 2 \\ 6 \\ 0 \\ 0 \end{array} $	inni inni inni inni inni inni inni inn		
Surgery and Dis Carriage of Goods Consultation Fees Feeding Bottles Linseed Meal Leeches Medicines Medicine Glasses Surgical Instrument Sundries	epenso 	ury. 		$5 \\ 0 \\ 2 \\ 0 \\ 58 \\ 0 \\ 15$	$5 \\ 6 \\ 1 \\ 2 \\ 18 \\ 5 \\ 15$	$ \begin{array}{c} 0 \\ 0 \\ 6 \\ 0 \\ 2 \\ 6 \\ 0 \\ 0 \end{array} $	inni inni inni inni inni inni inni inn		
Surgery and Dis Carriage of Goods Consultation Fees Feeding Bottles Linseed Meal Leeches Medicines Medicine Glasses Surgical Instrument Sundries Wine, Spirits, an	epenso s 	ury. mter.		$5 \\ 0 \\ 2 \\ 0 \\ 58 \\ 0 \\ 15 \\ 1$	$5 \\ 6 \\ 1 \\ 2 \\ 18 \\ 5 \\ 15 \\ 15 \\ 15$	0 0 6 0 2 6 0 9	inni inni inni inni inni inni inni inn		
Surgery and Dis Carriage of Goods Consultation Fees Feeding Bottles Linseed Meal Leeches Medicines Medicine Glasses Surgical Instrument Sundries Wine, Spirits, an Advertising Tenders Ale	spenso s s 	ury. nter.		$5 \\ 0 \\ 2 \\ 0 \\ 58 \\ 0 \\ 15 \\ 1 \\ 0$	$5 \\ 6 \\ 1 \\ 2 \\ 18 \\ 5 \\ 15 \\ 15 \\ 15 \\ 9$	$ \begin{array}{c} 0 \\ 0 \\ 6 \\ 0 \\ 2 \\ 6 \\ 0 \\ 9 \\ \hline 0 \\ 0 \end{array} $	inni inni inni inni inni inni inni inn		
Surgery and Dis Carriage of Goods Consultation Fees Feeding Bottles Linseed Meal Leeches Medicines Medicine Glasses Surgical Instrument Sundries Wine, Spirits, an Advertising Tenders Ale Bordeaux	epenso s s s 	ery. mter.		$5 \\ 0 \\ 2 \\ 0 \\ 58 \\ 0 \\ 15 \\ 1 \\ 0 \\ 238 \\ 0$	$5 \\ 6 \\ 1 \\ 2 \\ 18 \\ 5 \\ 15 \\ 15 \\ 15 \\ 9 \\ 6$	0 0 6 0 2 6 0 9 0 7	inni inni inni inni inni inni inni inn		
Surgery and Dis Carriage of Goods Consultation Fees Feeding Bottles Linseed Meal Leeches Medicines Medicine Glasses Surgical Instrument Sundries Wine, Spirits, an Advertising Tenders Ale Bordeaux Brandy	spenso s s 	vry. wrter.	···· ···· ···· ····	$5 \\ 0 \\ 2 \\ 0 \\ 58 \\ 0 \\ 15 \\ 1 \\ 0 \\ 238 \\ 7 \\ 7 \\ 7 \\ 7 \\ 7 \\ 7 \\ 7 \\ 7 \\ 7 \\ $	$5 \\ 6 \\ 1 \\ 2 \\ 18 \\ 5 \\ 15 \\ 15 \\ 9 \\ 6 \\ 0$	$\begin{array}{c} 0 \\ 0 \\ 6 \\ 0 \\ 2 \\ 6 \\ 0 \\ 9 \\ \hline \\ 0 \\ 7 \\ 1 \\ \end{array}$	inni inni inni inni inni inni inni inn		
Surgery and Dis Carriage of Goods Consultation Fees Feeding Bottles Linseed Meal Leeches Medicines Medicine Glasses Surgical Instrument Sundries Wine, Spirits, an Advertising Tenders Ale Bordeaux Brandy Carriage of Goods	epenso s s s 	ery. 		$5 \\ 0 \\ 2 \\ 0 \\ 58 \\ 0 \\ 15 \\ 1 \\ 0 \\ 238 \\ 7 \\ 0 \\ 11 \\ 0 \\ 11 \\ 0 \\ 0 \\ 0 \\ 11 \\ 0 \\ 0$	$5 \\ 6 \\ 1 \\ 2 \\ 18 \\ 5 \\ 15 \\ 15 \\ 15 \\ 9 \\ 6 \\ 0 \\ 6 \\ 9 \\ 9$	$\begin{array}{c} 0 \\ 0 \\ 6 \\ 0 \\ 2 \\ 6 \\ 0 \\ 9 \\ \hline \\ 0 \\ 7 \\ 1 \\ 0 \\ 0 \\ \end{array}$	inni inni inni inni inni inni inni inn		
Surgery and Dis Carriage of Goods Consultation Fees Feeding Bottles Linseed Meal Leeches Medicines Medicine Glasses Surgical Instrument Sundries Wine, Spirits, an Advertising Tenders Ale Bordeaux Brandy Carriage of Goods Corks	spenso 	vry. wrter. 		$5\\0\\2\\0\\58\\0\\15\\1\\0\\238\\7\\0\\11\\0$	$5 \\ 6 \\ 1 \\ 2 \\ 18 \\ 5 \\ 15 \\ 15 \\ 15 \\ 9 \\ 6 \\ 0 \\ 6 \\ 9 \\ 12 \\ 12 \\ 12 \\ 12 \\ 10 \\ 10 \\ 10 \\ 10$	$\begin{array}{c} 0 \\ 0 \\ 0 \\ 2 \\ 6 \\ 0 \\ 9 \\ \hline \\ 0 \\ 7 \\ 1 \\ 0 \\ 0 \\ 6 \\ \end{array}$	inni inni inni inni inni inni inni inn		
Surgery and Dis Carriage of Goods Consultation Fees Feeding Bottles Linseed Meal Leeches Medicines Medicine Glasses Surgical Instrument Sundries Wine, Spirits, an Advertising Tenders Ale Bordeaux Brandy Carriage of Goods Corks Funnel	epenso s s s 	ery. 		$5 \\ 0 \\ 2 \\ 0 \\ 58 \\ 0 \\ 15 \\ 1 \\ 0 \\ 238 \\ 7 \\ 0 \\ 11 \\ 0 \\ 0 \\ 0 \\ 0 \\ 0 \\ 0 \\ 0 \\ $	$5 \\ 6 \\ 1 \\ 2 \\ 18 \\ 5 \\ 15 \\ 15 \\ 15 \\ 9 \\ 6 \\ 0 \\ 6 \\ 9 \\ 12 \\ 1$	$\begin{array}{c} 0 \\ 0 \\ 6 \\ 0 \\ 2 \\ 6 \\ 0 \\ 9 \\ \hline \\ 0 \\ 7 \\ 1 \\ 0 \\ 0 \\ 6 \\ 6 \\ \end{array}$	inni inni inni inni inni inni inni inn		
Surgery and Dis Carriage of Goods Consultation Fees Feeding Bottles Linseed Meal Leeches Medicines Medicine Glasses Surgical Instrument Sundries Wine, Spirits, an Advertising Tenders Ale Bordeaux Brandy Carriage of Goods Corks Funnel Gin	spenso 	vry. 		$5 \\ 0 \\ 2 \\ 0 \\ 58 \\ 0 \\ 15 \\ 1 \\ 0 \\ 238 \\ 7 \\ 0 \\ 11 \\ 0 \\ 0 \\ 17 \\ 1 \\ 0 \\ 17 \\ 1 \\ 0 \\ 17 \\ 1 \\ 0 \\ 17 \\ 0 \\ 17 \\ 1 \\ 0 \\ 0 \\ 17 \\ 0 \\ 1 \\ 0 \\ 0 \\ 17 \\ 0 \\ 0 \\ 17 \\ 0 \\ 0 \\ 17 \\ 0 \\ 0 \\ 17 \\ 0 \\ 0 \\ 0 \\ 17 \\ 0 \\ 0 \\ 0 \\ 0 \\ 0 \\ 0 \\ 0 \\ 0 \\ 0 \\ $	$5 \\ 6 \\ 1 \\ 2 \\ 18 \\ 5 \\ 15 \\ 15 \\ 15 \\ 9 \\ 6 \\ 0 \\ 6 \\ 9 \\ 12 \\ 1 \\ 10 \\ 10 \\ 10 \\ 10 \\ 10 \\ 10 $	$\begin{array}{c} 0\\ 0\\ 0\\ 2\\ 6\\ 0\\ 9\\ \end{array}$ 0 7 1 0 0 6 6 0	inni inni inni inni inni inni inni inn		
Surgery and Dis Carriage of Goods Consultation Fees Feeding Bottles Linseed Meal Leeches Medicines Medicine Glasses Surgical Instrument Sundries Wine, Spirits, and Advertising Tenders Ale Bordeaux Brandy Carriage of Goods Corks Funnel Gin Lemonade	epenso s s 	vry. orter. 		$5 \\ 0 \\ 2 \\ 0 \\ 58 \\ 0 \\ 15 \\ 1 \\ 0 \\ 238 \\ 7 \\ 0 \\ 11 \\ 0 \\ 0 \\ 17 \\ 0 \\ 0 \\ 17 \\ 0 \\ 0 \\ 17 \\ 0 \\ 0 \\ 17 \\ 0 \\ 0 \\ 0 \\ 0 \\ 17 \\ 0 \\ 0 \\ 0 \\ 0 \\ 0 \\ 0 \\ 0 \\ 0 \\ 0 \\ $	$5 \\ 6 \\ 1 \\ 2 \\ 18 \\ 5 \\ 15 \\ 15 \\ 15 \\ 9 \\ 6 \\ 0 \\ 6 \\ 9 \\ 12 \\ 1 \\ 10 \\ 6 \\ 10 \\ 6 \\ 10 \\ 10 \\ 10 \\ $	$\begin{array}{c} 0 \\ 0 \\ 0 \\ 2 \\ 6 \\ 0 \\ 9 \\ \hline \\ 0 \\ 7 \\ 1 \\ 0 \\ 0 \\ 6 \\ 6 \\ 0 \\ 6 \\ \end{array}$	inni inni inni inni inni inni inni inn		
Surgery and Dis Carriage of Goods Consultation Fees Feeding Bottles Linseed Meal Leeches Medicines Medicine Glasses Surgical Instrument Sundries Wine, Spirits, an Advertising Tenders Ale Bordeaux Brandy Carriage of Goods Corks Funnel Gin	spenso 	vry. 		$5 \\ 0 \\ 2 \\ 0 \\ 58 \\ 0 \\ 15 \\ 1 \\ 0 \\ 238 \\ 7 \\ 0 \\ 11 \\ 0 \\ 0 \\ 17 \\ 1 \\ 0 \\ 17 \\ 1 \\ 0 \\ 17 \\ 1 \\ 0 \\ 17 \\ 0 \\ 17 \\ 1 \\ 0 \\ 0 \\ 17 \\ 0 \\ 1 \\ 0 \\ 0 \\ 17 \\ 0 \\ 0 \\ 17 \\ 0 \\ 0 \\ 17 \\ 0 \\ 0 \\ 17 \\ 0 \\ 0 \\ 0 \\ 17 \\ 0 \\ 0 \\ 0 \\ 0 \\ 0 \\ 0 \\ 0 \\ 0 \\ 0 \\ $	$5 \\ 6 \\ 1 \\ 2 \\ 18 \\ 5 \\ 15 \\ 15 \\ 15 \\ 9 \\ 6 \\ 0 \\ 6 \\ 9 \\ 12 \\ 1 \\ 10 \\ 10 \\ 10 \\ 10 \\ 10 \\ 10 $	$\begin{array}{c} 0\\ 0\\ 0\\ 2\\ 6\\ 0\\ 9\\ \end{array}$ 0 7 1 0 0 6 6 0	inni inni inni inni inni inni inni inn		
Surgery and Dis Carriage of Goods Consultation Fees Feeding Bottles Linseed Meal Leeches Medicines Medicine Glasses Surgical Instrument Sundries Wine, Spirits, an Advertising Tenders Ale Bordeaux Brandy Carriage of Goods Corks Funnel Gin Lemonade	epenso s 	vry. orter. 		$5 \\ 0 \\ 2 \\ 0 \\ 58 \\ 0 \\ 15 \\ 1 \\ 0 \\ 238 \\ 7 \\ 0 \\ 11 \\ 0 \\ 0 \\ 17 \\ 0 \\ 0 \\ 17 \\ 0 \\ 0 \\ 17 \\ 0 \\ 0 \\ 17 \\ 0 \\ 0 \\ 0 \\ 0 \\ 17 \\ 0 \\ 0 \\ 0 \\ 0 \\ 0 \\ 0 \\ 0 \\ 0 \\ 0 \\ $	$5 \\ 6 \\ 1 \\ 2 \\ 18 \\ 5 \\ 15 \\ 15 \\ 15 \\ 9 \\ 6 \\ 0 \\ 6 \\ 9 \\ 12 \\ 1 \\ 10 \\ 6 \\ 10 \\ 6 \\ 10 \\ 10 \\ 10 \\ $	$\begin{array}{c} 0 \\ 0 \\ 0 \\ 2 \\ 6 \\ 0 \\ 9 \\ \hline \\ 0 \\ 7 \\ 1 \\ 0 \\ 0 \\ 6 \\ 6 \\ 0 \\ 6 \\ \end{array}$	inni inni inni inni inni inni inni inn	2	

				£	s.	d.	£ s. d.
	Brough	t forwa	rd	300	4	2	
Sherry		bru	in form	17	13		
Stout	11.0			133	6	1	
Taps	0.12	1		0	13	6	
Whiskey	81 1			41	17	10	
in the second second							493 14 10
Furniture and 1	Bedding.						Lamp Ohimas
Bread Plates				. 0	6	0	
Baskets, Clothes				3	18	0	
· Blankets	*			89	11	4	
Brushes, Hand				2	2	0	
Brushes, Longhand	led			4	10	0	
Brushes, Scrubbing	1			8	10	0	
Brushes, Toilet				10	16	0	
Bed Lace	'			2	14	9	
Blind Cord				1	2	6	Pepper Casion
Carriage of Goods				3.	19	10	
Coal Scoops					14	0	Razor Strops.
Cruet Frames				0	12	0	Soup Cas
Chairs				6	3	11	Sheeting .
Crockery		·			14	7	
Counterpanes				43	12	9	
Carpet				10	1	9	
Combs, Ivory				2	0	9	
Combs, Dressing				2	2	0	
Curled Hair				80	3	0	
Curtain Rings				0	3	9	
Chintz					15	0	
Calico					10	7	
Drawer Knobs				0	5	0	
Fire Shovels				1	6	0	
Feet Warmers				1	1	0	
Figured Muslin				4	0	2	
Frying Pans				0	7	0	
Goffering Machine		•••		1	5	0	Tumblers Turkey Ging
Goffering Tongs				0		10	
Goffering Iron				0	2	6	
Galvanized Iron Pa				1000	14	6	
Gutta Percha Bed P				2	5 14	6	
Hand Lamps					12	1	
Huckaback Towellin	5			1	1	5	
Irons, Flat				0	4	6	
Irons, Italian Illuminated Texts	·			1	0	.0	eat
Jacks				.0	7	3	A angened. Tax
Knives and Forks	-81-				14	0	
Linves and Porks	0.					_	Hashall
1 11	Carrie	d forwar	rd	365	5	3	7996 6 3
	Currico					F	
10 2 8677 5						*	

			£	~	d.	£		1.
4 2 2002 11 5	Downlet for	mand	265	в. 5	a. 3	7996		3
	Brought for	ward		11	6	1990	0	0
Kettles	130.							
				12	6	-		
Theorem B	••• •••		1	18	3			
				13	0			
		•••		18	8			
0		• • • •	8	16	8			
	••• •••		0	3	9			
	••• •••		23	7	6			
			. 2	2	0			
Mustard Pots		····	0	12	6			
Meat Covers			1	10	0			
Picture Glass			0	14	1			
Pictures			6	5	0			
Pepper Castors			0	7	6			
Poss Tubs			1	14	0			
Razor Strops			0	9	0			
Soup Can			0	8	6			
Sheeting			116	3	9			
Sauce Pans			1	2	6			
Stool Pans			0	10	9			
Straw			9	12	0			2
Sash Cord			0	5	0			2
Statuary			2	16	0			21
Sundries			0	3	6			91
Steel			0.	1	0			29
Qaingang			0	6	Õ			99
Q.11 Q.11			0	7	6			90
			3	7	2			50
Spoons Tin Pots	····		1	0.00	0			60
	···· ···		27		8			21
Ticking			2		6			
Twine Tea Urn	· · · · · ·		20	10	6			
	··· ···		070	1.1.1.1.1.1.1.1				
Tumblers	·*· ···		0		3			
Turkey Gingham			6		9			
Table Cloth	··· ···		43		9			
Toasting Forks	•••	•••	0		0			
Tea Pots	····		0	18	8			
Wine Glasses			0	8	0	-	1	
18 1 18				500	1910	680) 18	
Garden and Farn			10.5	_	1			
-			6		6			
Ass			1					
Assessed Taxes			4					
Bones			15					
Baskets			. 0		6			
Bran		anwiet-bi	33	1	11			
								+
	Carried fo	orward	60	10	2	867	7 5	

			£	8.	d.	£ s. d.
all a day all.	Brough	nt forward	60	10	2	8677 5 2
Bullocks,	60		. 1140	19	0	
Barley			. 1	16	0	
Beans			. 22	0	3	
Bass Brooms			. 0	17	4	
Carriage of Goods			3	6	2	
Cattle Medicine			5	9	6	
Cart Grease			0	6	6	
Cow Chains			0	9	9	
Church Rate			2	2	11	
Covering Stacks			2	10	0	
Cows,	47		941	14	3	
Candles			4	11	9	
Coroner's Rent			0	5	0	
Drying Beans			0	5	0	
Driving Cattle			1	6	0	
Delivering Barley				10	0	
Dutch Hoes	1.16		0	6	0	
Ecclesiastical Comm			2	11	3	
Eatage of Fog			3	0	0	
Fowls				14	0	
Forks	1			14	6	
Grains			86	9	9	
Guano				12	0	
Grinding Corn	226 1		3	8	8	
Heifers	8		168	5	0	
Hopper			0	4	0	
Hire of Thrashing N				15	0	
Hoeing Turnips	Lucinite		9	0	3	
Hoeing Wheat			1	5	0	Bawdaht .
Hedge Cutting				18	0	
Hose Pipe			14		0	
Insurance of Crops			1	1	- 3	
Income Tax			9	1	9	
Looka			0	7	9	
Linseed Cake			17	10	0	
Tantana			0	8	3	
1			00	12	0	
Manure Milk Cooler			0	10	3	
Mowing Grass			16	0	0	enneW
Mowing Oats			1	0	0	
Nitrate of Soda			9	14	9	
				14	8	
Opening Drains Oats			11	10	0	
and the second se			. 0	5	0	
Plough	,		1	8	6	
Pipes			1	0	0	
	Comiel	forward	2644	10	2	8677 5 2
8 3 19145 13 77	Carried	forward	2044	10	4	0011 0 #

			0			0 -	
	. 80 10-	buewro	£	s.	d.		d.
	Brought	forward	2644	10	2	8677 5	2
Plough Cords	1		0	6	0	the state	
Pail	220		0	3	6		57
Poor Rates			17	3	0		100
Potatoes	A 9		3	0	0		
Pigs,	33		33	17	6		1912
Potato Shovel			0	5	0		
Receipt Stamps			0	2	0		1129
			1	ő	3		1.3
Ropes							115
Repairs			14	14	9		00
Repairing Water			0	5	6		10
Repairing Dog C	lart		10	13	6		20
Soft Soap	06		0	0	7		
Sorting Potatoes	00		4	9	0		
Stout			4	18	0		1
Sundries			5	6	9		
G 1.			37	8	8		212
G 1			1	7	9		
01 1	2			3	8		125
Shovels			0				
Shearing Wheat	1		4	2	0		de
Sacks	0 10		1	17	0		58
Straw	8 98		22	6	6	· series	10
Sheep Rack	70		3	0	0		-02
Sheep	129		226	17	0		
Saddlery	10		9	3	5		
Sickle			0	0	10		
C 117 1			14	8	2		123
		•••• •••	1	5	0		
Singeing Horses	0B			7			
Sawdust	6]		0		0		
Shears			0	7	6		11
Scythe Stones	1. 1				10		36
Tolls			3	19	0		nT:
Tobacco			0	8	0		133
Tithes			20	15	. 9		1
Turnip Cutter	- 01TT		. 3	0	0		1
Tares			1		0		14
Wheat			17	100 m 100 m	0		2
Wall Nails					3		
	0)				7		145
Wages	1001		357	19	'	0400 7	5
10. 11						3468 7	0
Miscellaneous.					1 12		4
Amusement of 1					0	perting Drain	er-
Carriage of Good					8		B
Expenses of Pat	tients Visit	ing Friends	s 2	1	1		1
Expenses of Ca							61
Assistantsh			0	3	6		
1	OF MERO		-	-			
1100 E	Carried	forward	36	8	3	12145 12	7
	ourriou	Tornate					

			£	8.	d.	£	s. d.	
Brough	t forward		36	8	3		s. d.	
Gratuity to Postmaster and				12	6	12110		
Organ Fund			10		0			
Postages, Newspapers, &c.				3	7			
Printing, Stationery, and H	Books		133	1	7			
Re-capture of Escaped Pat			5		.0			
Sundries	ionici,		15		0			
Sundrico			10			242	15 11	
Funeral Expenses.						40	100	
a anter at Empended.							lingoli	
Repairs.								
Advertising Tenders for Pa	inting		0	9	4	. Irrot		
Advertising for Engineman			0	6	6			
Bucket Leathers			3	4	2			
Backskins and Hats				10	0			
Butts and Hinges				12	8			
Blacksmith's Tools				18	11			
Railan Plata				11	10			
The				15	0			
Comisso of Cools				15	4			
Comentaria Teola	····		3	7	11			
Cleaning Commonl			3	4	0	onita		
Emory Cloth			1	4	0			
Fire Bars			6	6	4			
Fire Bricks				14	6			
Eine Oler				11	6			
Glass Paper			0	4	0			
Gloge			13	7	5			
Glue	¥			16	0			
Turn				16	9			
India Dubban				1	1			
Tatah				15	6			
Lama Dlask				3	6			
Landing Deterta				11	0	i' galain		
I anding Finchmieles				16	8			
Lock				17	9			
Time				18	8			
Masonal Work			7	1	0			
Nails and Screws				10	1			
0:1-				10	2			
Ochre			0	0	7			
Patent Dryers			1	1	0			1
Plumbers', Bellhangers', an				-	Init			
Work			67	18	10			
Painting as per Contract				10	0			
Portland Cement			1	4	0			
ormana comono								
Carı	ried forwa	ard	237	16	0	12428	19 7	

	Brong	ht forward	£ 237	s. 16	d. 0		s . 19	d.
Diastan Davis	Droug	nt forward	231	5	. 0	14440	19	-1
Plaster Paris			2	6 6	9			
Papering	1						stag	
Paint			11	10	11			
Paint Brushes			2	0	10			
Retorts			18	1	6			
Repairing Locks			0	17	5			
Repairing Clocks			1	19	6			
Repairing Boilers			30	11	8			
Repairing Gasworks			18	7	10			
Rivets			.0	7	5			
Sash Cord			1	11	10	T write		
Sash Fasteners			0	7	0			
Spun Yarn			- 2	7	3			
Steel			2	5	0			
Shovels			0	7	0			
Sundries			4	4	0			
Spirit Level			0	6	6			
Slater's Work			1	17	1			
Stove Pipe			Ô	7	6			
Sweeping Chimneys			3	6	0			
Turpentine			1	0	0			
Timbon			87	10	5			
					6			
Tape Line			0	10				
Trowels			0	6	6			
Tallow			20	5	2			
Varnish			2	8	0			
Whiting			0	15	6			
Wages			²⁶⁰	8	4			
U B						714	8	5
Capital.			•					
Altering Supply Tap			10	14	11		-	
Altering Water Mai	ins		4	10	0			
Advertising			0	19	0			
Bath			11	15	0			
Boiler			78	13	5			
Bricks			46	1	8			
Barrows			8	4	0			
Boring Well			· 221	19	7			
Cisterns			83		3	the state		
Chimney Tops			4	0	0			
Casing Water Pipes			15		4			
Carriage of Goods			12		3			
		···· population	12	6	0			
Drawing Paper					0			
Door Springs			0					1
Freestone			5	. 8	0			333
	Comina	formeral	500		5	13143	8	0
	Carried	forward	506	7	9	13143	0	
								100

			£	s.	d.	£	s.	d.
	Brought f	orward	506			13143		
Fire Buckets			2	8	0	10110	Ŭ	
Green Baize			0		5			
Glass			0		10			
Gutta Percha Tube			3		2			
Horse			30		õ			
Locks			0		8	Idell' an		
Lime			2		0			
Leading Bricks			4		9			
Leading Lime			3		7			
Leading Timber			1	1.1.1	0			
Mason Work			1	1000	7			
Night Latch			Ō		6			
Plaster Paris			Ő		6			
Pulleys for Indicate			1		0			
Plumbers' Work in				-				
Wing			52	12	10	4 10		
Plumbers' Work i								
Contract			15	9	6			
Reaping Machine			18		0			
Robinson, part of			10		v			
necting Wing			300	0	0			
Robinson, part of C					0			
Cesspool	-		200	0 (0			
Smith Work at Boi	22 (C) (C) (C) (C)		48		3			
Stench Traps		••• •••	2		0			
Slater's Work			Ē		4			
Sundries			4		8			
Sheet Lead			-		10			
Travelling Expense			19		4			
m. 1			21		5			
Valuing Wind Mill			1		0			
Ward Locks and K			28		0			
Ward Docks and R	oys .			, 0		1274	7	7
							•	
Furniture Capit	al.					1		
Bedstead, Patent			4	10	0			
Bedsteads, Iron			40		0			
Bedsteads, Trestle			. 18					
Blankets			158					
Bed Lace			100		0			
Bath			j		0			
Curled Hair				13	100			
Carriage of Goods			.4		11			
Carpet			7		1000			
Cupboard Locks			ċ		6			
oupsourd hours						-		
	Carried f	orward	306	9	4	14417	15	7
			-					

				£	s.	d.	£	s.	d.
	Brought	forwa	rd	306	9	4	14417	15	7
Counterpanes	8			66	5	0	nelouta		
Fitting Cupboards	in Laund	ry		5	17	1			
Invlaid's Chair	250			2	6	6			
Knives and Forks	81			3	9	0			
Loom	8 0			5	5	0			
Painting Tables	0.000			0	10	0			Lo
Rings and Hooks				0	2	6			
Stoves				3	11	0			
Sheeting				31	18	11			
Wringing Machine				16	0	0			
Window Blinds				19	7	3			
Wages				59	9	0	Intel		WL.
Sprin Yarn 0				-			520	10	17

.....

.

1.1

*

.

£14,938 6 2

PRICES OF THE PRINCIPAL ARTICLES OF CONSUMPTION IN 1867.

Provisions, &c.		Quarter ending 31st March	Quarter ending 30th June.	Quarter ending 29th Sept.	Quarter ending 31st Dec.
Arrowroot Barley, Pearl Butter, Salt Coffee Cocoa Currants Cheese, Gouda Corn Flour Flour, Household.	per lb. per Cwt. "" "" "" "" "" "" "" "" "" "" "" "" ""	$\begin{array}{cccccccccccccccccccccccccccccccccccc$	$\begin{array}{cccccccccccccccccccccccccccccccccccc$	$\begin{array}{cccccccccccccccccccccccccccccccccccc$	$ \begin{array}{cccccccccccccccccccccccccccccccccccc$
Meal, Red Wheat	.,	1 17 0	1 18 11	200	(2 5 0
Mustard. Oatmeal, Scotch Rice, Aracan Raisins Salt Split Peas	per lb. per Sack per Cwt. "	$\begin{array}{cccccccccccccccccccccccccccccccccccc$	$\begin{array}{cccccccccccccccccccccccccccccccccccc$	$\begin{array}{cccccccc} 0 & 1 & 1\frac{1}{2} \\ 2 & 6 & 2 \\ 0 & 16 & 9 \\ 1 & 17 & 6 \\ 0 & 2 & 3 \\ 0 & 15 & 3 \end{array}$	$ \begin{array}{cccccccccccccccccccccccccccccccccccc$
Sugar, Moist	,,	1 18 6	$1 \ 16 \ 10\frac{1}{2}$	1 16 $10\frac{1}{2}$	$ \left\{\begin{array}{rrrrrrrrrrrrrrrrrrrrrrrrrrrrrrrrrrrr$
,, Loaf	per lb.	0 0 5	$0 \ 0 \ 5\frac{1}{4}$	$0 \ 0 \ 5\frac{1}{4}$	$ \begin{array}{cccccccccccccccccccccccccccccccccccc$
Stout	per Barrel	2 9 0	2 9 0	2 9 0	2 0 0
Ale	• ••	2 8 0	2 8 0	2 8 0	$\begin{cases} 2 & 8 & 0 \\ 2 & 2 & 0 \end{cases}$
NECESSARIES.	non Gross	0 3 3	0 3 3	0 3 3	0 3 0
Blacking Black Lead	per lb.	0 0 3	and the second se	0 0 31	0 0 3
Blue	,,	0 0 8	0 0 6	0 0 6	0 0 6
Candles, Composite		0 9 0	0 9 0	0 9 0	0 8 6
", Dips	"Tan	$ \begin{array}{cccc} 0 & 5 & 9 \\ 0 & 10 & 2 \end{array} $	0 5 6	0 5 6 0 9 6	0 5 6
Coals, Best	-	$ \begin{array}{cccc} 0 & 10 & 2 \\ 0 & 7 & 0 \end{array} $	0 9 0	0 7 0	0 7 0
", Cannel	"	0 18 6	0 18 6	0 18 6	0 18 6
Matches	per Gross	0 8 6	0 8 3	0 8 3	0 8 8
Soap	per Cwt.	1 11 6	1 8 0	1 8 0	1 12 0
Soda	,,	0 6 6	0 6 6	0 6 6	0 6 0
Starch	per lb.	0 0 5	$\begin{bmatrix} 1 \\ 2 \\ 0 \\ 3 \\ 6 \end{bmatrix}$	$\begin{array}{cccccccccccccccccccccccccccccccccccc$	$\begin{array}{cccc} 0 & 0 & 5\frac{1}{4} \\ 0 & 3 & 6 \end{array}$
Tobacco	"	0 3 8	$0 \ 3 \ 6\frac{1}{4}$	$0 \ 3 \ 6\frac{1}{4}$	0 0 0

Ģ

GENERAL STATEMENT OF THE CAPITAL AND MAINTENANCE ACCOUNTS TO THE 31sr DECEMBER, 1867.

ä.

	h to Dec. 31, 1867.	$\begin{array}{cccccccccccccccccccccccccccccccccccc$	4 50,685 10 6	10 84,519 16 9	1 324 18 10	86 14 6	14 14 9	2 5 0	3 10 0	3 3,829 9 1	6 199,490 4 7
1	Dec. 31st, 1867.	$\begin{array}{c} \pounds & {}^{8} \\ 2,750 & 0 \end{array}$	4,024 16	10,920 12	38 5	:	N 910	:	:	669 5	18,402 19
LESS L	Dec. 31st, 1866.	$\begin{array}{cccccccccccccccccccccccccccccccccccc$	3,614 19 3 4,024 16	9,934 18 11 10,920 12 10	26 0 8	:	:	:	:	558 7 3	17,234 6 1
- 2.4.2.5	Dec. 31st, 1865.	£ s d	6 4,807 13 3 3,205 2 2	7 10,538 1 11 10,300 7 11	23 7 5	:		:	3 10 0	1,046 19 4	50,027 16 7 17,412 16 11 19,963 13 3 21,075 17 6 24,680 3 4 16,113 4 7 14,579 6 10 17,234 6 1 18,402 19 6 199,490
	Dec. 31st, 1864.	£ 8 d	4,807 13 3	10,538 1 11	10 4 8	:	-0 2: 4	:	:	757 4 9	16,113 4 7
	Dec. 31st, 1863.	$\begin{array}{cccc} \pounds & \mathrm{s} & \mathrm{d} \\ 9,500 & 0 & 0 \end{array}$	4,808 12	9,747 19	123 13 9	:	14 14 9	:	:	485 2 9	24,680 3 4
SHE SAN	Dec. 31st, 1862.	$\begin{smallmatrix} 1 & \pounds & s & d \\ 0 & 7,000 & 0 & 0 \end{smallmatrix}$	4,253 18 6	9,599 9 3	:	:		:	:	222 9 9	21,075 17 6
Contraction of the local	Dec. 31st, 1861.	£ s 8,000 0	3,633 17	8,239 16 2	:	:	:	:	:	90 0	19,963 13 3
0000000	Dec. 31st, 1860.	£ s d	9,602 17 3	7,807 14 8		:	0000	2 5 0		1	17,412 16 11
5,1000	Dec. 31st, 1859.	$\begin{array}{cccc} \mathfrak{L} & \mathrm{s} & \mathrm{d} \\ 29,673 & 5 & 2 \end{array}$	12,733 14 2	7,430 15 6	103 7 3	86 14 6		:	:		50,027 16 7
		Loans 29,673 5	County Rates 12,733 14 2	Maintenance	Sundries Rent	", Interest	", Articles sold to Militia Stores	" Old Iron …	" Old Thrash-} ing Machine	Sales of Garden and Farm Produce, & Articles manu- factured by Pa- tients in the Asylum	

SALL TAKE

		PL	-	2	9	20	5	00	0000	1.2
	to Dec. 31st, 1867.	~ 60	3 11			67	3	6		4 7
	Total Dec. 3 1867.	19	9	11	8 1			low.		10
	Dep	$_{31,845}^{f}$	14,586	43,571 18	4,208 13	14,254	87,115	5,58	200 31 3,656 20	199,490 4
	to		÷ .	4	2		8	19		19
	st,	0 0				. 10 	8 10	3 10	::::	
	Dec. 31st, 1867.	10	:	8 1	520 10	9 18	2 1	2		KD.
		$\begin{array}{ccc} \mathbf{f} & \mathbf{s} \\ 1,955 & 0 \end{array}$		1,98	52	1,379 18	2,44	3,28		WAI
		00	0	1,358 12 6 1,988 16 0	1	00	8 12,442 18 10	9 11 18,287 3 10 195,581	::::	RICHARD LOWES, CLERK AND STEWARD.
	Dec. 31st, 1866.		0	12	50	13		6	• : : : :	QN
		8	3,100 0	28	113	1,399 12	33	04	.::::	K A
		$\begin{array}{ccc} \pounds & \mathrm{s} \\ 1,800 & 0 \end{array}$	3,1	1,3	-	1,3	10,6	6 18,404	::::	LER
		0 q	1 1 1	20	0	6	4		::::	o's
	Dec. 31st, 1865.	s O		15	29 18	14	7	15		VES
		$\begin{array}{ccc} \pounds & {}_8 \\ 1,800 & 0 \end{array}$. :	887 15	29	1,326 14	851	895	::::	NO'
		J. F.					10,	2 14.895 15	::::	D 1
	st,	9 9		4	0.1	5	6	10000	::::	ARI
	Dec. 31st, 1864.	300	:	1,842 5	34 14	9	114	8	::::	H
	Dec.	£ 1,663		,84	3	1,375	177	.69(::::	RIC
inot 'manualoura isia	-	1 1		0	20	1 1	$5\ 10.774\ 14\ 9\ 10,851\ 7\ 4\ 10,633\ 2$	6 15,690 8		
\$	lst,	0.0		1,352 3 10	20			4	::::	
	Dec. 31st, 1863.	1.2.2	. :	55	203	30 1	15 1		::::	
	De	d £ 4 10,812		1,3?	20	1,780 19	9 81	5 23.964	::::	
3	-	4	1	~	61	00	10 9 815 15	01	::::	
	Dec. 31st, 1862.	0 00	14	19	6	6		20		
		299	5,562 14	36	186 9	362	338	52		
101		1,C	5.	2,2	-	1.8	9,6	20.6		
2	<u>ئ</u>	$\begin{array}{c ccccccccccccccccccccccccccccccccccc$	38 10 11	36	6	2,963 6 4 1,359 10 8 1,306 4 2 1,362 9	7,855 13 5 7,508 9 11 7,594 8 0 9,638 12	49.168 9 6 14 352 0 7 20.166 12 3 20,652 5	urchase of Fat Stock	
	Dec. 31st, 1861.	s O	10	16	179 12 9	4	00	12	for Purchase of Fat Stock ds	OR.
)ec.	250	38	161	179	306	594	166	::: St	obri
	н	5		1			1	20	F	Al
	st,	-0	20 30	5 1	786 19 5	8	11 6	0	e	d co
	Dec. 31st, 1860.	0	2	4 1	6 1	9 10	8	107	chas	AN
	Dec	£ 1,25	1,40	2,04	78	1,35	7,50	4 35		QU 6
		100	4,482 15 0 1,402 3	00	-	4	10	19	for] ds	d an
	Dec. 31st, 1859.	0.0	20	12	61	9	13	6	liff i k han and	S. C
	ec. 31 1859.	20	85	62	54	83	222	68	Bai Bar Bar s's 's h	HOS
	De	£ 1,7	4,4	29,9	2,1	2,9	7,8	1.61	rict sure vard	AE
	- 5.87	:			:		:		ed to Farm Bailiff for in District Bank in Treasurer's hands in Steward's hands	868.
	1		Ex	ega.	-	Ex.			in I to	6, 19
	1	d	E I	T P	:	Inter al			ance ince	arcl
		pai	Leg	g an Ises	ing	Eres	lanc		Advanced to Farm Bailiff for Purchase of Fat Stock Balance in District Bank ,, in Treasurer's hands	24th March, 1868.—Examined and found correct. THOS. C. SQUANCE, AUDITOR.
		18 L	and Legal Expenses	ding	nish	iscellaneous, in- cluding Interest and Legal Ex- penses	nter		H	24t
		Loans repaid	Purchase of Land and Legal Expenses	Building and Legal 29,962 12 8 2,044 17 2 1,797 16 5 2,336 19 Expenses	Furnishing 2,154 2 1	Miscellaneous, in- cluding Interest and Legal Ex- penses	Maintenance			
			the state of the s	4 . 4		and the second second				

Abstract of the General Garden and Farm Account, for the Year 1867.

	153 2 3 3		E L
g		0	6 10 5 0 1 10
ao -		10	
બ		4034 10	627 1887 £6,549
d 0 11 19 19	000400 60	0000000	40 00
s 0 11 12 12	6 11 11 11 11 11 11 16 16		94 00
6 90 478 8 8 2	335 523 523 523 514 53 363 363 363 33 33 28	15 26 13 13 132 132 132	242 18 991 896 896
By New Milk supplied Asylum, 2,160 gls., at 10d 19,157 , Skim Milk do 19,157 at 6d 2,890 , Eggs do 2,890 , Poultry at from 1s to 1s 6d	:::::::	:::::::	Hides, Skins, Tallow, &c Keep of Horse Estimated Value of Live Stock, Dec. 31, 1867 , Implements & Dead Stock, do. RICHARD LOWES, CLERK AND STEWARD.
New Milk supplied Asylum, 2,160 gls., at 10d 19,157 Skim Milk do. 19,157 at 6d 2,890 Eggs do. 2,890 Poultry at from 1s to 1s 6d			
NC	per lb. st. lb. Vegetables st. lb. Beef, st. lb. Pork, 5,057 8 Mutton, 851 0 Lamb, 36 Keep of Horse for House use	::::::	Skins, Tallow, &c of Horse ated Value of Live Stoc 1867 Implements & Dead S RICHARD LOWES, Слевк AND S
I Asy do.	 5,057 153 851 3 3		Hides, Skins, Tallow, &c. Keep of Horse Estimated Value of Live S 31, 1867
d d	5,6°	SALE OF STOCK, &c Milk and Butter Calves, 1 Vegetables 4 Pigs, 4 Heifers, 2 Lambs, 2 Wheat and Barley .	low, of L ts & ts & L(
Iqq :: ::	per lb Vegetables Beef, Pork, Mutton, Lamb, Heads, Plucks, &c. Keep of Horse for	SALE OF STOCK, &C Milk and Butter Calves, Vegetables Pigs, Heifers, Lambs, Wheat and Barley	Tal ee Iue (RID CL
t su	acka	SALE OF STOCK, Milk and Butter Calves, Vegetables Pigs, Heifers, Lambs, Wheat and Barl	Hides, Skins, 1 Keep of Horse Estimated Valu 31, 1867 Implem RICHAI
New Milk su gls., at 10d Skim Milk at 6d Eggs Poultry Butter 5 250	per lb. Vegetables Beef, Pork, Mutton, Lamb, Heads, Plu Keep of H	SALE OF ST Milk and F Calves, Vegetables Pigs, Heifers, Lambs, Wheat and	ides, Ski eep of H stimated 31, 1867 ,, Im RIC
New M gls., a Skim M at 6d Eggs Poultry Butter	per lb. Vegetabl. Beef, Pork, Mutton, Lamb, Heads, P	SALE OF Milk an Calves, Vegetab Pigs, Heifers, Lambs,	les, ep o ima 1, 1 1, 1 1, 1 1, 1 1, 1
New gls. Skim at 6 Eggs Poult	Vegeti Vegeti, Pork, Muttoi Lamb, Heads Keep	SALE SALE SALE SALE Milk a Mil	Hid Kee 3 3
A			
0 q	<u>а</u>	× •••	10 20
5 0	o.	× 00	15 0 9 5 1 10
5 0	1.12 9	00 00	411 15 0 670 9 5 549 1 10
s d 0 5 0	o.	× 00	411 15 0 670 9 5 549 1 10
£ s d 1780 5 0	2511-12 9	× 00	0 0 411 15 0 £6,549 1 10 2fo.549 1 10
s d £ s d 5 0 0 0 17 0 17 0 17 6	$\begin{array}{c ccccccccccccccccccccccccccccccccccc$	$\begin{array}{cccccccccccccccccccccccccccccccccccc$	0 0 411 15 0 £6,549 1 10 2fo.549 1 10
$\begin{array}{c ccccccccccccccccccccccccccccccccccc$	$ \begin{array}{c ccccccccccccccccccccccccccccccccccc$	$\begin{array}{cccccccccccccccccccccccccccccccccccc$	0 0 411 15 0 £6,549 1 10 2fo.549 1 10
$\begin{array}{c ccccccccccccccccccccccccccccccccccc$	$\begin{array}{c ccccccccccccccccccccccccccccccccccc$	$\begin{array}{cccccccccccccccccccccccccccccccccccc$	0 0 411 15 0 £6,549 1 10 2fo.549 1 10
$\begin{array}{c ccccccccccccccccccccccccccccccccccc$	$\begin{array}{c ccccccccccccccccccccccccccccccccccc$	$\begin{array}{cccccccccccccccccccccccccccccccccccc$	0 0 411 15 0 £6,549 1 10 2fo.549 1 10
$\begin{array}{c ccccccccccccccccccccccccccccccccccc$	$\begin{array}{c ccccccccccccccccccccccccccccccccccc$	$\begin{array}{cccccccccccccccccccccccccccccccccccc$	0 0 411 15 0 £6,549 1 10 2fo.549 1 10
$\begin{array}{c ccccccccccccccccccccccccccccccccccc$	$\begin{array}{c ccccccccccccccccccccccccccccccccccc$	$\begin{array}{cccccccccccccccccccccccccccccccccccc$	40s 192 0 0 45s 69 15 0 670 9 5 £6,549 1 10 ed and found correct, C. SQUANCE, AUDITOR.
$\begin{array}{c ccccccccccccccccccccccccccccccccccc$	$\begin{array}{cccccccccccccccccccccccccccccccccccc$	$\begin{array}{cccccccccccccccccccccccccccccccccccc$	40s 192 0 0 45s 69 15 0 670 9 5 £6,549 1 10 ed and found correct, C. SQUANCE, AUDITOR.
$\begin{array}{c ccccccccccccccccccccccccccccccccccc$	teers 2250 18 3 $2511-12$ 9 58 11 8 $2511-12$ 9 58 11 8 12 4 5 12 4 5 135 0 9 135 0 9 357 19 7	$\begin{array}{cccccccccccccccccccccccccccccccccccc$	40s 192 0 0 45s 69 15 0 670 9 5 £6,549 1 10 ed and found correct, C. SQUANCE, AUDITOR.
$\begin{array}{c ccccccccccccccccccccccccccccccccccc$	teers 2250 18 3 $2511-12$ 9 58 11 8 $2511-12$ 9 58 11 8 12 4 5 12 4 5 135 0 9 135 0 9 357 19 7	$\begin{array}{cccccccccccccccccccccccccccccccccccc$	40s 192 0 0 45s 69 15 0 670 9 5 £6,549 1 10 ed and found correct, C. SQUANCE, AUDITOR.
$\begin{array}{c ccccccccccccccccccccccccccccccccccc$	teers 2250 18 3 $2511-12$ 9 58 11 8 $2511-12$ 9 58 11 8 12 4 5 12 4 5 135 0 9 135 0 9 357 19 7	$\begin{array}{cccccccccccccccccccccccccccccccccccc$	40s 192 0 0 45s 69 15 0 670 9 5 £6,549 1 10 ed and found correct, C. SQUANCE, AUDITOR.
$\begin{array}{c ccccccccccccccccccccccccccccccccccc$	teers 2250 18 3 $2511-12$ 9 58 11 8 $2511-12$ 9 58 11 8 12 4 5 12 4 5 135 0 9 135 0 9 357 19 7	$\begin{array}{cccccccccccccccccccccccccccccccccccc$	40s 192 0 0 45s 69 15 0 670 9 5 £6,549 1 10 ed and found correct, C. SQUANCE, AUDITOR.
$\begin{array}{c ccccccccccccccccccccccccccccccccccc$	teers 2250 18 3 $2511-12$ 9 58 11 8 $2511-12$ 9 58 11 8 12 4 5 12 4 5 135 0 9 135 0 9 357 19 7	$\begin{array}{cccccccccccccccccccccccccccccccccccc$	40s 192 0 0 45s 69 15 0 670 9 5 £6,549 1 10 ed and found correct, C. SQUANCE, AUDITOR.
$\begin{array}{c ccccccccccccccccccccccccccccccccccc$	vs and Steers 2250 18 3 MENTS— -58 11 8 $2511-12$ 9 MENTS— -58 11 8 $2511-12$ 9 MENTS— -12 4 5 11 8 MENTS— -12 12 4 5 11 8 MENTS— -12 12 4 5 12 4 5 ents -1 12 4 5 12 16 2 incouts -1 102 15 11 102 15 11 -1 -10 102 15 11 102 15 11	Tithes, &c. \dots $\begin{pmatrix} 40 & 2 & 3 \\ 56 & 4 & 11 \\ 56 & 4 & 11 \\ \hline 56 & 4 & 11 \\ 956 & 14 & 8 \\ \hline 956 & 14 & 8 \\ \hline 956 & 14 & 8 \\ \hline 18 & 5 & 0 \\ \hline 18 & 5 & 0 \\ \hline 18 & 5 & 0 \\ \hline 170 & 0 & 0 \\ \hline 0 & Acres of Land at 50s \\ \hline 150 & 0 & 0 \\ \hline 150 & 0 & 0 \\ \hline 170 & 0 & 0 \\ \hline 150 & 0 & 0 \\ \hline 150 & 0 & 0 \\ \hline 170 & 0 & 0 \\ \hline 180 & 0$	", ", 40s 192 0 0 ", ", 45s 69 15 0 tvour of Farm 670 9 5 £6,549 1 10 1868Examined and found correct, THOS. C. SQUANCE, AUDITOR.

SALARIES AND WAGES

OF THE

OFFICERS AND SERVANTS

*					e	~	1
Medical Superintendent					£. 500	s. 0	d. 0
Medical Assistant					80	0	0
Chaplain					100	0	0
Treasurer					15	0	0
Auditor					5	5	0
Clerk and Steward					52	10	0
Organist and Clerk					60	0	0
Matron					55	0	0
Chief Male Attendant					40	0	0
Two Night Attendants (Ma	ale)			£30 and	26	0	0
Twenty Male Attendants (each) fr	om		£26 to	32	12	0
One Shoemaker Attendant					26	0	0
Tailor					62	8	0
Engineman and Smith					72	16	0
Joiner			·		67	16	4
Joiner, additional					62	8	0
Gasman					46	10	0
Chief Female Attendant					20	0	0
Cook					20	0	0
Laundry Attendant					18	0	0
Three Assistant Laundry A	ttendar	nts (eac	h)		12	0	0
Female Night Attendant					18	0	0
Sixteen Female Attendants	(each)		fron	£12 to	18	0	0
Two Housemaids (each)					10	0	0
Matron's Servant					12	0	0
Kitchen Maid					10	0	0
Farm Bailiff					81	14	0
Dairy Woman					42	18	0
Six Labourers (each)			from	£18 to	41	12	0
Gardener					54	12	0
Baker					30	0	0
Mason					62	8	0
Lodge Porter					26	0	0

i. Prenty Male Attendants (colh) Pora