General report of the Royal Hospitals of Bridewell and Bethlem, and of King Edward's Schools, for the year ending 31st December, 1866 : printed for use of the governors / Bridewell Royal Hospital and Bethlem Royal Hospital.

Contributors

Bridewell Royal Hospital. Rudge, E. Haydon, George H. Copeland, W. T. Williams, W. Rhys. Johnson, John Edward. Jeaffreson, A. M. Bethlem Royal Hospital (London, England) Bridewell Royal Hospital. King Edward's Schools.

Publication/Creation

London : Batten & Davies, [1867]

Persistent URL

https://wellcomecollection.org/works/t2z2bhva

License and attribution

This work has been identified as being free of known restrictions under copyright law, including all related and neighbouring rights and is being made available under the Creative Commons, Public Domain Mark.

You can copy, modify, distribute and perform the work, even for commercial purposes, without asking permission.



Wellcome Collection 183 Euston Road London NW1 2BE UK T +44 (0)20 7611 8722 E library@wellcomecollection.org https://wellcomecollection.org

GENERAL REPORT

OF

THE ROYAL HOSPITALS

OF

BRIDEWELL AND BETHLEM,

AND OF


KING EDWARD'S SCHOOLS,

FOR THE YEAR ENDING 31st DECEMBER,

1866.

PRINTED FOR THE USE OF THE GOVERNORS.

BATTEN AND DAVIES, PRINTERS, CLAPHAM. S.



CONTENTS.

BRIDEWELL HOSPITAL.

TIM OF OPETOPDO LND OFFITING	10	e.
LIST OF OFFICERS AND SERVANTS		6
General Account of Receipt and Expenditure.		
KING EDWARD'S SCHOOLS.		
		7
REPORT	••	
TABLES,		
Expenditure in the years 1865 and 1866		12
General return from 1830 to 1865		13
Number of Inmates admitted from 1830 to 1866		14
Report of admissions, discharges, and occupations		15
State of the School		16
Degree of Acquirements		17
and the sector of the last had been been been and the sector of the sect	tone.	
WORK,	10	
The Ropemaker's Account		
The Shoemaker's	18,	
The Tailor's	20,	
Amount of Work done		21
Work done by the Females		22
Summary of Profits on Trades, &c		23
Daily occupation of Inmates		23
Dietary Table		25
LIST OF OFFICERS AND SERVANTS		27
BETHLEM HOSPITAL.		
REPORT,		
Number of Patients admitted	•• .	29
» discharged		29
" died		30
Number of Curables		30
" Incurables		30
» Criminals		30
	2 A	

CONTENTS.

BETHLEM HOSPITALcontinued.	
Number on the books, Jan. 1, 1867	30
Result of the extension of the Rules or Admission of Patients.	. 30
Great number of inmates suffering from General Paralysis	. 30
Large number in feeble health on admission	31
The urgent necessity of early treatment of the insane	31
Resident Students in the Hospital	31
Increase in the number of applicants for studentships	31
University of London receives certificates from the medica	1
officers of the Hospital, for the purposes of graduation	
Alterations in the Hospital on removal of the Criminal Building	
Dances, lectures, and out-door games for the patients	
Beneficial effects to the patients by excursions to the sea-side	
Cause of thankfulness that there has been no accident or suicide	9
during the year	33
TABLES,	
Patients admitted and discharged	35
Average number of Patients in the Hospital attending Chapel,	
and under restraint, during the last twenty-six years	36
Total number of curable patients admitted during 100 years,	,
ending the 31st December, 1866, with the amount of cures	
and deaths	36
Annual admissions, cures, and deaths of curable patients during	
the last forty-six years	37
Form of mental disease	38
Monthly admissions, cures, and deaths	38
Ages	39
Duration of disease before admission	39
Degree of education	40
Religious persuasion	40
Domestic condition	41
Residence	41
State of general health	42
Behaviour	42
Suicidal tendency	43
Number of previous attacks	43
Apparent or assigned cause of disease 44,	45

CONTENTS.

Bet	HLEM HOSP	ITAL-0	ontinu	ed.						Page
	Occupation	of curat	le pati	ients ad	mitted	durin	ng 1866			46
	,,	"					ed in 18			47
	,,	,,		dis	charg	ed une	ured in	1866		48
	33	"		wh	no died	d durin	ng 1866			49
	Particulars	of patie	ents w	vho died	l dur	ing 18	66, as 1	reporte	d to	
	Bethlem	Sub-Con	nmitte	e						50
	Return of e	mploym	ent, J	une 30,	1866					51
	Females em	ployed	on Jur	ne 30, 18	866					51
	Time in Ho	spital								52
	Patients cu	red								53
	Daily avera	ige nun	ber of	f patien	ts in	the H	Iospital	during	the	
	year 186	6								54
	Return of t	he incu	rable p	atients	now in	n the 1	Hospital		55,5	6,57
	Time the in	ncurable	patier	nts have	been	in the	Hospita	1		58
	Degree of e	ducation	a of in	curable	paties	nts in	the Hos	pital		58
DI	ETARY TA	BLE				••			59	9, 60
LIS	ST OF OFF	ICERS,	ATTI	ENDAN	TS, A	IND S	ERVA	NTS	61, 63	2, 63
	General acc	count of	receip	t and ex	pendi	ture fo	or the ye	ear 186	6.	*

General account of both Hospitals.

5


BRIDEWELL HOSPITAL. LIST OF OFFICERS AND SERVANTS.

	£	8.	à.
1 Surveyor	125	0	0
*1 Clerk, Receiver and Accountant	270	0	0
+1 Beadle	78	0	0
2 Clerk's Assistants, at £60 and £35	95	0	0
			-
	£568	0	0

* Lodged and furnished with coals.

† The Beadle has a suit of clothes, and a hat, with twenty-one shillings every year for shoes, and a great coat every three years.

	r	EXPENDI	TURE OF 1	BRIDE	DEWELL HOSPITAL, FOR THE YEAR ENDING \$1st DECEMBER, 1866. Cr.
	RECEIPT.			1866	
1866			£ s. d	Lodg. Folm.	Be Frenewas standing Reidentil Hamiltol air
Jan. 1	To Balance of Account andited to 31st December, 1865		4,094 19 104	275	by expenses astending bringwen noiphas, vic.
	To RENT, Rent-charges, Land Tax, and Insurance, viz			284	
	Arrears, 31st December, 1865, per audit	£1,407 19 5		282	2 Soap, Oil, and Candles, &c
	One Year's Rent, Land Tax, Rent-charges, &c., from Michaelmas, 1865, to Michaelmas, 1866	12,279 7 5		294	4 Salaries of Surveyor, Clerk, &c
	Overpaid	0 8 0		294	4 Wages of Beadle
				325	
		\$13,687 14 19		319	
		/		408	
	To Received, viz	/		326	6 " of Houses, &c
	Bridewell Procinct	/		324	4 Causal Expenses
		/		1994	1,495 1 7
	Holbern	/		328	
	Oxfordahire 496 1 3	/			Premiums of Insurance
	Kent 213 9 11	/			area Caarge to Year of 3C drages
	Rest-charges	/		330	0 Taxes and Rates
	£11,733 3 6		11,733 3 6	330	
				329	9 Superaneution Annuities
	Property Tax allowed	1		327	7 Witley School Building
	Allowances	/			Charges and Expenses attending King Edward's Schools-
	Arrears of Rent to Michaelmas, 1866, unpaid 31st December, 1866 1,767 8 2	1		392	2 Meat £626 14 1
		/		396	6 Bread and Flour 517 14 8
	£13,687 14 10			336	
				338	
				382 387	
				201	7 Beer
Ledge				390	0 Clething and Bedding
Fold	To Dryingands on Stock in the runne, viz			391	
23				352	2 Coals and Firewood 215 2 11
23	6.000 0 0,	280 5 0		353	
23	45.000 0 0, New 3 per Cent. Stock	1,350 0 0		393	
20.	, and the second s		1,630 5 0		1,518 8 10
				388 388	
				900	8 Salary of Schoolmaster, &c. Wages of Servants, &c 4 318 5 2
				395	5 Rent and Taxes
	To Casual Receipta,			398	
	Received for Transfer of Leases	2 0 0		397	
	Dilapidations at No. 12, New Bridge street			385	
	., Property Tax on Stocks, to April, 1866			371 386	
	" Alienation Fine from St. Thomas's Hospital	30 11 1	102 1 7	389	9 Superannourum Annunes 1. 1. 1. 1. 1. 1. 32 17 0
					6,378 4 5
					£20,339 6 10
			6,011 5 0		By Balance
30			160 3 6		
38	"Ropemaker's Work		100 0 0		
					A CONTRACTOR OF
			£ 23,731 18 51		423,731 18 56
			-		
					A. M. JEAFFRESON,
					Receiver, &c.
				1.1	
					We have a barrent advantiant law Paralized and tables to a sure by a second
				PL-3	We, whose names are hereunto subscribed, have Examined and Audited the preceding Account for the Year One Thousand
				Eigh	ight Hundred and Sixty-six, and find the same correct, and the Balance as specified, this Twenty-fourth d sy of January me Thousand Eight Hundred and Sixty-seven.
				Obe	ar Inonana Estar Londred and Officiation
					JOHN EDWARD JOHNSON, Treasurer.
					GEO. WARE,
					B. DREW,
					J. H. GOODHART.
				1	



CHAPLAIN'S REPORT, 1866.

To the Right Worshipful the PRESIDENT, the Worshipful the TREASURER, and the GOVERNORS of King Edward's Schools.

My LORDS AND GENTLEMEN,

I have the honour to present to you my Report for the year 1866.

During that year there were-

Admitted.				Disc	Discharged.								
Boys			53	Boys .			79						
Girls			37	Girls .	•	•••	37						
Tota	al		90	Total.			116						

Two of the boys admitted had been convicted of crime, and 4 destitute cases were admitted from the City of London on the recommendation of the Aldermen.

There were remaining in the Institution on the 31st of December last, 74 boys and 100 girls, making a total of 174 children.

The inmates discharged during the year have been disposed of as follows :---

BOYS.

To the Royal Navy	20
To the Army	11
To the Merchant Service	2
To situations in Trades	15
Returned to their Friends	31

GIRLS.

79

To situations as Domestic Servants	35
Returned to their Friends	2
	37

On the 13th of June, the Schools were examined by Her Majesty's Inspector, in the presence of several Governors. The following is the Official Report :--

"Examined the Schools. Considering the age at which

the children enter these Schools, mostly quite uninstructed, I think they pass a very creditable examination.

> (Signed) "E. CARLETON TUFNELL, "H. M. Inspector of Schools."

178 boys and 42 girls, former inmates of the Schools, attended before the Committee with certificates of good conduct from their employers, and received the customary reward of £1 each. 66 boys and 25 girls were rewarded for the first time; 53 boys and 12 girls for the second, and 59 boys and 5 girls for the third and last time.

The health of the inmates has been remarkably good, and their personal conduct as satisfactory as I could desire.

In my last Report, I alluded to the approaching removal of the boys to the new School at Witley, and I anticipated that it would have taken place at a much earlier period than has been found practicable. The necessary preparations for it, and the partial removal of furniture, diminishing the sleeping accommodation for the boys' side of the present building, has obliged the Committee to suspend fresh admissions for the last three months, except in very urgent cases. This circumstance will account for the comparatively small number of boys received during the past year. It is probable that the boys will be settled in their new home in the course of a very few weeks from the present date.

The near prospect of this event, and the many and unusual engagements in which it has involved me, will, I trust, be my excuse for the brevity of this Report.

I have the honour to be,

My Lords and Gentlemen, Your very obedient Servant,

EDWARD RUDGE.

Chaplain and Superintendent.

January 17th, 1867.

TABLES.

.....

. .

No. 1.

EXPENDITURE IN THE KING EDWARD'S SCHOOLS IN THE YEARS 1865 AND 1866.

	18	865.		18	66.	
	£	8.	d.	£	<i>s</i> .	d.
Meat	661	12	9	626	14	1
Bread and Flour	508	14	0	517	14	8
Potatoes, Oatmeal, &c	91	6	10	69	14	0
Milk	163	13	0	248	8	0
Cheesemongery and Groceries	638	11	6	683	14	2
Beer	106	11	9	93	0	11
						_
Total Cost of Provisions	2170	9	10	2239	5	10
Clothing and Bedding	828	16	8	977	10	3
Soap, Oil, Candles, &c	195	18	0	228		1
Coals and Firewood	214	3	3	215	2	11
Medicine	42	8	6	55	12	0
Furniture and Repairs	171	10	2	71	11	7
Salaries of Chaplain, Surgeon, &c	790	15	0	787	19	1
Wages of Schoolmaster, Servants, &c	327	15	0	358	5	2
Rent and Taxes	265	2	1	400	4	5
Printing and Stationery	41	3	6	64	0	0
Workmen's Bills for Repairs	154	12	7	118	0	2
Casual Payments and Sundries	9	2	4	90	16	6
Working Materials and Wages	20	0	9	0	0	0
Outfit of Inmates, and Gratuities	826	7	8	738	7	5
Superannuation Annuities	0	0	0	32	17	0
	£6058	5	4	6378	4	5
	stream timbers of		-			-

٩

Mile Mile <th< th=""><th></th><th>10 21</th><th>F </th><th>538</th><th>686</th><th>130</th><th>129</th><th></th><th>1183</th><th>1</th><th></th><th></th></th<>		10 21	F	538	686	130	129		1183	1		
Admitted Interface Maily Number In the House Interface Distribution 176 M. F. T.		con ce ir				-	-					
Discutations Discutations Discutations Discutations 176 min in the Housery. min in the Housery. Manited. Manited. 186 min in the Housery. min in the Housery. Manited. Manited. 186 min in the Housery. min in the Housery. Manited. Manited. 186 min in the Housery. min in the Housery. Manited. Manited. 196 min in the Housery. min in the Housery. Manited. Manited. 198 min in the Housery. min in the Housery. Manited. Manited. 198 min in the Housery. min in the Housery. Manited. Manited. 198 min in the Housery. min in the Housery. min in the Housery. Manited. 198 min in the Housery. min in the Housery. min in the Housery. min the Housery. 100 min in the Housery. min in the Housery. min in the Housery. min in the Housery. 100 min in the Houser. min in the Houser. min in the Houser. min in the Houser.		good 2 nd				1000	012		00 11			
Discretations Admitted. Discretations Admitted. 176 min in the Housery. min in the Housery. Marited. Marited. 186 min in the Housery. min in the Housery. Marited. Marited. 188 min in the Housery. min in the Housery. Marited. Marited. 196 min in the Housery. min in the Housery. Marited. Marited. 198 min in the Housery. min in the Housery. Marited. Marited. 198 min in the Housery. min in the Housery. Marited. Marited. 198 min in the Housery. min in the Housery. Marited. Marited. 198 min in the Housery. min in the Housery. min in the Housery. Marited. 198 min in the House. min in the Housery. min in the Housery. min in the Housery. 100 min in the Houser. min in the Houser. min in the Houser. min in the Houser. 101 min in the Houser. min in the Houser. min in the Houser. min in the Houser.		rviče					_		12 10			
Discretations Mainteed. Mainteed. Mainteed. Mainteed. 176 1.76 1.76 1.1		ande							6 124			rd.
Discretations Mainteed. Mainteed. Mainteed. Mainteed. 176 1.76 1.76 1.1		Rews						_				na
Discretation Discretation Discretation Total 1776 III IIII IIIII IIII IIII IIII IIII IIII IIII IIII IIII IIIII IIIIIIIIIIIIIIIIIIIIIIIIIIIIIIIIIIII			N			_	_		-		NO	Ste
Image: Section of the sectio			F	2198	1026		2.6		3471		AD	-
Image: Section of the sectio		Total.	Ä	959					1380		YP	
DISCHARGED. DISCHARGED. 17/6 17/6 17/6 17/6 17/6 11, pregrass 10, i the House on the 10, i the House on the 11, pregrass 10, i the House on the 11, i the House on the 11, pregrass 11, pregrass 11			M.	1236	691	16	42		2091			
Discretation Admitted 1176 1176 1176 In the House on the Nouse on the Nou			H	14	4	:	:		18	1. 1.		
Discretation Admitted Admitted 1176 1176 1176 1015 <td></td> <td>Died.</td> <td>A</td> <td></td> <td>63</td> <td>:</td> <td>:</td> <td></td> <td>6</td> <td></td> <td>GE</td> <td></td>		Died.	A		63	:	:		6		GE	
Discretation Admitted 1176 1176 1176 In the House on the Nouse on the Nou			M.	1-	68	:	:		6		OR	
Discretation Admitted 1176 1176 1176 In the House on the Nouse on the Nou			H	101	58	4	:	-	133	1	GE	
Discretes Averages Admitted 17/6 17/6 17/6 17/6 17/6 17/6 17/6 186 17/6 17/6 17/6 17/6 17/6 17/6 17/6 193 100<		or Imbecile.	F.	1000	12	1	:				-	
DISCRAMCER: Mily Number. Dality Number. 1176 N N N N N N N 1176 N N N N N N N N N 1176 N		\	M.	54	16	65	:		13			
DISCRAMCER: Mily Number. Dality Number. 1176 N N N N N N N 1176 N N N N N N N N N 1176 N			E	3	146	20	8		62	1		
Matrix Matrix Matrix Matrix Matrix 1176 Martined Martined Martined Martined Martined 1176 Martined Martined Martined Martined Martined 1186 Martined Martined Martined Martined Martined 1185 Martined Martined Martined Martined Martined 1186 Martined Martined Martined Martined Martined 118	ED.	CODCULIENCE	E.	the second s	and the second se	-	64	1	1000			
Matrix Matrix Matrix Matrix Matrix 1176 Martined Martined Martined Martined Martined 1176 Martined Martined Martined Martined Martined 1186 Martined Martined Martined Martined Martined 1185 Martined Martined Martined Martined Martined 1186 Martined Martined Martined Martined Martined 118	ARG	By request or	W.	the second s	8	13	31					
Matrix Matrix Matrix Matrix Matrix 1176 Martined Martined Martined Martined Martined 1176 Martined Martined Martined Martined Martined 1186 Martined Martined Martined Martined Martined 1185 Martined Martined Martined Martined Martined 1186 Martined Martined Martined Martined Martined 118	SCH.		H		-	1	:		10-10-10-10-10-10-10-10-10-10-10-10-10-1			
Mainteer Mainteer Mainteer Mainteer Mainteer Mainteer Mainteer Mainteer	DI	Absconded.	-			:			1000	-		
Ministration Ministration Ministration Ministration 1176 1176 1176 1176 Admitted. 1186 1176 1176 Ministrations Admitted. 1186 1176 1176 Ministrations Admitted. 1186 1176 1176 Ministrations Admitted. 1186 1136 1136 1136 Ministrations 1196 11 11 Ministrations Ministrations 1195 101 200 233 kos 233 kos 233 kos 233 kos 135 100 100 200 53 53 133 133 135 100 100 200 53 23 23 23 135 100 100 23 23 23 23 23 23 11 11 11 11 11 11 11 11 11 11 11 216 213 23 23 <td></td> <td>1 million</td> <td></td> <td>12</td> <td>15</td> <td></td> <td></td> <td>5.5</td> <td>40</td> <td></td> <td></td> <td></td>		1 million		12	15			5.5	40			
Mile Mile <th< td=""><td></td><td></td><td>_</td><td></td><td>69</td><td>8</td><td>-</td><td></td><td></td><td></td><td></td><td></td></th<>			_		69	8	-					
Maily Namber, In the House on the In the House. Maily Namber, In the House. Maily Namber, In the House. Maily Namber, In the House. Maily Namber, In the House. Maily Namber, In the House. Maily Namber, In the House.	1	Expelled.			64		-					
Mile Mile <th< td=""><td></td><td>2 2 2 2 2</td><td></td><td></td><td></td><td>-</td><td>-</td><td></td><td>-</td><td></td><td></td><td></td></th<>		2 2 2 2 2				-	-		-			
Mily Normber. Mily Normber. Mily Normber. Maily Normber. If G Mily R. T. Mily R. T. Miletad K sections. Iss Ious of the louse on the line flows store s		1		-	To an o		-	-	-			
Mily Number. Mily Number. Mily Number. Dality Number. ITG Mily Rumber. Itgs Mil F. M. F. M. Itgs Mil F. M. F. M. F. M. Itgs S9 101 Mil F. M. F. T. M. F. T. Iss 100 100 200 333 1005 3402 333 1005 3402 333 1005 3402 333 1005 3402 333 1005 3402 333 1005 3402 333 1005 3402 333 1005 3402 333 1005 3402 333 1005 3403 100 <		"Den Right		0					-	-		
Minimplet. Minimplet. Maily Number. Maily Number. Minimplet. Maily Number. Minimplet. Minimplet.		[a	_	,	1		-	-	-	-		
Mile Mile Montheet. In the House on the Mile Number. Mile Mile Mile Number. In the House Mile Nine Mile Nine In the House Mile Nine Nine Nine Nine In the House. Mile F. T. Mile F. T. In the House. See 533 See 533 See 57 See 57 See 57 See 57 In the House. T. T. Mile F. T. Mile F.			-	-					1			
Mily Normber. Mily Normber. Dality Normber. In the House on the Ist January. Mily Normber. Mile R. T. Mile R. T. Mile R. T. Mile R. T. <td></td> <td>to Situations.</td> <td></td> <td>0 135</td> <td></td> <td></td> <td></td> <td></td> <td>3 237</td> <td></td> <td></td> <td></td>		to Situations.		0 135					3 237			
Milly Number. Main Price House on the Intervence. In the House on the Intervence. Milly Number. 176 186 Average on the Intervence. 195 Admitted. 195 101 200 77 54 131 195 99 101 200 77 54 131 195 100 200 77 533 1023 5403 195 100 100 200 73 37 90 2165 1430 11 the House. 2163 3471 1		Outfitted & sent							1022	-		
Minimplet. Minimplet. Average Dality Number. Minimplet. 176 Minimplet. 176 Minimplet. 135 Minimplet. 186 Minimplet. 195 101 195 101 195 101 195 101 195 101 195 101 196 101 197 11 198 101 199 101 199 101 199 101 199 101 199 101 199 101 199 101 199 100 190 174 100 174 100 174 100 174 100 174 100 174 100 174	-					_	12		-	1		1
Minimplet. Minimplet. 176 Minimplet. 186 In the House on the list January. 195 101 195 101 196 11 195 101 196 101 196 101 196 101 196 100 196 101 197 11				6 240	3 102				364	3471		
Minimplet. Minimplet. 176 Minimplet. 186 In the House on the list January. 195 101 195 101 196 11 195 101 196 101 196 101 196 101 196 100 196 101 197 11	1	.bestimbA		6 105					5 148	1 1380	-	
Milly Normber. Ithe House. In the House.			N	134	8	4			216	200	12	
			H	:	:	200	-					
	In the House on the		Ä	:	:			100			-	
			M.	:	:	66	100	2		ges .		
				176	186	195	185	:		Dischar	the Hou	
	-	Years.		ES years ending Dec. 3l, 1858	1859 to 1864, nelusive	1865	1866	1867		Total	In	

No. 2.

GENERAL RETURN, from October, 1830, to 31st December, 1866.

13

No. 3.

ADMISSIONS.

Years.	Brid Hos				or	isons rison	H	ospi	tals.	1	Home	•	Total.		
	м.	F.	т.	м.	F.	т.	м	F.	Т.	м.	F.	т.	м.	F.	т.
From 1830 to 1839 inclu- sive.	73	55	128	69	46	115	1	67	68	66	101	167	209	269	478
1840 to 1849 inclu- sive.	}146	39	185	47	41	88	2	10	12	158	235	393	353	325	678
1850 to 1859 inclu- sive.	} 40	11	51	287	77	364	1	1	2	612	432	1044	941	521	1462
1860				16	4	20				142	59	201	158	63	221
1861				5	2	7	1	3	4	113	48	161	119	53	172
1862				5	1	6	2		2	104			111		
1863				3		3				80	57	137	83		140
1864				2		2				67	48	115	69		
1865						1				76			1 1 1 1 1	54	118339
1866				2		2				51	37	88	53	37	90
	259	105	364	437	171	608	7	81	88	1469	1123	2592	2173	1480	3653

GEORGE H. HAYDON,

Steward.

No. 4.

Тне	BI-M	MONTHLY REPORT FROM 14TH TO 28TH DE	CEM	BER,	1866.
			M.	F.	Total.
Numbe	er of I	Inmates remained last Report	74	100	174
			74	100	174
		Royal Navy			
		Army			
		To Situations			
Discha	arged				
Distin	abea	At own request			
		Absconded			
		Discharged by Committee			
		Through Illness			
		Remaining	74	100	174
serv Attend Absen Gate-l	ices, a ling s t, Sic keeper	n trades, needlework, domestic and other and attending school daily or periodically cchool onlyk	30 44 	100	130 44
Moni	tors.		74	100	174
M.	F.	OCCUPATIONS.			
3		Tailors	13		
3		Shoemakers	14		
		Bakers			
1		Hall	2		
1		Messenger	1	1	
	2	Needlework		65	
	1 6	Kitchen		6	
		Laundry and Washing		20	
	i	Household		4	
		Officers' service Superintendents (De- puty)		2	
1 23	1.00	puty)		2	
	•:	Schoolmaster			
4	1	Attending school	44		
		Gatekeeper		1	
12	12		74	100	174

						_	_	_		
		and unit on a	I.	:	anall	3	102	69	:	174
		Total.	F.	:		1	51	48	:	100
			M.	:	anter	61	51	21	:	74
		-	T.	:		:	8	1	:	6
	9	-	F.	:		:	8	1	:	6
			м.	:		:	:	:	:	:
			Т.	:		1	8	9	:	15
	2		F.	:	-	1	80	9	:	15
		-	M.	:		:	:	:	:	:
			Τ.	:		1	15	11	:	27
	4		F.	:		:	9	00	:	14
			М.	:		1	6	3	:	13
	-		T.	:		::	25	21	:	46
-	3		F.	:		:	13	16	:	29
			M.	:	ion	:	12	2	:	17
		ning, ead- ing, &c.	Τ.	:		:	29	18	:	47
	24	proacl rds p yrin R Writ Writ inetic	F.	:		:	16	17	:	33
1		Approaching towards profi- ciencyin Read- ing, Writing, Arithmetic,&c. in the first de- grees.	M.	:		:	13	1	:	-14
			F. T.	:	i lare	1	17	12	:	30
	I	Trades, Service.	0.000	:		:	:	:	:	:
-		, v	M.	:		1	17	12	:	30
	Number of Classes.	Descriptions. $\left\{ \begin{array}{l} M \\ F \end{array} \right\}$		Number of Teachers in each Class	DISTRIBUTION OF INMATES.	Under 12 years of age	12 to 14	14 to 16	Upwards	

No. 4--(continued) State of School.

16

	Church Service.	- I	:	:	:	:	1 :
101	Learning Singing 1	N	-	10	4	:	15
-		41	:	•	•	:	1 .
M.	Untaught.		:		÷	•	1 :
HIS		F. M.	-	22	15	:	38
CHURCH CATECHISM.	Perfect. Learning.	_			3		1 7
CI		F. M.		67	33	:	02
0	Perfect.	W.	61	50 29	18		70 62
·Áu	Learning Geograp	F.	:	:	:	:	1 :
		M.	63	50	20	:	72
	ungur gummor	À	:	35	11	:	16
.vrotsiH	Learning English I	M.	-	29	13	:	43
	Untaught.	F.	:	:	.:	:	1 :
TIC		W.	:	:	:	:	1 :
ME	Learning.	A.	-	16	-	:	24
HT		M.	-	6	ŝ	:	15
ARITHMETIC.	Rules.	A.	:	35	41	:	19
	The Four First	W.	-	42	16	:	59
	Untaught.	- 24	:	:	:	:	1 :
		M. F	:	:	:	:	1 :
WRITING.	Large and small Hand. Large Hand only. Learning.	F.	-	00	Ч	:	3 10
		M.	:	-	01	:	-
		F.	:	80	9	:	14
1		W	-	Ξ	3	1	15
		-	:	35	141	:	1 10
		M.		39	16	:	56
	Untaught.	H.	:	:	:	:	1 :
		F. M.	:	:	:	:	1 :
.9	Learning.	A	-	5 16	1		7 24
READING.		F. M. F. M.	:		2	:	
RA	Indifferently.	-	:	110	7 24	:	4
*		N	-	10		:	10
	Fluently.		:	30 16 16 19	12 17	:	43 33 24 43
		w.		3	H	:	14
			Under 12 years	12 to 14	14 to 16	Upwards	
							A REAL PROPERTY AND ADDRESS OF
	Of dull Intellect.	M. F.	:	:	:	:	1 :

No. 4. -continued.

DEGREES OF ACQUIREMENTS.

KING EDWARD'S SCHOOLS.

17

EDWARD RUDGE, Chaplain-Superintendent.

No. 5.

Dr.

ROPEMAKER'S ACCOUNT FOR 1866.

		1	8	6	6
1	0	ŧ	L		

866.		£	8.	d.	
Jan.	Stock on hand	33	18	1	
	Materials, Flax, Hemp, and Petty Cash payments	50	19	4	
		£84	17	5	
	Stock on hand Dec. 31st, 1866	0	0	0	
	a second s	£84	17	5	
	Wages and Maintenance of Ropemaker	22	10	0	
	Journeymen's Wages	29	10	0	
	Incidental expenses	2	10	0	
	a la ser a ser				
		£139	7	5	

No. 6.

. . . .

-	-		
	r - 3		
		100	
	1	1	

41	6	11
173	7	0
£214	13	11
40	1	8
£174	12	3
90	0	0
65	0	0
10	0	0
5	14	8
	$ \begin{array}{r} 41 \\ 173 \\ \pounds214 \\ 40 \\ \pounds174 \\ 90 \\ 65 \\ 10 \\ \end{array} $	$\begin{array}{ccc} 65 & 0 \\ 10 & 0 \end{array}$

£345 6 11

No. 5.

		(Or.
ROPEMAKER'S ACCOUNT FOR 1866. 1866.	£	8.	d.
By amount credited for ropes, twine, mats, &c., 1866		1	
Ditto received for old tools, &c	7	0	0
Ditto goods for King Edward's Schools	6	7	3
Ditto Bethlem Hospital	16	10	2
Loss on the year	22	8	10

.

£139 7 5

No. 6.

		(1.	
SHOEMAKER'S ACCOUNT FOR 1866.			,	
		8.	d.	
Boots and Shoes supplied to Bethlem with repairs	50	15	2	
Ditto ditto King Edward's Schools	294	11	9	
AMOUNT OF WORK DONE.				
Made. Repaired.				
Men's boots and shoes. pairs 34 137				
Women's ditto , 21 32				
Pairs of strings 23 doz.				
Straps with locks 1 "				
Boys' boots and shoes pairs 115 729				
Girls' ditto ditto ,, 369 843				
Strings 151 doz.				

£345 6 11

19

No. 7.

n	40	
$\boldsymbol{\nu}$	1	•

TAILOR'S ACCOUNT FOR 1866.

	æ.	8.	d.
Stock on hand Jan. 1st, 1866	302	2	3
Goods received during the year, and petty cash payments	310	0	9
and a second	612	3	0
Stock on hand December 31st, 1866	231	19	4
	380	3	8
mailed Wares and Maintanance	90	0	0
Tailor's Wages and Maintenance Journeymen Tailors' Wages	242	19	6
Coals, Chandlery, Light, and incidental Expenses	12	0	0
Profit on the year	. 19	6	9
	£744	9	11

. .

,

No. 7.

Cr.

TAILOR'S ACCOUNT FOR 1866.

		£	8.	d.	
Clothes supplied to Bethlem with the repairs,	(patients)	152	6	0	
	(servants)	130	4	0	
Ditto King Edward's Schools		461	19	11	
Ditto Bridewell		0	0	0	

£744 9 11

AMOUNT OF WORK DONE DURING THE YEAR.

	Made	Repaired.
Coats	66	126
Jackets	206	1048
Waistcoats	290	1021
Trousers	335	1531
Frocks	34	27
Night Dresses	11	37
Pairs of Braces	203	-
Double blankets	-	11
Linen Jackets	6	
Hammocks		187
Stripes	20	-
Rugs	-	57

No. 8.

FEMALES' NEEDLEWORK, 1866.

NEW WORK.

1

			<i>s</i> .	<i>d</i> .	£	8.	d.
347	Shirts		at 0	6 each.	8	13	6
262	Chemises and Nightgow	ns	,, 0	4 ,, .	4	7	4
170	Petticoats .		,, 0	3 ,, .	2	2	6
123	Collars		,, 0	3 " .	1	10	9
530	Pairs of Stockings run an	d m	arked 0	2 per pair	4	8	4
767	Handkerchiefs .		,, 0	1 each.	3	3	11
682	Aprons and Pinafores		,, 0	2 ,, .	5	13	8
274	Gowns		,, 2	0 ".	27	8	0
358	Towels and Dusters		,, 0	$0\frac{1}{2}$, .	0	14	11
937	Pairs of Boots bound		,, 0	$1\frac{1}{2}$ per pair	5	17	11
383	Sheets and Table-cloths	•	,, 0	1 each .	 1	11	11

REPAIRS.

		- 7	
100		d	
8		6.60	

11,12	9 Handkerchief	s, Apro	ns, Pina-									
	fores, Towe	ls, Tab	le-cloths	3								
	and Stockin	gs		,,	0	1	each	•	•	46	7	5
3,35	6 Sheets .			,,,	0	11/2	"	•	•	20	19	6
2,61	7 Chemises and	Caps		,,	0	1	33	•	•	10	18	1
1,57	6 Gowns .			,,	0	3	,,	•	•	19	14	0
2,54	1 Petticoats			,,	0	$1\frac{1}{2}$	33		•	15	17	71
1,56	3 Sheets	•	•	"	0	2	"	·	•	13	0	6
									£	192	9	1
	Es	timated	Cost of	M	late	erials	5	•		31	9	1
												-

No. 9.

SUMMARY OF PROFITS ON TRADES AND NEEDLEWORK.

	£	8.	d.
Profit on Ropemaker's Account	. 0	0	0
Ditto on the Tailor's Account	. 19	6	9
Ditto ditto Shoemaker's Account		14	8
Ditto ditto Girls' Needlework		0	0
	£186	1	5
Losses on Ropemaker's Account £22 8 10			
Ditto Tailor's Account 0 0 0			
Ditto Shoemaker's Account 0 0 0			
•	22	8	10
Total Profits	£163	12	7

KING EDWARD'S SCHOOL,

No. 10.

DAILY OCCUPATION OF THE INMATES.

Hours of Rising.

Six o'clock in the summer months, and not later than 7 o'clock in the winter months.

After private prayer in each dormitory, washing, dressing, &c.

On Week-days.

Until 8 o'clock.—The Trades-boys to be employed at their Trades, and the School boys in making the beds, and sweeping and cleaning the dormitories and other apartments on the male side. The girls selected for employment in the Laundry and Kitchen, and in Household Work, to be engaged in their particular occupations, and the rest in making beds, and sweeping and cleaning the dormitories and other apartments on the female side.

From 8 to 9 o'clock .- Prayers, breakfast, and recreation.

From 9 to 1 o'clock (except Saturdays)--Trades-boys at their trades from 9 to 12, and in School from 12 to 1, except three boys employed as bakers, who shall attend School two hours every afternoon.

School-boys in school from 9 to $\frac{1}{4}$ before 12 o'clock, and in occupation from 12 to 1 under the Arts-masters, as the Superintendent shall direct.

Girls selected for particular employments to be at their respective occupations from 9 to 1 o'clock, as the Matron shall direct; and on alternate days at school during the same hours.

From 1 to 2 o'clock-Dinner and recreation.

From 2 to 6 o'clock (except Saturdays)—Trades boys at their trades. School-boys at school from 2 till 5 o'clock, and from 5 till 6 o'clock in occupation, as the Superintendent shall direct.

Girls selected for particular employments to be at their respective occupations, and the rest at needlework, from half-past 2 till 5 o'clock, and in occupation from 5 till 6 o'clock, as the Matron shall direct.

From 6 to 73 o'clock-Supper and recreation.

From 7ª to 8 o'clock-Prayer.

8 o'clock-Bed-time.

On Saturdays.

No school to be kept, either in the morning or afternoon, and no trades-boys to be required to work at their trades after 12 o'clock. The inmates on this day to be engaged in cleaning the establishment, assorting and distributing clean linen, using the bath, and in such other occupations as the Superintendent and Matron shall respectively direct. The recreation of the inmates to be, when the weather will permit, in the airing grounds, and at other times in the day-rooms, which are to be provided with suitable books for amusement and instruction.

On Sundays.

Until 8 o'clock—The inmates to be occupied in making beds, changing linen, and delivering up all that is dirty, and preparing for the proper spending of the day.

From 8 to 10 o'clock-Breakfast, and walking in the airing-grounds, when the weather will permit.

From 10 to 11 o'clock—In school-rooms, reading the Lessons for the day, repeating Catechism, and answering questions on scriptural subjects.

24

From 11 to 1 o'clock—In Chapel for Morning Service and Sermon. 1 o'clock—Dinner.

11 to 31 o'clock-In the day-rooms and airing-courts.

31 o'clock-Afternoon Service in Chapel, and Sermon.

7 o'clock-Supper.

8 o'clock-Bed-time.

No. 12.

DIETARY TABLE.

BREAKFASTS.

	QUANT	ITIES.
	Class 1.	Class 2
	oz.	oz.
Daily Milk and Water, and Bread	6	5
Butter	1	1
DINNER.		
Sunday Boiled Beef	6	5
Bread	4	4
Potatoes or other Vegetables.		-
Monday Baked Batter Pudding	8	8
Bread	4	4
Cheese	1	1
Tuesday Mutton, Boiled or Roasted	6	5
Bread	4	4
Potatoes or other Vegetables.		
Wednesday . In Summer, Baked Rice Pudding	7	7
In Winter, Soup with Peas, Rice,		
Barley or Lentiles.		
Bread	6	6
Thursday Boiled Suet Pudding	8	8
Bread	4	4
Cheese	1	1
Friday Same as Tuesday.		

Friday Same as Tuesday.

	QUAN	TITIES.
	Class 1.	Class 2.
Saturdays Rice Milk.	oz.	oz.
Bread	4	4
Butter	1 .	1
Mable Deer (hand) J. 1. 1. 10		

Table Beer, (boys) daily, half a pint for Dinner, and half a pint for Supper.

Class 1, comprises all the boys above fourteen years of age.

Class 2, all the girls, and such boys as are under *fourteen* years of age. The Meat is reckoned in weight after it is cooked.

SUPPERS.

Daily	Bread	6	6
	Cheese	11	11
-	Table Beer, half a pint for boys only.		

The six Kitchen Girls have Tea daily, at four o'clock. Twenty Laundry Girls have Tea on Monday and Tuesday. Three Mangling Girls daily.

Instead of Beer for Supper, the Girls have one pint of Cocoa daily.

Servants and Artsmasters, daily three quarters of a pound of meat (cooked). Potatoes or other Vegetables. Beer, one quart. Three quarters of a pound of butter, one pound of cheese, eight pounds of bread per week (if required). Two pounds of flour once in three weeks (Artsmasters). Two ounces of tea, one pound of raw sugar per week.

The Female Monitors to dine together, apart from the other children, and at a different time, their dinner being cooked separately, when practicable, by the monitors themselves in rotation, for the purpose of increasing their experience in cooking as practised in private families, but being in accordance with the diet allowed, except on Saturdays, when it shall be Meat-pie.

KING EDWARD'S SCHOOLS. LIST OF OFFICERS AND SERVANTS.


		Charlein and Characistan Jant (including allowance for	£	8.	a.	
	1	Chaplain and Superintendent (including allowance for		~	0	
-		house)	500	0	0	1
	•1	Surgeon	20	0	0	
1	+1	Clerk	30	0	0	
2	*1	Steward's Clerk	40	0	0	
1	+1	Deputy Superintendent	100	0	0	
-	1	Matron	120	0	0	
-	+1	Schoolmaster and Organist	120	0	0	
1	11	Schoolmaster's Assistant (boarded and lodged)	45	0	0	
-	1	Shoemaker	50	0	0	
*	1	Assistant ditto 25s. per week	65	0	0	
11	1	Tailor	50	0	0	
*	1	Assistant Tailor	70	4	.0	
1	1	Schoolmistress	70	0	0	
I	11	Sewing Mistress (boarded and lodged)	25	0	0	
		Cook (boarded and lodged)	20	0	0	
1	1	Laundress (boarded and lodged)	20	0	0	
1	11	Assistant ditto (boarded and lodged)	8	0	0	
1	†1	Gate Portress	6	10	0	
1	1	Drill Sergeant &c. (boarded and lodged)	45	0	0	
		Chapel Clerk	5	0	0	

£1409 14 0

- * Neither boarded nor lodged.
- + Lodged only.

‡ In addition to board and lodging, have each a suit of clothes and a hat per annum. || Boarded and lodged.

Note-The Ropemaker and his Assistant left in 1866.



REPORT.

To the Right Worshipful the PRESIDENT, the Worshipful the TREASURER, and the GOVERNORS of the Royal Hospital of Bethlem.

MY LORDS AND GENTLEMEN,

I have the honor to place before you a Report of the proceedings in Bethlem Hospital during the year 1866, accompanied by the usual Statistical Tables.

During the past year one hundred and eighty-seven patients were admitted into the curable establishment, one hundred and ninety-seven were discharged, and nine-

teen died, which, compared with the Tables for the year 1865, shows a decrease of eight in the admissions, an increase of fifty in the discharges, and a diminution of three in the deaths.

On the first day of January, 1867, two hundred and forty-eight patients remained on the books of the Hospital, classed in the following order :—

Curables		 	 	190
Incurables	1.1	 1.1	 	57
Criminals		 	 	1
Total		 	 	248

The extension of the rules regarding the admission of patients has been fully acted up to during the past year, and no application has been refused where the disease had not lasted for more than twelve months. This may, perhaps, account for the great number of inmates suffering from General Paralysis now in the Hospital, but it can hardly be denied that this form of disease appears to be on the increase. In several instances the symptoms, at first obscure, have become fully developed since admission, but in every case the benefits of the Institution are given for at least twelve months, and the Sub-Committee have frequently, on my recommendation, extended the time of residence in the Hospital to a much longer period.

During the past year a large proportion of the patients were in feeble health at the time of their admission. Three were in such an exhausted condition that they were never able to leave their beds, and were only kept alive by most unremitting care. Two sank within a few days, and the third on the sixteenth day after admission.

The urgent necessity of early treatment cannot be insisted upon too often. Through the mistaken kindness of friends, the removal of the patient is frequently postponed, until when brought to the Hospital all reasonable hope of recovery has passed away.

Since November 1, 1865, there have been two Resident Students in the Hospital. There can be no doubt but that these Studentships will prove a great boon to younger members of the profession, especially those who intend to devote themselves to the study of psychological medicine.

In the first instance there were only three candidates. In November, 1866, nine qualified men, several of them having taken honours at the London University, sought the appointments.

In June last a letter was received from Dr. Carpenter, Registrar of the University of London, stating that the University would receive certificates from the medical staff of this Hospital for the purposes of gradua-

tion in medicine. When this becomes more widely known it is to be expected that many will avail themselves of the privilege of studying under favourable circumstances the diagnosis, treatment, and pathology of this most important branch of medicine.

The alterations in the Lower Galleries, suggested by your late respected Resident Physician, on the removal of the criminal buildings, are now completed. The additions of a Workroom on the female side, and a Reading Room on the male side, are great improvements, and tend much to increase the comfort and wellbeing of the patients in these wards.

The daily routine of the Hospital has continued much the same as in former years. Frequent dances, meetings for lectures, music or singing, have served to pass the winter evenings in a most agreeable manner. In the summer we have had outdoor games—cricket, bowls, croquet,—and very frequent excursions beyond the walls of the Hospital.

I may here call especial notice to the Excursions to the Sea-side, the benefits of which have this year, through the liberality of the Committee, been extended to nearly forty patients. It is impossible to estimate too highly the beneficial effects they have produced, more especially on many who, though on the Incurable List, and unable to be entirely freed from the moral discipline of the Hospital, are yet, in their lucid intervals keenly alive to the kindness that allows them to anticipate so agreeable a change in their usual daily life and occupations.

It is a great cause of thankfulness that another year has passed without suicide or serious accident of any kind, and I must here express my gratitude to my medical colleague, and the other officers of the Hospital, who, by their cordial and ready co-operation have assisted so much in lightening the duties of my office.

In conclusion, I beg sincerely to thank the President, Treasurer, and other members of the Committee for their kindness and consideration during the past twelve months.

My best endeavours shall be given to secure their confidence, and to maintain the high reputation of the Hospitals.

> I have the honour to be, My Lords and Gentlemen, Your very obedient servant,

> > W. RHYS WILLIAMS.

C

Bethlem Hospital,

January 26th, 1867.

INDEX TO TABLES.

٩.

No.		Page.
1	Patients admitted and discharged	35
2	Average number of patients in the Hospital, attending	
	chapel, and under restraint, during the last twenty-	
	six years	36
3	Total number of curable patients admitted into Bethlem	
	Hospital during 100 years, ending the 31st Decem-	
	ber, 1866, and the amount of cures and deaths	36
4	Annual admissions, cures, and deaths, of curable	00
	patients during the last 46 years	37
5	Form of mental disease	38
6	Monthly admissions, cures and deaths	38
7	Ages	39
8	Duration of disease before admission	39
9	Degree of education	40
10	Religious persuasion	40
11	Domestic condition	40
12		41
12	Residence.	41 42
	State of general health	42
14	Behaviour	42 43
15	Suicidal tendency	
16	Number of previous attacks	43
17	Apparent of assigned causes	44, 45
18	Occupation of curable patients admitted during 1866	46
18	" " discharged cured in 1866	47
18	" " discharged uncured in 1866	48
18	" , who died in 1866	49
19	Particulars of patients who have died during the year	in mail and
	1866, as reported to the Bethlem Sub-Committee	50
20	Return of employment, June 30th, 1866	51
21	Females employed on June 30th, 1866	51
22	Time in Hospital	52
23	Patients cured	53
24	Daily average number of patients in the Hospital	
	during the year 1866	54
25	Return of the incurable patients now in the Hospital 55	, 56, 57
26	Time the incurable patients have been in the Hospital	58
27	Degree of education of incurable patients in the Hospital	58

No. 1. Patients Admitted and Discharged.

				BEI		EM E	105		aL.		_			
		т.	277	187	464	119	6 :	: :			:		246 246	464
1000	Total.	4	156	107	263	70	4		-	1297	:	: ∞	2 138.	263
	L	м.	121	80	201	49	10	;	:		:	:=	::	201
-	:		-	:	1	-	: :	: 2	:		:	::	:-	-
1.1.27	Criminals.	P.	-	:	-		: : -	-	•		:	::	:-	-
1866.	Cri	м.	:	:	:	:	::		:		:	::	::	1:
During 1866.	es.	H	59	:	59	:	: :	: :	:	-	:	: 64	::	59
Du	Incurables.	ъ.	31	•:	31	:	::		:		:	:•	31:	31
	Inc	м.	28	:	28	au anti	: :		:	14	:	: 64	26	28
		÷	212	187	404	011 09	0	:	:		:	::	2 188	404
	Curables.	P.	124	107	231	20	. *	:	:		:	: ∞	2 106	231
	Cu	м.	93	80	173	6	9 ×9	:	:		:	:6	:83	173
		T.	200	11225	11425	5554 9219	343	10	12		498	873	6 271	11425
	Total.	P.	102	6447	6549	3432	193	99	3		59	415	2 154	1000
usive.		м.	98	4778	4876	2122	150	10	10		439	458	4 4 117	4875
5 incl	8.	÷	50	736	786	139		:	:		490	6 140	:-	786
1 186	Criminals.	à	6	114	123			:	:		20	24 1	:-	123
0 and	Crin	м.	4	622	663	102	• :	:	:	1	437	116	::	1
rs 185	les.	÷	69	239	308	ę, .	44			1	:	151	:69	1000
Yea	Incurables.	ъ.	41	129		32	20	:		2305. 2019	:	: 83	31:	170
in the	Inc	м.	28		138 170	10	: 57	2	:		:	1 69	28:	138
Between the Years 1820 and 1865 inclusive.		÷	81	10250 110	10331	5373	208	och	96		64	1 582	6 211	10331 138 170
	Curables.	·4	53	6204	6256	3363	172	420 Re	ß			309	2 122	6256
UPP I		м.	29	4046	4075	2010	126	030	16	ra/S	63	273	4 89	4075
	100	Remained in Hospi- 7	tal 1st Jan. 1820, including those out	on leave or absence) Admitted during the years 1820 to 1865	Iliciusive	Discharged- Cured	For special reasons.	Having been sent out	and no account since received of their	state of mind	of the Secretary of State	Escaped	Image: A start of the	

BETHLEM HOSPITAL.

No. 2.

AVERAGE N	UMBER OF PA	TIENTS in the	HOSPITAL, attending	g Chapel, and
	under restraint.	, during the la	ast Twenty-six years.	

During the Years	Number of Patients.	Sunday Chapel Attendance.	Weekly average of Patients under restraint.						
$\left. \begin{matrix} 1841\\to\\1850 \end{matrix} \right\}$	382	*113, or 29 per cent.	2 per cent.						
$\left. \begin{matrix} 1851\\to\\1860 \end{matrix} \right\}$	345	166, or 48 per cent.	None.						
1861	344	192, or 55 per cent.	None.						
1862	327	180, or 55 per cent.	None.						
†1863	333	177, or 53 per cent.	None.						
†1864	263	131, or 49 per cent.	None.						
1865	255	126, or 49 per cent.	None.						
1866	254	120, or 47 per cent.	None.						

AVERAGE DAILY NUMBER OF PERSONS EMPLOYED.

Males 90 Females 79

169

* Attendance partially suspended during the enlargement of the Chapel in the Years 1844, 1845 and 1846.
† Criminals being removed during the Years 1863 and 1864.

78.7	0.	0
- 124	0	
		0.

TOTAL NUMBER OF CURABLE PATIENTS admitted into BETHLEM HOSPITAL during One Hundred Years, ending the 31st December, 1866, with the amount of Cures and Deaths.

Total number of Patients admitted	19,652.
Discharged cured	8,744 or 44.49 per cent.
Died	1,326 or 6.79 per cent.

No. 4.

ANNUAL ADMISSIONS, CURES, and DEATHS OF CURABLE PATIENTS during the last Forty-six years.

V		dmitte	d		Cured.			Die	1.
Years.	М.	F.	T .	м.	F.	т.	м.	F.	т.
From 1821 to 1830 inclu- sive.	686	995	1681	303	488	791	37	40	77
1831 to 1840 inclu- sive.	983	1462	2445	463	816	1279	58	62	120
1841 to 1850 inclu- sive.	}1191	1855	3046	639	1008	1647	76	94	170
1851 to 1860 inclu- sive.	} 784	1311	2095	426	732	1158	68	72	140
1861	60	106	166	27	67	94	6	9	15
1862	71	92	163	32	48	80	6	4	10
1863	64	103	167	36	56	92	5	7	12
1864	'71	116	187	33	49	82	5	6	11
1865	83	102	185	40	60	100	8	10	18
1866	80	107	187	49	70	119	9	8	17
	4073	6249	10322	2048	3394	5442	278	312	590

No. 5.

FORM OF MENTAL DISEASE.

Admi	tted	1		Discharged.									
Admi	cu		-	1	Cure	ed.	U	ncur	ed.	Died.			
	M .	F.	T.	M.	F.	(T.	M.	F.	T.	M.	F.	T.	
Acute Mania	35	42	77	30	28	58	2	10	12	3	2	5	
Chronic Mania Recurrent or 1	1	1	2				13	11	24	1		1	
Intermittent }	4	6	10	1	1	2							
Mania] Acute Melan- cholia }	23	34	57	14	27	41	5	11	16		4	4	
Dementia	8	5	13	4	1	5	5	8	13	2		2	
Puerperal Mania		19	19	1	13	13					1	1	
GeneralParalysis	9		9				3	1	4	3	1	4	
	80	107	187	49	70	119	28	41	69	9	8	17	

No. 6.

TIME OF ADMISSION	and DISCHARGE	OI CURABLE LATIENTS.

Admit	fort			Discharged										
Admit	icu.				Cure	ed.	U	Uncured.			Died.			
	М.	F.	т.	М.	F.	Т.	M.	F.	т.	M.	F.	T.		
January	7	14	21	3	6	9	4	5	9					
February	7	6	13	2	4	6	1	5	6	1		1		
March	9	6	15	9	8	17	3	2	5	1	1	2		
April	7	8	15	4	3	7	3	1	4		1	1		
May	6	16	22	5	6	11	1	7	8					
June	7	11	18	4	4	8	1	5	6	1	1	2		
July	6	6	12	4	4	8	4	4	8		1	1		
August	3	5	8	2	8	10	3	3	6	1		1		
September	4	7	11	1	7	8	0	6	6	1	1	2		
October	4	5	9	9	7	16	4	1	5	1	1	2		
November	9	16	25	2	4	6	3	1	4	1	1	2		
December	11	7	18	4	9	13	1	1	2	2	1	3		
	80	107	187	49	70	119	28	41	69	9	8	17		

N	0		7	
11	U	٠		

		1999		AGES			Disc	har	ged.				
Admit	ted.	1	-		Cur	ed.		ncui		1	Died.		
Land Land	M.	F.	T.	М.	F.	Т.	M.	F.	T .	M.	F .	T.	
Under 15 years From 15 to 20 20 to 25 25 to 30 30 to 35 35 to 40 40 to 45 45 to 50 50 to 55 55 to 60 60 to 65 65 to 70 70 to 75	 6 15 9 8 11 11 4 6 5 4 1 80	2 5 17 18 10 12 17 9 9 3 4 1 107	2 11 32 27 18 23 28 13 15 8 8 1 1 1 187	$ \begin{array}{c} \\ 4 \\ 12 \\ 3 \\ 7 \\ 5 \\ 2 \\ 5 \\ 5 \\ 1 \\ \\ 49 \end{array} $	1 3 11 13 7 8 11 6 5 2 2 1 70	1 7 23 16 10 15 16 8 7 7 7 2 119	$ \begin{array}{c} 1 \\ 1 \\ 6 \\ 4 \\ 2 \\ 6 \\ 2 \\ 2 \\ 1 \\ 1 \\ \dots \\ 28 \end{array} $	 1 4 5 4 2 7 6 4 4 3 1 41	$ \begin{array}{c} 1 \\ 2 \\ 10 \\ 9 \\ 6 \\ 8 \\ 9 \\ 8 \\ 6 \\ 5 \\ 4 \\ 1 \\ \\ 69 \\ \end{array} $	 1 2 1 2 1 1 2 1 1 1 9	 1 1 1 1 2 1 1 8	 1 2 3 2 2 3 2 1 1 17	

No. 8.

Admit	ted			1000			Dis	char	ged.				
Aunit	icu.	1.2			Cure	ed.	U	ncui	red.		$\begin{array}{cccccccccccccccccccccccccccccccccccc$		
	М.	F.	T .	М.	F.	Т.	M.	F.	T .	м.	F.	Т.	
	40	38	78	31	34	65	9	12	21	_		7	
-2	10 10	29 15	39 25	4	14 11	18	22	10	12 6	1. 1. 1. 1. 1.	2	3	
- 4	6	2	8	1	3	4	4		4			1	
-5 -6	4	35	7 9	2		25	23	33	56	1		-	
- 7		1	1	ĩ		1		3	3				
8	·:-	3	3		1	$\frac{1}{2}$	1	3	4				
- 10			4	1	1	Z	2	1	23	••			
- 11	1	2	3		1	1	1	î	2		10.00 M		
Not stated	4	6	10	1	2	3	1		1	1		1	
	80	107	187	49	70	119	28	41	69	9	8	17	

DURATION of DISEASE before Admission.

No. 9.

DEGREE OF EI	DUCATION.
--------------	-----------

2

Admit	tod						Dis	schar	ged.			
Admit	ieu.	1			Cure	ed.	U	Jncu	red.	1	Died	
	M.	F.	Т.	M.	F.	Т.	М.	F.	т.	М.	F.	т.
Superior	6	12	18	6	9	15	3	5	8	1		1
Good	49	49	98	33	44	77	24	25	49	6	5	11
Moderate	24	44	68	10	17	27	1	11	12	2	2	4
Indifferent	1	2	3								1	1
	80	107	187	49	70	119	28	41	69	9	8	17



RELIGIOUS PERSUASION.

Admit	fed	a de la come		1			Di	schar	rged.			
Adding	icu.				Cure	ed.	U	ncur	ed.		Die	d
a carte	M.	F.	т.	M .	F.	Т.	M.	F.	Т.	М.	F.	т.
Church of }	60	82	142	39	49	88	24	30	54	6	6	12
England (Wesleyan Baptist	12	43	55	1 2	42	5 4	11	15	26		1	1
Roman Ca- tholic }	3	2	5		2	2	2	1	3			
Presbyterian Dissenter	24	25		15	1 5 1	$\begin{vmatrix} 2\\ 10\\ 1 \end{vmatrix}$		2	2	1	 	1
Congregational Unitarian	$\begin{vmatrix} 1\\ 1\\ 2 \end{vmatrix}$		2 1 8	ï	13	1 3		··· ··· 1				
Independent Moravian Jew		. 1	··· 1		1	1						
Not Stated	4	î	5		2	2		1	1	2	1	3
	80	107	187	49	70	119	28	41	69	9	8	17

1

No. 11.

Admit	ted					1	Di	schar	rged.	53.0		
Aumin				1	Cure	ed.	U	ncur	ed.		Died	1.
and so and	M.	F.	T.	M.	F.	Т.	М.	F.	т.	M .	F.	T.
Married	37	58	95	22	40	62	14	13	27	7	4	11
Single	41	41	82	26	24	50	13	24	37	2	3	5
Widowed	2	8	10	1	6	7	1	4	5		1	1
	80	107	187	49	70	119	28	41	69	9	8	17

DOMESTIC CONDITION.

No. 12.

RESIDENCE.

Admit	ted.						Di	scha	rged.	-		
	·cu.		-		Cure	ed.	1	Jncu	red.		Die	d.
P P 4	M.	F.	T.	M.	F.	Т.	М.	F.	T.	M.	F.	т.
London and its immedi- ate Neigh- bourhood	57	69	126	36	44	80	18	21	39	6	6	12
Provinces	23	38	61	13	26	39	10	20	30	3	2	5
	80	107	187	49	70	119	28	41	69	9	8	17

No. 13.

Admit	tted	/					Dis	schar	rged.			
	ticu.	0100		11	Cure	d.	U	ncur	ed.		Die	d.
M. P. T.	M.	F.	Т.	М.	F.	Т.	М.	F.	т.	М.	F.	Т.
Good	42	36	78	29	31	60	18	22	40	2		2
Bad	38	71	109	20	39	59	10	19	29	7	8	15
	80	107	187	49	70	119	28	41	69	9	8	17

STATE OF GENERAL HEALTH.

No. 14.

811.98 0

BEHAVIOUR.

Admit	ted					0.00	Di	schar	ged.			
Adding	icu.				Cure	ed.	U	Incui	red.		Die	1.
	M.	F.	т.	M.	F.	т.	M.	F.	т.	M.	F.	Т.
Dangerous or violent to others}	20	22	42	16	18	34	9	10	19	3	3	6
No indica- tion of being dan- gerous or violent to	60	85	145	33	52	85	19	31	50	6	5	11
others)	80	107	187	49	70	119	28	41	69	9	8	17

No. 15.

SUICIDAL TENDENCY.

Admit	ted						Dis	char	ged	-	-	
Aume	icu.				Cure	d.	U	ncui	ed.	12	Die	1.
	М.	F.	Т.	М.	F.	т.	M.	F.	T.	М.	F.	Т.
Patients who have medi- tated or attempted suicide	21	49	70	12	29	41	11	11	22		3	3
Those who have not manifested a suicidal tendency	59	58	117	37	41	78	17	30	47	9	5	14
	80	107	187	49	70	119	28	41	69	9	8	17

No. 16.

Admit	ted				1		Dis	schar	ged.			
Admit	icus				Cure	d.	U	ncur	ed.	1000	Die	1.
	M.	F.	т.	М.	F.	т.	М.	F.	Т.	М.	F.	т.
First	53	73	126	34	50	84	23	31	54	6	7	13
Second	18	18	36	6	10	16	5	7	12	3	1	4
Third	6	10	16	6	6	12		3	3			
Fourth		3	3		1	1						
Fifth	2	1	3	1	1	2						
Sixth		1	1		1	1						
Several	1	1	2	2	1	3						
	80	107	187	49	70	119	28	41	69	9	8	17

NUMBER OF PREVIOUS ATTACKS.

No. 17.

APPARENT OR ASSIGNED CAUSES.

Admitted.							Dis	char	ged.			
Admitted.	1			0	Jurea	ł.	U	ncui	red.		Died	l.
	M.	F.	Т.	M.	F.	T.	M.	F.	T .	M.	F.	Т.
MORAL. Mental anxiety Excessive mental work Domestic circumstances Religious excitement Pecuniary embarrass- ments Disappointment in love Joy Excitement of other	2 6 3 1	5 1 4 2 3 3 	15 10 9 4 9 6 1	7 6 3 1 3 1 	3 4 2 2 1 	10 6 7 3 5 2	3 1 1 1	32 53 2	6 3 6 3 1 2 	32 	1 	4 2 1
kinds PHYSICAL.	1	2	3	1	1	2			••			
CO11		1 1 1 2 2 15 6 17	$2 \\ 2 \\ 1 \\ 1 \\ 2 \\ 3 \\ 4 \\ 7 \\ 2 \\ 15 \\ 6 \\ 17 \\ 17 \\ 15 \\ 6 \\ 17 \\ 17 \\ 15 \\ 6 \\ 17 \\ 10 \\ 10 \\ 10 \\ 10 \\ 10 \\ 10 \\ 10$		 1 3 1 10 4	4	··· ·· ·· ·· ·· ·· ·· ·· ·· ·· ·· ·· ··		1 1 2 1 5 2 3 2	·· 1		

No. 17-continued.

APPARENT OR ASSIGNED CAUSES.

an pageat an amilia					25		Dise	char	ged.			10
Admitted.		1.8		C	ured	l.	U	ncur	ed.	1	Died	
	м.	F.	т.	м.	F.	Т.	м.	F.	т.	м.	F.	Т.
Previous attacks Hereditary Not traceable, probably idiopathic, no cause having been assigned, nor hereditary taint discovered		5 26 8	8 40 18			5 25 12		5 8 3	6 15 8	1 1	1	1 2 2
uiscovereu	80	107				119				9	8	17
Cases where hereditary tendency has existed but combined with other causes		22	35	8	8	16	2	3	5	1	1	2

No. 18.

OCCUPATION OF CURABLE PATIENTS admitted during 1866.

MALES.

Clerks	17
City Missionary	1
Artist	1
Literary	3
Actor	1
Veterinary Surgeons	2
Tutors	2
Teacher of Chemistry	1
Post-Office Clerks	2
Tailor	1
Ship-broker	1
Druggist	1
Commercial Travellers	3
Carpenters	4
Horse-dealer	1
Warehouseman	1
Omnibus Conductor	1
Drapers	2
Jeweller	1
Coffee-house Keeper	1
Portmanteau Maker	1
Grocer	1
Shopmen	3
Farm Bailiff	1
Servants	4
Medical Student	1
Farmers	2
House Agent	1
Saddlers	2
Painter	1
Baker	1
Tobacconist	1
Mason	1
Miller	1
Gardener	1
Collectors	2
Mechanics	9

80

FEMALES.

Wives, widows, or daugh- ters of professional men 6
Wives, widows, or daugh- ters of clerks and trades- men
Wives, widows, or daugh- ters of servants, me- chanics, and labourers 15
Servants 19
Dressmakers and Needle- women
Governesses and School- 11 teachers
Professional Singer 1
Artist and Designer 1
Of no occupation, or none } 16

46

No. 18-continued.

OCCUPATION OF CURABLE PATIENTS discharged Cured during 1866.

MALES.

FEMALES.

Clerks	6
Veterinary Surgeon	1
Drapers	3
Mahogany dealer	1
Carpenters	2
Brush maker	1
Umbrella maker	1
Licensed Victuallers	2
Mechanics	3
Farmers	3
House Agents	2
Gardener	ĩ
Grocer	i
Artists	2
Shopmen	2
Shoemaker	ĩ
Literary	3
Plumber	1
Commercial Traveller	i
Warehouseman	i
Hop merchant	ī
Pork Butcher	î
Builder	i
Shipbroker, son of	1
Interpreter	i
Horse-dealer	1
Tutor	i
Servants	2
Jeweller	1
Professional Singer	1
rolessional onger	I
	-

49

Wives, widows, or daugh- ters of professional men } 6	
Wives, widows, or daugh- ters, of clerks and trades- 25	,
men	ł
chanics, and labourers	
women	3
Housekeepers 2 Professional Singer 1 Of no occupation, or none)	
stated	5

No. 18-continued.

OCCUPATION OF CURABLE PATIENTS discharged Uncured during 1866.

,

MALES.

Clerks	9
Shopmen	3
Grocer	1
Tutor	1
Mechanics	2
Brush maker	1
Mason	1
Carpenters	2
Professional Singer	1
Sailor	1
Farmers	2
Commercial Traveller	1
Jeweller	1
Gardener	1
Boiler maker	1

Wives, widows, and daugh- ters of professional men 2	
Wives, widows, and daugh- ters of clerks and trades-	
men	
ters of servants, me- 2 chanics, and labourers	
Wives, widows, and daugh- ters of farmers} 2	-
Servants 9	
Dressmakers and Needle- women	
Governesses 4 Housekeepers 3	
Of no occupation, or none 6 stated	

41

FEMALES.

No. 18-continued.

OCCUPATION OF CURABLE PATIENTS who Died during 1866.

9

MALES.

FEMALES.

Surgeon	1
Civil Engineer	1
Artist	1
Glassblower	1
Policeman	1
Warehouseman	1
Clerk	1
Carpenter	1
Coachman	1

Housekeepers	2
Wives of Tradesmen	3
Wife of Servant	1
Draper	1
Of no occupation	1

8

No. 19.

PARTICULARS of PATIENTS who have DIED during the Year 1866, as reported to the Bethlem Sub-Committee.

-		Sex.	Age.	Condition.	Admitted.	Died.	Cause of Death.	Time in Hospital,
	1	Male	40	Incurable	18th Mar., 1843	13th Feb. 1866	Abscess of liver, peritonitis	13 years.
	2	Male	39	Curable .	31st Oct., 1865	11th Mar. "	General paralysis	41 mos.
	3	Female	57	Curable	30th Dec., 1865	16th Mar. ,,	General debility	21 mos.
	4	Female	37	Curable	4th Sept., 1865	10th April "	Acute mania	7 mos.
	5	Male	44	Curable	30th Sept., 1864	10th May "	General paralysis	20 mos.
	6	Male	38	Curable	15th Dec., 1865	22nd May "	General paralysis	6 mos.
	7	Female	32	Curable	13th June, 1866	23rd June "	Puerperal fever and	10 days.
	8	Male	42	Curable	15th June, 1866	24th June "	mania, pyœmia Acute mania, chronic	9 days.
	9	Female	63	Curable	28th Aug., 1865	26th July "	renal disease Acute melancholia	11 mos.
	10	Male	53	Curable	9th Oct., 1865	9th Aug. "	Acute mania	10 mos.
	11	Female	42	Curable	6th June, 1865	Sth Sep,	General paralysis	15 mos.
	12	Male	56	Curable	lst May, 1866	16th Sep. ,,	Cerebral hæmorr-	41 mos.
	13	Male	45	Curable	11th Sept. 1866	22nd Oct. ,,	hage Mania, Epilepsy	11 mos.
	14	Female	47	Curable	3rd July, 1866	24th Oct. ,,	Peritonitis, ovarian	3 mos.
	15	Female	67	Curable	7th Nov., 1866	23rd Nov. "	disease Acute melancholia, fatty degeneration, & valvular disease of heart	16 days.
	16	Male	47	Incurable	8th April, 1835	16th Nov. "	Phthisis, ulceration of ileum	31 years.
	17	Female	60	Curable	16th Mar., 1366	7th Dec. "	Acute melancholia,	9 mos.
	18	Male	73	Curable	6th Aug. 1857	27th Dec. "	& acute pneumonia Senile decay	91 years.
	19	Male	62	Curable	20th July, 1866	31st Dec. "	Emphysema, acute Bronchitis	5 mos.
I		Carlow and	2		a start and a start and a start at		and the second se	A CONTRACTOR OF THE

No. 20.

					-						B	IALI	ES.												
GALLERIES.		Gardener.	Mason.	Plasterer.	Bricklayer.	Plumber.	Painter and Glazier.	Carpenter.	Engineer & Smith.	Tailor.	Shoemaker.	Knitting and Glove Making.	Household Work.	Reading, Writing Drawing, &c.	Lace Making.	Mattrass Making.	Kitchen.	Straw Platting.	Cooper.	Baker.	Weaver.	Engraver.	Blanket Quilting.	Brush Making.	TOTAL.
M. M. M. M.	1 2 3 4	1 2	1 : : : :					1					966	11 19 25 		1	1	- : : : :							23 28 32
M.I. M.I.	12		::: 1									··· ···		 2 			· 1 		• : : :						:4 : :
		-4			1.		-	2		1.	1.	1	21	57	1.	1	2	-		1.,			1		87

RETURN of EMPLOYMENT, June 30th, 1866.

mptoyea,

In Hospital, 109.

No. 21.

	-				
		Curables	Incurables	Criminals	TOTAL.
Needle Work		36	5		41
Fancy do		12	2	1	15
Laundry and Household Work		14	6		20
Music, Reading, &c		10	3		13
Total employed		72	16	1	89
Ditto unemployed		53	15		68
Patients in Hospital		125	31	1	157

FEMALES EMPLOYED ON JUNE 30TH, 1866.

52

No. 22.

BETHLEM HOSPITAL.

6						JULLI	A.L.,				
			÷	119	6	:	17		69		
		Total.	24	49 70	4	:	00		4		
		-	м.	49	ND.	:	6		58		
		50	÷	29	:	:	0	p.s.	18		
		12. and upwards.	pi -	18	:	: *	1	23, and upwards.	2		
		anu	м.	=		:	63	23 101			
		-	÷	4	-	:	1		-		
		1.	54	64	:	:	1	22.	:	-	
-			м.	63		:	:		-		
			÷	00	:	:	:		10		
		10.		7	:	:	:	21.	01		
		-	м.	4	:	:	:	64	00		
			Ŀ.	00	:	:	:				
		9.		10	:	:	:	20.	00 1		
			M. 1	0	:	:	:	5	:		
			Ĩ.	4	:	:	-		61		
			P. 1	-	:	:		19	-		
···		-	M. 1	0	:	:	:	1	-		
HOSPITAL.				-	:	:	01		~		
ISO	MONTHS.		P. T.	1 10	:	:	01	18.			
		-	M. F	1 01	:	:	:		~ ~		
TIME IN			T.	10	:	:	:		:		
IME		6.	F. T	10	:	:	:	17.	:		
-			9	M.	:	:	:	:	1	:	
					1 2		:			69	
		10	F. T.	9		:	F3 :	16.	61		
		412 1	M. F	8		:		1(:		
					-	:					
			H .	5 11	-	:	00		10		
		4.	M. F.	0		:	5	15.	01 02		
									:		
		1	÷	18		:	. 1				
		з.	à.	13	:	:	:	14.			
			м.	9	1		-	1			
			Ĥ	10	4	:					
		ci	*	-	63	:		13.	-		
		-	M.	0	61	:	-		•		
100		nder	÷	-	-	:	05	12.	20	T	
		l ur	<u>11</u>	:	-	:	64	12	6		
		and	м.	-	:	:		-	= -	-	
		DISCHARGED. and under		Cured	For special reasons	Disqualified	Died		Uncured 11		

NO. 23. PATIENTS CURED.

										_				
re.	÷	15	-0	64	:	-	-		:	61	:		:	26
12 more.	ч.	6	5	1	:	:	:	:	:	-	:	:	:	16
or	м.	10	:	1	:	1	1	:	:	-	:	:	:	10
	÷	00	:	1	:	:	:	:	:	1	:		:	1 10
11.	-	01	:	:	:	:	:	:	:	1	:	:	:	00
	w.	1 -	:	-	:	:	:	:	:	:	:	:	:	01
	÷	4	61	-	1	:	:	:	:	:	:	:	:	00
10.	à	1 -	-	1	1	:	:	:	:	:	:	:	:	4
	M	0	-	:	:	:	:	:	:	:	:	:	:	4
	÷	1 10	-	-	:	:	1	:	:	:	:	:	:	00
9.		0	1	:	:	:	-	:	:	:	:	:	:	1 10
	м.	67	:	-	:	:	:	:	:	:	:	:	:	00
	÷	-	:	8	:	:	:	:	•	:	:	:	:	+
œ.	F.	1 :	:	1	:	:	:	:	:	:	:	:	:	-
-	N.	-	:	01	:	;	:	:	:	:	:	:	:	00
3	÷	1 -	63	1	:	:	:	:	:	:	:	:	:	1 1
2.	14	1 00	1	1	:	- :	:	:	:	:	:	:	:	0
	м.	1 -	1	:	:	:	:	:	:	:	:	:	:	01
	÷	09	69	64	:	:	:	:	:	:	:	:	:	0
6.		-	64	63	:	:	:	:	:	:	:	:	:	5
	м.	1	:	:	:	:	:	•	:	:	:	:	:	-
	÷	6	1	-	61	:	1	:	:	:	:	:		14
5.	ż	ભ	1	1	61	:	:	:	:	:	:	:	2	6
	м.	1 1	:	•	:	:	1	•	:	:	:	:	:	00
	ŕ	1 1	63	64	:	:	:	:	:	:	:	:	:	=
4	ä	00	:	01	:	:	:	:	:	:	:	:	:	2
	м.	4	C4'	:	:	:	:	:	:	:	:	:	:	9
	÷	<u>64</u>	01	ea.	-	:	-	:	:	:	:	-	:	10
G	*	00	64	1	:	-	1	:	:	:	:	1	:	13
	м.	4	:	-	1	:	:	:	:	:	:	:	:	0
	÷	1 1	1	1	:	:	-	:	:	:	:	:	:	10
io	· 4	10	-	:	:	:	-	:	:	:	:	:	:	1
3	×	01	:	1	:	:	:	:	:	:	:	;	:	00
4 d	÷	:	:	:	:	-	:	:	:	:	:	:	:	-
Under 1 Month.	м. т.	:	:	:	:	:	:	:	:	:	:	:	:	:
	м.	:	:	:	:	-	:	:	:	:	:	:	:	-
	Months.	1.	10	°;	4.	5.	6.	7.	8.	9.	10.	.11.	12.	
Insane before Admission.	Ĥ	69	18	17	*	64	ŝ	:	:	00	:	1	:	119
nsane befor Admission.		37	14	10	60	:	8	:	:	C1	:	-	:	20
Insat	м.	32	+	2	-	6.9	64	:	:	-	:	:	:	40
														and the second s

No. 24.

0

Daily Average Number of Patients in the Hospital, during the Year 1866.

	Ţ.	144 <u>230</u> 254 <u>365</u>				
Total.	.A	144 <u>380</u>				
	м.	109230				. /
	T.	1		Criminals.	365	
Criminals.	P4	1	ing 1866.	0		
	м.	:	Number of Daily Rations during 1866.	ibles.	05	2,805.
	н.	57 <u>100</u>	of Daily R	Incurables.	20,905	Total 92,805.
Incurables.	F.	30 <u>163</u>	Number			-
I	M.	26 <u>312</u>		Curables.	71,535	
	Ч.	195 360				
Curables.	F.	$113\frac{77}{365}$ $195\frac{360}{367}$				
	M.	82 <u>283</u>				

No. 25.

RETURN of the INCURABLE PATIENTS NOW in BETHLEM HOSPITAL.

No.	Sex.	Age when Admitted.	Date of Admission.
1	Male	48	26th January, 1827.
2	Male	20	16th September, 1831.
3	Female	25	28th March, 1834.
4	Female	28	20th November, 1835.
5	Male	26	5th February, 1836.
6	Female	20	4th March, 1836.
7	Female	48	29th July, 1836.
8	Female	30	13th January, 1837.
9	Male	34	20th July, 1838.
10	Male	37	29th February, 1840.
11	Male	26	20th March, 1840.
12	Male	26	. 27th March, 1840.
13	Female	26	22nd May, 1840.
14	Male	27	24th June, 1840.
15	Female	48	20th November, 1840.
16	Male	28	15th January, 1841.
. 17	Male	31	30th April, 1841.
18	Female	35	22nd June, 1842.
19	Female	31	22nd March, 1844.
20	Female	36	21st June, 1844.
21	Male	28	19th July, 1844.
22	Male	21	20th September, 1844.
23	Female	34	13th December, 1844.
24	Male	29	20th December, 1844.
25	Male	29	28th February, 1845.

RETURN OF INCURABLE PATIENTS-continued.

No.	Sex.	Age when Admitted.	Date of Admission.
26	Female	38	7th March, 1845.
27	Male	46	13th June, 1845.
28	Female	29	10th October, 1845.
29	Male	50	21st November, 1845.
30	Male	32	2nd July, 1847.
31	Male	28	14th February, 1848.
32	Male	28	14th February, 1848.
33	Female	26	3rd January, 1851.
34	Female	40	4th July, 1851.
35	Female	41	18th July, 1851.
36	Female	48	16th July, 1852.
37	Male	30	6th August, 1852.
38	Female	35	13th August, 1852.
39	Male	56	29th April, 1853.
40	Male	31	27th October, 1854.
41	Male	36	27th October, 1854.
42	Female	29	15th December, 1854.
43	Male	55	22nd December, 1854.
44	Female	49	22nd December, 1854
45	Female	2	22nd June, 1855.
46	Female	31	21st November, 1856.
47	Female	27	9th January, 1857.
48	Male	41	6th March, 1857.
49	Female	. 20	11th December, 1857.
50	Female	40	11th December, 1857.

.

No.	Sex.	Age when Admitted.	Date of Admission.
51	Male	32	21st May, 1858.
52	Female	43	18th February, 1859.
53	Female	49	18th February, 1859.
54	Female	44	11th March, 1859.
55	Female	23	29th April, 1859.
56	Female	25	27th May, 1859.
57	Female	63	30th May, 1860.
	A Los dr. P	a prese	
		26.2%	
	and market	Construction of	

RETURN OF INCURABLE PATIENTS-continued.

No. 26.

			Males.	Females.	Total.
		-			- 22 - 22
Upwards	of 30 years		1	1	2
-	20 —		8	8	16
-	15 —		9	4	13
-	10 —		6	7	13
-	5 —		2	11	13
		-			
			26	31	57

TIME the INCURABLE PATIENTS have been in the Hospital.

		2		
-01	100		100	7
1.14		· · · / .	_	
	•••			
-	-			

DEGREE of EDUCATION of Incurable Patients in the Hospital.

	Males.	Females.	Total.
Good	9	16	25
Moderate	10	10	20
Imperfect	4	3	7
None	2		2
Not ascertained	1	2	3
	26	31	57

DIETARY TABLE.

BREAKFAST.

Every Day.. Males .. Tea, with 7 oz. of Bread and Butter. Females.. ,. 6 ditto

DINNER.

Sunday	Males	{ 6 oz. I free f	Boiled Beef }	- 1 02	Bread	1, ậ lb.'	Vegetab	les, 1 pt	. Beer.
- Concentre	Females	5 "	"	4	"	1	"	<u>1</u>	"
Monday	Males	6 " Ro	oast Mutton,	4	,,	84	>>	1	"
and the second	Females	s5 "	,,	4	33	1	"	1 2	
Tuesday	. Males	6 " Bo	oiled Mutton,	, 4	"	34	"	1	,,
A second	Females	s5 ,,	,,	4	,,	1	"	T 2	"
Wednesday	Males	6 " R	oast Beef,	4	33	3 4	"	1	,,
	Female	s5 "	"	4	"	1 g	,,	1	,
Thursday		Sa	ime as Mond	lay.					
Friday		Sa	ame as Tueso	lay.					
Saturday		200							

SUPPER.

Patients in employment in the Grounds, Workshops, or Laundry, to be allowed 4 oz. of Bread, 1 oz. of Cheese or $\frac{1}{2}$ oz. of Butter, and $\frac{1}{2}$ a pint of Beer for Luncheon, and $\frac{1}{2}$ a pint of Beer in the Afternoon.

Every Patient to be allowed $1\frac{3}{4}$ oz. Tea, 8 oz. of Sugar, 8 oz. of Butter, and $1\frac{1}{2}$ pints Milk weekly.

On Christmas Day the Dinner to be Roast Beef and Plum Pudding.

On New Year's Day, a Mince Pie to be added to the usual fare.

On Good Friday, a Bun.

On Easter and Whit Monday, 6 oz. of Roast Veal to be allowed instead of the usual Meat for the day.

The Dinners to be further varied by the occasional substitution of Pork and Bacon, when Peas and Beans are in season; and also by the occasional substitution of Fish, and Fruit Pies, when Fish and Fruit are plentiful and good.

The Sick to be dieted at the discretion of the Resident Physician.

The Attendants to have at all times the means of obtaining Gruel for such Patients as may require it.

The above to be considered maximum allowances, and all quantities unconsumed are to be taken in diminution of the next supply from the Stores of the Hospital.

LIST OF OFFICERS, ATTENDANTS, AND SERVANTS.

PRINCIPAL OFFICERS.

		£	8.	d.	1
*1	Resident Physician	600	0	0	
+1	Surgeon	80	0	0	
*1	Assistant Medical Officer	300	0	0	
†1	Chaplain	200	0	0	
+1	Surveyor	125	0	0	
*1	Clerk, Receiver, and Accountant	300	0	0	
*1	Steward	350	0	0	
*1	Matron	180	0	0	-
		£2135	0	0	

* Lodged only.

† Neither boarded nor lodged.

OTHER OFFICERS, ATTENDANTS, AND SERVANTS. MALES.

		.t.	8.	. a.	
*1	Steward's Clerk		0	0	
*2	Receiver's Clerks (£60. and £35.)	95	0	0	
*1	Organist	25	0	0	
l	Chapel Clerk	5	0	0	
† 1	Under Store-keeper	56	0	0	
†1	House porter, (a great coat once in three years)	40	0	0	
+1	Assistant ditto (a great coat once in three years)	30	0	0	
1	Gate-keeper, (a great coat once in three years)	41	0	0	
+1	Cutter of provisions	35	0	0	
†1	Cook	39	0	0	
+1	Assistant ditto	27	0	0	
1	Head Attendant (boarded and lodged)	. 62	0	0	
+5	Attendants at £40. per annum each	200	0	0	
+2	Do £35. per annum each	70	0	0	
+1	Do£34. per annum	34	0	0	
†1	Do£32. per annum	32	0	0	
†1	Do£30. per aunum	30	0	0	
+2	Do £29. per annum each	58	0	0	
$^{+2}$	Do £27. per annum each	54	0	0	
+2	Do £25. per annum each	50	0	0	
*‡1	Carpenter 35s. per week	91	0	0	
*‡1	Do	78	0	0	
*‡1	Plumber 30s. per week	78	0	0	
*‡1	Engineer 40s. per week	104	0	0	
*‡1	Bricklayer 30s. per week	78	0	0	
*‡1	Painter 30s. per week	78	0	0	
	Window Cleaner	78	0	0	
* 2	Stokers 25s. per week each	130	0	0	
*‡1	Labourer	65	0	0	
*‡1	Gardener 30s. per week	78	0	0	
*‡2	Assistant Gardeners 20s. per week each	104	0	0	
*‡1	Mattress maker 27s. per week	70	4	0	
		£2075	4	0	

* Neither boarded nor lodged. + In addition to board and lodging, have each a suit of clothes, a hat and two working blouses. ‡ Occasionally employed at, or for. King Edward's Schools. || Lodged only, with a suit of clothes and a hat.


.

FEMALES,


6	Attendants£30. per annum each	180	s. 0	a. 0
2	Do£25, per annum each	50	0	0
2	Do £24. per annum each	48	0	0
1	Do£22. per annum	22	0	0
1	Do £21. per annum	21	0	0
3	Do £19. per annum each	57	0	0
4	Do £18. per annum each	72	0	0
1	Work-woman	25	0	0
1	Night Watch	22	0	0
1	Do	20	0	0
1	Housemaid	19	0	0
1	Assistant ditto	18	0	0
1	Laundrymaid	30	0	0
1	Do	25	0	0
1	Portress at K. E. S. Gate	6	10	0
1	Students' Servant	19	0	0
		£634	10	0

The wages of male attendants commence at £25. per annum, and they increase, if their conduct be satisfactory, £1. yearly afterwards, until they become £35. per annum, after which no further increase is allowed. Female attendants commence at any amount not exceeding £18. per annum, and after they increase with like restriction £1. yearly, until they become £25. per annum, after which no further increase is allowed. Attendants in charge of a Ward are allowed £5. per annum extra.

Batten & Davies, Steam Printers, Clapham. S.



T		Total.	Bethlem	Incurables.	, Total. B	ethiem. Incurable
6	RECEIPT.				EXPENDITURE. & s. d. L	e. d. & e.
i	the second se	£ 1. d.	£ s. d.			
1	To Balance of Account, and/ited to 31st December, 1865	1,671 11 43	1,671 11 43		de hD By Provisions for Patients and Household, viz	
	RENT-Land Tax-Rent-charges and Insurance-via. BETHELEM-Arrents, 31st December, 1865, Oue Year's Rent, Land Tax, Ace, from Mich., 1865, to Mich., 1866, 10,534 2 2				4 Beer	
	£1,2062 14 7				7 Rice, Oatmeal, &c	
-	To RECEIVER, viz. "Liverpool Street, Liverpool Buildings, &c£ 801 7 10				12 Tea and Groceries	Crim. Lu
	Bishopsgate Street, Without				14 Clothing and Bedding	[348 11
	 Ormood Mews Line Street, Line Street Square, &c. L504 3 7 Fowkes Couri, Tower Street Gardner's Terrace, &c., Mile End 152 8 9 				19 Wine, Spirits, &c 434 14 /	7 3 2,066 19
	St. George's Fields 590 1 11			_	10 Washing	
	Maorgaie 122 10 0 					6 2 2 938 9
					33 Taxes, &c., on the Hospital </td <td></td>	
	, Rent Charges 75 2 6	9998 12 1	9998 12 1		57 Printing and Stationery 267 18 7 58 Purniture and Reparts 1.366 14 3 14 Books, &dc. 43 8 0	
	Property Tax allowed 166 13 4				44 Incidental Expenses	7 9 9 1,889 12
	Arrears of Eent to Mich., 1866, unpaid 31st Dec., 1866				Superannuation Annuities 586 3 3 48 Premium on Life of Mr. N. Nicholls 119 0 0	
	£12,062 14 7/				66 Law Charges	5 3 3 4 19 8
	INCURABLES-Arrears 31st December, 1865				52 Repairs of Houses, &c 641 7 9	
	£9,626 19 10				53 911 14 0 91	1 14 0
	To Receiven, viz. Wainfleet St. Mary	1 1 1 1 1	11-11-11		LINCOLNERTRE. 81 Salaries-	
	Wainfeet All Sain's, Claxby, Mumby, &c 1,587 5 11 65,206 14 1	6,206 14 1		6,205 14 1	School at Wainfeet—Salaries of Master and Mistress 130 0 400 0 82 School at Wainfeet—Salaries of Master and Mistress 130 0 0	400 0
	Property Tax allowed 103 18 0	1	-		83 Plantations	146 6
	AllowedCatile Flague Rate	1		1 12 10 11	54 Sea Bank 31 5 9 91 Deductions from Restal— Premiums of Insurance, &c. 31 5 9	
	£9,626 19 10	1000	They are a		85 Casual Expenses	
	Tithe Rent-charge, Wainfeet St. Mary One Year to Michaelmas, 1866 603 15 11	603 15 11		603 15 11	829 11 1	820 11
	To Received-			and the second second	27 Quit-Rent 0 12 6 53 Deposit on Land purchased at Wainfleet 35 0	0 12 35 0
	To Dividends on Stock in the Public Funds, viz.— 1,140 0 0 £38,000 0 3 per Cent. Comols		1 24			2 18 1 6,666 2 1 19 5± 822 3
I	93 600 0 0 New 3 per Cent, Stock	1 10 10 10	1.11	1912010		
	3,000 0 Bank Stock 352 10 352 10 454 10 0 3 per Cent. Consols (in Chancery)—Tax 4s.6d. 13 8 2 21,000 0 New 23 per Cent. Stock 525 0 0	3,257 16 2	3,257 16 2			
	INCURABLES-Stock. £1,000 0 0, New 2% per Cent. Stock	25 0 0		25 0 0		
	To Casual Receipts-Barman				A. M. JEAFFRESON, Receiver, &c.	
	Received for Transfer of Leases Property Tax on Rents, to March, 1864 294 10 5 on Stock, to April, 1866 9 6 Legacy of Miss McCracken 448 19 6	Contra 1	1 m	THE P. LEWIS		
	Legacy of Miss McCracken 448 19 0 in lien of Dilapidations at No. 6, Lime Street Square 75 12 0	790 12 11	790 12 11		We, whose names are hereunto subscribed, have Examined and Audited	
	To Casual Receipts-INCURANLES. Received of Government on Account of Criminal Patients 203 15 6	368 11 9		368 11 9	the preceding Account for the Year One Thousand Eight Hundred and Sixty- six, and find the same correct, and the Balance as specified, this Twenty-	
	For Sale of Wood at Wainfeet Second				fourth day of January, One Thousand Eight Hundred and Sixty-seven.	
	in Otrigon in Collars & Houpson	284 4 6 4,356 5 0	4,356 5 0	284 4 6	JOHN EDWARD JOHNSON, Treasurer.	
	" for Sale of £5000., 3 per Cent. Red. Bank Annubies	4,005 0 0			GEO. WARE, B. DREW,	
					J. H. GOODHART,	
		mm 22 4-				
			1			
		27,513 3 9	20,074 17 6	7,488 6 3	£ 27,563 3 94 20,	74 17 64 7,458 6



																				•										
36.		£3,192 11 74 1,674 3 04	£4,866 14 8			£43,691 3 2 695 8 3	=	10 C	243,004 / 10			£12.106 4 4		1,530 0 0						1 0 212 0 4	•					3,142 2 8	£20,489 12		Receiver, &c.	
180		::	2 1 *	100							-	6	0	0	1				5 5	10	4	0	•	0 0	80	•	:		civer	
TO.			co co	14		: :		:			14	6	0	•					16	15 6	<			0 0		•		2	Reci	
TAL	1	::	£5,092 225	£4,866 14		: :		:			£12,808 14	702	£180	1,350	:				£10,650 16 7,011 19	£17,662 15 10 315 6 5	01112			352	1 22222	25	:	Usada	DOGT	
PI				1	1						ભ	:	:	:	:				::			: :	:	: :	:	:	:	A DI		
GENERAL ACCOUNT OF BOTH HOSPITALS, 1866.		the Hospital ditto	k Co: .: d: .:		INCURABLE FUND.	::		: : :		BRIDEWELL HOSPITAL.	 COME, 1867.	:	Public Funds, viz 3 per Cent. Reduced Annuities		Net Annual Income		BETHLEM HOSPITAL.	TNCOMP 1967	and Insurances	: :		Bank Annuities	:	::	Chancery)	:	Net Annual Income	NOSAGAAYAT M V		
TERAL ACCOU		uBalance in favor of ditto	Cash at Bankers, Messrs. Glyn & Co. Less Cheques paid, not appeared			Debt and Interest 31st December, 1865 One Year's Interest on Debt, at 4 per cent		Excess of Receipts over Expenditure		BRI	RENT-Rent-charges and Insurances	:	k in the 0 0,	0 0, New 3 per Cent. Stock			B		CURANILES-Rent, Land-Tax, Rent-charges, and Insurances INCURANLES-Rent, Rent-charges, and Insurances	Deductions	DIVIDENDS on Stock in the Public Funds, viz	0 0	0 0	0 0, Bank Stock	10 0,	•				24th January, 1867.
GEN		BRIDEWELL HOSPITAL BETHLEM HOSPITAL	Cash Less			Debt and Interest One Year's Interest		Excess o			RENT-Rent-chary	Deductions	DIVIDENDS ON St £6,000	45,000					CURABLES-Rent INCURABLES-Re		DIVIDENDS ON Sto	1,3200	23,000	3,000	45	. Incurables £1,000				24th Jann

