The fiftieth annual report of the visitors of the County Lunatic Asylum, Stafford : for the year ending December 31, 1868.

Contributors

Staffordshire County Lunatic Asylum (Stafford, England) Bower, Mark Noble. Chetwynd, Henry John, Earl of Talbot, 1803-1877. Lutwidge, R. W. S. Cleaton, John D.

Publication/Creation

[Stafford] : [printed by R. and W. Wright], [1869]

Persistent URL

https://wellcomecollection.org/works/j8tr449e

License and attribution

This work has been identified as being free of known restrictions under copyright law, including all related and neighbouring rights and is being made available under the Creative Commons, Public Domain Mark.

You can copy, modify, distribute and perform the work, even for commercial purposes, without asking permission.



Wellcome Collection 183 Euston Road London NW1 2BE UK T +44 (0)20 7611 8722 E library@wellcomecollection.org https://wellcomecollection.org

THE

FIFTIETH

ANNUAL REPORT

OF THE VISITORS


OF THE

COUNTY LUNATIC ASYLUM,

STAFFORD,

FOR THE YEAR ENDING DECEMBER 31,


1868.



STAFFORD:

PRINTED BY R. & W. WRIGHT, 56, GREENGATE STREET.

1869.



CONTENTS.

PA	AGE
Committee of Visitors	1
Rota of Visitors	2
Visitors of Burntwood	3
Report of Committee of Visitors	5
" of Commissioners in Lunacy	7
" of Medical Superintendent	13
Statistical Tables	18
Average charge per head	33
" cost "	34
Number of Lunatics Chargeable to Unions in the County,	
&c	35
Diet Table	36
Garden and Farm Account	38
Balance Sheet	40
Abstract of the Years Expenditure	42

Digitized by the Internet Archive in 2018 with funding from Wellcome Library

https://archive.org/details/b30304027

Committee of Visitors.

CHAIRMAN.

THE RT. HON. THE EARL OF SHREWSBURY.

THE RT. HON. THE EARL OF | E. D. SCOTT, ESQ. HARROWBY, K.G. THE RT. HON. THE EARL OF LICHFIELD, LORD-LIEUTENANT. THE RT. HON. LORD HATHER-TON. THE HON. & REV. A. C. TALBOT. THE RT. HON. C. B. ADDERLEY, M.P.MAJOR CHETWYND. LIEUT.-COL. LEVETT. LIEUT.-COL. DYOTT, M.P. W. MOTT, ESQ. H. KILLICK, ESQ. R. C. CHAWNER, ESQ. C. HOLLAND, ESQ., M.D. R. HARGREAVES, ESQ. A. E. MANLEY, ESQ.

COLONEL C. BAGOT. J. N. BAGNALL, ESQ. J. H. WEBB, ESQ. W. T. LOCKER, ESQ. T. SALT, JUN., ESQ. R. T. K. LEVETT, ESQ. HENRY ELWELL, ESQ. E. MAYNE, ESQ. J. T. HARLAND, ESQ., M.D. G. S. TUDOR, ESQ. W. C. WOODROFFE, ESQ. JAMES TYRER, ESQ. COL. R. N. PHILLIPS. F. MONCKTON, ESQ. C. W. SWINFEN-BROUN, ESQ. THE REV. T. O. B. FLOYER. THE REV. J. MUCKLESTONE.

Chaplain. THE REV. THOMAS HARRISON.

Resident Medical Officer and Superintendent. MARK NOBLE BOWER, M.D.

Assistant Medical Officer. MR. WILLIAM RAYNER.

Housekeeper. MRS. ILIFF.

Clerk and Storekeeper. MR. JAMES TILSTON.

Treasurer. THOMAS SALT, ESQ., STAFFORD.

ROTA OF HOUSE COMMITTEE OF VISITORS FOR THE COUNTY ASYLUM, STAFFORD.

From the 25th of December, 1868, to the 25th of March, 1869.

W. T. LOCKER, ESQ.E. MAYNE, ESQ.G. S. TUDOR, ESQ.W. C. WOODROFFE, ESQ.JAMES TYRER, ESQ.

From the 25th March to the 25th June, 1869.

THE RIGHT HON. THE EARL OF LICHFIELD, LORD-LIEUTENANT.

LIEUT.-COL. LEVETT.

H. KILLICK, ESQ.

E. D. SCOTT, ESQ.

T. SALT, JUN., ESQ.

F. MONCKTON, ESQ.

From the 25th June to the 25th September, 1869.


MAJOR CHETWYND. R. HARGREAVES, ESQ. COLONEL CHARLES BAGOT. J. H. WEBB, ESQ.

From the 25th September to the 25th December, 1869.

THE RIGHT HON. THE EARL OF SHREWSBURY. THE RIGHT HON. THE EARL OF HARROWBY, K.G. THE RIGHT HON. LORD HATHERTON. THE HON. AND REV. A. C. TALBOT. THE RIGHT HON. C. B. ADDERLEY, M.P.

COMMITTEE OF VISITORS FOR THE AUXILIARY COUNTY ASYLUM, BURNTWOOD, NEAR LICHFIELD.

THE RIGHT. HON. THE EARL OF LICHFIELD, LORD-LIEUTENANT.
LIEUT.-COL. DYOTT, M.P.
W. MOTT, ESQ.
R. C. CHAWNER, ESQ.
C. HOLLAND, ESQ., M.D.
A. E. MANLEY, ESQ.
J. N. BAGNALL, ESQ.
J. N. BAGNALL, ESQ.
R. T. K. LEVETT, ESQ.
HENRY ELWELL, ESQ.
J. T. HARLAND, ESQ., M.D.
COLONEL R. N. PHILLIPS.
C. W. SWINFEN-BROUN, ESQ.
THE REV. T. O. B. FLOYER.
THE REV. J. MUCKLESTONE.



ANNUAL REPORT OF THE COMMITTEE OF VISITORS OF THE COUNTY ASYLUM FOR LUNATICS, STAFFORD,

PRESENTED TO THE

COURT OF QUARTER SESSIONS, JANUARY 4th, 1869.

THE Committee of Visiting Justices of the County Lunatic Asylum present the Fiftieth Annual Report to this Court, in which it is shewn that 266 Lunatics have been admitted within the 12 months since the last Report was read, that 121 have been discharged, that 88 have died, and that 100 have been transferred to the Auxiliary Asylum at Burntwood.

Of those discharged 13 have been re-admitted, and there are now remaining in the Asylum at Stafford 492 Lunatics, of whom 239 are males and 253 females.

The admissions have averaged 5 per week; in general the Lunatics have been brought in a very feeble and exhausted condition, and in some few instances in a dying state.

Your Committee are desirous of calling the attention of the Court to these facts, as the removal of Lunatics in an advanced stage of the disorder is calculated to hasten death; although a certain amount of relief is afforded to the Unions sending such cases, yet the utility of this Asylum as a place for the cure of Lunatics is thereby lost sight of, and the mortality unnecessarily increased.

More than 33 Lunatics have been admitted above the age of 60; several of whom have been bordering upon, or even upwards of 80 years of age.

The alteration in the Law for the admission and regulation of Criminal Lunatics has effected a great

THE

improvement in the management of this class. Under the former Act, Criminal Lunatics continued to come under the denomination of Criminals during the continuance of their insanity, however trivial the offence for which they were sentenced might be, or for however short a period. At the present time on the expiration of their term of sentence they are no longer classed as criminals, but are in the same position as if found wandering; when they become chargeable to the Parish or Union where the offence was committed, and are no longer under the jurisdiction of the Secretary of State.

The increase in the admission of Idiots of tender age continues, and as the constant residence of such children with adult Lunatics is not desirable, your Committee are of opinion that some arrangement for the separation of these classes will shortly be required, either by removal, or by the erection of separate Wards.

The charge for maintenance during the last 12 months has been somewhat less than before; and with the liberal diet so essential to the recovery of insane persons no farther reduction can with safety be calculated on, having regard to the present prices of provisions.

Beyond the usual repairs required for a building where the wear is considerable and more than half a century old, there has been no outlay; and at the present time it is in a firm and substantial condition.

No alterations in the management of the Asylum have taken place, and your Committee at their periodical visits have always found the officers, attendants, and servants zealously discharging their duties, and the Asylum in a clean and efficient state.

Signed,

SHREWSBURY,

CHAIRMAN.

REPORT OF THE COMMISSIONERS IN LUNACY.

Stafford County Asylum, 31st July, 1868.

In the course of yesterday and this day we have inspected the several Wards of the Asylum and its Offices, Workshops, and Premises, including the Farm.

The following Tabular Statement shows the changes in the patients since the visit of our colleagues, 1st November last, and their present numbers :—

	MALES.	F	EMALES	s. 7	COTAL.
Admitted	. 107		103		210
Discharged and removed	52		119	· · · ·	171
" of whom recovere	d 30		37		67
" transferred to Burntwood	5 40		80		100
Died (all from ordinary causes	s) 44		23		67
Present numbers on books	. 254		247		501
Of whom absent on trial	. 1		_		1
The assigned causes of deat	th were	as f	ollows		
-	th were Males.				COTAL.
-	MALES.	Fı		s. 7	Cotal. 19
	Males. 16	Fı	MALES	s. 7	
General Paralysis Apoplexy and Disease of the D	Males. 16 } 12	F1	emales 3	s. 7 	19
General Paralysis Apoplexy and Disease of the Brain	Males. 16 } 12 1	F1 	emales 3 10 1	s. 7 	19 22 2
General Paralysis Apoplexy and Disease of the Brain Epilepsy	Males. 16 } 12 1 s 4	F1 	EMALES 3 10 1 4	s. 7 	19 22 2 8

7

No inquest has been held since the last visit. Few *post mortem* examinations are made, the bodies of patients deceased being generally removed by their friends, to whom due notices of their approaching death are given.

The sanitary condition of the Asylum, wherein there has not since the last visit been any case of epidemic disorder, is at present very good : seven men and three women only are registered as under medical treatment. We find, however, upon inquiry, that a considerable number of other patients, including many Epileptics, are taking medicine regularly. We are of opinion that the names of all such patients should be duly entered in the Medical Journal.

There has not during the past year been any instance of seclusion.

	MALES.	FEMALE	TOTAL.	
Sundays	157	 147		304
Week-days	131	 134		265

The record of employment shewed the following results :--

MALES.		FEMALES.
Agriculture	74	Sewing and Knitting104
Trades	27	Laundry Department 23
Wards and Offices	47	Wards and Offices 10
Other	11	

The ordinary charge for maintenance, which is the same as at Burntwood, is 9s., and that for out-county patients, 14s. per week.

The Asylum, which is estimated to accommodate 500

patients, is, as will be observed, now full. Vacancies, however, will shortly be created by the removal to Burntwood of a number of harmless and imbecile patients, who are transferred thither from time to time, as occasion requires.

No Pauper Lunatics are sent in the first instance to Burntwood. The cases for transfer are selected by Dr. Bower.

The staff of Attendants is as follows :---

MALE DIVISION.	FEMALE DIVISION.
Head 1	Ordinary21
Ordinary20	Night 1
Night 1	

In reference to the observations in the last Report as to the insufficiency of the remuneration to secure and retain the services of properly qualified attendants, we have satisfaction in stating that the scale of wages has been raised in both divisions.

The present staff of Day Attendants appears to be adequate. There is still, however, only one Night Attendant on each side.

Considering the large number of recent and acute cases received into this Asylum, and having regard to the fact communicated to us by Dr. Bower, that as many as 70 of the present patients are of suicidal propensities, we are strongly of opinion that an Additional Attendant in each division is required for the proper supervision and nursing of the patients during the night. We trust, therefore, that this important matter will be reconsidered by the Committee of Visitors.

The patients generally at the time of our visits were quiet and orderly, and their personal condition upon the whole was satisfactory. The exceptions were in the

C

Wards in the respective Divisions occupied by patients of the worst class. The excitement of the female patients of that class was in some measure attributable to the excessive congregation of numbers in Ward 7, in consequence of Ward No. 1 being in course of painting and renovation, and the inmates for a time distributed over Wards 3, 7, and 8.

As respects out-door exercise, we find that about 40 women are taken out for walks in the country on five days in the week, and that from 60 to 70 working men enjoy this privilege on Sundays.

With the above exceptions, however, the patients of both sexes are, as a general rule, restricted for exercise to their Airing Courts. We are satisfied that more extended exercise on more frequent occasions, and comprising much larger numbers, would produce a very beneficial effect, and materially promote the health and orderly habits and demeanor of the patients generally.

We have to report very favourably, as heretofore, of the cleanliness and good order of the several Day-rooms, and Dormitories, Beds and Bedding. We think, at the same time, that the Wards generally would be materially improved in comfort and aspect by the introduction of more furniture of an ordinary domestic kind, and simple decorations and objects of interest.

The Dining-hall is nicely decorated, and we saw therein at dinner 190 male patients, all of whom conducted themselves remarkably well.


The Basement Wards on each side are in course of being painted in bright and cheerful colours.

In the course of our inspection we saw the arrangements in operation for deodorizing and utilizing the sewage, the whole of which, as well as from the Asylum as the adjoining County Gaol, is distributed by gravitation over the grass land of the Asylum.

There was little or no offensive odour perceptible, and in illustration of the pecuniary advantage derived, we may state that about 68 tons of hay have in this exceptionally dry Summer been harvested from the 25 acres of land thus irrigated.

Dr. Bower continues to devote his best attention to the management of the Asylum, and the care and benefit of its inmates.

> R. W. S. LUTWIDGE, Commissioners JOHN D. CLEATON, in Lunacy.



ANNUAL REPORT OF THE MEDICAL SUPERINTENDENT.

÷

My LORDS AND GENTLEMEN,

The different Tables published with this Report Admission of shew that the rate of admission into the Asylum ^{Lunatics.} has not diminished, the numbers for the past year being, with the exception of 1862, greater than at any former time.

For some years after the passing of the Lunacy Causes of Act of 1863, the increase of Lunatics in Asylums Lunacy. was explained by the assumption that those previously detained in Workhouses had been removed to Asylums, but this explanation cannot after so long a time be relied on.

It is only by referring to the causes of insanity in those admitted, that the increasing demand for Asylum accommodation can be accounted for.

Most of the Lunatics discharged as cured, Recurrent although of sound mind and perfectly well on Insanity. leaving, are so only for a longer or a shorter time; being liable to relapses either from the recurrent nature of the complaint or from insufficient diet and want of the care and attention given to them whilst under supervision in the Asylum.

Table 4 shews that 90 out of the 266 admitted in 12 months had been previously attacked by insanity, and a considerable number of these had at some former period been in the Asylum several times.

The discharge of such convalescent Lunatics, although far from satisfactory, is a necessity: directly on the cessation of a paroxysm, although with a certainty of relapse, an outcry for the discharge of the Lunatic is made, and a charge of illegal detention raised by persons ignorant of the recurrent nature of the disorder.

Explanation of Diminution in Numbers.

A comparison between the numbers resident in the years 1867 and 1868 shews a diminished average in the latter year; the number for 1867 being 519, whilst in 1868 they only reached 500. The transfer during the Spring of 1868 of 100 Lunatics to the Asylum at Burntwood explains this apparentanomaly, the admissions having really been less numerous in 1867, although the resident numbers were greater.

Of the 133 males and the 133 females admitted since last Report, 22 alone were registered as being in moderate health,-the remaining 244 being either in feeble and exhausted condition, or labouring under bodily disease of an aggravated character.

Form of Disorder in those admitted.

An analysis of these admissions shews that 31 were suffering from Epilepsy; 25 from General Paralysis; 26 from Diseased Brain; and 20 from the Natural Decay of Old Age.

In all such cases as these above enumerated transfer to an Asylum is useless; medical treatment being of no avail, and the removal in a state of exhaustion having a tendency to hasten death.

Enquiry into the origin of the insanity in the cases admitted shews that Intemperance, Disease of the Brain, Poverty, Hereditary Predisposition, and other bodily diseases, constitute the exciting cause of the attack; unfortunately it has in general been

Cause of Mental Disorder in those admitted.

found that these various causes have been of long standing and preclude any chance of recovery.

69 Lunatics suffering from Acute Mania were admitted within the year, of which number 41 were of the male sex. Experience shews that this form of insanity, although characterised by excitement and violence, is one of the most curable descriptions of the disorder, and less liable to a relapse, if a return of the exciting cause can be prevented. This termination, however, can only be hoped for when treated in the earlier attacks, and before structural changes in the brain have taken place.

The large mortality within the year constituted Mortality. a constant source of anxiety. The general health of those permanently resident is remarkably good, and it is only by a careful examination of the state of the Lunatics when admitted, that the real cause for the deaths can be ascertained. Out of 88 deaths, 79 patients were registered on admission as being in an incurable state of disease and in feeble and exhausted condition.

Of the 266 admissions 36 died within a very short time after becoming inmates; whilst very many of the others are found to be suffering from the various forms of cerebral disease, and are in a most unsatisfactory and precarious state.

Of the 492 Lunatics resident on December 31st, Curability of 1868, 33 only can be called curable, and probably several of these may not verify the hopes of recovery. The opinion that paroxysms of insanity cease as the bodily powers recover their tone is not always found to be correct.

In many instances which have come under

the Disorder.

observation, the mental state has become more unsound and feeble, even whilst the bodily health of the Lunatic has improved; and instances are not uncommon where attacks have terminated in an incurable state of Dementia or Imbecility, and a sound state of bodily health.

Form of Disorder in those employed. Many of the inmates employed in this Asylum are of the above-mentioned class, and these persons are only fitted to remain in Asylums where their wants and occasional fits of excitement, or suicidal despondency, can be adequately attended to.

Suicidal Propensity. 93 Lunatics were admitted in whom a suicidal propensity had shewn itself, and many out of this number had actually made attempts to destroy life previous to admission.

Great watchfulness and vigilant attention are required to frustrate the cunning and craft often shewn by such Lunatics to compass their suicidal purpose.

Although several very determined attempts at suicide have been made since admission, happily no instance of death from such causes has occurred; this result, considering the unprecedented number of such cases, shews exemplary vigilance on the part of all the Attendants more immediately connected with the charge of them.

The propensity for committing self-destruction is very frequently found to depend upon a debilitated state of the system, from want of sufficient food: where such is the cause, an improved state of bodily health from good diet is frequently followed by the removal of the desire to destroy life.

Re-admissions

13 Lunatics have been re-admitted in less than 12 months after their discharge, and a close enquiry 17

into the reason for these relapses has shewn that failing health from want of proper nourishment, or a return to previous habits of intemperance, has in every instance fully accounted for the recurrence of the insanity.

During the year the Asylum has been perfectly Absence of Local or free from any disease of a local or epidemic character, Epidemic whilst the robust appearance of the chronic cases Diseases. indicates the healthiness of the locality and the sufficiency of the diet.

Employment and amusements of various kinds Employment still constitute important features in the treatment ments. of those under care in the Asylum; both of which modes of treating the disorder not only tend to diminish violence and refractory behaviour, but also most effectually assist in promoting recovery.

The Schools and Chapel have been attended Attendance at with the usual amount of diligence, and have proved School. beneficial in promoting orderly behaviour; although it must be confessed that but slight improvement to the education has resulted from the efforts of the School Teachers, which have, however, been persevering.

Much zeal and forbearance have been shewn by Conduct of all the Officers and Attendants, and I have had Attendants. every reason to be thankful that so efficient and attentive a staff have assisted me in my attempts to faithfully discharge my duties, and in promoting the welfare of the Lunatics under treatment.

> I am, my Lords and Gentlemen, Your very obedient Servant, MARK NOBLE BOWER, Medical Superintendent.

D

STATISTICAL TABLES.

		L		
	3	ŝ		2
	1	ŀ		1
	1	ļ	•	
	1			
	3			1
	1			1
	1			
	1			
	-			
	-			
	-			
	-			
	-			
	-			
	-			
	-			

Total.	535 266	801			309	492 311	803 33 459 791 13
Males. Females	288 133	421		The sea	168	253 139	392 22 231
Males.	247 133	380	end.		141	239 172	411 11 228
			Total.	$114 \\ 7 \\ 100 \\ 88$			ntwood
		1868	Females	58 2 80 28			1868 Curable Incurable those at Bur
		during	Males.	56 5 20 60			er, 186 7 { Cura 1 Incu ng those
		Total number under treatment in County Asylum, Stafford, during 1868				in the Asylum 31st December, 1868	Total number belonging to County of Stafford, 31st December, 1868 Probability of Recovery of the numbers resident in County (Curable Asylum, Stafford, 31st December, 1868
		Asylum,		ч Ч		1868 unty of	ord, 31st ssident in S ie Books
	nber, 18	County .		irntwoo		cember, ig to Co	of Staff mbers re- er, 1868 ear on th in 1868
	st Decer 1868	ent in (lum, Bu		31st De belongir	County the nun Decemb th the ye harged i
	rlum 31s le year	r treatm	1	ary Asy		Asylum itwood,	ging to very of d, 31st roughou nose disc
	the Asy uring th	er unde	Discharged-	Auxili		in the A at Burn	er belon of Recc Staffor mber th ns on th
	Patients in the Asylum 31st December, 1867 Admitted during the year 1868	al numb	Disc	Recovered		Remaining in the Asylum 31st December, 1868 Ditto at Burntwood, belonging to County	Total number belonging to County of Staff Probability of Recovery of the numbers re Asylum, Stafford, 31st December, 1868 Average number throughout the year on th Re-admissions on those discharged in 1868
	Pati Adr	Tota		Reli Reli Diec		Ren D	Tota Prol Ave Re-a

18

	Males.	Females	Total.
Acute Mania	41	28	69
Chronic "	22	11	33
Ordinary "	8	3	11
Epileptic "	9	12	21
Puerperal "		13	13
Hysterical "		6	6
Melancholia	25	32	57
Dementia	11	12	23
Senile Imbecility	5	6	11
Imbecility	7	3	10
Idiocy	5	7	12
Total	133	133	266

FORM OF DISORDER ON ADMISSION.

II.

		100000000000000000000000000000000000000	and the second second
	Males.	Females	Total.
One week	30	21	51
One month	37	44	81
Two months	. 24	18	42
Four months	16	17	33
Twelve months	9	16	25
Two years	7	2	9
Five years	2	4	6
More than five years	4	5	9
From birth	4	6	10
Total	133	133	266

DURATION OF DISORDER ON ADMISSION.

III.

IV.

NUMBER OF ATTACKS.

	Males.	Females	Total.
First attack	87	89	176
More than one attack	46	44	90
Total	133	133	266

	Males.	Females	Total.
Married	63	68	131
Single	55	48	103
Widowed	12	16	28
Not ascertained	3	1	4
. Total	133	133	266
Established Church	80	77	157
Dissenters of various persuasions	34	36	70
Roman Catholics	8	7	15
Not ascertained	11	13	24
Total	133	133	266

SOCIAL AND RELIGIOUS CONDITION.

v.

AMOUNT OF EDUCATION.

	Males.	Females	Total.
Able to read and write	46	30	76
" to read only	29	27	56
Totally uneducated	46	66	112
Not ascertained	12	10	22
Total	133	133	266

VII. AGE OF PATIENTS ON ADMISSION.

abe art attenues and	Males.	Females	Total.
From 5 to 15 years	2	3	5
" 15 to 25 "	24	25	49
" 25 to 35 "	31	33	64
" 35 to 50 "	42	38	80
" 50 to 60 "	19	18	37
" 60 to 70 "	12	12	24
" 70 to 80 "	3	3	6
" 80 to 90 "		1	1
Total	133	133	266

			Males.	Females	Total
Affected	wit	h General Paralysis	22	3	25
"	"	other forms of Paralysis	8	4	12
"	,,	Diseased Brain	14	12	26

			Males.	Females	Total.
Affec	ted wit	h General Paralysis	22	3	25
"	"	other forms of Paralysis	8	4	12
"	"	Diseased Brain	14	12	26
,,	"	Hysteria		8	8
"	"	Epilepsy	14	17	31
"	"	Puerperal Exhaustion		6	6
"	"	Phthisis Pulmonalis		2	2
Pregr	ant			1	1
In go	od heal	lth	13	9	22
Natur	ral Dec	ay from Old Age	10	8	18
With	Cut T	hroat	2		2

In a state of Maniacal Exhaustion...

In Feeble Condition

Total.....

9

54

133

17

96

266

8

42

133

VIII.

BODILY DISEASE OF CONDITION ON ADMISSION

IX.

and property states	Males.	Females	Total.
Intemperance	24	10	34
Diseased Brain	16	13	29
Hereditary Tendency	31	33	64
Epilepsy	10	8	18
Want of Food, and Trouble	17	10	27
Sunstroke	2		2
Injury to Head	2		2
Masturbation	2		2
Congenital	8	6	14
Old Age	10	10	20
Puerperal Irritation		18	18
Hysteria		6	6
Other Bodily Diseases	11	19	30
Total	133	133	266

	Males.	Females	Total.
General Paralysis	20	2	22
Acute Mania and Exhaustion	9	6	15
Diseased Brain and Atrophy	1	2	3
" " Paralysis	7	4	11
", " Heart	4	3	7
", " Epilepsy	4	2	6
", ", Fracture of Ribs	1		1
", ", Muco Enteritis	1		1
Old Age and Natural Decay	7	2	9
Phthisis Pulmonalis	2	4	6
Puerperal Mania and Exhaustion		1	1
Gangrene of Lungs	1 ·		1
Diseased Liver	1	1	2
Diseased Heart	1	1	2
Ascites	1		1
Total	60	28	88

CAUSE OF DEATH.

х.

Е

AGE O	F THOSE	WHO	HAVE DIE	D DURING	THE	TWELVE
			MONTH	s.		

					Males.	Females	Total.
From	15	to	25	years	4	3	7
,,			35	,,	12	4	16
"	35	to	50	,,	24	7	31
,,	50	to	60	",	9	9	18
"	60	to	70	,,	8	5	13
"		to		,,	1		1
"	80	to	90	",	2		2
			To	tal	60	28	88

XII.

LENGTH OF RESIDENCE OF THOSE WHO HAVE BEEN DISCHARGED OR HAVE DIED DURING THE YEAR.

	DIS	SCHARG	ES.		DEATHS	
	Males.	Females	Total.	Males.	Females	Total.
1 Week				4	2	6
2 Weeks				4	3	7
1 Month	3	2	5	7	1	8
2 Months	8	12	20	1	2	3
4 Months	15	13	28	6	4	10
8 Months		18	36	9	2	11
12 Months	7	9	16	9	5	14
2 Years		4	9	8	5	13
3 Years		2	5	5	2	7
4 Years						
5 Years	2		2	1	1	2
7 Years				1	1	2
10 Years, &)		1.004		5		5
above ∫				0		9
Total	61	60	121	60	28	88

XI.

OCCUPATION OF PATIENTS.

XIII.

Males. Females Total. 170 266 26 3 6 20 07 20 00 3 61 27 -133 75 19 26 ÷ : 9 : 20 : : ÷ : : : ÷ : ÷ Total...... 133 95 00 CN 00 20 00 07 01 -: E Brought forward Watchman Painters and Glaziers Paper-hanger School Teachers Shoemakers Silk Dyers Soldier Station-master Timekeeper Turner Servants Tailors Potters Shingler No occupation Puddlers Tape-weaver Sempstresses Males. Females Total. 20 170 30 67 26 4 52 64 67 61 00 01 00 67 10 -75 20 \$: : : : : ÷ : : : : ÷ ŝ -: ÷ : 95 30 5 00 -1 25 4 67 01 CN 67 CN 2 67 : Carried forward... Brought forward File Cutters Gardeners Gunsmith Housewives Huckster Innkeepers Nailors Labourers Farmers Grocers Groom Jeweller Miners Musicians Furnacemen Engineers Locksmiths Glass Engraver Males. Females Total. 26 00 67 00 01 67 67 -:. ÷ : : : ÷ ÷ ÷ : ÷ : ÷ ÷ : : : -: -64 25 00 67 00 67 67 Commercial Traveller Carried forward ... Butchers Cattle Dealer Baker Boatmen Boiler-maker Bundler Confectioner..... Cooper Blacksmiths Bricklayers Capmaker Clerk Collier Carpenters Brickmaker Basket-makers Bailiff

27

XIV.

MENTAL CONDITION OF THOSE REMAINING IN THE ASYLUM ON THE 31st DECEMBER, 1868.

	Males.	Females	Total.
Acute Mania	16	19	35
Chronic "	51	56	107
Recurrent "	33	48	81
Hysterical "		13	13
Puerperal "		13	13
Epileptic "	20	11	31
Epilepsy with Dementia	10	18	28
", ", Idiocy	10	14	24
Dementia	17	6	23
", with General Paralysis	14	4	18
Melancholia	5	13	18
Imbecility	22	15	37
" with Diseased Brain …	15	6	21
Idiocy	18	8	26
Senile Dementia	8	9	17
Total	239	253	492

		and a second	
	Males.	Females	Total.
In good health and condition	68	62	130
In impaired health and condition	98	121	219
Paralyzed	33	27	60
Epileptic	40	43	83
Total	239	253	492

BODILY HEALTH AND CONDITION OF THOSE REMAINING IN ASYLUM DECEMBER 31st, 1868.

XV.

XVI.

NUMBERS DIED IN EACH MONTH	Total.	13	4	11	9	6	4	5	6	8	53	12	5	:	88
	Females	9	:	4	:	e9.	1	3	5	4	1	:	1	:	28
	Males.	7	4	2	9	9	3	67	4	4	1	12	4	:	60
NUMBERS DISCHARGED IN EACH MONTH.	Total.	9	2	14	11	11	9	9	15	10	10	13	17	100	221
	Females	2	1	8	8	9	3	1	8	ñ	3	9	6	80	140
	Males.	4	1	9	3	5	3	õ	4	õ	7	1	8	20	81
NUMBERS ADMITTED IN EACH MONTH.	Total.	18	26	25	29	26	21	29	21	20	22	10	19	:	266
	Females	11	11	15	11	15	6	13	6	8	8	5	18	:	133
	Males.	2	15	10	18	11	12	16	12	12	14	5	1	:	133
		January	February	March	April	May	June	July	August	September	October	November	December	Transferred to Burntwood Asylum	Total

30

Dun	1113,	SINCE	THE	OTEN	ING O	r Ini	-		
		Discha	rged.		50	8	~ .	. 00	f.
Year.	Number of Admissions.	Recovered.	Relieved and on Trial.	Died.	Number remaining 31st December.	Average Number Resident.	Per-Centage of Recoveries on Admissions.	Per-Centage of Deaths on Average number resident.	Per-Centage of Deaths on Total Number under Treatment,
$\begin{array}{r} 1819\\ 1820\\ 1821\\ 1822\\ 1823\\ 1824\\ 1825\\ 1826\\ 1827\\ 1828\\ 1829\\ 1830\\ 1831\\ 1832\\ 1833\\ 1834\\ 1835\\ 1836\\ 1837\\ 1838\\ 1839\\ 1840\\ 1841\\ 1842\\ 1843\\ 1844\\ 1845\\ 1846\\ 1847\\ 1848\\ 1849\\ 1850\\ 1851\\ 1852\\ 1853\\ 1854\\ 1855\\ 1856\\ 1857\\ \end{array}$	$\begin{array}{c} 121\\ 94\\ 85\\ 92\\ 104\\ 103\\ 126\\ 111\\ 108\\ 153\\ 123\\ 135\\ 121\\ 128\\ 121\\ 133\\ 128\\ 113\\ 116\\ 112\\ 133\\ 118\\ 107\\ 139\\ 121\\ 128\\ 122\\ 53\\ 59\\ 68\\ 49\\ 57\\ 179\\ 166\\ 172\\ 165\\ 174\\ 172\\ 203\\ \end{array}$	$\begin{array}{c} 36\\ 32\\ 36\\ 45\\ 41\\ 55\\ 69\\ 38\\ 57\\ 65\\ 55\\ 55\\ 55\\ 55\\ 55\\ 55\\ 55\\ 55\\ 55$	$\begin{array}{c} 16\\ 22\\ 39\\ 22\\ 25\\ 33\\ 32\\ 30\\ 42\\ 40\\ 52\\ 28\\ 39\\ 43\\ 42\\ 45\\ 39\\ 26\\ 22\\ 38\\ 32\\ 26\\ 48\\ 31\\ 32\\ 11\\ 14\\ 811\\ 7\\ 7\\ 12\\ 19\\ 57\\ 10\\ 412 \end{array}$	$\begin{array}{r} 8\\10\\12\\9\\14\\15\\27\\19\\17\\23\\29\\34\\24\\18\\19\\31\\25\\38\\26\\35\\433\\36\\25\\33\\4\\18\\17\\21\\11\\9\\38\\31\\58\\31\\58\\53\\51\\67\\74\end{array}$	$\begin{array}{c} 11111\\ 111111$	57 80 83 94 114 134 150 150 151 166 180 172 179 182 189 193 197 203 202 209 233 245 244 232 245 244 232 245 244 242 250 260 258 254 248 250 303 375 405 386 398 412 420	$\begin{array}{c} 100\\ 29.75\\ 34. 4\\ 42.35\\ 50. 0\\ 43.26\\ 39.80\\ 43.65\\ 62.16\\ 35.18\\ 37.25\\ 52.84\\ 46.66\\ 45.45\\ 42.96\\ 55.37\\ 38.34\\ 56.25\\ 40.70\\ 44.82\\ 45.53\\ 25.56\\ 38.98\\ 51.59\\ 41.72\\ 46.28\\ 47.65\\ 39.34\\ 45.28\\ 50.84\\ 45.28\\ 50.84\\ 48.52\\ 67.35\\ 28. 7\\ 25.69\\ 43.37\\ 55.81\\ 42.42\\ 52.29\\ 56.39\\ 49.26\end{array}$	$\begin{array}{c} \begin{array}{c} \begin{array}{c} \text{Herm}\\ \text{Herm}\\ \text{Herm}\\ \hline \\ 14. \ 3\\ 12.50\\ 14. \ 45\\ 9.57\\ 12.28\\ 11.19\\ 18. \ 0\\ 12.66\\ 11.25\\ 13.85\\ 16.11\\ 19.76\\ 13.40\\ 9.89\\ 9.52\\ 9.84\\ 15.73\\ 12.31\\ 18.81\\ 12.44\\ 15. \ 2\\ 13.87\\ 13.52\\ 15.51\\ 10.68\\ 13.64\\ 13.60\\ 6.92\\ 6.58\\ 8.26\\ 14.32\\ 13.73\\ 12.81\\ 16.26\\ 17.61\\ \end{array}$	$\begin{bmatrix} 0.61 \\ 6.61 \\ 6.45 \\ 6.81 \\ 4.97 \\ 6.73 \\ 6.60 \\ 10.22 \\ 7.27 \\ 6.77 \\ 7.49 \\ 9.35 \\ 11.37 \\ 8.13 \\ 5.90 \\ 5.83 \\ 6.1 \\ 9.42 \\ 8.6 \\ 12.2 \\ 8.83 \\ 10.11 \\ 9.52 \\ 9.37 \\ 9.54 \\ 7.2 \\ 8.80 \\ 9.13 \\ 5.78 \\ 5.32 \\ 6.48 \\ 3.65 \\ 6.27 \\ 8.63 \\ 6.1 \\ 10.13 \\ 9.39 \\ 9.13 \\ 11.59 \\ 12.7 \end{bmatrix}$
1858 1859 1860 1861 1862	205 222 250 225 236	$ \begin{array}{r} 101 \\ 116 \\ 108 \\ 109 \\ 148 \end{array} $	$ \begin{array}{c} 10 \\ 15 \\ 13 \\ 61 \\ 69 \end{array} $		459 480 527 518 475	$\begin{array}{r} 448 \\ 471 \\ 513 \\ 509 \\ 492 \end{array}$	$\begin{array}{r} 49.26 \\ 53.15 \\ 43.20 \\ 48.44 \\ 62.70 \end{array}$	$\begin{array}{c} 13.83 \\ 14.86 \\ 15.95 \\ 12.57 \\ 12.60 \end{array}$	$\begin{array}{r} 9.61 \\ 10.27 \\ 11.23 \\ 8.51 \\ 8.22 \end{array}$
$\begin{array}{c c} 1863 \\ 1864 \\ 1865 \\ 1866 \\ 1867 \\ 1868 \end{array}$	$\begin{array}{c} 219 \\ 225 \\ 338 \\ 261 \\ 248 \\ 266 \end{array}$	$ \begin{array}{r} 124 \\ 95 \\ 108 \\ 107 \\ 99 \\ 114 \end{array} $	$35 \\ 185 \\ 47 \\ 26 \\ 107$	87 76 78 80 84 88	$\begin{array}{r} 483 \\ 502 \\ 469 \\ 496 \\ 535 \\ 492 \end{array}$	$ \begin{array}{r} 483 \\ 513 \\ 481 \\ 484 \\ 519 \\ 500 \\ \end{array} $	$\begin{array}{c} 56.62 \\ 42.22 \\ 41.86 \\ 40.99 \\ 39.91 \\ 42.85 \end{array}$	18.10 14.81 16.21 16.52 16.18 17.60	$\begin{array}{c} 12.53 \\ 10.73 \\ 9.16 \\ 10.95 \\ 11.29 \\ 10.98 \end{array}$
	7407	3321	1657	1937	102	14147	44.83	13.69	8.52

1

GENERAL STATEMENT OF ADMISSIONS DISCHARGES, AND DEATHS, SINCE THE OPENING OF THE INSTITUTION.

XVII.

XVIII.

ADMISSIONS, DISCHARGES, AND DEATHS FOR DECENNIAL PERIODS.

ge					
Per-Centage of Deaths on	Total Num- ber under Treatment.	7.7	8.3	7.1	9.8
Per-Centage of Deaths on	Average Number Resident.	14.27	13.18	9.99	14.18
Per-Centage	or necoveries on Admis- sions.	45.26	42.76	45.84	47.1
	Died.	199	268	247	586
Discharged.	Relieved, and on Trial.	343	361	226	159
Disch	Recovered.	515	523	414	897
Number of	Admissions.	1140	1223	903	1908
Number	Resident.	1394	2032	2472	4132
Decennial	Period.	$1821 \\ to \\ 1830 \\ \end{bmatrix} \cdots$	$1831 \\ to \\ 1840 \\ 1840 \\ \end{bmatrix} \cdots$	$1841 \\ to \\ 1850 \\ \end{bmatrix} \cdots$	$\left. \begin{array}{c} 1851 \\ to \\ 1860 \end{array} \right\} \dots$

		1.7.311 (B)(1.17)	Males.	Females	Total.
Numbers	employed	daily	155	148	303
"	attending	Chapel daily	140	135	275
"	"	School daily	44	40	84

AVERAGE NUMBER OF LUNATICS EMPLOYED, AND OF THOSE ATTENDING CHAPEL AND SCHOOL.

XX.

AVERAGE CHARGE PER HEAD, PER WEEK, FOR PATIENTS IN THE COUNTY ASYLUMS AT STAFFORD AND BURNT-WOOD, FOR THE YEAR 1868.

XIX.

XXI.

AVERAGE COST PER HEAD, PER WEEK, (under the different heads of expenditure,) for the year 1868, of Patients in County Asylum, Stafford.

	s.	D.
Salaries and Wages	1.	$10\frac{1}{2}$ $\frac{8678}{26051}$
Provisions	5.	2^{3}_{4} $\frac{14927}{26051}$
Wines and Spirits	0.	$1\frac{1}{4}$ $\frac{1841}{26051}$
Necessaries	0.	$9\frac{1}{4}$ $\frac{2561}{26051}$
Surgery and Dispensary	0.	$1 \frac{7192}{20051}$
Clothing	0.	$8\frac{1}{4}$ $\frac{17045}{20051}$
Furniture, Bedding, &c	0.	$4\frac{3}{4}$ $\frac{13975}{26051}$
Other Expenses (Miscellaneous)	0.	$1\frac{1}{4}$ $\frac{11245}{20051}$
Average for the Year	9.	31 25362 26051

AMOUNT OF POPULATION, AND NUMBER OF LUNATICS CHARGEABLE TO UNIONS.

XXII.

1.00			-			~
21,135,515	816,056	516	800	1 in 620	1 in 494	43,158
Population of England and Wales	" of Staffordshire	Number of Pauper Lunatics in Unions, or with friends throughout Staffordshire	", ", on the books of the Stafford County Asylums	Ratio of Pauper Lunatics to Population in Staffordshire	", ", in England and Wales	Total amount of Lunatics in England and Wales, December 31st, 1867

XXIII

DIFT TABLE

		ES	Tea with Milk	pt	-	—	-	-	-	-	-	1	
	н.	FEMALES	Butter.	0Z.	-467	mia	-461	-(0	-	-(0	-101	31	
	P E	FE	Bread.	0Z.	9	8	9	9	8	9	9	42	
	SUPPE	in in	Beer.	pt.	00 4F	10141	15)4r	-	-014	-	-	54	
	20	MALES.	Cheese.	0Z.	63	2	2	67	67	67	67	14	
		M	Bread.	0Z.	8	8	8	80	8	8	8	56	
			Other Vegetables.		38	ano 1	r. LVed	tes ti			aw :	Not	
			Potatoes.	Ib.	ester	:	:	10/4	:	ete	:	$2\frac{1}{4}$	1
		rò	Rice or other Puddings.	0Z.	-	8	:	:	80	:	:	16	
		FEMALES.	Meat Pie.	0Z.	:		10	:	-	-	10	20	
-		EM	'dnog	pt.	:	1	:	:	1		:	F0	
		H	Beer.	pt.	-404	-67	-(01	min	ria.	milen	-la	31	
	В.		Bread.	0Z.	8	4	8	9	4	9	8	32	
	NE		Cooked Meat free from bone.	0Z.	20	:	:	5	:	5	-	15	
4	A		Other Vegetables.		3.8	ano	r LAGG	toite	nd b	p əų <i>B</i> j	i MG	Not	AS
1	DI		Potatoes.	Ib.	et(e		:	at(+	:	15(4		24	2
+			Rice or other Puddings.	0Z.	:	10	:	:	10	:	:	20	×
1		MALES.	Meat Pie.	0Z.	:		14	:	-	:	14	28	ш
+		MAJ	'dnog	pt.	:	1	:	:	-	:	:	5 0	
+			Beer.	pt.	nte	60) 4	লাৰ	-	n(#	10/4	m +	54	
			Вгеяд.	0Z.	9	8	8	9	9	9	8	36	
			Cooked Meat	0Z.	9	:	:	9	:	9	:	18	
			-	_	_	_	-		_				
	E	ES.	Butter.	OZ.	m(01	-419	-la	-64	nia	ri(a	49	33	
	AS	FEMALES.	Bread.	0Z.	9	8	9	8	9	9	8	42	
	KE	FEI	Coffee with Milk and Sugar.	pt.	1	1	1	1	1	1	-	1	
	BREAKFAST.	ES.	Bread.	0Z.	00	80	8	80	80	8	8	56	
	BI	MALES.	Cocoa with Milk and Sugar.	pt.	1	1	1	1	1	1	1	1	
					SUNDAY	MONDAY	TUESDAY	WEDNESDAY	THURSDAY	FRIDAY	SATURDAY	TOTAL WEEKLY AMOUNT.	
-		_			00	A	H	A	H	H	00		

and Sugar.

t. -- --

n

TO WORKING PATIENTS.—Bread, cheese, beer, and tobacco, as indulgences.

Males, 30 ounces, cooked and free from bone. Females. 24 ounce

The liquor in which the meat of the previous day has been boiled, 125 pounds of meat, consisting of legs and shins of beef, 15 pound of trice, 3 pounds of onions, 3 pounds of neeks, 6 ounces of salt, 2 ounces of pepper, 35 quarts of peas, with herbs, &c., consisting of carrots, turnips, cabbage, celery, parsley, and parsnips, according to the season, and sufficient water to make 100 pints.

9 pounds and 6 ounces of cocoa, 6 pounds and 4 ounces of sugar, 9 quarts of milk, and sufficient water to make 200 pints.

TO MAKE COCOA FOR 200 PATIENTS.

TO MAKE COFFEE FOR 200 PATIENTS. 34 pounds of coffee, 64 pounds of sugar, 9 quarts of milk, and sufficient water to make 200 pints.

1 pound and 9 ounces of ten. 62 pounds of sugar, 9 quarts of milk, and sufficient water to make 200 pints.

Females, 24 ounces, cooked and free from bone.

Full Diet, consisting of 6 ounces of meat, with ale, wine, or brandy, in cases of illness or debility. D K L L X J

36

- - -

-1 1

-

ACCOUNTS.

GARDEN AND FARM ACCOUNT.

For the year ending December 31st, 1868.

Dr.						
	£	s.	d.	£	8.	d
Stock on hand 31st December, 1867-						
Cows, Calves, and Pigs 71	12	10	0			
Hay and Straw 18	32	0	0			
Mangold Wurtzels and Turnips 4	13	4	0			
Mule and Donkey 1	11	0	0			
Ducks and Fowls	9	16	0			
Implements 16	33	9	0			
				1121	19	1
£ s. d.						
By Cash paid for—						
Stock 25 0 1						
Implements and Repairs 17 1 2 $\left.\right\}$ 8	30	13	11			
Cartage 38 12 8)						
Food for Stock 40	52	18	5			
Plants, Shrubs, Seeds, &c 4	18	3	5			
Straw for Cattle 7	76	0	6			
Land Rented144 0 0 20	1	19	6			
Rates and Taxes $\dots 57 19 6$	1	10	0			
				869	15	-
Estimated Rent of Asylum Property			• • • •	102	0	(
" Value of Grains and Wash .				80	0	(
Gardeners Wages				12	0	(

Total Debit..... £2185 14 9

GARDEN AND FARM ACCOUNT.

For the year ending December 31st, 1868.

Cr.						
De la Mille anna anna Anna an	£	s.	d.	£	s.	d.
Stock on hand 31st December, 1868-	-					
Cows, Calves, and Pigs	737	10	0			
Hay and Straw	221	0	0			
Mangold Wurtzels and Turnips	21	0	0			
Mule and Donkey	11	0	0			
Ducks and Fowls	12	0	0			
Implements	164	9	0			
La				1166	19	0
PRODUCE CONSUMED IN THE ASYLUM	ſ.					
Carrots, 1 ton, 5 cwt., at 75s)						
Parsnips, 5 tons, 19 cwt., at 90s.	31	9	3			
Milk, 43678 quarts, at 3d	545	19	6			
Pigs, 688 ⁶ / ₂₀ scores at 10s	344	3	0			
Eggs	4	16	0			
Ducks and Fowls	7	6	6			
Onions, Cabbage, Fruit, &c	175	0	0			
Potatoes, 752 bushels, at 4s	150	8	0			
-				1259	2	3
BY SALE.						
Cows, Calves, and Pigs	111	4	6			
Eggs		14	6			
Aftermath	5	0	0			
				125	19	0
Total Cred	it			2552	0	3
Total Deb						9
Balance to	Pro	fit		£366	5	6
					-	

.

•

BALANCE

Receipts.

	£	s.	d.
Balance in favour of Asylum, 31st December, 1867	2393	0	11
By Sale of House Produce, &c	114	19	4
" of Farm Stock, &c	125	19	0
From County Treasurer for Building Repairs,			
including Artificers Wages, Instalment for			
Painting outside of Building, Insurance, &c.	1422	3	11
From Unions for Care, Maintenance, Clothing,			
and other Expenses of the whole of the			
Lunatics belonging to the County of Stafford	14403	8	10
From other Counties, Boroughs, and Friends			
of Patients	191	8	1
Arrears due from Unions, 31st December, 1868	4861	1	7

£23512 1 8

STATEMENT OF THE FINANCES OF

Cr.

Q	£	8.	d.	
Balance in hands of Treasurer	7	11	10	
", ", of Superintendent	100	0	0	
Arrears due from Unions for the Maintenance of				
Patients (as stated above)	4861	1	7	

£4968 13 5

SHEET.

Payments.

£ s. d. By Building Repairs, including Artificers Wages, Instalment for Painting outside of Building, Insurance, &c., as specified on next page		P	~	.1
Instalment for Painting outside of Building, Insurance, &c., as specified on next page 1422 3 11 By the Years Expenditure on account of the Maintenance of Patients at the Stafford Asylum, as specified on next page	Pr Puilding Donaing in als ding Autif som Wagen	£	8.	a.
Insurance, &c., as specified on next page 1422 3 11 By the Years Expenditure on account of the Maintenance of Patients at the Stafford Asylum, as specified on next page				
By the Years Expenditure on account of the Maintenance of Patients at the Stafford Asylum, as specified on next page				
Maintenance of Patients at the Stafford Asylum, as specified on next page		1422	3	11
Asylum, as specified on next page	By the Years Expenditure on account of the			
By the Years Expenditure on account of the Maintenance of Patients, belonging to the County of Stafford, at the Burntwood Asylum 7266 2 5 21171 10 9 By balance in favour of Asylum, 31st December, 1868	Maintenance of Patients at the Stafford			
Maintenance of Patients, belonging to the County of Stafford, at the Burntwood Asylum 7266 2 5 21171 10 9 By balance in favour of Asylum, 31st December, 1868	Asylum, as specified on next page	12483	4	5
Maintenance of Patients, belonging to the County of Stafford, at the Burntwood Asylum 7266 2 5 21171 10 9 By balance in favour of Asylum, 31st December, 1868	By the Years Expenditure on account of the			
County of Stafford, at the Burntwood Asylum 7266 2 5 21171 10 9 By balance in favour of Asylum, 31st December, 1868 2340 10 11 £23512 1 8 2340 10 11 £23512 1 8 2340 10 11 £23512 1 8 2340 10 11 £23512 1 8 3 7 THE ASYLUM, 31st DECEMBER, 1868. 2 8 4 Amount due on Tradesmens Bills on account of Maintenance of Patients 1582 10 9 Balance due to Burntwood Asylum for Maintenance of Patients 1045 11 9 Total 2628 2 6 Balance in favour of Asylum (as stated above) 2340 10 11 £4968 13 5 February 11th, 1869. W. F. CHETWYND, J. H. WEBB, J. AUDITORS. AUDITORS.	Maintenance of Patients, belonging to the			
21171 10 9 By balance in favour of Asylum, 31st December, 1868 1868 2340 10 11 £23512 1 8 THE ASYLUM, 31st DECEMBER, 1868. Ir. £ s. d. Amount due on Tradesmens Bills on account of Maintenance of Patients 1582 10 9 Balance due to Burntwood Asylum for Maintenance of Patients 1045 11 9 Total 2628 2 6 Balance in favour of Asylum (as stated above) 2340 10 11 £4968 13 5 February 11th, 1869. Examined and found correct, J. H. WEBB, J. AUDITORS.		7266	2	5
By balance in favour of Asylum, 31st December, 1868	county of scalora, at the Darne wood 120,14			
By balance in favour of Asylum, 31st December, 1868		91171	10	0
1868 2340 10 11 £23512 1 8 THE ASYLUM, 31st DECEMBER, 1868. Dr. £ s. d. Amount due on Tradesmens Bills on account of Maintenance of Patients 1582 10 9 Balance due to Burntwood Asylum for Maintenance of Patients 1045 11 9 Total 2628 2 6 Balance in favour of Asylum (as stated above) 2340 10 11 £4968 13 5 February 11th, 1869. Examined and found correct, W. F. CHETWYND, J. H. WEBB, AUDITORS.		21171	10	9
£23512 1 8 THE ASYLUM, 31st DECEMBER, 1868. Dr. £ s. d. Amount due on Tradesmens Bills on account of 1582 10 9 Balance due to Burntwood Asylum for Maintenance of Patients 1582 10 9 Balance due to Burntwood Asylum for Maintenance of Patients 1045 11 9 Total 2628 2 6 Balance in favour of Asylum (as stated above) 2340 10 11 £4968 13 5 February 11th, 1869. Examined and found correct, W. F. CHETWYND, J. H. WEBB, J. H. WEBB, J. AUDITORS.				
THE ASYLUM, 31st DECEMBER, 1868. Image: Imag	1868	2340	10	11
THE ASYLUM, 31st DECEMBER, 1868. Image: Imag	· · · · · · · · · · · · · · · · · · ·	009510	1	0
Examined and found correct, W. F. CHETWYND, J. H. WEBB, ACDITORS.		£23012	1	8
Examined and found correct, W. F. CHETWYND, J. H. WEBB, ACDITORS.	THE ASYLUM, 31st DECEMBER, 1868.			
£ s. d. Amount due on Tradesmens Bills on account of Maintenance of Patients	Received a section of the section of			
Amount due on Tradesmens Bills on account of Maintenance of Patients	201			
Maintenance of Patients	e*.	£	8	d
Balance due to Burntwood Asylum for Main- tenance of Patients	<u> </u>		s.	d.
tenance of Patients	Amount due on Tradesmens Bills on account	of		
Total 2628 2 6 Balance in favour of Asylum (as stated above) 2340 10 11 £4968 13 5 February 11th, 1869. Examined and found correct, W. F. CHETWYND, J. H. WEBB, AUDITORS.	Amount due on Tradesmens Bills on account Maintenance of Patients	of 1582		
Balance in favour of Asylum (as stated above) 2340 10 11 £4968 13 5 February 11th, 1869. Examined and found correct, W. F. CHETWYND, J. H. WEBB, AUDITORS.	Amount due on Tradesmens Bills on account Maintenance of Patients Balance due to Burntwood Asylum for Mai	of 1582 n-	10	9
Balance in favour of Asylum (as stated above) 2340 10 11 £4968 13 5 February 11th, 1869. Examined and found correct, W. F. CHETWYND, J. H. WEBB, AUDITORS.	Amount due on Tradesmens Bills on account Maintenance of Patients Balance due to Burntwood Asylum for Mai	of 1582 n-	10	9
Examined and found correct, W. F. CHETWYND, J. H. WEBB, AUDITORS.	Amount due on Tradesmens Bills on account Maintenance of Patients Balance due to Burntwood Asylum for Mai	of 1582 n-	10	9
Examined and found correct, W. F. CHETWYND, J. H. WEBB, AUDITORS.	Amount due on Tradesmens Bills on account Maintenance of Patients Balance due to Burntwood Asylum for Mai tenance of Patients	of 1582 n- 1045	10 11	9
February 11th, 1869. Examined and found correct, W. F. CHETWYND, J. H. WEBB, AUDITORS.	Amount due on Tradesmens Bills on account Maintenance of Patients Balance due to Burntwood Asylum for Mai tenance of Patients Total	of 1582 n- 1045 2628	10 11 2	9 9 6
February 11th, 1869. Examined and found correct, W. F. CHETWYND, J. H. WEBB, AUDITORS.	Amount due on Tradesmens Bills on account Maintenance of Patients Balance due to Burntwood Asylum for Mai tenance of Patients Total	of 1582 n- 1045 2628	10 11 2	9 9 6
Examined and found correct, W. F. CHETWYND, J. H. WEBB, AUDITORS.	Amount due on Tradesmens Bills on account Maintenance of Patients Balance due to Burntwood Asylum for Mai tenance of Patients Total	of 1582 n- 1045 2628 2340	10 11 2 10	9 9 6 11
J. H. WEBB, AUDITORS.	Amount due on Tradesmens Bills on account Maintenance of Patients Balance due to Burntwood Asylum for Mai tenance of Patients Total	of 1582 n- 1045 2628 2340	10 11 2 10	9 9 6 11
	Amount due on Tradesmens Bills on account Maintenance of Patients	of 1582 n- 1045 2628 2340 £4968	10 11 2 10	9 9 6 11

ABSTRACT OF THE YEAR'S EXPENDITURE.

£ s. d. £ s. d.

BUILDING ACCOUNT.

Materials for Ordinary Repairs	663	8	3				
Artificers Wages	377	13	7				
Instalment for Painting outside	217	9	4				
Insurance	18	4	9				
Furniture and Fittings	145	8	0				
				1422	3	11	

MAINTENANCE ACCOUNT.

Bread, 14297 5 stones	1701	17	4	
Brushes, Brooms, &c	25	1	0	
Butter, 3478 ³ / ₄ pounds	200	15	9	
Candles and Lamp Oil	16	2	6	
Cheese, 112 cwt. 3 qrs. 13 lbs	353	0	0	
Clothing	922	1	8	
Coals and Coke, 1248 tons, 19 cwt	668	0	2	
Cocoa, Coffee, Currants, and Raisins	188	5	0	
Expenses in the Grounds, Garden, & Farm	80	13	11	
Eggs, Fish, and Poultry	18	4	9	
Flour, 1344 stones	171	8	0	
Food for Stock	462	18	5	
Funeral Expenses	102	12	0	
Furniture	508	4	6	
Gas	208	8	7	
Meat, 77018 pounds	1900	15	4	
Medicine, &c.	116	0	9	
Malt and Hops	1070	8	10	
Oatmeal, Peas, &c	37	14	0	
Plants, Shrubs, Seeds, &c	48	3	5	
Potatoes and other Vegetables	7	17	9	
		-		

Carried forward.....£8808 13 8 1422 3 11

	£	s.	d.	£	s.	d.	
Brought forward	8808	13	8	1422	3	11	
Rates and Taxes on Asylum Property-							
Land Tax, £7. 8s. 0d)							
Poor Rate, £22. 7s. 11d	35	4	8				
Tithe, £5. 8s. 9d							
Rent of Land, and Taxes-							
Rent, £144. 0s. 0d							
Land Tax, £2. 8s. 8d							
Tithe, £2. 11s. 10d	166	14	10				
Poor Rate, £17. 1s. 2d							
Highway Rate, £0. 13s. 2d							
Rice	25	19	0				
Salaries and Wages	2451	13	11				
Salt, Pepper, Mustard, &c	37	13	2				
Soap, Starch, Blue, &c	114	3	1				
Stationery, Printing, Periodicals, &c	111	9	11				
Straw for Cattle	76	0	6				
Sugar, 5 tons, 17 cwt. 2 qrs	245	13	8				
Tea, 1367 pounds	150	8	0				
Tobacco and Snuff	86	0	0				
Wine and Spirits	137	12	0				
Removing Patients to Burntwood	25	2	3				
Carriage of Goods and Incidentals	10	15	9				
				2483	4	5	
Maintenance of Patients at the Auxiliary County							
Asylum, Burntwood				7266	2	5	

£21171 10 9

