[Report 1953] / Medical Officer of Health, Thornbury R.D.C.

Contributors

Thornbury (Gloucestershire, England). Rural District Council.

Publication/Creation

1953

Persistent URL

https://wellcomecollection.org/works/tqp5qynx

License and attribution

You have permission to make copies of this work under a Creative Commons, Attribution license.

This licence permits unrestricted use, distribution, and reproduction in any medium, provided the original author and source are credited. See the Legal Code for further information.

Image source should be attributed as specified in the full catalogue record. If no source is given the image should be attributed to Wellcome Collection.



ANNUAL REPORT

on the

HEALTH

of the Lin


Rural District of Thornbury

for the Year 1953

by the

MEDICAL OFFICER OF HEALTH

Printed by P. BAILER & SON LTD.



ANNUAL REPORT


on the

HEALTH

of the

Rural District of Thornbury

for the Year 1953



THORNBURY RURAL DISTRICT COUNCIL

Chairman:

J. H. COOKE, Esq., J.P., M.B.E.

Vice-Chairman:

R. E. ILES, Esq., C.C.

Solicitor and Clerk of the Council:

J. L. JUDD, Esq., D.P.A.

Councillors:

W. Fowler W. N. Scott C. Allen J. Spratt, J.P. E. Allen Mrs. M. Haddrell W. S. Armstrong J. J. Hardwick H. R. Stephens, J. H. Harford H. Booth M.B.E., C.C. J. M. Kennard L. W. Bosisto R. C. B. Stride J. W. Thompson A. E. Kibbey A. W. Boyt Rev. W. F. Burlton J. W. Lee Mrs. W. L. Ward F. W. Lewis, C.C. J. Chadwick J. Whelpton Mrs. W. M. Pearce Rev. W. A. Peel H. W. Whittern D. J. Winstone G. H. Chamberlayne S. F. Daldry H. M. Williams Mrs. P. M. Davidson F. W. Perry E. H. Phillips

Public Health Department Staff

Medical Officer of Health:

W. J. Douglas Cooper, M.B., B.Ch., B.A.O., D.P.H.

Chief Sanitary Inspector and Surveyor:

R. Huntington, M.R.S.I., M.S.I.A.

Deputy Chief Sanitary Inspector:

H. Pearson, M.S.I.A., A.M.I.S.E., A.F.S. (Eng.), A.R.I.P.H. & H.

Additional Sanitary Inspector:

L. F. P. Warren, M.S.I.A.

O. B. Downing, Cert. S.I.B., 1st L.C.G.

Assistant Building Surveyor:

J. D. Turner, Aff.I.Mun.E., A.R.San.I.

Assistant to Building Surveyor:

J. T. Ovens

Rodent Officer:

R. W. Morris

Senior Clerk: J. W. A. Moss-

Junior Clerk: Miss I. R. Shepherd, until 31/10/53.

THORNBURY RURAL DISTRICT COUNCIL

Council Offices, Castle Street, Thornbury.

ANNUAL REPORT OF THE MEDICAL OFFICER OF HEALTH FOR THE YEAR ENDING 31st DECEMBER, 1953

Mr. Chairman, Ladies and Gentlemen,

I beg to present my Annual Report as required under the Sanitary Officers (Outside London) Regulations, 1935, and under headings as laid down by the Ministry of Health under Circular 1/54. Many matters have been dealt with and much achieved by the Health Department during the past year, and I mention those I consider of most importance.

WATER SUPPLIES

The Northern Water Scheme was completed during 1953 except for the extension to the Sharpness Docks and other minor extensions which are still being considered by the Council. It is rather unfortunate that many owners of properties served by this new water scheme are not taking advantage of it until such time as a notice is served on them by the Council. This entails a lot of extra work by the Sanitary Inspectors and Sub-Committees. consider that legislation is bad in relation to joining-up to a new The owner or tenant of the property is only water scheme. responsible for the first £20 if a notice has been served requiring them to join up. This figure is completely out of date and should be amended as many properties within the curtilage of this scheme are costing anything from £40 to £50. This is a big financial drain on the ratepayers and in many cases it therefore means that the Committee has to turn the notice down on the question of expense. The public know of this regulation and are therefore going to sit back and wait for the Council to issue a notice.

This means that the Council are missing a certain amount of revenue from their water scheme by undue delay in landlords waiting for surveys to be made, and notices issued after Com-

mittees have decided on the financial involvement-

It is hoped that before the Southern and Central Water Scheme is completed the Government will see their way to amend

this out-of-date legislation.

The Southern and Central Water Scheme is now well under way and by the end of 1954 many of the areas it is serving should have a pure and wholesome supply of water. Many of the difficult financial problems have been solved and priorities are proceeding according to the ability of the engineering details.

SEWERAGE SCHEMES

The Council are very anxious to get on with their proposed schemes but unfortunately, due to capital expenditure, the progress has been very restricted. The Sharpness and Severn Beach Schemes have been completed and are now functioning. The extensions to the Thornbury Sewage Works were completed during 1953, and we should now see a big improvement in the effluent

from these works. The Berkeley and Alveston Schemes are still in abeyance, but according to the Ministry, they will again be considered in the 1955 programme of work. It is to be hoped that both these Schemes will come to fruition then, as they are very necessary on Public Health grounds.

The other Schemes anticipated by the Council have been left on the shelf, but it is hoped to push soon for the sewering of Almondsbury, Charfield, Olveston and Tockington, Wanswell Green, certain parts on the perimeter of Thornbury town and

Cromhall.

FOOD HYGIENE

The Sanitary Inspectors have done a lot of work in the sampling of ice-cream and milk consumed in the District, and much of their time has been devoted to the improvement of food premises. There is still a lot of work to be done in this field, but already the public are becoming conscious of the need for these improvements, and so legislation is now not so necessary.

ATMOSPHERIC POLLUTION

I feel that one should take more interest in this subject now that it has been incriminated among the causes of certain chest diseases, besides the amount of damage it does to properties in the area. Thornbury is considered one of the cleaner areas in the South West, but it may occasion some surprise to know that in certain parts of the district it is a common occurrence to bring washing in dirtier than when it was put out. It is disconcerting to note, therefore, that most of the new houses erected have been fitted with open-type fires or, the more modern version, the continuous burning all-night fire—an even greater menace. This will eventually result in an even dirtier atmosphere being produced, unless smokeless fuel is easily obtainable at a cheap rate.

PUBLIC CONVENIENCES

Conveniences in this district are well maintained and cleansed daily by staff employed by the Local Authority, yet it is appalling to see the disgusting state the conveniences can be left in by the public, both male and female. Whilst this district is not as bad as some I have come across, I consider that no really high standard of cleanliness can be maintained in conveniences unless there is constant supervision.

HOUSING

During 1953, the Council has made considerable progress in housing, but the back is not yet broken of the housing problem in this district. The waiting lists are still very long and many families are living in dreadful conditions. I feel that our aim should be "to build more and more houses" until we have relieved all the cases of statutory overcrowding and got families out of the hovels that some are destined to live in. I think it is one of our most important duties in Public Health and will materially help in building up a district of high physical, emotional and psychological well-being among its citizens.

GENERAL HEALTH OF THE AREA

The Death Rate has gone up this year to 12.63. This is the highest recorded since I came to the District in 1947. The only

3

other comparable figure was in 1951 when it was 12.59 and it is interesting to note that in 1950 it had gone down to the low figure of 8.8 and in both 1948 and 1949 it was 9.7. This large increase is partly accounted for by the fact that the Registrar General has ruled that deaths taking place in hospitals for old chronic sick must now be included in the statistics of the Area in which the hospital is situated and in relation to this, it should be noted that 93 of the deaths took place in Thornbury Hospital. A large majority of these people come to this hospital as patients from outside the precincts of the Thornbury Rural District.

In reviewing the deaths, I find that four old persons died from the results of falls in their own homes. It may be that we do not take enough notice of the rehousing of these old people who are living in isolated cottages with few amenities, rickety stairs, etc. It would be nice to see more old peoples' bungalows built in our estates so that they can take part in the community life of the younger generation. It has often been said that old people would only be too pleased to act as "sitters-in" for the young married couples if they lived in the same estates and vice versa the young people might then take more interest in the welfare of the old.

The Birth Rate of 15.73 has dropped quite a bit over last year but is still comparable with that for the whole of England and Wales.

During the year there has been no outbreak of any serious infectious diseases. We have had the usual biennial epidemic of measles and whooping cough following on the relative freedom from these diseases last year.

The Infant Mortality Rate has gone up to 34.03, as compared with 26.8 for the whole of England and Wales, but one can not draw any conclusions from such a small population as is involved

in this figure.

In concluding, I would like to say that I feel the institution of a Committee system during the year has been already beneficial to the working of the Health Department and I would therefore like to thank the Chairman and Members of the Public Health

Committee for their advice and encouragement.

The Chief Sanitary Inspector will be reporting to you on other branches of the Health Department's work, so it remains for me to again express my appreciation of the support given to me by the Chairman and Members of the Council and to the Staff of the Public Health Department and other departments of the Council for their co-operation and help during the year.

I am,

Your obedient servant,

W. J. DOUGLAS COOPER.

Medical Officer of Health.

To the Chairman and Members of the Thornbury Rural District Council.

PART I.

GENERAL REPORT OF THE MEDICAL OFFICER OF HEALTH

1.—SOCIAL CONDITIONS

No important change has taken place in the nature of the chief trades carried out in the District. These are:—

(1) Agriculture and Allied Trades-

(2) Sharpness Docks and Ship Building.

(3) Quarrying.

(4) Brick and Tile Manufacture.

(5) Building of Caravans.

- (6) Braid and Loom Elastic Smallwares.
- (7) Salmon Fisheries.
- (8) Flour Mills.

(9) Baking.

(10) Aircraft Engineering.

2.—STATISTICS, 1953

(a) General Statistics

Area of District	 61,337 acres
Population	 25,670
Number of Inhabited Properties	 7,285
Number of Inhabitants per Property	 3.6
Rateable Value	 £136,786
Product of 1d. rate	 £545
Number of Council Houses	 1,145
Number of Requisitioned Houses	 7
Percentage of Council Houses	 16.2%
	The second second

Inhabited Properties

Huts at S	quatte	ers' Car	mps	 	4
Houses				 	6,449
Farms				 	521
Houses a	nd Sh	ops		 	240
Public He				 	71
					HIZ TO
					7 285

Percentage of population served by mains water 74.3% Percentage of population served by modern sewers 52%

Varying Population of Thornbury Rural District:

Year						Population
1891						 16,542
1905	(Parish	of Henb	ury	taken	in)	 18,419
1913					2000	 19,223

	1919				17,47	18
	1938				19.48	
	1939				20,47	
	1940				23,33	
	1941				24,61	
	1942				24,44	
	1943				23,73	
	1944				22,99	
	1945				22,79	
	1948				25,59	
	1950				25,18	
	1951				25,41	
	1952				25,31	
	1953				25,67	
					20,0,	
Evi	racts from	Wital St	tictics			
LA	racts from	vitai Sta	itistics			
Liv	e Births:					
				Total	Males	Females
	Legitimate	e.		363	192	171
	Illegitimat			19	11	8
	megitima					
				382	203	179
					203	117
					lation mid 1	
	Therefore Birth Rate	oility fact Birth R e (Englan lation	ate (co	mparable	e)=1.06 x 14 er 1,000 Civil	1.06 4.84 15.73 lian 15.5
Stil	Therefore Birth Rate	Birth Ra e (Englan	ate (co	mparable	e)=1.06 x 14 er 1,000 Civil	1.84 15.73 lian
Stil	Therefore Birth Rate Popu	Birth Ra e (Englan	ate (co	mparable	e)=1.06 x 14 er 1,000 Civil	1.84 15.73 lian
Stil	Therefore Birth Rate Popu l Births:	Birth Ra e (Englan lation	ate (co	mparable Wales) pe	Males	1.84 15.73 lian 15.5
Stil	Therefore Birth Rate Popu l Births:	Birth Rate (England lation	ate (co	mparable Wales) pe	er 1,000 Civil	1.84 15.73 lian 15.5
Stil	Therefore Birth Rate Popu l Births:	Birth Rate (England lation	ate (co	mparable Wales) pe	Males	1.84 15.73 lian 15.5
Stil	Therefore Birth Rate Popu l Births:	Birth Rate (England lation	ate (co	mparable Wales) pe Total 7 —	Males 4 —	1.84 15.73 lian 15.5 Females 3 —
Stil	Therefore Birth Rate Popu l Births:	Birth Rate (England lation	ate (co	mparable Wales) pe	Males	1.84 15.73 lian 15.5
Stil	Therefore Birth Rate Popu l Births:	Birth Rate (England lation	ate (co	mparable Wales) pe Total 7 7	Males 4 — 4 — 4	1.84 15.73 lian 15.5 Females 3 —
Stil	Therefore Birth Rate Popu Births: Legitimate Illegitimate Still Birth	Birth Ree (England lation) e te	ate (co.d and '	Total 7 7 7 Populat	Males 4 4 tion	1.84 15.73 lian 15.5 Females 3 — 3 — 3 — 0.31
Stil	Therefore Birth Rate Popu Births: Legitimate Illegitimate Still Birth Still Birth	Birth Ree (England lation) e te	er 1,000	Total 7 7 Populated & Wa	Males 4 — 4 tion ales) per 1,0	1.84 15.73 lian 15.5 Females 3 — 3 — 3 — 0.31
Stil	Therefore Birth Rate Popu Births: Legitimate Illegitimate Still Birth Civili Still Birth	Birth Rate (England lation) e te Rate per la Rate (land Population)	er 1,000 Englan lation	Total 7 7 Populated & Wa	Males 4 — 4 tion ales) per 1,0	Females 3 3 0.31 00 0.35
	Therefore Birth Rate Popu Births: Legitimate Illegitimate Still Birth Civili Still Birth Rura	Birth Rate (England lation) e te Rate per land Rate (ian Popular Rate per la District	er 1,000 Englan lation	Total 7 7 Populati	Males 4 4 tion lles) per 1,0	Females 3 3 0.31 00 0.35
	Therefore Birth Rate Popu Births: Legitimate Illegitimate Still Birth Civili Still Birth Rura gitimate Bi Illegitimate	Birth Rate (England lation) e te Rate per land Rate per land Populariths: te Birth F	er 1,000 Englan lation r 1,000	Total 7 7 Populated & Wales Population	Males 4 4 4 ion Ion, Thornbu	Females 3 3 0.31 00 0.35 dry 0.74

(b)

Deaths of Infants under one year

			. 4		
Sex	Age		Cau	ise	9
Female Male Female Female Male Male Male Male Male Male Male M	2 months 10 months 1 hour 3 months 2 days 5 days 3 hours 4 months 13 hours 4 hours 2 minutes 3 days 5 months	Infla Tea Con Cerc Con Eryt Con Pren Hea Mul Con	r of Tento genital Spebral Haer genital He throblastos genital He nature Bir rt Failure. tiple Cong genital He	oncho-Pneu orium Cereb ina Bifida norrhage eart Disease sis eart Disease	tic Disease
	timate		Male 9	Female 4	Total 13
	Total		9	4	13
Under for	ur weeks of ag	ge:	Male	Female	Total
Legit	timate		7	1	8
Illegi	itimate		_	_	-
	Total		7	1	8

Infant Mortality Rate (per 1,000)=34.03

MATERNAL MORTALITY IN ENGLAND AND WALES AND THORNBURY RURAL DISTRICT

	Rates per Million Women aged 15-44		. 1			ю	4	
Rates per 1,000	Total Births (Live and Still)	0.10	0.01	0.24	0.13	0.04	90:0	0.18
	Thornbury Rural District	0.00	0.00	00.00	0.00	0.00	00.00	0.00
	Number of Deaths	89	7	166	90	30	39	125
	Intermediate List No. and Cause	A 115 Sepsis of pregnancy, childbirth and the puerperium	Abortion with toxaemia	the puerperium	Haemorrhage of pregnancy and childbirth	Abortion without mention of sepsis or toxaemia	Abortion with sepsis	Other complications of pregnancy, childbirth and the puerperium
		1115	A 116		A 117	A 118	A 119	A 120
1	-	A	A	8	A	A	A	<

Marriages:

Number of Marriag Office during		ing plac	e in R	Registry	47
Number of Marriage and Chapels	s taking	g place i	n Chu	rches	106
					153
Maringa Data par	1 000	mid va	or Dor	vulation	-61

Marriage Rate per 1,000 mid-year Population=6.1

DEATHS

Number of Deaths registered in 7 Rural District			315
172 Male and 143 Female	Deat	hs.	
Average Age of Male Deaths			65.75 yrs.
Average Age of Female Deaths			71.11 yrs.
Average Age of All Deaths			68.20 yrs.
This makes the Crude Death 1,000 Civilian Population		per 	12.27
Death Rate, England and Wales Civilian Population	per 1	,000,	11.4
Comparability Factor for Death	S		1.03
Therefore Death Rate co	mpara x 12.2		12.63

BIRTH RATES, DEATH RATES, ANALYSIS OF MORTALITY AND CASE RATES FOR CERTAIN INFECTIOUS DISEASES IN THE YEAR 1953

London Administrative County	17.5 0.38 21.0 (a) 12.5 0.00 0.24 0.15 0.01 0.64
160 Smaller Towns in England and Wales	15.7 0.34 21.4 (a) 11.3 0.00 0.00 0.00 0.01 0.01 0.01 0.01
160 County Boroughs and Great Towns (including London)	17.0 0.43 24.8 (a) 12.2 0.00 0.00 0.24 0.15 0.00 0.00
England and Wales	15.5 0.35 22.4 (a) 11.4 0.00 0.20 0.16 0.00 0.00 0.00
Thornbury Rural District	15.73 0.27 18.0 (a) 12.63 0.00 0.00 0.11 0.00 0.00
	11 111111111
-	:: ::::::::::::::::::::::::::::::::::::
	ii.
	phoid (including
	Still Births DEATHS Still Births DEATHS All causes Typhoid and paratyphoid Diphtheria Tuberculosis Smallpox Smallpox Smallpox Smallpox Prote Poliomyelitis (including polioencephalitis)

0.01 0.03 1.02 3.30 0.00 0.12 8.09 0.73	0.07 0.03 0.38 28.61 (a) 24.8 (b)	
0.00 0.03 1.44 3.38 0.01 0.00 0.76	0.06 0.04 0.24 12.46 (a) 24.3 (b)	
0.00 0.01 0.04 1.50 3.72 0.01 0.14 0.00 11.27	0.06 0.03 0.25 24.33 (a) 1 30.8 (b) 2	ths.
0.00 0.01 0.03 3.58 0.01 0.00 12.36 0.84	0.07 0.04 0.24 18.23 (a) 26.8 (b)	and Still) Births
0.00 0.00 0.00 0.00 0.03 0.50	0.00 0.00 7.70 (a) 34.03 (b)	Total (Live
	ge sears	(a) Per 1,000
Notifications (corrected) Typhoid Fever Paratyphoid Fever Meningococcal infection Scarlet Fever Whooping Cough Diphtheria Erysipelas Smallpox Measles Pneumonia	Acute Poliomyelitis (including Paralytic Non-paralytic Puerperal Pyrexia DEATHS All causes under 1 year of age Enteritis and diarrhoea under 2 of age of age	

(b) Per 1,000 related live births.

DEATHS-Analysis of Causes and Age Groups.

Under 1- 5- 15- 25- 45- 65- 75- Total 1 yr. 1- 5- 15- 25- 45- 65- 75- Total 1 1 2 2 3 1 1 3 2 6 1 1 3 2 6 1 1 1 1 1 1 1 22 1 1 1 1 1 1 1 1 1 1	
2 2 10 13 10 8 8 11 1 1 1 1 1 1 1 1 1 1 1 1 1 1 1	
2 2 3 1 1 1 1 1 1 1 1 1 1 1 1 1 1 1 1 1	
2 2 3 1 1 1 1 1 1 1 1 1 1 1 1 1 1 1 1 1	
2 2 3 1 1 3 1 1 1 1 1 1 1 1 1 1 1 1 1 1	:
2 2 11 3 11 12 13 14 11 15 15 16 16 16 16 16 16 16 16 16 16 16 16 16	
2 2 10 11 3 11 10 8 8 11 1 1 1 1 1 1 1 1 1 1 1 1 1	7
2 2 10 11 10 8 8 1 1 1 1 1 1 1 1 1 1 1 1 1	
2 2 3 11 12 13 14 15 15 16 18 18 19 11 19 19 11 19 19 11 19 19 11 19 19	6
2 10 11 10 8 11 12 11 10 11 11 11 11 11 11 11 11 11 11 11	10
2 1 1 1 1 1 1 1 1 1 1 1 1 1 1 1 1 1 1 1	11
2 10 11 10 8 11 12 11 11 11 11 11 11 11 11 11 11 11	12
2 10 11 22 10 18 63 64 64 64 64 64 64 64 64 64 64 64 64 64	13
2 9 11 22 10 18 63 65 65 65 65 65 65 65 65 65 65 65 65 65	:
2 10 11 22 11 12 13	15
2 10 18 63 63 64 11 1 1 1 1 1 1 1 1 1 1 1 1 1 1 1 1 1	10
2 10 18 63 2 2 2 2 1 2 1 1 1 1 1 1 1 1 1 1 1 1 1 1	.:
2 10 18 63 2 2 2 2 1 2 4 11 1 1 1 1 1 1 1 1 1 1 1 1 1 1 1 1 1 1	19
2 2 1 2 1 1 1 1 1 1 1 1 1 1 1 1 1 1 1 1	20
2 2 4 11 8 1 1 1 1 1 1 1 1 1 1 1 1 1 1 1 1 1 1 1	21
3 10 1 1 1 1 1 1 1 1 1 1 1 1 1 1 1 1 1 1	77
3 3 10 1 1 1 1 1 1 1 1 1 1 1 1 1 1 1 1 1	23
3 1 1 1 3 3 3 3 1 1 1 1 2 1 1 1 2 1 1 1 2 1 1 1 2 1 1 1 1 2 1 1 1 2 1 1 1 1 2 1 1 1 1 2 1 1 1 1 2 1 1 1 1 2 1	25
3 3 3 3 3 3 3 3	26
3 3 3 3 3 3 3	27
3 3 3 3 3 3 3	28
3 3 3 3 3 3	29
3 3 3 3 3 1 1 1 1 2 1	30
3 1 1 3 3 3 3 1 1 1 1 2 1 1 1 2 1 1	31
1 1 1	32
	33
35	34
36	35
	36

DEATHS IN HOSPITALS OR NURSING HOMES

Outside the District

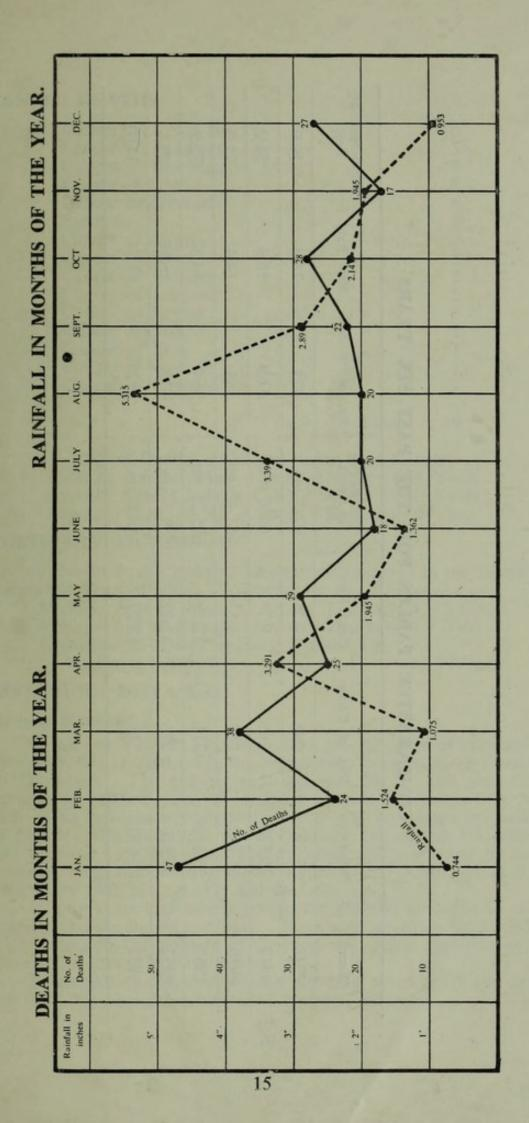
Frenchay Hospital				4
Southmead Hospital				21
Royal Hospital				3
Rose Hill Nursing Home		***		2
Standish House Hospital		100		ĩ
Ham Green Hospital	1987		***	4
	****	***	155	
Royal Infirmary	***		***	5
Children's Hospital				1
St. Mary's Hospital				2
Duncan House				1
Cottage Hospital, Yate				1
Royal Devon & Exeter Ho	ospital			1
St. Joseph's Nursing Hom	e, Ne	wport		1
** **				1
General Hospital, Chelten				1
*				
Within the	Distri	ict		
Thornbury Hospital				93
Thornbury Hospital				
Berkeley Hospital				13
Almondsbury Hospital				10
Hortham Hospital				3
Alveston House				3
		To	tal:	171
		10	ccer .	111

171 Cases died in hospital or institution out of the total of 315 deaths for the year. Therefore 54.3% of deaths in this Area occurred in hospitals within or without the District.

DEATHS IN AGE GROUPS AND SEX

		Males	Females	Total
0— 1 Years		 9	4	13
2— 5 Years		 1	1	2
5— 10 Years		 0	0	0
10— 20 Years		 2	1	3
20— 30 Years		 3	1	4
30— 40 Years		 1	0	1
40— 50 Years		 10	2	12
50— 60 Years		 21	14	35
60— 70 Years		 26	24	50
70— 80 Years		 57	44	101
80— 90 Years	1	 36	43	79
90—100 Years		 6	9	15
		172	143	315

DEATH	S IN PARI	SHES					
	Alkington						5
	Almondsbu	ry					36
	Alveston						16
	Berkeley						29
	Charfield						8
	Cromhall						7
	Falfield						6
	Ham & Sto	ne					8
	Hinton						12
	Oldbury-on	-Severn					5
	Olveston						8
-	Patchway						28
	Rangeworth	ny					3
	Redwick &		wick				21
	Rockhampt	ton				,	1
	Thornbury						114
	Tortworth						2
	Tytheringto	n					6
							315
MOST (COMMON	CATICE	e or	DEA	TH		
MOSI (Other Hear			DEA	IH		93 cases
	Cancer .	It Disca	ase		***	***	10
	Vascular L	acione .	of No	TVOILE	Suctor		
	Coronary I				Syster	n	44 cases 30 cases
	Coronary	Jiscasc,	74112	14124			
	Other defin	ned and	d ill	defined	Die	22000	
	Other defin	ned and	d ill-	defined	Dise		23 cases
	Other defin Pneumonia	ned and	d ill-	defined			23 cases 21 cases
	Other defin Pneumonia Hypertensio	ned and	d ill- Hear	defined t Disea			23 cases 21 cases 12 cases
DEATH	Other defin Pneumonia Hypertensic Congenital	on with Malfor	Hear	defined t Disea	ase		23 cases 21 cases
DEATH	Other defin Pneumonia Hypertensic Congenital	on with Malfor	Hear	defined t Disea	ase		23 cases 21 cases 12 cases 8 cases
DEATH	Other defined Preumonia Hypertensia Congenital S IN MON January	on with Malfor	Hear	defined t Disea	ase		23 cases 21 cases 12 cases 8 cases
DEATH	Other defined Programme Pr	on with Malfor	Hear	defined t Disea	ase		23 cases 21 cases 12 cases 8 cases 47 24
DEATH	Other define Pneumonia Hypertensic Congenital S IN MON January February March	on with Malfor	Hear	defined t Disea	ase		23 cases 21 cases 12 cases 8 cases 47 24 38
DEATH	Other defined Programme Pr	on with Malfor	Hear	defined t Disea	ase		23 cases 21 cases 12 cases 8 cases 47 24 38 25
DEATH	Other define Pneumonia Hypertensic Congenital S IN MON January February March April May	on with Malfor	Hear matic	defined t Disea	ase		23 cases 21 cases 12 cases 8 cases 47 24 38 25 29
DEATH	Other define Pneumonia Hypertensic Congenital S IN MON January February March April May June	on with Malfor	Hear matic	t Diseasons IE YE	ase		23 cases 21 cases 12 cases 8 cases 47 24 38 25 29 18
DEATH	Other define Pneumonia Hypertensic Congenital IS IN MON January February March April May June July	on with Malfor	Hear matic	defined t Disea	ase		23 cases 21 cases 12 cases 8 cases 47 24 38 25 29 18 20
DEATH	Other define Pneumonia Hypertensic Congenital S IN MON January February March April May June July August	on with Malfor	Hear matic	t Diseasons IE YE	ase		23 cases 21 cases 12 cases 8 cases 47 24 38 25 29 18 20 20
DEATH	Other definer Preumonia Hypertensic Congenital IS IN MON January February March April May June July August September	on with Malfor THS O	Hear matic	t Diseasons IE YE	ase		23 cases 21 cases 12 cases 8 cases 47 24 38 25 29 18 20 20 22
DEATH	Other definer Preumonia Hypertensic Congenital IS IN MON January February March April May June July August September October	ned and on with Malfor THS O	Hear matic	t Diseasons IE YE	ase		23 cases 21 cases 12 cases 8 cases 47 24 38 25 29 18 20 20 22 28
DEATH	Other define Pneumonia Hypertensic Congenital IS IN MON January February March April May June July August September October November	on with Malfor THS O	Hear matic	t Diseasons IE YE	ase		23 cases 21 cases 12 cases 8 cases 47 24 38 25 29 18 20 20 22 28 17
DEATH	Other definer Preumonia Hypertensic Congenital IS IN MON January February March April May June July August September October	ned and on with Malfor THS O	Hear matic	t Diseasons IE YE	CAR		23 cases 21 cases 12 cases 8 cases 47 24 38 25 29 18 20 20 22 28
DEATH	Other define Pneumonia Hypertensic Congenital IS IN MON January February March April May June July August September October November	ned and on with Malfor THS O	Hear matic	t Diseasons IE YE	CAR		23 cases 21 cases 12 cases 8 cases 47 24 38 25 29 18 20 20 22 28 17
DEATH	Other define Pneumonia Hypertensic Congenital IS IN MON January February March April May June July August September October November	ned and on with Malfor THS O	Hear matic	t Diseasons IE YE	CAR		23 cases 21 cases 12 cases 8 cases 47 24 38 25 29 18 20 20 22 28 17 27
DEATH	Other defin Pneumonia Hypertensic Congenital IS IN MON January February March April May June July August September October November December	ned and on with Malfor THS O	d ill- Hear matic F TF	t Diseasons IE YE	CAR	 Γotal :	23 cases 21 cases 12 cases 8 cases 47 24 38 25 29 18 20 20 22 28 17 27
DEATH	Other defin Pneumonia Hypertensic Congenital IS IN MON January February March April May June July August September October November December	on with Malfor THS O	d ill- Hear matic F TF	t Diseasons IE YE	CAR	···· ··· ··· ··· ··· ··· ··· ··· ··· ·	23 cases 21 cases 12 cases 8 cases 47 24 38 25 29 18 20 20 22 28 17 27
DEATH	Other defin Pneumonia Hypertensic Congenital IS IN MON January February March April May June July August September October November December	ned and on with Malfor THS O	d ill- Hear matic F TF	t Diseasons IE YE	CAR	 Γotal :	23 cases 21 cases 12 cases 8 cases 47 24 38 25 29 18 20 20 22 28 17 27
DEATH	Other defin Pneumonia Hypertensic Congenital IS IN MON January February March April May June July August September October November December	on with Malfor THS O	d ill- Hear matic F TF	t Diseasons IE YE	ers	···· ··· ··· ··· ··· ··· ··· ··· ··· ·	23 cases 21 cases 12 cases 8 cases 47 24 38 25 29 18 20 20 22 28 17 27



COMPARATIVE TABLES FOR THE PAST SIX YEARS

Infant Mortality Rate	19.0	. 38.0	21.9		29.6	34.03
Birth Rate	16.4	16.4	14.4	14.32	16.96	14.84
No. of Births	421	420	364	364	405	382
Average Age of Death	62.7 yrs.	64.4 yrs.	61.42 yrs.	65.22 yrs.	69.3 yrs.	68.2 yrs.
Death Rate	7.6	9.7	8.8	12.59	11.22	12.27
No. of Deaths	248	246	222	311	276	315
Population	25,590	25,570	25,180	25,410	25,310	25,670
Year	1948	1949	1950	1951	1952	1953

CANCER DEATHS

Cancer o	of Large Bo	owel				10
Cancer o	f Pancreas					5
Cancer o	of Bronchus	s or	Lung			4
Cancer o						8
Cancer o	of Stomach					6
Sarcoma						1
Cancer o	f Ovary					3
Cancer o						3
	f Bladder					2
Cancer o	of Larynx					1
Cancer o	THE RESERVE OF THE PARTY OF THE					2
Cancer o						1
Cancer o						1
	f Prostate					1
	of Oesopha	gus				1
	Стории	0		-		_
				To	otal:	49

15% of Deaths in District occur from Cancer. Average Age of Male Cancer Deaths=67.8 Years Average Age of Female Cancer Deaths=70.0 Years Average Age of all Cancer Deaths=69.0 Years

CORONARY THROMBOSIS

29 Deaths from Coronary Thrombosis occurred in the District during the Year, of which 19 were Males and 10 Females.

Average Age of Male Coronary Deaths=64.1 Years
Average Age of Female Coronary Deaths=74.0 Years
Average Age of all Coronary Thrombosis
Deaths in District ... =67.5 Years

INFECTIOUS DISEASES

General Remarks

In last year's report I boasted about the incidence of infectious disease in this District being the lowest ever recorded since I came to Thornbury. The number recorded was 202. This year the number of notified cases of infectious disease has jumped up to 759. This increase is principally due to the very large epidemic of Measles which occurred in the District. Out of the 759 cases, 632 of these were Measles. The Parishes mostly affected by the epidemic were Almondsbury (202), Redwick and Northwick (122), Thornbury (96), Hinton (72) and Berkeley (66).

It is obvious that this has been the biennial epidemic of the disease, and we should not have a large number again until 1955. This is because the children of the most susceptible age have now

built up an immunity to Measles.

In comparing the numbers for the past seven years one can see how this biennial epidemic of measles occurs:—

Year	Measles Notifications	Infectious Disease Notifications
1947	390	506
1948	180	479
1949	470	576
1950	82	391
1951	454	596
1952	35	202
1953	632	761

From the age group table it is worth noting that the largest age epidemic takes place in the age group 4—5 years where 202 cases were notified, and in the 6—9 years old group where 257 were notified. This bears out the fact that the child is most susceptible in the first few years of his or her school career, and that the spread of infection takes place in the classroom. Unfortunately, most of the damage is done before the diagnosed case can be isolated, due to the fact that the child is most infectious in the very early stage of the disease when he is just suffering from symptoms resembling a cold.

In view of this and the large amount of absenteeism caused at schools during an epidemic by isolating all contacts at home for 14 days, the Educational Committee have decided for a trial period of one year not to isolate contacts of a case for the regulation 14 days. I feel that this change of policy will not increase the number of cases, as I have expressed the view before that it is impossible for a mother to keep children under quarantine in a large housing estate and obviously, if they are well, they are bound to get out and play with their pals after school, and any eventual good done by keeping them from school is completely undone.

Probably much more good would be done by educating mothers about the early signs of Measles, i.e., before the rash appears, so that during an epidemic time the child can be kept away from school in the early stages.

One revealing feature of the present day epidemics is that Measles has now become a relatively mild infectious disease. It has more of a nuisance value than anything else, as one does not see the complications which we got in the pre-war days.

Whooping Cough

During the year 63 cases of this disease were notified and I am sure many other mild cases occurred which were not notified. This is a similar number to last year when we nad 61 notified. Obviously we get sporadic outbreaks of Whooping Cough each year. This can be a most serious infectious disease with many chest complications such as Bronchitis, Bronchiectasis, Collapsed

Lungs, and even the advent of Tuberculosis following on the lowered resistance after the disease. For these reasons I feel that the time has now come for us to use the new whooping cough vaccine which, if it doesn't prevent, certainly causes the child to

have a mild attack with no complications.

The new vaccine has been used in America and other countries with a great deal of success. In this country the Ministry and County Authorities are still very conservative and still await the results of the experiments being carried out by the Medical Research Council. Meantime, many General Practitioners in this Area are using the vaccine combined with Diphtheria toxin to protect their patients. Most of them report that there are practically no reactions and that the child is usually protected 100%, or if not, the disease is so mild that it is difficult to diagnose as a case of Whooping Cough.

Scarlet Fever

This year we have had 28 notified cases of this disease as compared with 49 last year. Epidemics of this disease seem to have disappeared, probably due to the sensitivity of the germ

causing the disease and to the newer antibiotic drugs.

Most General Practitioners find it difficult to label the cases as Scarlet Fever because of the mildness of symptoms and the short duration of the rash. When one thinks back a few years and remembers how serious a disease this was, it is to be hoped that the present trend is a permanent one. We are bound to get the few sporadic cases each year due to the fact that there are many undiscovered carriers of the haemolytic streptococcus which causes the complaint. The majority of these people are symptomless and others may just have a sore throat and think nothing about it. Many cases of scarlet fever could be avoided if those suffering from sore throats or tonsillitis could keep away from schools, public transport, etc., during the attack.

There was a small outbreak of the disease during the months of February and March among the children in the new housing estate at Leyhill Prison. Most of these children—14 were involved—attended the same school, and therefore direct contact was the cause of the spread of infection. Milk samples were taken to see if this had anything to do with the spread, but all results were negative for the haemolytic streptococcus.

Dysentery

16 cases of Sonne Dysentery were notified this year, 12 of these occurred in Hortham Hospital and the other four in the

Curative School, Thornbury Park.

These small outbreaks of mild dysentery occur from time to time in all Mental Defective Institutions. This is mainly due to the patients' low mentality associated with a poor state of personal hygiene. Many of these patients remain as carriers (without symptoms) for a long time and therefore one gets a residue of

possible infection at any time. The Superintendent at Hortham Hospital is very careful about his carriers. All new entrants to the Colony are swabbed on admission and if they happen to be carrying the organisms of Dysentery they are kept under strict supervision until they give three negative swabs over a period. They are also prohibited from working in or around the kitchen premises. Most of these carriers now respond quite quickly to the newer methods of treatment so that the problem is not so acute as it used to be before the advent of the antibiotics.

The four cases of Sonne Dysentery that occurred at Thornbury Park were quite mild. All the staff and patients were swabbed during the outbreak to discover if there were any carriers—none were discovered. An opportunity was taken during this epidemic to inspect the premises and many suggestions were made to the Superintendent to improve hygiene in the kitchen. I might say that we received the utmost co-operation and these improvements were carried out. The cases of dysentery all cleared up quickly under treatment and three negative swabs were required before the all clear was given.

Cerebro-Spinal Fever

We still get sporadic cases of this type of Meningitis. Three were notified this year as compared with two last year. Two of them—a male aged 12 years and a female of 5 months—were admitted to Ham Green Isolation Hospital where they made a complete recovery under treatment. The other was a boy of three years who was admitted to Southmead Hospital where the disease was diagnosed and treated.

It is worth remarking that two of these cases occurred in sub-standard dwellings where there was a good deal of overcrowd-

ing and very little fresh air.

Another case was notified as Meningitis, a male aged 25, who was admitted to Ham Green and died there after the diagnosis had been changed to cerebral haemorrhage.

Tuberculosis

During the year one has seen signs of the decline in this disease. Certainly the mortality rate has fallen all over the country. This may be due to the newer methods of treatment with streptomycin, P.A.S., and other even newer drugs. On top of this, the waiting list for sanatorium beds has been cut down considerably, and chest surgery has improved such a lot in the past few years. These are bound to be factors influencing the mortality rate.

In Thornbury R.D. there has only been three deaths from the disease—two males and one female. This compares very

favourably with the eight reported last year.

I am very pleased to report that the incidence or morbidity has also begun to show a decline this year. Only 31 were notified as compared with 48 in 1952. Since the war the rate had been rising even though the mortality had begun to show a fall. This

was principally due to the better methods of diagnosis, earlier case findings through the use of mass radiography and the advent of compulsory X-ray prior to employment in certain trades and professions. I feel that this policy of earlier diagnosis is beginning to show its effect with the reduction in number of cases this year. When one can get cases X-rayed early and treated straight away it is obvious that they are going to do much less damage to their friends and relatives and so the possibility of the spread of infection is very much diminished.

The total of cases remaining on the register this year is however slightly increased, i.e., 197 instead of 188 last year. This is principally due to the fact that in Hortham Hospital they are now accommodating most of the mental defectives in their hospital group who are suffering from the disease. From an administrative and treatment point of view this is very desirable as the patients can be nursed and treated together by experts, the mass radiogrophy unit can keep them under observation regularly, and also the Chest Physician can see them all in a group.

41 cases in Hortham are being kept under observation as suffering or having suffered with Tuberculosis. These are all included in our register, even though the large majority of these patients never did live within the precincts of the Thornbury R.D. When one takes this number from 197 we are left with 156 on register who actually belong to the district, and even a good few of these might easily be wiped off the register if a complete check was made.

Out of the 41 cases in Hortham Hospital, the Medical Superintendent reported that two of them were new cases, 22 were old cases which were still active, two were cases on the register as quiescent but now active, and the remaining 15 were considered

as quiescent but still to remain on the register.

Although I have been optimistic in this report about the fall in mortality and morbidity of Tuberculosis, I feel that we cannot relinquish our efforts in relation to prevention one little bit. In fact, we should strengthen our efforts to see that this horrible infectious disease is wiped off the register in our time. We must renew our efforts in trying to re-house tubercular families who are living in sub-standard dwellings so that overcrowding is avoided and they get a happy medium to practise the rules of hygiene

taught in the hospitals and clinics.

In relation to the non-pulmonary cases which are still 48 in number, and of whom a goodly percentage may have been caused by infected milk, I look forward to the day when we can say that all the farmers in this district have got tuberculin tested herds. When this does occur I am certain that we shall see a very big decline in the number of non-pulmonary cases of Tuberculosis notified. All the children in the Area are now drinking Tuberculin Tested or Pasteurised Milk at school, but all the good that is accomplished by this is undone at home when the child drinks undesignated milk which is always likely to be infected with germs

of the tubercle bacilli. The only safe milk in relation to the spread of all infectious diseases by milk is properly pasteurised, and T.T. milk should be relatively safe against the spread of Tuberculosis. If all mothers realised this fact and would only accept T.T. or Pasteurised, then those farmers selling undesignated raw milk would soon be forced out of business or else forced to go T.T.

Care of Old People

It is noticeable from the death returns that four old people in the district died as the result of accidents in the home. Two of these sustained fractured femurs on falling downstairs, with the resultant hypostatic pneumonia which killed them.

Another old lady of 84 sustained severe chest injuries with following pneumonia after a fall downstairs, while a male, aged 76, sustained severe burns following a fall in the kitchen.

It behoves us to think about this as some of these deaths might have been avoided if old people were receiving more help in their homes either through relatives, voluntary organisations or the home help service.

Some old people are living alone in sub-standard cottages which are over 100 years old. In many instances the stairs are dangerous, the lavatory is away at the back of the garden and they have to go to the well to fetch their water.

In view of the fact that it is so difficult to get even very sick old people into hospitals these days without long delays, and also taking into account that most old people want to remain independent of hostels and institutions, I feel that this Council should consider building more old people's bungalows at the cheapest rate possible so that a reasonable rent can be charged.

When these bungalows are being designed by the Architect, every effort should be made to avoid steps, stairs, and other danger points which might be a cause of accident to the old resident. I often think that these old people's bungalows should be built in every housing estate so that the older generation can feel that they are not isolated from the rest of the community. In many cases this could be an asset to the younger generation as there is no reason why the older people could not act as sitters-in and thus let the younger fathers and mothers get out for an evening's entertainment.

I know that there are many old people's clubs in this District which are doing a grand job of work, but I feel there is a need for a voluntary committee composed of parish members who are willing to visit old folks in their district and assist them when necessary with their various problems.

3
5
1953
S
PARISHES
-
5
K
4
-
7
Z
ASE
5
4
DISE
K
S
0
LIOUS
E
C
MEE
4
7

Total	202 202 171 202 38 86 66 122 122 123 124 125 127 127 127 127 127 127 127 127 127 127	759
Ophthalmia Meonatorum	The state of the same of the same	
Whooping Cough	£1 2 5 5 4 1 1 1 8 1 9 9 9	63
Neningitis	2	3
Food Poisoning		
Anterior Poliomyelitis		
Measles	180 180 115 120 120 120 120 120 120 120 120 120 120	632
Dysentery	12	16
Erysipelas	The state of the s	1
Pneumonia	2 2 2 2 2 2	13
Enteric Fever		
Puerperal Pyrexia	1 1	3
Scarlet Fever	- 4 4 4 6	28
Parish	Alkington Alweston Aust Aust Berkeley Charfield Cromhall Falfield Ham & Stone Hill Hinton Oldbury Olveston Rangeworthy Redwick & Northwick Rockhampton Thornbury Tortworth Tytherington	TOTAL

National Assistance Act, 1948 (Section 47)

(Removal of Persons in need of Care and Attention to Suitable Premises).

During the year a number of cases were investigated by myself, but it was not found necessary to take compulsory measures under the Act for removal. In each case persuasion worked and the old person was removed to a home or hospital for chronic sick.

ANNUAL RETURN OF FOOD POISONING NOTIFICATIONS

(Corrected) 1953

- 1. LOCAL AUTHORITY: Thornbury R.D. YEAR: 1953.
- FOOD POISONING NOTIFICATIONS (Corrected) RETURN TO R.G.

1st Quarter 2nd Quarter 3rd Quarter 4th Quarter. TOTAL
Nil Nil Nil Nil Nil Nil

3. OUTBREAKS DUE TO IDENTIFIED AGENTS

Total Outbreaks: Nil. Total Cases: Nil.

Outbreaks due to :-

- (a) Chemical Poisons (b) Salmonella Organisms ... (c) Staphylococci (including toxin) ... Nil
- (d) C.I. botulinum (e) Other bacteria

4. OUTBREAKS OF UNDISCOVERED CAUSE:

Total Outbreaks: Nil. Total Cases: Nil.

5. SINGLE CASES:

Agent identified ... Nil
Unknown cause ... Nil
Total ... Nil

INTERNATIONAL VACCINATION CERTIFICATES

These certificates have to be countersigned by the Medical Officer of Health for the District in which the General Practitioner resides who has carried out the vaccination.

During the year thirty of these have been stamped and countersigned by me.

INFECTIOUS DISEASE IN AGE GROUPS — 1953

Disease	Age Un- known	Under 1 yr.	1 yrs.	2 yrs.	3 yrs.	4—5 yrs.	6—9 yrs.	10—14 yrs.	15—19 yrs.	20—34 yrs.	35—44 yrs.	45—65 yrs.	Over 65	Total
Scarlet Fever	2				7		15	3	.1					28
Enteric Fever														
Diphtheria													1	
Puerperal Pyrexia										3			- 4	3
Erysipelas												-		1
Pneumonia		1	1	-	-			1	2		1	2	60	13
Ophthalmia Neonatorum						-21								
Dysentery					1	1	4	2	2	4	1	1		16
Anterior Poliomye-														
Malaria														
Whooping Cough		3	6	7	7	22	12	3						63
Measles	11	11	33	92	64	178	226	20	2	4	,50	1	1	632
Meningitis		1			1			1						3
Typhoid														
Food Poisoning														
TOTALS	13	16	43	84	81	201	257	30	0	11	5	5	3	759

DIPHTHERIA IMMUNISATION STATE - THORNBURY R.D. 1953

This scheme has continued to progress, thanks to the co-operation of the General Practitioners, District Nurses, Health Visitors and School Teachers, not to speak of the parents.

Total under 15	3804	6,010	28.6%	. 63.3%
10—14 1939—43	1459	Children 5—14 3,920	70.1%	70.3%
5-9	1360	Childre 3,9	70	70
1949	221			,
1950	270			
1951	239	Children under 5 2,090	47.1%	52.3%
1952	234	Childre		
Under 1 1953	21			
Age at 31.12.53	Number Immunised	Estimated Mid-year Child Population 1953	Percentage Immunised in Thornbury R.D.	Percentage Immun- ised in County

DURING 1953 DIRING 1953

DIPHTHERIA

	Total	166 (87)	RES	55 298	in totals.			
on	10—14 Years			,62	included		Total	229
No. of Children who completed a full course of primary immunisation	5—9 Years	5 (1)	ng dose	35 229	bined Diphtheria and Whooping Cough injections included in totals.		15 or over	26
ourse of prima	4 Years	∞	No. of Children who received a reinforcing dose	111	Whooping Co	NO	5—14 Years	12
leted a full co	3 Years	3 (3)	n who receive	4	htheria and	VACCINATION	8 8	
en who comp	2 Years	24 (16) 13	lo. of Childre		ombined Dip		Years	07
o. of Childr	1 Year	57 (20) 28	2		cets denote c		Year	71
Z	Under 1	77 (47)			Note: Figures in brackets denote com-		Under 1 Year	
		G.P. L.A.		G.P.	Note: Fig			

42

36

RE-VACCINATION 5

DI	٥
ta	
H	
ಶ	ŝ
i e	
P	i

30.2 30.2 30.9 33.0 36.0 12.2 53.6 9.5 41.7

VACCINATION STATE—S.W. ENGLAND

No. of children under 1 year in age vaccinated in 1953	1,046 2,041 2,144 2,264	394 840 595 102 1,459
Live Births in area during 12 months ended 30-6-1953	4,754 6,748 6,939 6,869	1,093 6,895 1,110 1,075 3,502
Local Health Authority	County Councils Cornwall Devon Gloucester Somerset	County Boroughs Bath Bristol Exeter Gloucester Plymouth
	28	

TUBERCULOSIS

AGE	NEW CASES			DEATHS				
	Respiratory		Non-Resp.		Respiratory		Non-Resp.	
7 10	Male	Female	Male	Female	Male	Female	Male	Female
0— 1— 5— 15— 25— 35— 45 55— 65 and over Age unknown	2 3 4 3 1 1 1 2	4 3	1	1	1 1	1		
TOTALS	17	9	1	4	2	1		

TUBERCULOSIS

Cases remaining on register.

	Males	Females	Totals
Pulmonary	 87	62	149
Non-Pulmonary	 22	26	48
	109	88	197

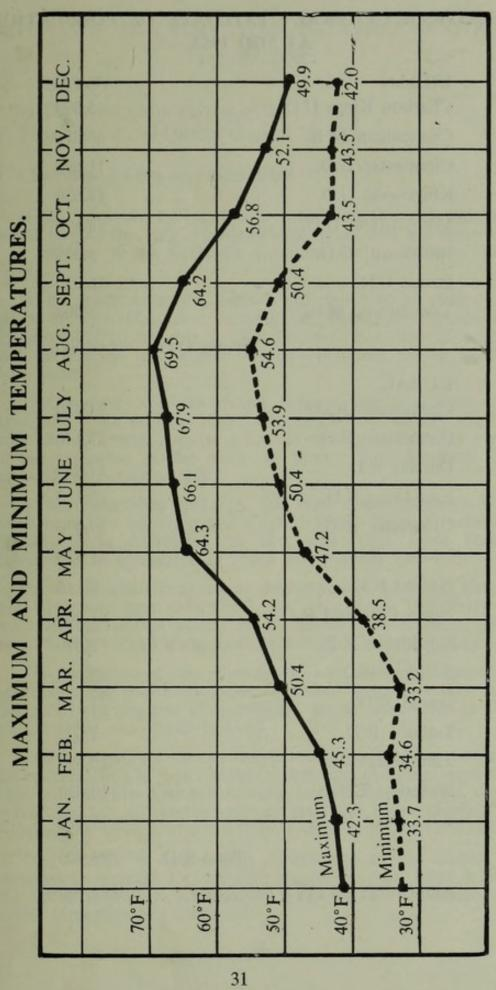
METEOROLOGICAL REPORT

I have pleasure in submitting meteorological report for the year 1953 and comparison figures for the year 1952:—

		1952	1953
Total Rainfall		 33.08"	26.56"
Monthly Rainfa	11:-		
January		 2.18"	0.744"
February		 .65"	1.524"
March		 2.41"	1.075"
April		 2.00"	3.291"
May		 3.81"	1.945"
June		 3.22"	1.362"

July			1.88"	3.39"		
August			3.81"	5.315"		
September			2.95"	2.89"		
October			4.30"	2.14"		
November			4.10"	1.945"		
December			1.77"	0.953"		
Wettest Day		1	3th June	29th August		
Average Temperature dur	ing year	r (°F):				
	N	1ax. 56/1	Min. 43 M	ax. 56/Min. 43		
Average Temperature in	month ((°F.)	Max Min.	Max, Min.		
January			43.3/33.9	42.3/33.7		
February			45.1/32.6	45.3/34.6		
March			51.1/39.7	50.4/33.2		
April			58.1/40.7	54.2/38.5		
May			64.8/48.0	64.3/47.2		
June			67.1/51.4	66.1/50.4		
July			70.9/55.7	67.9/53.9		
August			68.6/54.6	69.5/54.6		
September			59.6/45.9	64.2/50.4		
October			55.5/43.9	56.8/43.5		
November			45.0/36.3	52.1/43.5		
December			42.5/33.5	49.9/42.0		
Hottest Day		1st	July	12th August		
Coldest Day		5th	December	5th January		
Driest Month		Fel	oruary	January		
Total hours of bright sunshine			1498.6 hrs. 1460 hrs.			
Date of maximum sunshin	y 23r	23rd June 4th July				
one day and length of period			(15 hrs.) (14.3 hrs.)			
Sunniest Month			June July			
Prevailing winds during t	he year	We	esterly S	outh-Westerly		
The above informat				gh the kind		

The above information was obtained through the kind collaboration of The Bristol Aeroplane Company Limited, for whose assistance I express my thanks.



REGISTRAR GENERAL'S ESTIMATE OF POPULATION AT MID 1953

URBAN				TOTAL
Charlton Kings U	.D.			5,894
Cheltenham M.B.				66,210
Cirencester U.D.				11,690
Kingswood U.D.				18,650
Mangotsfield U.D.				18,490
Nailsworth U.D.				3,638
Stroud U.D				16,020
Tewkesbury M.B.				5,408
		Total	U.D. :	146,000
DIIDAI			0.2	
RURAL Cheltenham R.D.				24,420
Cirencester R.D.		•••		17,140
Dursley R.D.				17,050
East Dean R.D.				20,410
Gloucester R.D.				37,430
Lydney R.D.				11,930
Newent R.D			1	8,146
North Cotswold F	R.D.			21,400
Northleach R.D.				8,679
Sodbury R.D.			,	38,980
Stroud R.D				27,150
Tetbury R.D.				7,005
Thornbury R.D.				25,670
Warmley R.D.				10,620
West Dean R.D.				17,870
		Total	R.D.:	293,900
ADMINISTRATI	VE CO	DUNT	Y	439,900

REPORT OF THE SURVEYOR AND CHIEF SANITARY INSPECTOR

To the Chairman and Members of the Thornbury Rural District Council.

Mr. Chairman, Ladies and Gentlemen,

It is a pleasure to be able to record on this my eighteenth Annual Report the very considerable progress that has been made in all spheres of the Council's functions during the year under review.

While, quite naturally, there is still much to be done in the matters of slum clearance, housing and sewerage schemes, it is very gratifying to be able to see the materialisation of schemes which have been the subject of one's planning during the past fifteen years.

The original Northern Water Scheme has now been completed, and there remains only to be carried out sundry improvements and additions, such as a booster station at Berkeley Heath, and the extension of the mains to service the Sharpness Dock Area and the Parish of Hill.

A start has been made by the West Gloucestershire Water Company on the Southern and Central Water Scheme—scheduled originally to be completed in two years—but more recently estimated to be completed in about three years.

Of the original programme for sewerage schemes, the first three have now been completed, i.e., Sharpness, Thornbury and Severn Beach, and proposals for a further five schemes are at present being worked upon by the Council's Consulting Engineers.

The activities of the Surveyors and Sanitary Inspectors' Department has continued to increase, and is to a certain extent reflected by the increase in inspections, which were 7,086 in 1951, 10,671 in 1952 and 12,626 in 1953.

The increased number of inspections have been in connection with visits relating to water supplies, drainage, camping, inspections under building bye-laws and housing inspections, and this, despite the fact that for part of the year our staff was below strength and we lacked the services of a full time Rodent Inspector/Operator.

The number of bacon pigs slaughtered in the district has continued to increase for the fifth successive year, from 5,350 in 1951, 7,950 in 1952, to 8,087 in 1953, and the 100% detailed postmortem inspection has continued.

The Surveyors' branch of the department is finding its time more and more occupied with the maintenance of Council houses and the provision of additional facilities to the older Council houses, involving the replacement of defective tarmacadam paths with concrete paths, external painting, provision of mains water supply, installation of electricity, main drainage and general day to day repairs.

With the easing of building licensing restrictions, there has, naturally, been additional duties in connection with the enforcement of building bye-laws. In this latter connection, it must be recorded that new building bye-laws have been adopted and confirmed by the Minister.

The effective work of pests destruction has continued, but was to a certain extent curtailed by the lack of staff. The absence of one employee through illness, resignations and the delay and difficulty in obtaining replacement staff, has caused inconvenience and thrown extra work on to the officers continuing in the Council's service.

The office accommodation problem referred to in my last report has now been overcome for the time being.

The staff of the department are keen and the team spirit is very much in evidence.

This very brief resumé of the general position, together with the following detailed report will, I hope, confirm my claim of the considerable progress which is being made in the district.

SUMMARY OF VISITS

Nature of Visits or Inspection	A CHARLES		Totals
Water Supply			632
Drainage			570
Stables and Piggeries			22
Offensive Trades			_
E: IE: I CI			7
Common Lodging Houses			_
Houses let in Lodgings			_
Tents, Vans and Sheds			280
Canal Boats			6
Factories and Workshops			138
Outworkers			1
Bakehouses			9
Public Conveniences			148
Theatres and Places of Entertain			12
Licensed Premises			68
Refuse Collection			246
Refuse Disposal			25
Rats and Mice			1357
Atmospheric Pollution			_
Schools			18
Shops			29
Miscellaneous Sanitary Visits			163
Council Houses			3598
Sewage Disposal Works			242
Sewage Sampling		•••	42
Name Desildings		•••	390
Drain Tests and Inspections			502
			24
Building Licensing Petroleum			60
Under Public Heath Acts			00
Number of Houses inspected			512
			562
Re-visits paid to above houses			302
Under Housing Acts			233
Number of houses inspected	***		75
Re-visits paid to above houses			13
Overcrowding			25
Number of houses inspected			25
Re-visits paid to above houses			4
Verminous Premises			40
Number of houses inspected			48
Re-visits paid to above houses			4
Miscellaneous housing visits			13
Infectious Diseases			01
Inquiries in case of I.D			81
Visits re disinfection			44
Miscellaneous I.D. Visits		***	5

Nature of Visits or Inspection		Totals
Inspections in connection with Food		Direction of the last
Visits to Slaughterhouses		426
Visits to Shops and Stalls		44
Visits re meat inspections		431
Visits to Butchers		51
Visits to Canteens		14
Visits to Dairies and Milk Distribute	ors	108
Visits to Fishmongers and Poulterers		12
Visits to Food Preparing Premises		173
Visits to Grocers		
Visits to Greengrocers and Fruiterers		19
Visits to Ice Cream Premises		59
Visits to Market Stalls		4
Visits to Restaurants		32
Visits in connection with Sampling		
Milk—Bacteriological		99
Milk—Gerber Testing		37
Ice Cream		71
Food and Drug Samples		9
Miscellaneous Food Visits		40
General Miscellaneous Visits		723
Tota	al:	12,626
NOTICES SERVED		THE PARTY IS
		82
Preliminary Notices Served	***	151
Statutory Notices Served		Nil
Prosecutions		IVII

HOUSING

The Council has continued its endeavours to erect the maximum number of houses allocated them by the Ministry. The programme, however, is somewhat in arrears due to labour and material difficulties and the negotiations necessary to obtain prices acceptable to the Ministry.

Development has had to be confined to the larger centres of population and certain of the rural areas where public services exist.

The selection of tenants is carried out by five Area Lettings Committees, which were set up in 1950, who hold meetings as and when necessary.

During the year consideration was given to the adoption of a points system, which was eventually not carried.

During the year the Council considered a detailed report which I prepared for the formation of a Direct Labour Organisation for the maintenance of Council Houses, but it was not adopted.

The Council's property therefore continues to be maintained by local contractors on the basis of day work charges for small items of repairs, and by contract for the larger items of repairs.

During the year the maintenance of Council Houses involved

the issue of 1,311 orders and inspections.

The provision of mains water and electricity has been carried out wherever these services have become available. The Council has also agreed a scheme for the gradual replacement of obsolete solid fuel ranges with a modern type. The programme, which may take from three to five years to implement, is likely to eventually cost between £8,000 to £9,000.

During the year contracts were entered into for the external painting of 257 houses.

The work involved in the ordering of everyday repairs, preparation of contracts, and the consequent supervision, has increased very considerably. The duties are about as much as the present staff can cope with, and it is my opinion that additional assistance will shortly be needed if other duties are not to suffer.

Waiting Lists

The number of applicants for houses and the total number of houses erected as at May, 1954, in the various Lettings Committee Areas are as follows :-

icc	Areas are as follows.—	intina Commil	
	Ex	isting Council	
		Houses	Applications
1.		418	237
2.	Redwick & Northwick, Aust		
	and Olveston	114	38
3.	Thornbury, Alveston,		
	Rangeworthy, Tytherington,		
	Oldbury-on-Severn	331	145
4.	Falfield, Stone, Tortworth,		
	Charfield, Cromhall, Ham,		
	Hill, Rockhampton, Alking-		
	ton	124	52
5.	Berkeley, Hinton and Ham-		
	fallow	200	104
		-	
	Total:	1187	576
N	umber of houses owned by Cour	ncil at 31/12/19	952 1071
H	ouses erected during the year		74
			-
N	umber of houses at 31/12/1953		1145
	70	01/1	
N	umber of houses in course of c	onstruction	105
			distribution of the same of th

Slum Clearance, etc.

The Council has continued to take statutory action in respect of a number of unfit properties, and had agreed for the Medical Officer of Health and the Chief Sanitary Inspector and Surveyor

to investigate and submit a programme of slum clearance.

The ever increasing cost of repairs and the restriction on rent increases is continuing to cause difficulties in the execution of essential repairs. It remains to be seen just how far the proposed new legislation will contribute towards a solution to this problem.

The position under the Housing Act, 1936, is shown in the

following table :-

		No. of Houses	No. of Persons Displaced
(a)	Houses demolished as a result	1	3
	Section II		
	of formal procedure under		
(b)	Houses closed in pursuance of		
	an undertaking given by the		
	owners under Section 11 and		
	still in force	6	15
(c)	Parts of Buildings closed (Section		11 15-4 11 11 -11 12
(-)	12)	1	2
(d)	Houses made fit after service of		The state of the s
(4)	formal notices under Sections 9		
	and 11	4	14
	and 11		

ANALYSIS OF PUBLIC WATER SUPPLIES IN THE THORNBURY RURAL DISTRICT

(b) BRISTOL WATERWORKS COMPANY,

(0) Dittoroz (111121111101			-		
			Telep	hone	Avenue,
18th December, 1953.					Bristol 1
	nput	to			
		mains.			
Chemical Analysis. (Results i		is per i	minor		227
Total Solids					327
Chlorine as Chloride	es				13.0
Nitrogen as Nitrates					1.92
Saline Ammonia .				10.000	0.080
Albuminoid Ammoni				***	0.076
		-04			
Oxygen absorbed from		inO4			0.80
					262
Permanent hardness					66
рН					7.7
					0.10
Bacteriological Analysis					
Colonies per ml. on Agar					10
3 days at 20°C.					18
2 days at 37°C					7
Bacillus Coli per 100 mls.					
					Absent
D					Absent
riesumpuve .		***		D TT	
			F.	P. H(ORNBY,
					Chemist.

(c) GLOUCESTER CORPORATION

Report on samples of water taken from Leathern Bottle Reservoir.

Chemical Analysis. (Results in parts per million).

16th December, 1953.

			IIIICC	Outiet
Total Dissolved Solids			281	281
Combined Chlorine			50	50
Nitrogen present as Nitr	ates		2.4	2.4
Nitrogen present as Nitr			0.001	0.001
Mineral Ammonia as N			Absent	Absent
Organic Ammonia as N			0.024	0.016
Oxygen required to oxid		rganic		
11 1 1 1			0.97	0.95
FF. YY 1			100	100
			79	78
TE . I TY I			179	178
Chloramine or Free Chlo				
pH Value			7.1	7.1

Bacteriological Examination
Micro-organisms in one cubic centi-

Remarks :-

The analyses show that these waters are satisfactory for the purposes of a public supply.

They are apparently derived from the Tewkesbury

supply.

MERVYN D. TURNER,

Public Analyst.

(a) West Gloucestershire Water Company.

THE COUNTIES PUBLIC HEALTH LABORATORIES,

66, Victoria Street,

London, S.W.1.

Outlet

Bacteriological Examination of a Sample of Water. Ref. H/WH/56 received 10-2-53 from WEST GLOUCESTERSHIRE WATER COMPANY. Labelled 9, Severn Drive, Thornbury. Tap in Scullery. Dated 9-2-53, 10.45 a.m. Taken by W. Whittern. Witness W. Anstee.

Number of colonies 1 day at 2 days at 3 days at developing on Agar 37°C. 37°C. 20°C. 0 per ml. 0 per ml. 0 per ml.

Presumptive Coli-aerogenes

Presumptive Coli-aerogenes

direct program of	Present	Absent	Probable number
Reaction	 ml.	100 ml.	0 per 100 ml.
Bact. coli (Type 1)	 ml.	100 ml.	0 per 100 ml.
Cl. welchii Reaction	 ml.	100 ml.	

This sample is clear and bright in appearance and conforms to the highest standard of bacterial purity.

These results are indicative of a water which is wholesome in character and suitable for drinking and domestic purposes.

ROY C. HOATHER.

17th February, 1953.

RURAL HOUSING SURVEY

The following schedule which is based on the original housing survey and which has been amended as the result of statutory action, gives a general picture of the housing conditions in the District. It should be borne in mind, however, that due to the many years which have elapsed since the survey was carried out, that the figures cannot be relied upon:—

TYPE OF PROPERTY

Reasonably fit in all respects	Minor Defects	Requiring Repairs or appropriate for re-conditioning	Unfit for habitation beyond repair	Totals
Category 1 Category 2		Categories 3 & 4	Category 5	
792	2453	2337	245	5827

HOUSING ACT, 1949

Only one application has been received and approved. Several other tentative enquiries have not been proceeded with.

During the preparation of this report, however, it appears that the relaxation of certain conditions and increased publicity is likely to give rise to many more applications during the ensuing year.

WATER SUPPLIES

The area is covered by three statutory water undertakings:—

(a) Southern and central areas of the district by the West Gloucestershire Water Co.

(b) A small area in the south-west of the district, in the Parishes of Almondsbury and Redwick & Northwick, by The Bristol Waterworks Co.

(c) Six Parishes in the north of the district by the Gloucester

Corporation.

The original scheme of the Gloucester Corporation to cover the five northern Parishes has now more or less been completed; there remaining only the provision of a booster station at Berkeley Heath to improve the supply to the Upper Wick area, and the extension of the mains to serve the Sharpness Dock area. This latter is at present the subject of discussions on the financial aspect.

During the year negotiations were completed for the extension of the Gloucester Corporation water mains into the Parish of Hill, and for which a scheme has now been agreed.

A survey of properties on the lines of the water mains in the northern parishes, which was outlined in my last report, has been continued. It involves a considerable amount of work in the scheduling, estimating, serving of notices, preparation of plans and specifications, eventual acceptance of tenders and supervision of the work. I cannot emphasise too strongly just how much is involved in these activities, and it has been helped very considerably by the appointment of a Sub-Committee acting under the able chairmanship of Councillor S. F. Daldry.

The following activities were carried out as a direct result of the meetings held by the Sub-Committee:—

Total No. of connections		174
Notices served		92
Notices complied with	22	
Work carried out in default	5	
Notices outstanding at 31/12/53	60	
Notices expiring in 1954	5	
	_	
	92	

The estimated cost of work on the outstanding notices is £1,761.

The estimated possible expenditure to the Local Authority is £461.

The scheme of the West Gloucestershire Water Co. to serve the Southern and Central areas of the district has at long last been commenced. I have referred to this in my opening remarks. It will bring a much needed mains water supply to practically all those areas of the district which are without a wholesome supply of water. From our experience of other mains water schemes it will be necessary to carry out similar action to that at present operating in the northern area, but it is difficult at this stage to even hazard a guess as to the amount of work involved.

The original programme was scheduled to take two years, but the latest information appears to indicate that as the result of restrictions on expenditure, the scheme may take slightly over three years to complete.

There continue to be 18 Council Houses at Charfield, Falfield, Rangeworthy and Rockhampton for which the supply is dependent upon rain water storage tanks supplemented by the haulage of mains water.

Water Samples

During the year 45 samples of water were obtained from 28 sources and submitted for analysis. Of these sources, 12 were found to be satisfactory and 16 unsatisfactory. The unsatisfactory sources were remedied in 11 cases by connections to the water mains. In four cases temporary measures have been taken to render the supply fit pending the extension of water mains, and in one case—involving a large Naval Training Establishment—it was remedied by giving instructions for the proper operating of the chlorination plant.

It should be recorded that the Council has agreed for statutory action to be taken to secure a mains water supply to all properties where the cost of connection is estimated not to exceed £40. Upon default, the Council undertake to carry out the work and recover the maximum permitted amount of £20. I think it is to be regretted that financial limits should ever be brought into legislation, as, with the passing of time they become completely unrealistic.

WATER SUPPLY POSITION IN THE THORNBURY RURAL DISTRICT

	RURAL DISTRICT	
Remarks	These are all affected by the Sou hern and Central Water Scheme.	Mains recently laid Mains scheme approved.
No. of Properties supplied with mains water	739 375 121 121 293 1462 520 751 159 146	244 55 — 5,211
No. of Properties	istol Waterworks. 814 125 407 253 256 121 171 382 1492 83 520 44 917 54 173 196 334 284	440 179 40 7,285
Parish	West Gloucestershire Water Co. and Br istol Waterworks. Almondsbury 814 Aust 125 Aust 407 Charfield 253 Cromhall 256 Falfield 171 Oldbury-on-Severn 382 Patchway 1492 Rangeworthy 83 Redwick & Northwick 44 Thornbury 917 Tortworth 917 Tytherington 173 Gloucester Corporation Water Dept. 196 Alkington 284 Hamfallow 284	Hinton Him & Stone Hill Torals

Pracically all the properties not connected with a mains supply obtain water from shallow wells, of which the majority, upon analysis, are found to be polluted.

RIVERS AND STREAMS

Topography

The lower tidal reaches of the River Severn form the western boundary of the Rural District. The major portion of the district is within the Severn Catchment Area with a small portion in the south-west corner of the district coming within the Bristol Avon Catchment Area.

The principal watercourse in the District is the Little Avon River rising at Wickwar (Sodbury R.D.) which passes through Charfield, Tortworth, Alkington, Hame & Stone, which eventually discharges via the tidal pill at Berkeley into the River Severn.

General Conditions

There has been a steady improvement in the conditions of the Little Avon River, due to action by neighbouring authorities in preventing pollution of tributaries, and in consequence of this there has been no recorded mass destruction of the fish life.

The sewers at Sharpness, Brookend and Severn Beach discharge without treatment into the tidal reaches of the River Severn. The old sewers of Berkeley discharge untreated sewerage into the tidal pill, and the old sewers of Charfield discharge small quantities of untreated sewerage into the River Avon.

Foul ditches continue to exist in many places, and as I emphasised in my last report, one can confidently say that wherever there is a community with a mains water supply and no sewerage scheme, foul ditches are bound to exist. For example, there are nuisances existing in ditches and watercourses in the following Parishes:—

Aust Hinton

Almondsbury Hamfallow

Redwick Ham & Stone

Olveston Berkeley

Alkington Thornbury

DRAINAGE AND SEWERAGE

The position in respect of sewerage schemes is as follows:—
Sharpness and Brookend (Parish of Hinton) Completed
Severn Beach (Parish of Redwick & Northwick) ... Completed

 The Ministry has given no indication of when we may expect a starting date for the larger scheme at Alveston.

Berkeley

The scheme has been approved by the Ministry and a decision on the starting date is awaited. The existing old sewers and the connections thereto are defective, and the scheme is needed urgently to enable modern sanitary facilities to be installed and to bring about the cessation of the present very unsatisfactory bucket closet emptying service.

Generally

The Council has instructed the Consulting Engineers to prepare outline schemes for submission to the Ministry for:—

- 1. Almondsbury.
- 2. Charfield
- 3. Olveston and Tockington.
- 4. Wanswell.
- 5. Parts of Thornbury not already sewered.

Throughout the district cesspits are emptied by private arrangement with two firms which are operating.

A survey of the sanitary conditions at both old and new council houses (including those in course of erection) revealed the following position:—

1			and or the	With t	I sms	de f	integ	1. 100	ON A STATE
	Remarks	Council Estate ditto ditto ditto ditto	Public House Mertal Inst. Council Estate Hospital	Council Estate Private School Defective Council Estate	Council Estate Approximate only Council Estate	Council Estate Home Office School Council Estate	Re-sewered Fouling ditches Council Estate	Discharges to ditches Foint Sewerage Committee Council Estate ditto New Scheme	Council Estate Enlarged Home Office Prison School Council Estate
	Properties Sewered	10 4 8 1		10 290 48	7500	12	240 11	50 1600 4 225	980 980 1 28 28
	Sewage Plant	Sewage Plant ditto ditto Sewage Works	ditto on o o o on o	ditto ditto Old Sewers Sewage Tanks	Sewage Plant Old Sewer Sewage Plant		New Sewers Old Sewers Sewage Plant	500	Sewage Plant Sewage Plant ditto ditto ditto
	Situation	Newport Marshwall Cres. Hallen Easter Compton Woodlands	Cribbs Causeway Hortham Colony Woodhouse Down Village	Greenhill "Silverhill" Town The Lynch	9 : :	Sundays Hill Eastwood Park Stone	Sharpness Purton Oldown Oldown Olveston and	Parish Berrowsmead Church View Severn Beach	Wick Road Oldbury Lane Leyhill Prison School Southlands
	Parish	Alkington		Alveston	Charfield	Falfield	Hinton	Patchway Rangeworthy Rockhampton Redwick &	Thornbury Tortworth Tytherington

All Council owned sewage plants are serviced and maintained by direct labour. Three workmen are engaged for the Thornbury

sewage works, and the small plants serving the various groups of Council houses are maintained by a workman for whom transport is provided.

BUCKET CLOSET CONTENTS

These are emptied by the Council from properties in the

parishes of Berkeley and Hamfallow.

The present method of collection is by an open topped trailer towed behind the refuse collection vehicle. The work is unpleasant, the method of collection is offensive and insanitary, and disposal is to the Council's refuse tip at Oakhunger, Berkeley.

The majority of the smaller villages and the rural cottages have poor closet accommodation. The extension of the mains water supply is, however, enabling improved sanitary facilities to be installed, and there is a slow but steady trend towards improving the conditions.

Twenty earth closets have been converted from the bucket and/or privy pit type to water closets.

PUBLIC CLEANSING

Collection

Combined collection of refuse and salvage is carried on

through the district by direct labour.

During the year the Council extended the collection to the inside of the front gate in the Parish of Patchway, and the remainder of the district continues to be collected from the roadside.

The service is operated by:-

1 Foreman Driver.

3 Driver Loaders.

6 Loaders.

2 Refuse Tip Attendants.1 Paper Baling Attendant.

1 Mobile Sewage Works Attendant.

The fleet consists of :-

2, 10 cu. yd. Dennis side loading lorries. Registered 1945 and 1949.

2, 11 cu. yd. Ford side loading lorries. Registered 1950.

1, 4-ton ex-Army Ford truck lorry.

Registered 1948.

1, Land Rover.

Registered 1950.

The number of loads of refuse collected each month has practically doubled in the past three years.

Disposal and Refuse Tips

Refuse is disposed of by tipping into disused quarries and on to low lying areas of land, etc. The standard of tip maintenance has considerably improved during the year. Accommodation for the disposal of refuse is likely to become a very acute problem in the near future.

Refuse Tips are as follows:-

1-Oakhunger Lane, Berkeley.

The tip is rented by the Council. The site consists of a disused clay pit part filled with water, and is being used for the disposal of refuse and closet contents collected from the northern parishes of the district.

During the year complaints have been received, but conditions have considerably improved due to the engagement of a Refuse Tip Attendant and the provision of increased quantities of covering material which have been made available.

2-The Quarry, Alveston

This is a disused limestone quarry of approximately two acres which is gradually being filled in shallow layers and is maintained in excellent condition, but due to the proximity of houses, and by special resolution of the Council, it is only used during the winter months, and receives the refuse collected from the parishes in the central parts of the district. This land is owned by the Council.

3-Littlewood, Cromhall.

This tip is situate in a disused limestone quarry rented from the Tortworth Estate Co., and is used for the disposal of refuse collected chiefly from the parishes of Charfield, Cromhall and Tortworth.

4-Walning Farm, Pilning.

This is a low lying area of farm land which is being filled up at the request of a farmer to whom no rent is paid. It is used chiefly for the disposal of refuse from Patchway, Almondsbury, Alveston, Redwick and Northwick, and during the summer months from the parishes in the central area of the district also.

FREQUENCY OF REFUSE COLLECTION

Parish	Place	Frequency
Almondsbury .	. Lower Almondsbury	Twice Monthly
-	Easter Compton	Twice Monthly
	Cribbs Causeway, etc.	Twice Monthly
	Hallen	Monthly
Alkington	Whole Parish	Monthly
Alveston	Whole Parish	Twice Monthly
Aust	. Whole Parish	Monthly
Berkeley	. Whole Parish	Weekly
Charfield	. Whole Parish	Twice Monthly
Cromhall	. Whole Parish	Monthly
	Part Parish	Twice Monthly
Falfield	. Whole Parish	Monthly
Hamfallow .	. Whole Parish	Weekly
Ham & Stone .	. Whole Parish	Monthly
Hill	. Whole Parish	Monthly
Hinton	. Whole Parish	Weekly
Oldbury	. Whole Parish	Monthly
Olveston	. Whole Parish	Twice Monthly
Patchway	. Whole Parish	Weekly
Rangeworthy .	. Whole Parish	Monthly
Redwick &	Redwick & Severn	
Northwic	k Beach	Weekly
	Northwick	Monthly
Rockhampton .	. Whole Parish	Monthly
Thornbury .	. Lighting Area	Weekly
	Other Parts	Monthly
Tortworth .	. Whole Parish	Monthly
Tytherington	. Whole Parish	Monthly

SALVAGE

Efforts have been made to maintain our salvage returns. With the fluctuating markets, prices, etc., it continues to be difficult to estimate as to the future.

The gross cost of the cleansing service during the year amounted to £7,374.

Salvage collected and sold:-

	£	S.	d.
 	 11	7	8
 	 153	19	3
 	 191	4	0
 	 614	10	9
	£971	1	8
	 	153 191 614	11 7 153 19 191 4 614 10

PUBLIC CONVENIENCES

The Council provides and maintains four public conveniences, each with accommodation for men and women, at:—

Berkeley

Patchway

Severn Beach

Thornbury.

Part-time cleaners are employed for each.

The Council is also considering proposals for the provision of a public convenience at Aust.

CAMPING

A considerable amount of camping is taking place in the district. The majority of the structures consist of permanently stationed chalets and trailer caravans. A proportion are permanently occupied.

There are 17 principal licensed sites with accommodation for 600 structures; in addition there are numerous other sites occupied by one or two caravans. At the height of the holiday season I estimate that there are 2,500 campers in the district. The Council has adopted Camping Bye-laws based on the model form prepared by the Ministry of Health. The sanitary accommodation at the recently licensed sites is reasonably good, but the conditions on some of the older sites are very unsatisfactory.

A more strict interpretation and firm action by the Planning Authority and Council are desirous, and in my opinion there is cause for serious concern about the increasing number of permanent all the year round occupation in sub-standard accommodation.

This district appears to be the receiving authority for other adjoining districts, and it is possible that even during the depths of winter there are 100 families occupying such accommodation.

FACTORIES ACTS, 1937 AND 1948

(a) Inspection of Premises

	Number		Number of		
Premises	on Register	Inspec- tions	Written Notices	Occupiers Prosecuted	
(1) Factories in which Sections 1, 2, 3, 4 and 6 are to be enforced by Local Authorities	16				
in (1) to which Section 7 applies (a) Subject to Local Authorities (Transfer of Enforcement) Act, 1938 (b) Others	97		15		
(3) Other Premises under the Act (excluding out- workers' premises)	1				
TOTAL	114		15		

(b) Cases in which Defects were found:

Particulars	No. of c	Prosecu-			
Farticulars	Found	Remedied	Referred to H.M. Inspector	Referred by H.M. Inspector	tions
Want of Cleanliness	12	12		_	-
Overcrowding	-	-	-	-	-
Unreasonable Temperature	-	-	_	_	9-
Inadequate Ventilation	_	_	-	_	1000
Ineffective Drain- age of Floors	_	_	_		-
Sanitary Conven'ces: (a) Insufficient	1	1-6	_	1	-
(b) Unsuitable or Defective	3	2		2	-
(c) Not separate for sexes	-	-	_	_	-
Other Offences		1	910-010	HE-RICH	_
TOTAL	16	14	-	3	-

(c) Outworkers. Sections 110 and 111.

Nature of work :-

(a) Carding of buttons, etc.

(b) Glove making.

Number of outworkers on list required by Section 110:-

(a) 19.

(b) 3.

FOOD AND DRUGS ACT, 1938

There has continued to be an increase in the number of pigs

slaughtered in the area, chiefly in the bacon factories.

The increase from 461 in 1947, 7950 in 1952, to 8087 during 1953, has meant an increase in the responsibility and time spent on this work, and the continuance of the 100% post mortem examination can, in my opinion, be regarded as an excellent achievement.

Carcases Inspected	Cattle exclu'ng Cows	Cows	Calves	Sheep and Lambs	Pigs
Number killed	=	=	=	12 12	8087 8087
CARCASES CONDEMNED: All diseases except Tuber- culosis— Whole carcases condemned					9
Carcases of which some part or organ was con-					
Percentage of carcases inspected affected with		-		9	569
diseases (other than Tuberculosis)	-	-		75%*	7.15%
Tuberculosis only Whole carcases condemned	_	-	-	-	8
Carcases of which some part of organ was condemned	_	-	-	-	656
Percentage of carcases affected with Tuber-culosis	_	-	_	-	8.21%

^{*}High percentage due to fact that the 12 sheep and lambs were casualties.

FOOD PREPARATION AND HANDLING

The various food premises in	the distr	rict a	re listed	below :-
1—Registered Premises:				
Preserved Food			10	
Fried Fish Shops			5	
Ice Cream Premises			67	
Dairies registered under	Milk a	and		
Dairies Regs., 1949			14	
			-	96
2—Unregistered Premises:				
Butchers	,		16	
Grocers			50	
Greengrocers			12	
Hotels and Licensed Pre	mises		64	
Cafes, etc			15	
			-	157
			-	
			Total	253

Inspections of registered food premises totalled 170. In the

majority of instances the premises were satisfactory.

During the year the following improvements have been carried out to the various premises to which the Model Bye-laws apply:-

Lighting improved	1
Ventilation improved	4
Cleansing of premises carried out	11
New fittings provided	12
Sanitary accommodation improved or	
provided	31
Refuse receptacles provided	4
Structural repairs carried out	16
Hot water provided (washing facilities)	22
Mains water supply provided	11
Drainage arrangements improved	4
	-
	116

CONDEMNED FOOD REGISTER

During the year the following weight of food was inspected and certified as unsound :-

Meat (Tuberculosis)		 9114	lbs.
Meat (Other Diseases)		 21873	lbs.
Tins and jars of sundry	foods	 240	lbs.
Other foodstuffs		 5791	lbs.
		12,1214	lbs.

Unsound or diseased meat is collected by contractors for conversion to bone meal, etc. Small quantities of offal are occasionally incinerated at the slaughterhouses.

No special examination of a stock or consignment of food has been made during the year.

ICE CREAM

Four premises in the district are registered for the manufacture of ice cream, one of which operates very occasionally, and 63 premises registered for sale, chiefly of the pre-packed product.

There was an increased number of samples taken during the year, a total of 101. Of this number 88 were satisfactory and 13 unsatisfactory. Of the unsatisfactory, none were manufactured in the area, and in consequence the results were communicated to the area concerned with satisfactory results which became evident upon re-sampling.

Twenty-eight of the samples taken were also chemically analysed. In all cases they were above the standard. Some of these had remarkably high fat and non-fatty solid contents.

MILK AND DAIRIES REGULATIONS

There was a substantial increase in the number of milk samples taken and submitted for analysis. A total of 152 samples and two bottle rinses were taken, and the results of these are set out below.

In the case of the unsatisfactory samples from producers and producer/retailers, the results were communicated to the Count Milk Production Officers.

In the case of retailers the unsatisfactory results were followed up and eventually satisfactory results obtained.

Milk Sample Results

Designation	No.	Satisfactory	Unsatis- factory	Remarks
T.T.	72	39	27	6 results awaited at
Accredited	4	3	1	end of year.
Pasteurised	12	11	1	
Non-Designated	64	32	32	
Totals	152	85	61	
		_		

Two bottle rinse samples were taken with satisfactory results. Out of the above samples, 48 were submitted for biological examination. One sample was notified as T.B. positive and six samples as Brucella Abortus positive, and the remaining samples—apart from the 13 which were not received by 31st December, 1953—being clear.

During the year grave concern was expressed by the Council at the high percentage of unsatisfactory milk samples, and in consequence the matter was taken up with the various Ministries, the Agricultural Executive Committee and the Rural District Councils' Association. As the result of this, our notifications to the Milk Production Officers are acknowledged and we are informed of their proposed action. I am, however, of the opinion that much appears still to be done in the way of inspections and the following up of unsatisfactory sampling results.

54

T.B. Case

On receipt of the positive T.B. results, the information was sent to the County Medical Officer of Health and to the Animal Health Division of the Ministry of Agriculture and Fisheries. The Veterinary Officers carried out further investigations and sampling, with a result that two cows were slaughtered under the Tuberculosis Order. The results of further milk samples were awaited by them at the end of the year.

Brucella Abortus Organisms

These affected four farms in the area. Action was taken under Section 20 of the Milk and Dairies Regulations, 1949, on 2nd November, 1953, and from that date all milk was pasteurised prior to consumption. Further samples were taken from the herds in collaboration with the Animal Health Division, and the animals were clinically examined by the Veterinary Officer at the same time.

Due to the results of these samples, the Notice served under Section 20 on one of the farmers was withdrawn on 21st December, 1953. In the other three cases further investivation and sampling were in progress at the end of the year.

Milk Production

Dairy Farms in district	 468.
Number of T.T. herds	 152
Percentage of T.T. supplies	 32.48%

I thank the Ministry of Agriculture and Fisheries Officers for supplying these figures.

PREVENTION OF DAMAGE BY PESTS ACT, 1949

Report for 15 months ended 31st March, 1954

		Local Authority		Agricul- tural	All other (including business premises)	Total
1.	Total number of pro- perties in Local Authority's District	20	6449	526	1249	8244
2.	Number of properties inspected as the result of					
	a) Notification	_	32	4	3	39
	(b) Survey, or	17	192	63	40	312
3.	(c) Otherwise Number of properties found to be infested by rats	-	_	_	6	6
	Major	3	-	13	_	16
	Minor	14	-	21	9	44
4.	Number of properties seriously infested by mice		31	-	4	35
5.	Number of infested properties treated	17	102	_	13	132
6.	Number of notices served under Section 4 (1) Treatment (2) Structural Works,	-	-	-	-	-
7.	i.e., Proofing Number of cases in which default action	_	-		-	1
	was taken following issue of notice under Section 4	_	_	7 <u>11</u> 1	-	_
8.	Legal proceedings	_	-	-	-	-
9.	Number of "block" control schemes carried out	_	_	_	_	12

SUMMARY

The aforementioned report has been formulated on the basis of the Ministry of Health's instructions, and as the result of discussions with the Medical Officer of Health I have made every endeavour to make it as comprehensive, yet concise, as possible.

The scope of the Council's work is reflected to a considerable extent in the ever increasing activities of the Department, and I feel sure that this will be apparent to all members of the Council after perusal of the information contained herein.

All the staff have worked efficiently, and the harmonious relations which exist between the Council and the staff extends throughout the whole of the Department.

To Councillor J. H. Cooke, M.B.E., J.P. (Chairman of the Council), Councillor R. E. Iles (Chairman of the Public Health Committee and Vice-Chairman of the Council), Councillor J. W. Thompson (late Chairman of the Public Health Committee), Councillor H. Booth (Chairman of the Finance Committee) and to all members of the Council, and to the Medical Officer of Health and fellow Officers and Staff, I would like to express my sincere appreciation of the pleasant co-operation and assistance which have been afforded me.

I remain,

Mr. Chairman, Ladies and Gentlemen,

R. HUNTINGTON,

Surveyor and Chief Sanitary Inspector.

	IN	DEX			Page
Staff					1
ntroduction					2
	4				-
			- 25 3000		
PART 1—Gener	ral Rep	ort of t	he Medical	Office	r
	of I	Health			
Social Conditions		THE REAL PROPERTY.	A LUMBO		5
Statistics					5
Extracts from Vital Stat	istics			Again	6
Deaths					9
Infectious Diseases Gene	erally				17
Annual Return of Food		ng Noti			23
National Assistance Act,					24
International Vaccinatio					24
Infectious Disease in Pa					24
Infectious Disease in Ag		DS			25
Diphtheria Immunisation			on		27
Fuberculosis	und ,	accinati			29
Meteorological Report		TO VICE			29
Temperature Chart					31
Registrar General's Estin	nate of	Populat	ion		32
regional General's Louis	inte or	· opuiu			-
PART II—Re	port of	the Su	rveyor and	Chief	
	7	Inspec			
	Jannary	mspec	tor		
Introduction					33
Summary of Visits	***	***		***	35
Notices Served					36
Housing				***	36
Slum Clearance					37
					40
Rural Housing Survey					40
Housing Act, 1949					40
Water Supplies					42
Water Samples Rivers and Streams					44
					44
Drainage and Sewerage				4	47
Public Cleansing					47
Refuse Tips					49
Salvage		***			50
Public Conveniences	***		***		50
Camping	1049			***	51
Factories Act, 1937 and		***	***		
Food and Drugs Act, 19					52
Food Preparation and H				***	53
Prevention of Damage by	V PESIS	ACL, 194			56

