Contributors

Skelton and Brotton (England). Urban District Council.

Publication/Creation

1966

Persistent URL

https://wellcomecollection.org/works/g7mhch2y

License and attribution


You have permission to make copies of this work under a Creative Commons, Attribution license.

This licence permits unrestricted use, distribution, and reproduction in any medium, provided the original author and source are credited. See the Legal Code for further information.

Image source should be attributed as specified in the full catalogue record. If no source is given the image should be attributed to Wellcome Collection.



Wellcome Collection 183 Euston Road London NW1 2BE UK T +44 (0)20 7611 8722 E library@wellcomecollection.org https://wellcomecollection.org



SKELTON AND BROTTON URBAN DISTRICT COUNCIL

REPORT

for the Year 1966

of the Medical Officer of Health

T. M. B. ROHAN,

M.B., B.CH., B.A.O., D.P.H.



TO THE CHAIRMAN AND MEMBERS

OF THE

SKELTON & BROTTON URBAN DISTRICT COUNCIL

Mr. Chairman and Gentlemen,

I beg to submit my Annual Report for the year 1966, the contents of which are in accordance with the regulations of the Ministry of Health.

The table of classification of the causes of death shows diseases of the heart and circulation once again to be the main cause with cancer taking second place.

The warden service got off to a flying start in 1966 and I am delighted to see that further bungalows of this nature are being provided at Skelton.

I would like to record my thanks to the Chairman and members of the Health Committee for their encouragement throughout the year.

To the Heads of Departments I am again obliged for their co-operation at all times. To Mr. J. H. Rhodes, whose report follows mine, I owe an especial debt for his unstinted help in all matters concerning the health of the District.

Finally, I wish to thank the two clerical officers, Mr. R. K. Nuttall and Mrs. D. E. Seccombe, who, working in the Area Health Office, have contributed materially to the smooth conduct of affairs.

I am, Gentlemen,

Your obedient servant,

T. M. B. ROHAN

Medical Officer of Health.

September, 1967.

Digitized by the Internet Archive in 2018 with funding from Wellcome Library

https://archive.org/details/b30089761

TABLE 1


Public Health Officers

Whole Time Officers	Guisborough Urban District	Skelton & Brotton Urban District	Loftus Urban District	
Medical Officer of Health who is also Asst. County Medical Officer No. 4 Area N.R.C.C. and School Medical Officer, N.R.C.C.	Dr. T. M.	B. Rohan		
Public Health Inspectors	*Mr. A. T. Pallister	Mr. J. H. Rhodes	*Mr. W. C. Ranson	
Additional Public Health Inspectors	Mr. E. Ward	Mr. R. M. Chalmers	Mr. W. Murray Mr. G. K. Hope	

*Also Surveyor of the district concerned

County Public Health Staff attached to the Skelton and Brotton Area

Miss M. Nuttall	Health Visitor
Mrs. H. B. Grant	Health Visitor (resigned 17.9.66)
Mrs. K. Smith	Health Visitor (commenced duty 19.9.66)
Miss L. Sanders	District Nurse/Midwife
Mrs. K. Thirling	District Nurse/Midwife
Miss A. Wardhaugh	District Nurse/Midwife
Miss M. E. Smith	District Nurse/Midwife
Mr. R. K. Nuttall	Senior Clerk
Mrs. D. E. Seccombe	Clerk/Typist



Statistics of the Area

Population

The Registrar-General's estimate of the population of the district in the mid-year 1966 is 13,550 as compared to an estimate of the population in the mid-year 1965 of 13,420.

General Statistics

I am indebted to the Financial Officer of the Council for the following figures :-

1.	Area of the District in	acres		15,419
2.	No. of inhabited houses	according to	the rate b	ooks 4,579
3.	Rateable Value			···£260,720
4.	Sum represented by a per	nny rate	••• •••	··· 2991

TABLE 2

Vital Statistics

			MALE	FEMALE	TOTAL
Live Births			148	138	286
Legitimate			130	125	255
Illegitimate	•••	•••	18	13	31
Still Births			5		5
Legitimate			4	-	4
Illegitimate			1	-	l

Deaths of Infants under 1 year of age

		MALE	FEMALE
Total	•••	 4	3
Legitimate		 4	3
Illegitimate		 -	-

The number of births registered being 286 gives a corrected birth-rate of 22.8 per 1,000 of the population, compared to 17.7 for England and Wales. 7 infants under the age of one year died giving an infant mortality rate of 24.5 per 1,000 live births compared to the rate for England and Wales of 19.0.

TABLE 3 - Vital Statistics

CAUSES OF DEATH

	MALE	FEMALE
Tuberculosis, Respiratory	-	-
Tuberculosis, other	-	-
Syphilitic disease	-	-
Diphtheria	-	-
Whooping Cough	-	-
Meningo-coccal infection		-
Acute Poliomyelitis	-	-
Measles	-	-
Other Infective and Parasitic Diseases	-	- 1
Malignant Neoplasm of Stomach	6	-
Malignant Neoplasm of Lung, Bronchus	2	1
Malignant Neoplasm of Breast	1	7
Malignant Neoplasm of Uterus	-	i
Other Malignant and Lymphatic Neoplasms	6	-
Leukaemia	-	-
Diabetes	1	1
Vascular Lesions of the Nervous System	11	14
Coronary Disease, Angina	19	8
Hypertension with Heart Disease	1	-
Other Heart Diseases	6	7
Other Circulatory Diseases	l	
Influenza	l	3 1
Pneumonia	2	2
Bronchitis	2	3
Other Diseases of Respiratory System	-	-
Ulcer of Stomach and Duodenum	-	-
Gastro-enteritis and diarrhoea	1	-
Nephritis and Nephrosis	l	-
Hyperplasia of Prostate	-	-
Pregnancy, child-birth, abortion	-	-
Congenital malformations	1	1
Other defined or ill-defined diseases	5	5
Motor vehicle accidents	2	-
All other accidents	1	1
Suicide	-	-
Homicide and operations of war		
ALL CAUSES	70	55

The deaths are classified under thirty-six headings based on the Abbreviated List of International Statistical Classification of Diseases, Injuries and Causes of Death, 1948. 125 deaths of residents gave a corrected death-rate of 10.4 per 1,000 of population compared to 11.7 for England and Wales.





TABLE 4

NOTIFIABLE DISEASES 1966 (other than Tuberculosis)

Encephalitis	Poliomyelitis (Paralytic)	Food Poisoning	Typhoid	Meningo-coccal Infection	Whooping Cough	Measles	Erysipelas	Puerperal Pyrexia	Pneumonia	Dysentery	Scarlet Fever	
1	ı	ı	t	1	N	20	1	I	N	12	I	All Ages
1	1	ı	ı	1	L	Ч	I	I	Ч	ı	I	Under 1 year
ı	I	ı	ı	ı	ł	N	1	ı	1	ı	ı	l year
1	I	1	I	t	1	N	I	I	1	S	I	N
1	1	1	I	1	I	3	1	I	1	T	I	W
1	I	ı	1	ı	ı	N	I	I	1	ł	I	4
1	1	1	I	I	ı	10	ı	I	ı	4	1	51
1	1	ı	1	I	1	1	t	I	I	l	I	10-
1	1	I	1	t	1	I	1	1	I	L	ı	15-
1	I	1	1	1	:	ı	I	ı	1	N	I	25-
1	I	I	I	ı	I	1	I	1	1	I	I	35-
1	1	I	1	I	1	I	1	I	1	I	I	45-
ı	I	I	I	ı	I	1	I	I	Ч	ı	I	65
	1	I	1	1	t	1		1	1	I	ı	Age Un- known



Infectious Diseases

Table 4 shows the incidence of notifiable diseases other than tuberculosis.

Tuberculosis

Seven new cases of respiratory tuberculosis were notified during the year.

There were no deaths from tuberculosis during 1966.

TABLE 5


Immunisation and Vaccination

Immunisation against Diphtheria	UNDER 1	1 TO 4	5 TO 14	TOTAL	
Completed	214	31	-	245	
Reinforcing Doses	-	-	72	72	
Immunisation against Whooping Cough		O TO 4	5 TO 14	TOTAL	
Completed		245	-	245	
Vaccination (Smallpox)	PRIMARY		RE-VACCI	NATION	
	43		ןד	+	
Poliomyelitis Vaccination	PRIMARY		REINFORCING		
	282		167		

The General Provision of Health Services in the District

1. Laboratory Facilities

This work is now done at the Public Health Laboratory, Middlesbrough.



2. National Health Service Act, 1946

With certain exceptions the Guisborough Area Health Sub-Committee of the Health Committee of the County Council exercises the functions of the Local Health Authority in supervising the day to day administration of the services provided under this Act. The Committee met every two months. It is composed of members of the County Council, of the three District Councils of Guisborough, Skelton and Brotton, and Loftus, and of certain co-opted members. Among the services administered are the following :-


Domestic Help ServiceHome NursingPrevention of illness: Care and After CareHealth VisitingAmbulance ServiceMidwiferyVaccination and ImmunisationCare of Mothers and
Young Children.

3. Prevention of Illness - Care and After-Care

The work previously carried out under this heading by the Voluntary Care Committee is now being undertaken by the Guisborough Area Health Sub-Committee. Enquiries and requests for assistance may be made to the Medical Officer of Health, District Health Office, Park Lane, Guisborough. (Telephone: Guisborough 2521)

4. National Assistance Acts, 1948 and 1951 - Section 47

No procedure has been taken during the year.



SKELTON & BROTTON URBAN DISTRICT COUNCIL

HEALTH DEPARTMENT,

COUNCIL OFFICES,

SKELTON-IN-CLEVELAND.

To the Chairman and Members of Skelton and Brotton Urban District Council.

Mr. Chairman and Gentlemen,

I have pleasure in presenting my ninth Annual Report to the Council for the year 1966.


I wish to express my thanks to the Chairman and Members of the Council for their encouragement during the year, and to my assistant, Mr. R. M. Chalmers, to my clerk and to all my colleagues for their help and co-operation.

Certain information in the report relating to sewerage and improvement grants has been kindly provided by your Surveyor.

Your obedient servant,

J. H. RHODES

Public Health Inspector.



SANITARY CIRCUMSTANCES OF THE DISTRICT

A summary of visits made is tabulated below :-

TABLE 6

Dwellinghouses Conversions Slaughterhouses	•••	No. of Inspections 252 1 1191
Factories		14
Food Premises		29
Water Supplies		1
Drainage and Sewerage		23
Pests		476
Infectious Diseases		214
Council house repairs		287
Miscellaneous	•••	_544
TOTAL		3032

WATER SUPPLY

With the exception of some outlying farms and cottages water is supplied by the Tees Valley and Cleveland Water Board. Table 7 summarises the position as follows :-

TABLE 7

Number	of	houses	having n	ains	supply	in	pipes	inside	4579
Number	of	houses	supplied	l by	standpip	pes			-
Number	of	houses	supplied	l by	wells an	nd	springs		20

Two samples of water were taken during the year and submitted for bacteriological examination. Details are given in Table 8.

TABLE 8

		Result			
Area	No. of Samples	Satisfactory	Unsatisfactory		
Skelton	1	1	-		
Brotton	1	1	-		



New mains were laid for further housing development in Marwood Drive and Marway Road, Brotton, Layland Road, North Skelton and Severn Grove, Skelton.

SEWERAGE AND DRAINAGE

With the exception of outlying houses and farms and the village of Moorsholm, the district is served by public sewers discharging to the sea. The new sewage disposal works being constructed at Moorsholm are progressing favourably and are expected to be operative in August 1967.

No new sewers were laid during 1966.

CLOSET CONVERSIONS

TABLE 9

Number	of conversions	carried	out	under volun	tary gi	rant so	heme	 0
Number	of conversions	carried	out	by Council				 0
	of conversions							
	Improvement Gr	ants and	Star	ndard Grants				 2
Number	of pan closets	remainin	ıg (j	including ou	tlying	houses	5	
	and farms)							 50

REFUSE COLLECTION AND DISPOSAL


A weekly collection of house and trade refuse is maintained throughout the district.

Refuse disposal was by controlled tipping at the Brotton Tip throughout the year.

The time lost during the year in sickness amounted to 376 man/hours. For the financial year ended 31st March, 1967, the cost of the service was estimated at £9,800.

Other details relating to this service were :-

Total mileage of vehicles 1	4,864
Loads of refuse collected and tipped	2,506
Approximate weight of refuse	5,012
Trade refuse collected - Loads	193
Bins	1,572



FACTORIES

Tables 10, 11 and 12 give details of factory inspection work carried out during the year.

Prescribed Particulars on the Administration of the

Factories Act, 1937

Part I of the Act

TABLE 10


1. Inspections

	Premises	No. on Register	No. of Inspections	No. of written Notices	Occupiers Prosecuted
1.	Factories in which Sections 1 to 6 are enforced	7	4	-	-
2.	Factories in which Section 7 is enforced	21	12	-	-
3.	Other premises in which Section 7 is enforced	3	l	-	-
	TOTALS	31	17	-	-

TABLE 11

2. Cases where defects were found

Particulars	Found	Remedied	Referred to H.M. Inspector	Referred by H.M. Inspector
Want of Cleanliness	0	0	0	0
Overcrowding	0	0	0	0
Inreasonable Temperature	0	0	0	0
nadequate Ventilation	0	0	0	0
Ineffective Drainage of Floors Sanitary Conveniences	0	0	0	0
(a) Insufficient	0	0	0	0
(b) Unsuitable or defective	0	0	0	0
(c) Not separate for sexes	0	0	0	0
)ther offences against the Act	0	0	0	0
TOTAL	0	0	0	0




Part VIII of the Act

Outwork

(Sections 133 and 134)

TABLE 12

		Section 133		2	Section 13	54
Nature of Work	No. of out-workers in August list required by Section 133(1)(c)	No. of cases of default in sending lists to the Council	No. of prosecu- tions for failure to supply lists	No. of instances of work in unwhole- some premises	Notices served	
Wearing)Making apparel) etc.	1	-		-	-	-
)Cleaning) and)Washing						-
Household linen			-	-	-	-
Lace, lace cur- tains and nets	-	-	-	-	-	-
Curtains and furniture hang- ings	-	-	-	-	-	-
Furniture and upholstery	-	-	-	-	-	-
Electro-plate	-	-	-	-	-	-
File making	-	-	-	-	-	-
Brass and brass articles	-	-	-		-	-




OFFICES, SHOPS AND RAILWAY PREMISES ACT, 1963

The following table shows registrations and general inspections relating to the above Act.

TABLE 13

REGISTRATIONS AND GENERAL INSPECTIONS

Class of premises	Total number of registered premises at end of year	Number of registered premises receiving a general inspection during the year
Offices	2	ı
Retail Shops	35	12
Wholesale shops, warehouses	Lį.	l
Catering establishments open to the public, canteens	5	l
Fuel storage depots		



HOUSING

Details of housing work are given in the following tables :-

TABLE 14


Housing Appendix - Statistics

1. Inspection of dwellinghouses during the year

2.

l.	(a)	Total number of dwellinghouses inspected for housing defects	2 (7)
	(b)		37
2.	(a)	Number of dwellinghouses (included under sub-head (1) above which were inspected and recorded under the Housing Consolidated Regulations, 1925	
	(2)	and 1932	0
	(0)	Number of inspections made for the purpose	0
3.	Numb	er of dwellinghouses found to be in a state so dangerous or injurious to health as to be unfit for human	-
		habitation	3
4.	Numb	er of dwellinghouses (exclusive of those referred to under the preceding sub-head) found to be not in all	
		respects reasonably fit for human habitation	21
Rem	edy o	defects during the year without service of formal notices	
(1)	Num	per of defective dwellinghouses rendered fit or repaired	

in consequence of informal action by the local authority or their officers 15




Housing Statistics - continued

3. Action under Statutory Powers during the year

Α.	Proceedings under Sections 9 and 16 of the Housing Act, 1957 (1) Number of dwellinghouses in respect of which notices were	
	served requiring repairs (2) Number of dwellinghouses rendered fit after service of	0
	formal notices	
	(a) By Owners	0
	(b) By Local Authority in default of Owners	0
в.	Proceedings under Public Health Acts	
	(1) Number of dwellinghouses in respect of which notices were served requiring defects to be remedied	6
	(2) Number of dwellinghouses in which defects were remedied after service of formal notices	
	(a) By Owners	2
	(b) By Local Authority in default of Owners	1
с.	Proceedings under Section 17, 18, 26, 27 and 28 of the Housing	
	Act, 1957 (1) Number of dwellinghouses in respect of which Demolition	
	Orders were made	3
	(2) Number of dwellinghouses demolished in pursuance of	-
	Demolition Orders	12
	(3) Number of dwellinghouses subject to undertaking or closing Orders	0
	(4) Number of dwellinghouses in respect of which Closing Orders were determined, the premises having been	
	rendered fit	0
D.	Clearance Areas	
	(1) Number of houses included in Clearance Areas	0
	(2) Number of houses included in Confirmed Clearance Orders	0
	(3) Number of houses included in Clearance Orders demolished	0
	 (4) Number of persons displaced (5) Number of families displaced 	0
	(5) Number of families displaced	0

4. Housing Act, 1957, Part 4, Overcrowding

(1) Number of dwellings overcrowded at end of year ... Not known
 (2) Number of new cases of overcrowding reported during year ... 1



Improvement Grants

Number o	of	Improvement	Grants	made		 	 24
Number o	of	Improvement	Grants	refused	1	 	 -
Number o	of	Standard Gra	ants mad	le		 	 22

Rent Act, 1957

One visit was made in connection with the Rent Act, 1957.

New Housing

Number	of	Council	houses	erected	during	year	 	4
Number	of	private	houses	erected	during	year	 	87


Council Housing

The Council own 735 houses and 6 shops as follows :-

	Houses	Shops
Skelton	296	1
Brotton	270	5
Boosbeck	108	-
Lingdale	61	
	735	6
	Table of a specific sector of the sector of	Name of Address

Re-housing

No.	of	families	re-housed	du	ring	year	•••			 	38
No.	of	housing	applicants	at	31st	December	,	1966	5	 	272



Analysis of Waiting List

Accommodation Required	Number of applicants
Bungalows	103
Houses	
Skelton	160
Lingdale	10
Boosbeck	6
Brotton	23
Hollybush	1
More than one estate	72
	375

FOOD

General

There are 153 food premises in the area, and 88 of these are registered under the Food and Drugs Act, 1955. The premises may be classified as follows :-

Public Houses					20
Off-Licence Premis	es				7
Clubs (5 Workingme	n's C]	Lubs,	1 Bri	tish	
Legion, 4 Insti	tutes)) .			10
Fish and Chip Shop	S				16
Grocers, Confectio	ners,	Gener	al De	alers	89
Bakehouses					5
Ice Cream Retailer	s				62
Butchers					15
Greengrocers					1
Cafes and Canteens					2

29 visits were made to various food premises.


Milk

The Council are responsible for milk registration as shown in Table 15 and for retail milk sampling.

TABLE 15

Milk Registrations

Number of Milk Distributors registered 12 Number of Dairy Premises registered 8



Milk Supplies - Brucella Abortus

(i)	Number	of	samples	of	raw	milk	examined	=	39
			positive						0

MEAT AND OTHER FOODS

There are four private slaughterhouses which are licensed by the Council. One slaughterhouse is being used for the slaughter of animals for sale outside the area in addition to local trade.

The number of animals slaughtered in the area was 13, 647 as compared with 12, 463 in 1965 and 13,666 in 1964. One thousand one hundred and ninety one visits were made for meat inspection purposes including regular Saturday visits.

The income for the year from meat inspection charges amounted to £591. 8s. 6d.

There are 8 licensed slaughtermen in the district.

Other Foods Condemned	lbs.	ozs.
Cooked Ham Jellied Veal Corned Beef Peeled Tomatoes Shrimps	11 6 12 2	12 0 0 0 7
	32	3
		and the second se




TABLE 16

Carcases and Offal inspected and condemned in whole or in part


	Cattle exclud- ing cows	Cows	Calves	Sheep & Lambs	Pigs	Horses
Number killed Number inspected	2153 2153	38 38	16 16	8964 8964	2476 2476	-
All diseases except Tuber- culosis & Cystercerci Whole carcases condemned	2	1	1	2	2	-
Carcases of which some part or organ was condemned	189	5	-	34	34	
Percentage of the number inspected affected with diseases other than tuberculosis and Cysti- cerci	8.87%	15.79%	6.25%	0.40%	1.05%	_
Tuberculosis only: Whole carcases condemned	-	-	-	-	_	-
Carcases of which some part or organ was condemned	1	-	2	_	7	-
Percentage of the number inspected affected with tuberculosis	0.05%	-	-	-	0.28%	
Cysticercosis Carcase of which some part or organ was condemned	8	-	-	-	-	-
Carcases submitted to treat- ment by refrigeration	8	-	-	_	1	-
Generalised and totally condemned	-	-	-	-	-	-



CT3 8	TOT	171	n	0
TA	BL	111	T	1

FRESH MEAT CONDEMNATIONS DURING 1966

Reason for Condemnation	BEAS: Carcase 1b		COW Carcase lb		SHEE Carcase 1b		PIGS Carcase lb		TOTAL 1b
C. Bovis	190	8	-		-	-	-	-	198
Abcesses	30	702	-	-	-	-	20	-	752
Arthritis	-	-	-	-	42	-	78	-	120
Nilk Spots	-	-	-	-	-	-	-	33	33
Bruising and Injuries	207	-	500		10	-	5	-	722
Parasites	-	2239	-	-	-	140	-	84	2463
Actinomycosis	25	-	-	-		-	-	-	25
Haemangioma	-	-	-	15	-	-	-	-	15
Tuberculosis	-	6	-	-	-	-	70	-	76
Angioma	-	-	-	44	-	-	-	-	44
Peritonitis	-	-	100	-	36	-	350	-	486
Swine Erysipelis	-	-	-	-	-	-	70	-	70
Jaundice	-	-	-	-	60	-	-	-	60
Bacterial Necrosis	-	12	-	-	-	-	-	-	12
Miscellaneous	200	6	-	5	-	-	-	-	211
TOTAL	652	2973	600	64	148	140	593	117	5287
Submitted for treatment by refrigeration	4582	-	-	-	-	-	-	-	4582



Adulteration

Sampling of food, etc., for this purpose is undertaken by the County Weights and Measures Office. The District Inspector reported that three samples of milk were taken under the Food and Drugs Act in the Urban District during 1966. All the samples were reported to be genuine and no proceedings were instituted.

CLEAN AIR

No complaint of smoke nuisance was received during the year.


RODENT CONTROL

The Council's sewers were treated twice and only light infestations were found in a few areas. The Council's tips were kept under constant supervision and minor infestations dealt with on several occasions.

"Warfarin" has been used to treat all the infestations during 1966. This poison gives very good results and the technique recommended by the Ministry of Agriculture, Fisheries and Food is followed.

Details of properties treated are set out below :-

	Propertie	es Treated
	Rats	Mice
Domestic Premises	29	34
Business Premises	19	8
Allotments	32	4
Farms	38	3
Schools	-	3



DISINFESTATIONS

Four infestations were dealt with during the year.

CARAVAN SITES

There are nine licensed sites in the area, although three of these relate to individual caravans.

48 visits were made to sites during the year.

KNACKER'S YARD

The Knacker's Yard at Charltons was again licensed and periodical visits were made.

