Contributors

Samford (England). Rural District Council.

Publication/Creation

1941

Persistent URL

https://wellcomecollection.org/works/bdg73pwr

License and attribution

You have permission to make copies of this work under a Creative Commons, Attribution license.

This licence permits unrestricted use, distribution, and reproduction in any medium, provided the original author and source are credited. See the Legal Code for further information.

Image source should be attributed as specified in the full catalogue record. If no source is given the image should be attributed to Wellcome Collection.



Wellcome Collection 183 Euston Road London NW1 2BE UK T +44 (0)20 7611 8722 E library@wellcomecollection.org https://wellcomecollection.org


LIBRARY

SAMFORD RURAL DISTRICT.



ANNUAL REPORT of the MEDICAL OFFICER OF HEALTH

1941.



TO THE

CHAIRMAN AND MEMBERS

OF THE

SAMFORD RURAL DISTRICT COUNCIL

Ladies and Gentlemen,

I beg to submit the interim Annual Report for the year ended 31st December, 1941.

S.

Medical Officer of Health; A. G. ATKINSON, M.D., Ch.B., D.P.H. (part time from 24th October, 1941)


Sanitary Inspector: H. WATLING, C.R.S.I.

Statistics:

| AREA: | 45,138 acre |
|-------------------|-------------|
| POPULATION: | 13,190 |
| INHABITED HOUSES: | 3,890 |
| RATEABLE VALUE: | 65,477 |

Sum represented by a Penny Rate: £263

| | | fantile ity Rate | For B | irth Rate | Э |
|---|---------------------|---------------------|---------|-------------------|---|
| Births: | M | F | M | F | |
| Total: | 96 | 100 | 91 | 97 | |
| Legitimate: | 90. | 97 | 85 | | |
| Illegitimate: | 6 | 3 | 6 | 3 | |
| Stillbirths: | M | F | M | F | |
| Total; | 2 | 3 | 2 | 2 | |
| Legitimate: | 2 | 3- | 2 | 2 | |
| Illegitimate: | 0 | 0 | 0 | 0 | |
| Birth Rate per 1 Rate for England Stillbirths | L,000 C. l and W | ivilian j ales: | populat | ion: 14.3 14.3 | |
| Rate per 1,000 1 | Live and | i Stillb | irths: | 20.8 | 3 |
| | • | | | | |



| Deaths: M F | | |
|--|---------------------------|--------------------|
| · All Causes: 79 67 | | |
| Death Rate per 1,000 Civilian populati Rate for England and Wales | ong | 11.1 |
| Civil populati | on: | 12.9 |
| Causes of Death: | M | P |
| Cerebral haemorrhage etc. Diabetes Heart Disease Nephritis Pneumonia (all forms) Tuberculosis - Pulmonary do Non-Pulmonary Other respiratory diseases | 19 8 19 14 12 | - 6932902112 22 |
| Deaths from puerperal causes: | NIL | , |
| Infantile Mortality: | M | F |
| Deaths of infants under One year of age: Legitimate: Illegitimate: Death Rate of infants under One year of age: Rate for England and Wales: | 1 | |
| | M | F |
| Deaths from Cancer (all ages) | 19 | 9 |
| Deaths from Measles, Whooping Cough, an Diarrhoea (under Two years of age) ; | | IL. |

an' population: lauses of Destht BEREAT DIBERSE fia) ainomuand Falmonary Other respiratory diseases :ejamtilgel .92 sating from Measles. Whooping Cough, and

| | | | - | - | | | | | |
|--------------------------------|--|---|--|--|---|---|--|--|---|
| Deathr | 0 | 0. | 0 | 0 | 0. | 0 | 1 | 0 | 0 |
| Cases amiltedto Hospital | Ø | 4 | 2 | Ţ | 5 | 0 | -1 | 0 | J. |
| Total | TT | 4 | 3 | 1 | 201 4 | TL | Т | Н | 02 |
| 65-+- | | | | | | | | | |
| 45-65 | - | | | | | | | | |
| 35-45 | - | | | Ч | 9 | | | | |
| 20-35 | -1 | 02 | 2 | | 3 | 1-1 | H | | 01 |
| 15-20 | 2 | | r! | | 4 | 2 | | | |
| 10-15 | 3 | | | | ম | S | | | |
| 5-10 | 3 | | | | - | 38 | | | |
| 4-5 | | | | | 21 | 4 | | | |
| 3-4 | 5 | | | | 10 | 5 | | | |
| 2-3 | | 02 | | | 12 | 4 | | | |
| 1-2 | | | | | ß | 53 | | 1 | |
| 0-1 | | | | | 22 | 10 | | | |
| Age | Scarlet fever | Diphtheria | Pneumonia | Erysipelas | Measles | Whooping cough | Cerebro-spinal fever | Paratyphold | Puerperal Pyrexia |
| | 65 + 65 45 - 65 35 - 45 20 - 35 15 - 20 10 - 15 5 - 10 4 - 5 5 - 10 4 - 5 5 - 4 2 - 3 1 - 2 0 - 1 | orbanitas 1 | opportunities opportunities opportunities 1 1 1 4 5 65 1 4 5 65 1 3 5 -4 1 2 0 35 -1 0 1 5 -10 0 1 1 0 1 0 1 1 0 1 0 1 1 0 1 0 1 1 0 1 0 1 1 0 1 0 1 1 0 1 0 1 1 0 1 0 1 1 0 1 0 1 0 1 0 1 0 0 1 0 1 0 0 1 0 1 0 0 1 0 1 0 0 1 0 1 0 | opperfusion 4 ∞ Image: select state Image: select state Image: select state $45 - 65$ Image: select state Image: select state $45 - 65$ Image: select state Image: select state $35 - 45$ Image: select state Image: select state $35 - 45$ Image: select state Image: select state $35 - 45$ Image: select state Image: select state $35 - 45$ Image: select state Image: select state $35 - 45$ Image: select state Image: select state $35 - 45$ Image: select state Image: select state $10 - 15$ ∞ Image: select state Image: select state $10 - 15$ ∞ Image: select state Image: select state $4 - 5$ ∞ Image: select state Image: select state $3 - 4$ ∞ ∞ Image: select state $2 - 3$ ∞ Image: select state Image: select state $1 - 2$ Image: select state Image: select state Image: select state $0 - 1$ Image: select state Image: select state Image: sele | 0, 1 $0, 1$ $0, 1$ $0, 1$ $0, 1$ $1, 1$ $0, 1$ $1, 1$ $0, 1$ $1, 1$ $0, 1$ $1, 1$ $0, 1$ $1, 1$ $0, 1$ | Image: series of the series | $ \begin{array}{c ccccccccccccccccccccccccccccccccccc$ | search I </td <td>Image: Constraint of the second sec</td> | Image: Constraint of the second sec |

3.

Included in the above were the following from the Royal Hospital School, Holbrook :- Scarlet Fever 1, Pneumonia 1, Measles 3 - all treated in the School Hospital.

| | | | | • | | | | | in the second second |
|------------------------------------|---------------------------------|-------------------|-------------|--------|---------|--|-----------|---|--|
| | | | | | | | | | 4 |
| | | 01 | | | | | 0 | | Despire |
| | | | | | | | | | 1 |
| | | | | | | | | | and the second second |
| | | | - | | | | | | 1 00 00 00 00 00 00 00 00 00 00 00 00 00 |
| | | | | | | | | | 3 2 2 |
| | | | | | | | | | s ea a D beconte 5 head |
| | | | | | | | | | and the second s |
| 120 | | 23 | | | | | 2 | | Later |
| | | | | | | | | | 3 |
| | Road J | | | | | | | | + 33 |
| | A I | 1 | | | | | | | + 33 |
| | | | | | | | | | 48-65 |
| | 1 odd morth | | | | | | | | Law and the |
| 0 | | | | | | | | | 35-48 |
| | and the | | | | | | | | 20-35 |
| | A L | | | | | | 50 | | 200-03 |
| | | | | | | | | 5 | 15.20 |
| | Jowtan | | | | | | | | i |
| | SH. | | | | | | | | 192-07 |
| | | | | 33 | | | | | loria li |
| | | | | | | | | | 107-0 |
| 5.Tienuo | | | | | 10 | | | | 8-4 |
| 1 | | | | | | | | | |
| 1 1 1 1 1 | | | | | | | | | 1 2-4 |
| | | | | | | | | | 2-5 |
| | 1 | | | | | | | | |
| | | | | | | | | | 11-2 |
| | | | | | | | | | |
| | fol and ever above were the fol | | | | | | | | 1 2-0 10 |
| | | | | | | | | | a to |
| - T. | | | | | | | | | 1 |
| B | P | | | 2º | | | | | |
| | | P.S | | otimep | | | | | 1 It |
| | 95 | | | | | | | | |
| | | | ar styphoid | | | | | | |
| | | | 53 | | gent ca | | tor trigt | | 1 |
| | Fi | | | | | | | | · · · · |
| Sc -: 10010102 School Hospital. | | Distional Pyrezia | | | | | | | 1 |
| | | | | | | | | | 1 Towned |

Tuberculos1s:

7

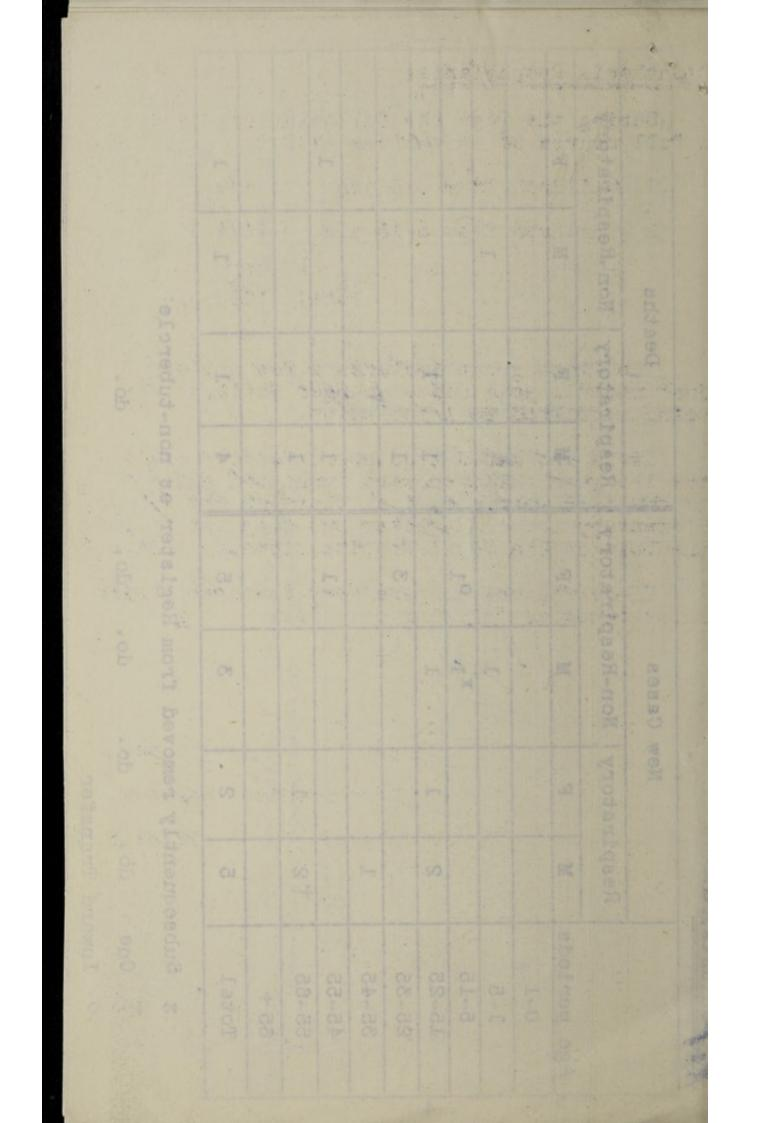
| | | | New | New Cases | | | Dea | Deaths | | |
|----|---------------------------------------|--|-------------|-------------------------------|---------------------------------------|---------------------------------------|---|---------------------------------------|---------------------------------------|-----------|
| | | Resp1 | Respiratory | Non-Resi | Non-Respiratory | Respi | Respiratory | Non-Respiratory | fratory | |
| 41 | Age periods | M. | E | M | H | M | E | M | E. | |
| | I=0 | | | | | | | | | |
| 1 | 1-5 | | | T | | | | Τ. | | |
| 1 | 5-15 | | | Tx | To | | | | | |
| 1 | 15-25 | 8 | -1 | T | | - | J | | | |
| 1 | 25-35 | | | | 3 | r | | | | |
| 1 | 35-45 | 1 | | | | | | | | |
| 1 | 4555 | | | | 1 | - | | | 1 | |
| 1 | 55-65 | 1 2 | - | | | r | | | | |
| 1 | 65+ | | | | | | | | | |
| | Total | 2 | . 02 | 3 | 5 | 4 | 1 | Т | 1 | • 5 |
| 1 | 「「「「「「「」」」」」」」」」」」」」」」」」」」」」」」」」」」」」」 | And the supervision of the second second | | ちょうようなななななななない ししとなるのななないのである | 「「「「「「「」」」「「「」」」」」」」」」」」」」」」」」」」」」」」」 | 「「「「「」」」」」」」」」」」」」」」」」」」」」」」」」」」」」」」」 | CONTRACTOR OF THE PARTY OF THE | 「「「「」」」」」」」」」」」」」」」」」」」」」」」」」」」」」」」」」 | 「「「「「「「」」」」」」」」」」」」」」」」」」」」」」」」」」」」」」 | 二 日本の 二 二 |

Subsequently removed from Register as non-tubercle 14

Tone do. do. do. do.

do .

o Inward Transfer



Diphtheria Prophylaxis:

During the year the following received a full course of injections (A.P.T. 0.1 & 0.3 c.c)

(1) Children from 1-5 yrs 426
(2) Children from 5-15 yrs 1174

Total 1600

And the rest of the set

The first group includes a few children just under 1 year old - younger children not being submitted to inoculation.

It is estimated that approximately 81% of the 1-5 year children were immunised and 80% of the 5-15 year old, i.e. those on the Public Elementary School Register but does not include the boys of the Royal Hospital School, Holbrook.

These figures compare very favourably with those obtained in other counties.

I have the honour to be, Your obedient Servant, (Signed) A. G. ATKINSON.

SINERENLE Propagleris full course of injections (A.P.T. U. (1) Ont. Idren from 1-5 yrs " (2) Children from 5.15 yrs The first group includes a few children son nerbildo regnuer - blo rhey I rebnu tar aing submitted to incoulation. It is estimated that approximately 81% of the 1-5 year children were immunised and 80% the 5-15 year old, 1.e. those on the Fublic

These figures compare very favourably with hose obtained in other countles.

Your obedient Servant, (Signed) A. G. ATKINSON