### Contributors

Samford (England). Rural District Council.

#### **Publication/Creation**

1939

#### **Persistent URL**

https://wellcomecollection.org/works/rj5jczcv

#### License and attribution

You have permission to make copies of this work under a Creative Commons, Attribution license.

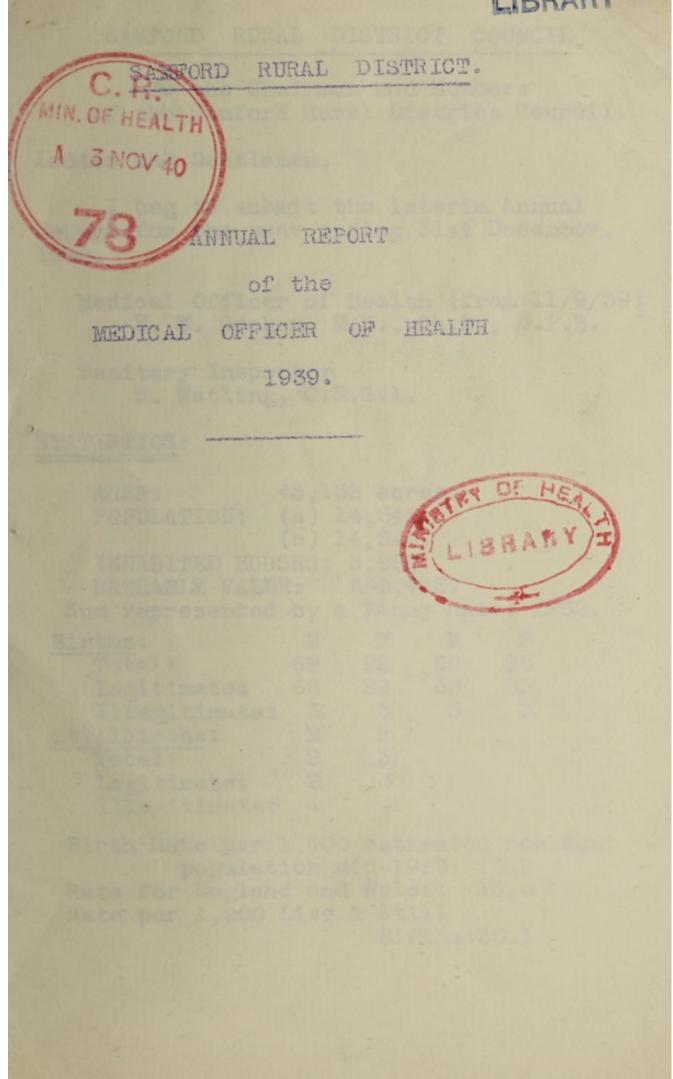
This licence permits unrestricted use, distribution, and reproduction in any medium, provided the original author and source are credited. See the Legal Code for further information.


Image source should be attributed as specified in the full catalogue record. If no source is given the image should be attributed to Wellcome Collection.



Wellcome Collection 183 Euston Road London NW1 2BE UK T +44 (0)20 7611 8722 E library@wellcomecollection.org https://wellcomecollection.org

LIBRARY





# SAMFORD RURAL DISTRICT COUNCIL.

To the Chairman and Members of the Samford Rural District Council.

## Ladies and Gentlemen,

I beg to submit the interim Annual Report for the year ending 31st December, 1939.

Medical Officer of Health (from 11/9/39) E. W. Graham, M.B., Ch.B., D.P.H.

Sanitary Inspector H. Watling, C.R.S.l.

STATISTICS:

POPULATION;	(a) 1 (b) 1 SES:		e		
Sum represented	by a	Penny	r Rat	:e: £2	62.
Births:	M	F	M	F	
TOTAl :	69	92	66	88	
Legitimate:	66	89	63	85	•
Illegitimate:	3	3	3	3	
Stillbirths:	M	F			
Total:	2	3			
Legitimate;	2	3			
Illegitimate:	-04				

Birth Rate per 1,000 estimated resident population mid-1939: 10.5 Rate for England and Wales: 15.0 Rate per 1,000 Live & Still Births: 30.1

10

SAMPORD RUBAL DISTRICT COUNCIL.

To the Chairman and Members of the Samford Rural District Council.

. nemelinet bns seibs

Li beg to submit the interim Annual Report for the year ending 31st December, 1939.

Medical Officer of Health (from 11.9/29) E. W. Graham, M.B., Ch.B., D.P.H.

Sanitary Inspector H. Watling, C.R.S.L

STATISTICS:

Desths:

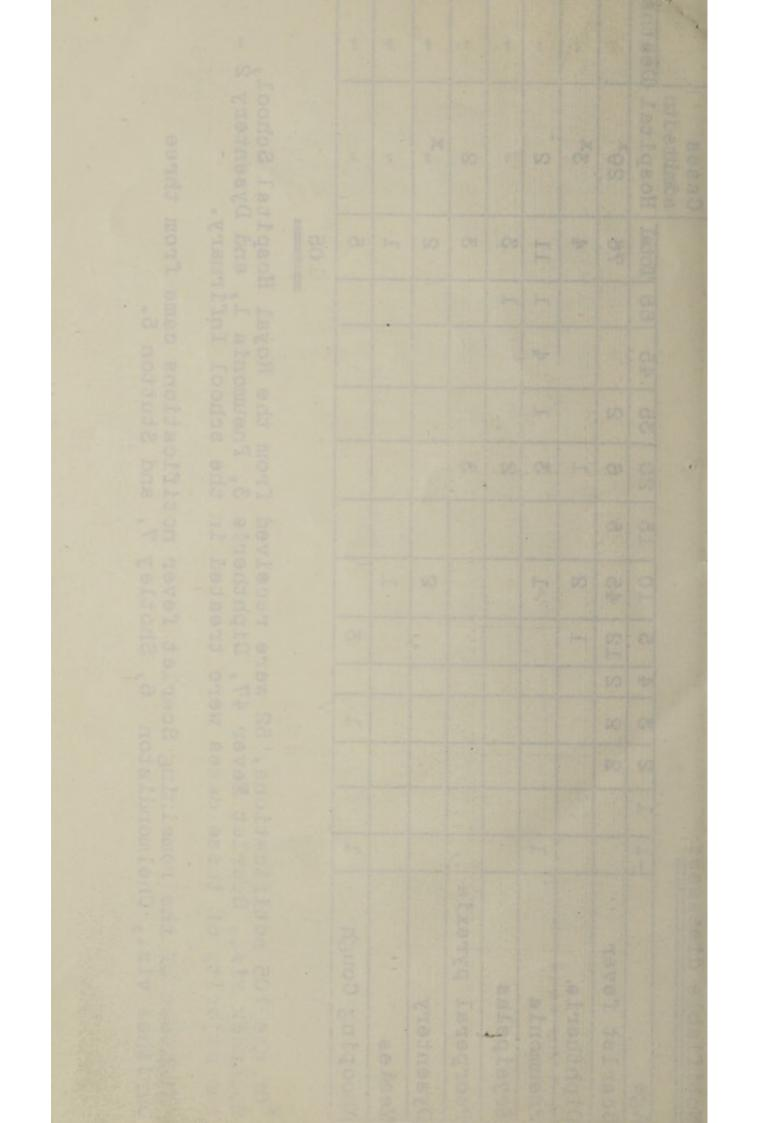
M F All causes: 86 63 Death Rate per 1,000 estimated average population; 10.1 Rate for England and Wales; 12.1 M F Causes of Death: 1 2 Bronchitis 13 13 Cancer Cerebral Haemorrhage, etc. 8 4 Other circulatory diseases 5 4 Congenital debility, Premature 1 birth. etc. 120 3 Other defined diseases 6 2 2 Other digestive diseases 21 26 Heart disease 1 1 Influenza 1 Pneumonia (all forms) 140 1 Other Respiratory diseases im. 1 Other Puerperal disease 4.53 7 8 Senility Deaths from Puerperal causes: 1 Infantile Mortality: M. F Deaths of infants under One year of age:1 Death Rate of infants under One year of age: 6.2 Rate for England and Wales : 50.0 F M Deaths from Cancer (all ages): 13 13 Deaths from Measles, Whooping Cough and Diarrhoea (under Two years of age): Nile

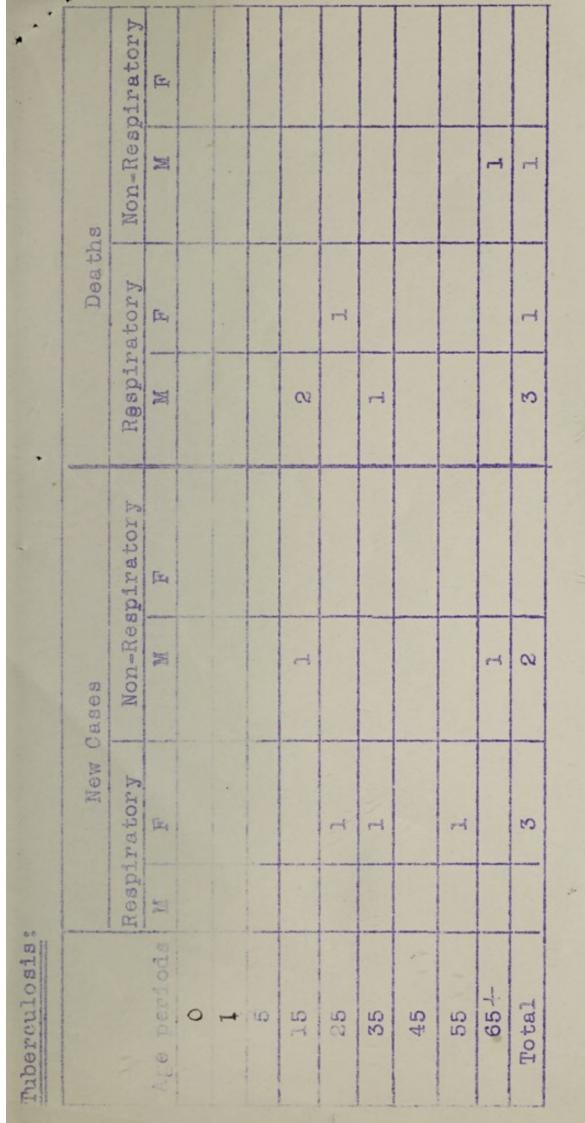
Sea Clast

sterage population

\* S

Notifiable diseases:				-			•							Cases admitted to	
AGe	T.	F	2	3	4	5	TOT	15	20	35	45	165	65 Total	Hospital	Deaths
Scarlet fever			2	2	2	12	45	ß	9	N			76	29 <sup>x</sup>	ß
Diphtheria						1	22		1				4	3X	0 -
Pneumonia	ч						Ч		3	1	4	Ч	II	8	8
Grysipelas									02			-	3	0	3 .
Puerperal pyrexia									3				3	8	e
twDysentery							2						2	×°	6 .
Meedes							H						Ч	e.	8-
Whooping Cough	ri			H		3							2	U	3
													1.05		
<sup>k</sup> Of the 105 notifications, 52 were received Holbrook viz., Scarlet Fever 47, Diphtheria the majority of these cases were treated in	LC & t arle 1036	たのであって	ns, 52 we Tever 47, tees were	7 41 Wei	Vere 7 s I	olph Srea	Diphtheria treated in		from 3, Pi	the neum	Roy onia ol I	al F 1. nfir	from the Royal Hospit 3, Pneumonia 1, and D the school Infirmary.	from the Royal Hospital School, 3, Pneumonia 1, and Dysentery 2 the school Infirmary.	1
Elchteen of the remaining Scarlet fever parishes viz., Chelmondiston 6, Shotley	enne Jmo	int	atol	3081	19Tel	t fe	ver ley	not: 7,	lf1c.	ation	ns c ton	ame 5.	from	notifications came from three 7, and Stutton 5.	





(Signed) E. W. GRAHAM.

I have the honcur to be, Your obedient Servant,

