[Report 1909] / Medical Officer of Health, Oxendon R.D.C.

Contributors

Oxendon (England). Rural District Council.

Publication/Creation

1909

Persistent URL

https://wellcomecollection.org/works/a2eyakwd

License and attribution

You have permission to make copies of this work under a Creative Commons, Attribution license.

This licence permits unrestricted use, distribution, and reproduction in any medium, provided the original author and source are credited. See the Legal Code for further information.

Image source should be attributed as specified in the full catalogue record. If no source is given the image should be attributed to Wellcome Collection.



Annual Report

FOR THE

OXENDON

Rural District Council,

— 190g. —

BY

Charles T. Scott,

Medical Officer of Health.

MARKET HARBOROUGH :

Geo. Green & Co., Printers, High Street & St. Mary's Road.

Digitized by the Internet Archive in 2018 with funding from Wellcome Library

Oxendon Rural District.

MEDICAL OFFICER of HEALTH'S ANNUAL REPORT FOR THE YEAR 1909.

GENTLEMEN,

I herewith have the honour to present to you my Annual Report together with the various tables of statistics and the Report of the Sanitary Inspector.

The Area of the District is 32,991 acres and comprises 19 parishes. The total population in the 1901 census numbered 4,202; during recent years the birth rate has exceeded the death rate, so that the population may be roughly estimated at the present time to be about 100 persons more. The population of the various parishes varies from 26, in Thorpe Lubenham, to 757, in Welford, the majority being under 200 inhabitants.

The occupation of the inhabitants is mainly connected with grazing and agriculture. There are no factories in the District, and no trades or occupations likely to be detrimental to the health of the inhabitants.

The House Accommodation is, on the whole, adequate and cleanly. Only one house has been built during the year, viz., at Stoke Albany.

A few material improvements have been carried out in the sewage arrangements of the District. The method of dealing with the sewage is, in the main, by means of settling tanks; these are inspected frequently by the sanitary inspector, and are cleaned out monthly or quarterly as required. The gratings and drains are disinfected each week, and where necessary the sewers are flushed. At Clipston two additional ventilating shafts have been fixed to the sewers. At Sibbertoft the old and inadequate sewer tanks have been abolished, and an entirely fresh system of tanks

has been built some distance further from the village. This is working most satisfactorily, the effluent being particularly clear; considerable difficulty had to be overcome in this connexion, as several springs were encountered in laying the pipes, which had to be diverted into the pipes themselves. At Sulby new sewer works have been carried out with improved filter beds.

No complaints of river or stream pollution have arisen during the year. The nuisance complained of at Ashley in my last report has been satisfactorily remedied. A new sewer chamber has been built and the outfall taken to a lower part of the stream where it is no longer a source of nuisance.

The method of disposal of sewage and refuse is on the whole satisfactory. With the drainage improvements that have taken place during the last few years, various causes of previous complaint in this direction have been removed or materially improved.

The Water Supply of the District is good. The well in Clipston, by the Rectory, has been widened and deepened, and the Artesian well at Farndon has been thoroughly cleansed.

The places over which the Council have control, viz.: slaughter-houses, bakehouses, outworkers' premises, dairies and cow-keepers' premises, have been regularly inspected and are in good order. Nuisances have been few in number, and are mentioned in the appended report of the Sanitary Inspector.

The number of cases of infectious diseases occurring this year is 23 as compared with 11 last year. This is mainly due to an epidemic of scarlet fever at Marston Trussell which lasted from the beginning of August to the middle of November. The Council accepted the kind offer by Mr. Ewins of the use of a cottage as an isolation hospital for the time, and since the middle of November no case of scarlet fever has been notified. There has been no other epidemic of notifiable disease, but school closure was found necessary on two occasions, viz., at Wilbarston and Clipston, on account of measles. I should like

to suggest to the Council the advisability of adopting a resolution instructing the schoolmasters and mistresses to inform me, as medical officer of health, of suspected cases of non-notifiable infectious disease, e.g., measles, whooping-cough, mumps, chicken pox, as recommended but not enforced by the Local Government Board. This would enable me to deal with such outbreaks at their outset; at present I am dependent for such information upon heresay or casual information whilst visiting the various villages, official information not reaching me till the school authorities send to enquire if the school ought to be closed.

Perusal of the appended tables of statistics calls attention firstly to the increased number of cases of infectious disease. This is, as I have mentioned, due to the small epidemic of scarlet fever at Marston, but as, of the 15 cases, 7 occurred in one family and 5 in another, the epidemic cannot be considered in any way serious. The total births and deaths for the year both closely approximate the average for the last ten years, the births exceeding the deaths by nearly 30. The infant mortality still remains very low, 5 deaths being registered under one year of age; of these, 3 died of pneumonia, one of gastroenteritis, and one from congenital disease. Of the total deaths for the year, considerably over 50 per cent. were persons over 65 years of age—a large number of these over 80 years.

The number of outworkers from the factories is rather smaller than last year—68 as compared with 77. No matter in connection with them has arisen during the year.

I have great pleasure in acknowledging the valuable and skilful aid of the Sanitary Inspector and beg to thank you, gentlemen, for the kindness and courtesy that you have always shewn to myself.

I have the honour to be,

Yours faithfully,

CHARLES T. SCOTT.

TABLE I.—Vital Statistics of the whole district during 1909 and previous years.

HS	TO CT.	ltate"		16	100	12	00	99	9	1	00	0	6	-	. 1
NETT DEATHS AT ALL AGES	BELONGING TO	-	13	14-91	15.55	14.27	17.13	13.56	18-56	17-61	11.18	16-20	12.09	15:1	13.09
10000	THE DISTRICT.	Number	12	69	72	09	72	57	78	14	47	68	±0	65-1	10
regidents register'd	in Public	tions beyond the	District	00	10	63	9	01	10	9	+	0.4	-	4	-
of Non-residents	register'd in Public in Public Institu-	fustitu- tions in the	District 10	:	:	:	:	:	:	:	:	:	:	1	:
Total	Public	tions in the District	6	:	-		:		:			:	-	1	:
TERED	At all Ages	Rate*	00	14.26	14-69	13.80	15.70	13.08	16.18	16-18	10.23	15-71	12.63	14-25	12.8
S REGIST DISTRICT.	At all	Number	7	99	67	200	99	0.0	89	89	43	99	00.00	19	54
TOTAL DEATHS REGISTERED IN THE DISTRICT.	of Age.	Kate per 1000 Births	register d	101-12	72.91	20.00	9.99	53.3	151-98	127-90	42-25	51.30	21.9	73.75	62.5
TOTA	Under 1 Year of Age,	Number	147	6	1	+	9	+	12	11	60	+	e4	6.2	kO.
THS.		Kate*	+	19-23	- 20 74	19.01	21-41	17.84	18.80	20-16	16-89	18-56	21.88	19-48	19-04
Віктив.		Number	92	68	96	80	90	102	7.9	98	7.1	78	15.	83,5	80
Popu-	bation	to middle of each Year.	20	4627	4627	4202	4202	4202	4202	4202	4202	4202	4202	4287	4202
	YEAR.		1			-			-			1	:	Averages for years 1899. 1908.	
			-	1899	1900	1901	1902	1903	1904	1905	1906	1907	1908	Ave ye 19	1909

^{*} Rates in Columns 4, 8, and 13 culculated per 1000 of estimated population.

Total Population at all ages, 4,202. Number of inhabited houses, 997 } At Census Average number of persons per house, 4.25.

Area of District in acres (exclusive area covered by water), 32,991.

tions within the District receiving Sick and infirm persons from outside the District.	Institutions within the District receiving Sick and infirm persons from sick and infirm persons from sick and infirm persons from outside the District. Union Workhouse	Other Institutions, the dearhs in which have been distributed among the several localities in the District.
Nil.		Nil.
	Northampton General Hospital	
	Leicester Infirmary	
	Berrywood Asylum Northampton	

The Union Workhouse is not within the District.




TABLE II.-Oxendon Rural District.

e	Deaths under I year,	!!!-!-!!		6 2	Oxendon 12	1111111111		1:	1	: :	1:5	1:1	1		
Clipston	Lered. Deaths at all	007-10-08-0	1 00		xen		1.6	60	pro	113 10 10 10 11 11 11 11 11 11 11 11 11 11	13.5	=			
Clip	-sigor sdriit	######################################	1.6	10	at 0	00 1-40 10 01 00 01 +-00	96	04	Welford 18	23 2 2 2 2 2 2 2 2 2 2 2 2 2 2 2 2 2 2	9-91	00			
	Population esti- mated to middle of each year.	546 546 546 546 546 546 546	553	919	Great	220000000000000000000000000000000000000	223.8	5.15		765777777777777777777777777777777777777	182	757	-		
e ·	Deaths under I year.	- - 00	7	1:	russell		7	-	mer	1111111111	:				
rool	Deaths at all ages.	40400-76704	ko .	-	rus	01 (- 01 01 10] 01 01	2.4	0.5	Lubenham 17	1111111111	:				
Braybrooke	Hirths regis-	30 04 + 40 00 + + 64 10 +	- P	19	on T	00 to 10 10 10 10 10 10 10 10 10 10 10 10 10	9.4	00	Lu 17	1111111111	:	T:			
B	opulation esti- mated to middle of each year.	######################################	274	569	Marston	169	1.621	157	Thorpe	6666666666	22.2	2,6			
Ash	Deaths under 1 year.	11111111	-	1:		1 111-1	10			1111104-111	ů,				
	The an editabli	50 50	9.	-	rsh	00 01 - 00 - 100 1+ 1	1 2	25	asse	ot - ot - ot ot	Ξ				
Brampton	Births regis- tered.	00 04 04 04 04 04 04 05 05	64	00	Kelmar	+0:04-00-00	90	4	on B	00 : 10 04 04 04 : : 04	1-9	-			
Bra	Population esti- mated to middle of each year.	222222222	117-6	112	Ж	179 179 106 106 106 106 106 106	120.6	106	Sutton Bassett	8 2 2 2 2 2 2 2 2 2 2 2 2 2 2 2 2 2 2 2	83.4	62			
	Deaths under I year.	-:::::::	é0	1:		-:::::	24	1			64		1	1111111111	1 : 1
ley	Heaths at all ages.	10 m m m m m m m m m m m m m m m m m m m	1 =	60	rpe	- 1- 11- 1111	60	1	A .	60 - ; ; - 60 ; ;	-	-	ell	[-	φ
Ashley	-sigar sdriitl .barat	® 10 10 10 10 10 10 00 ₩	9,6	01	Hothorpe	: : :	1.5		Sulby	-::0:-0:0	Ξ	01	Pipewell 21	1111111111	:
	Population seti- mated to middle of each year.	22 2 2 2 2 2 2 2 2 2 2 2 2 2 2 2 2 2 2	2044	192	H	*******************	7-10	26		3355555555	7.5	15	Pi	11111111111	:
4	Deaths under 1 year.	-::-:::::	0.9	1	-	17 7	64			-: -% -: :-	φ			- m m	90
Wort	Deaths at all ages.	20 20 20 4 4 0 20	5.6	-	Farndon	10 + 01 to 01 to 01	10	03	bany		7	60	ston	10 to	8.9
Arthingworth	Births regis- tered.		60	1+	Far 8	10 + 10 00 m 10 m	2-0	10	Stoke Albany	∞ 1 - 51 - 10 ∞ 1 - 5 + ∞	9.2	9	Wilbarston 20	118196788	9.0
Artl	1 opulation esti- mated to middle of each year.	206 206 1146 1146 1146 1146 1146 1146 1146 11	138	146	East	800000000000000000000000000000000000000	208	204	Stok	20000000000000000000000000000000000000	180-4	279	Wil	44 4 4 4 4 4 4 4 4 4 4 4 4 4 4 4 4 4 4	6 1.111
et	Deaths under I year.	@ P # 5 # 51 = 5 + 51	0.5	10			60	1		1117117111	Ġ,				-
District	lienths at all ages.	53 54 7 8 7 7 8 7 2 6 6 7 8 6 7 8 7 7 8 7 7 8 7 7 8 7 7 8 7 7 8 7 7 8 7 7 8 7 7 8 7 7 8	2.49	24	ey	os + os -	Z	-	toft	m +- m + m ++ ;	és	+0	- pi	00 04 04 + : 00 - 04 04 00	h
le D	Births regise- tered.	2323232388	83.0	08	Dingley	010001++ 1001-+01	3.1	+	Sibbertoft 13	00 KO KO KO 00 KO 00 00 00	10	1-	eston-by. Welland	0000000:00	61
Whole	Population esti- mated to middle of each year.	4627 4202 4202 4202 4202 4202 4202 4202 42	4290	1202	a	21 1 2 2 2 2 2 2 2 2 2 2 2 2 2 2 2 2 2	131-8	185	Sil	26 26 26 26 26 26 26 26 26 26 26 26 26 2	210.4	238	Wes	1777 255 255 255 255 255 255 255 255 255	159-4
IES,			9681		S IKS	1111111111	968 8899	1	TES.	11111111111		1	8	11111111111	
LOCALITIES,	У кан.	1899 1900 1901 1903 1904 1905 1905 1906 1906	Averages of Years 1899 to 1908.	1909	NAMES OF LOCALITIES	1899 1900 1900 1903 1904 1904 1905 1905	Averages of Years 1899 to 1908.	1909	NAMES OF LOCALITIES.	1899 1900 1900 1903 1903 1905 1906	Averages of Years 1899 to 1908.	1909	NAMES OF LOCALITI	1899 1900 1902 1903 1904 1905 1906 1907	Averages of Years 1899 to 1908.



TABLE III .—Cases of Infectious Disease notified during the Year 1909.

			Cases	Notifi	ED IN WI	HOLE DIS	STRICT.		TOTAL 1	CASE 2	s Noti	FIED 1	N EAC	H Loca	TITY.	No. Hospit	OF CASES REMOVED TO FAL FROM EACH LOCALIT
Notifiable Disease.		At all			At Ages	s—Years.			ton	uo.	no	ton	ley	rtoft			Total cases removed
		Ages.	Under 1	1 to 5	5 to 15	15 to 25	25 to 65	65 and upwards	Clipston	Weston	Sutton	Marston	Dingley	Sibbertoft			to Hospital.
Small-pox																	
Cholera			***														
Diphtheria (including Membranous Croup)		3		***		2	1		1	2	***	***					
Erysipelas	***	3	***				2	1	1	1	1				***		
Scarlet Fever		16		4	11	1						15	1				Nil.
Typhus Fever	***																
Enteric Fever		***															
Relapsing Fever		***	***										***				
Continued Fever		***	***														
Puerperal Fever		1				1				*				1			
Plague	***	***	***	•••		***	***	***									
Totals		23		4	11	4	3	1	2	3	1	15	1	1			Nil.

No Isolation Hospital.




TABLE IV.—Causes of, and Ages at, Death during the Year 1909.

	"RE	SIDENT	s" WH	ETHER	OINED	RING I	F N OR			Di	SATH	S AT	ALL							ONGI				TIES,	WHI	ETHE	14		
		BI	EYOND	THE I)ISTRIC	T.		1	2	3	4	5	6	7	8	9	10	11	12	13	14	15	16	17	18	19	20	21	22
Causes of Death.	All Ages	Under 1 year	1 and under 5	5 and nuder 15	15 and under 25	25 and under 65	65 and up- wards	Arthing- worth	Ashley	Brampton	Braybrooke	Clipston	Dingley	E. Farndon	Kelmarsh	Marston	Oxendon	Sibbertoft	Stoke	Sulby	Welford	Weston	Wilbarston						
small-pox				1	1											1 60				44.1					100				
leasles																													
scarlet Fever	1			1			4.4								6.5	1	4.4	**	**	4.4		22		**				2.5	
Whooping-cough										* *								* *											
hiphtheria (including		2.20	7.8.85		20.00			2.0		4.4																			
Membranous Croup)														**						**									
Croup																			4.6			**							
Typhus						***	110	**		22	22			* *	22	**	2.5		2.2	**		2.5		••					
Fever Enteric	4.5													614	**														
Other Continued	22	2.2	15.5		2.2		*:							4.4			1.1	1		**	**								
Spidemic Influenza	1			4.5		**	1		**	2.2		**	**	2.5	**	33	**	1	**	5.0	* *	**	**	**	**	**	**	**	
Cholera					**		**			* *			**	**	**					**		**		**	**	**			
'lague	2.2	2.23	355	2.5	**	22.5	0.00	**		**	**	**		**					**	**					**	**	**		
Diarrhœa			**	9.9		**	**	* *		**	3.5	33		**	**	**	**-	**		**	**	**			**		**	**	
Enteritis	3	1		**	1		1	**		**				1	9					::									
iastritis	3	1		**		**		**	**	**	10		**		-						::		::			**	**	**	***
Puerperal Fever		4.40	4.9	2.9				**	**	**				10				**		**				**	**		**	**	
Crysipelas		••	2.5	11	3.5			**	1																				**
Tuberculosis)	1	***			1		**						••													**	* *		
Other tuberculous diseases	**	***	7.55	***	**	2	4			**		1					i	ï			i		1		**	**	**		
ancer, malignant disease	6	**			**		6									::			i	i	3	::	1		**				
Bronchitis	6	540		**		***	1					i	**		::	i					1		1		::		**		
'neumonia	4	3		**			1	**	**	**	**														**	**	**	**	**
Pleurisy	**	* * /					**		**				::									**	::			**			
ther diseases of respira-		2.00	2.5	**	**	**		::																		**	::	::	
tory organs		**	**	**			**	1000	11											1.									100
\leoholism \						**																						::	
irrhosis of Liver)		**				22.	**																		100				
Venereal Diseases		440		**	1															3.								-	
Premature Birth	100	3.7	17.71	**	19.00		100																						
Diseases and accidents of parturition																			1.1							786			
	12	1			1	2	8		1	1	2	2			1				2		1	1	1						
leart diseases	2			33		2		1	-					1	2.2					***			-	**					
ecidents		**		2	**										6.														
nicides	1		1						100				1	-				-											
feningitis	3					i	2		1			1									1								
Cerebral tumour	1						1								2.5		1												
	1	2			1.		4					1			2.2	5.3	2.2				2		1						
enility	10					1	8				2						1	3			3	1							
ther causes	-	1000	-22	2000			-		-		-	-			-		-	-	-			-		-			-	-	-
All causes	55	5	1	1	3	-9	36	1	3	1	4	6	1	3	3	2	3	5	3	1	12	2	5		**				




TABLE V.—Infantile Mortality during the Year 1909.

	CAUSE OF DEATH			Under 1 week	1-2 Weeks	2-3 Weeks	3-4 Weeks	Total under 1 Month	1-2 Months	2-3 Months	3-4 Months	4-5 Months	5-6 Months	6-7 Months	7-8 Months	8-9 Months	9-10 Months	:0-11 Months	11-12 Months	Total Deaths under One Year
All Causes	Certified			1				1		1		::	1	::		1		1	::	5
	Small-pox						١	1	l											
1	Chicken-pox	- ::									1									
Common	Measles																			
Infectious <	Scarlet Fever		• • •	100	1	1000		1		1000	1	1000	1							
Diseases	Diphtheria (including M	embranous Cr	(ann)		3	**	*	909	10000		15500		19990		1000					
	Whooping Cough		oup)																	10.0
	Diarrhœa, all form		• • •													**	**		**	**
Diarrhoeal	Enteritis, Muco-Enteriti	Cartin Pate								1:					• •					1
Diseases			rius						**	1					**					1
2.1001100	Gastritis, Gastro-intestin	ial Catarrn									**		**		**		**			**
(Premature Birth																			1:
Wasting	Congenital Defects			1				1												1
Diseases	Injury at Birth							2.5			2.50									
Diseases	Want of Breast Milk, st																			
	Atrophy, Debility, Mara	smus																		
	Tuberculous Meningitis																			
Tuberculous	Tuberculous Peritonitis	: Tabes Mesen	terica																	
Diseases	Other Tuberculous Dise																			
	(Ervsipelas																			
	O. Lilia																			
	Distant																			
	Montanitio	.,		300	0.000	2833	33259	1000		1 5000	900					1000				10000
0.1	Commissions											10000	100					100	**	
Other																				
Causes	Bronchitis		• •			**		**							**	**				
	Laryngitis		• •										1			1		1		
	Pneumonia		• •										1			1		1		3
	Suffocation, overlaying				200														**	
	Other Causes																			
				1	-		-	1		1			1			1		1		5

Births in the year—legitimate 79, illegitimate 1. Deaths in the year of legitimate infants 5, illegitimate

Population, estimated to middle of 1909, 4,202. Deaths from all causes at all ages, 54.



Factories, Workshops, Laundries, Workplaces and Homework.

1.-INSPECTION.

Including Inspections made by Sanitary Inspector or Inspectors of Nuisances.

Factories (including Factory Laundries), No. of Inspections NII.
Workshops (including Workshop Laundries), No. of Inspections 6.

Workplaces (other than outworkers' premises included in part 3 of this report) No. of inspections 1.

TOTAL .. 7.

2. DEFECTS FOUND.

Nuisance .. Remedied ..

Nearing Apparel,
making, &c.
Lists. Outworkers.

2 45
23
neils ... 4
68

3.-HOMEWORK.

Outworkers' Lists, Section 107-

Lists received from Employers twice in a year ... Addresses of Outworkers received from other Councils Inspections of Outworkers' Premises

4.-REGISTERED WORKSHOPS

Bakehouses 10, Carpenters 5, Laundry 1, Dressmaker 1.

Total number on Register, 17.



OXENDON RURAL DISTRICT COUNCIL,

SANITARY INSPECTOR'S AND SURVEYOR'S REPORT FOR 1909.

REMARKS.			Ashley.—New sewer chamber and	filter have been built, and the outfall taken to lower part of the brook.	Cipston.—The water supply to	the centre of the village has been in- creased by lowering the well by	Rectory, 10 feet deeper and 2 feet wider. Two additional ventilating	shafts have been fixed to the sewers.	Faradon.—The artesian well has been thoroughly cleaned out.			SibbertoftThe old sewer tanks	taken away from the village to new	sewer chambers and filters,	Sulby.—Further sewer works have been executed, including proper filters.	Stoke AlbanyIt is proposed to	improve the central portion of this sewer in the early spring.			
Houses Built,	:	:		;	:	:	:	:	:	:	:	:	:	-	-	:	:	:	:	-
()ntworkers.	2nd	Half Half year year	:	:	:	:	:	:	:	:	:	:	:	:	:	:	:	:	:	34
Pactory	7	year	:	:	1:		:	:	:	:	0	:	:	:	:	:	:	:	:	34
Dairymen and Cowkeepers.	-	:	:	63	:	:	-	:	-	:	:	:	:	:	:	:	:	-	+	œ
Bakehouses.	:	-	:	-	23	:	-	:	:	:	-	-	:	-	:	:	-	03	00	1
Slanghter Honses,	:	:	:	:	20			:	:	:	:	:	:	-	:	:	:	63	63	00
Ventilation of Drains & Sewers,	:	:	:	:	65	:	:	:	:	:	:	:	:	:	:	:	:	:	-	+
Overcrowding.	0	:	:	:	:	:	:	:	:	:	:	:	:	1	:	:	:	-	:	01
Sewer Outfalls Cleansed.								· £2	Cessa	ou p	nnoj	su į	osur	Cle						
Sewer Tanks Cleansed.	:	monthly	Private	:	quart'ly	Private	quart'ly	Private	monthly	:	quart'ly	monthly	monthly	quartly	quart'ly	:	quart'ly	quartly	monthly	
Sewer Improvements.	:	-	:	:	27	:	:	:	:	:	:	-	:	:	:	:	:		:	+
Accumulation of Manure, etc.	:	:	:	:	:	:	-	:	63	:	:	:	:	:	:	:	:	:	:	6.0
Defective Closets.	0	:	:	:	:	:	:	:	:	:	:	:	:	:	:	:	:	63	64	+
Defective Drains,	:	:	:	01	+	-	03	:	:	:	63	:	1	9	:	:	-	-	0.3	63
Ракізн.	Arthingworth	Ashley	Brampton	Braybrooke	Clipston	Dingley	East Farndon	Kelmarsh	Marston Trussell	Hothorpe	Oxendon	Sibbertoft	Sulby	Stoke Albany	Sutton Bassett	ThorpeLubenham	Weston	Wilbarston	Welford	TOTAL

The whole District has been personally inspected by me during the year. Nuisances found have been remedied. Infectious cases been frequently visited, and properly disinfected. The Council's Disinfector has been used. Drains and sewers are flushed and disinfected as found necessary. Three Cowhouses have had improved drainage carried out, Outworkers' premises and Bakehouses and Slaughterhouses are in good condition.

The Water Supply of Stoke was very low early in the year, but has regained its normal quantity. Public wells have had constant attention, the supply of water being equal to the demand.

W. J. SMITH,

Sanitary Inspector and Surveyor.

January 27th, 1910.

