[Report 1928] / Medical Officer of Health, Huddersfield County Borough.

Contributors

Huddersfield (England). County Borough Council.

Publication/Creation

1928

Persistent URL

https://wellcomecollection.org/works/fc89rpga

License and attribution

You have permission to make copies of this work under a Creative Commons, Attribution license.

This licence permits unrestricted use, distribution, and reproduction in any medium, provided the original author and source are credited. See the Legal Code for further information.

Image source should be attributed as specified in the full catalogue record. If no source is given the image should be attributed to Wellcome Collection.



THE

ANNUAL REPORT

TO THE

URBAN SANITARY AUTHORITY

OF THE

COUNTY BOROUGH OF HUDDERSFIELD

FOR THE YEAR

1928

BY

S. G. H. MOORE, M.D. VICT..
M.R.C.P. LOND.. D.P.H. LOND.

PRINTED BY ORDER OF THE HEALTH COMMITTEE

HUDDERSFIELD:

ALFRED JUBB AND SON, LTD., ALBANY PRINTING WORKS

Digitized by the Internet Archive in 2017 with funding from Wellcome Library

TABLE OF CONTENTS.

									PAGE
Introd	uctory letter					***			4
Abstra	et					***			5
Natura	al and Social Cor	adition of D	istrict						6
Sanita	ry Accommodat	ion							6-7
Remo	val of Nuisances								7-8
Sanita	ry Summary								9
Dairie:	s, Cowsheds and	Milkshops							9
Food 1	Inspection								10-16
Factor	y and Workshop	Act, 1901							17 - 19
Canal	Boats Acts, 187	7, 1884							20 - 21
Housin	ng and Town Pla	anning Acts,	1909,	1919,	1923, 19	24 and	1925		22-25
	Iortality 1899-1								26
Mater	nity and Child V		oitals a	and ot	her Instit	tuttons	in the		
	District								27 - 28
Sanita	ry Administration	on							29 - 30
Nursin	ig Arrangements						***		31 - 32
Legal	Acts in force in	the District			***				33
Sanita	ry Circumstance	s							34
Tuber	culosis					***			35
Table-	-Vital Statistics	for years 19	911-19	28					36
,,	Cases of Infect		s notif	ied at	all ages a	and cas	ses rem	oved	
	to Hospi		• • •						37
**	Mortality at al		variou	s caus	es	***			38
,,	Infant Mortali								39
,,	Return of Birt	hs and Deat	hs reg	istered		uarter	***		40
,,	,,	,,	,,		Second	,,			41
22	**	,,	33		Third	**			42
,,	**	**	,,		Fourth	,,			43
,,	,,	,,	,,		Year 19				44
,	Shewing death						iseases		45
		1880-1928							46
**	Mortality at a Cases of Infect			Cod w	ulon tho	GAth ol	in lanca o	f the	40
**		field Improv							
	official er								47
,,	Birth-rate, dea					of Er	gland	and	2.0
		nd the 107 G				 m. r.o.		***	48
22	Tuberculosis S	chemeMin	ustry o	of Hea	ith Forn		***		49
**	**	,,	,, ,	, ,	, ,,	T.54			50
"	**	,,	,, ,	,	, ,,	T.55			51
,,	,,	"	,, ,	, ,	, ,,	T.56			52
						T.57			53

Public Health Department, Huddersfield, 2nd August, 1929.

TO THE CHAIRMAN AND MEMBERS OF THE HEALTH COMMITTEE.

GENTLEMEN,

The residential provision for motherhood was transferred from the old pavilion at Mill Hill to the new Maternity Home in July.

The Home was opened by the Chairman of the Maternity and Child Welfare Committee—Alderman Law Taylor, J.P.—on the 2nd of that month, and the first patient was admitted on the same night, her baby being born on the following day.

From that period until the end of the year, 125 confinements took place without a maternal death or serious complication. There were three cases of twins.

There were four still-births; and six babies born alive died.

This was at the rate of 48 per thousand.

The average duration of treatment was 15 days.

It will be re-called that the Ministry of Health objected to the provision of more than 15 beds. During eleven days in the six months under review, more than 15 patients were actually under treatment in the Home. The maximum number under treatment on any one day was 18.

During the year 1,341 tub closets were converted to the water carriage system.

I am,

Mr. Chairman and Gentlemen, Faithfully yours,

M.D.,

Medical Officer of Health.

ABSTRACT.

1.	Situation of the Borough.—Latitude 53° 39′ 7″ N.; Longitude $1^\circ~47'~30''~W.$								
2.	Elevation.—Varies from 150 feet to 1200 feet above Sea Level.								
3.	Area of the Borough11,875 acres.								
4.	Population.—1921 Census, 110,102; estimated by the Registrar General at middle of 1928, 113,000, for calculating death, mortality, and birth rates.								
5.	Density of Population.—For the Borough 9.5 persons per acre.								
6.	Number of Inhabited Houses.— (1921) $28,179$								
	,, ,, ,, (1928) 30,959								
7.	Number of Families or Separate Occupiers.—(1921) 27,846								
8.	Rateable Value.—£894,226 15s. 0d.								
9.	Sum represented by 1d. Rate.—£3,380								
10.	Marriages.—Number during the year, 717; rate per 1,000 of the population, 6.3.								
11.	$ \begin{array}{c ccccccccccccccccccccccccccccccccccc$								
12.									
	Annual rate of mortality, 13.27. Mean rate during years 1919-1928, 13.60. Total deaths from zymotic diseases, 24. Annual rate of mortality do. 0.21. Mean rate of mortality do. years 1919-1928, 0.28.								
13.–	-Number of women dying in, or in consequence of, childbirth— from sepsis — from other causes 12								
14.—	-Deaths of Infants under one year of age per 1,000 live births— Legitimate 65 Illegitimate 94 Total 66								
15	-Deaths from Measles (all ages) 5 Rate 0.04								
	-Deaths from Whooping Cough (all ages) 4 Rate 0.03								
	-Deaths from Diarrhœa (under two years of age) 2 Rate 0.02								
N	OTE.—" Rate" = per 1,000 per annum. All rates are calculated on the Registrar General's figure.								

NATURAL AND SOCIAL CONDITION OF THE DISTRICT.

Population Census, 1921 110,102

Estimated 1928 Registrar General's figure 113,000

Physical Features and General Character of the District, see Annual Report, 1914.

Chief Occupation of Inhabitants—Woollen Manufacturing, and Synthetic Dyes and Engineering.

Poor Law Relief-Conducted by the Guardians of the Poor.

SANITARY ACCOMMODATION IN HUDDERSFIELD.

	1924	1925	1926	1927	1928
Number of clean water closets, including trough closets Number of waste water (slop)	. 14,859*	16,551*	19,128*	21,559*	23,444*
closets	106	191	179	177	171
Number of tub closets	. 12,762†	10,904†	8,418†	6,904†	5,596†
Number of tubs in use	. 13,193†	11,149†	8,666†	7,064†	5,632
Number of ashpits in use	004	28†	74†	70†	41†
Number of ashbins in use	99 7964	23,940†	25,449†	26,463†	29,972
Number of existing privy middens	. 195†	184†	191‡	186†	173†

^{*} These figures are supplied by the Waterworks Manager.

Closet conversions during the period 1915-1928 carried out under Sanitary Notices.

Privies with fixed receptacles converted to clean water closets

Privies with movable receptacles converted to clean water closets

Slop water closets converted to clean water closets

152

During the year the Corporation have proceeded with the scheme for converting Tub Closets to the Water Carriage System, viz:—

Where the conversion is done voluntarily by the owner a grant of £10 is made.

When advantage is not taken of the above system, conversions are being carried out by the Corporation, the owners bearing the cost of structural alterations and re-laying of defective drains.

[†] This information was supplied by the Cleansing Superintendent.

[‡] Increase due to Census of privies being taken, and a number found to be emptied by farmers, and not previously emptied by Corporation.

The number of conversions carried out during the year, under the Scheme, are as follows:—

Privies with movable receptacles converted under Corporation Scheme:

By Owners, under £10 scheme	 		 383*
" Conversions Officer …	 		 958†
Slop water closets converted:			
By Owners under £10 scheme		3000	6*

^{*} These figures are supplied by the Cleansing Superintendent.

Note. In every case where a sufficient sewer and water supply is available, all new closets erected must be on the water carriage system, and be flushed with clean water.

REMOVAL OF NUISANCES.

Drains re	quiring Re-co	onstru	ction			 	99
,,	" conne	ecting	with ma	in se	wer	 ***	21
,, no	t efficiently t	rappe	d			 	1
,, re	quiring Vent	ilation	Shafts			 	17
Defective	Sink Pipes	and Di	rains			 	215
**	Yard Drains	s				 ***	116
,,	Cellar Drain	LS .				 	21
,,	Eave and F	all Pip	es			 	47
,,	Roofing					 	71
,,,	Walls					 	1
,,	Water Close	ets				 	74
	Woodwork	or Plas	ster rour	nd Sin	k	 	12
**	Plaster					 	74
**	Floors					 	38
,,	Stairs					 	1
Waste P	ipes requiring	Disco	nnectin	g		 	2
Fall Pipe	s requiring I	Discom	necting		***	 	15
To provi	de Eave and	Fall I	Pipes			 	1
,,	Sinkstones	in Ho	uses			 	20
Nuisane	s from want	of dr	ains			 	2
"	" Wate	r in Ce	ellar			 	6
,,	Cesspools					 • • • •	6

[†] These figures are supplied by the Conversions Officer.

Nuisano	es from Street	Gullies				 	5
,,	Stagnant v					 	2
,,	Defective 8					 	8
,,	0 1					 	11
,,	Poultry, P						14
	ve Accumulation					 	14
	Ashpits and						1
Urine (Guards require						1
	-				***	 	
	requiring Lim					 • • • •	1
Ashpits	requiring Re	-constru	etion			 	1
,,	requiring pro	per door	rs and	coverin	g	 	1
Closets	,,	,,	,,	,,		 	1
Old Pri	vies requiring	alteration	on to w	.c. syst	em	 	7
Tub Clo	sets requiring	convers	sion to	w.c. sy	stem	 	400
Tippler	Closets ",	,,	,,	,,		 	6
Insuffic	ient Closet Acc	commod	ation			 	46
Houses	Overcrowded					 	3
,,	Unfit for Hab	itation				 	6
,,	Requiring Cle	ansing				 	17
,,	Requiring Ver	ntilation	į.			 	93
,,	Damp					 	55
,,	Requiring Wa	ter Sup	ply			 	3
	ops requiring					 	3
,,	,,	Lime w				 	6
,,	-	Cleansir				 	1
	uses requiring		-			 	3
	es and Worksh					 	6
							1555
		Te	otal			 	1575

SUMMARY.

						lst Quarter.	2nd Quarter.	3rd Quarter.	4th Quarter.	TOTAL
No. of P	remises where N	otifiable	e disc	eases	have					
	occurred					356	253	231	455	1295
Do. ir	spected	do.		do.		303	216	207	423	1149
Do. d	isinfected	do.		do.		206	138	138	319	801
	ushed	do.		do.		241	221	158	348	968
	isited searching for					4602	29214	5650	906	40372
Number	of re-visits where ca	ases are	isolat	ed at l	nome	3	21	8	4	36
Do. ho	uses visited for Zyr	motic or	rother	r partie	culars	82	60	135	114	391
Total nur	nber of visits to in	feeted l	nouses				29433	5931	1343	41600
	loved to Hospital,		***				167	159	363	934
	of Articles disinfect				fector		6918	2062	4937	21759
Number of	of visits in deaths					21	20	21	8	70
		Under o				26	22	22	15	85
	of premises flushed				ners					
	d for)				***	177	206	190	152	725
	mises, yards or co			***		320	294	199	466	1279
	and choked by Flu				0.00	196	233	207	230	866
Drains ma						172	219	195	212	798
Number o	of applications reco						100			
The						7	7	6	3	23
Do.	do.	do	. Re	ceptac	eles	2	2	- 6	B000 0	10
	reported to Publi					161	182	194	163	700
Do.						161	182	194	163	700
	of premises wher					205	243	343	290	1081
Do.	premises where r					420	223	480	583	1706
Do.	premises where		ive t	rades	are					
	conducte					4.4	58	98	104	304
Do.	Cellar Dwellings					1	5	3	7	16
Do.	Houses let in lod					12	6	20	11	49
Do.	Common Lodgir	ig Hous	ses	***		118	57	110	163	448
Do.	Workshops					27	35	19	99	180
Do.	Factories	***				11	14	29	82	136
Do.	Schools					71	22		29	122
Do.	Slaughter House	S				128	106	162	193	589
Do.		444		4.4.4	***	1	3	11	16	31
Do.	Dairies and Milk	shops				13	9	9	8	39
Do.	Cowsheds					315	265	201	253	1034
Do.	Bakehouses	***				2	137	16	133	288
Do.	Markets and Sho	ps				486	468	471	585	2010
Do.	Van Dwellings					5	206	122	14	347
Re-visits	to work in progress	8				362	397	547	855	2161
Visits to p	property under not	ice	***	6.60	***	946	758	1250	934	3888
Total nun	ber of Inspections	of Prei	mises			3167	3012	3891	4359	14429
	tries in Report Bo					150	188	225	179	742
	ry Notices to Own					63	64	108	70	305
	f Legal Notices is		r aba	temen	t or					
	ition of nuisances			***		36	44	37	115	232
	en personally					255	240	360	325	1180
						7			2	9
	f New Drains teste					24	30	32	41	127
Do.	and satisfactory	at first	test			24	30	32	40	126
Old Drain						50	34	33	43	160
Do.	and found					31	16	11	29	87
Do.	and found	defecti	ve			19	18	2.2	14	73
						1	3	1	2	7
Number of	visits under Foce	t and D	rugs /	lets		39	20	90	141	230
	Drugs—samples p					37	22	108	175	342
Do.		dulterat				2			5	7
	nples taken for An	alysis	***						2	2
Do.		***							1	1
	s under Fertilizers			Stuffs.	Acts				4.1	41
No. of visi	ts under Rag Floc	k Act	***						-1	4
	mals inspected by	Vet. In	spect	or		2217	1733	1308	1779	7037
No. of An										
Do.	certified by Vet r Bacteriological I	. Insp. t	to be t	tubere	ular	3		4		7

DAIRIES, COWSHEDS AND MILKSHOPS.

See Prefatory Letter, 1923 Annual Report.

FOOD INSPECTION.

FOOD AND DRUGS ACTS, 1875 TO 1927.

Report of Action taken under the above-named Acts in the County Borough of Huddersfield during the year 1928.

1.—ARTICLES ANALYSED.

New Milk		 	110 Of this number 5 were certified as adulterated
Butter		 	25
Margarine		 	5
Cream		 	16
Borax		 	16 Of this number 4 were certified as adulterated
Lard		 	6
Coffee		 	25
Baking Pe	owder	 	20
Arrowroot		 	10
Pepper		 	II
and the second		 	16
Condensed			21 Of this number I was certified as adulterated
Dried Mill		 	1 This was certified as adulterated
Miscellane		 	72

2.—DETAILS OF SAMPLES REPORTED BY THE PUBLIC ANALYST TO BE ADULTERATED.

Total ... 354 Of this number 11 were certified as adulterated

No.	Article.	Result of Analysis.	Proceedings.
1	New Milk (Formal)	Not genuine by reason of the addition thereto of at least 11.65% of water	Case heard Feb. 3rd, 1928. Defendant fined £2 10s. 0d.
2	New Milk (Formal)	Not genuine by reason of the addition thereto of at least 15.88% of water	Case heard Feb. 3rd, 1928. Defendant fined £2 10s. 0d.
48	New Milk (Formal)	Not genuine by reason of the abstraction of at least 1.6% Solids, not fat, or by the addition thereto of water.	Further sample taken (See No. 57).
57	New Milk (Formal)	Not genuine by reason of the addition thereto of at least 1.18% of water	Further sample taken which proved genuine.
72	Powdered Borax (Formal)	Contains not less than 70 parts Arsenious Oxide per million	Case heard Nov. 28th, 1928. Vendor fined £5 0s. 0d.

No.	Article.	Result of Analysis.	Proceedings.
150	Refined Borax (Informal)	Contains 70 parts Arsenious Oxide per million	Formal sample taken (See Nos. 96 & 97).
96	Refined Borax (Formal)	Contains 70 parts Arsenious Oxide per million	Further sample taken (See No. 97)
97	Purified Borax (Formal)	Contains not less 70 parts per million, Arsenious Oxide	Case heard Jan. 25th 1929. Vendor fined £2 0s. 0d and costs.
103	New Milk (Formal)	Not genuine by reason of the abstraction of at least 3.38% of its butter fat by the addition there- to of water	Further sample taken which proved genuine.
109	Dried Milk (Informal)	Not genuine by reason of the abstraction of at least 0.6% of its butter fat	Vendors written by Medical Officer of Health.
168	Condensed Full Cream Milk (un- sweetened) Informal	The total milk solids are 0.5% lower than standard required by the Public Health (Condensed Milk) Regulations 1923	Formal sample taken which proved genuine.

3.—OFFENCES OTHER THAN ADULTERATION.—None,

4.—LEGAL PROCEEDINGS.

Date.	No of Sample.	Offence charged.	Name of Defendant.	Result.
Feb. 3 1928	1	Selling new milk to which had been added at least 11.65% of water.	W. D.	Fined £2 10 0
Feb. 3 1928	2	Selling new milk to which had been added at least 15.88% of water.	W. D.	Fined £2 10 0
Nov. 28 1928	72	Selling powdered borax which contained not less than 70 parts arsenious oxide per million.	for	
Jan. 25 1929	97	Selling purified borax which contained not less than 70 parts per million arsenious oxide.	N. L.	Fined £2 0 0 and costs

INFORMAL PROCEEDINGS.

During the year 238 samples were obtained informally, and submitted to Public Analyst for analysis. These are included in the foregoing statements.

The nature and number of such samples were as follows:

Butter				 		25
Coffee				 		25
Dried Milk				 		1
Margarine				 		5
Pepper			***	 		11
Baking Powde			***	 		20
Arrowroot				 		10
Pure Cream						16
Lard				 		6
Condensed Ful			lz ···	 		21
Condensed Ma		Skimn	ied Mill	 		8
Ground Ginge	r			 		9
Cocoa				 		16
Pure Borax				 		10
Tea				 		6
Miscellaneous				 		49
	T.	ot al			_	990
	1.0	otal		 • • • •		238

INVESTIGATION OF THE BACTERIOLOGICAL CONTENT OF THE MILK SUPPLY.

During the year 1928, 31 samples of raw milk, 2 samples of sterilised milk, and 6 samples of pasteurised milk were submitted for bacteriological examination, with the following results:—

RAW MILK.

In 31 samples the average non-					4,173 096
Maximum number of organism room temperature					95,672,000
Minimum ditto					10,000
In 31 samples the average n c.c. on agar at 37° C					671,420
Maximum number of organism	is per	e.c. on a	garat	37° C	4,736,000
Minimum ditto					1,040

Twenty-two contained micro-organisms in 1/100 c.c. of milk indicating fæcal contamination.

Two guinea pigs were ineculated from each sample. Evidence of tuberculosis was reported in two cases.

STERILISED MILK.

1 sample—Bacteria per c.c.—Nil. B. Coli absent.

1 sample—Bacteria per c.c. 1,344,000 B. Coli present in 0.01 per c.c.

PASTEURISED MILK.

l sample—Bacteria per c.c. 2,400,000. B. Coli present in 0.01 per c.c.

1 sample—Bacteria per c.c. 4,632,000. B. Coli present in 0.01 per c.c.

1 sample—Bacteria per c.c. 420,000. B. Coli absent.

1 sample—Bacteria per c.c. 100,000. B. Coli absent.

1 sample—Bacteria per c.c. 4,000. B. Coli present in 0.1 per c.c.

1 sample—Bacteria per c.c. 115,000. B. Coli present in 0.1 per c.c.

The earlier unsatisfactory samples were taken shortly after the installation of the pasteurising plant in a neighbouring locality.

Application for a licence to sell pasteurised milk under the Special Designations Regulations was not granted. It will probably be renewed.

MILK (SPECIAL DESIGNATIONS) ORDERS, 1922 AND 1923.

One Licence to sell milk as "Certified" has been granted.

MEAT INSPECTION.

There are nine Private Slaughter Houses still in the Borough, and one Knacker's Yard. The whole of the nine Slaughter Houses are licensed, as is also the Knacker's Yard.

		In 1914.	In Ja	muary, 1927.	In	January, 1928
Registered						_
Licensed	•••	13		10		9
Total		13		10		9

There is also a Public Abattoir. Constant supervision is kept at the Abbatoir during killing hours, and the Private Slaughter Houses are visited by the District Inspectors when killing is likely to be taking place.

The number of carcases condemned wholly or partly was 131 and 163 respectively. These were as follows:—

Carcases Wholly or Partly Condemned and Destroyed.

Table A.

Anima	ls.		Wholly.	Partly,	Totals
Cows		 	8	11	19
Heifers		 	3	5	8
Bullocks		 	2	6	8
Calves		 	32	_	32
Sheep		 	39	10	49
Pigs		 	47	131	178
			131	163	294

The diseases found in the carcases in the Public Abattoir and throughout the Borough are enumerated in Table B.

Table B.

Disease.		Cows.	Bullocks.	Heifers	Calves.	Pigs.	Sheep.	Totals
- Discuse.		cons.	Dunocks	Heners.	Carres	1 180.	oneep.	Louis
Tuberculosis		18	4	5	1	156	_	184
Jaundice		_		_	3	11	-	14
Peritonitis		1		_		3	2	6
Pyæmia		_	1000	_	3	1	2	6
Moribund (Accide	ents)	_	4	3	25	3	39	74
Emaciation		_	_	_	_	_	_	_
Swine Erysipelas			_			4	_	4
Strongylus Rufes		-	_	-	-	-	6	6
		19	8	8	32	178	49	294

Table C.

The total weight of meat, unwholesome, or unsound, and destroyed was as follows:—

Beef				12,117 lbs.
Mutton	 			3,107 lbs.
Pork		124		8,450 lbs.
Veal	 4 + +	146		1,867 lbs.
Offals	 	***		$12,612\frac{1}{2}$ lbs.
		Tot	al	38,153½ lbs.

Other Articles of Food.

Fish		 	 213 lbs.
Fruit		 	 5 boxes.
Preserved	Eggs		 50 lbs.
Bacon		 	 409 lbs.
Rabbits		 	 27 lbs.
Mussels		 	 33 bags.
Cheese		 	 2 lbs.
Tinned Fo	odstuffs	 	 910 tins.

TABLE D.

Shewing the Number of Animals Slaughtered, also Carcases Condemned in the Public Abattoir (1), and Private Slaughter Houses (2).

					-	PC	1-PUBLIC	AB	ATT	0 1 1						S	AUGH	SLAUGHTER HOUSES	HOUSE	ú
	A	ANIMALS		SLAUGHTERED	.D.	0	CARCASES	2007	CONDEMNED.		WEIGH	WEIGHT OF CONDEMNED CARCASES	NDEMN	ED CAR	CASES	A2	ANIMALS		SLAUGHTERED	D.
MONTHS.	Cattle.	Cattle. Calves.	Sheep.	Pigs.	Totals.	Cattie.	Cattie. Calves.	Sheep.	Pigs.	Totals.	Cattle.	Calves.	Sheep.	P. 99	Totals.	Cattle.	Calves.	Sheep.	Pigs.	Totals.
1928 January	571	79	1913	555	3085	1	61	-	65	9	Lbs.	Lbs. 120	Libs.	Lbs. 418	Lbs. 618	4.5	4	66	390	538
February	756	159	2549	727	4191	21	1	9	00	27	1240	20	492	355	2137	12	œ	85	224	365
March	586	133	1992	588	3299	¢1	65	9	00	14	1189	170	434	336	2129	43	7	86	181	329
April	589	131	1915	453	3088	21	9	9	5	19	1070	345	525	510	2447	53	01	83	238	352
Мау	732	135	2500	494	3861	-	10	1	4	Ξ	260	240	80	299	1547	54	10	117	193	374
June	522	69	2204	335	3130	-	1	1	[-	6	546	1	7.0	910	1526	8	17	113	153	321
July	493	81	2295	343	3212	-	1-	7	-	13	575	462	290	101	1428					
August	1000			200	7967		-	-	-	8	1	26	7.0	104	230	83	œ	588	276	655
September	1089	200	0520	067	0001	-	1	¢1	5 .	1-	1		136	561	697					
October	010				0101	-	¢1	1	2	90	260	112	I	612	1284	105	ľ	0.11	410	200
November	12/3	210	4100	1101	0171	П	+	4	4	13	520	216	288	730	1754	001			410	001
December	580	133	1725	1231	3669	61	-	1	9	16	1242	09	546	837	2685	38	61	92	310	445
	7191	1435	26544	7000	7000 42170	13	32	39	47	131	7502	1828	3011	6141	18482	496	55	1252	2375	4178

PRIVATE SLAUGHTER HOUSES.-No. of Carcases Condemned, 6; Weight of Condemned Carcases, 1351 Lbs.

FACTORIES, WORKSHOPS, WORKPLACES, AND HOMEWORK.

1. INSPECTION.

Including Inspections made by Sanitary Inspectors or Inspectors of Nuisances.

		Number of	
Premises.	Inspections.	Written Notices.	Prosecution
Factories (Including Factory Laundries)	 136	25	_
Workshops (Including Workshop Laundries)	 488	17	_
Workplaces	 -	_	-
Total	 624	42	

2. DEFECTS FOUND.

			Num	ber of De	fects.	Number
Partic	eulars		Found.	Reme- died.	Referred to H.M. Inspector	of Prosecutions
Nuisances under the Public						
Want of cleanline			16	16	-	
Want of ventilat	ion		2	2	_	_
Overcrowding			_	_	_	
Want of drainage	e of floors			_	_	
Other nuisances,	including er	nission				
of black smoke			45	44		
	insufficient		7	4		
Sanitary	unsuitable of					
accommodation			55	49	_	
	not separate					
	sexes		6	3	_	
Offences under the Factory	and Workshop Act	:				
Illegal occupation	on of underg	round				
bakehouses (S.	101)				_	
Breach of specia	l sanitary re	quire-				
ments for ba	akehouses (S	S. 97				
to 100)				_	_	
Other offences, i	ncluding esca	ape in				
case of fire-			6	4	_	
(Excluding offen	ces relating t	o out-				
work which as						
3 of this Repo				-		-
	,					
Total			137	122		

[•] Including those specified in sections 2, 3, 7, and 8 of the Factory and Workshop Act, 1901 as remediable under the Public Health Acts.

3.-HOME WORK.

	Class.				Number o	of
					Out-wo	rkers
List of Outv	vorkers (S. 107) :—			Lists.	. 2	nen
				Ë	Con-	2 Workmen
					tra	N _o
List received	d from Employers twice		r	. 2	-	2
"	,, ,, once	,,,		. —	-	_
Prosecutions					_	
Outwork in	unwholosomo promisos	(9 109)		Appa		ther.
	unwholesome premises nfectious diseases not					
	oremises					
Orders proh	ibiting homework in in	fected pr	emises		Nil.	
(S.110)						
(0.2.0)	200 200			1		
	4.—REGISTERED	WORKS	HOPS.			
W 1 1	(I D 1 (C 101)		6.11			
	the Register (S. 131) at		of the y	ear.		
of n as ke- be be	Clothing and similar	trades				19:
ses nch ba ba	Leather	**				110
las , st nay d }	Iron and Tin	"				99
43 46 (43	Wood	,,				69
o b b b b b b b b b b b b b b b b b b b						66
ant c shope shop ss, r	Lead and Paint	"				
ortant c rkshope rkshop uses, r	Jewellery	,,				28
nportant classes of workshop, such as workshop bake- houses, may be enumerated here.	Jewellery Bakehouses	,,				$\frac{28}{128}$
Important classes of workshop, such as workshop, bake- houses, may be enumerated here.	Jewellery	,,				$\frac{28}{128}$
Important c workshop workshop houses, r	Jewellery Bakehouses	s and Ma	 inufact	 ures		128 149
Important c workshop workshop houses, r	Jewellery Bakehouses Miscellaneous Trade	s and Ma	 inufact	 ures		128 149
Important c workshops workshop houses, r enumerate	Jewellery Bakehouses Miscellaneous Trade Total number of Wo	,, s and Ma orkshops	 inufact on Reg	 ures		128 149
Important c workshop workshop houses, r enumerate	Jewellery Bakehouses Miscellaneous Trade	,, s and Ma orkshops	 inufact on Reg	 ures		128 149
- I	Jewellery Bakehouses Miscellaneous Trade Total number of Wo	s and Ma orkshops	 nufact on Reg	 ures		128 149
ع Matters notifie	Jewellery Bakehouses Miscellaneous Trade Total number of We 5.—OTHER d to H.M. Inspector of	s and Ma orkshops MATTER	unufact on Reg s.	 ures gister		128 149
Matters notifie	Jewellery Bakehouses Miscellaneous Trade Total number of Wo 5.—OTHER d to H.M. Inspector of ffix Abstract of the Fa	s and Ma orkshops MATTER Factoric	anufact on Reg S. es:— d Wor	 ures gister	Acts	128 149
Matters notifie Failure to a (S. 133, 1	Jewellery Bakehouses Miscellaneous Trade Total number of Wo 5.—OTHER d to H.M. Inspector of ffix Abstract of the Fa 901)	s and Ma orkshops MATTER Factories ctory an	on Reg s. es:— d Wor	 ures gister kshop	Acts	128 149
Matters notifie Failure to a (S. 133, 1 Action taker	Jewellery Bakehouses Miscellaneous Trade Total number of Wo 5.—OTHER ed to H.M. Inspector of ffix Abstract of the Fa 901) in in matters referred by	s and Matrices and	on Reg S. es:— d Wor ed by I	ures gister kshop 	Acts	128 149
Matters notifie Failure to a (S. 133, 1 Action taken H.M. Insp	Jewellery Bakehouses Miscellaneous Trade Total number of Wo 5.—OTHER d to H.M. Inspector of ffix Abstract of the Fa 901) n in matters referred by sector as remediable	s and Matter Factoric etory an Notific spec	on Reg s. es:— d Work ed by I	ures gister kshop 	Acts In-	28 128 149 848
Matters notifie Failure to a (S. 133, 1 Action taker H.M. Insp	Jewellery Bakehouses Miscellaneous Trade Total number of Wo 5.—OTHER d to H.M. Inspector of ffix Abstract of the Fa 901) in matters referred by bector as remediable Public Health Acts,	s and Matter Factories Correctory an Notific spectrum of Report	s. es:— d Work ed by I	ures gister	Acts In taken)	28 128 149 848
Matters notified Failure to a (S. 133, 1) Action taken H.M. Inspunder the but not un	Jewellery Bakehouses Miscellaneous Trade Total number of Wo 5.—OTHER d to H.M. Inspector of ffix Abstract of the Fa 901) in matters referred by bector as remediable Public Health Acts, inder the Factory and	s and Matter Factories Control Notification Report Sent	s. es:— d Wor ed by I etor ts (of a	kshop H.M.	Acts In taken)	28 128 149 848
Matters notified Failure to a (S. 133, 1) Action taken H.M. Inspunder the but not un Workshop	Jewellery Bakehouses Miscellaneous Trade Total number of Wo 5.—OTHER ed to H.M. Inspector of ffix Abstract of the Fa 901) n in matters referred by bector as remediable Public Health Acts, nder the Factory and o Acts (S. 5, 1901)	s and Matorkshops MATTER Factories ctory an Notification specific spe	s. es:— d Wor. ed by I etor ts (of a	kshop H.M. ction	Acts In taken)	28 128 149 848
Matters notified Failure to a (S. 133, 1) Action taken H.M. Inspunder the but not un	Jewellery Bakehouses Miscellaneous Trade Total number of Wo 5.—OTHER d to H.M. Inspector of ffix Abstract of the Fa 901) n in matters referred by bector as remediable Public Health Acts, nder the Factory and Acts (S. 5, 1901)	s and Matorkshops MATTER Factories ctory an Notification specific spe	s. es:— d Wor. ed by I etor ts (of a	kshop H.M. ction	Acts In taken)	28 128 149 848
Matters notified Failure to a (S. 133, 1) Action taken H.M. Inspunder the but not un Workshop Other	Jewellery Bakehouses Miscellaneous Trade Total number of Wo 5.—OTHER ed to H.M. Inspector of ffix Abstract of the Fa 901) n in matters referred by bector as remediable Public Health Acts, nder the Factory and o Acts (S. 5, 1901)	s and Materials	s. es:— d Wor. ed by I etor ts (of a	kshop H.M. ction	Acts In taken)	28 128 149 848
Matters notified Failure to a (S. 133, 1) Action taken H.M. Inspunder the but not un Workshop Other	Jewellery Bakehouses Miscellaneous Trade Total number of Wo 5.—OTHER d to H.M. Inspector of ffix Abstract of the Fa 901) n in matters referred by bector as remediable Public Health Acts, nder the Factory and o Acts (S. 5, 1901)	s and Matorkshops MATTER Factories Control of the sectory and sectory are sectorial sectory and sectory and sectory and sectory and sect	s. es:— d Wor. ed by I etor ts (of a	kshop H.M. ction	Acts In taken)	29 129 149 849

CLASSIFIED LIST OF WORKSHOPS.

ining rt 1928.	Outer Districts.	28	7.5	45	53	27	Ŧ	- 1	+	10	+	1	- 00	680	23	374	0
Bernaining Dec. 31st, 1928	Central District	126	44	54	28	39 6	16	00	56	4	I	9	9 9	33	49	474	818
1928.	Outer Districts.		1	1	-	11	-	-	_			I		:1	1	×	1
Removed during 1928	Central District.	∞	00	¢1	n	00		-	ାତୀ			1	-		I	24	35
ed 1928.	Outer Districts.	_		-	1	-	1		I		I		0	7		1~	
Added during 1928	Central District		1	Т	61	П	1		1	1	ĺ		-	-	61	1-	1
gister t, 1927	Outer Districts.	57	73	4+	30	96	ĬĢ.	x	2	ũ	4	-	100	00	55	375	9
On Register Dec. 31st, 1927	Central	134	46	55	53	6 45	5.7	89	28	7	0	9 :3	50	66	8.8	161	898
		Waterproof Manufacturers, &c Boot and Shoe Makers, Cloggers, Saddlers and	Black, Shoeing, Tin, and White Smiths; Cycle	Joiners, Cabinet Makers, Wood Carvers, Picture	Framers and Gilders	Coopers, Carriage Builders, and Wheelwrights Watchmakers Jewellers Francisco		Kug Makers and Kag and Wool Sorters		Honumental Soulptons	Organ Builders, Piano Renairers &c	Tripe Dressers	:	tts; Mattress, Corset, Blind Makers; Wire Workers, Te mmers, Rope Makers, Tallow	Chandlers, &c., &c		

CANAL BOATS ACTS, 1877 and 1884.

Huddersfield Registration District.

(1). Arrangements made for the inspection of boats, the name,

address, and remuneration of the Inspector.

Ernest Richardson, Public Health Department, Huddersfield, was appointed Inspector of Canal Boats on the 10th day of October, 1917, and the remuneration for the work is included in his salary as Sanitary Inspector.

(2). The number of boats inspected during 1928, was 19, and of

inspections 27.

The 19 boats were made up of 6 broad boats and 13 fly boats,

the last being all broad boats.

The places of registry were: Goole, 17; Mirfield, 1; Hull, 1. With two exceptions the boats inspected were found in good condition and conforming to the Acts and Regulations and the occupants of all the boats in good health.

The infringements discovered on the two boats were remedied

after warning notice.

(3). Infringements of the Acts and Regulations with respect to the following matters:-

(a) Registration.—None.

(b) Notification of change of master.—None.

(c) Masters without certificate.—One.

(d) Marking.—One.

(e) Overcrowding.—One.

(f) Separation of sexes.—None required.

(q) Cleanliness.—None.

(h) Ventilation.—Nothing to complain about.

(i) Painting.—None.

(1) Provision of water casks.—All boats provided.

(k) Removal of bilge water. This work received regular attention.

(l) Notification of infectious disease.—None.

(m) Admittance of Inspector. No difficulty experienced.

Legal proceedings taken.—None.

(5). Any other steps taken to secure compliance with the Acts and regulations.—Two notices served.

Matters of cleanliness of minor moment have received prompt attention at the instigation of the Inspector.

Infectious diseases.—None.

(7). Detention of boats.—None.

(a) Number of boats on the register.—Ten. Number of boats in use or available.—Ten. Propelled by motor.—None.

(b) Number of boats that cannot be traced.—None.

Number registered during 1928.—None.

E. RICHARDSON,

Inspector under the Canal Boats Acts.

Public Health Department, Huddersfield,

January 22nd, 1929.

CANAL BOATS ACTS, 1877 AND 1884.

Summary Appendix to the Annual Report of the Canal Boats Inspector for the year 1928.

	1928	1927	1926
Number of boats inspected	19	11	28
Made up of Broad Boats	6	2	3
Broad Fly Boats	13	9	15
Narrow Boats	_		10
Narrow Fly Boats		_	_
Registered Accommoda- tion—Aft Cabin	90)	581	1231)
Centre Cabin	- 161	- 1001	
Fore Cabin	$\frac{-}{71}$ \right	$\frac{58\frac{1}{2}}{42}$ $100\frac{1}{2}$	86 209
Population found on board	0.7	0.7	70
Adults Children	$\begin{vmatrix} 65 \\ 5 \end{vmatrix} 70$	35) 35	79 79
Children under school age	4	None	None
Number of children of	1	None	None
school age	1	None	None
Number of days on which			
inspections have been	10		1.4
made	13	6	14
Number of inspections			
made	27	16	48
Number of boats conform-			
ing to Acts and Regula-	1.5		00
tions	17	11	28
Number of boats with			
one or more infringe- ments	2	None	None
ments	2	None	None
Number of infringements	9	None	None
met with	3		
Number remedied	3	None	None
Number dealt with by			2.2
magistrates	None	None	None
Number still under Notice			N.F.
December 31st	None	None	None
Number service effected	None	None	None

HOUSING.

NUMBER OF NEW HOUSES ERECTED DURING THE YEAR 1928.

- (a) Total (including numbers given separately under (b) ... 668*
- (b) With State assistance under the Housing Acts, 1923, 1924, 1925—
 - (i) By the Local Authority 314*
 - (ii) By other bodies or persons 171*

The Corporation have a scheme for building 1,500 houses under the Housing and Town Planning Acts. The following list shews the number of houses erected by the Corporation and in course of erection since 1914:—

LIST OF	Houses	ERECT	THE C	RATION. urse of erection
1914	2022		 94	 —
1915			 70	
1916			 10	
1917			 0	
1918			 0	 _
1919			 26	 _
1920			 77	
1921			 98	
1922			 99	
1923			 94	
1924	***		 69	 _
1925			 118	 _
1926			 110	 -
1927			 154	
1928			 314	 210
	Total		 1333*	210

The following statement shews the number of houses for which plans have been submitted during 1928 by private enterprise in addition to those dealt with by the Sanitary Authority:—

Number of dwelling-houses by private enterprise, plans for which have been approved during 1928	436
Number of these houses certified for occupation	116
Number of these houses in course of erection on Dec. 31st, 1928	252 68
	436
Total number of houses built by private enterprise and certified for occupation during 1928	354†
Total number of houses built by Local Authority and certified for occupation during 1928	314
	668

^{*}This information was furnished by the Borough Architect.

^{*} Of the dwellings certified for human habitation and erected by private enterprise during 1928, 324 were suitable for members of the Artisan class

APPENDICES.

HOUSING CONDITIONS.

Statistics.—Year ended 31st December, 1928.

1.—General. (1)Estimated population 113,000 ... General death-rate ... 13.27 (2)... Death-rate from Tuberculosis 0.89(3) Infantile Mortality ... (4) 66.00Number of dwelling-houses of all classes (5)30.959 ... Number of working-class dwelling-houses (6) 27,457Number of new working-class houses erected 638 (7)2.—Unfit Dwelling-houses. I.—Inspection :— (1) Total number of dwelling-houses inspected for housing defects (under Public Health or Housing 378 (2) Number of dwelling-houses which were inspected and recorded under the Housing (Consolidated Regulations, 1925) 378 (3) Number of dwelling-houses found to be in a state so dangerous or injurious to health as to be unfit for human habitation 26 (4) Number of dwelling-houses (exclusive of those referred to under the preceding sub-heading) found not to be in all respects reasonably fit for human habitation 315 II.—Remedy of Defects without service of formal notice :— Number of defective dwelling-houses rendered fit in consequence of informal action by the Local Authority or its officers 1 III.—Action under Statutory Powers:— A.—Proceedings under the Housing Act, 1925, Section 3. (1) Number of dwelling-houses in respect of which notices were served requiring repairs

314

(2) Number of dwelling- fit :—	houses which were rendered
serve	s (notices for which were ed in 1924, 1925, 1926, , 1928) 735
	Authority in default of ers
closing orders beca	-houses in respect of which ame operative in pursuance y owners of intention to
B.—Proceedings under Public	Health Act —
C.—Proceedings under Secti Housing Act, 1925	
(1) Number of represent the making of Clos	sations made with a view to sing Orders 26
(2) Number of dwelling Closing Orders we	-houses in respect of which re made 12
Closing Orders wer	-houses in respect of which re determined, the dwelling- n rendered fit —
(4) Number of dwelling Demolition Orders	-houses in respect of which were made 2
(5) Number of dwelli pursuance of Dem	
3.—Unheai	THY AREAS.
Areas represented to the Local Improvement Schemes of Part II. of the Act of 189	under (a) , Part I., or (b) ,
Staff engaged on Housing, Officer:—	with, briefly, the duties of each

Two Inspectors engaged solely on Housing Work.

HOUSING ACT, 1925. Report of Work done from May 1st, 1911, to December 15th, 1928.

REMARKS.																			
No. of defects not remedied.			01	63	+	01	00	19	91	÷67	138	811	91	2.6	21	192	0220	0330	2600
			1										1	1	93	1750	638	361	2842
No. of defects No of defects remedied remeined after after letter Legal Notice. Housing Act, 1925 Housing Act, 1925						I		-			1	1		1		I	÷01	1.2	36
No of defects remedied after letter, H.T.P. Act 1969	335	1076	1933	1265	166	1541	902	259	0000	340	76	200	142	146	61	1	1		9330
No. of defects remedied after Legal Notice, P.H. Act 1875.	515	181	-	1	1	=	46	01	9	1		10		1	1	1		1	793
No. of defects remedied after letter, P.H. Act 1875,	91							1			00				1	1	1	1	19
No. of defects remedied without notice.	1.00	_			1			1			-	176	9	20	1	5	1	1	283
No. of houses involved	205	543	731	295	259	276	508	52	46	39	157	339	++	54	325	453	316	341	4258
No. of defects found.	939	1258	1956	1328	995	1254	854	301	345	364	218	1334	164	545	154	1947	93.7	1313	15903
No of houses resinspected.			1	30	17			1		61		307		53		1	37	14	490
No. of inspections from month to month.	367	460	771	294	543	886	055	53	46	39	† 6 T	85	45	00	3.4	472	405	378	4233
Year.	11611	1912	1913	1914	1915	1916	1917	1918	1919	1920	1921	1922	1923	1924	1925	1926	1927	1928	

Number of houses inspected 4233 Number of houses re-inspected 490 Number of houses in which defects were found 4258 Number of houses in which defects were wholly remedied 3473 Number of houses in which defects were partially remedied 321 Number of houses in which none of the defects were remedied 464	Total number of defects found	Percentage number of defects remedied	Total number of defects not remedied			
tumber of houses inspected	4233	4258	465	3473	321	464
tumber of houses inspected tumber of houses re-inspected tumber of houses in which defects were found fumber of houses in which defects were wholly re tumber of houses in which defects were partially it imber of houses in which none of the defects were unber of houses in which none of the defects were	: :	:	:	q	pa	died
tumber of houses inspected tumber of houses re-inspected tumber of houses in which defects were found fumber of houses in which defects were wholly re tumber of houses in which defects were partially it imber of houses in which none of the defects were unber of houses in which none of the defects were				edie	aedi	eme
tumber of houses inspected tumber of houses re-inspected tumber of houses in which defects were fourther of houses in which defects were umber of houses in which defects were who umber of houses in which none of the defection.		:	p	rem	ren.	ere r
tumber of houses inspected tumber of houses re-inspected tumber of houses in which defects we fumber of houses in which defects with tumber of houses in which defects with tumber of houses in which none of the fumber of houses in which none of the fumber of houses in which none of the full tumber of houses in which none of the full tumber of houses in which none of the full tumber of houses in which none of the full tumber of houses in which none of the full tumber of the full tumber of houses in which none of the full tumber of houses in which none of the full tumber of houses in which none of the full tumber of houses in which none of the full tumber of the full tumber of houses in which none of the full tumber of houses in which house of the full tumber of houses in which house in tumber of tumber of houses in which house it tumber of tumber of houses in which house it tumber of houses in which house it tumber of house it tumber of houses in which house it tumber of house it tumb	: :	found	ere foun	wholly	partially	efects w
umber of houses umber of houses umber of houses umber of houses umber of houses umber of houses	: :	were	sts w	were	vere	he de
umber of houses umber of houses umber of houses umber of houses umber of houses umber of houses		ects	defec	ects	etts v	e of t
umber of houses umber of houses umber of houses umber of houses umber of houses umber of houses	d:	def	ou t	def.	defe	non
umber of houses umber of houses umber of houses umber of houses umber of houses umber of houses	nspe	chick	vhiel	vhick	hich	hich
umber of houses	inst		in		in w	in w
umber of umber of umber of umber of umber of umber of	uses	uses	uses	uses	uses	ses
lumber lumber lumber lumber lumber lumber		f ho	f ho	-	-	t ho
	C. C.	1	E.	er o	er o	er o
	dmi	umb	umb	dmi	- 10	=
		Z				10

... 15903 ... 13303 ... 83-650 ... 2600

: : : :

Patients suffering from Scarlet Fever, Diphtheria and Typhoid Fever, treated in the Mill Hill Sanatorium, and among cases of the same diseases treated at home, from the Opening of the TABLE SHOWING THE CASE MORTALITY (i.e. Number of Deaths per 100 Cases) among Hospital, April, 1899, to December 29th, 1928.

	Cases Notified.	Removed to Hospital.	Cases Treated at Home.	Mortality per cent. in Hospital.	Mortality per cent. at Home.
	9001	8573	428	1.98	5.37
-	3604	3182	422	6.25	25.83
	927	723	204	18.53	39.71

MATERNITY AND CHILD WELFARE.

The additional Assistant Medical Officers of Health sanctioned by the Ministry of Health commenced duty on May 15th.

HOSPITALS AND OTHER INSTITUTIONS IN THE DISTRICT.

v	at it	
Name.	Situation.	Provided by.
Mill Hill Sanatorium for Infectious Diseases (120 beds)	Dalton	Huddersfield Corporation
Whitehouse Farm Small Pox Hospital (40 beds)	Do.	Do.
Bradley Wood Sanatorium for Tuber- culosis. (Pulmonary Tuberculosis 44 beds. Surgical Tuberculosis in children, 24 beds)	Bradley	Do. (Children's block provided by the late Mr. John Sykes).
Huddersfield Municipal Maternity Home. (20 beds)		Huddersfield Corporation
Huddersfield Royal Infirmary	Central	Maintained by voluntary sub- scriptions. (Annual sub- scription by Corporation)
Green Lea Maternity Hospital (Extension of Huddersfield Royal Infirmary)	Lindley	Do.
Crosland Moor Infirmary	Crosland Moor	Huddersfield Board of Guardians
Receiving Home for Children	Central	do.
Cripples' Homes	Lindley Moor	Maintained by voluntary subscriptions

INSTITUTIONAL PROVISION FOR UNMARRIED MOTHERS AND ILLEGITIMATE INFANTS.

Name.	Situation.	Provided by.
St. Katherine's Hostel, King's Mill Lane	Dalton	Maintained by voluntary sub- scriptions and Grant from Ministry of Health

AMBULANCE FACILITIES.

- (a) Two Motor Ambulances are provided by the Sanitary Authority for the removal of Infectious cases.
- (b) The Watch Committee provide Ambulances for Non-Infectious and Accident cases.

CLINICS AND TREATMENT CENTRES.

Name.	Situation.	Provided by.
Maternity and Child Welfare Centre Public Health Department	Central	Huddersfield Corporation. Operated by voluntary association of ladies.
School Clinic, Public Health Depart- ment (School Medical Service)	Do.	Huddersfield Corporation Education Committe.
Artificial Light Clinic, Public Health Department (School Medical Service)	Do.	Do.
Ophthalmic Clinic, Public Health Department (School Medical Service)	Do.	Do.
Tuberculosis Dispensary, 18, Ramsden Street	Do.	Huddersfield Corporation
Treatment Centre for Venereal Diseases, Huddersfield Royal Infirmary	Do.	Do.

SANITARY ADMINSTRATION.

Staff (exclusive of School Medical Service):—

Name.	Qualifications.	Offices Held.	If contribution to salary is made under Public Health Act, or by Exchequer Gran
Dr. S. G. Moore	M.D., M.R.C.P., Ch.B., D.P.H	Medical Officer of Health, Chief School Medical Officer, Chief Tuberculosis Officer, Medical Officer under Mental Deficiency Act, Medical Superintendent of Hospitals	of £200 Exchequer Grant.
Dr. Katherine A. Gill	M.B., B.S. (Lond.)		50% Exchequer Grant.
Dr. Alice Steven	M.B., Ch.B	Assistant Medical Officer of Health	Do.
Dr. Vera Fellowes	M.B., Ch.B	Do.	Do.
Dr. Margaret R. Hanna	M.B., B.Ch., B.A.O.,	Do.	Do.
	D.P.H		Do.
Dr. Helen E. Ornstein	M.R.C.S., M.B., B.S. D.P.H.	Do.	Do.
Dr. George McCracken	L.R.C.P., L.R.C.S., L.R.F.P.S.	Resident Medical Officer, Bradley Wood Sanatorium	Do.
Mr. E. Richardson	Sanitary Inspector's Certificate R.S.I., Meat and Food Inspector R.S.I.	Chief Sanitary Inspector. Meat Inspector. Canal Boats Inspector. Inspector Fert. and Feeding Stuffs. Official Sampler Fert. and Feeding Stuffs. Inspector under Rag Flock Act.	
Mr. D. Drake	Sanitary Inspector's Certificate R.S.I., Meat Inspection Certificate R.S.I.	Assistant Sanitary Inspector. Assistant Meat Inspector.	***
Mr. G. Foster	Do.	Do.	-
Mr. W. W. Townsend	Do.	Do.	

Name.	Qualifications.	Offices Held.	If contribution to salary is made under Public Health Act, or by Exchequer Grant
Mr. H. Hoyland	 Sanitary Inspector's Certificate R.S.I. & S.I.J.B.	Assistant Sanitary Inspector	-
Mr. J. V. Goodall	 Sanitary Inspector's Certificate R.S.I.	Do.	_
Mr. T. A. Ellis	 Sanitary Inspector's Certificate R.S.I. & S.I.J.B	Assistant Housing Inspector	_
Mr. W. Wiles	 	Assistant Housing Inspector	_
Mr. F. Brook	 Sanitary Inspector's Certificate R.S.I. & S.I.J.B	Assistant Sanitary Inspector. Cowsheds Inspec-	_
Mr. R. Porter		tor Removal Officer	
Mr. R. Porter Miss C. Vickers	 General Trained.	Tuberculosis	50%
	T.B. trained State registered	Nurse	Exchequer Grant.
Miss M. Ibbotson	 General Trained State Registered		Do.
Miss E. Batty	 General Trained C.M.B	Do. ,	Do.
Mr. B. Pilkington		Chief Clerk	.)
			1 of £40
Mr. R. Burns	 	Clerk	. Exchequer
Mr. B. W. Ingham	 		. Grant
Miss A. Berry	 	Do	.
Miss P. Brierley	 	Do	. /
Miss N. Matthews	 General Trained. Fever Experience. College registered.	Matron, Isolation Hospital	_
Miss E. Simpson	 General Trained. Tuberculosis trained. State Registered. Member of the College of Nursing	Matron, Bradley Wood Sanatorium for Tuberculosis.	50% Exchequer Grant

NURSING ARRANGEMENTS.

Nursing in the homes is carried out by the Queen Victoria Nurses' Association, who are not employed by the Sanitary Authority.

The nursing of sick infants under one year of age in their own homes is carried out by the Sanitary Authority, who employ two nurses for that purpose.

Midwives.

Midwives are not employed or subsidised by the Sanitary Authority.

During the year under review 39 midwives (35 trained and 4 untrained) notified their intention to practice in the Borough.

Maternity and Nursing Homes.

There are 5 Nursing and Maternity Homes registered in the Borough. Four applications have been refused.

Maternal Mortality.

Very particular attention has been paid to the maternal mortality and morbidity in Huddersfield for a number of years. The following tabular statement has been included in earlier reports, but seems to be worthy of repetition:—

Number of Confinements, Number of Deaths in Child-Bed and Deaths per 1,000 Births for the County Borough of Huddersfield during the present Century, 1901-1927.

Period.	No. of	No. of Deaths in	Deaths per 1,000
	Confinements.	Child-Bed.	Confinements.
1901—1927	53,748	308	5.73 (or 1 in 174)

Number of Deaths in Child-Bed in Huddersfield where Pregnancy had been Notified, and Deaths in Child-Bed per 1,000 Notifications of Pregnancy for the period of 12 years, 1916-1927.

Period.	No. of notifications of pregnancy.	No. of Deaths in Child-Bed in Huddersfield where pregnancy had been notified.	Deaths in Child-Bed in Huddersfield per 1,000 notifications of pregnancy.		
12 years (1916—1927)	6,998	16	2.27 (or 1 in 437)		

Number of Deaths in Child-Bed in Huddersfield where Pregnancy had not been notified, and deaths in Child-Bed per 1,000 Births during the present Century, 1901-1927.

Period.	No. of Births to Women whose pregnancy was not notified.	No. of Deaths in Child-Bed.	Deaths in Child-Bed in Huddersfield per 1,000 Births to Women whose pregnancy was not notified.		
1901—1927	46,750	292	6.24 (or 1 in 160)		

Ante-Natal Work.

A scheme of voluntary notification of pregnancy was instituted in 1916. During the period under review 683 notifications were received.

Each case is visited by an Assistant Medical Officer of Health, and subsequent re-visits are made where necessary.

Advice is given, and where medical treatment is considered

necessary, the patient is referred to her family doctor.

The Scheme has been the subject of a special report. (Copy sent to Ministry of Health on 15th November, 1927).

Prevention of Blindness.

Work under Section 66 of the Public Health Amendment Act, 1925, is carried out by the Huddersfield & District Blind Society, which is registered under the Blind Persons Act, 1929.

Puerperal Fever.

Three cases of Puerperal Fever were notified during 1928, and each case was investigated. The death-rate from this disease was 0.00.

Epidemic Diarrhœa.

The number of cases notified in pursuance of the Huddersfield Corporation Act, 1880, section 65, was 4. One referred to an infant between the age of one and five years. Three deaths occurred from this disease.

Whooping Cough.

This is not recognised by the Sanitary Authority as a notifiable disease. Four deaths occurred from this disease, giving a death-rate of 0.03.

Ophthalmia Neonatorum.

CASES.						
N-410-3	TREATED.		Vision	Vision	Total	Deaths.
Notified.	At Home.	In Hospital.	Unimpaired	Impaired.	Blindness.	Deaths
22	22		20	2	_	_

Laboratory Work.

During the year 2,520 specimens were examined. Of these 39.44% were received from private practitioners, 32.38% from the Mill Hill Sanatorium, 4.80% from the Huddersfield Royal Infirmary, 3.02% from the Bradley Wood Sanatorium, and the balance forming 20.36% representing various specimens obtained by one or other member of the staff of the Public Health Department in the course of routine duty.

Use of Anti-Toxin.

Anti-toxin is supplied free of charge to medical practitioners on application at the Public Health Department.

Vaccination.

During the year 1928, 284 primary vaccinations, and 518 revaccinations were performed by Medical Officers of the Public Health Department under the Public Health (Small-pox Prevention) Regulations, 1917.

LEGAL ACTS IN FORCE IN THE DISTRICT.

(In addition to the general body of Sanitary Law which applies to Huddersfield as to the rest of the Country).

Act.	Provisions.	Committee.
Huddersfield Water Act, 1869	Waterworks and Water Supply	Waterworks and Health
Huddersfield Water Act, 1871	Waterworks	Waterworks
*Huddersfield Improvement Act, 1871		Highways and Health
*Huddersfield Waterworks and Improvement Act, 1876		Health
	Infectious Diseases Conversion of Privies	Health
*Huddersfield Corporation Act, 1902	Milk Supply and Ice Cream	Health
*Huddersfield Corporation Act, 1906	Infectious Diseases, Provision of Dust- bins, Common Lodging Houses and Notification of Births	Health
Public Health Act Amendment Act, 1890. Section 22 adopted	Sanitary Accom- modation in Factories, Work- shops and Work- places	Health
*Public Health Act, 1925	Sanitary Provisions Verminous Premises Water Courses, Streams	

^{*} These Statutes include matters other than those stated here which are administered by other Corporation Committees.

SANITARY CIRCUMSTANCES.

Water Supply.

A full description of the Waterworks was given in the Annual Report of 1925.

During 1928, a shaft at Brow Grains, Meltham, has been sunk, where in times of drought, something like a total of 50,000,000 gallons can be pumped into Blackmoorfoot Reservoir.

The statement on page 45 of the Annual Report, 1925, that the whole of the supply is by gravitation is modified to the above extent.

The water supply is analysed at intervals by the Manager of the Sewage Works.

His reports are generally satisfactory.

DRAINAGE AND SEWERAGE.

Sewerage.

No important sewerage extensions have been carried out in the Borough during the year. Extensions of a minor character have been constructed, principally to provide drainage in connection with new housing estates.

Sewage Disposal.

During the year an extension has been made at the Sewage Purification Works, at Deighton. A "Bio-æration Unit" having a nominal capacity of 1 million gallons has been installed for the treatment of the tank effluent. If the results of this new method of treatment prove satisfactory, the construction of further similar Units are to be proceeded with in the near future.

SCAVENGING.

A new refuse destructor is in course of erection.

SCHOOLS.

See separate report to Education Authority.

RAG FLOCK ACTS, 1911 and 1928.

There are four premises dealing with rag flock. It was not found necessary to take any action under the Acts during the year 1928.

FOOD EXAMINATION.

The chemical examination of food is carried out in the laboratory of the Public Analyst; the bacteriological examination in the Public Health Department.

PUBLIC HEALTH (PREVENTION OF TUBERCULOSIS REGULATIONS) 1925.

No action called for.

PUBLIC HEALTH ACT, 1925. SECTION 62.

No action called for.

TUBERCULOSIS.

52 weeks ended December 29th, 1928.

Age periods.	New Cases.			DEATHS.				
	Pulmonary.		Non-Pulmonary		Pulmonary.		Non.Pulmonary	
	М.	F.	М.	F.	М.	F.	М.	F.
0	_		1		_	1	_	_
1	3	-	7	7		-	3	2
5	9	3	7	8	-	_	1	3
10	9	6	6	3		1	1	
15	6	6	2	6	1	5	-	2
20	6	19	4	1	4	9	1	
25	8	15	1	2	8	11		1
35	12	9	1	4	6	5	_	_
45	14	6	2	1	16	3	2	
55	8	1	2		9	1	1	
65 & upwards	2	1	_	1	3			-
Total at all ages	77	66	33	33	47	36	9	8

TABLE A.

Vital Statistics of Huddersfield during the Year 1928, and previous Years.

		BIRTHS.		Total	Total Deaths registered in the	Trans	Transferable Deaths.	ž	ett Deaths belong District.	Nett Deaths belonging to the District.	he
Population		Ne	Nett.	District.	rict.	of Non-	of Resi-	Under 1 Y	Under 1 Year of Age.	At all Ages	Ages.
estimated to middle of each year.	Un- corrected Number. 3	Number.	Rate.	Number.	Rate.	registered in the District.	dents not registered in the District.	Number.	Rate per 1,000 nett Births.	Number.	Rate.
108144	2126	2122	19.69	1664	15.44	84	55	281	132	1635	15.17
109512	2060	2056	18.84	1540	14.11	94	61	199	97	1507	13.81
110882	2196	2196	19.50	1681	14.92	101	84	227	103	1664	14.77
112265	2030	2030	18.08	1690	15.05	104	63	227	112	1649	14.69
112265	1940	1935	17.29	1796	16.05	06	124	212	109	1830	16.35
115390	1905	1906	17.20	1747	15.71	156	83	198	103	1674	15.11
107969	1646	1650	15.29	1475	13.29	123	79	132	80	1431	13.29
105818	1575	1575	13.35	1737	16.41	105	130	158	100	1762	16.65
105346	1519	1519	12.66	10/1	15.81	107	86	144	55	1692	15.81
112301	2106	2102	18.02	1546	13.81	111	62	169	8	1497	13.37
116776	2040	2049	17.60	1607	13.80	126	02	178	87	1481	12.72
111900	1837	1827	16.38	1503	13.47	101	67	137	74	1469	13.17
111600	1752	1752	15.75	1459	13.11	115	9	156	72	1404	12.62
111800	1666	1627	14.32	1625	14.31	102	64	159	97	1587	13.97
112000	1660	1631	14.61	1576	14.11	160	78	112	69	1494	13.38
111900	1617	1559	13.98	1494	13.19	126	99	06	58	1424	12.77
112100	1609	1574	14.09	1685	15.08	135	117	1117	74	1667	14.92
113000	1573	1537	13.65	1543	13.70	150	102	102	99	1495	13.27
rea of D	strict	-		Total population at all	pulation	at all ag	segr	:	110102)	At Conene	0
(land	and	Inland 7	11875.							a coor	2

	100
	DOGE
	the
ö	b
MONE	notified
-	Diseases
	Infectious
1	ot
	Cases

T 2 3 4 6
14
notiad p
: 4
:
15
44
: '
-
-
. 0
0
C1
.
101-
12
014
0
96

Isolation Hospital, name and situation—Huddersfield Sanatorium, Dalton
Small Pox Hospital, name and situation—Whitehouse Farm, Dalton.

† Sanatorium for Tuberculosis—Bradley Wood Sanatorium, Bradley

† Including a block of 24 beds for surgical tuberculosis for children, provided by the late John Sykes, Esq.

TABLE C.
Causes of, and Ages at Death during the Year 1927.

	Causei	OF DEATH.		of	"Re	eaths siden	its"	whe	ethe	r oc	curri	nø				"Res Non- in In	al Der ether idents Resid stitut e Dist	of or lents	,	
			All Ages.	II	l and	under 2.	under 5.	under 15.	15 and under 25.	25 and	45 and	65 and	Infirmary.	Nursing	Homes.	Home.	Sanatorium.	Sanstorium.	Workhouse.	Total in
		1	2	3			5	6	7	8	9	10	11	12	2 1	3		15	16	17
All cau	ises—(Certified Uncertified	166			3 08		34	58	183	524	69	207	32	2 1	3 1	0	15 1	36	413
															1 .			10000		113
Enterio Small I				4 .						2	2		2					3	-	
Anthra															1					5
Measles					2		1								1	23 135			::	
Scarlet	Fever			2 .	-				i	1						331 156				
Whoop	ing Co	ough			124		1											2		3
Diphth	eria ai	nd Croup .	. 14		2 1	1	8	2				1						0		
Influen: Erysipe	1						1 .		2	14	24	29	1		i					9
Phthisis	s (Pub	monary Tuber-	96								3		1				20 3		i	2
culo	sis)		1 30	1	. 2	N SS	2 1 30	2	22	39	00	0				1			30	4
Tubercu	lous 1	Meningitis .	. 5		2			ī		1	28	3	3			8	3 .		1 2	23
Other T	uberc	ulous Diseases	14		. 1			1	2	4	i	2	8						3	6
Cancer,	malig	nant disease .								5	81	67	17	5		1				10
Rheums								1	1						1::	1 ::				34
Organic	Hear	t Disease	01.0								1		4					8 1 3		5
Bronchi	tis	Disease	1 200			4		1	1 2		100	84	15			1		1		8
Pneumo	nia (a	ll forms)	110	14					4	6	48 27	106	::		1				1 1	2
Broncho	Pneu	monia	58	14		5				3	9	23 13	13	2	2 2				4 2	
Other d		of respiratory										10	,		2					9
Diarrho		Enteritis	11				1		1	1	6	1	1						1 .	0
Appendi	citis a	nd Typhlitis	1 6	1			1 ::						1				1			2
Cirrhosis	of Li	ver		::			1		1	1	2	1	5	2						7
Alcoholi	sm		3							.:	4.	1	1	1				1		3
Nephriti	s & B1	right's Disease	65		i	1::	i		2	9	27	25						1	1	
Puerpera	al Fev	er	1				1		-	1			8	1				8	17	
of Proc	cident	ts and diseases												**			100			
Congenit	al Del	bility and Mal-	16	5					1	10			5		2				1 7	
formati	on, i	ncluding Pre-													100		1		1	
mature	Birth		57	55		1	1													п
Violent	Death	s, excluding	52	*		•	1						3		5			2	10	ı
Suicide Suicide				6	1	3	4		6	6	13	13	34*	1	-		1	1	0.0	1
Other De	fined	Diseases	16							5	8	3	4					1	36	
Diseases	ill-de	fined or un-	554	18	1	1	5	1:	2 :	37 1	47 3	33	77	20	2			65		
know																	1000			a.
Toke	1-			-							• •								100	B
Tota	us .		1667	117	28	31	34	58	8 18	33 5	24 6	92 2	07	32	13	10	15	136	413	-
Sub-	Ence	phalitis										İ	1		1			1	1	3
Entries		Lethargica	3	.5.			1	1					7							
-	Cereb	oro Spinal					1				2								100	P
included in above	D	Meningitis	1	1					201											
figures.	the	monia (other n Broncho-					1000									***		*	22	
8	pne	eumonia)	52		0	0														
	1		02		3	2	4	4	1	1 1	8	10	6	2	man l	man !		4	12	

^{*} Includes 1 Murder,

TABLE D.

Infant Mortality during the Year 1928.

Nett Deaths from stated causes at various ages under One Year of Age.

Causes of Death.	Under I week.	I-2 weeks.	2-3 weeks.	3-4 weeks.	Total under 4 weeks.	4 weeks & under 3 months.	3 months& under 6 months.	6 months & under 9 months.	9 months&under 12 months.	Total Deaths under 1 Year
All Causes—				-		100		_		
Certified Uncertified	45	11	3	7	66	13			9	102
Small Pox										
Chicken-pox								100.00		
Measles								1	1	2
Scarlet Fever										
Diphtheria and Croup						1				
Whooping Cough								2	1	3
Enteritis				1	1	1	1			2
Tuberculous Meningitis										
Abdominal Tuberculosis										
Other Tuberculous Diseases									1	1
Congenital Malformations	12	2	2	2	18	4				22
Premature birth	17	2			19	3				22
Atrophy, Debility and									1000	1000
Marasmus	7	1		1	9	2				11
Atelectasis							1			1
Injury at birth	5				5	1				5
Erysipelas										
Syphilis		1		1	2					2
Rickets						1				
Meningitis (not Tuberculous)				1.1			1	4.4		1
Convulsions	3	3	1	2	9	3	2			14
Gastritis										
Laryngitis		3.7								
Bronchitis						1		2	1	3
Pneumonia (all forms)		2		100	2	1			3	6
Suffocation, overlying				9.4	1.	1	1.5	1.1		+ +
Other Causes	1				1	1	2	2	2	7
Totals	45	11	3	7	66	13	7	7	9	102

Nett Births in the year	legitimate 1484	legitimate infants illegitimate	97
recoverments in one year	illegitimate 53	infants	5

TABLE 1.

Return of Births and Deaths Registered during the thirteen weeks ended March 31st, 1928.

			40
,000.	8	During the 13 weeks ended March 31st, 192	0.08 0.41 0.75 0.00 0.00 0.00 0.00 0.04 14.13 0.69
Kate of Mortality per 1,000. All Causes Seven Zymotics	-8	During the corre ponding period year previous	0.15 0.00 0.038 0.038 0.00 0.03 0.03 0.00 0.00
of Mortal		During the 13 weeks ended March 31st 192	26 9.99 13 13.54 36 15.26 24 14.10 06 10.45 76 11.30
Kate of		During the corre ponding period year previous	16. 173. 173. 187. 20. 20. 30.
	səst	All other Disea	9 69 16 6 12 16 8 31 17 1 15 18 1 15 18 1 20 1 2 1 1 2 1 2 1 3 1 2 1 3 1 2 1 3 1 3 1 3 1 3 1 3 1 3 1 3 1 3 1 3 1 4 1 5 1 8 1 8 1 8 1 8 1 8 1 8 1 8 1 8 1 8 1 8
		Сапсет.	
	.,	Heart Diseases	
aino	y.	Bronchitis, Pne and Pleuris	1 1 24 1 1 1 1 2 1 1 1 1 1 1 1 1 1 1 1 1
smrs.	1 E	Tuberculosis (al	1
		.sodnsid	0.03
	STS.	Other,	0.00
SES.	Fevers	.biofiqYT	0.003
SEVEN ZYMOTIC DISEASES.		Whooping Cough	0.03 mder
SEV LIC D		Diphtheria.	1 ::::::: 4 ::: : 5 1 1 1 1 1 1 1 1 1
YMO		Scarlet Fever.	Child
~		Measles.	1 2 2 2 2 2 2 2 2 2 2 2 2 2 2 2 2 2 2 2
		Small Pox.	0.00
TY.		Persons aged 65	11.65 11.65 11.65 11.65
MORTALITY		Over I and under 5 years.	1 1 1 1 1 1 1 1 1 1 1 1 1 1 1 1 1 1 1 1
MOB		Under 1 year.	0 8 0 1 8 4 - 4 - 1 : 1 : 1 : 1 1 1 1 1 1 1
papt	19 83	Deaths Registering the 13 week March 31st,	144 132 9 1 55 1 16 15 15 15 15
papu	I9 83	Births Register ing the 13 week Jarch 31st	144 377 322 322 323 171 170 13.67 13.67 13.67 13.67
noin	10	Estimated Poper 192	53,015 9,779 16,048 17,364 10,754 6,040
	ao:	Census Popular	ng town, 10,655 53,01 9,528 9,77 15,637 16,04 16,919 17,36 10,478 10,75 5,885 6,04 m. sases see sases see and Maternity Home n, with Sanatoria ood, with Crosland M
		TOWNSHIPS	*Huddersfield including Central, Marsh. Fartown, Delghton and Bradley Delghton, with Sanatoriaa *Huddersfield including Central, Marsh. Fartown, Dalton, with Sanatoriaa *Huddersfield including Security

TABLE II.

Return of Births and Deaths Registered during the thirteen weeks ended June 30th, 1928.

All Courses Seven Trensition	ponding period year previous, During the 13 weeks ended June 30th, 1928,	0.00 0.	0.32 0.18 wns, 11.50
Mortality	During the 13 weeks ended a function of the 1928.	8.11.8.93 8.12.90 10.455.00 10.653 10.00 1	7 To
Mate of		8 + 10 6 6 6 6 6 6 6 6 6 6 6 6 6 6 6 6 6 6	e of 1
	All other Diseases.	55 1 2 2 4 7 7 2 8 8 - : - E 3 0 0 8 8	SS 7.03 14 Death Rat
	Cancer.	0 10 1 − ∞ 10 + 10 − ; ; ; m m ; − m	1.88 Deg
	Heart Diseases.	<u>∞</u> +1-∞+∞ : : : : : : : : : : : : : : : : : :	1.53 59. 61.
nia	Bronchitis, Pacumon and Pleurisy.	Ø 10 1~01 m 01 01 ; ; ; ; m ; 01	1.56 irths, eriod,
(sui)	Tuberculosis (all Fo	空の十:一:一:一:::: 一 古	0 85 000 b
	Diarritora	111111111111111111111111111111111111111	0.00 pond
	Typhoid. Fe very S. Other,	:::::::::::::::::::::::::::::::::::::::	0.03 0.03 0 00 0.00 0 85 1.56 nder one year per 1.000 births previous corresponding period
SES.	Typhoid.	:::::::::::::::::::::::::::::::::::::::	one y
SEVEN C DISEA	Whooping Cough.	-::::::::::::::::::::::::::::::::::::::	oder orevi
ric i	Diphtheria	:::::::::::::::::::::::::::::::::::::::	.03 en un
SEVEN ZYMOTIC DISEASES.	Searlet Fever.	:::::::::::::::::::::::::::::::::::::::	0.03 0.03 0.03 0.03 0.03 0 00 0.00 0 85 1.56 ns of Children under one year per 1,000 births,
7.5	Measles.	117111111111 1 -	30 0.03 aths of
	Small Pox.	:::::::::::::::::::::::::::::::::::::::	att
TY.	Persons aged 65 years and upwards.	45 252558-::-85558 8 4	5.29 0.0 De
MORTALITY.	Over I and under 5 years.	:::::::::::::::::::::::::::::::::	
MOI	Under I year.	0.010000010101 :- : : : : -	0.89 tes
papu	Deaths Registered ing the 13 weeks er June 30th 192	2 5 5 5 5 5 5 5 5 5 5 5 5 5 5 5 5 5 5 5	13.03 g Hon
papu	Births Registered ing the 13 weeks ei June 30th, 192	28 5 5 5 5 5 5 5 5 5 5 5 5 5 5 5 5 5 5 5	15.02 13.03 0.89 0.39 Nursing Homes
	Estimated Popula at the middle of year, 1928,	53.015 9.779 16.048 17.364 10.754 6.040	irmary, M
٠,	Census Population	9,555 9,528 16,919 10,478 5,885 	rsfield, with Infirmary and Maternity Home
	TOWNSHIPS.	*Huddersfield including Central, Marsh, Fartown, Deighton and Bratley Dalton Almondbury Lockwood Limiley Longwood Royal Infirmary Nursing Homes Bradley Wood Sanatorium Sanatorium for Infee. Diseases Crosland Moor Workhouse Deanhouse Workhouse West Riving Lunatic Asylums. Other Deaths of Huddersfield Residents occurring outside the Borough	ed Population h Rate—Hudde

TABLE III.

Return of Births and Deaths Registered during the thirteen weeks ended September 29th, 1928.

							-	12												
900	seven Zymotics	During the 13 weeks ended Sept. 29th, 1928.	0.15	0.00	0.00	0.00	0.00	0.00			:		:		:		:	:	0.14	9.36 0.41 17.50
Sounds 7.	seven Z	During the corres- ponding period year previous.	0.15	0.00	0.25	0.47	0.00	0.00	:	:	:	* *	:			:	:		0.29	owns,
90.00	Causes.	During the 13 weeks ended Sept. 29th, 1928.	8.86	10.26	o.	7.40	7.09	8.64	:	:	:		:		:	:		:	11.86	e of 107 To Zymotic)
		During the corres- ponding period year previous.	8.17	5.79	7.31	10.72	8.65	8.71		:	:		:	:	:	:	:	:	11.71	Death Rate of 107 T (Zymotic) Birth Rate
	,89	All other Disease	- 10	12	61	8	9	0 9	91	-	9	:	:	91	:	21	r-	159	1.60 5.65 11.71	Death Rate Birth Rate
		Сапсет.	*	9	-	00	00 0	· ·	+	:			:	· co	-	:	-	45	1.60	De
		Heart Diseases.	26	4	00	1-	00.	-		00	:	:		00	-	:	01	89	7	s, 61.
nin	ιου Ιου	Bronchitis, Pneuri and Pleuris	Ξ	1	00	00	-	:	21		:	:	:	00	00	:	:	27	0.03 0.00 0.03 0.07 0.00 0 00 0.00 1.10 0.96 2.41	Deaths of Children under one year per 1,000 births, ,, previous corresponding period,
sun	For	Tuberculosis (all)	52	C1	+		-	40	71			:		+	:		:	31	1.10	000, ing p
		Diarrhea.	:	:		:		:	:	:	:		:		:	:	:	:	0.00	per
		Other.	:	:	:	:		:	2	:		:	:	1	:	:	:	:	0 00	year
SES.		Typhoid.	:				:	:		:		:		:	:		:	:	0.00	r one
ISEA		Whooping Cough.	-	:	:	:	:	:	:	:		:	:		:	:	1	63	0.07	unde
LIC I	1	Diphtheria.	:	:		:	:	:	:	:	:	:	-	:	:		:	-	0.03	ldren",
ZYMOTIC DISEASES.	1	Scarlet Fever.	:	:		:	:	:		:	:	:		:	:	:	. :	:	0.00	f Chil
2		Measles.	-	:	:	:	:	:		:	:	:	:		:	:	:	-	0.03	ths o
		Small Pox.	:	:	1	:	:	:	•	:	:	:	:	:	:	:	:	:	0.00	Dea
TY.		Persons aged 65 years and upwards.	50	11	13	13	6.	# 1	0	01	:	:	: ,	91	0.	-	01	130	4.62	11.43
MORTALITY.		Over I and steav & Taban	:	01		-	:	:	4	:	:		:	:	:	:	:	1-	0.25	
MOI		Under I year,	6	_	+	21	-	:	-		9	:	:		:	:	-	25	0.89	mes
pap	em-	Deaths Registere ing the 13 weeks September 29th	117	52	41	3	61	13	54	4	9	2	-	34	0	21	Ξ	334	14.53 11.86 0.89 0.25 4.62 0.00	ng Ho
pap	en.	Births Registere ing the 13 weeks September 29th,	138	34	21	53	53	61	4	53	46	:	:	12		:	:	409	4.53	Nursi
tion the	10	Estimated Popu At the middle of Year 1928,	53,015	9,779	16,048	17,364	10,754	6,040	:	:			:	:	:	:	:	113,000	:	firmary, Home a
4)	uo	Census Populati	51,655	9,528	15,637	16,919	10,478	5,885	:	:	:		:	:	:	:	:	. 110,102	:	rsfield, with Infirmar and Maternity Home , with Sanatoria
		TOWNSHIPS			Almondburg	Lockwood		po				Bradley Wood Sanatorium	Sanatorium for Infec. Diseases	Crostand Moor Workhouse	Deanhouse Workhouse	West Riding Lunatic Asylums	Other Deaths of Huddersfield Residents occurring outside the Borough	Borough	Rate per 1,000 of Esti- mated Population	Death Rate—Huddersfield, with Infirmary, Nursing Homes and Maternity Home ,, Dalton, with Sanatoria

*Owing to the alterations in the Ward Boundaries made by the Council in January, 1908 (see Minutes, 15-1-1908) it is not possible to continue the division of the Huddersfield Township into the Districts, Central Marsh, Fartown, Deighton and Bradley as in former years. The other districts are, however strictly comparable with those of previous years.

TABLE IV.

Return of Births and Deaths Registered during the thirteen weeks ended December 29th, 1928.

Forward Forw			at	D.	- D:		GE				7	SEVE	~			.(8					Rate o	of Mort;	Rate of Mortality per 1,000.	1,000
11.66 12.54 12.5		'u	olts fi t	apu	əpu:	MOR	TALL	LY		77	YMOT	IC DI	SEASI	ss.		uilo	ejue				All C	auses	Seven 7	vmoti
Search Percent Perce		oitsl	0 9	egs 6	OKS 6						-	day		evers.		H E	enme S.	.85		sasca	-89. In	85	-891 De	8
1 1.66	FOWNSHIPS	Census Popul	ppiur aur re	DAKET SULSELS AND	THE THE IS ME		under 5 years		Small Pox.						Diarrhea,	Tuberculosis (a	Bronchitis, Pro and Pleuris	Heart Disease	Cancer	sid 19tho HA	bouquet berio	weeks ended	ouad Zuipuod	During the 1: weeks ended 15ee, 29th, 195
1 13 13 14 15 15 15 15 15 15 15	Auddersfield including Central, Marsh, Fartown,	51,635		961	110	0										- 13	0.0	1			90 0	9	1	
1 16 1.00 0.00 0.11 0.00 0.00 0.00 0.00	ton	9,528			920	0 01										0	0.0	1 0			20.02	10.00	3.0	0.0
1 16 .	nondbury	15,637			50	101								: :	: :	01	1.00	0.10			9.33	7.95	0.00	0.00
1 15	ckwood	16,919			35	1	_									00	00	9			1.00	8.09	0.00	0.00
6 4	dleg	10,478			333	01	-							:	:	-	20	2			9.79	13 06	0.00	00.00
1 3	1gwood	0,885		14	0.0											-	-	+			4.07	9.97	0.67	00.00
1 3 6 7 4.72 0.00 0.00 0.11 0.00 0.00 0.00 0.00 0.0	at Intrinary			::	9	-	9							•	:	-	I	-		50			:	
1 3 3 4 5 2 20 11 4 5 2 20 12 14 5 2 20 13 3 5 15 2 20 16 133 3 19 39 54 46 192 19 39 54 46 192 19 39 54 46 192 11.66 previous corresponding period, 81 (Zymotic) (16.2 11.38 1.92 1.63 6.82 13.39 12.54 0.21 0. 11.66 previous corresponding period, 81 (Zymotic) 16.2 11.56		:		- 9	5.									1		. ,	;		20.	9				;
1 3 3 3 1 3 3 5	Alox Wood Smotonium			4.3	+-	+				*				:	:					+				
1 3 3 1 3 3 5 1 1 3 3 5 1 1 3 3 5 1 1 3 3 5 1 1 3 3 5 1 1 3 3 5 1 1 3 3 5 1 1 3 3 5 1 1 3 3 5 1 1 3 3 5	atering for Infec. Diseases				10		- c									-			:			:		***
1 3	sland Moor Workhouse			0	3.10	:	1							:	:					000		:	:	
1 3 3	mhouse Workhouse				6									:	:	+				00	:	4		
1 3	st Riding Lunatic Asylums.				+			_							:			. 0		0 01		:		
16 133	er Deatas of Huddersheld Residents occurring outside he Beweuch				2		-	c														:		
8 0.57 4.72 0.00 0.00 0.11 0.00 0.00 0.00 0.00 0.0		:			1		-	2						:	:	-	00	00		Ć.		:	:	
8 0.57 4.72 0.00 0.00 0.011 0.00 0.00 0.00 0.00 0.			113,000	356			9							:		61	39	54		9.5		1	1 :	:
Deaths of Children under one year per 1,000 births, 62. Death Rate of 107 Towns, 11 11.96 (Zymotic) (2) 11.90 (2) 11.90 (2) 11.90 (3)	te per 1,000 of Esti- ated Population	:		12.64	12.54	.78 0	57 4	72 0.	00 00	00 0.	11 0.0	0.0	0.0.0	0.00	0.00	0.67	1.38	1.92	63 6		68.8	10.54	10.0	0
	ath Rate—Huddersfield, and Ma Dalton, with Lockwood, wi	with Infi tternity] Sanatoria th Crosla	irmary, Home	Nursing Work	g Hom	es,	11.9	D C C	aths	of Ch	ildren	unde	r one	year j	oondir	000 b	irths,	81.18	Deat		e of		-	

*Owing to the alterations in the Ward Boundaries made by the Council in January, 1908 (see Minutes, 15-1-1908) it is not possible to continue the division of the Huddersfield Township into the Districts, Central, Marsh, Fartown, Deighton, and Bradley as in former years. The other districts are, however, strictly comparable with those of previous years.

TABLE

Return of Births and Deaths Registered during the fifty-two weeks ended December 29th, 1928.

		pu	10	Da	A A	AGE	5		2VW	SE	SEVEN ZVMOTIC DISEASES	33.3							nate	hate of Mortality per 1,000.	ney per	1,000.
	uoi	1 1	70	DU	MOR	ALLI			777	OTTO	DISTOR	· correction						-8	All (Causes.	Seven Zymotics	ymotic
	gejn	87	. '11	9 8315			'sp.		-		· ų	Fevers	rs.			· ysi	*00	əscə	po	26	pe	1
TOWNSHIPS	Census Pop.	Estimated Po at the middl year 19	Births Registo ing the 52 wee December 290	Deaths Regist ing the 52 wee December 294	Under I year	Over I and Under 5 years. Persons aged 6	years and upwar	Measles	Scarlet Fever	Diphtheria.	Whooping Coug	Typhoid.	Other.	.воиттвіС	Tuberculosis (a	and Pleur	Heart Diseas	sid 19the IIA	During the corr ponding perion	During the :	During the cori ponding perion year previou	Dec. 29th, 195
*Huddersfield including Central, Marsh, Fartown, Desenton and Bradley	51,655	53,015	266	477	36		. 181	_	:	-	01	:	:	:	3							0.08
Dalton	9,528	9,779	144	111	~ <u>=</u>	10 00		- 6	: :	: :	:-	: :	: :	: :		18 81	32 24	49	9.83	11.39		0.10
Lockwood	16,919	17,364	189	165	6.0		67		:	:	:	:	:		1-0							0.00
Lindley	10,478	6,040	129	011	D 4				: :	: :	: :	: :	: :	: :								0.00
Longwood	00000	0.00	20	135	00	16				:	:	:	:	-							:	:
Nursing Homes	:	*	64	50	- :	:	· •			:	:	:	:			:			:	:	:	:
Maternity Home	:	:	164	21 11	23	:-	:		:	:	• • •	:	:	:	: "			-	:	:	:	:
Bradley Wood Sanatorium	:	:	:	0 12					. 15	. 9	:	. 6	:	:	,			. 61	:		:	:
Sanatorium for Infec. Diseases	:	:	46	106	:-			4				1			. 0	9	- 6		:	:	:	
Crosland Moor Workhouse	:	:	0.4	333			10		: :		: :	: :			,	9	4 5				: :	: :
Deanhouse Workhouse	:	:	:	000			2 10			: :						00	. 9	12			: :	
West Riding Lunatic Asylums		:	:	1	:																	
Other Deaths of Huddersfield Residents occurring outside the Borough	:	:	1	46	60	01	01	:	:	:	1	:	:		→	es	9	5 27	:	:	:	:
Borough110,102		113,000	1573	1495	102	47 58	588		5 5	7	7	G3	:	-	00	172 228	8 190	0 781	:	:	:	:
Rate per 1,000 of Esti- mated Population	:	:	13.97 13.27 0.91 0.42	13.27	0.91	.42 5	5.22 0.	00 0.0	0.00 0.04 0.04 0.06 0.03 0.02 0.00 0.01	1 0.06	0.03	0.03	0.00		0.89	1.53 2.	2.02 1.	69 6.9	1.69 6.92 14.92	13.27	0.29	0.21
Death Rate—Huddersfield, with Infirmary, Nursing Homes and Maternity Home Dalton, with Sanatoria Lockwood, with Crosland Moor Workhouse,	and Maternity Home n, with Sanatoria	firmary, Home ia	Nursii	ng Hor	mes o	12.19 13.44 15.66	О	eaths "	eaths of Children under one year per 1,000 births, ", previous corresponding period,	ildren "	previ	under one year per 1,000 births previous corresponding period,	year j	per 1,0	000 bi	rths, iod,	65. I 73.	eath Birth	65. Death Rate of 107 Towns, 73. "(Zymotic)". Birth Rate "	of 107 To (Zymotic)	owns, 1	0.52. 17.39.

*Owing to the alterations in the Ward Boundaries made by the Council in January, 1908 (see Minutes, 15-1-1908) it is not possible to continue the division of the Huddersfield Township into the Districts, Central, Marsh, Fartown, Deighton and Bradley as in former years. The other districts are, however, strictly comparable with those of previous years.

		-	-	1	-	1	-	,	-	-	45																																				
- 1	Respirati System Deseased	6.79	6 50	6.81	7.65	5.65	6.50	6.38	200	6.20	0.40	0.30	7.66	00 H	0 10	4.81	5.17	5.51	5.05	4.65	4.74	5.26	4.46	4.46	4.41	4.13	4.15	9.04	3.55	3.47	3.22	3.16	2.98	3.64	3.59	4.78	3.97	4.14	00.00	59.4	20.02	00 6	2 98	1000	2.96	2.38	3.49
pue pue	Violence Accident	0.61	0.75	0.65	0.58	0.57	0.74	0.79	0.51	0.65	00.0	0.48	0.67	0.48	0.38	0.40	0.47	0.50	0.48	09.0	0.52	0.57	19.0	0.57	99.0	0.61	0.58	0.50	0.47	0.55	0.49	0.50	0.44	0.57	0.54	0.53	0.42	19:	10.0	0.43	0.39						
nou.	oven Zyr	2.49	1.96	2.63	1.68	1.77	1.42	1.63	3.30	1 55	000	1 03	2.40	1 55	1	1.57	1.36	1.79	1.57	1.62	2.04	1.74					1.07			0.94	1.00	1.83		0.82 0											-	9 0.44	9 0.61
1	Diarrhon	0.91	0.38	0.53	0.44	0.63	0.20	0.48	0.41	0.19	92.0	0.39	0.14	0.19	0.55		0.54	0.34	0.35						0.26		0.46		0.56	0.25 0	0.28								0.00						0.18	0.29	0.29
ı	Fever.	0.67	0.13		0.18		0.11									0.14	0.06	0.13 0																3 0.33				0.11						0.00	0.00	0.03	0.01
2	Whoopin Cough.	100	0.42		0.55	20	0.29	0.32 0	0.68																0.08		0.09		80.08	0.10							0.02		0 03	0.01	0.03	0.02	0.04	0.04	0.01	0.03	0.04
	Diphither	100	-			10		-	-						3 0.14	8 0.58	0.23	7 0.57				33 3	0.03		0.16			0.18	0.13	0.14		0.10	0.24	0.07	0.19	0.00	0.03	0.15	0.04	0.05	90.0	0.14	0.05	0.105	90.0	0.02	0.05
	Perer.	1	1 0.04		8 0.04	8 0.05	3 0.05	7 0.14	5 0.46	-	1			0.07	0.03	0.28	0.20	0.27			-		0.00	21.0	0.14	100	0.13	0.08	0.08	0.19	0.14	0.20	0.08	0.02	0.04	0.10	0.10	0.10	0.07	0.15	60.0	80.0	0.03	0.035	0.03	0.07	0.12
-	BolinoB	0.28	0.21		0.08	0.08	0.13	0.37	0.35	-	-	-	-	0.19	0.26	0.24	0.21	0.20	0.35	0.10	0.07	0.20	0.00	0.15	0.10	10	0.07	90.0	0.03	0.09	0.17	0.15	0.20	0.06	0.03	0 0	10.0	0.01	0.00	90.0	0.01	0.008	0.02	800.0	0.01		0.02
-	Measles	0.40	0.09	0.96	0.39	0.18	0.65	0.19	1.39	0.36	0.98	0.04	1.12	0.71	0.26	0.14	0.13	0.28	0.27	0.34	0.12	0.02	0.59	000	0.76	0.05	09.0	0.10	0.62	0.17	60.0	0.16	61.0	7	0.00	0.02	0.27	100		0.05	0.01	80.0	0.03	0.14	0.00		0.04 0
·xc	M Hams	0.02	0.00	00.00	00.00	0.00	00.00	0.00	0.00	0.03	0.00	0.01	00.00	0.01	0.02	0.00	0.00	0.00	00.00	00.00	800	00.00	0.01	0.02	0.01	0.00	0.00	0.00	0.00			0.00						0.00	00.00	0.00	0.00	0.00	0.00	0.00	1000		
7.5	nay east any ca any ca any ca	:	:	:	:	:	:	.:	1	1:	1	1:	1:		:	:	:	:	:	:		4.38	4.17	4.29		4.17		53	4.05		98	0 40	70 07				33				14 0.	83 0.					0.00
192.5	osued ul conguera con	99.9	6.54	6.60	6.52	6.34	6.79	6.30	6.70	6.37	6.33	7.02	8.64	6.97	6.82	5.92	7.00	06	6.81	44	00	1		1		1	4	+	4	+		* .		1	10	4	4	4.64	4.99	4.17	3.1	4.8	4.55	5.15		4.82	6.19
n p	Dyearan Lyearan Childre	3.79	2.82	3.93	3.09	2.55	2.84	92	4.42	2.80	2.78	2.19	3.51 8	2.60	2.05 6	1.94 5	1000		1.74 6.			1	00	09	69	68	-		10					1		:	1:		:	:		1	:	:	:	:	:
79	7.2e	50	4.67	5.64	5.14 3		4.62 2	49 2.	5.06 4	1			52 3	53 2.	1886			00				1		1.32		-	1.81	1.11			1 90	- 0		4	0.90	0.99	0.81	1.27	0.85	0.62	0.49	0.58	0.23	0.60	0.49	0.07	0.03
п	and at a	04 5.			38 5.	2555		54 4.		1 3.90	79 4.15	4 3.83	4	60	1 2.37	3.35	60	65	20 00	07	60			2.78	1000	2.69	3.07	2.07	2.48	0000	2 61	8.0	2.02	2.03	1.89	1.78	1.22	1.49	1.34	1.51	1.52	1.22	1.13	1.40	1.00	10.51	001
101	From al	22.04	20.35	22.39	53		20.02	19.2	22.99	18.51	18.7	18.84	23.02	18.37	17.84	16.46	17.89	17.69	17.13	17.63	18.49	16.64	17.43	16.25	16.78	16.05	16.18	15.61	15.54	14.64	15.17	13.81	14.77	14.69	16.35	15.11	13.29	16.70	15.81	13.37	12.72	13.17	10.62	13.97	13.38	14.00	-
1017	nited aloqod sim suft T sell	81,780	82,113	83,271	84,450	86,004	87,327	88,670	90,034	91,419	92,825	94,253	95,410	95,373	95,336	95,299	95,261	95,224	95.149	95,112	95,074	95,351	96,573	97,808	99,056	100,317	101,591	102,887	104,178	106 820	108,144	109,512	110,882	112,265		681,111	696,701	105,818						1 000 011			
	YEAR.	1880	1881	1882	1883	1884	1885	1886	1887	1888	1889	1890	1881	1892	1893	1894	1895	1896	1898	1899	1900	1901	1902	1903	1904	1905	9061	1907	1908	1910	1	1912		1914	1915	1916	1917		1				1923			1	+

TABLE VI.
Death Rate per 1,000 per annum for 1928 and forty-eight previous

TABLE VII.

	Total from all Causes.	13.12 14.67 12.62 11.50 16.64 10.52 11.10	13.27
	Ill-defined and not Specified Causes.	0.40 0.23 0.35 0.35 0.50	0.35
	Violence.	0.91 0.38 0.41 0.12 0.35 0.09	0.55
s,	Diseases of the Reproductive System.	0.15 0.00 0.00 0.12 0.12 0.13	0.13
I Ages.	Diseases of the Urinary System.	0.91 0.74 0.41 0.62 1.27 1.16	0.90
at all	Diseases of the Digestive System.	0.85 0.10 0.10 0.40 0.19 0.00	0.51
Living	Diseases of the Respiratory System.	1.84 1.65 1.64 1.154 1.19 1.49 0.83	1.62
	Diseases of the Circulatory System.	22 23 23 23 23 25 25 25 25 25 25 25 25 25 25 25 25 25	2.65
Persons	Diseases of the Nervous System.	1.42 1.27 1.25 1.25 1.36 1.83	1.85
1,000	Developmental Diseases.	1.29 1.02 1.56 1.10 1.16	1.54
per	Tuberculosis all forms.	0.95 0.85 1.13 0.92 0.92 1.00	0.89
Mortality	Constitutional Diseases.	2.04 2.136 2.157 1.94 1.62 1.83	2.08
Mor	Seven Zymotic Diseases	0.00 0.00 0.00 0.00 0.00	0.21
	Adults over 65 years.	4.30 5.64 5.57 4.57 4.94 5.81	6.19
	I to 5 Years.	0.49 0.19 0.19 0.17 0.019 0.00	0.42
	Children under I year.	1.10 0.82 0.82 0.69 0.58 0.58 0.58 0.56 0.56	0.91
	Birth-rate.	15.41 10.71 14.78 11.32 13.58 10.92 11.63	13.97
	DISTRICTS	Huddersfield Township (with Infirmary and Nursing Homes and Maternity Home)	Total for Borough, 1928

The above figures include persons belonging to Huddersfield who died outside the Borough classified to the localities in which they previously resided.

TABLE VIII.

infectious diseases notified under the 64th clause of the Huddersfield Improvement Act, 1880, or found through official enquiries, during the four quarters of the 52 weeks of the year 1928. Cases of

A Cases of Small Pox, Scarlet Fever, Typhoid, and Typhus Fever.

Cases ber Admitted Hospital Total dea Boron Cases bear Admitted Hospital Boron Deaths in Cases hear Hospital dea Hospital Hospital Hospital Hospital Hospital Hospital Hospital Hospital	3 3 232 229 117 114 3 3 3 15 13 15 13	935 939
Cases bear Admitted Hospital Total dea Boron Deaths in Pospital Hospital Ho	86 232 229 3 441 3 3 3 3 15	925 939 9 573
Cases ber Admitted Hospital Total dea Boron Cases bear Admitted Hospital Boron	86 232 229 3	935 939
Cases ber Admitted Hospital Total dea Boron Deaths in l Cases bean Admitted Hospital	86 232 229 3	935 939
Cases be Admitted Hospital Total dea Boron Deaths in I Cases bean Admitted Hospital	86 232 229 3 3 3 3	92 935 939
Cases her Admitted Hospital Total dea Boron Deaths in l	86	995
Cases her Admitted Hospital Total dea Boron Deaths in l	86	995
Onses her Admitted Hospital Poron Boron	: : : : : : : : : : : : : : : : : : :	
Onses hese benimb A naidso H naidso T	≈9° :	
Onses he		92
	≈ × × :	
		9.4
Deathsin	::	c)
Total der Borot	::::	
estimbA stiqsoH	25 45 4 :	8.4
Cases he	27 56	89
mi sdiasd	::	CI
Total designation	::::	:
Admittee RidsoH	. 355	150
Cases he	65 :	155
	ever fever fever	Totals .
	Cases he	Admitted

B Other Diseases.

	1st Qu	1st Quarter.	2nd Q	2nd Quarter.	3rd Qu	3rd Quarter,	4th Q	4th Quarter.	TOT	FOTAL.
	Heard of.	Heard of. Hospital.		Hospital.	Heard of.	Heard of. Hospital. Heard of. Hospital.	Heard of.	Heard of. Hospital. Heard of. Hospital.	Heard of.	Hospital.
Diphtheria Puerperal fever Erysipelas. Diarrhœa (in children under 5 years) Ophthalmia Neonatorum Cerebro-Spinal Meningitis Polio-Myelitis	69 : 1 : 1 : 1 : 1 : 1 : 1 : 1 : 1 : 1 :	23 : : : : : :	86-0-4:::	00 : : : : : :	12 01 00 01 to :- :	98 : : : : : : :	23: 5: ::	00 : : : : : :	4 6 6 6 6 6 6 6 6 6 6 6 6 6 6 6 6 6 6 6	

TABLE IX.

Birth-rate, Death-rate, and Analysis of Mortality during the Year 1928.

(Provisional figures. The rates for England and Wales have been calculated on a population estimated to the middle of 1928, but those for the towns have been calculated on populations estimated to the middle of 1927. The mortality rates refer to the whole population as regards England and Wales, but only to civilians as regards London and the groups of towns).

	RATE PER 1,000	000		ANNI	ANNUAL DEATH-RATE PER 1,000 POPULATION	TH-RATE	PER 1	,000 P	PULATE	0 N.		RATE PER 1,000 BIRTHS	THE	PER OF TOT	PERCENTAGE OF TOTAL DEATHS	H.S.	
	POPULA TION.	TLA-		.1	,xo		.13	-8u	. si	. 62	.9	Diarrhea	Total	Certified by		191 .M.	89
	Live Births.	stills.	Causes.	Enteric Feve	d-llem8	Measles	Scarlet	Coug	Dipther	Lugaen	Violene	ST IS	under One Year.	Registered Medical Practitioners.	Inques	Certific Coron after I No Inq	Uncerti Caus of Des
England and Wales	16.7 0.70	0.70	11.7	0.01	0.00	0.11	0.01	0.07	90.0	0.19	0.53	7.0	65	6.06	6.7	1.4	1.0
107 County Boroughs and Great Towns including London	16.9	16.9 0.70	11.6	0.01	0.00	0.15	0.03	0.09	0.09	0.17	0.48	9.6	70	91.0	6.5	1.9	9.0
156* Smaller Towns (1921 Adjusted Populations 20,000—50,000)	16.6	0.73	10.6	0.01	0.00	0.08	0.02	0.06	0.08	0.21	0.41	10.2	67	92.6 88.7	5.7	3.7	0.0

* By the union of Morecambe M.B. and Heysham U.D. on the 1st October, 1928, the number of Smaller Towns is increased to 156.

This Table has been kindly furnished by the Registrar General of Births, Marriages, and Deaths.


TABLE X.

RETURN SHOWING THE WORK OF THE DISPENSARY DURING THE YEAR 1928.

	AL.		Children	la la	Children. M. F. 29 22 13 12	Children. M. F. 29 22 13 12 —	Children. M. F. M. F. 29 22 13 12 - 5 - 6	Children. M. F. 3.29 2.22 1.3 1.2 5.5 5.5 5.5	Children. M. F. M. F. 13 12 22 13 12 13 12 13 12 13 12 11 13 12 11 13 12 11 13 12 11 11 11 11 11 11 11 11 11 11 11 11	ildre	Children. M. F. M. F. 1
	TOTAL.	Adults.	F	. 4 64	-	11	1	m	_	4	100
		A	1	E 2		11.	-	7		23	190
1	ARY.	Children.	ja ja	16	1	11-	7	4	c	1	55
	LMON.	Chil	>	3 50	1	11-	1	-	c	1	54
	NON-PULMONARY.	Adults.	[in	15	1	111		-			4
	N	Ad	M.	=-		11-		1	0		36
		Children.	F.	9 6		4	Ì	-	12		59
	NARY.	Chile	M.	1101		70 4		1	00		28.0
	PULMONARY.	Adults.	E.	49		111		ಣ	4	1	142
		Αd	M.	52		111		1-	1		154
	4	DIAGNOSIS.		A.—New Cases examined during the year (excluding contacts) :— (a) Definitely tuberculous (b) Doubtfully tuberculous (c) Non-tuberculous	Z	(a) Definitely tuberculous (b) Doubtfully tuberculous (c) Non-tuberculous	C.—Cases written off the Dispensary	(a) Cured (b) Diagnosis not confirmed or non-tuberculous (including con-non-non-non-non-non-non-non-non-non-	tion of cases notified in error)	D.—NUMBER OF PERSONS on Dispensary Register on December 31 st .	

49


10m Dental	ispensary	ith medical	ants 91	v Tuhon	92 ··· sə	s or Health hispensary 1387		sputum, &c., 148		on Dis-	273	on the	
9. Number of patients to whom Dental	connection with the Dispensary	10. Number of consultations with medical	(a) At Homes of Applicants (b) Otherwise	11. Number of other visits by Tubor	culosis Officers to Homes	12. Number of visits by Nurses or Health Visitors to Homes for Dispensary purposes	13. Number of	imens of ed	connection with Dispensary work	14. Number of Insured Persons on Dis- pensary Register on the 31st	December	15. Number of Insured Persons under Domiciliary Treatment on the 31st December	16. Number of reports received during the year in respect of Insured Persons:— (a) Form G.P. 17
556		12		49	73		4	1369		1	T		1 1
1. Number of persons on Dispensary Register on January 1st, 1928	2. Number of patients transferred from	of "cases returned "lost sight	3. Number of patients transferred to other areas and cases "lost sight		4. Died during the year	5. Number of observation cases under A (b) and B (b) above in which period of observation exceeded	2 months	6. Number of attendances at the Dis- pensary (including Contacts)	7. Number of attendances of non-pul.	stations for treatment or super-	Number of attendances at General	Hospitals or other Institutions approved for the purpose, of patients for	



		Oheamra		Pulmonary Tuberculosis	4	on-Pulmonary Tuberculosis.	
		tion.	"Sana- torium" Beds.	"Hospital" Beds.	Disease of Bones and Joints	Other Conditions.	Total.
:	:	1	15	5	4	-	
 :	:	1	10	જા	+ 4		3 3
:	:	9	. 10	1	16	# o	7 4
:	:	7	35	4	2	0	40

Return showing Extent of Residential Treatment during the Year 1928 (B)

			Institutions on Jan. 1.	Admitted during the year.	Discharged during the year.	Died in the Institutions.	In Institutions on Dec 31
	stin	M.	12	35	28	60	16
Number of Patients	₽¥	~	10	35	31		
	-bli	M.	15	26	21		14
	CI	F.	14	24	17		61 00
	st.	M.	1				20
Number of Observed	Inp	1			1	1	1
Cases	V	표	1	22	2		
	-bli	M.	1	13	12		0
	LG CP	F	1	13	14		77
	E	1-			11	1	1
	Total		53	148	125	10	1



RETURN SHOWING THE IMMEDIATE RESULTS OF TREATMENT OF PATIENTS AND OF OBSERVATION OF DOUBTFUL CASES DISCHARGED FROM RESIDENTIAL INSTITUTIONS DURING THE YEAR 1928.

Condition at time of discharge.		:		No material improvement	Died in Institution	:	:	No material improvement	Died in Institution		:	No material improvement	Died in Institution	:	:	No material improvement	Died in Institution	or Arrested	:	No material improvement	Died in Institution	or Arrested	:	No material improvement	Died in Institution	Quiescent or Arrested	:	No material improvement	Died in Institution	Quiescent or Arrested		No material improvement	Died in Institution		Tuberculous	Non-tuberculous	
		1	:	1	:	1	1	:	:	:	:	:	:	:	:	:	:	1	-	:	-	:	:	:	:	:	:	-	:	1	:	:	1		:	:	
Pa	M.	1	1	1	1	-	1	1	1	1	-	-	67	1	-	1	1	1	1	1	1	1	1	1	1	1	1	1	1	1		1	1	2	-	1	
Under 3 months.	E.	-	33	1	1	1	1	1	1	1	-	3		1	1	1	1	1	1	1	1	1	1	61	1	1	1	1	1	1	1	1	1	Under 1 week.	-	-	
es %	G.	-	67	1	-	1	1	1	1	1	1	1	1	1	1	1	1	1	1	1	1	-	1	1	-	1	1	1	1	1		-	-		1	1	
3-6	M.	63	-	1	1	63	1	1	1	-	10	-		1	1	1	1	1	1	1	1	1	1	1	1	-	1	1	1	1	1	1	1	1-2	1	-1	
months.	12.	3	-	1	-	9	1		1	1	1	1	1	1	1	1	1	1	1	1	1	1	1	1	1	1	1	1	1	1		1	1	1-2 Weeks.	-	-1	
ps.	Ch.	œ	00	1	1	1	1	1	1	1	1	1	1	1	1	1	1	1	1	1	1	9	1	-	1	-	1	1	1	00	1	1	1	ks.	1	1	
6-12	M.	67	1	1	1	1	01	1	1	1	G1 .	1	1	1	-	1	1	1	1	1	1	1	1	1	1	-	1	1	1	1		1	1	2.4	1	1	
months	E	-	1	1	1	61	61	1	1	1	1	1	1	1	1	1	1	1	1	1	1	01	1	1	1	1	1	1	1	1		1	T	weeks.	1	1	
	Ch.	9	1	1	1	1	1	1	1	1	1	1	1	1	1	1	1	1	1	1	1	1	1	1	1	1	1	1	1	1		1	1	99	1	0.1	
More	M.	1	i	i	1		1	ì	i	1	1	-	1	1	1	i	1	-	I	1	i	1	1	1	1	1	1	Ī	1	1	ì	1	1	Mor 4 w	1	1	
More than 12 months.	F. Ch.	1	1	1	1		1	1	1	1	1	1	1	I I	-	1	1	-	i	i	1		1	1	- 1		i	1	1	1	1	1		More than 4 weeks.		-	
	Total.	- 25	- 10	-	-	=	4	1	1	- 1	- 10	9	03	1	67	1	-	5 7	1	-	1	- 10	-	61	-	1 4	1	1	-	4	-	-	-		10 11	14 17	




TABLE XIIIa.

PULMONARY TUBERCULOSIS,

Annual Return showing in summary form the condition of all Patients whose case records are in the possession of the Dispensary at the end of 1928, arranged according to the years in which the patients first came under Public Medical Treatment for pulmonary tuberculosis, and their classification

as shown on Form A.

		Condition		Ä		AE	Dise	É	8	NDITION N	0	VED FROM		DE	TOTALS	
		Condition at the time of the last reco	Return relates.		Discharged as cured.		Disease arrested.		arrested.	CONDITION NOT ASCERTAINED DURIN		HOST SIGHT OF OR OTHERWISE REMOVED FROM DISPENSARY REGISTER		DEAD.	ALS	
		the last re	to which tes.	Adults	Chil- dren.	Adults.	Child- dren.	Adults.	Chil- dren.	INED DUR		WISE RE-	Adults.	Chil. dren.	:	
		prose	the		F.M.F.		F.M.F.	M.	FÄF	ING		8.R	M.	FE	1 ::	
		sunil	Class T.B. M	97	13 13 7	99	33	25	16 6 8		1	59	1	010100	262	
Pre			Group 1.	-	0 61	4		7	-		1	70	-	3 00	36	_
vious	Class	-	Group 2.		1111	-	1,00	14	9		1	-	14	28 1-	69	-
Previous to 1926.	T.B.	-	Group 3.		1111		1111	1	1111		1	67	1		181	
36.	Plus.	-(Total (Class Total T.B. Plus		1 1 m	1	9	.0	1-1		1	14	H C	1 8 8		
-			im .H.T assi)	1111		9 4	+ ;	17 19	מ	1	93		~	-	901
	-		.I quork		1111		111		1 - 5		1	0	0	15	-	ري ري
1926.	Class T D	00000	.2 quori	0	1111		111	1	40		1	1	4	60		30 17
100			froup 3.	o	1111		TII	T	0101		-		-	D 10	1	
	Dive	Ins	otal (Class T.B. plus).	T	111	1	1-1-1	1	11 9	1		-	13	131	T	82 8
_		T. L.	naim .H.T eas	G	111		111	1	13	6			13	0 % 61	21	88 34
		0	'I dno.	es	111	1	111	1	9 %			1	2	L 00	1	4 30
200	3	Class T.	'Z dno.	C,	111	1	111	1	62				4	4 7 8		112
		B. plus.	g dno			1		1	1.1				1 10	25		92
			tal (Class T.B. plus).			1		1	9 11 6 23	12		1	14	11	- 1	75
		'sr	mim .H.T saa			1	1111	-	8 7			11	1		11	16
	-	Class	.1 quo		111	1	1111	1	00 4	11			4	9	11	23
	1928.	T.B.	.2 que		1111	1			01-	11		1	63	50 50	1-	16
		plus.	asaiO) Is		1	1		11	17	11		1	7	11 9	-	55
		1	T.B. plus).		1	-			1							




TABLE XIIIb.

NON-PULMONARY TUBERCULOSIS.

of the Dispensary at the end of 1928, arranged according to the years in which the Patients first came under Public Medical Treatment, and their classification as shown on Form A. Annual Return showing in summary form the condition of all Patients whose case records are in the possession

	Total.	11111	1111	4 14 14 14	1	1	12	8-148	64
	.sbnsti Glands.	1111	1111	01401	1	1	60	1111	=
1928.	Other Organs.	11111	1111	01 -01	1	1	4	- 01 -	13
	.lanimobdA	1111	1111	-0120	1	1	-	01-01	23
	Bones and Joints.	1111	1111	L 70 03 4	1		4	-	17
	Total.	1111	1111	6 111 10 110	1		19	0.440	69
	abnali Glanda	1111	1111	61 70 60 70	1		57	11111	20
1927	Other Organs.	1111	1111	1 - 2	1	1	10	1-6-	13
	.lanimobdA	1111	1111	- cc 4 c1	1	1	10	- 6	21
	Bones and Joints.	1111	1111	00 00 01 01	1	1	4		15
	Total.	1111	1 2 6 9	€ H € 2 4	1	1	33	4444	11
93	Peripheral Glands.	1111	1 1 9 2 2		1	1	18	1111	33
1926.	Other Organs.	1111	1-11		1	1	7.0	01-	13
	.lanimobdA	1111		-	1	1	9	01 01 01 00	18
	Bones and Joints.	1111	2	01 -01	1	1	4	11	13
6.	Total.	21 22 27 20	11 10 17 12	6 6 7 11	1	1	22	141	198
to 1926.	Peripheral Glands.	28 41 41	-01-1-	21	1	-	9		69
	Other Organs.	27		1 2 1 1	1	1	67	1-1-1	16
Previous	.lanimobdA	4470	1 2 2 1		1	1	oo	1111	32
	Bones and Joints.	10 9 7	0,70,80	10 2 2 2		-	9	- 67	81
	ord	E E E	F.E.E.	M. F.		ING	SR	F.E.E.	:
	the last recto which the	Adults. Chil-dren.	Adults. Children.	Adults. Chil-dren.	PULMONARY	INED DUR	WISE RE-	Adults. Chil- dren.	:
	Condition at the time of the last record made during the year to which the Return relates.	Discharged as cured.	Disease arrested.	Disease not arrested.	TRANSFERRED TO PULMO	CONDITION NOT ASCERTAINED DURI	LOST SIGHT OF OR OTHERWISE RE- MOVED FROM DISPENSARY REGISTE	DEAD.	Totals
	Cond		ALIVE.		TRANS	CONDI	LOST S MOVED		

