[Report 1963] / Medical Officer of Health, Harlow U.D.C.

Contributors

Harlow (England). Urban District Council.

Publication/Creation

1963

Persistent URL

https://wellcomecollection.org/works/jw9cvuqp


License and attribution

You have permission to make copies of this work under a Creative Commons, Attribution license.

This licence permits unrestricted use, distribution, and reproduction in any medium, provided the original author and source are credited. See the Legal Code for further information.

Image source should be attributed as specified in the full catalogue record. If no source is given the image should be attributed to Wellcome Collection.






THE HEALTH OF HARLOW

IN THE YEAR

1963





THE HEALTH OF HARLOW in the year 1963

being the

ANNUAL REPORT

of the

MEDICAL OFFICER OF HEALTH

Incorporating the Report of the Chief Public Health Inspector



THE STATE OF TARREST WINDS SEE SEE

off world

ANNUAL REPORT

101175

RELIGIO MADIENO MADIENTE

Instrumental the Report of the Prior Public Health Torpose

INDEX

Public Health Committee							7
Staff of the Public Health Departn	nent						8
Preface							9
SECTION A — Services provide	ed by Ha	rlow U	rban l	Distric	t Coun	cil	
Administration and personnel							14
Comments on vital statistics							14
Comments on communicable	diseases						16
Problem families							17
Care of old people							17
Medical examination of Council	cil staff						17
Health education							17
New legislation							18
Sanitary circumstances and ins	spections						19
Water supply	-						19
Swimming baths							19
Sewerage							20
Housing							20
Food							20
Milk and dairies	***						21
Prevention of atmospheric	c pollutio						21
Petroleum installations	*						22
Rodent and pest control							22
			y Cou	ncil of	Essex		
SECTION B — Services provide I — Services under Part III of the	d by the	County					
SECTION B — Services provide	d by the	County Health					24
SECTION B — Services provide I — Services under Part III of the	d by the National	County Health	n Servi	ce Act	, 1946		24
SECTION B — Services provide I — Services under Part III of the Harlow Health Area Sub Care of mothers and your Midwifery	d by the National Committing childre	County Health	Servi	ce Act	, 1946 		24 25
SECTION B — Services provide I — Services under Part III of the Harlow Health Area Sub Care of mothers and your	d by the National Committing childre	County Health	Servi	ce Act	, 1946 		24 25 25
SECTION B — Services provide I — Services under Part III of the Harlow Health Area Sub Care of mothers and your Midwifery	e National Committing childre	County Health	Servi	ce Act	, 1946 		24 25 25 25
SECTION B — Services provide I — Services under Part III of the Harlow Health Area Sub Care of mothers and your Midwifery Health visiting Home nursing Vaccination and immunization	e National e-Committing childre	County Health ee in 	 	 			24 25 25
SECTION B — Services provide I — Services under Part III of the Harlow Health Area Sub Care of mothers and your Midwifery Health visiting Home nursing	e National e-Committing childre	County Health ee in 	Servi	Act			24 25 25 25
SECTION B — Services provide I — Services under Part III of the Harlow Health Area Sub Care of mothers and your Midwifery Health visiting Home nursing Vaccination and immunization	e National e-Committing childre	County Health ee in 	Servi	Act			24 25 25 25 25
SECTION B — Services provide I — Services under Part III of the Harlow Health Area Sub Care of mothers and your Midwifery Health visiting Home nursing Vaccination and immunization of illness, care	National Committing childre	County Health ee en er-care	Servi	ce Act			24 25 25 25 25 26
SECTION B — Services provide I — Services under Part III of the Harlow Health Area Sub Care of mothers and your Midwifery	National Committing children	County Health ee en er-care	Servi	ce Act			24 25 25 25 25 26
SECTION B — Services provide I — Services under Part III of the Harlow Health Area Sub Care of mothers and your Midwifery	e National e-Committing childre ation e and afte cation Ac	County Healthee n er-care t, 1944	Servi	ce Act			24 25 25 25 25 26 26
SECTION B — Services provide I — Services under Part III of the Harlow Health Area Sub Care of mothers and your Midwifery	National Committing children	County Health ee n er-care et, 1944	Servi	ce Act			24 25 25 25 25 26 26
SECTION B — Services provide I — Services under Part III of the Harlow Health Area Sub Care of mothers and your Midwifery Health visiting Home nursing Vaccination and immunizate Prevention of illness, care Domestic help service II — School Health Service—Edu School population School medical inspection	National Committing children	County Health ee n er-care et, 1944	Servi	ce Act			24 25 25 25 25 26 26 26
SECTION B — Services provide I — Services under Part III of the Harlow Health Area Sub Care of mothers and your Midwifery	e National e-Committing childrender ation and after cation Acceptation	County Healthee	Servi	ce Act			24 25 25 25 26 26 26 26 26
SECTION B — Services provide I — Services under Part III of the Harlow Health Area Sub Care of mothers and your Midwifery	e National c-Committing childrend ation and after cation Action	County Health ee n er-care et, 1944	Servi	ce Act			24 25 25 25 26 26 26 26 26 27
SECTION B — Services provide I — Services under Part III of the Harlow Health Area Sub Care of mothers and your Midwifery	e National o-Committing childrend ation and after cation Action	County Health ee n er-care et, 1944	Servi	ce Act			24 25 25 25 26 26 26 26 26 27 27
SECTION B — Services provide I — Services under Part III of the Harlow Health Area Sub Care of mothers and your Midwifery	e National c-Committing childrend ation and after cation Action	County Healthee	Servi	ce Act			24 25 25 25 26 26 26 26 27 27 27
SECTION B — Services provide I — Services under Part III of the Harlow Health Area Sub Care of mothers and your Midwifery	e National c-Committing childrend ation and after cation Action	County Health ee in er-care et, 1944	Servi	ce Act			24 25 25 25 26 26 26 26 27 27 27 27 28
SECTION B — Services provide I — Services under Part III of the Harlow Health Area Sub Care of mothers and your Midwifery	e National o-Committing children ation and after cation Ac	County Health ee n er-care t, 1944	Servi	ce Act			24 25 25 25 26 26 26 26 27 27 27 27 28 28

Digitized by the Internet Archive in 2017 with funding from Wellcome Library

SECTION C — Statistics

Gener	al data									32
Popula	ation									32
Births										32
Still b	irths by	cause,	place	of confi	nemen	t and p	parity			33
Death	s-gener	al								34
Death	s by cau	ise								35
Cause	s of dea	ths of	infants							36
Comm	nunicable	e diseas	ses (ex	cept tub	perculo	sis)				37
Comn	nunicable	e diseas	ses—tu	berculo	sis					38
Sanita	ry circu	mstanc	es and	inspec	tions					38
V	Vater									38
S	wimmin	g and p	addlin	g pools						39
S	ewerage	2.030(0.000)								39
H	Iousing									39
F	ood									40
N	filk supp	oly								40
A	tmosph	eric cor	ndition	S						43
P	reventio	n of at	mosph	eric pol	lution					43
R	codent c	ontrol								44
F	actories									44
S	ummary	of oth	er wor	k						45
Count	y Counc	il heal	th serv	rices						46
A	nte-nata	l clinic	cs							46
C	hild wel	fare cl	inics							46
N	1othercr	aft and	relaxa	tion cla	asses					46
N	lidwifer	y and h	ome n	ursing						46
H	lealth vi	siting								46
I	mmuniza	ations (other t	han B.	C.G.)					46
	.C.G. va									47
N	lumber	of staff	exam	ined by	y Assis	tant C	ounty	Medica	1 Office	

Appendix (inserted in pocket in back cover)
Outbreak of typhoid fever connected with corned beef

SECTION C -- Statistics

il births by cause, place of confinement and po-	

Appendix (interted in pocket in back coset)

Distributals of typical favor connected with cosmid heat

PUBLIC HEALTH COMMITTEE

as on

31st December, 1963

Chairman:

Councillor J. S. HIDE

Vice-Chairman:

Councillor A. F. SMITHERS

Members:

Councillor J. H. AXFORD

Councillor Mrs. M. BACH

Councillor Mrs. A. J. GARNER

Councillor C. JACKSON

Councillor R. J. MALSTER

Councillor A. A. SEAR

Ex-Officio Members:

Councillor R. J. WARD, J.P.

Chairman of the Council

Councillor Mrs. S. ANDERSON

Vice-Chairman of the Council

STAFF OF THE PUBLIC HEALTH DEPARTMENT

Medical Officer of Health:

I. ASH, M.D., D.P.H. *

Deputy Medical Officer of Health:

L. S. FRY, M.D., D.P.H. (to 31.3.63)

A. G. POULSEN-HANSEN, M.D., D.P.H., D.T.M.&H. (from 1.4.63) †

Office: Town Hall, Harlow, Essex.

Telephone: Harlow 21031

Chief Public Health Inspector: H. L. Hughes, D.P.A., M.A.P.H.I., M.R.S.H., (1),

(2), (3)

Deputy Chief Public Health S. A. I

Inspector:

S. A. EADE, M.A.P.H.I., M.R.S.H., (1), (2), (3), (4),

(5)

Public Health Inspector: W. WOOD, M.A.P.H.I., (2), (3), (6)

Public Health Inspector: M. R. RUOCCO, M.A.P.H.I., M.R.S.H., (1), (2), (3)

Chief Clerk: Miss A. E. A. ROTHWELL

Personal Administrative Assistant

to Medical Officer of Health: N

Mrs. M. HARGREAVES

Clerk: Miss M. Powell (to 26.8.63)

Mrs. G. VINE (2.9.63—17.12.63)

Clerk / Telephonist: Miss S. BIGGADIKE

Clerk/Typist: Miss J. RODWELL

- * Also Area Medical Officer and Divisional School Medical Officer, Essex County Council.
- † Also Assistant County Medical Officer, Essex County Council.
- (1) Certificate of the Royal Society of Health and Public Health Inspectors Examination Joint Board.
- (2) Royal Society of Health (Meat and Other Foods) Certificate.
- (3) Diploma of the Royal Society of Health for Smoke Inspectors.
- (4) Certificate in Sanitary Science, Royal Society of Health.
- (5) Diploma in Hygiene, Royal Institute of Public Health and Hygiene.
- (6) Sanitary Inspectors' Certificate, Royal Sanitary Association of Scotland.

MADAM CHAIRMAN, LADIES AND GENTLEMEN,

Since my first annual report, I have several times changed the lay-out and contents of subsequent reports in an effort to make them both more interesting and easier to read. The present report is set out on similar lines to its predecessors but, although it deals mainly with the services provided by the Urban District Council, it contains more information than previously about the health services administered by the County Council, because it covers the first full calendar year of the administration of the Harlow Health Area. Health is indivisible, and, to give a complete picture of it the part played by other agencies—the County Council, general practitioners, hospitals etc.—must be included.

I have commented in the past on the fact that most people become aware of the existence of the public health service only during a crisis. Such an occasion was the outbreak of typhoid fever in June, and, although its extent and severity were limited, the work of the Public Health Department was given prominent publicity in the press and on the air, not only in this country but also abroad. On the whole, the public is far more interested in illness than in health as is shown by the great popularity of press articles and programmes on the radio and television, all dealing with human ailments. The exaggerated praise lavished on me and my staff for the handling of the typhoid outbreak contrasts curiously with the indifference normally shown to the day to day work of public health officers throughout the country. Perhaps it is a measure of the success of the public health service that the safety of water, milk and food, the absence of serious epidemics and the steady and continuous improvement in the health of the people are taken for granted without a thought being given to all the effort and relentless but unspectacular work that goes towards achieving these results.

Apart from the outbreak of typhoid fever, the year 1963 was notable for the very high incidence of dysentery. This was not confined to Harlow but affected the whole country. However, because of the apprehension about typhoid and the erroneous assumption made by many people that diarrhoea was a principal symptom of this disease, many more people in Harlow consulted their doctors than would have done otherwise, and consequently a far greater number of cases of dysentery came to light. As the outbreak of dysentery started at the same time as that of typhoid and continued for some weeks, the resources of the Public Health Department were stretched to near breaking point. Events have belied the belief held in some quarters that the prevention and control of infectious diseases is no longer an important part of the work of a medical officer of health.

My remarks in last year's report about the relation between smoking and lung cancer were received with a certain amount of hostility from persons to whom the truth on this subject is painful. Some even tried to read into it words different from those actually said. I make no apologies for drawing the attention of the members of the Council and the public to the problem again. Although the general mortality in 1963 was lower than in the year before and the deaths from all forms of cancer fell, the number of deaths from lung cancer increased and more young people died from this disease. The year under review saw the publication of the report "Smoking and Health" by the United States Department of Health, Education and Welfare. This report is based on evidence submitted by nearly 200 individuals, groups and institutions, and on about 1,000 published papers on the subject. The conclusions are similar to those of the Royal College of Physicians,

namely that "cigarette smoking is a health hazard of sufficient importance to warrant appropriate remedial action". The main argument of the tobacco manufacturers and people who do not accept the overwhelming evidence against cigarettes is that the causative agent of lung cancer has not yet been isolated and identified. Perhaps they could learn a lesson from history. In 1854 when an epidemic of cholera broke out in London, John Snow, a physician, showed by simple, careful epidemiological observation that water was responsible for the spread of the disease. The existence of bacteria was not yet known in those days and it was 29 years before the vibrio of cholera was discovered by Koch in 1883; yet sanitary reforms were not held up until there was conclusive evidence that polluted water caused cholera and other diseases, and the authorities embarked on a programme of improving the water supply and sanitation on the basis of the circumstantial evidence before them. Research nowadays proceeds at a much quicker pace than 100 years ago but, even so, at the current rate of mortality a mere 10 years will see over 270,000 deaths from lung cancer in England and Wales unless drastic steps are taken to prevent this destruction of life.

The 1961 census figures for Essex, published in 1963, throw an interesting light on the structure of the population of Harlow and on social conditions in the town. Comments on the population are made in the appropriate section of the report; here I want to mention only one aspect of the social conditions. Although in many respects things were better in Harlow than in most towns, for instance only two households were sharing dwellings and not having exclusive use of stove and sink, the density of occupation of dwellings was the highest in the county. The average number of persons per room was 0.83 in Harlow compared with 0.68 in the whole county and 0.69 in the aggregate of municipal boroughs and urban districts. These figures confirm what has been known for some time, namely that in many cases houses are overcrowded, though the overcrowding is not so bad as to reach the limits laid down by law.

The non-census statistics included in this report show a very satisfactory general mortality figure and a record low infant mortality rate. The latter has been steadily declining since 1956 except for a fortuitous rise in 1961. In addition to the usual annual statistics the report contains for the first time an analysis of perinatal deaths. The vital statistics indicate broadly a good state of health of the population, and this is to a great extent due to the close co-operation between all the branches of the health service. The Porritt and Gillie reports published in 1963 aim at achieving conditions in the health service many of which have prevailed in Harlow since the early days of the town and of which everybody concerned can be justly proud.

The general medical and dental practitioners continued to render good service to the community. However, the demand of a rapidly growing population on the limited number of hospital beds, which has remained the same for years, often resulted in great difficulty in securing the admission of patients. This applied particularly to chronic and geriatric cases. Even for appointments with some consultants people had to wait for months, despite the fact that an out-patients department has been in existence in Harlow since 1961.

To conclude, I must place on record my appreciation of the splendid work done by all the staff of the Council's Public Health Department and the Area Health Office who were often working under very trying conditions.

I also wish to express my gratitude to all others who helped me throughout the year under review, and particularly to the staffs of the pathological department, St. Margaret's Hospital, Epping and the Public Health Laboratory, Chelmsford, who did a tremendous amount of work for the Public Health Department in connexion with the outbreaks of typhoid and dysentery.

I am.

Your obedient Servant,

I. ASH, M.D., D.P.H.

Medical Officer of Health.

Town Hall, Harlow, Essex. August, 1964.

SECTION A — SERVICES PROVIDED BY HARLOW

URBAN DISTRICT COUNCIL

ADMINISTRATION AND PERSONNEL

Dr. A. G. Poulsen-Hansen joined the department in April. He is employed as part-time Deputy Medical Officer of Health for Harlow and Epping U.D.Cs. and Epping and Ongar R.D.C. (36% of whole-time) and Assistant County Medical Officer in the Harlow Health Area (64% of whole-time).

The post of Senior Additional Public Health Inspector was re-designated as Deputy Chief Public Health Inspector. The holder, Mr. S. A. Eade, who in the previous year had passed the intermediate examination in bacteriology, has now gained the Certificate in Microbiology of the Battersea College of Technology.

There were two changes in the clerical staff.

On 25th October, the department moved to the new Town Hall building. Although this provides accommodation incomparably better than at Netteswell Hall, the Public Health Department and Area Health Office are spread over one entire floor and part of two others, which is most inconvenient. Moreover, some sections are already becoming overcrowded.

COMMENTS ON VITAL STATISTICS

Population

The Registrar General's estimate of the mid-year population was 61,140 which is 2,960 more than at the corresponding time in 1962. This is the smallest annual increase since separate statistics were first kept for Harlow as an independent authority. It will also be seen from the table below that the proportion of the total increase due to the excess of births over deaths is much greater than in previous years, and the proportion attributable to migration is consequently smaller.

	1959	1960	1961	1962	1963
Population	45,250	49,000	54,340	58,180	61,140
Numerical increase	4,360	3,750	5,340	3,840	2,960
Percentage of increase due to natural increase	26.6	31.4	24.4	34.0	42.9
Percentage of increase due to migration	72.4	68.6	75.6	66.0	57.1

The latest census figures, although over two years old, are nevertheless of considerable interest and some still apply. They show that the mean age of the population of Harlow was 26.3 years (median age 26.5 years); 36.9% of the residents were under 15 years of age compared with 22.8% for England and Wales. There were 1,852 persons over 65 years old (666 males and 1,186 females) and they constituted 3.4% of the total population of the town. (England and Wales: 12%).

Births

The decline in the Harlow birth rate continued whilst that for England and Wales showed a further increase.

1959	1960	1961	1962	1963
29.8	27.8	27.6	26.6	24.6
19.1	17.8	17.6	17.0	18.2
d 16.5	17.1	17.4	18.0	18.2
	29.8 19.1 d	29.8 27.8 19.1 17.8 d	29.8 27.8 27.6 19.1 17.8 17.6 d	29.8 27.8 27.6 26.6 19.1 17.8 17.6 17.0

There were 1,505 live births which, related to an increased population, gave a rate of two per 1,000 lower than in 1962. For the first time in the history of the town the number of births was lower than in the preceding year. The percentage of illegitimate births remained unaltered and was again very much lower than in England and Wales as a whole.

With the increased pressure on hospital beds, a larger proportion of confinements took place in the home. Of the 1,526 births (including still births) 760 were domiciliary, equivalent to 49.8% of all births, and 766 (50.2%) were institutional. The corresponding proportion for the previous year was 46% and 54%. The number of women confined in hospital who were discharged before the tenth day was 233 (30.4%) compared with 178 (22.0%) so discharged in 1962.

There were 104 infants (93 live and 11 still born) who were premature, inasmuch as their weight at birth was five and a half pounds or less. Their place of birth and mortality are shown below.

Premature Births (5½ lbs. or under)

Place of birth	Still births	Live births	24 hrs.	eaths within 7 days	28 days
Hospital	10	64	3	1	1
Home	1	29	_		_

An analysis of still births according to cause, parity of the mother and booking and place of confinement is given on page 33.

Deaths

During the year under review there were seven fewer deaths than in 1962. The mortality fell to the very low level of 3.8 per 1,000 population. The mean age at death was 60.2 years (median age 69.6 years), with men dying at a younger age (mean 56.7 years, median 58.5 years) than women (mean 64.7 years, median 73.7 years).

An abridged table of the causes of death is on page 35.

Diseases of the heart continued to be the commonest cause, claiming 60 victims (25.5% of all deaths). Of these 38 cases were due to coronary thrombosis (16.2% of all deaths). The second cause of death in order of prevalence was malignant tumours (23% of all deaths). Deaths from cancer of the lung increased from 15 in 1962 to 17 in 1963; three of the deceased were under 40 years of age. There were 17 violent deaths, six more than in the previous year. Suicides accounted for half of this increase, having risen from three in 1962 to six in 1963.

The number of deaths of infants under one year of age dropped from 23 in 1962 to 14 in the year under review. The causes of death and the age distribution are shown on page 36. Most of the deaths were due to prematurity and congenital malformations and took place within the first seven days of the infants' life. The mothers of six of the eight infants who died in the early neonatal period were booked and delivered in hospital. In the remaining two cases, one infant was born at home but transferred to hospital immediately, the other one was born in hospital to which the mother, who had been booked for home confinement, was admitted because of complications in labour.

The place of death of the 235 persons of all ages who died in 1963 was as follows:

In hospital	139
At home	93
At work	1
Road/seashore	2

Fifty-two cases were referred to the Coroner (20 by hospitals and 32 by general practitioners).

COMMENTS ON COMMUNICABLE DISEASES

Typhoid fever is a food-borne disease and outbreaks of it are rare in this country. It is therefore a stroke of irony that one should have occurred in Harlow, where so much effort of the Public Health Department is devoted to achieving high standards of food hygiene. However, as the implicated food was canned abroad and contaminated before the can was opened, no blame can be attached to the food handlers in this town. In fact, had it not been for the satisfactory hygiene in the shop which sold the infected food, the outbreak might have assumed much greater proportions. A full account of the incident was published in the British Medical Journal and a reprint of the paper is appended to this report.

From a public health point of view the control of the outbreak did not present any great difficulty, but in the course of it many lessons were learned in administration and public relations. It was forcibly brought home to all that epidemics can strike unexpectedly at any time and that the staff of the Public Health Department must be prepared to deal with them and have the necessary resources to do so. Fortunately, in Harlow, thanks to the intelligent policy of the Council, there is adequate, well qualified and experienced technical staff with sufficient transport and support from office staff who are provided with modern, time-saving equipment. The fact that the Medical Officer of Health is also Area Medical Officer in charge of County services in the town enabled him to use Health Area staff, both in the direct control of the outbreak and in handling public relations. All this was of very great help in dealing with the outbreak and contributed to the swiftness with which it was brought under control without need for outside help except that of a laboratory.

What has been said also applies to the outbreak of dysentery which ran concurrently with and followed that of typhoid fever. During the whole year 398 cases came to light; some had clinical symptoms, others were found in the course of routine examination of household contacts. In all, 1,622 individuals had 3,251 rectal swabs taken for laboratory examination.

In connexion with the typhoid and dysentery outbreaks 64 persons were excluded from work under the provisions of either the Public Health (Infectious Diseases) Regulations, 1953, or Section 41 of the Public Health Act, 1961. This involved the Council in the payment of £293 5s. 1d. in compensation for loss of earnings.

Large epidemics may be very costly to a local authority who conscientiously exclude from work those people, particularly food handlers, who may be dangerous to the community. One wonders, therefore, whether the law should not be so amended that the financial burden be partly or wholly borne by the Exchequer.

Apart from typhoid and dysentery, there was also a high incidence of measles which had its biennial peak in 1963.

Tuberculosis

The number of new notified cases was only slightly higher than in 1962, but the ratio per 1,000 population remained the same. Fewer known patients came to live in Harlow and the number of known cases leaving the town was also smaller than in the preceding year. This was probably due to a generally decreased migration. Details can be found on page 38.

PROBLEM FAMILIES

During this year the Committee for the Co-ordination of Prevention of Breakup of Families continued to meet regularly. Twelve cases were carried over from 1962 in addition to five new families brought to the attention of the Committee. The cases of nine families were closed, leaving a total of eight cases at the end of the year.

In most instances the factors underlying the conditions of these families were physical or mental ill-health—often both—emotional instability, marital disharmony and environmental handicaps. It is difficult to envisage any substantial long-term improvement in most cases, but with help and support from the various agencies, it is hoped to maintain these families as units within the community.

CARE OF OLD PEOPLE

Whilst the Harlow and District Old People's Welfare Association and other voluntary organisations carried on with their good work, the Harlow Council undertook directly and indirectly two important services for the old people of the town.

One was a holiday scheme for old age pensioners. In the previous year a holiday by the sea was arranged by the Council of Social Service with a grant from the Local Authority. In 1963, the task of organising old people's holidays fell upon the Public Health Department, and 222 persons were sent for a week's stay in Margate. The cost to each was one pound for lodging, full board and transport, the Council paying the rest. The holiday was very successful and much appreciated by the old people.

The second venture was a Meals on Wheels service commenced in September by the W.V.S. on behalf of the Council. The price charged to the aged was 1s. 3d. per meal and the Council paid 1s. 5d. to cover the difference in the cost of the food and for its transport. By the end of the year, 759 hot meals had been distributed and 46 persons had benefited from them.

MEDICAL EXAMINATION OF COUNCIL STAFF

Of the 136 persons examined during 1963 (seven more than during the previous year) 111 were fit and were recommended for admission to the Superannuation and Sick Pay Scheme. Ten persons had defects, mostly colour blindness, which did not make them unfit for employment, but reservations were made as to the type of work for which they were suitable, and two were found to be fit for admission to the Sick Pay Scheme but not for superannuation. Six persons were deferred for further examination and seven were found to be totally unfit for employment.

HEALTH EDUCATION

We have almost reached the limit of possible improvement in health through modification of the environment by means of legislative action. Any further significant advance in public health is only possible through the change of harmful attitudes and habits. As some of these are pleasurable, such as over-indulgence in food and drink, smoking, excessive use of the motor-car at the expense of walking, etc., the public is reluctant to give them up, and it is the task of health education to convince people of the ultimate benefits to them of such action.

Talks, films and discussions on a variety of subjects were given by Public Health Department and Area Health staff to groups at schools, youth centres, clubs for the elderly, etc. With the assistance of the County Health Department, talks on dental health were included in mothercraft courses held by health visitors for expectant mothers.

In order to improve techniques in presentation of health education subjects, a lecture and demonstration on "The Art of Poster Display" was arranged for the staff with the help of the County Health Department. An endeavour will be made to concentrate in future on a particular subject each month, bearing in mind planned national or local campaigns, and to display appropriate posters in the most attractive possible way.

The press is always valuable as the Medical Officer of Health's unofficial agent in health education and public relations in general. In Harlow the co-operation between the Public Health Department and the local papers has always been good, but the outbreak of typhoid fever further strengthened it and showed how frankness and mutual trust is of benefit to everybody concerned. News about the outbreak and advice on preventive action was given to the public in a factual and restrained way, and there is no doubt that this prevented unnecessary anxiety in the community, who willingly submitted to the few restrictive measures which were required at the time.

NEW LEGISLATION

In 1963 Parliament was less concerned with public health legislation than in previous years and only the following two important Acts were passed:

Offices, Shops and Railway Premises Act, 1963.

Nursing Homes Act, 1963.

The first is the more noteworthy of the two. It ensures adequate working conditions and amenities for office staff. The various provisions of the Act will be put into effect by stages.

The Nursing Homes Act deals with the operation and conduct of nursing homes.

A further Act, the enforcement of which was entrusted by the Council to the Public Health Department, is the Animal Boarding Establishment Act, 1963. Strictly speaking it is not public health legislation, since it is concerned with the welfare of animals and takes no account of any inconvenience or nuisance that may be caused to people by the presence of animal boarding establishments in the neighbourhood.

SANITARY CIRCUMSTANCES AND INSPECTIONS

The Report of the Chief Public Health Inspector

Water Supply

Routine sampling of the water supplied to this district by the Lee Valley Water Company is a regular feature of the work of the Public Health Department. A crisis such as occurred in June 1963 shows the necessity for such constant watchfulness. Any outbreak of typhoid fever immediately throws suspicion on the purity of the water supply and this was indeed the case in Harlow. Although prior to the outbreak routine sampling of water from the mains had shown nothing amiss, a large number of water samples were taken for examination by both the company and the public health inspectors as part of the investigation of the outbreak. After the receipt of bacteriological results, all of which were satisfactory, the public could be given the assurance that the water supply was not responsible for the typhoid outbreak and that the boiling of drinking water was not necessary. Throughout the crisis the closest co-operation and assistance was received from the officials of the Lee Valley Water Company and in particular from the chief chemist, Mr. C. E. Harris, and his staff.

A few complaints of abnormal taste or deposit of rust-like matter were received in 1963. The number was less than in previous years, presumably because a new plant installed by the water company for the removal of excess iron came into operation during the year.

The owner of one of the four private wells in the area complained that small fresh water leeches were present in his water supply when it was drawn from the tap. These are not uncommonly found in shallow wells and the person complaining was given advice on how to filter the water to remove these leeches.

Swimming Baths

The number of swimming baths in the district was nine. Eight were school pools and of these six were of the outdoor teaching type. The Council's swimming bath continued to attract a large number of people, particularly children.

The purity of the water was found by sampling to be generally satisfactory as was shown by the good results obtained from 34 out of 36 samples taken from all the pools. In the case of the school pools this confirms that the head teachers concerned have conscientiously fulfilled their obligations to ensure adequate chlorination.

There were two paddling pools operated by the Council in the area. A very shallow one at Vicarage Wood was supplied by water from the mains on a perpetual feed principle and was not chlorinated because of its very small depth. A larger pool at Potter Street had chlorinated and filtered water. A third large paddling pool was in the course of construction at the rear of the public swimming bath; it will also have a chlorination and filtration system. Water from the paddling pools was sampled and found to be of satisfactory bacteriological standards. Canon's Brook, in which many children from adjoining areas paddle in warm weather, was however polluted, as are all similar streams which flow through heavily farmed or built-up areas. Organisms indicating severe sewage pollution were found whenever water from this brook was examined.

Sewerage

The larger part of the sewerage system of the town is modern and gives virtually no trouble. The Public Health Committee's efforts to do away with pail closets in outlying properties have now virtually succeeded. Only a dozen or so remain and most of these are in cottages for which no sewer is available within a reasonable distance. In the case of a few which are within reach of a sewer, negotiations to ensure their early connexion were proceeding.

Housing

The proportion of old sub-standard dwellings in Harlow is very small indeed. There are no sizable areas of decaying and obsolete properties as are found in many old towns. The few remaining small pockets of bad housing are being gradually eliminated as the town develops.

Most of the complaints received from tenants of the houses in the new areas of the town were about dampness and nearly always this was due to condensation. In some cases it was so severe that water ran down the walls to form pools on the floor; in other cases extensive and unsightly mould growth appeared on the walls. The use of modern building techniques and materials is conducive to this sort of trouble; light metal roofing and hard plasters on the walls together with inadequate insulation to walls and roofs all play some part. Occupiers of the houses themselves often do little to help matters. The commonly found oil stove, lit on return to a house which has been empty and unheated all day, releases water vapour as a product of combustion and this promptly condenses on the cold walls. Adequate heating and ventilation prevents condensation and many persistent cases could be cured by the installation of a continuous burning closed stove which would at all times maintain the house in a warm condition. However, whilst our national standards of heating remain so abysmally low, complaints of condensation will always be with us.

The number of improvement grants made during the year is disappointing. Attempts to interest owners and occupiers in the grant scheme met with only limited success and there is little hope of a change in the future. Most applications came from persons who had just purchased an old property previously occupied by elderly people with no great demand for modern amenities. This makes improvement of old property a slow process, but even when the compulsory powers expected from a new Housing Act are available, their scope in Harlow will be limited.

Food

Elsewhere in this report there is an account of the outbreak of typhoid fever and of the steps taken to contain the infection and to discover its source. However, even in this brief survey of food hygiene in Harlow in 1963, one cannot leave out reference to the regrettable fact that because of a defect in the canning technique of a factory in South America, germs from presumably polluted cooling water infected 26 persons in Harlow. As a result Harlow was made the object of much unfortunate publicity. With trade expanding throughout the world and the interchange of processed foods between countries increasing, it becomes more and more obvious that food hygiene knows no local or national barriers; it is, indeed, a small world in which we live in this post-war era. The episode had a few redeeming features. It was clearly shown that in an emergency the public and the shopkeepers in the town are willing and anxious to co-operate. In spite of the fact that they were subjected to prolonged interrogations and incursions upon their personal

freedom by repeated medical tests, no single instance of obstruction or difficulty arose. The outbreak engendered in the public a marked enthusiasm for improvement in the standards of food and personal hygiene, and if only a small part of this has been retained then some benefit to the community will result.

Except during the unexpected and alarming incident referred to above which demanded all the public health inspectors' time over a period of one month, routine public health supervision of foodstuffs was carried out throughout the year. The usual crop of complaints about food was received, although the number of cases taken to court in 1963 was less than in the previous year. Complaints fell into two main categories: articles of food out of condition due to mishandling during distribution, storage and sale, and food containing foreign objects. There does seem at last to be some evidence that both manufacturers and retailers are realising the necessity for proper coding of their goods so that they are distributed in strict rotation. The lack of such coding has been responsible for many incidents of food sold out of condition. The weak link in the chain of distribution is the van salesman who, working on commission, has been known to operate his own unofficial "sale or return" scheme which can result in one shopkeeper getting another's returns. Although all responsible manufacturers forbid this practice there is no doubt that it does occur amongst a few van salesmen who lack a proper sense of responsibility.

Extensive sampling of many types of food continued during the year, coupled with the routine inspection of all food premises. Of the 81 samples of cooked meats and similar products, 13 (16%) were not of a satisfactory standard. The examination of 75 miscellaneous food samples other than cooked meats gave 17 results (22.7%) indicating poor bacteriological quality. Some 66 samples of ice-cream and ice lollies by various manufacturers were examined during 1963. The total number of unsatisfactory samples was 14, and of these five were of the soft ice-cream type. The increase in unsatisfactory ice-cream samples referred to in last year's report has thus continued.

The Public Health Committee were dissatisfied with the lack of enforceable standards for ice-cream and with the existing regulations controlling the registration of vendors, and made representations through the Urban District Council's Association for adequate legislative provisions which would enable local authorities to take strong measures when bad samples of ice-cream occur.

Milk and Dairies

Fifty of the 51 samples of milk obtained in the district during 1963 were satisfactory. The entire milk supply to the area is pasteurized and is therefore safe from a public health point of view; it is now concentrated in the hands of two large dairy companies.

Prevention of Atmospheric Pollution

In November the Harlow Smoke Control Orders Nos. 2 and 3 came into operation and cover the Little Parndon, Great Parndon, Hare Street, Stewards, Kingsmoor and Passmores districts. An objection to the extent of No. 2 area was made by a number of residents living on the outskirts of the town along the Roydon Road, and a public enquiry was held in consequence. The Minister of Housing and Local Government supported the objectors and excluded this small rural fringe from the No. 2 area. Towards the end of the year the Public Health Committee

made Order No. 4 to cover the Potter Street, Bush Fair and Brays Grove area. This has been confirmed by the Minister of Housing and Local Government and will come into operation in November 1964. At that date the whole of the new town will be covered by Smoke Control Orders leaving only Old Harlow to be dealt with in 1965.

A study of the statistics of atmospheric pollution throughout the country, issued by the Department of Scientific and Industrial Research, shows that the figures recorded in Harlow are very low compared with those of the majority of towns similar in size and population to Harlow. The fact that they are also lower than in other new towns in the south-east is encouraging. There are indications that the majority of the public in Harlow appreciate the benefits of clean air. Certainly it is pleasant to think that the children of this town will have the opportunity to grow up in a relatively clean and healthy atmosphere, an opportunity which has been denied town dwellers in the past and which is still denied to a large proportion of the present generation living in industrial towns.

Petroleum Installations

This unusual aspect of the public health inspector's duties receives little publicity and few members of the public know that all new petroleum tanks and pumps are constructed to rigid safety regulations and are subject to continual supervision during their construction. The existing petroleum installations are always inspected before the renewal of the annual petroleum licence to ensure that the Home Office regulations on safety are being observed. Some 152 visits were paid by the inspectors to these installations during 1963.

Rodent and Pest Control

The pest control activities of the department continued during 1963. Rat and mice infestations were of a minor character. One of the great but little appreciated benefits of a new town is that the sewerage system is modern and without defects and is therefore practically rat free. Old towns usually have to spend some hundreds of pounds each year on the disinfestation of sewers, an expenditure which happily the Harlow Council does not have to meet.

Numerous calls were made during the year on the Council's free service for the destruction of wasps' nests. Similarly many residents sought free advice in connexion with infestation of houses by earwigs and ants. Each year a wide variety of other insects is brought to the Public Health Department with requests for identification. Many are known to the public health inspectors whilst others, either rare or unknown, are sent to the Natural History Museum for a further opinion. In all cases advice is given on suitable methods of eradication.

SECTION B — SERVICES PROVIDED BY THE COUNTY COUNCIL OF ESSEX

I — SERVICES UNDER PART III OF THE NATIONAL HEALTH SERVICE ACT, 1946

Brief details of the work carried out in connexion with the services provided by Essex County Council under Part III of the National Health Service Act are set out in the paragraphs below. These services are administered by the Harlow Health Area Sub-Committee, whose membership on 31st December, 1963, was as follows:

Representing Harlow Urban District Councillor R. J. Ward, J.P. (Chairman) Council (12) Councillor A. F. Smithers ... (Vice-Chairman) Councillor Mrs. S. Anderson Councillor W. G. Arnott Councillor Mrs. M. Bach Councillor A. E. Brown, J.P. Councillor Mrs. L. E. Davidson Councillor E. A. Deady Councillor J. S. Hide Councillor C. Jackson Councillor A. A. Sear Councillor F. H. Stapleton Representing Essex County Council (7)

Representing Essex County Council (7)

Alderman K. E. B. Glenny, O.B.E., J.P.*

Councillor Mrs. S. M. Bovill *

Councillor Mrs. V. L. Walton

Councillor F. A. Wortley

Councillor W. Fisher

(2 vacancies)

Representing Epping Group Hospital
Management Committee (1) ... Mrs. U. K. Nimmo, J.P.

Representing National Health Service Executive Council for Essex (1) ... Mrs. A. M. M. Burrell

Representing Local Medical Committee for Essex (1) ... Dr. J. C. Busby

Representing Local Voluntary Organisations (1) ... Dr. H. E. Bach

* Ex officio member.

Care of Mothers and Young Children (Section 22)

The arrangement whereby general practitioners are employed on a sessional basis to examine children at child welfare clinics continued during the year; they carried out 7,205 examinations. The total number of attendances at these clinics was 26,431, an increase of 1,735 over the previous year.

The sessions at the Women's Institute Hall, Old Harlow, were increased from one to two a month and at Lister House clinic at 16 Kingsland a session was held each week, instead of once a fortnight as before.

Ante-natal clinics, mothercraft and relaxation classes were held regularly at each clinic centre, with general practitioners, midwives and health visitors all making their contribution.

All persons and premises registered under the Nurseries and Child Minders Regulation Act, 1948, to receive children under the age of five years were visited each month to ensure that the conditions of registration were complied with.

Midwifery (Section 23)

The rise in the number of home confinements, and the discharge of mothers and babies from hospital before the tenth day following birth, continued and inevitably increased the work of the district midwives. It was therefore necessary to engage an additional midwife who commenced duty on 1st April. Her appointment brought the number of midwives employed in Harlow to 13 (12 whole-time and one part-time).

Midwives assisted at 760 confinements at home, an increase of 24 over the previous year, and supervised 233 mothers and babies discharged from hospital before the tenth day.

Health Visiting (Section 24)

Difficulties in obtaining staff caused the health visiting service to be somewhat curtailed. At the beginning of the year there were two vacancies; one post was filled in March but the other one remained vacant for the rest of the year. Another health visitor left in December and could not be immediately replaced, so that on the 31st December the establishment was still short of two health visitors. In a large health area with many health visitors the shortage of two would have hardly been felt, but in Harlow it represented over 15% below the normal establishment.

However, despite these difficulties, health visitors made a large number of visits to homes, schools and private day nurseries, and were in attendance at clinic sessions for babies and school children and at ante-natal and relaxation classes. They maintained a very close link with other workers in the social field, particularly where problem families were concerned, and attended meetings of the Committee for the Co-ordination of Prevention of Break-up of Families. Health visitors also took part in case conferences and discussions held by the child psychiatrist twice a month.

Home Nursing (Section 25)

To meet the increasing demand for their services, the number of district nurses was increased by one part-time nurse at the beginning of the year. As before, district nurses continued attending clinic centres each morning to give treatment to patients referred to them by the general practitioners working in the same centres. The number of visits made by these nurses to homes of patients increased by 11.7% from 9,173 in 1962 to 10,247.

Vaccination and Immunization (Section 26)

Despite an intensive regional propaganda campaign, which included advertisements in the local newspapers and on television to emphasise the importance of protection against certain diseases, the number of persons who were immunized during the year under review was most disappointing. In 1963, 2,275 persons commenced a course of immunization or received reinforcing doses against diphtheria and 3,495 against poliomyelitis. For the previous year the figures were 2,304 and 6,607 respectively. Details of all immunizations and vaccinations are given on pages 46 and 47.

Prevention of illness, care and after-care (Section 28)

In Harlow much of the work done under this section of the Act is concerned with the care and after-care of persons suffering from tuberculosis and other diseases of the chest. The County Council provides the services of a nurse whose sole duty is to assist the physician at the chest clinic and to visit the homes of patients and their contacts. During 1963 this nurse made 10,247 home visits.

The chest physician can recommend for the patients an additional supply of milk, and at the end of the year 66 persons were receiving an extra pint of milk a day free of charge.

Under the same section of the National Health Service Act items of sickroom equipment were issued on loan on the recommendation of a doctor or nurse, and 11 persons were sent for recuperative holidays to various convalescent homes.

Domestic Help Service (Section 29)

Mrs. C. M. Webb resigned from the post of Domestic Help Organiser at the end of August and was succeeded by Mrs. B. I. Oliver.

No serious difficulties were encountered in recruiting suitable persons for duty as domestic helps. During the year 38,880 hours of assistance were given to the following cases:

absence of mothe	r, etc.	.)	 	 	 98
Others (including r					
Chronic sick (under	(65)		 	 	 73
Maternity			 	 	 158
Aged (over 65)			 	 	 343

II — SCHOOL HEALTH SERVICE — EDUCATION ACT, 1944

School Population

The number of pupils on registers of schools maintained by the Local Education Authority increased by 627 since 1962 and at the end of the year was 15,347, which is a quarter of the total population of Harlow.

Stewards Secondary School opened in September, bringing the number of schools in the division to 40—Primary 32, Secondary 7, Day Special 1.

School Medical Inspections

During 1963, school medical officers carried out 2,632 medical inspections at schools. In the course of these, 515 defects of health were found in children; these were either already being treated or required referral for further investigation and treatment. School medical officers also kept under observation 1,095 other defects.

Dental Service

The recruitment of dental officers became easier, and it was therefore possible to open at Keats House a second dental clinic as from 1st April, the first having

been established at Addison House seven months earlier. Parents of young children greatly appreciated this extension of the service.

The dental officers had, by the end of the year, inspected the teeth of 10,444 pupils at 28 schools, and 4,940 were found to require treatment, but only 1,955 of these availed themselves of the services of the school dentist.

The five year dental health education campaign, which began in 1960, was continued, and dental health weeks were held at six schools in the town.

Child Guidance Service

The child guidance service was without a psychiatric social worker during the first few months of 1963, although the establishment had shortly before been increased to two full time workers. Because of this, the waiting list lengthened and the service offered by the clinic, particularly treatment, was limited. The two vacancies were filled by September so that the clinic was again fully staffed during the last three months of the year.

In 1963, referrals to the clinic increased by almost a third over 1962 (201 against 157). Despite this and the difficulties encountered with staffing earlier in the year, the clinic managed to keep pace with the greater case-load, and the waiting list was reduced to very satisfactory proportions. Urgent cases were seen at once.

Cleanliness Surveys

The termly cleanliness inspection of every pupil up to the age of 14 years, which was reintroduced in the autumn of 1962, continued throughout the year. School nurses made 114 visits to schools and 49 children were found to have infested heads, but in no case was exclusion from school necessary. The homes of the pupils were visited, and with the assistance of, or guidance from, the school nurse the parents were able to cleanse them satisfactorily. At a subsequent inspection five of the children were found to have become reinfested and were again cleansed by the parents.

Defective Hearing

Throughout the country increased attention is being given to the early detection of loss of hearing, and in many areas routine testing is carried out in schools. Unfortunately, the shortage of nursing staff prevents this being done in Harlow, and the testing was therefore limited to children who fell into one of the following categories:

- (a) suspected defective hearing;
- (b) backwardness in school work;
- (c) speech disorders.

During the year 135 children were tested and 55 were referred to the ear, nose and throat consultant at Harlow Hospital for further investigation with the following results:

No defect				4
Required removal of tonsils and/or adenoids or	other	treatm	ent	31
Some loss of hearing but no treatment required				12
Report not received by the end of the year				5
Refused appointment or left district				3

Enuresis Clinic

The enuresis clinic has been in existence at Chadwick House since November 1958; it is staffed by a school medical officer and school nurse. During the year under review, 105 children, comprising 73 new cases, 14 under treatment from the previous year and 18 who had relapsed, were seen at the clinic. At the end of the year 31 children were still under treatment.

Speech Therapy

At the beginning of the year the two speech therapists employed in this division resigned. Fortunately one of the therapists who worked here several years ago returned in a part-time capacity, and in September the appointment of an additional full-time therapist brought the establishment up to strength.

Because of the long period without speech therapists, the number of pupils on the waiting list increased and at the end of the year there were 36 children waiting to commence treatment.

During the year 107 children received speech therapy.

Prevention of Tuberculosis

(a) B.C.G. vaccination of 13 year old pupils

Immunization against tuberculosis by B.C.G. vaccine continued to be offered to all pupils in their fourteenth year. An explanatory letter, which incorporates a consent form, was sent to the parent of each pupil; 789 (65.51%) agreed to immunization and had a preliminary test; of these 528 were vaccinated. Ninety-two gave a positive reaction to the skin test and did not require vaccination.

(b) Tuberculosis case finding among school entrants

This scheme, which was introduced as an experiment about nine years ago, has now become a permanent part of the first routine medical inspection of new school entrants. The parents are invited to consent to their child having a tuberculin test, and 1,091 (82.2%) of the 1,327 to whom it was offered did so. Ultimately 965 pupils were tested. Ten children gave a positive reaction to the test and were referred to the chest physician who examined each child and checked on the family contacts, but nothing of any significance was discovered.

Orthopaedic Service (including Physiotherapy)

For a number of years an arrangement has been in existence between Essex County Council and the North-East Metropolitan Regional Hospital Board whereby the latter provides the staff, an orthopaedic consultant and physiotherapists, to give treatment to school children referred to the Local Authority clinics. During 1963 it was found necessary to increase the number of physiotherapy sessions from seven to eight per week. The additional session was held at Chadwick House, making it six a week in that clinic. The other sessions were at Keats House.

The orthopaedic consultant, with a school medical officer and school nurse in attendance, visits one of the centres once a month to see new cases and supervise the treatment of selected children and observe their progress.

Recuperative Holidays

With the general improvement in the health of children, there has been in recent years a steady decline in the need to provide recuperative holidays, but despite this fact it was necessary to send 11 children to convalescent homes—at Bournemouth, Bognor and Broadstairs—on the recommendation of school medical officers. Three of the children who were sent to Broadstairs for four weeks came from the same family; they were withdrawn from the convalescent home before the end of the third week by their mother who missed their company at home.

SECTION C — STATISTICS

(Figures in parenthesis refer to 1962)

GENERAL DATA

Area (in acres)	ear)		9	00 (1 .8 .7 .5 .23 (£93 03 (£	(6,313) (6,900) (2.6) (9.2) (3.4) 37,473) 23,926) (26/6)
POPULATION	ON				
Resident population (Registrar General's estimate) Increase over the previous year Increase due to excess of births over deaths Balance due to inward migration	mid- 	year 	61,14 2,90 1,2'	60 70	58,180) (3,840) (1,304) (2,536)
LIVE BIRTHS					
Legitimate		733 28	ales (787) (23)	Fem 728 16	(715) (21)
Total		761	(810)	744	(736)
Crude rate per 1,000 population Adjusted rate per 1,000 population Rate for England and Wales per 1,000 p	 oopu-		24.6 18.2 18.2	(26.6) (17.0) (18.0)	
ILLEGITIMATE LIVE BIRTHS					
Number registered Percentage of total live births Percentage of total live births in England Wales	and		44 2.9 6.9	(44) (2.8) (6.6)	
STILL BIRTHS					
Legitimate Illegitimate		10	(10) (—)	11	(8) (1)
Total		10	(10)	11	(9)
Rate per 1,000 live and still births Rate per 1,000 live and still births in Engand Wales	gland		14.4	(12.1)	
TOTAL BIRTHS (live and still)					
Legitimate		743 28	(797) (23)	739 16	(723) (22)
Total		771	(820)	755	(745)

CAUSES OF STILL BIRTHS AND PLACE OF CONFINEMENT

Cause			Place of Confinement				
			Hospital	Home	Total		
Diseases and conditions in pregnancy and	childt	oirth	6		6		
Placental and cord conditions			4	3	7		
Birth injury			2	-	2		
Congenital malformations in foetus			1	-	1		
Diseases of foetus and ill-defined causes			5	_	5		

STILL BIRTHS ACCORDING TO PLACE OF BOOKING AND DELIVERY AND PARITY

Place of Booking and Delivery						Parity					Total	
							0	1	2	3	4+	
Hospital							2	1	1	1	1	6
Home							_	_	1	1	1	3
Home booki	ng—tra	ansfer t	o hosp	oital be	fore la	bour	1	1	3	1	2	8
Home booking	ng—tra	insfer t	o hosp	ital in	labour		1	-	1	1	1	4

DEATHS

Contempos to confi		les	Fem	
Crude rate per 1,000 population Adjusted rate per 1,000 population Rate for England and Wales per 1,000 popu-	136	(126) 3.8 10.0	(4.2) (11.5)	(116)
lation		12.2	(11.9)	
INFANTS UNDER 1 YEAR OF AGE	10	(10)	lam late	(10)
Legitimate	10	(12)		(10)
Total	10	(12)	4	(11)
Legitimate infant mortality rate per 1,000 legitimate live births England and Wales Illegitimate infant mortality rate per 1,000		9.6	(14.6) (21.2)	
illegitimate live births		_	(22.7)	
Total infant mortality rate per 1,000 live births ,, ,, ,, England and Wales England and Wales		9.3 21.1	(27.3) (14.9) (21.6)	
NEONATAL DEATHS (infants under 4 weeks of age)				
Legitimate	7	(11)	_	(5)
Total	7	(11)	2	(6)
Neonatal mortality rate per 1,000 live births ,, ,, ,, England and Wales		6.0 14.2	(11.0) (15.1)	
EARLY NEONATAL DEATHS (infants under 1 week of ag		(10)		(2)
Legitimate	6	(10) (—)	_	(2)
Total	6	(10)	2	(3)
Early neonatal mortality rate per 1,000 live births		5.3 12.3		
PERINATAL MORTALITY (still births and deaths under 1 Rate per 1,000 live and still births	week		ed) (20.5)	
Wales , , , England and		29.3	(30.8)	
Maternal Mortality Maternal deaths (including abortion) Maternal mortality rate per 1,000 live and still		_	(—)	
births		_	(—)	
Maternal mortality rate per 1,000 live and still births England and Wales		0.3	(0.3)	
* Figures not available				

Causes of Death

			Males	Females	Total
1.	Tuberculosis, respiratory		— (2)	- (-)	— (2)
2.	Tuberculosis, other		- (-)	- (-)	- (-)
3.	Syphilitic disease		— (—)	- (-)	— (—)
4.	Diphtheria		- (-)	- (-)	- (-)
5.	Whooping cough		- (-)	- (-)	- (-)
6.	Meningococcal infections		- (-)	- (-)	- (-)
7.	Acute poliomyelitis		- (-)	- (-)	- (-)
8.	Measles		- (-)	- (-)	- (-)
9.	Other infective and parasitic diseases		— (1)	— (1)	— (2)
10.	Malignant neoplasm, stomach		5 (4)	3 (3)	8 (7)
11.	Malignant neoplasm, lung, bronchus		12 (10)	5 (5)	17 (15)
12.	Malignant neoplasm, breast		- (-)	2 (7)	2 (7)
13.	M. P. J.		- (-)	3 (1)	3 (1)
14.	Other malignant and lymphatic neoplass	ms	15 (12)	9 (14)	24 (26)
15.	Leukaemia, aleukaemia		2 (2)	- (-)	2 (2)
16.	Diabetes		1 (1)	1 (-)	2 (1)
17.	Vascular lesions of nervous system		10 (7)	17 (13)	27 (20)
18.	Coronary disease, angina		28 (28)	10 (13)	38 (41)
19.	Hypertension with heart disease		1 (-)	3 (5)	4 (5)
20.	Other beast disease		10 (3)	8 (12)	18 (15)
21.	Other circulatory disease		4 (3)	6 (7)	10 (10)
22.	Influenza		- (-)	1 (1)	1 (1)
23.	Pneumonia		12 (13)	7 (4)	19 (17)
24.	Bronchitis		6 (9)	1 (5)	7 (14)
25.	Other diseases of respiratory system		2 ()	1 (2)	3 (2)
26.	Illand of stomach and day days		2 (1)	- (1)	2 (2)
27.	Gastritis, enteritis and diarrhoea		— (1)	2 (1)	2 (2)
28.	Nephritis and nephrosis		— (1)	1 ()	
29.	Hyperplasia of prostate		- (-)	- (-)	
30.	Pregnancy, childbirth and abortion		- (-)	- (-)	
31.			5 (3)	3 (5)	8 (8)
32.	Other defined and ill-defined diseases		12 (18)	8 (12)	20 (30)
33.	Motor vehicle accidents		6 (4)	1 (1)	
34.	All other accidents		2 (2)	2 (1)	4 (3)
35.	Suicides		1 (1)	5 (2)	6 (3)
36.	Homicides and operations of war		- (-)	- (-)	- (-)
	Total		136(126)	99(116)	235(242)

	Total under one year	4 (6)	4 (6)	1 (5)	\bigcirc $-$	2 (5)	(1)	3 (14 (23)
	shmom 21—9	1	1	1	1	1	<u> </u>	<u></u>	2 (-)
	synoш 6—9	\bigcirc $-$	$\widehat{}$	\bigcirc $-$	-	(1)	\bigcirc $-$	1	(E) -
	sy1иош 9—£	\bigcirc $-$	<u> </u>	<u> </u>	\bigcirc $-$	\bigcirc $-$	-	1	1
plo	squou E—I	(-)	(I) —	-	1	1 (3)	(1)	2 (3 (5)
year	Total under	4 (6)	3 (5)	1 (5)	1	1 (1)	1	1	9 (17)
under 1	3—4 weeks	1	1	1	1	1	1	1	
f Infants	5—3 мескя	1	(E) —	-	1	1	1	1	(3)
Death of	1—5 меекs	(I) —	1	(I) —	1	(I) —	\bigcirc –	1	- (3)
Causes of	Total under one week	4 (5)	3 (4)	1 (4)	<u> </u>	<u> </u>	1	(<u>)</u> –	8 (13)
Ca	syab r—1	2 (1)	2 (3)	(2)	<u> </u>	\bigcirc	-	\bigcirc $-$	4 (6)
	Under 1 day	2 (4)	1 (1)	1 (2)	\bigcirc $-$	\bigcap	<u></u>	<u> </u>	4 (7)
	TO S CO S	:	mations	:	:		:	1	1
	Cause of death		malfor		disease	eumonia			
	Санѕе	Prematurity	Congenital malformations	Birth injury	Haemolytic disease	Broncho-pneumonia	Meningitis	Other .	Total

COMMUNICABLE DISEASES (EXCEPT TUBERCULOSIS)

Incidence rate per	10,000 population	& Wales	3.7	7.4	0.008	0.002	127.8	6.7	0.007	0.1	3.0	0.05	0.07	0.4	1.2	*	*	0.03	0.03
Inciden	10,000	Total Harlow	19.8	29.3	1	1	302.7	65.1	1	1	2.3	3.4	1	0.5	1.1	5.4	0.3	-	notified elsewhere.
(creat			121	179	1	-	1851	398	1	1	14	21†	1	3	7	33	2	1	notified e
	400	unknown	1	1	1	1	7	7	1	1	1	1	1	1	1	1	1	1	and
		65-11	1	1	1	1	1	1	1	1	1	1	1	1	1	1	1	1	nosed
	sdn	45_ (1	1	1	1	1	00	1	1	8	-	1	2	1	1	1	- 1	e diag
	ge gro	25-	-	3	1	1	3	83	1	1	3	10	1	1	-	7	-	1	v wer
	g to a	15-	3	1	-	1	8	18	1	1	-	4	1	-	1	4	-	-	 Harlov
	ordin	10-	9	9	1	1	19	41	1	1	1	7	1	1	-	7	1	not l	d in I
	ns acc	5	62	70	1	1	735	131	1	1	7	1	1	1	7	14	1	1	nfecte e.
	Notifications according to age groups	4	=	20	-1	1	262	27	1	1	7	7	1	1	1	1	1	1	ases i
	Notif	3	21	23	1	1	252	119	1	1	-	1	1	1	1	1	1	1	Five further cases infected in Harlow were diagnosed Figures not available.
		2	6	22	- 1	-	282	24	1	1	-	I	1	1	1	1	1	1	ve fur
		1	00	13	1	1	222	31	1	1	1	1	1	1	1	1	1	- 1	1 一*
		0	1	22	1	1	99	14	1	1	1	1	1	1	-	1	1	1	1
			:	:	:	:	:	:	:	ection	:	:	:	:	:	:	:	:	
			Scarlet fever	Whooping cough	Poliomyelitis paralytic	non-paralytic	Measles	Dysentery	Diphtheria	Meningococcal infection	Acute pneumonia	Typhoid fever	Paratyphoid fever	Erysipelas	Food poisoning	Infective hepatitis	Puerperal pyrexia	Acute encephalitis infective	post-infectious

COMMUNICA	BLE DISE	EASES — T	UBERCULOSIS	
			Non-Pulmonary Males Females	Total
Number of cases on the register on 1.1.63 Number of cases added to	244 (232)	237 (229)	15 (18) 21 (17)	517 (496)
the register during 1963: New cases Inward transfers Number of cases removed from the register during	21 (20) 14 (20)	11 (7) 20 (24)	1 (1) 1 (3) 1 (—) — (2)	34 (31) 35 (46)
1963: Deaths Outward transfers Patients cured Number of cases remaining on register on	2 (5) 11 (19) 2 (4)	8 (18) — (4)		21 (42) 2 (8)
Incidence rate of new cases (Incidence rate of new cases and Wales	(all forms) p	er 1,000 pop	oulation pulation England	561 (517) 0.5 (0.5) 0.4 (0.4)
INCID	ENCE ACC	CORDING T		
				-Pulmonary s Females
Under 5 years 5—14 years 15—24 years 25—44 years		5 (1) 5 (1) 1 (3)	1 (-) - (- 4 (-) - (- 3 (-) -	(1) (2) (3) (4) (5) (6) (7)

			Pul Males	monary Females	Non-Pulmonary Males Females
Under 5 years	 	 	5 (1)	1 ()	-(-) $-(1)$
5—14 years			5 (1)	4 ()	- (-) - (-)
15-24 years	 	 	1 (3)	3 ()	- (1) $-$ (2)
25-44 years	 	 	4 (9)	3 (6)	1 (-) - (-)
45—64 years	 	 	4 (5)	- (-)	- (-) 1 (-)
65 and over	 	 	2 (1)	— (1)	-(-) $-(-)$

SANITARY CIRCUMSTANCES AND INSPECTIONS

Water

				Gallons
Water supplied unmeasured (domestic)		 		685,000,000
Water supplied by meter (trade)		 		355,000,000
Total consumption for year		 		1,040,000,000
Average consumption per day (domestic)		 		1,880,000
Average consumption per day (trade)		 		970,000
Average consumption per day (all purposes)		 		2,850,000
Consumption per head per day (domestic)		 		30.3
Consumption per head per day (trade)		 		15.7
Consumption per head per day (all purpose	s)	 		46.1
		 	-	

(The above figures were supplied by the Lee Valley Water Company)

The following samples of water were taken for examination and all proved to be satisfactory:

		Bacteriological	Chemical
By Public Health Department	 	 20	5
By Lee Valley Water Company	 	 158	17

Swimming an	d Paddling l	Pools						
IIN	Number in		riologica		-	CF	nemical	istactory
Swimming Pool Paddling Pool	ols 9	27 3		2 lil	ment	4 Nil	MON.	Nil Nil
Sewerage								
Cesspools emp Pail closets en Direct connexi Connexions to	nptied weekly ons to sewer sewer from c	(conversion esspools ecessitated	n of pai	l closet	s) ceration	ons.		22* 14 Nil 2
Housing								
GENERAL								
Number of hou	ises as on 31.	12.63						17,746
Houses owned	: by Local A	Authority						1,054
	by Harlow privately							15,027 1,665
Houses erected								Nil
COF	by	Harlow I	Developn		orpora	tion		535
**		private en						25
Housing inspec	tions carried		iblic hea		ectors			15 652
Intimation noti	ces served							9
Statutory notice								1
Statutory notice Complaints of					***			45
Housing defect		cts	***					124
Legal proceedi								Nil
Housing Act,	1957							
Houses demolis	shed							Nil
Undertakings n	ot to let .						1.4. 10	Nil
Closing orders								4
Houses in Clea					ition			Nil Nil
Demolition Or								2
Closing Orders								Nil
C.2								

Houses in confirmed Clearance Areas awaiting	aemo	ntion			NII
Houses in Clearance Area not yet confirmed					Nil
Demolition Orders made under Section 17					2
Closing Orders revoked					Nil
HOUSING (FINANCIAL PROVISIONS) ACT, 1958-IM	PROVE	MENT	GRANT	S	
Number of applications considered by Local Au (8 Standard Grant, 9 Discretionary Grant)	thority	/			17
Number of applications approved					17
Number of applications refused					Nil
Number of applications withdrawn					Nil
Number of dwellings where work has been comp					14
					39

Number of applicat	tions fo	or Cert	ificate	of Dis	repair				Ni
Number of Certifica	ates iss	ued			1				Ni
Food									
Type and Number	OF FOO	D SHO	PS AND	OTHER	Food				
PREMISES IN TI			rs and	OTHER	TOOD				
Grocers									38
Butchers		G - h - f			***				20
Fishmongers (includ	ling 5	nsn iry			• • • •			***	1 2
Greengrocers Sweets and confecti	onerv	***		***			***		20
General food stores	onery								
Cafés and restauran					***				1
Public houses									2
Off-licences									-
Halls, community ce									38
Factory canteens									20
School canteens									3.
Building site canteer	ns								
Food storage depot	S								
Milk depots									muc
Food factories									
Bakehouses and Bal	kers								12
Market stalls				***					17
							Tota	1	200
							Tota		309
Premises Register Act, 1955, and						D OUT Nu Pr	DRUGS mber of temises	Nu Ins	umber o
ACT, 1955, AND	Numi	BER OF	INSPE	CTIONS		D OUT Nu Pr	DRUGS mber of temises gistered	Nu Ins	mber o
ACT, 1955, AND	Numi	BER OF	INSPE	CTIONS	CARRIE	D OUT Nu Pr	DRUGS mber of temises	Nu Ins	umber o
ACT, 1955, AND Storage and sale of i	NUMI	am re of s	INSPE	ctions s or po	CARRIE	D OUT Nu Pr	DRUGS mber of temises gistered	Nu Ins	umber of pection.
ACT, 1955, AND Storage and sale of it Preparation or man pressed, pickled	NUMI	am re of s	INSPE	ctions s or po	CARRIE	D OUT Nu Pr	DRUGS mber of temises gistered 68	Nu Ins	mber o
ACT, 1955, AND Storage and sale of i	NUMI	am re of s	INSPE	ctions s or po	CARRIE	D OUT Nu Pr	DRUGS mber of temises gistered 68	Nu Ins	umber of pections
ACT, 1955, AND Storage and sale of it Preparation or man pressed, pickled MILK SUPPLY Number of dairies re	ice-creaturactural or pr	am re of s reserved	INSPEC	s or po	carrie otted, 	Nu. Pr Re	DRUGS mber of cemises gistered 68 25	Nu Ins	umber o pection: 204 75
ACT, 1955, AND Storage and sale of in Preparation or man pressed, pickled MILK SUPPLY Number of dairies in Number of inspection Licences issued by	ice-creaturfacturid or processistere conscarring the Co	am re of s eserved	ausage I food	s or po	carrie	Nu. Pr Re	DRUGS mber of emises gistered 68 25	Nu Ins	umber o pection 204 75
ACT, 1955, AND Storage and sale of it Preparation or man pressed, pickled MILK SUPPLY Number of dairies re Number of inspection Licences issued by Regulations, 19	ice-creaturfacturid or processistered conscarthe Co	am re of s reserved	ausage l food	s or po	carrie	Nu. Pr Re	DRUGS mber of emises gistered 68 25	Nu Ins	mber o pection 204 75
ACT, 1955, AND Storage and sale of in Preparation or man pressed, pickled MILK SUPPLY Number of dairies in Number of inspection Licences issued by	ice-creaturactural or processistere conscarthe Co	am re of s eserved	ausage I food	s or po	otted, Milk (Nu. Pr Re	DRUGS mber of emises gistered 68 25	Nu Ins	mber of pection. 204 75
ACT, 1955, AND Storage and sale of it Preparation or man pressed, pickled MILK SUPPLY Number of dairies re Number of inspection Licences issued by regulations, 19 Pasteurized	ice-creaturactural or process carthe Co	am re of s reserved and ried ou unty C	ausage I food	s or po	otted, Milk (Nu. Pr Re	DRUGS mber of emises gistered 68 25 Design	Nu Ins	204 75 21:
ACT, 1955, AND Storage and sale of Preparation or man pressed, pickled MILK SUPPLY Number of dairies rown Number of inspection Licences issued by Regulations, 19 Pasteurized Sterilized Tuberculin Number of premises	ice-creaturfacturd or processistered conscarthe Co 260:	am re of s reserved unty C which	ausage l food	s or po	otted, Milk (Nu. Pr Re	DRUGS mber of emises gistered 68 25 Design	Nu Ins	204 75 21 21 21 22 20 21 21 22
ACT, 1955, AND Storage and sale of it Preparation or man pressed, pickled MILK SUPPLY Number of dairies re Number of inspection Licences issued by Regulations, 19 Pasteurized Sterilized Tuberculin	ice-creaturfacturd or processistered conscarthe Co 260:	am re of s reserved unty C which	ausage l food	s or po	otted, Milk (Nu. Pr Re	DRUGS mber of emises gistered 68 25 Design	Nu Ins	204 75 21 21 21 21 21 21 21 21 21 21 21 21 21
ACT, 1955, AND Storage and sale of Preparation or man pressed, pickled MILK SUPPLY Number of dairies rown Number of inspection Licences issued by Regulations, 19 Pasteurized Sterilized Tuberculin Number of premises	ice-creaturfacturd or processistered conscarthe Co 260:	am re of s reserved unty C which	ausage l food	s or po	Milk (Nu. Pr Re	DRUGS mber of emises gistered 68 25 Design	Nu Ins	204 75 21 20 20 20 20 20 20 20 20 20 20 20 20 20
Storage and sale of Preparation or man pressed, pickled MILK SUPPLY Number of dairies rendered by Regulations, 19 Pasteurized Sterilized Tuberculin Number of premises Number of samples	ice-creaturfacturd or processistered conscarthe Co 260:	am re of s reserved unty C which	ausage l food	s or po	Milk (Num Pr Re	DRUGS mber of emises gistered 68 25 Design	Nu Ins	204 75 21 20 20 20 20 20 20 20 20 20 20 20 20 20
Storage and sale of Preparation or man pressed, pickled MILK SUPPLY Number of dairies rown Number of inspection Licences issued by Regulations, 19 Pasteurized Sterilized Tuberculin Number of premises Number of samples Designation Pasteurized Designation Pasteurized Sterilized	egistere cons car the Co 260: 1 tested s from taken	ed ried ou unty C which from t	ausaged food it milk withe are	under was sole a Tota 28	Milk (Special Satisf	DRUGS mber of emises gistered 68 25 Design	Nu Ins	204 75 27 26 10 28 51 sfactory 1*
Storage and sale of Preparation or man pressed, pickled MILK SUPPLY Number of dairies rown Number of inspection Licences issued by Regulations, 19 Pasteurized Sterilized Tuberculin Number of premises Number of samples Designation Pasteurized Tuberculin tested	ice-creaturactural or processive Conscarthe	ed ried ou unty C which from t	ausage I food it ouncil milk v	under was sole a Tota 28 11 12	Milk (Special Satisf	DRUGS mber of remises gistered 68 25 Design	Nu Ins	75 15 27 26 10 28 51 sfactory 1*

SAMPLING OF ICE-CREAM OR ICE-LOLLY

Result
Ministry of Health's
Provisional Grades
for ice-cream

			for ice-cream
Ice-cream	 	64 samples	Grade I—39 samples
			Grade II—12 samples satisfactory
			Grade III— 5 samples unsatisfactory
Ice-lolly	 	2 samples	One sample of ice-lolly was satisfac- tory, the other one unsatisfactory

FOOD SAMPLING FOR BACTERIOLOGICAL EXAMINATION

Cooked Meats and Meat Products

		Nun	ber of samples	Re:	sults
Description			taken		Unsatisfactory
Corned beef		 	13	12	1
Ham		 	8	7	1
Brisket	***	 	5	3	2
Jellied veal		 	4	3	1
Brawn		 	7	5	2
Luncheon meat		 	11	9	2
Chopped pork		 	6	5	1
Other cooked meat	s	 	27	24	3
			81	68	13
					The state of the s

Miscellaneous Food Samples

miscentineous 1 oou	Bampie	3	Numbe	er of sample:	s Res	rults
Description				taken	Satisfactory	Unsatisfactory
Artificial cream				6	4	2
Artificial cream filled	dcakes			12	8	4
Dairy cream				3	3	_
Dairy cream filled ca	akes			5	2	3
Meringue				1	1	_
Coffee gateau		***		1	1	
Cookie				3	1	2
Devon turnover	***			1	1	_
Savoury				1	_	1
Cornish pasty				1	1	_
Scotch egg				4	3	1
Wimpey steak—unco	ooked			2	2	_
Salmon croquette			***	3	3	
Fish sticks				2	2	_
Smoked cod roe				2		2
Rollmops herrings				1	1	
Lobster spread			***	1	1	
Fishcakes				6	6	O INDERDOOM
Prawns				2	2	
Shellfish	***			1	1	200
Spanish salad		***	***	1		-
American salad	111	***		1	1	

Frozen peas .					3		3					
Calman roll					1		1			-		
Egg roll					2		1			1		
Salad roll					1		-			1		
Tapioca pudding					1		1			_		
Chocolate flavor	ured d	lrink			1		1			_		
					75		58			17		
FOODSTUFFS CO	NDEM	NED A	s Unfit	FOR I	HUMAN	Consu	MPTION					
										lbs.		ozs.
Canned meat										397		41/2
Canned fish	***		***	• • • •			***			17		1
Canned milk Canned fruit	***	•••	***							126		6
Canned vegetab	les		***			***		***		126		121
Canned jam										20		12
Canned soup										12		3
Miscellaneous ca										10		21
Meat										654		10
Cheese										96		0
Fish										159		4
Potatoes			***							560		0
Cauliflower		***	111							40		0
Miscellaneous						•••		• • • •		6		11
							Total			2,141	100	41
							1 Otal			4,141		44
LEGAL PROCEED	INGS											
LEGAL PROCEED	INGS								Re	sult		
Law Contravene	rd				Offence			Fir		sult	ost	
Law Contravene Food and Drugs	d Act,		Selling	½ lb. b	utter co	ontainii	ng			sult		
Law Contravene	d Act,		foreig	½ lb. bgn mat	utter co		ng £5	Fin 0	ne 0	esult C	ost.	s 0
Law Contravene Food and Drugs	d Act,		foreig Selling	½ lb. bgn mat a mou	outter co ter ldy mal	lt loaf	ng £5 £25	Fir	ie	sult		s
Law Contravene Food and Drugs	d Act,		foreig Selling Selling	½ lb. bgn mat a mou a m	ter ldy mal	t loaf	ng £5 £25 ut	Fir 0 0	0 0	esult C	5 10	0 0
Law Contravene Food and Drugs	d Act,		foreig Selling Selling snow	½ lb. b gn mat a mou a m cake	outter co ter ldy mal nouldy	t loaf cocon	ng £5 £25 ut £5	Fir 0 0	0 0	esult C	ost.	0 0
Law Contravene Food and Drugs	d Act,		foreig Selling Selling snow Selling	½ lb. b gn mat a mou a m cake a mo	outter co ter ldy mal nouldy	t loaf cocon	ng £5 £25 ut £5	Fir 0 0 0	0 0 0	£5 £10	5 10 2	s 0 0
Law Contravene Food and Drugs	d Act,		foreig Selling Selling snow Selling spong	½ lb. h gn mat a mou a m cake a mo ge roll	outter co ter ldy mal nouldy	t loaf cocon	ng £5 £25 ut £5 £10	Fir 0 0 0	0 0 0	£5 £10	5 10 2	s 0 0
Law Contravene Food and Drugs	d Act,		foreig Selling Selling snow Selling spong Selling	½ lb. h gn mat a mou a m cake a mo ge roll biscuit	outter cotter ldy mal nouldy ouldy contain	t loaf cocon	ng £5 £25 ut £5 .te £10 ce	Fin 0 0 0 0	0 0 0	£5 £10 £2 £5	5 10 2 5	s 0 0 0
Law Contravene Food and Drugs	d Act,		foreig Selling Selling snow Selling spong Selling of wi	½ lb. b gn mat a mou a m cake a mo ge roll biscuit ire mould	outter cotter ldy mal nouldy ouldy contain	t loaf cocon chocola	ng £5 £25 ut £5 £10 ce £5 £5	Fin 0 0 0 0	0 0 0	£5 £10 £2 £5	5 10 2 5	s 0 0 0
Law Contravene Food and Drugs	d Act,		foreig Selling Selling snow Selling spong Selling of wi Selling Selling	½ lb. by mat a mou a m cake a moge roll biscuit ire mould a pa	outter cotter ldy mal nouldy ouldy contain y beer cket o	t loaf cocon chocola	ng £5 £25 ut £5 £10 ce £5 £5 en	Fin 0 0 0 0 0 5	0 0 0 0 0	£5 £10 £2 £5 £3	5 10 2 5 3	0 0 0 0
Law Contravene Food and Drugs	d Act,		foreig Selling Selling snow Selling spong Selling of wi Selling Selling green	½ lb. by mat a mou a m cake a moge roll biscuit ire mould a pa	outter cotter ldy mal nouldy ouldy contain y beer cket o	t loaf cocon chocola ing pie	ng £5 £25 ut £5 £10 ce £5 en	Fin 0 0 0 0 0 5	0 0 0 0 0	£5 £10 £2 £5 £3	5 10 2 5 3	0 0 0 0
Law Contravene Food and Drugs	d Act,		foreig Selling Selling snow Selling spong Selling of wi Selling Selling green Selling	½ lb. by mat a mou a m cake a moge roll biscuit ire mould a par a bott	outter contain ldy male ouldy contain contain beer cket of containi le of n	t loaf cocon chocola ing pie f froze ng a slunilk co	ng £5 £25 ut £5 £10 ce £5 £5 en ng A	Fin 0 0 0 0 5 sbsc	0 0 0 0 0 0	£5 £10 £2 £5 £3 £3	5 10 2 5 3 3	0 0 0 0 0
Law Contravene Food and Drugs	d Act,		foreig Selling Selling snow Selling spong Selling of wi Selling green Selling taining	½ lb. by mat a mou a pa a peas of a botting a sa	outter contain ldy male ouldy contain contain le of n	t loaf cocon chocola ing pie f froze ng a slunilk con	ng £5 £25 ut £5 £10 ce £5 £5 en alg A	Fin 0 0 0 0 5 sbsc	0 0 0 0 0 0	£5 £10 £2 £5 £3 £3	5 10 2 5 3 3	0 0 0 0 0
Law Contravene Food and Drugs	d Act,		foreig Selling Selling snow Selling Selling Selling Selling green Selling taining Selling	½ lb. by mat a mou a mou a mou a mou ge roll biscuit ire mould a pa pas of a bott ng a sa a loa	outter contain outdy outdy outdy outdy outdy outdy outding outding outding out outding	t loaf cocon chocola ing pie f frozeng a slunilk con aining	ng £5 £25 ut £5 £10 ce £5 £5 en alg An £5 a	Fir 0 0 0 0 5 5 absorp	0 0 0 0 0 0 0 0 0 0 0 0 0 0 0 0 0 0 0	£5 £10 £2 £5 £3 £3 discha	5 10 2 5 3 3 arge 2	0 0 0 0 0
Law Contravene Food and Drugs	d Act,		foreig Selling Selling snow Selling spong Selling of wi Selling green Selling tainin Selling coin	½ lb. by mate a mou a mou a mou a mou ge roll biscuit ire mould a part peas of a bott ng a sa a loa	outter contain outdy outdy outdy outdy outdy outdy outdy outdown outdo	t loaf cocon chocola ing pie f frozeng a slunilk con aining	ng	Fir 0 0 0 0 5 bsc 0 0	0 0 0 0 0 0 llute 0 0	£5 £10 £2 £5 £3 £3 discha	5 10 2 5 3 3 arge 2 3	s 0 0 0 0 0 0 0 0 0 0 0 0 0 0 0 0 0 0 0
Law Contravene Food and Drugs 1955, Section	ed s Act, 2.		foreig Selling Selling snow Selling spong Selling of wi Selling green Selling tainin Selling coin Selling	½ lb. by mate a mou a mou a mou a mou ge roll biscuit ire mould a part peas of a bott ng a sa a loa	outter contain outdy outdy outdy outdy outdy outdy outdy outdown outdo	t loaf cocon chocola ing pie f frozeng a slunilk con aining	ng £5 £25 ut £5 £10 ce £5 £5 en alg An £5 a	Fir 0 0 0 0 5 bsc 0 0	0 0 0 0 0 0 llute 0 0	£5 £10 £2 £5 £3 £3 discha	5 10 2 5 3 3 arge 2 3	s 0 0 0 0 0 0 0 0 0 0 0 0 0 0 0 0 0 0 0
Law Contravene Food and Drugs 1955, Section	ed S Act, 2.	PROCE	foreig Selling Selling snow Selling of wi Selling Selling green Selling tainin Selling coin Selling	½ lb. by mat a mou a mouke a moge roll biscuit ire mould a par a bott a loa mould mould	outter content outley o	t loaf cocon chocola ing pie f froze ng a slunilk con aining rolls	ng £5 £25 ut £5 £5 en £5 a £10 £5 £5	Fir 0 0 0 0 5 bsc 0 0	0 0 0 0 0 0 llute 0 0	£5 £10 £2 £5 £3 £3 discha	5 10 2 5 3 3 arge 2 3 3	s 0 0 0 0 0 0 0 0 0 0 0 0 0 0 0 0 0 0 0
Law Contravenee Food and Drugs 1955, Section Summary of Le Prosecutions ord	ed S Act, 2.	PROCEI by Co	foreig Selling Selling snow Selling Selling Selling Selling green Selling tainin Selling coin Selling	½ lb. by mat a mou a mould a mould mould	outter content of the contain of the	t loaf cocon chocola ing pie f frozeng a slunilk con aining rolls	ng £5 £25 ut £5 £10 ce £5 £5 en alg A n- £5 a £10 £5 £5 £5	Fir 0 0 0 0 5 bsc 0 0 0 0	0 0 0 0 0 llute 0 0 0	£5 £10 £2 £5 £3 £3 discha	5 10 2 5 3 3 arge 2 3 3	s 0 0 0 0 0 0 0 0 0 0 0 0 0 0 0 0 0 0 0
Summary of Le Prosecutions ord Cases heard in I	ed S Act, 2.	PROCEI by Co	foreig Selling Selling snow Selling spong Selling of wi Selling green Selling tainin Selling coin Selling	½ lb. by mat a mou a mould a mould includ	outter content outley o	t loaf cocon chocola ing pie f frozeng a slunilk con aining rolls	ng £5 £25 ut £5 £5 en ag An £5 a £10 £5 £5 £5 £5 £5 £10 £5 £10 £5	Fir 0 0 0 0 0 5 absc 0 0 0 0	0 0 0 0 0 0 0 0 0 0 0 0 0 0 0 0 0 0 0	£5 £10 £2 £5 £3 £3 discha	5 10 2 5 3 3 3 arge 2 3 3	0 0 0 0 0 0 0 0
Summary of Le Prosecutions ord Cases heard in I	ed S Act, 2.	PROCEI by Co	foreig Selling Selling snow Selling spong Selling of wi Selling green Selling tainin Selling coin Selling	½ lb. by mat a mou a mould a mould includ	outter content outley o	t loaf cocon chocola ing pie f frozeng a slunilk con aining rolls	ng £5 £25 ut £5 £5 en ag An £5 a £10 £5 £5 £5 £5 £5 £10 £5 £10 £5	Fir 0 0 0 0 0 5 absc 0 0 0 0	0 0 0 0 0 0 0 0 0 0 0 0 0 0 0 0 0 0 0	£5 £10 £2 £5 £3 £3 discha	5 10 2 5 3 3 3 arge 2 3 3 3	0 0 0 0 0 0 0 0 0
Law Contravenee Food and Drugs 1955, Section Summary of Le Prosecutions ord Cases heard in N	ed S Act, 2.	PROCEI by Co trates'	foreig Selling Selling snow Selling spong Selling of wi Selling green Selling tainin Selling coin Selling coin Selling	½ lb. by mat a mou a mould a mould including a sa a load	outter content of the contain outly of the contain	t loaf cocon chocola ing pie f frozeng a slunilk con aining rolls	ng £5 £25 ut £5 £5 en ag An £5 a £10 £5 £5 en evidence	Fin 0 0 0 0 5 absorber 0 0 0 warr	0 0 0 0 0 0 0 0 0 0 0 0 0 0 0 0 0 0 0	£5 £10 £2 £5 £3 £3 discha	5 10 2 5 3 3 3 arge 2 3 3 3	0 0 0 0 0 0 0 0

Prevention of Atmospheric Pollution (Clean Air Act, 1956)

SMOKE CONTROL AREAS

Area Numbe	r Location	Acreage	Operative date	Dwelling houses	Other properties
	Mark Hall North, South and part of Netteswell	865	1.11.61	5,109	129
2.	Hare Street and Little Parn- don, including The High, Wych Elm, Burnt Mill and				
2	The Pinnacles	1,704	1.11.63	3,309	234
3.	Great Parndon, Kingsmoor, Stewards and Passmores	1,620	1.11.63	648	14
4.	Tye Green, Brays Grove, Lat- ton Bush and Potter Street	1,006	1.11.64	6,365	126

Atmospheric Conditions

	A A Mean	ir Tempera (Fahrenhe B Mean		Rainfall in inches	Smoke and Dioxic microgra cubic n Netteswe	de in ms per netre
	Min.	Max.	A & B		Smoke	SO:
January	21.3	35.4	18.3	.79	72	216
February	24.9	35.2	30.0	.89	69	169
March	36.9	50.1	43.5	2.43	35	140
April	40.0	55.9	47.9	2.05	28	145
May	42.2	60.9	51.5	1.53	18	127
June	50.4	69.3	59.8	1.70	10	157
July	49.5	70.4	59.9	1.48	13	160
August	50.5	67.4	58.9	2.74	11	107
September	47.2	64.7	55.9	1.83	23	90
October	44.8	58.7	51.7	1.98	32	133
November	40.9	52.5	46.7	3.25	47*	96*
December	29.5	41.1	33.8	.34	60*	96*

^{*} The readings for November and December were taken at the Town Hall The meteorological data were supplied by the Harlow Development Corporation. Observations of smoke and sulphur dioxide were made by the Public Health Department.

Rodent Control (Prevention of Damage by Pests Act, 1949)

Properties dealt with					 	 	491
Inspections made		. 10			 	 	1,941
Properties inspected as	nd no	infesta	ition fo	ound	 	 	22
Infestations:							
Rats-major					 	 	2
minor					 	 	166
Mice—major					 	 	Nil
minor					 	 	34
Complaints received					 	 	222
Contracts entered into					 	 	39
Infestations treated by					 	 	208
Sewer manholes baited	(infe	station	found	—2)	 	 	14

Factories—Factories Act, 1961

(a) Inspections

(a) Inspections					
					Occupiers prosecuted
(i) Factories in which Sections and 6 are to be enforced Authorities	d by Loc		5	rall ron t of Nettern Street and -coluder	2. Hare — 300
(ii) Factories not included in (Section 7 is enforced by Authority	the Loc	al	24	3	of To-
(iii) Other premises in which S enforced by the Local Au cluding outworkers' premise	thority (e	x-	22	Bush and Condition	Atto — the ris
		181	51	3	
(b) Cases in which defects wer		medied		by H.M.	Number of prosecutions
		2	—	-	—
Overcrowding (S.2)	_ 88		_		smil
Unreasonable temperature (S.3.)	2 19 8		_		tor <u>im</u> store
Inadequate ventilation (S.4.)		- 10		- TOP-	-
Ineffective drainage of floors (S.6.)		1 hours	<u> </u>	_	Tell L
Sanitary conveniences (S.7.)					
(i) Insufficient (ii) Unsuitable or defective	-	_	_	_	
(iii) Not separate for sexes		<u> </u>	<u>u</u>		ist limbus
Other offences against the Act (not including offences relating to outwork)	bould-		1	aline die slien die Debesoo	Properties all Interestions Properties to
-			-		

(c) Outwork

One hundred and thirty-eight outworkers were on the register at 31st December, 1963, and were engaged mainly on work in connexion with wearing apparel.

Summary of other work carried out by Public Health Inspectors

Complaints investigated and action to	taken						387
Intimation notices served							114
Statutory notices served							8
Statutory notices complied with							10
Inspections of food premises, include	ding fo	ood she	ops, ba	akehous	ses, ma	arket	
							1,029
Inspections of shops other than food	d shop	os					28
Inspections of premises in connexion	on wi	th duti	es uno	der the	Petro	leum	
(Consolidation) Act, 1928							152
Inspections of hairdressers' establish	hment	S					2
Inspections of swimming pools							21
Inspections of schools—general							3
Inspections in connexion with refus	e colle	ection					20
Inspections of drainage							124
Visits in connexion with infectious of	disease	es					1,593
Visits in connexion with caravans							24
Visits in connexion with complaints	s and	nuisan	ces (o	ther the	an hou	ising	
matters)							21
Visits in connexion with insect and	pest is	nfestati	ons				103
Visits in connexion with Smoke Co.	ntrol	Areas					463
Visits in connexion with other duties	under	r Clean	Air A	ct, 195	6		557
Inspections of places of entertainme	ent						2
Visits in connexion with water sup	plies						24
Sundry other visits							41

COUNTY COUNCIL HEALTH SERVICES

Ante-Natal Clinics							
(a) Ante-natal attendances (b) Post-natal attendances							10,229 542
(b) Tost-natar attendances							342
Child Welfare Clinics							
Number of children born in							1,376
Number of children born bet	ween 1	958 and	1962				2,206
Total attendances		***					26,431
Mothercraft and Relaxation Cl	asses						
Number of classes held							406
Number of attendances							2,212
Midwifery and Home Nursing							
Number of cases attended by	midwi	ves:					
(a) domiciliary confinements							760
(b) as maternity nurses after	-			-			233
Number of visits paid by hor	ne nurs	ses				11111	10,247
Health Visiting							
Number of visits made							12,691
Number of children tested for							1,325
Number of special home visit	s to col	llect urir	ie spe	ciment	s in con	nex-	
ion with above				***	•••		318
Immunizations (other than B.C.	G.)						
Smallpox							392
Re-vaccinations						***	215
Diphtheria/pertussis/tetanus		***		•••			1,240
Booster doses			•••				287 26
Diphtheria/tetanus Booster doses							114
Diphtheria							23
Booster doses							585
Pertussis							Nil
Booster doses							Nil
Tetanus							209
Booster doses							133
Poliomyelitis—Salk vaccine							41
Booster doses —Sabin oral vaccine							170 1,948
Booster doses (including		comple	ting o	course	commer	nced	1,740
with Salk vaccine)							1,336

B.C.G. Vaccination (School children only)

N	umber to w	hom offe	red							1,205
N	umber give	n tubercu	lin test	after	parents	s' conse	ent obta	ined		789
P	ercentage									65.5
N	umber who	gave a	positive	react	tion to	tubero	ulin tes	t		92
N	umber vacc	inated wi	ith B.C.	.G.						528
Numb	er of staff	examine	d by A	ssista	nt Co	unty N	1edical	Officer	s	
(a) Entrants	to Count	y Coun	cil Ser	vice					328
()) Teachers	and an	plicants	for	admiss	ion to	Teache	ers' Tra	ining	
(,) I cucifers	erres est	Pare serves		DE CHERREN DO				minis	

Outbreak of Typhoid Fever Connected with Corned Beef

I. ASH,* M.D., D.P.H.

G. DONALD W. McKENDRICK, + M.A., B.M., M.R.C.P. M. H. ROBERTSON, M.B., CH.B., M.C.PATH.

H. L. HUGHES, D.P.A., M.R.S.H.

Typhoid fever has never been a major killing disease in the history of this country and deaths from it have always been greatly exceeded by those from such common ailments as measles or whooping-cough. Epidemics of typhoid are now rare, but between 1951 and 1962 an average of 134 cases a year were reported in England and Wales.

The following is an account of a sharp localized outbreak of typhoid fever in Harlow, Essex.

The Outbreak

The infection came to light on 1 June 1963, when, as a result of laboratory tests, typhoid fever was diagnosed in four patients admitted to St. Margaret's Hospital, Epping, because of P.U.O. over the preceding two weeks. All general practitioners in the town were immediately alerted and asked to treat with suspicion every unexplained pyrexia. This resulted in more cases being suspected and confirmed during the ensuing days. In all, 26 persons were affected, but three of them had no clinical symptoms. Twenty-one came from eight households with two or more cases in each, and five were single cases. Their age and sex distribution is shown in Table I.

TABLE I

Age:	-5	-10	-15	-20	-25	-30	-35	-40	-45	-50	Total
Male Female	3		1 2	1	1 2	1		3 2	2	<u></u>	12 14
Total	4	2	3	2	3	2	2	5	2	1	26

Consultant Pathologist, St. Margaret's Hospital, Epping.
Chief Public Health Inspector, Harlow Urban District Council.

COPYRIGHT @ 1964. ALL RIGHTS OF REPRODUCTION OF THIS REPRINT ARR RESERVED IN ALL COUNTRIES OF THE WORLD 332/64

Medical Officer of Health, Harlow Urban District Council.
 † Consultant Physician in Infectious Diseases, St. Ann's Hospital, Tottenham, and Rush Green Hospital, Romford.

It must be pointed out that Harlow is a town with a predominantly young population, so that the high proportion of cases in the lower age-groups is not significant.

The dates of onset (Table II) could be established with a certain degree of accuracy in most of the 23 clinical cases.

TABLE II

Date of Onset	May										June	
	15	16	17	18	19	21	22	23	25	26	1	3
No. of cases	5	2	2	4	1	2	1	2	1	1	1	1

However, in some the early symptoms were so mild and vague that the patients could not be certain of the dates, which are therefore of necessity only approximate.

The two cases which occurred in June could be either primary with a somewhat long incubation period or secondary. They were a man and his daughter in whose family two other children were confirmed cases of typhoid with onset on 23 and 26 May.

Laboratory Diagnosis

All strains of Salmonella typhi isolated during the outbreak were sent to the Enteric Reference Laboratory for confirmation and bacteriophage-typing. They belonged to Vi-phage type A, which is of world-wide distribution and is the second commonest type encountered in the world as a whole (Felix, 1955).

The Harlow strain was sensitive to the following chemotherapeutic and antibiotic substances by the dry disk method: sulphonamide, furazolidone, streptomycin, chloramphenicol, neomycin, colimycin, framycetin, ampicillin, polymyxin, and paromomycin, and was poorly sensitive to tetracycline. In addition, tube sensitivity tests were carried out using serial dilutions of chloramphenicol pure powder and three of the newer antibiotics in broth. The following bacteriostatic levels were determined: chloramphenicol 2 μ g./ml., colimycin methyl sulphonate 2 μ g./ml., kanamycin 3.5 μ g./ml., ampicillin 2.5 μ g./ml.

Preliminary diagnosis of suspected cases was carried out in St. Margaret's Hospital, Epping, and screening of contacts in that hospital and the Public Health Laboratory, Chelmsford. Criteria accepted for bacteriological diagnosis were the isolation of Salm. typhi from the blood or stool or a high or rising titre of antibody to Salm. typhi in the patient's serum. Agglutination tests were set up against the following three antigens: Salm. typhi H, Salm. typhi O, Vi, and the following titres accepted as positive: Salm. typhi O 1:125; Salm. typhi H 1:125, Vi 1:10. A raised H agglutination titre is not generally

accepted as proof of infection in people who have been inoculated with T.A.B. vaccine, owing to the occurrence of anamnestic rises, and while a raised O agglutination titre in such cases is accepted it cannot be regarded as diagnostic of infection with Salm. typhi, as the somatic antigens of Salm. typhi are common to all members of Kauffmann's salmonella group D. Vi antigen also occurs in Salm. paratyphi C among others. In this series of cases all three antibody levels were determined, but no case was regarded as positive on serological grounds alone unless the titres of H or Vi antibody reached the levels stated and the O titre was at least 1:125.

In all, 26 cases fulfilled these conditions: 23 were clinical cases and three had no symptoms but were excreting the organism. All cases, with the exception of four who fell ill outside Harlow and were treated in different hospitals, were admitted to St. Ann's Hospital, Tottenham (13 cases) or Rush Green Hospital, Romford (nine cases).

Of the 22 cases investigated and treated by us only three fulfilled all three criteria, eight fulfilled two only, and 11 fulfilled only one, although one symptomless excreter did not have blood cultures taken and one case had no Widal test carried out. The 11 cases fulfilling only one criterion consisted of five with positive stool cultures, four with positive Widal reactions, and two with positive blood cultures. The eight cases fulfilling two criteria consisted of three with positive stool cultures and Widal reactions, two where the organism was isolated from the blood and stool, two with a positive blood culture and positive or rising titre Widal reaction, and one with a positive stool culture and a rising titre of antibodies.

All samples from all but one patient and a few blood cultures from another case were taken after the latter part of the second week of illness. It is advisable, therefore, that in this country at least, when screening close contacts and suspected clinical cases of typhoid fever, blood and stool cultures and Widal examination should be carried out regardless of the stage of the illness. It is noteworthy that nine of these 22 cases had positive blood cultures; indeed, in four of them the organism was isolated only from the blood. Of these nine positive cultures, only one was taken during the first week of illness, one during the second, and five during the third week. Two others were from a symptomless case and a mild case, and were probably taken during the third week. This observation confirms those of Huckstep and others quoted by him (Huckstep, 1962). Blood culture should be performed even if the subject is apparently asymptomatic, as is illustrated by two cases mentioned later.

Isolation of the organism from the blood is, of course, diagnostic, but the Widal reaction requires care in its interpretation as discussed above. The following instance could easily have set the epidemiological investigation of this outbreak on a completely false scent.

A large number of food-handlers in the shopping area, described below, had their Widal tests carried out in addition to faecal examination. One man giving a history of gastro-intestinal illness in Spain was found to have the following agglutinins in his serum: Salm. typhi O 1:512; Salm. typhi H nil, Vi nil. He was employed in a food shop close to the butcher's shop finally implicated. His serum was promptly tested against Salm. enteritidis H antigen, but no antibodies were detected. Salm. wangata (O—9, 12; H—z4, z23) was grown from his faeces, thus explaining his serological findings.

Nine of the 22 cases did not produce a positive Widal reaction according to the criteria stated above. Of these, however, three had a rising titre and two others were young children who, having had no T.A.B. inoculation, showed a raised H agglutinin titre. Only one case seemed to show no antibody response at all except to the Vi antigen, and that but weakly. All these patients were treated with antibiotics, five received ampicillin, three chloramphenicol, and one both these drugs. Effective treatment by destroying the organism and removing the antigenic stimulus may reduce the chances of observing a rising titre of antibodies in the course of the illness.

A white-cell count of over 10,000 cells/c.mm. virtually excludes typhoid fever, and there was a normal or low count in every case in the present series.

Clinical Features

The main clinical and laboratory features of the 22 patients admitted to St. Ann's or Rush Green Hospitals were in all respects common to what we should expect in typhoid, emphasizing the importance of fever, lethargy and mental apathy, the frequency of cough and sore throat, and the fact that diarrhoea (which occurred in only 10 patients) is by no means an essential symptom of enteric fever. Respiratory symptoms were significant enough in the early stages in 10 patients to lead practitioners to diagnose tonsillitis or bronchitis. No fewer than 15 patients showed rose spots on admission to the infectious-disease units. Clinical evidence of myocarditis appeared in only four patients, but a further five showed electrocardiographic changes during the febrile stage. All E.C.G.s returned to normal during convalescence.

Of the nine cases with positive blood cultures the following two denied any symptoms.

A woman of 39, the wife of a known case. Investigation showed a rising Widal titre, and after admission to hospital she was found to be running a remittent fever up to 102° F. (38.9° C.), yet she denied all symptoms. Fever persisted for five days, falling to normal two days after starting treatment with ampicillin.

Her daughter, aged 11 years, had no symptoms, no fever, and no abnormal physical signs. Typhoid bacilli were recovered from stools as well as blood culture.

In 16 patients specific treatment consisted of one week's chloramphenicol in a dosage of 75 mg./kg./day followed by a second week in a dosage of 50 mg./kg./day. The remaining six patients were given ampicillin (3 g./day for an adult) for two weeks. Ampicillin was also used for the only patient who relapsed (with a cholecystitis) and for the only patient who produced a positive stool culture during his clearance tests. Six patients with marked toxaemia received prednisolone for from five to eight days. Four of these showed dramatic improvement within 36 hours, but the other two were slower to respond.

All 22 patients recovered without sequelae. Vi antibodies had disappeared from the blood of all cases by three months after discharge from hospital.

The remaining four patients contracted the infection in Harlow but were diagnosed and treated elsewhere. Two were a young couple normally resident in the town; when both fell ill they went to stay with friends in Hertfordshire in order to be nursed there. Their address could not be found for some time, but when they were finally traced and examined on the 31st day of illness Salm. typhi phage type A was isolated from the stools of the woman and she also had a suspicious Widal reaction. Her husband, who was less severely ill, had had T.A.B. inoculation in the Forces two years earlier. His stools were negative and the Widal test showed raised titres against Salm. typhi H, Salm. paratyphi AH and BH, and against Vi antigens.

Another patient, resident in Croydon, had consumed contaminated food in Harlow. Thirteen days later she complained of sickness, headache, and general malaise, but recovered after three days and returned to work. Salm. typhi was obtained from her stools 41 days after infection and she was treated as a convalescent carrier.

Finally, a man from Harlow, a chronic schizophrenic, was found to have typhoid fever while in a mental hospital in Colchester. Both his wife and son were confirmed cases, and at the time when they fell ill he too complained of headache, general malaise, and constipation. A week later he was admitted to the mental hospital, where he developed diarrhoea and lassitude. On the 25th day of disease *Salm. typhi* was grown from his stools and his Widal reaction showed high titres against *Salm. typhi* H, O, and Vi antigens.

Epidemiological Investigations

Preliminary investigations were carried out on Whit Sunday and Monday, 2 and 3 June. All patients in hospital and their families at home were visited and carefully interrogated. Rectal swabs were taken of everybody who had had more than casual contact with the cases.

From the beginning it was obvious that we were faced with an explosive outbreak, of as yet unknown extent. Water and milk were therefore immediately thought of as possible vehicles of infection, but both were soon ruled out. The whole population of the town is supplied by only two dairies, each covering a wide distribution area stretching beyond Harlow and even beyond the boundaries of the county. Contaminated milk would therefore have caused a very large number of cases throughout the town, while all the cases known at the time were localized within a limited area. Apart from these considerations, a check of the temperature records showed no breakdown in the pasteurization process of the milk. As to water, this is distributed by one company only through relatively new mains, so that any pollution would have affected the whole of Harlow. Routine samples taken in May by the Public Health Department and by the company were negative. and there was no record of any damage to water mains or sewers and no interruption of the water supply for any reason. Automatic chlorination records were checked and found satisfactory. Nevertheless, to exclude the possibility of localized damage to the mains, 40 samples of water were examined bacteriologically in the course of the next two days and pressure was tested at 161 points of the distribution system. All these tests were negative, and it was therefore concluded that food must be the source of infection. As soon as the shops reopened after Whitsun investigations were started in this direction. By that time seven confirmed cases were in hospital, and others, later diagnosed as typhoid fever, were being investigated.

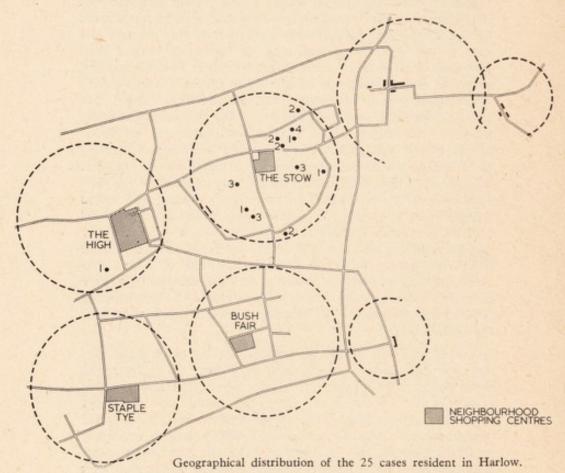
The new town of Harlow has been built on the principle of self-contained neighbourhood areas, each with its own shopping centre. All the cases of typhoid fever except two occurred around the Stow shopping centre (see Map), and it was assumed that one of the 15 food shops there was responsible for the outbreak. Inquiries were made into the medical histories of persons employed in these shops and of those who had left within the preceding two months. All of them, as well as itinerant vendors, roundsmen, and delivery boys, were required to submit to rectal swabbing at a near-by clinic. At the same time, sewer swabs were placed in manholes serving the shopping centre. The first batch of these swabs was examined after 36 hours and subsequent ones after remaining in situ 7, 25,

30, and 35 days. Foodstuffs likely to carry salmonellae, such as fresh and synthetic cream, desiccated coconut, and egg products, were taken from the shops in The Stow and submitted to the public health laboratory for examination. With the exception of a sample of imported egg albumen, which yielded Salm. infantis, no pathogenic organisms were grown from them.

Despite the fact that the infected food must have been consumed early in May and almost a month had elapsed since, repeated and searching interrogations of the patients and their families proved most useful and revealing. Soon after the start of the investigation it became apparent that most of the affected households were customers of the same butcher's shop, and later it was ascertained that they all had eaten corned beef. However, because there are only three butchers in that shopping centre, it was necessary to be quite sure that it was not merely a coincidence that the victims had bought their corned beef in that particular shop. Therefore, while this clue was being pursued, the search for a carrier continued and all foodhandlers who had already been swabbed were now submitted to Widal tests and faecal specimens were taken for culture. Altogether during the epidemiological investigation of the outoutbreak 403 rectal swabs, 361 faecal specimens, 167 blood samples, and 16 specimens of urine were examined. Included in these numbers are contacts of clinical cases who, as a matter of policy, had at least one Widal test, one rectal swab, and three faecal specimens each. With the exception of four cases involving close contacts of patients, all these examinations were negative. Case histories of the patients provided overwhelming circumstantial evidence to implicate the butcher's shop and the corned beef.

Twenty-one out of the 26 persons affected were quite sure that they had eaten corned beef purchased sliced from the same butcher's shop early in May. One stated that she had bought some cooked meat there but could not remember whether it was corned beef. One woman thought she had bought some brawn, but her husband, also a patient, could not remember having had any brawn but was quite certain that they had eaten corned beef. Another woman was in the habit of preparing corned-beef sandwiches for her husband, a milk roundsman, who contracted typhoid. Neither she nor her daughter had had any of this meat, but both became infected. In this case cross-contamination in the kitchen is a possibility. Finally, a little boy, a symptomless excreter, picked up Salm. typhi from a neighbour's child with whom he played and who was later confirmed as a clinical case. In six households some members disliked corned beef and had not eaten any; they remained well.

The case of a boy of 12 years is particularly interesting because, apart from the woman in Croydon mentioned earlier, he is the only patient living outside the localized area of the outbreak and his family never buy at the particular butcher's shop. He and another boy helped the milkman referred to earlier with his rounds; each worked during alternate weeks. His turn was during the week ending 11 May, and on at least one occasion he had a corned-beef sandwich from the milkman. He fell ill on 22 May, five days after the milkman. The other boy, who was also given sandwiches by his employer, but at a different time, did not sicken.



The implicated butcher's shop belongs to an organization which has many shops and stores in London and the Home Counties. The cleanliness of this shop is satisfactory. The staff consists of two butchers, one of whom is in charge, and a 15-year-old apprentice who contracted typhoid fever. The two butchers have been with the same shop many years, the apprentice only since 16 April. A fourth person employed temporarily had left before the outbreak. A grocer's shop belonging to the

same organization is next door. It has a separate entrance but in the back communicates with the butcher's shop, and clothes lockers and toilets are common to both.

The fact that members from most of the affected households had shopped at the suspected shop is in itself very significant, since of the three butchers in The Stow shopping centre, all selling sliced corned beef on the premises, it is the one with the smallest trade. The corned beef comes out of 6-lb. (2.7-kg.) tins manufactured in South America. The tins are opened when required and the meat is sliced and sold loose. According to the records in the butcher's shop, there was 3 lb. (1.36 kg.) of corned beef left unsold on Saturday, 4 May. During the week ended 11 May three new tins were opened, and of the contents of the last one only 2 lb. (0.9 kg.) was sold by closingtime on Saturday. If one assumes that on an average the same quantity of corned beef was sold every day during the week in question, then the contents of a newly opened tin were sold over a period of three days, though it could possibly be longer if trade was slack during that part of the week.

There is evidence pointing to 9 and 10 May as being two of the dates when the contaminated meat consumed by eight patients was bought. Their onset of symptoms was between 17 and 26 May, giving an incubation period of 9 to 18 days. In five persons the date of onset was 15 May, and it must therefore be assumed that either they bought and consumed the infected food up to three days before 10 May or their incubation period was particularly short.

Other investigations also pointed to the week ending 11 May as the time of infection, and in the case of seven patients it was possible to pinpoint the date when the contaminated meat was purchased. A woman and her husband bought corned beef at the implicated shop regularly every Friday. Both fell ill—one on 18 May the other on 19 May. A relative, living in Croydon, stayed with them in Harlow on 11 and 12 May. On the first day of her stay they all had corned-beef sandwiches and she fell ill on 23 May. In this case corned beef was purchased on Friday, 10 May. In another incident, father, mother, and a little boy fell ill on 17, 21, and 25 May respectively. The woman was not a customer of the implicated butcher's but shopped there on one occasion only when she took her child to hospital to see an E.N.T. consultant. The date of the visit was checked with the hospital and found to be Friday, 10 May.

Finally, a case which came to light early in July is of great clinical and epidemiological interest. It concerns a woman of 47 who suffered from an eczematous eruption at the beginning of May. This spread considerably and after unsuccessful treatment by the family practitioner she was admitted to hospital on 21 May and discharged on 6 June, the rash having

cleared. Starting from her first day of stay in hospital she had bouts of high temperature, particularly in the evenings, with shiverings and headaches. When discharged home she was lethargic, had anorexia, and felt generally ill. On 16 June she again started running a high temperature and complained of shivering followed by profuse sweating. She was readmitted to hospital on 3 July, when Salm. typhi was isolated from her faeces. A shopping diary found in the woman's home showed that corned beef was purchased from the particular butcher's shop on 9 May. From the examination of this woman's temperature chart and clinical notes it is quite certain that in addition to her eczema she was suffering from typhoid fever during her first stay in hospital and that the date of onset was around 21 May. She then had a relapse 10 days after discharge.

Discussion

Having established the shop as the place of infection and corned beef as the vehicle, it is now necessary to consider how this food became contaminated. Exhaustive search did not reveal a carrier, although at first this appeared to be the most likely possibility.

Assistants in the suspected butcher's shop had two Widal tests, one rectal swab, two faecal specimens, and a urine test each. The apprentice who himself developed typhoid fever was a victim and not the cause of the outbreak. He was in the habit of picking up bits of corned beef left over on the slicing-board, and, when the shop manager was in a generous mood, was also allowed to have some corned beef for his morning tea break. He had not been outside Harlow and had no previous history of ill-health.

One man in the shop looked like a possible carrier. He was employed there temporarily from 24 March, and on 28 March was away ill. During the war he was a merchant seaman and while on the Gold Coast had a severe febrile illness of unknown nature. This man had two rectal swabs, two stool cultures, two Widal tests, two blood cultures, and two urine tests, and all were negative. So was a sewer swab which, unknown to the man, was placed in a manhole outside his house.

The staff of the adjoining grocery shop were most carefully investigated—all with negative results.

Even people who had the remotest connexion with the shop, such as decorators who worked there towards the third week in April, were subjected to examination.

Any unsold piece of corned beef is stored overnight in a refrigerated room, where it is kept on a separate shelf. Nevertheless, the possibility was considered that it might have somehow come in contact with raw meat. Various salmonellae which live in the gut of the animal are often found on carcasses, but Salm. typhi has never been found in raw meat. It was thought that perhaps the surface of the carcass became contaminated by the hands of a meat porter and that the bacteria were accidentally transferred to cooked meat. Every porter who had delivered carcasses during the last two weeks in April and the first 10 days in May was therefore traced and examined, but no carriers were found.

The contents of several tins of corned beef of the same batch as those sold during the week ending 11 May were bacteriologically examined, but no Salm. typhi was grown from them.

The conclusions that could be drawn from all these investigations were that (a) only one 6-lb. (2.7-kg.) tin of corned beef was involved, because there were only 26 cases of typhoid and Salm. typhi was not found in other tins of the same batch, and (b) the meat was already contaminated when the tin was opened.

Instances of canned food contaminated with various strains of Salmonella before the tins were unsealed have been reported (Wildman et al., 1951; Report, 1956). Two outbreaks of typhoid fever associated with tinned meat bear resemblance to the Harlow outbreak. One was in Crowthorne (Moore, 1950) the other in Pickering (Couper et al., 1956). The mechanism of contamination in the latter incident was assumed to have been through the leakage of polluted cooling-water applied after heat-sterilization of the tins. Similar conclusions were arrived at earlier in a case of infected canned cream (Sandiford, 1954).

The tin implicated in the Harlow outbreak could not be found. At the time of the investigation it was lying buried together with scores of similar tins under many tons of refuse on the municipal tip. However, 10 unopened tins of the same batch were traced and submitted to expert examination. They were of the tapered-hole and bragged-cap variety with a locked soldered side and fully soldered slip-on ends. In two of them viable mesophilic aerobic and anaerobic spore-forming bacteria were found. This suggests post-sterilization contamination through seam leakage, because the organisms could not have survived the high temperature to which tins of corned beef are normally subjected. Moreover, the bacteria were found in that portion of the meat which was adjacent to the end-seam areas and not in the centre, where the product would have received the least heat. However, no evidence was found of seam damage in any of the tins when they were submitted to air pressure and fluorescent leak-detection tests. The failure to do so can be explained by the possibility of the microscopic channels becoming blocked either by tiny particles of food or by solder which had undergone corrosion.

One must assume, therefore, that there was seam leakage in the tin responsible for the Harlow outbreak and that the contamination of the product occurred either through cooling in polluted water or from a typhoid carrier who handled the tin when it was still wet after cooling.

Summary

An outbreak of typhoid fever due to Salmonella typhi phage type A is described. Twenty-one or possibly 23 of the 26 affected persons had eaten corned beef purchased sliced from one shop. The others became infected through close contact with confirmed cases. Very extensive investigations did not reveal a carrier in either this or any other shop within the localized area of the outbreak. There is strong circumstantial evidence that the vehicle of infection was corned beef from one 6-lb. (2.7-kg.) tin contaminated before it was opened.

We should like to record our thanks to Drs. E. S. Anderson, Betty Hobbs, and Joan Taylor, of the Central Public Health Laboratory, Colindale, for phage-typing, bacteriological examination of corned beef, and identification of Salmonella wangata respectively; to Dr. R. Pilsworth, Director, Public Health Laboratory, Chelmsford, and his staff for the examination of a large number of specimens of food, blood, and faeces; to Dr. W. Alcock, M.O.H. Watford, Dr. S. L. Wright, M.O.H. Croydon, and Dr. J. D. Kershaw, M.O.H. Colchester and Consultant Myland Hospital, for information about the four patients diagnosed and treated in their areas; to Mr. J. R. Everton, of the Research Department, Metal Box Company Ltd., for the expert report on tins and their contents; to Messrs. Parke Davis Ltd. for supplying chloramphenicol pure powder, and Beecham Laboratories Ltd. for ampicillin-both for sensitivity tests; and to the staff of the Health Department, Harlow, and the pathological laboratory, St. Margaret's Hospital, Epping, for their many long hours of work in connexion with the outbreak.

REFERENCES

Couper, W. R. M., Newell, K. W., and Payne, D. J. H. (1956). Lancet, 1, 1057.

I, 1057.
Felix, A. (1955). Bull. Wld Hlth Org., 13, 109.
Huckstep, R. L. (1962). Typhoid Fever and Other Salmonellae Infections. Livingstone, Edinburgh.
Moore, W. B. (1950). J. roy. Sanit. Inst., 70, 93.
Report (1956). Mth. Bull. Minist. Hlth Lab. Serv., 15, 265.
Sandiford, B. R. (1954). Ibid., 13, 153.
Wildman, J. H., Grant Nicol, C., and Tee, G. H. (1951). Ibid., 10, 190.



