[Report 1948] / Medical Officer of Health, Neath R.D.C.

Contributors

Neath (Wales). Rural District Council.

Publication/Creation

1948

Persistent URL

https://wellcomecollection.org/works/eajdgw8q

License and attribution


You have permission to make copies of this work under a Creative Commons, Attribution license.

This licence permits unrestricted use, distribution, and reproduction in any medium, provided the original author and source are credited. See the Legal Code for further information.

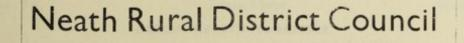
Image source should be attributed as specified in the full catalogue record. If no source is given the image should be attributed to Wellcome Collection.



Wellcome Collection 183 Euston Road London NW1 2BE UK T +44 (0)20 7611 8722 E library@wellcomecollection.org https://wellcomecollection.org



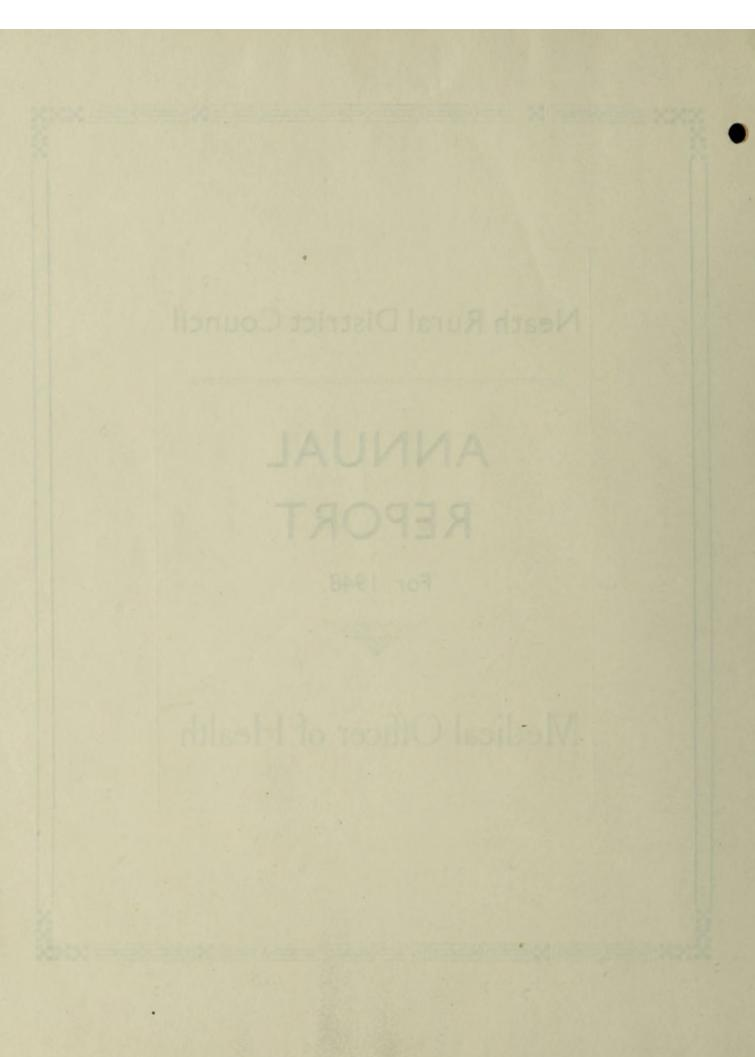




ANNUAL REPORT

For 1948.

Medical Officer of Health



Neath Rural District Council

1

	Chairman		Councille	or ATEYO,	E. J.
	Vice-Chairman		Councill	or JAMES, J	OHŇ.
- Councillor	Allen, T. G.	Councillor	EVANS, J. T., J.P.	Councillor	JONES, GEO., J.P.
	ARTHUR, DAVID.	.,	FROST, T. G.		JONES, WM., J.P.
	BARNARD, S.		GEORGE, J. S., J.P.		LUNN, J. J.
	DAVIES, A. M.		GEARY, R., J.P.		REES, T.
	DAVIES, D.		HULL, DAVID.		SMITH, R. M., J.P.
	DAVIES, GWYN.		JONES, AMY, J.P.		THOMAS, ALUN.
	DAVIES, JOHN.		JONES, BLODWEN, J.P.		THOMAS, GETHIN.
13	DAVIES, MARY, E.		Jones, Dan.		VOWLES, A.
	DAVIES, WM.		JONES, EDITH.	,,	WILLIAMS, IW

PUBLIC HEALTH COMMITTEE.

Chairman Vice-Chairman Councillor J. J. LUNN. Councillor A. M. DAVIES.

Mrs. EDITH JONES. Mrs. BLODWEN JONES, J.P.

MATERNITY AND CHILD WELFARE COMMITTEE.

Chairman Vice-Chairman All members of the Council and the following Co-opted Members :--Mrs. M. K. JENKINS. Mrs. BOYLE. Mrs. Cousins. Mrs. C. Hopkins. Mrs. E. Alpin.

Mrs. GEARY. Mrs. R. PRICE. Mrs. James. Mrs. M. Weaver.

Mrs. GWYN. Mrs. H. J. HOOPER. Mrs. J. S. WILLIAMS. Mrs. LUNN.

HOUSING COMMITTEE.

Councillor WILLIAM JONES, J.P. Councillor R. GEARY, J.P.

Vice-Chairman

Chairman

WATER COMMITTEE.


Chairman Vice-Chairman Councillor JOHN JAMES. Councillor T. REES.

Public Health Officers

Medical Officer of Health :	
J. GRIFFITHS, O.B.E., M.R.C.S. (Eng.), L.R.C.P. (Lond.), D.P.H. (Lond. & Eng	.).
Medical Officer for Maternity and Child Welfare Cer	
I. GRIFFITHS, O.B.E., M.R.C.S. (Eng.), L.R.C.P. (Lond.), D.P.J. (Lond. & Eng	
Obstetric and Gynaecological Consultant :	in the second
J. LLOYD DAVIES, M.D. (Lond.), M.R.C.PLond.), F.R.C.S. (Edin.), D.P.H. (I	ond, & Eng)
Obstetric and Gynaecological Consultant :	
A. F. SLADDEN.	
Senior Sanitary Inspector :	
-C. G. STANFORD, C.R.S.I. & S.I.E.J.B., R.S.I. Meat Cert.	
District Sanitary Inspectors :	
T. HOWELL BEVAN, C.R.S.I. & S.I.E. J.B., R.S.I. Meat Cert.	
F. W. MILES, C.R.S.I. & S.I.E. J.B., R.S.I. Meat Cert.	
Senior Health Visitor :	
G. H. JAMES, Registered State Nurse, C.M.B. Cert., H.V. Cert. (R.S.I.)	
Health Visitors :	
O. LEWIS, C.M.B. Cert., H.V. Cert. (R.S.I.)	
E. EDWARDS, Registered State Nurse, C.M.B. Cert., New H.V. Cert (R.S.I.)	
J. M. HOPKINS, Registered State Nurse, C.M.B. Cert., New H.V. Cert. (R.S.I.)	
Senior Clerk :	Temporary Housing Clerks :
-GLYN J. PHILLIPS, C.R.S.I. & S.I.E. J.B.	JOHN M. MORGAN.
Housing Clerk :	B. D. JONES.
D. J. DAVIES.	I. T. REES.
Clerks :	G. H. BOWDEN.
WINIFRED BLOXHAM, Mrs. G. TOMBE	Rodent Officer : C. H. FOSTER
	,,

Neath Rural District Council

2



PUBLIC HEALTH DEPARTMENT, ORCHARD CHAMBERS, NEATH.

To the Chairman and Members of the Neath Rural District Council:

I have pleasure in submitting to you the Annual Report for 1948.

As you are aware, Dr. John Griffiths retired from the post of Medical Officer to the Council in September, 1948, and I was appointed as his successor in July, 1949.

The birth-rate for the year is 16.8 as compared with 19.9 for the previous year, and the deathrate is 10.3 as compared with 11.7 for the previous year.

The Infantile Mortality Rate is 46, which is the same as for 1947. During the year there were 6 Maternal Deaths.

There was one death from Diphtheria in a child who was not immunised and there was also one death from Measles.

Tables of Statistics of births, deaths, infantile mortality, sanitary circumstances, infectious diseases, etc., etc., are given in the Report.

During the year work was in hand on the sewering of Melincourt and Clyne and early in 1949 work commenced on the sewering of the Hirwaun end of the Parish of Rhigos. Also in 1949 schemes have been submitted and Inquiries held relative to the sewering of Abergarwed and Rhigos Villages.

I am, Mr. Chairman, Ladies and Gentlemen,

Yours faithfully,

H. R. STUBBINS.

Report

1.-STATISTICS AND SOCIAL CONDITIONS OF THE AREA.

Area.—The acreage of the Neath Rural District (including land and inland water) is 52,039. The acreage of each Parish is as follows :—

as follows :		
Baglan Higher		1,178 acres
Blaengwrach		2,869
Blaenhonddan		3,466
Clyne		2,195 ,,
Coedffranc		3,826 ,,
Dyffryn Clydach		1,725 .,
Dulais Higher		6,261
Dulais Lower		5,227 ,,
Michaelstone Higher		2,410
Neath Higher		6,870
Neath Lower		2,101 .,
Resolven		4,672 ,,
Rhigos		5,583 ,,
Tonna		3,116

Population.—The census population of 1931 is 39,783. The Registrar-General's estimated population for 1948 is 41,200.

Rateable Value and Sum Represented by a Penny Rate :--

(a) Total rateable Value
 (b) Produce of a Penny Rate—General Rate Purposes

$\begin{array}{ccccccccc} \pm 147,933 & 0 & 0 \\ \pm 546 & 10 & 10 \end{array}$

resident population

Deaths 2

4

10.3

Rate per 1,000 total live and still births. 2.80

5.61

8.41

Death-rate.

46 44 184

le.

Extracts	from Vit	al Statistics of	the	Year :	М.	F.	
	LIVE BIRTHS	{ Legitimate { Illegitimate		683 11	365 8	318 3	Birth-rate per 1,000 of the estimated population 16.8
	STILL- BIRTHS	(Legitimate) Illegitimate		<u>19</u>	12 —	7	Still-bith rate per 1,000 Live and still births 26.6
	DEATHS			425	240	185	Death-rate per 1,00 of the estimated

materna	1 De	atns.			
		Puerperal and Po Other maternal c	tive sep	osis	
		Total			

Death Rate of Infants under One Year of Age :---

All infants per 1,000 live births Legitimate Infants per 1,000 legitimate live births Illegitimate Infants per 1,000 illegitimate live births

MEASTES (all ages)	- 1
,, MEASLES (all ages) 1 DIADRHOEA (under 2 mars)	0 1
,, DIARRHOEA (under 2 years) 3	4 1
,, WHOOPING COUGH (all ages) 0	0 0
Age Distribution of Cancer Deaths :	
	Female
0—25 years 0	0
25—35 years 0	0
35—45 years 0	2
45—55 years *3	6
55—65 years 8	4
65 years and onwards 13	11
_	
24	23

Births.—The proportion of live male to live female births for the year is as 1,000 is to 860. The number of births and birth-rates for the Neath Rural District are shown in the following Table :—

Year	Births	Birth-rate	
1939	623	15.3	
1940	676	17.0	
1941	661	16.4	
1942	701	17.7	
1943	697	17.7	
1944	802	20.3	
1945	656	16.6	
1946	741	18.5	
1947	800	19.9	
1948	694	16.8	

Year.	Still-births.	per 1,000 Live
1 0107.		and Still-births
1939	36	54.6
1940	30	42.4
1941	25	36.4
1942	26	37.1
1943	22	31.5
1944	31	37.2
1945	17	25.3
1946	17	28.8
1947	. 25	30.3
1948	19	26.6

Deaths.—The deaths at all ages from all causes during the year 1948 amounted to 425. Of this total 240 were males and 185 females. The deaths correspond to a death-rate of 10.3 per thousand of the population.

The number of deaths, as well as the percentage at different age periods, are given below :--

Age periods	NO. OJ Deaths	I creeninge of
	-	Total Deaths.
0— 1 year	32	7.5
1- 2 years	1	0.2
2— 5 years	1	0.2
5-15 years	7	1.6
15-25 years	15	3.5
25-45 years	46	1,0.9
45-65 years	109	25.7
65 years and upwards	214	50.4
TOTAL	425	100.0
		and the second se

The number of deaths and death-rates for the area since 1939 are given in the following Table :----

Year	 No. of Deaths	Death-rates.
1939	489	12.0
1940	455	11.4
1941	513	12.7
1942	461	11.7
1943	438	11.1
1944	420	10.6
1945	454	11.5
1946	448	11.2
1947	472	11.7
1948	425	10.3

During1948 the District Coroner held inquests on 52 deaths, i.e. 12 per cent of the total deaths.

Transferable Deaths.—122 deaths occured outside the district, i.e. being persons belonging to this district. These deaths are included in the total number of deaths, 425, given above. 7 deaths occurred within the district among persons belonging to other districts and these have been transferred to the districts concerned and are not included in the total number of deaths for the area.

Seasonable Death-rate.—The following table gives the number of deaths and death-rates for each quarter of 1948 :—

		No	of Deaths	Death-rate
First Quarter			131	12.7
Second Quarter			102	9.9
Third Quarter			97	9.4
Fourth Quarter			95	9.2

The following table gives the comparative figures for Births, Deaths and Infant Mortality Rates in the County of Glamorgan :—

DISTRICT Estimated Population, 1946 Number of Births Rate per 1000 Numb of Of Population, Death Administrative County 725,200 13,715 18.9 8399 Unlocation 521,000 10,924 10,92 8218	1000 under 1000 ns. Population. 1 year. births. 0 11.6 560 41
Univer Districts 521,000 10,004 10.0 0010	110 115
Urban Districts 531,990 10,264 19,3 6318	8 11.9 417 41
Rural Districts 193,210 3,451 17.9 2081	
England & Wales 42,750,000 - 17.9 -	10.8 — 34
Aberdare 41.070 708 17.2 555	5 13.5 29 41
Barry 41,670 769 18.5 442	
Bridgend 12,790 239 18.7 124	
Caerphilly 33,690 765 22.7 417	
Cowbridge 1,110 15 13.5 9	
Gelligaer 36,000 786 21.8 356	
Glyncorrwg 8.870 204 23.0 106	
Llwchwr 25.620 400 15.6 255	
Maesteg 22,960 524 22.8 269	
Mountain Ash 31,900 656 20.6 426	
Neath 32.040 585 18.3 387	
Ogmore & Garw 22,720 457 20.1 272	
Penarth 17,850 312 17.5 208	
Pontypridd 38,860 779 20.0 489	
Porthcawl 9,210 146 15.9 129	
Port Talbot 42,830 818 19.1 450	
Rhondda 112,800 2,101 18.6 1424	
RURAL DISTRICTS.	
Cardiff 35,500 525 14.8 384	10.8 16 30
Cowbridge 13,700 317 23.1 137	
Gower 11,350 201 17.7 129	
Llantrisant 24,670 538 21.8 281	
Neath 41,200 694 16.8 425	
Penybont 34,030 637 18.7 338	
Pontardawe 32,760 539 16.5 387	

Causes of Death (Neath Rural, 1947).

				Male.	Female	Total
evers				0	0	0
				1	0	1
				0	0	0
				0	0	0
				1	0	1
System				13	9	22
				2	0	2
				1	0	1
				0	1	1
				0	1	1
				0	0	0
				0	0	0
				1	3	4
1 0	1.1.1.1					
denum				2	6	8
				0	6	6
	System io-encephali d oesphagus	System io-encephalitis d oesphagus (M) : lenum	System io-encephalitis d oesphagus (M) : lenum	System io-encephalitis d oesphagus (M) : lenum	evers 0 1 0 0 0 13 2 13 2 1 0 io-encephalitis 0 0 0 io-encephalitis 0 1 0 1 0 1 0 1 0 1 0 1 0 1 0 1 0 0 0 0 0	0 0 0 1 0 0 0 0 0 0 0 0 0 0 0 13 9 2 2 0 1 0 1 0 0 1 0 0 1 0 0 0 0 0 0 0 0 0 0 0 0 0 1 3 3 1 0 6

Causes of Death-continued.

					Male	Female	Total
Cancer of all other sites					21	8	29
Diabetes					0	3	3
Intercranial Vascular Lesions					13	22	35
Heart Disease					45	46	91
Other Diseases of Circ. System					14	8	22
Bronchitis					21	10	31
Pneumonia					9	5	14
Other Respiratory Diseases					15	ő	15
Ulcer of Stomach and Duodenur					0	i	1
Diarrhoea under 2 years					2	î	3
Appendicitis					ĩ	i	2
Other Digestive Diseases.					8	5	13
Nephritis				*****	15	14	29
Puerperal and Post Abortive Seg					15	9	20
Other Maternal Causes	para				ő	1	4
Premature Birth					5	1	G
Congenital Malformations : Bir	th Iniur		fant		0	1	12
Suicide	un mjur	1es . 11	nant		0	1	2
Road Traffic Accidents					1	0	5
					15	2	
Other violent causes					15	10	20
All other causes					23	16	39
					240	185	425

Diarrhoea and Enteritis (under 2 years).

The number of deaths and death-rates in the area since 1939 are given in the following table :---

Year	Total Births	Deaths under 2 years from Diarrheoa and Enteritis	Death-rate per 1,000 live births
1939	623	0	0.00
1940	686	4	5.83
1941	676	3	4.43
1942	701	3	4.27
1943	697	1	1.43
1944	802 -	2	2.49
1945	656	3	4.57
1946	741	4	5.39
1947	800	3	3.75
1948	694	3	4.32

Infantile Mortality.

For the purpose of calculating Infantile Mortality, there were 694 births during the year and 32 deaths of infants under One Year, giving an infantile mortality rate of 46 per thousand live births.

The infantile mortality rates for legitimate and illegitimate infants were 44 and 184 respectively.

The following table gives the number of deaths and births of infants under One Year, together with its corresponding infant mortality rate, for each year since 1939 :----

Year	Births	Deaths under 1 year	Rate per 1,000 births
1939	623	41	65
1940	686	33	48
1941	676	48	71
1942	701	51	73
1943	697	42	60
1944	802	26	32
1945	656	36	55
1946	741	35	47
1947	800	37	46
1948	694	32	46

.

Causes of Deaths of Infants under One Year.

The following are the ages and causes of deaths of children under one year of age during the year 1948 :---

	Age		
1.	Line State States	М.	Asphyxia (Infanticide).
2.	20 mins.	F.	Congenital Spina Bifida.
3.	9 hours	М.	Atelectasis.
4.	10 hours	М.	
5.	1 day	F.	
6.	1 day	М.	Prematurity.
7.	3 days.	М.	
8.	3 days.	М.	Congenital Heart Disease.
9.	6 days.	F.	Spina Bifida and Hydrocephalus.
10.	1 week.	М.	Prematurity.
11.	1 week.	F.	
12.	3 weeks.	М.	
13.	3 weeks.	F.	Broncho Pneumonia.
14.	1 month.	F.	Convulsions.
15.	1 month.	М.	Congenital Heart Disease.
16.	1 month.	М.	Marasmus.
17.	1 month.	F.	Paralytic Ilius.
18.	2 months.	F.	Asphyxia (Accidental)
19.	2 months.	F.	Gastro Enteritis.
20.	4 months.	F.	Asphyxia. (Accidental)
21.	4 months.	F.	Broncho Pneumonia.
22.	4 months.	F.	Marasmus.
23.	5 months.	М.	Convulsions.
24.	5 months.	М.	Gastro Enteritis.
25.	5 months.	М.	Post Operative Shock.
26.	6 months.	F.	Intestinal Obstruction.
27.	6 months.	М.	Cardiac Failure.
28.	7 months.	М.	Toxaemia.
29.	7 months.	М.	Tubercular Meningitis.
30.	9 months.	F.	Heart Failure.
31.	10 months	F.	Convulsions.
32.	12 months.	М.	Encephalitis.

.

Birth-rates, Civilian Death-rates, Analysis of Mortality, Maternal Mortality and Case-rates for Certain Infectious Diseases in the Year 1948. Provisional figures based on Quarterly returns.

	England and Wales	126 C.B.'s and Gt. Towns including London	148 Smaller Towns— resident pop. 25,000—50,000 at 1931 Census.	London Adm. County	Neath Rural Distric
Rates per 1,000 Civilian			and the second se		
population :					
Live Births	17.9(a)	20.0	19.2	20.1	16.8
Still Births	0.42(a)	0.52	0.43	0.39	0.46
DEATHS :	0.42(a)	0.02	0.43	0.09	0.40
All causes	10.8(a)	11.6	10.7	11.6	10.3
Typhoid and Paratyphoid	0.00	0.00	0.00	0.00	0.00
	0.02	0.02	0.02	0.00	0.00
Whooping Cough Diphtheria	0.00	0.00	0.02	0.01	0.00
Tuberculosis	0.51	0.59	0.46	0.63	0.02
Influenza	0.03	0.03	0.46	0.03	0.58
	0.03	0.03	0.04		
Smallpox Acute Poliomyelitis and				-	
	0.01	0.01	0.01	0.00	0.00
Polioencephalitis	0.41	0.38	0.36	0.54	0.00
Pneumonia	0.41	0.00	0.36	0.54	0.04
Notifications (Corrected)	0.01	0.00	0.01	0.00	0.00
Typhoid Fever	0.01	0.00	0.01	0.00	0.00
Paratyphoid Fever	0.01	0.01	0.01	0.03	0.02
Cerebro-spinal Fever Scarlet Fever	1.73	1.90	1.82	1.37	4.63
	3.42	3.51	3.31	3.13	4.63
Whooping Cough	0.08	0.10	0.09	0.10	0.53
Diphtheria	0.08	0.23	0.09	0.10	
Erysipelas	0.21	0.25	0.21	a construction of the second	0.12
Smallpox	9.34	9.75	8.84	9.17	0.56
Measles	0.73	0.84	0.60	0.57	1.38
Pneumonia	0.04	0.04	0.00	0.04	0.02
Acute Poliomyelitis	0.04	0.05	0.04	0.04	0.02
Acute Polioencephalitis Rates per 1,000 live births :	0.00	0.00	0.00	0.00	0.00
All causes under age of 1 year Enteritis and Diarrhoea	34(b)	39	32	31	46
under 2 years of age	3.3	4.5	2.1	2.4	4.3
Rates per 1,000 Total (Live & Still) Bitrhs. NOTIFICATIONS:			- Andrews	1	
(Corrected)					
Puerperal fever and pyrexia	6.89	8.90	4.71	7.34(c)	1.40

MATERNAL MORTALITY-ENG & WALES : Rates per 1,000 Total (Live & Still) Births.

.

Abortion with Sepsis Puerperal Infections			0.10 0.16	Abortion without Sepsis Other Maternal Causes	 *****	0.06 0.85
MATERNAL MORT	ALITY-	NEATH	RURAL DISTRICT :			
Abortion with Sepsis Puerperal Infections			2.80 0.00	Abortion without Sepsis Other Maternal causes		$0.00 \\ 5.61$
Abortion-Mortality per	million	women	15-45-England and Wa	les :—		
With Sepsis			9	Without Sepsis		5

Rates per 1,000 total population. Per 1,000 related births. In London Peurperal Fever alone was 0.61. $\substack{(a)\\(b)\\(c)}$

(d) Clinics and Treatment Centres.

The following are particulars relating to existing Centres in the area :---

Name.	Situation.	Nature of Accommodation.	By whom provided.	Purposes for which used.
Glynneath	Infant Welfare Centre, Addoldy Road	Pram Shelter Waiting Room. Disrobing and Weighing Room. Medical Officer's Room. Nurses' Room. Testing Room. Kitchen. Lavatories, etc., for Staff and Patients.	Neath Rural District Council.	Infant Welfard and Ante- Natal Clinics.
Seven Sisters	Infant Welfare Centre, Mary Street.	do.	do.	do.
Skewen	Infant Welfare Centre, Cefn Park.	do.	do.	do.
Resolven	Miners' Welfare Hall	Two Rooms.	do.	Infant Welfare Clinic.
Aberdulais	Baptist Chapel Vestry	Two Rooms.	do.	do.
Efail Fach	"Y Gangen Chapel"	One Room (partitioned)	do.	do.
Onllwyn	Miners' Welfare Hall	Three Rooms.	do.	do.
Neath	15, Orchard Street	Two Rooms	do.	Ante-Natal Clinic.
Bryncoch	St. John's Ambulance Hall.	Two Rooms	do.	Infant Wel- fare Clinic
Rhigos	Croesffordd Hostel	Three Rooms	do.	do.

The following Table gives details of the attendance at each Centre from 1st January to 5th July, 1948 :----

	Total At	tendances	First Visits.		
Centre.	Children under One	Children One to Five	Children under One	Children One to Five	
Skewen	262	140	77	8	
Seven Sisters	278	87	60	4	
Pontrhydyfen	19	18	4	1	
Aberdulais	156	44	41	1	
Resolven	159	76	35	2	
Jynneath	361	100	50	2	
Dnllwyn	83	26	22	2	
Bryncoch	46	5	3		
Rhigos	50	25	16	5	
TOTALS	1414	521	308	25	

On the 5th July, these Centres together with all work in connection with Maternity and Child Welfare were handed over to the administration of the Glamorgan County Council, as provided for by the National Health Act, 1946.

Ante-Natal Centres.

Monthly sessions are held at each of the following centres :--

- Clinic. Addoldy Road, Glynneath.
 Clinic, Mary Street, Seven Sisters.
 Clinic, Cefn Parc, Skewen.

(3) Clinic, Ceffi Parc, Skewen.
 (4) Health Dept., 15 Orchard Street, Neath.
 The total attendances at these Centres during the period 1st January and 5th July were :- (a) Total number of Expectant Mothers who attended
 (b) Total number of attendances by Expectant Mothers
 528
 The number of maternity cases admitted to West Glamorgan Hospital was 50. Two cases were admitted to Tydfil Lodge, Merthyr Tydfil.

Health Visitors.

VISITS TO CHILDREN UNDER ONE YEAR : First Visits 404 Total Visits 1109. OTHER VISITS 83 GRAND TOTAL OF VISITS 3091

Child Life Protection.

There were no persons in the area receiving children for reward at the end of the period 1st January-5th July, 1948.

Other Facilities under Maternity and Child Welfare Scheme.

By arrangement with the Glamorgan County Council the treatment of tonsils and adenoids, dental and ophthalmic cases is carried out by the appropriate officers of that Council a scale of charges for such cases being agreed between the two authorities.

Cod Liver Oil and Fruit Juices

Officers of the Local Office of the Ministry of Food attended at all the Child Welfare Clinics in the area for the purpose of distributing cod-liver oil and fruit juices and dried milk in accordance with the regulations of the Ministry of Food.

Sale of Dried Milk and Welfare Foods at Clinics.

In June, 1948, my Council commenced a scheme for the sale of dried milk and other foods at the various centres in the area. A clerk was employed to undertake these duties. This scheme was continued in the area by the Glamorgan County Council after the 5th July, 1948.

Home Helps Scheme.

Difficulty was experienced in obtaining suitable helpers for this scheme. Two persons were retained as helpers, and help was provided in two cases up to the 5th July, 1948, when this scheme was vested in the Glamorgan County Council as Local Health Authority under the National Health Act, 1946.

III.-SANITARY CIRCUMSTANCES OF THE AREA.

The Ystradfellte Water Scheme is the principal supply in the area, serving some 92% of the total houses in the area. This water is chlorinated and is excellent as regards both quality and quantity.

A small portion of the area is supplied from the Llynfawr Reservoir and the scattered farms and cottages obtain their water from springs, wells, etc.

Some 84% of the houses in the area are connected to the Council sewers, the remaining 16% being found chiefly in the Parishes of Rhigos, Neath Lower, Clyne and Baglan Higher.

Schemes have been prepared for the construction of sewers in the Parishes of Clyne, Rhigos and Neath Lower and it is pleasing to note that during 1948, work commenced on the sewering of the Parish of Clyne. It is to be hoped that all these schemes will soon be under way and that eventually every possible house in the area will be connected to a public water supply and also sewered. During 1949, work has also been commenced on the sewering of the upper portion of the Parish of Rhigos.

(a) Water.

The following monthly rainfall was recorded at Ystradfellte during 1948 :---

January			18.38 inches
February			6.42 inches.
March			5.64 inches
April			3.89 inches
May			4.49 inches
June			8.66 inches
July			3.75 inches
August			10.98 inches
September			10.00 inches
October			5.76 inches
November			4.91 inches
December			14.03 inches
	Total		86.91 inches
			and the second s

The following Table gives the various sources of water supply, together with the number of houses served by each supply in each District, Valley, Parish and Ward :--

DISTRICTS AND PARISHES.	Ystrad- fellte Water Scheme.	Llynfawr Reservoir.	Mr. Bevan's Private Reservoir.	Neath Borough Reservoir.	Springs, Wells, etc.	Without Water Supply.	Total.
DULAIS VALLEY :	2						
Dulais Higher (Crynant Ward	401	0	0	0	21	0	422
(Seven Sisters Ward	650	0	23	0	18	0	691
(Onllwyn Ward	518	0	0	0	7	0	525
Dulais Lower	305	0	0	0	41	0	346
NEATH VALLEY (Non-Tidal Portion)—							1984
Rhigos	78	356	0	0	27	0	461
Neath Higher	1114	0	0	0	63	2	1179
Blaengwrach	207	0	0	0	21	õ	228
Resolven (Resolven Ward	768	0	Ő	Ő	24	1	793
(Cwmgwrach Ward	249	0	0	0	6	1	256
Neath Lower	99	0	0	0	14	ô	113
Clyne	226		0	0	7	0	233
Ciyne	220	0	0	0		0	3263
NEATH VALLEY (Tidal Portion)	1						
Tonna	401	0	0	4	41	0	446
Blaenhonddan	1011	0	0	0	41	0	1052
Dyffryn Clydach	567	0	0	0	33	1	601
Coedffranc	2516	0	0	0	20	0	2536
AFAN VALLEY :							4035
Baglan Higher	113	0	0	0	5	0	118
Michaelstone Higher	266	0	0	0	17	0	283
						P.C.I.	401
TOTALS	9489	356	23	4	406	5	10283

The following Table gives the percentage of houses on the various water supplies in the area :---

District.	Ystrad- fellteWater Scheme	Llynfawr Reservoir.	Mr. Bevan's Private Reservoir.	Neath Borough Reservoir.	Springs, Wells, etc.	Without Water Supply.
DULAIS VALLEY- Comprising Dulais Higher and Dulais Lower	94.5	0.0	1.1	0.0	4.4	0.00
NEATH VALLEY — (Non-Tidal Portion)— Comprising Rhigos, Neath Higher, Blaen- gwrach, Resolven, Neath Lower and Clyne	84.0	10.9	0.0	0.0	5.0	0.1
NEATH VALLEY—(<i>Tidal Portion</i>)— Comprising Tonna, Blaenhonddan, Dyffryn Clydach and Coedffranc	97.0	0.0	0.0	0.1	2.9	0.0
AFAN VALLEY— Comprising Baglan Higher and Michaelstone Higher	94.5	0.0	0.0	0.0	5.5	0.0
Totals-N.R.D.C.	92.28	3.46	0.22	0.04	3.95	0.05

The following are the results of water analyses during the year :---

No.	Source.		Bacteriological Examination.	Chemical Examination.
1.	37, Old Road, Skewen	Ystradfellte	Satisfactory	the second second
2.	Clifton House, Rhigos.	Llynfawr		
3.	Abergwerffrydd House, Tonmawr			
4.	43 John Street, Resolven	Ystradfellte		
5.	5 Greenwood Terrace, Clyne			
6.	Brynglas, Tonna			
7.	28, Mount Pleasant, Neath Abbey			
8.	1, School Road, Onllwyn		.,	
9.	13, Danygraig Rad, Cadoxton			
10.	6 Cyd Terrace, Clyne			
11.	18 Queens Road, Skewen.		Fairly Satisfactory	
12.	6 Main Road, Onllwyn		Satisfactory	Chemical & physical chara cters fairly satisfac tory.
13.	Meadow View, Seven Sisters			satisfac tory.
14.	10 Park Street, Skewen			
15.	Garth House, Rhyddings		"	
16.	Mill Terrace, Glynneath		"	
17.	Back Row, Onllwyn		.,	
18.	Ystradfellte Reservoir (Before Chlorination)	.,	· · · · · · · · · · · · · · · · · · ·	Chemical evidence
10.	Totalactice Reservoir (Disjone emotivation)			shows no evidence of animal contamin- ation.
19.	Ystradfellte Reservoir (After Chlorination)			Contains a faint trace
				of dissolved iron but is free from copper, lead and zinc.
20.	3 Commercial Street, Seven Sisters		Satisfactory	
21.	Glyn House, Penywern, Neath			
22.	12 Back Row, Onllwyn		1	
23.	Beaconsfield Street, Cadoxton.			
24.	5 Haves Crescent, Glynneath			
25.	4 Tai-level, Skewen			
26.	19 Tegfryn, Seven Sisters			
27.	Creighton Terrace, Cadoxton			
28.	Primrose House, Jersey Marine		and the second second	
29.	3 Coopers Cottages, Penywern.			

Clifton House, Rhigos 5 Halt Close, Rhigos Llynfawr Supply Satisfactory 30 Mountain Ash Supply 31 School Cooking Dept., Glynneath Ystradfellte 32. 33. 18 Queens Road, Skewen Tanywaun, Mary Street, Seven Sisters 34. 10 Heolygraig, Tonna Bethlehem Road, Skewen 35. 36. 16 Fothergill Road, Cwmgwrach 37 29 Yeo Street, Resolven. 38 39. Cartref, Bryncoch 40. 22 Penybont, Crynant Primrose House, Seven Sisters 41. Tregolven, Neath Abbey 42. 2 Gwyn Terrace, Crynant Templestowe, Neath Road Tonna Glynneath Boys' School, Glynneath 43 44. 45 Garth Colliery Canteen, Tonmawr 46. 17 Hill Road, Neath Abbey 1 Glebeland Terrace, Cadoxton 47. 48. Stream, Caewern Cottages, Dwryfelin Stream 49 Ystradfellte 50. 3 Heolpantglas, Bryncoch Supply Stores, Rhigos Llynfawr 51. Spring, Cefn House, Rhigos Spring 52. Ystradfellte 53. 18 Queens Road, Skewen Hyfrydla, Resolven 54. Warren Bungalow, Bryncoch 55. ... Brynteg House, Neath Brynteg House, Neath 56. 57. Brynteg House, Neath Greenwood Terrace, Clyne 65 The Greenway, Llandarcy Ystradfellte 58 59. Llwyncoed, Crynant 60. Brynteg House, Neath Bryntg House, Neath Rheola Aluminium Works, Resolven 61. Ystradfellte 62. Spring 63. Ystradfellte Satisfactory 64. Francis Street, Skewen 1 Aberhenwaun, Seven Sisters. 65. .. 66. Empire Colliery, Cwmgwrach School Cooking Dept., Glynneath Glynderwen House, Dwryfelin 67. Ystradfellte 68. Lewis Road, Crynant 1 Oak View, Cilfrew Ystradfellte 69. 70. 71 1 Treforgan, Crynant 72 34 Dynevor Road, Skewen 73. 14 Minycoed, Glynneath 1.1 4 Bronwydd Terrace, Seven Sisters Bryngolwyg House, Rhigos Croesffordd Hostel, Rhigos 74. Llynfawr 75 Mountain Ash 76. 2 Tynygraig, Crynant 7 Marigold Terrace, Seven Sisters Ystradfellte 77 78. 4 New Road, Skewen 79. 10 Cross Street, Resolven 80. 36 Ynysfawr, Resolven 1 Wernddu Cottages, Resolven 81 .. 82 1.1 1 Main Road, Onllwyn 83. 6 Stag Terrace, Abergarwed 5 New Houses, Pontrhydyfen 84. ... 85. 3 Croft Cottages, Neath Abbey Dyffryn House, Onllwyn 86. .. 87 .. 88. Avon Street, Glynneath Cottage Homes, Bryncoch 89. 4 Mount Pleasant, Crynant 90. Ardwyn Main Road, , Onllwyn Cwmfelin Cottages, Neath Abbey 91. ... 92 Mountain Brook 2 Pentreclwyda, Resolven 93.

Moderate Satisfactory

Contaminated

Fairly Satisfactory

Satisfactory

Fairly Satisfactory Satisfactory

Contaminated Satisfactory

Fairly satisfactory. Satisfactory

..

Chemical & physical characters unsatisfactory. .

Chemical & physical characters are satisfactory.

Satisfactory

Fairly satisfactory

Satisfactory

94. Near Pandy Colliery, Pontwalby 95. No. 1 Drift Pandy Colliery, Pontwalby 96. 46 Mary Street, Seven Sisters 97. 2 Ynysygerwn Crescent, Aberdulais 98. 2 Council Houses, Tonmawr 99. Gwelfor, Tonna 100. 1 Creighton Terrace, Cadoxton 101. 1 The Square, Crynant 102. Caewern Cottages, Dwryfelin 103. 15 Gould Site, Crynant 104. 5 Whittington Street, Tonna 105. Ty Rhyd, Resolven 106. 8 Tanyrhiw Road, Resolven 107. Nantwen, Bryncoch 108. Pandy Colliery, Pontwalby 109. Abbeville, Crynant 110. No. 1 Drift, Pontwalby. 111. Cwm Cottages, Bryncoch 112. Cwm Cottage, Bryncoch 113. 14 Gould Site, Cryant 114. Uphill House, Resolven 115. Rhigos Schools, Rhigos 116. 1 New Road, Skewen 117.Grahams Terrace, Skewen 118. Glandulais House, Banwen 119. Tanyrallt, Glynneath Road, Resolven 120. The Dell, Seven Sisters 121. Ynysllynlladd Cottage, Cadoxton 122. 3 Oddfellows Street, Glynneath 123. 18 Queens Road, Skewen. 124. Sunnybank, Tonna 125. 24 Maesgwyn, Tonmawr 126. 20 John Street, Tonmawr 127. Oaks Bungalow, Resolven 128. 3 Railway Terrace, Skewen 129. 9 Commercial Road, Resolven 130. 3 The Square, Crynant 131. 3 Hill Road, Neath Abbey

Mountain Spring	Farily satisfactory	Fairly satisfactory.
Mountain stream	Satisfactory	and the second s
Ystradfelte		
.,	.,	
	.,	
Stream	Unsatisfactory	
Ystradfellte	Satisfactory	
"	**	
••	**	
Mountain Spring	Satisfactory	Fairly satisfactory.
Ystradfellte		
Mountain Stream	Unsatisfactory	Satisfactory.
	Satisfactory	
and the second sec	Satisfactory	Satisfactory.
Ystradfellte	as constantly	Moderate
Surface Stream	Unsatisfactory	Satisfactory.
Llynfawr	Satisfactory	Unsatisfactory
Ystradfellte		
	.,	
100		
Tonmawr Supply		
		Satisfactory
Mountain Spring	• •	No evidence of organic contamination.
		contamination.
Ystradfellte	·· down	The manual strengt . All
,,	**	

14

(c) Closet Accommodation.

The following Table gives at a glance the position of each Parish as to the nature of its sanitary circumstances :----

DISTRICT	Stru - tural Separate Dwell- ing*.	C	C	Water Carriage System to Rivers & Streams	only to	Houses without Drains	Pails	Privies	Houses without Closet accom- nodation
		-							
DULAIS VALLEY	422	395	4	0	11	12	10	-	
Dulais Higher (Crynant (Seven Sisters	691	666	2	0	17	6	- 16	7	0
	525	512	2	0	8	3	10	1	0
(Onllwyn Ward Dulais Lower	346	302	7	0	23	14	30	4	0
	1004	1875	15	0	59	35			
Total	1984	18/5	15	0	59	35	75	19	0
NON-TIDAL PORTION OF NEATH VALLEY :									
Rhigos		182	18	1	187	73	234	19	7
Neath Higher	1179	997	21	3	110	48	134	24	0
Blaengwrach	228	161	2	0	36	29	63	1	1
Resolven (Resolven Ward	793	738	11	0	35	9	42	2	0
(Cwmgwrach Ward	256	235	2	0	12	7	19	0	0
Neath Lower	113	0	10	0	92	11	96	7	0
Clyne		0	12	0	220	1	191	30	0
Total	3263	2313	76	4	692	178	779	83	8
TIDAL PORTION OF NEATH VALLEY :			10.00						1.12 B
Tonna	446	386	15	1	24	20	39	4	1
Blaenhonddan	1052	910	36	Ó	86	20	86	17	3
Dyffryn Clydach	601	491	24	0	49	37	51	29	6
Coedffranc	2536	2461	18	0	36	21	51	6	ŏ
Total	4635	4248	93	1	195	98	227	56	10
AFAN VALLEY :	110	0	2	0	10	16	101	1.7	0
Baglan Higher	118 283	231	7	0	42	16	101 41	15	0
Michaelstone Higher	283	251	- 1	0	42	3	41		1
Total	401	231	9	0	142	19	142	18	1

Closet Accommodation. Percentage Basis.

The following Table gives the percentages of the sanitary circumstances of the houses in the area :-

DISTRICT.	Carriage System	Water Carriage System to Cempool & disused Pits	Carriage System to	System only to Cesspool	Houses without Drains	Pail-	Privies	Houses without Closet accom- modation
DULAIS VALLEY- Comprising Dulais Higher and Dulais Lower	94.51	0.75	0.00	2.98	1.76	3.78	0.96	0.00
NON-TIDAL PORTION OF NEATH VALLEY— Comprising Rhigos, Neath Higher, Blaengwrach, Resolven, Neath Lower and Clyne	70.88	2.33	0.12	21.21	5.46	23.89	2.54	0.24
TIDAL PORTION OF NEATH VALLEY— Comprising Tonna, Blaenhonddan, Duffryn Clydach and Coedffranc	91.65	2.01	0.02	4.21	2.11	4.90	1.21	0.21
AFAN VALLEY— Comprising Baglan Higher and Michaelstone Higher	57.60	2.24	0.00	35.41	4.75	35.41	4.49	0.26
TOTALS-N.R.D.C	84.28	1.88	0.05	10.57	3.22	11.89	1.71	0.19

The following are results of analysis of sewerage effluents during the year :--

Results are stated in parts per 100,000.

Date Collected	Description of Sample	Organic Suspended Mutter	Chlorine	Nitrogen as Nitrat~s	Nitrogen as litrites	Free Ammonia	Albumiaoid Ammonia	Dissolved exygen abs- orbed in 5 fayt at 65 F	Remarks
Feb. 18	Crude Sewage, Crynant.	Small Amount	6.4	-	-	3.8	-	-	A weak crude sewage.
	Effluent, Crynant	Small	5.3	Faint Trace	Nil	0.496	0.156	2.05	Fairly satisfactor
April 8	Crude Sewage, Resolven	Large	7.2	-	-	3.5	-		A crude sewage of average strengt
	Effluent, Resolven.	16.6	4.5	Nil	Nil	3.48	0.640	17.5	Inefficient purifi
April 16	Crude Sewage, Crynant	Fair Amount	4.0	-212	-	4.0	-	-	A weak crude sewage.
	Effluent, Crynant.	Trace	2.1	3.52	Nil	0.092	0.076	1.24	Satisfactory
April 19	Crude Sewage, Glynneath	Large Amount	8.0	-	-	9.0	7	-	A fairly strong crude sewage.
	Effluent, Glynneath	9.2	6.8	Nil	Nil	8.64	0.82	42.8	Inefficient Purification.
June 23	Crude Sewage, Seven Sisters	Small Amount	2.0	-	-	0.6	-	-	A very weak crude sewage.
	Effluent, Seven Sisters	Trace	1.9	Practic ally Nil	Nil	0.007	0.033	0.35	Satisfactory
July 2	Crude Sewage, Glynneath	Large Amount	7.6	-	-	8.0	-	-	A fairly strong crude sewage.
	Effluent, Glynneath	Fair Amount	6.4	Nil	Nil	6.02	0.52	18.4	Inefficient Purification.
Aug. 23	Crude Sewage, Glynneath	Fair Amount	2.8	100	-	0.56	-	-	A weak crude sewage.
	Effluent, Glynneath	Fair Amount	2.7	Nil	Nil	1.68	0.20	9.46	Inefficient Purification.
Aug. 23	Crude Sewage, Crynant	Small Amount	2.4		-	0.20	-	-	A very weak crude sewage.
	Effluent, Crynant	Trace	1.7	Nil	Nil	0.012	0.027	0.36	Satisfactory
Sept. 8	Crude Sewage Resolven	Fair Amount	2.8	-	-	1.3		-	A weak crude sewage.
	Effluent, Resolven	Fair Amount	2.6	Nil	Nil	1.64	0.500	17.6	Inefficient Purification.
Oct. 10	Crude Sewage, Crynant	Small Amount	3.2	- 1		0.6	-	-	A very weak crude sewage.
	Effluent, Cryant.	Trace	1.8	6.68	Nil	0.009	0.032	0.26	Satisfactory
Dec. 12	Crude Sewage, Resolven.	Large Amount	6.4	-	-	8.8	The	-	A fairly strong crude sewage.
	Effluent, Resolven	Fair Amount	2.7	Nil	Nil	1.06	0.74	5.08	Inefficient Purification.

(e) Schools.

The sanitary conditions and wate	r supply of Schools within the Distr	ict are as follows :—
School.	Source of Water.	Closet Accommodation.
Aberdulais-Mixed	Ystradfellte Water Supply	Water Carriage system to sewer
Aberdualis-Infants	do.	do.
Blaengwrach-Mixed	do.	do.
Blaengwrach—Infants	do.	do.
Bryncoch-Mixed	do.	do.
Bryncoch—Infants	do.	do.
Bryncoch (Non-provided)-Mixed & Infa	ints do.	do.
Cadoxton—Junior	do.	do.
Cadoxton-Senior	do.	do.
Cilfrew—Junior	do.	do.
Coedffranc-Boys	do.	do.
Coedffranc—Girls	do.	do.
Coedffranc—Infants	do.	do.
Skewen Lower —Boys	do.	do.
Skewen Lower-Girls	do.	do.
Clyne Mixed	do.	Water carriage system to Cesspool.
Clyne—Infants	do.	do.
Crynant-Mixed	do.	Water carriage system to sewer
Crynant—Infants	do.	do.
Glynneath-Boys	do.	do.
Glynneath—Girls	do.	do.
Glynneath—infants	do.	do.
Jersey Marine-Mixed	do.	do.
Jersey Marine—Infants	do.	do.
Maesmarchog-Mixed	do.	do.
Maesmarchog—Infants	do.	do.
Neath Abbey—Infants	do.	do.
Onllwyn-Mixed	do.	do.
Onllwyn—Infants	do.	do.
Resolven-Boys	do.	do.
Resolven—Girls	do.	do.
Resolven—Infants	do.	do.
Rhigos-Mixed	Llwynfawr Reservoir	Pail Closet
Rhigos Infants	do.	do.
Seven Sisters-Boys	Ystradfellte Water Supply	Water Carriage system to Sewer.
Seven Sisters-Girls	do.	do.
Seven Sisters—Infants		do.
Tonna-Mixed	do.	do.
Tonna-Infants	do.	do.
Tonmawr-Mixed	do.	Pail Closet
Tonmawr-Infants	do.	do.

(f) Smoke Abatement.

No power was generated at the Colliery Power Station at Cwmgwrach during the year, but agreement was reached between the Council and the Electricity Board to use the Station if there was a need for extra power in the area, the Board agreeing to take all necessary precautions to eliminate dust menace.

(g) Public Gleansing.

No further improvement has taken place in the scavenging of the area. In the Parishes of Coedffranc, Dyffryn Clycadh, Neath Higher, Blaengwrach and Cwmgwrach Ward, scavenging is done directly by the Council. In all other Parishes it is carried out on the Contract system and in most such cases the vehicles used are uncovered and unsuitable for the purpose of collecting refuse. Throughout the area refuse is dumped in an indiscriminate and insanitary manner at dumps in numerous parts of the area. During the past two and a half years a labourer has been employed to keep them in a more sanitary condition and the dumps are regularly treated for rat destruction with the result that rat infestation has been kept at a satisfactory low level. In addition the dumps are sprayed with a D.D.T. Solution for the control of flies, crickets, etc.

Despite the improvements, very much is still to be desired in the methods adopted for refuse collection and disposal to bring this, the least satisfactory public service in the area, up to the modern, hygienic standard so necessary in a comparatively thickly populated area.

18

٠

(h) Sanitary Inspection of the Area.

<i>(i)</i>	Number and Nature of Inspections mad	de duri	ng th	e year.	:				
1.7							*****		541
								*****	453
	Overcrowding inspections					*****			189
	Owners or Contractors interviewed								126
									5
	Tents, vans, sheds, etc.								11
									75
	Amusement Places								17
	Schools						*****		13
	Bakehouses-Mechanical & Non-me	chanica	1						80 37
	Factories-Mechanical & Non-mecha	anical							6
	Offices								4
	Offensive Trades								152
	Piggeries								76
	Stables								268
	Refuse Tips								207
	Accumulations								281
	Back Lanes								7
	Sewers								97
	Drains								175
	Public Urinals								9-
	Cesspools								33
	Water-courses								158-
	Water Supplies								1
	Smoke or Grit Observations								140
	Rat Infestations								352
	Provision Shops and Stores			-1					506
	Butchers' Shops and Butchers' Foo	d prepa	ring	places					205
	Greengrocers and Fishmongers								54
	Fried Fish Shops								75
	Canteens, etc.								160
	Food Vehicles	CIL De		-					225
	Cowsheds, Dairies, Milkshops and M	mk Pu	rveye	ns					128
	Ice-cream premises, barrows, etc.	and di	ain fo	ctod					236
	Infectious Diseases-Houses visited	and di	sinte	cied					26
	Visits not classified								
		T	otal						5,128-
		1	otar						

(b) The following is a summary of nuisances and defects remedied during the year :---

(1) HOUSES.

						30
Dumpness and the			*****			3
						10
Outside plastering repair	ed					
Inside plastering repaired	d interest					57
Floors renewed or repair	ed					0
Floors ventilated						4
Roofs repaired						45
Chutes, gutters and down	npipes rene	ewed or	repair	ed		32
Chimneys repaired	2					3
Ceilings repaired						16
Doors and frames renewe	ed or repair	red				5
Window sashes and fram	es renewed	l or rep	aired			8
Window cords renewed						24
Grates or ovens renewed	or repaired	d				2
Boilers provided or repai	red					1
Obstructive outbuildings	demolishe	d				1
Yard-paving relaid or rej	paired					3
Water supply provided						1
water-taps or pipes renev	ved or repa	aired				18
Houses treated for vermi	n					8.
Accumulations removed						61
Accumulations removed						

19

	(2)	DRAINAGE.						
		Drains tested					 2	
		Drains relaid or repaired			*****		9	
		Drains cleansed				*****	7 3	
		Inspection chambers provided Soil-pipes or vent-shafts repaired					5	
		Gullies fixed or repaired					4	
	(3)	W.C.'s.						
	(0)							
		New or additional W.C.'s provided					2 17	
		W.C.'s reconstructed or repaired New pans and traps fixed					16	
		W.C.'s cleansed					5	
		Flushing apparatus provided					21	
		Flushing apparatus repaired Miscellaneous repairs				1	1	
	(1)	and the second se						
	(4)	EARTH OR PAIL CLOSETS. Cleansed or repaired					4	
	(5)	A los a second sec						
	(5)	Cesspools. Emptied					- 1	
	-							
	(6)	TENTS, VANS & SHEDS. Removed					6	
	1							
	(7)	AMUSEMENT PLACES.					,	
		Cleanliness improved						
	(8)	OFFENSIVE TRADES, PIGGERIES, STABLI Accumulations removed					14	
		Cleanliness improved					1	
		Impervious receptacles provided					3	
		Drainage provided or improved					2	
	-(9)	FRIED FISH SHOPS					100	
		Accumulations removed					3	
		Ashbins provided Other nuisances and repairs					4	
	(10)	FOOD SHOPS, CANTEENS, ETC.						
	(10)	Accumulations removed or cleanlin	ess impr	roved			14	
		Ashbins provided					2	
	(11)	Food Vehicles.						
		Warnings re general cleanliness, etc	c				12	
	(12)	DAIRIES, COWSHEDS, MILKSHOPS, ETC.						
		New cowsheds constructed					1	
		Existing Dairies improved					1	
		Existing Cowsheds improved Lighting and ventilation improved					5	
	12000	Accumulations removed					15	
	(13)	Description internet					6	
		Premises improved						
			To	TAL			530	
-(c)	Nu	mber of Notices served :					and the second second	
(0)		(i) Informal					239	
	(1	ii) Statutory					23	
							262	
(d)		sult of Service of above Notices :					201	
		 (i) Informal Notices complied with (ii) Statutory Notices complied with 					204 15	
	1	in the second						
							219	

.

· (c)

IV.-HOUSING.

(a) HOUSING SCHEMES.

From 1918 to 1939 the Council built 800 houses in the area. From 1946 to 31st December, 1948, 330 houses have been built and occupied, giving a total of 1,130 houses owned by the Local authority.

(b)	INSPECTION OF DWELLING HOUSES IN THE AREA DURING THE YEAR.
	 (i) Total number of dwelling houses inspected for housing defects (under Public Health or Housing Acts.) (ii) Number of inspections made for the purpose
(c)	Houses where defects were remedied during year without service of formal notice
(<i>d</i>)	PROCEEDINS UNDER PUBLIC HEALTH ACT, 1936.
	 (i) Number of dwellings in respect of which formal notices were served served during the year (ii) Number of dwellings which were rendered fit after service of formal
	notice

(e) RURAL HOUSING SURVEY.

Up to December 31st, 1948, 9,504 houses have been inspected under the Survey, as recommended in the Hobhouse Report. These houses have been classifed as follows :---

Category 1. (Fit in all respects) Category 2. (Minor defects only)	3,379 3,979
Category 3 & 4. (Needing repair, structural alteration or improvement or appropriate for reconditioning)	
Category 5. (Unfit for habitation and beyond repair at reasonable cost	609
Тотац	9,504

(f) OVERCROWDING.

There is still much overcrowding in the area, and in addition there are very many hundreds of families, who, although not overcrowded according to the standards of the Housing Act, 1936, live in apartments and are much in need of separate housing accommodation. At the end of 1948, some 1750 applications were registered in the Department for housing accommodation. Whilst it can be said that the Council's efforts in building houses is a fine one and has continued as such into 1949, much work still remains to give every family in the area, good housing accommodation.

(g) DEMOLITION ORDERS.

During the year 5 Demolition Orders were made and in addition 1 house was demolished voluntarily.

V .-- INSPECTION AND SUPERVISION OF FOOD.

(a) Milk Supply.

During the year 225 visits were made to cowsheds and dairies in the area. There are 143 registered milk producers in the area of whom 110 sell by retail and 33 wholesale. In addition 10 producers from outside the area retail milk within the area.

In addition to the above the following number of licences have been issued in the area by the appropriate authorities, to sell milk under special designations :---

- (1) TUBERCULIN TESTED AND ACCREDITED MILKS.
 - (a) Licence in respect of establishment at which T.T. Milk is sold but not produced or bottled
 (b) Licence in respect of premises at which Accredited Milk is produced
- (2) PASTEURISED MILK.
 - (a) Licence in respect of establishment in which process of pasteurisation is carried on
 - (b) Licence in respect of shops or from which pasteurised milk is sold but where process of pasteurisation is not carried on 5

During the year 18 samples of milk were collected for examination for Tubercle Bacilli. In each case the Bacillus was absent.

16 samples of Pasteurised milk were taken of which 14 were satisfactory and 2 unsatisfactory. In addition 15 samples of ungraded milk were taken of which 10 were satisfactory, and 5 unsatisfactory. A further sample was examined for the detection of the Para-typhoid Bacilli, but this sample proved satisfactory.

(b) Ice-cream.

The following number of premises in the area are registered for the sale or manufacture and sale of ice-cream.

(2)	For manufacture for purposes of sale of ice-cream	23
ii)	For sale of ice-cream	43

During the year 128 visits were made to ice-cream premises in the area. The standard of premises used for the manufacture of ice-cream has shown steady improvement seperate rooms being provided for the purpose and plant for the heat-treatment of the ice-cream being provided.

(c) Meat and Other Foods.

The following foodstuffs were surrendered as unsound at various shops in the area during the year :--

		OZS.
1,307 lbs. Home-killed Beef	1307	U
492 1/2 lbs. Imported Beef		8
697 lbs. Home-killed Lamb		0
129 lbs. Imported Mutton		0
5 1/2 lbs. Imported Ox Kidney		8
85 lbs. Lamb Livers		50
60 lbs. Rabbits		0
698 lbs. Fish (Cod, Dab, Megrim, Bream, Turbot, Haddock, Kippers)	698	0
91 lbs. 14 ozs. Bacon		14
18 lbs. Corned Beef	10	0
6 lbs. Black Pudding	6	0
420 lbs. Flour (Baked with Bread)	420	0
79 lbs. Bread 100 lbs. Cooking Fat	79	0
100 lbs. Cooking Fat	100	0
5 Bags Potatoes		0
5 Bags Potatoes 104 Tins Meat (various)	121	13
18 Tins Bacon		8
1 Tin Sausage	1	11
167 lbs, Dried Fruit (Dates, Figs, Prunes)	167	0
116 Tins Vegetables and Soups	132	9
48 Tins Fruit (various)	73	0
10 Tins Fish		15
46 Tins Milk		1
341 lbs. Cheese	34	4
44 1/2 lbs. Sponge and Pudding Mixtures	44	8
36 Jars Pickles		12
7 lbs. Tea		0
19 Tins Coffee	5	4
2 Jars Syrup	4	0
2 Packets Wheat Flakes	1	0
2 Jars Salad Dressing	2	0
2 Jars Salad Dressing 19 lbs. Boiled Sweets and Chocolates	19	Ő
TOTAL	5331	3
		100.00

= 2 Tons 7 Cwts. 67 lbs. 3 ozs.

VI .- PREVALENCE OF AND CONTROL OVER INFECTIOUS AND OTHER DISEASES.

The following table gives a comparison of the number of cases of Infectious Diseases notified during 1947 and 1948 :--

Year.	Scarlet Fever.	Diphtheria		Whooping Cough	Puerperal Fever	Ophthalmia Neonatorum	Erysipleas	Pneumonia	Measles	Enteric Fever.
1947	49	41	2	43	1	0	4	67	534	J
1948	191	22	0	101	1	1	5	57	23	

During the year 92 specimens were examined with the following results :---

Not Continue	Number Examined	Results.					
Nature of Specimen.	Examined	Positive.	Negative.				
Swab? Diphtheria	89	1	88				
Sputum? T.B.	1	0	1				
Blood for Enteric	1	0	1				
Faeces for Dysentery	1	0	1				

Scarlet Fever.—There were 191 cases notified during the year. There were no deaths. The attackrate was 4.63 per 1,000 of the population.

Diphtheria.—There were 22 cases notified during the year and no deaths. The attack-rate was 0.53 per 1,000 of the population. There was 1 death.

Whooping Cough.—There were 101 cases of Whooping Cough notified during the year. There were no deaths. The attack-rate was 2.69 per 1,000 of the population.

Pneumonia.—There were 57 cases of Pneumonia notified during the year and 14 deaths. The attack-rate was 1.38 per 1,000 of the population and the death-rate was .34.

Erisipelas.-There were 5 cases notified during the year. The attack-rate was 0.12 per 1,000 of the population.

Measles.—There were 23 cases notified during the year. The attack rate was 0.56 per 1,000 of the population. There was 1 death.

Notifiable Diseases (other than Tuberculosis).

The following table gives the incidence of Notifiable Infectious Diseases in the area during the year 1948. together with the number of cases admitted to Hospital and the number of deaths :---

				Cases	
			Rotal Cases	Admitted to	Total
Diseases.			Notified.	Hospital	Deaths.
Smallpox			0	Ó	0
Scarlet Fever			191		0
Diphthonia			22	22	1
Enteric Fever (including P	arat	typhoid)	1	1	0
Ducarnoral Former			0	0	0
Pneumonia			57	0	14
Erysipelas			 5		0
Encephalitis Lethargica			0	0	0
Acute Poliomyelitis			1	1	0
D			1	CULL-20 BOKS	1011-
Cerebro-Spinal Fever			0	0	1
Ophthalmia Neonatorum			1	and the second s	0
Whooping Cough			101	0	0
Measles			23	0	1
Dysentery			0	0	0
Malaria (contracted abroad	1)		0	0	0
a construction of the second se					

23

The Table given below shows the age distribution of notified Infectious Diseases :---

Diseases	All Ages	Under 1 yr.	1-	2-	3-	4-	5-	10-	15-	25-	35-	45-	65 & over.
Scarlet Fever	191	0	3	12	16	14	96	39	7	3	1	0	0
Diphtheria	22	0	0	2	0	3	1	3	5	4	3	1	0
Pneumonia	57	9	9	6	0	4	11	0	1	6	3	8	1
Erysipelas	5	0	0	0	0	0	0	θ	0	0	1	2	2
Cerebro-Spinal Fver	0	0	0	0	0	0	0	0	0	0	0	0	0
Whooping Cough	101	6	16	12	15	20	30	2	0	0	0	1	0
Measles	23	2	2	6	3	4	5	1	0	0	0	0	0
Poliomyelitis	1	0	0	0	0	0	1	0	0	0	0	0	0
Puerperal Pyrexia	1.	0	0	0	0	0	0	0	1	0	0	0	0

Number of Deaths.

The following Table shows the number of deaths from Infectious Diseases during the year as well as age-distribution :---

Diseases	1111		All Ages	Under 1 yr.	1-	2-	3-	4-	5-	10-	15-	25-	35-	45-	65 & over.
Pneumonia		 	14	5		_	_	_	1		_	_	1	1	6
Diphtheria			1	-	-	-	-	1	-	-	-	-	-	-	
Measles			1	1	-	-	-	_	-	-		-	-	-	—

The following Table shows the incidence of Scarlet Fever, Diphtheria, Enteric Fever, Erysipelas, Cerebro-Spinal Fever, Whooping Cough and Measles during recent years :--

Year	Scarlet Fever	Diphtheria	Enteric Fever	Erysipelas	Cerebro- Spinal Fever	Whooping Cough	Measles
1939	1.06	2.40	0.08	0.23		_	
1940	0.40	2.30	0.00	0.30	-		
1941	0.94	2.45	0.02	0.14	0.57	2.05	17.36
1942	3.33	2.67	0.00	0.12	0.20	1.77	9.35
1943	1.63	3.16	0.00	0.17	0.02	3.59	6.98
1944	3.74	1.67	0.00	0.20	0.02	1.45	6.35
1945	2.75	1.49	0.00	0.17	0.00	0.60	7.68
1946	1.69	1.32	0.02	0.22	0.00	1.52	0.77
1947	1.22	1.02	0.00	0.09	0.05	1.07	13.25
1948	4.63	0.53	0.02	0.12	0.00	2.69	0.56

The following Table gives the Parish Distribution of cases of Infectious Diseases notified during the year !--

TOTAL OF ALL PARISHES	TOTAL	Parish of Michaelstone Higher	AFAN VALLEY : Parish of Baglan Higher	TOTAL	Parish of Coedffranc	Parish of Dyffryn Clydach	Parish of Blaenhonddan	TIDAL PORTION OF NEATH VALLEY : Parish of Tonna	TOTAL	Parish of Clyne	Parish of Neath Lower	Parish of Resolven	Parish of Blaengwrach	Parish of Neath Higher	NON-TIDAL PORTION OR NEATH VALLEY : Parish of Rhigos	Total	Parish of Dulais Lower	DULAIS VALLEY : Parish of Dulais Higher	
																1	1		
191	3	3	0	37	17	13	15	3	62	7	1	28	0	19	7	89	4	85	Scarlet Fever
22	3	12	1	22	10	0	0	0	5	1	0	3	1	0	0	12	3	9	Diph- theria
57	0	0	0	50	35	14	1	0	7	1	0	10	0	3	1	0	0	0	Pneu- monia (all forms)
5	0	0	0	1	1	0	0	0	3	0	0	1	0	12	0	1	0	-	Erysip- elas
101	1	1	0	66	76	23	0	0	1	1	0	0	0	0	0	0	0	0	Whoop- ing Cough
23	0	0	0	17	14	2	1	0	6	1	3	1	0	0	1	0	0	0	Measles
0	0	0	0	0	0	0	0	0	0	0	0	0	0	0	0	0	0	0	Dysen- tery
-	0	0	0	0	0	0	0	0	1	0	0	1	0	0	0	0	0	0	Para- typhoid
-	0	0	0	1	-	0	0	0	0	0	0	0	0	0	0	0	0	0	Puerp- eral Pyrexia
0	0	0	0	0	0	0	0	0	0	0	0	0	0	0	0	0	0	0	Puerp- eral Fever
71	0	0	0	33	20	3	œ	15	19	1	3	4	19	01	4	19	3	16	Tuberculosis Pulmon- Pulm ary ary
14	0	0	0	7	01	. 1	0	-	5	0	0	0	1	3	-	22	0	12	Tuberculosis Pulmon- Pulmon- ary

Diphtheria Immunisation.

The work of immunisation was continued during the period 1st January to 5th July, 1948, when the following number of children were immunised :---

Final Injection.	T + 1 - 1 - 1 -
5-15 years	Total under 15.
18	337
	5—15 years

Immunisation work was made a responsibility of the Glamorgan County Council as from 5th July, 1948.

(b) **Tuberculosis.**—The following Table shows particulars of new cases of Tuberculosis and of deaths from the disease in the area during 1948:—

Ago Deviado		New Case	s Notified.		Deaths.						
Age Periods	Puln	nonary	Non-Pu	lmonary	Puln	nonary	Non-Pulmonary				
	Male	Female	Male	Female	Male	Female	Male	Female			
0 Year to 1 Year	0	0	0	0	0	0	1	0			
1 Year to 5 Years	0	0	2	0	0	0	0	0			
5 Years to 10 Years	2	2	3	0	1	0	. 1	0			
0 Years to 15 Years	2	2	1	1	0	0	0	0			
5 Years to 20 Years	6	6	0	0	1	1	0	. 0			
20 Years to 25 Years	- 5	14	0	2	1	1	0	0			
5 Years to 35 Years	8	9	0	1	2	4	0	0			
5 Years to 45 Years	4	2	0	1	3	0	0	0			
5 Years to 55 Years	3	3	1	_ 0	1	0	0	0			
5 Years to 65 Years	3	0	1	0	2	1	0	0			
5 Years and upwards	0	1	0	0	2	2	0	0			
Totals	33	39	8	5	13	9	2	0			

The death-rates from Tuberculosis (since 1938) are shown in the following Table :---

		1938	1939	1940	1941	1942	1943	1944	1945	1946	1947	1948
General Death-rate		11.2	12.0	11.4.	12.7	11.7	11.1	10.6	11.5	11.2	11.7	10.3
Pulmonary Tuberculosis		0.59	0.46	0.68	0.52	0.53	0.66	0.63	0.53	0.45	0.39	0.53
Tuberculosis (Other Forms)		0.12	0.05	0.17	0.27	0.12	0.13	0.18	0.12	0.15	0.15	0.05
Tuberculosis (All Forms)	 	0.71	0.51	0.85	0.79	0.65	0.79	0.81	0.65	0.60	0.54	0.58

.

