[Report 1940] / Medical Officer of Health, Denbighshire County Council.

Contributors

Denbighshire (Wales). County Council. no2004062613

Publication/Creation

1940

Persistent URL

https://wellcomecollection.org/works/eeyk898r

License and attribution

You have permission to make copies of this work under a Creative Commons, Attribution license.

This licence permits unrestricted use, distribution, and reproduction in any medium, provided the original author and source are credited. See the Legal Code for further information.

Image source should be attributed as specified in the full catalogue record. If no source is given the image should be attributed to Wellcome Collection.



DENBIGHSHIRE COUNTY COUNCIL.

MIDNING!

ANNUAL REPORT

on the

HEALTH OF DENBIGHSHIRE

for the

Year 1940

by


H. ARWEL THOMAS,

M.Sc., M.B., Ch.B., M.R.C.S., L.R.C.P., D.P.H.

County Medical Officer.

16 Grosvenor Road,

Wrexham.



PREFACE.

To the Chairman and Members of the Public Health; Public Assistance and Housing Committee.

Mr. Chairman, Ladies and Gentlemen,

Annual Report, 1940.

Owing to the stress of circumstances and at the express wish of the Ministry of Health, this report is substantially reduced as compared with reports prepared under more favourable conditions.

So far as I personally am concerned, I have been engaged to a considerable extent in the preparation of hospital provision for possible civil or military cases and developing the casualty service of the A.R.P. organisation in the County. Although these duties have necessitated my being domiciled in Ruthin since the commencement of the war, the functions of the department in Wrexham, where all public health activities are concentrated, have worked smoothly and it is a pleasure to record my appreciation of the loyalty of the staff there and the conscientious manner in which they have performed their many tasks.

There has been no depletion or alteration in the personnel of the department during the year, with the exception of the calling-up of two clerks for military service.

I wish to thank the Committee for their whole-hearted support of all my recommendations, and also to Mr. William Jones, C.B.E., Clerk of the County Council and his Deputy, Mr. William Roberts, for their helpful co-operation at all times.

I am,

Your obedient Servant,

H. ARWEL THOMAS.

County Medical Officer.

15:1

2546

78.7

192

14.2

2438

2395

167540

Total County

		Death-rate	14:1 15:9 15:7 15:7	9.4	12:0 12:2 15:9 13:4 16:6	15.6
		No. of Deaths	393 101 20 20 303	425	88 128 128 1013	1401
3, 1940.		Infant Mortality Rate	43.9 36.9 90.9 27.7	128:0	24.5 10.6 86.9 85.6 85.6	75.3
d Statistics	No. of infant	deaths under 1 year of age	4 % 2 7 - 1	62	82 70 10	105
ole I. Vita		Birth-rate	12:4 8:0 15:7 11:3	12:3	16.0 12.9 13.0 16.1	15.3
IGH. Tak	Births	for infant death rate, etc.	218 132 36 40	484 484 1045	110 94 128 992	1393
COUNTY OF DENBIGH. Table I. Vital Statistics, 1940.	No. of	for birth-rate	203 131 38 38	480	108 124 124 124 108	1377
COUNTY		Estimated Population	7062 24940 8310 3180 2559	3389 28170 77610	6745 7287 5641 9497 60760	89930
		District	Urban, Abergele Colwyn Bay Den'yigh Llangollen Llanrwst	Wrexham	Rural. Aled Ccirriog Hiraethog Ruthin Wrexham	Total Rural

STATISTICS.

Live Births :-

	Male.	Female.	Total.
Legitimate	1147	1121	2268
Illegitimate	67	60	127
Birth,-rate per 1000 of the estimated resident population		14.2	
Still-births	50	66	116
Rate per 1000 (live and still-births)		15.2	
Deaths	1276	1270	2546
Rate per 1000 of the estimated resident population		15.1	

	Deaths.	Rate per 1000 total Live and Still Births
Deaths from Puerperal Causes:—	No.	The same
Puerperal and post-abort Sepsis	3	1.1
Other Maternal Causes	6	2.3
Death-rate of Infants under one year o	f age :—	
All infants per 1000 live births		78.7
Legitimate infants per 1000 legitimate		81.5
Illegitimate infants per 1000 illegitima		55-1

Staff.

There were no changes in the personnel of the staff during the year.

Births.

2395 births were notified as belonging to the County of Denbigh during the year 1940, the birth-rate being 14·2. These figures compared with 2246 and 14·2 in 1939.

Deaths.

2546 deaths were notified in the County during the year 1940, or a death-rate of 15·1. The respective figures for 1939 were 2189 and 13·6.

Infant Mortality.

The number of deaths of children under 1 year of age in the County during 1940 was 192 or 78.7 as compared with 129 or 57.2 for the year 1939.

TABLE II. Causes of Infant Deaths, 1940.

		Disti	ricts	Saldy of
DISEASE.	Uı	ban	Ru	ral
	Male	Female	Male	Female
Bronchitis	3	3	4	4
Diarrhoea (under 2 years)	2	1	5	3
Other Digestive Diseases	1	_	. 2	-
Other Tuberculous Diseases	_		1	2
Pneumonia (a'l forms)	13	6	9	6
Other Violence	2 5	-	1	-
Cerebro-Spinal Fever	5	1	1	1
Whooping Cough	1	1	_	-
Measles	-	1	_	-
Influenza	-	-	1	1 25 200
Premature Birth	10	15	15	11
Cong. Mal; Birth Inj; Inf. Dis	14	5	15	15
All other Causes	-	3	6	3
All age to the	51	36	60	45

TABLE III. Births and Infantile Deaths Allocated to Areas.

Districts	1	Bi	rths	Death	hs under	1 year	of age	
Districts	Legi	itimate	Illegit	imate	Legi	timate	Illegi	timate
	M	F	M	F	M	F	м	F.
Urban.	1				199			
Abergele U	39	42	3	4	5	-	2	-
Colwyn Bay Borough	97	94	3	9	5	3	-	555
Denbigh Borough	65	61	3	2	7	4	1	-
Llangollen U	16	18	2		1	-	-	-
Llanrwst U	17	20	-	1	-	-	-	-
Ruthin Borough	23	18	1	-	-		-	
Wrexham Borough	225	230	14	11	32	29	1	_
Total Urban	482	483	26	27	47	36	4	
Rural.	100		9		100			
Aled R	60	44	3	1	4	2	_	-
		41	4	2	1	_	-	-
Ceiriog R Hiraethog R	1	30	5	2	5	1	-	-
Darkin D	56	54	3	11	4	3	-	_
Ruthin R Wrexham Rural	470	469	26	17	44	38	2	1
Total Rural	665	638	41	33	58	44	2	1
				-	9		200	1
Total County	1147	1121	67	60	105	80	6	1
							200	

MATERNAL MORTALITY.

The following table gives the figures for the past ten years:-

- FE FE S	1931	1932	1933	1934	1935	1936	1937 1	938	1939 1	940
Maternal Mortality Rate Puerperal Sepsis Other Puerperal	7.9	6.2	7.1	6.3	4.4	3.7	2.07	3.4	4.0	3.5
Causes	12	10	9	7	6	7	5	7	6	6
Total	19	15	17	15	11	9	5	8	9	9

INFECTIOUS DISEASES.

TABLE IV (a).

The following table furnishes particulars respecting the notifications received during 1940, and

for comparative purposes the nine p	nine p	receding	g years	receding years are shewn:-	ewn:—				0	
Disease	1931	1932	1933	1934	1935	1936	1937	1938	1939	1940
Diphtheria	1059	092	657	705	440	586	750	405	276	407
Erysipelas	42	94	63	55	62	63	53	70	347	71
Scarlet Fever	507	220	259	313	473	586	324	295	20	317
Enteric Fever (including Typhoid				1						
and Paratyphoid)	œ	9	=	7	3	8	9	-	+	91
Puerperal Fever	7	8	10	6	3	=	0		***	1
Puerperal Pyrexia	25	18	22	8	23	17	25	34	24	12
Cerebro-spinal Fever	:	-	3	3	-			:	=	192
Acute Poliomyelitis	***	10	-	***		-		-	-	9
Ophthalmia Neonatorum	=	13	13	11	12	20	12	15	=	12
Pulmonary Tuberculosis	197	183	177	183	229	197	195	210	180	218
Other Forms of Tuberculosis	69	9/	77	63	82	85	63	18	53	72
Pneumonia	146	157	225	161	143	138	183	160	180	341
Encephalitis Lethargica	4	3	3		67		5	::	-	-
Acute Polio-encephalitis	:	-						5		
Dysentery	67	-	:	-	::	6			71	119
Measles (excl. German Measles) .	:				_				:	2373
Malaria	:	:					-		30	
Whooping Cough	:	:	:					:		394
Totals	2067	1503	1521	1549	1474	1713	1619	1277	1209	1551

TABLE IV (b).

The allocation of the several Infectious Diseases to the Sanitary Authorities is shown in the following table:—

District	Pneumonia	Scarlet Fever	Pulmonary Tuberculosis	Other Forms of Tuberculosis	Ophthalmia Neonatorum	Acute Poliomyelitis	Erysipelas	Enteric Fever	Cerebro-spinal Fever	Diphtheria	Puerperal Pyrexia	Encephalitis Lethargica	Measles (excluding German Measles)	Whooping Cough	Dysentery	Chickenpox
Abergele	6	7	9	3		.0.1	12	1	5	20	2000		140	13	1	
Aled	5	11	9	3 5	1		4	4		2	2		68			
Ceiriog		5	9 6	2			1		1	5			20			1
Colwyn Bay	43		26	10	2	3	13		9	73	2		129	The second second		
Denbigh	4	19		5			4		13	22			87			١.
Hiraethog	6			2						1			51	2		
Llangollen Urban	4	1	9 5	1					4	8 7			8			
Llanrwst Urban		9	4 4	1					2	7			21	1		
Ruthin Borough	7	22		1	2		8 3	3 2	1		1		164			
Ruthin Rural	16		14	4 8	1 5	1	3		3	10			205			
	131	63	38		5		6	4		100	3	1	590			
Wrexham Rural	119	128	78	30	1	2	20	2	86	159	4		890	211		
Totals	341	317	218	72	12	6	71	16	192	407	12	1	2373	394	119	

INFECTIOUS DISEASES.

The following table gives the number of deaths from Infectious Diseases notified during the year, also the figures for the years 1938 and 1939:—

	1938	4	1939	1940
Typhoid and Paratyphoid				 _
Measles	3		1	 3
Scarlet Fever	_		_	 1
Whooping Cough	9		2	 5
Diphtheria	29		11	 21
Encephalitis Lethargica	5		9	 2
Cerebro-Spinal Fever	-		2	 30
Tuberculosis. Pulmonary	79		80	 81
Tuberculosis. Non-Pulmonary	15		14	 24

Home Helps.

17 Home Helps were engaged and supplied to attend mothers before, during and after confinement.

Orthopædic Treatment.

The table on page xiv furnishes particulars of the County patients dealt with by the Robert Jones and Agnes Hunt Orthopaedic Hospital during the year.

COUNTY OF DENBIGH. TABLE V. Causes of Death, 1940.

Disease	aj.	DESC.		Bay.	The state of the s	og.	en.	1	Ruthin Borough.	Rural.	m Boroug	m Rural.	
	Abergele.	Aled.	Ceiriog.	Colwyn	Denbigh.	Hiraethog.	Llangollen.	Llanrwst.	uthin 1	Ruthin		Wrexham	Totals.
Typhoid and Para-	- A	4	0	0	-	<u> </u>	1	1	R	- X	- 5	>	1
typhoid Fever													
Cerebro-Spinal Fever			1	3	3		2				6	15	30
Scarlet Fever												1	1
Whooping Cough				1 3		1				1	2 5	11	5 21
Tuberculosis of the				3		1				1	3	11	21
Resp. Syst	4	4	1	12	6	5	1	2		5	11	30	81
Other Forms of				1	1000				100	1 18	110		
Tuberculosis , Syphilitic Diseases				2 2	2			2	***	1	6 4	11	24
Influenza	5	2	3	27	3	6	2	6	2	7	9	18	9 90
Measles											1	2	3
Ac. polio-myel and					P		Page 200	-381	-CD				
polio, enceph,													
Ac. Inf. enceph Cancer of b. cav. and											1	1	2
oesoph. (M) Uterus											1	1	1
(F)	1			4		2	1		1	1	4	16	30
Cancer of stomach	2	1	3	11	0				0	-		00	74
and duodenum Cancer of breast	3	1 3		11 7	3	4	1	3	2	7	12 5	26 10	74 30
Cancer of all other			***			***	1				9	10	00
sites	9	4	4	28	8	6	6	2	1	8	23	62	161
Diabetes	2			4	1	1	1		1	2	4	8	24
Intra, cran. vasc.	11	11	20	58	14	7	7	-	7	12	44	108	304
lesions Heart Disease	17	20	20	83	24	20	14	5 7	7	24	87	203	526
Other Circ. Dis	2	3	1	26	4	1	2		3	1	7	13	63
Bronchitis	8 7	7	5	23	5	8	6	6		8	39	105	214
Pneumonia	2	3	5	22 10	3		2	1	1	6	42	73 18	169 44
Other Resp. Dis Ulcer of stomach or	-	3		10	1	4					9	10	44
duodenum			1	3	1						2	8	15
Diarrhoea (under 2		,		Consi									
years)		1		3	1					1	2	7	12 13
Appendicitis	2	1	1	7	1	5	1	2	1	3	6	7 21	51
Nephritis	***	4	8	12	6	5		3	2	5	9	33	87
Puer, and post, abort.	2000			1									
sepsis			•••	1	***						1.	1	3
Other maternal cau-						1		1973				5	6
Prem. Birth	2	3		1	3	4				1	19	18	51
Con. mal. birth inj.	2			1				200.000				100000	
infant dis	1	1	1	4	4					3	11	27	53
Suicide	2			3			***	1		4	2 2	5 14	15 22
Road Traffic Ac Other violent causes	5	1	6	4		1		2	2	5	11	45	82
All other causes	13	11	7	28	6	9	4	1	2	22	41	87	231
All causes	100	81	89	393	101	90	50	44	32	128	425	1013	2546
		No. of Lot, House, etc., in case of					-			120	120	1010	2010

The number and percentage of Deaths at different Age Periods are given below:—

	Age Period.		No. of Deaths.	Percentage of Total Deaths.	
-	0— 1		192	 7.5	
	1— 5		80	 3.1	
	5—15		63	 2.4	
	15—45		248	 9.7	
	45—65		601	 23.6	
	65 and upwa	rds	1362	 53.4	
			1 1 10	-	
	Totals		2546	 15.1	
				and the same	

LABORATORY FACILITIES.

The Laboratories undertaking examinations for the County are:—

The Pathological Laboratory, Chester Royal Infirmary.

Wrexham and East Denbighshire War Memorial Hospital.

University College of North Wales.

Wrexham Joint Fever Hospital.

Welsh National Memorial Association.

Food and Drugs Acts.

Analyses undertaken by Mr. F. A. Lowe County Analyst, Chester.

AMBULANCE SERVICE.

Wrexham Division (St. John's).

No. of cases conveyed	1742
Mileage	14578
Accidents	98
Mileage	604
Total cases 1840, Mileage	15182
First Aid cases treated	287
Station Duty Hours	11881
Attendances with Ambulance	3503
Public functions attended	337
hosllanerchrugog Division (St. John's).	

RI

Patients removed to Hospitals, etc	305
Mileage	3419
Hours given voluntarily	469

Colwyn Bay and District.

Total cases	401
Fatal	3
Other accidents	65
Admissions to hospital, etc	215
Transport from house to house	56
Transport out of district	62
Total mileage	6471
Ambulance case hours	624
Personnel case hours	2496

Oswestry and District (portion of District in County of Denbigh).

Journeys	. 275
Mileage	. 6824

Denbigh District.

The Ambulance in Denbigh, purchased by the Denbigh Rotarians, and presented to the Borough Council, is used for Maternity, sickness and accident cases.

TABLE VI. Hospital Accommodation.

		E.M.S. Beds 50; and 78 in Annexe	Private Wards, 6	93	ANCE S	il.	AMBE COMMENTS	Temporary Hospital
Total		108	60 45 26 10	311	192 53	245	108 31 87 103 12 50 391	12
	Others	7	: e o :	52	10	5	merchanges Divi	Rheall
	Child	18	10 33 ::	33	∞	8	isinois eniver	H
BEDS	Females	94	22 6 6	104	20	20	57	12
	Males	65	26 15 12 4	122	20	20	46	0
Nome of Hornito	Maine of trospicar	VOLUNTARY Wrexham War Memorial Hospital	Colwyn Bay and West Denbighshire Hospital Denbighshire Infirmary, Denbigh Chirk and District Cottage Hospital Llangollen Cottage Hospital		PUBLIC ASSISTANCE Croesnewydd, Wrexham Ruthin		FEVER HOSPITALS Wrexham Joint Fever Hospital Bronynant Isolation Hospital, Colwyn Bay St. Asaph Joint Isolation Hospital Croesynyd Hospital, Conway Small-pox Hospital (Rhydtalog)	COUNTY MATERNITY HOSPITAL. Ruabon

TABLE VII. Summary of Work of Health Visitor.

	Notified	No. of	No. of visits to	No. of visits to	Expectan	Expectant Mothers
District	Births	Visits	under 1	1—5 years	First Visits	Total
Rhos and Penycae	197	189	026	1692	35	92
Rhostyllen, Marchwiel, Isycoed and Abenbury	101	138	764	1654	38	16
Coedpoeth, Southsea, New Broughton	140	143	999	1375	14	19
Brymbo, Broughton, Summerhill	146	169	098	863	12	17
Llay, Gresford, Rhosrobin	221	500	1323	696	24	42
Llangollen and Cefn	128	68	529	894	34	40
Denbigh, Abergele and Aled Rural	235	264	1085	1120	25	39
Llanrwst area	118	130	737	1182	4	45
Llansilin, Chirk and Glyn Ceiriog	122	158	793	2189	38	54
Ruthin Borough, Ruthin Rural and Cerrig	176	163	1000	1407	27	27
Autority and	1584	1652	8331	13345	288	466

ADMINISTRATIVE COUNTY OF DENBIGH

TABLE VIII. Excluding Municipal Boroughs of Wrexham and Colwyn Bay.

n Appl ce Sup vision								.c			16					-								56	
A S	91-9	:	: :	:	:	:	: :	:	:	:	:	:	:	:	:	:	:	1	:	:	:	:	:	:	56
On Appli- ance Super vision	9-	:	: :	:	:	:	: :	:	:	:	:	:	:	:	:	: :	:	:	:	:	:	:	:	: '	
so 0	+91	62	6	13	3	71	10	92	2	7	16	:		8.	- 8	, -	80	-	7	::	77	01	8	381	
On books 31/12/40	91-9	10	40	15	7	99	1 -	20	18	9	25	7	00	000	שני	200	20	8	-	7	:	2	19	274	770
On 31,	9-	:	37	-	3	19	: -	-	12	:	00	12		7	:6	1 -	8	:	:		:	:	16	61115	
1116	+91	1	X	:	:	i	:	-	:	:	:	:	:	24	:		:	:	:	:	:	:	77	9	
Died.	91-9	:	:	:	:	:	:	: :	:	:	-	:	:	:	:	: :	:	:	:		i	:	:	-	1
	9-	:	-	:	:	:	:		:	:	:	:	:	:	:	: :	:	:	:	:	:	:	:	-	
ent.	+91		:	:	:		:	: :	:	:	:	:	:	:	-		:	:	:	:	:	:		2	
No im- provement.	91-9	1	1	:	:	:	:	: :	:	:		:	:	:	:	: ;	:	:	:	:	:	:	:		
pro	9-	:	:	:	:	:	:		:	:	:	:	:	:	:	: :		:	:	:	:	:	:	_:	
re.	+91	5	:	:	:	:	:	5		:	-	:		:	-			:	i			:	7	4	
Treated	91-9	-	:		:	:	:	-	:	:	:	:	:	:				:	:	:	:	:	:	2	
Telse	9-	1	-	:	:	:	:		:	:	:	:	1	:	:			:	:		:	:	:	_	
ů,	+91	2	:	2	:	33	:	. 2		:	-	:	-	:	:	: :		:	:		:	:	4	14	
Left dis trict.	5-16	-	:	:	:	:	:			:	:	:	:	:	:	: :		:	:	:	:	:	:		431
T,	9-	:	21		:	i	:		:	:		:	i	:	-	: :		:	:	1	:	:	:	2	4
o b	+91	=	-	9		27	0 4	25	2	:	-	:	2	8		:	2		:	****	***	-	19	62 108	
Attend	91-5	-	:	2	:	91	14	4	5	:	-	+	5	:		2		:	:	:		:	-3		
Ceased	- 2	1	5	:	:	9	:		33	:		4	:	:				:	:	2	:	:	9	27	
ed.	+91	00	-		:	2	:	40		-	-	:	i	-	-			:	::	1		:	4-	70	
Improved	91-5	1	8	2	:	8	:	+	2	:	-	:	:	:		: :		-	:	:		:	:	15	
Im	9-	:	5	:	:	:	:		:	:		2	:	:	:			:	:		:	:	:	00	
	+91	8	-	-	:			27		:	:	:	:	-	-				:		7		12	50	1
Cured.	91-9	1	-	:	:	2	:	12	2	-	:	-	:	:				:	-	:	::	: '	1	26	
	9-	-	:	:	:		:	9	*	:	:	4	:	:	:			:	:	4	:		c	21	
	+91	13 101	13		,	112	14	197	4		35			53	71	-	5	-	4	: `	+ 0	9	105	175 381 701	
Total Treated	91-5	13	44	19		20	110	4	24	8	26	12	13	× 0	10	4	00	3	-	7	: "	2 2	88	381	1257
1.5	9-	-	5	-	8	56	: -	7	15	:	3	22	-	21 -	- 0	. –	3	:	:	œ	:	::0	17.	175	-
Diagnosis.	Age	1 Arthritis	Comp	Claw Foc	Erb's	5 Flat Foot	Hallux Valous	Injuries	Knock-k		11 Poliomyelitis			Scoliosis	15 Spastic Diplegra	Spastic	Spastic	Perthe's	_	21 Torticollis	Fibrositis		4 Others	Totals	

	-	
	Ø	ø
	2000)
	U	Q.
	6	ŏ
(۱
9	۳	1
		•
	Ľ	4
	41170	×
۰	ř	4
	٠	
	"OUDIN	3
	a	d
	ï	1
	r.	2
	q)
	ì	۹
	ŝ	
В	١	d
		1

	12							
29 152 5 18 31 1 2 1 2 14 6	63 196 6	265	Attendan- ces during 1940	702	2317	1516	4535	201
		and the same	On Appli- ance Super- vision	1	line L	26	56	
		1125 405 50 255	On Books 31/12/40	178	470	387	1035	100.
	-	154	Discharged during 1940	134	242	278	654	in a dil
8 17 1 2 2 2 1 2 7	1 31 99 13	115	No. treated during 1940	312	712	721	1745	ter
:	3 4	andhar	Admitted during 1940	123	218	275	919	nu lo
8 225 18 1 3 3 3 3 1 1 1 1 1 1 1 1 1 1 1 1 1	96,303 20 2	419	On Books 1/1/40	189	494	446	1129	dillo
		4566	ds the	-5 years	5-6 years	16 + years	Totals	210
1 Claw Foot 2 Flat Foot 3 Knock-knees 4 Rickets 5 Postural Defects 6 Others	Totals			Hois	5	16	latan-	SIN STATE

The total number of patients treated was 1676.

In the summary at the bottom 69 patients are shown twice; 41 because they reached school-going age during the year, and 28 who attained adult age.

Also 73 cases seen by a Surgeon-no treatment found necessary.

The County Council scheme for the after-care of Tuber culosis patients is now in operation and during the year 1940, 41 cases were dealt with. The total cost of the grants made to these patients was £68.

The Midwifery Service.

Particulars of cases attended by Domiciliary Midwives:-

	Midwives By Salaried	By dependent Iidwifes
No. of cases attended	1125	 268
No. of times medical aid sent	405	 83
(a) during pregnancy	50	 7
(b) during labour	255	 64
(c) during puerperium	50	 3
(d) for infant	50	 9
No. of still-births notified	39	 12
No. of forceps deliveries	99	 81
No. of deaths of infants, 1 month	25	 6 -
No. of maternal deaths	3	 1
No. of maternity cases	211	 73

Midwives Act, 1918-Section 14.

The number of patients to whom medical aid was summoned by a certified midwife was 465, the total amount of the medical claims being £875 15s. 7d.

Ante-natal.

The following is the report of Mr. R. Owen Jones, F.R.C.S., County Obstetric Officer, upon the ante-natal work undertaken during the year 1940:—

1. Clinics.

Total examinations at all clinics	4174
(a) Ante-natal Clinics.	
Total examinations	

(b) Pos	t-natal and gynaecological.	
	Total examinations	
2. Ruabon	Maternity Hospital.	
	Admissions Births Ante-natals for treatment Post-natal for operations Miscarriages	176
3. Consulta	tions	241
	R. OWEN JONES,	
The same by the	County Obstetric (Officer.

TABLE IX.

Maternity and Child Welfare.

The following table furnishes information for 1940 with regard to the Maternity and Child Welfare Centres established in the County:—

Present arrange- ments for Medi- cal Super- vision	Assistant Med. Officer """"""""""""""""""""""""""""""""""""
Number of Children who attended for the first time.	23.4 28.5 25.5 25.5 25.5 25.5 25.5 25.5 25.5
Average attendance per session (Children).	\$487888258 \$44 <u>9</u> 2888288
Day and Time of Meeting	Monday a.m. Monday p.m. Monday p.m. Tuesday p.m. Tuesday p.m. Wednesday p.m. Wednesday p.m. Wednesday p.m. Wednesday p.m. Wednesday p.m. Wednesday p.m. Thursday p.m. Thursday p.m. Tuesday p.m. Tuesday p.m. Tuesday p.m.
Whether Sessions are held weekly or fortnightly	Fortnighth. Weekly " " Weekly Fortnightly " " " " "
Address	Southsea, Church Institute Coedpoeth, Penygelli Schools Llay, Presbyterian Chapel County Clinic Brymbo, Council School Broughton, Church House Llanrwst, Watling Street Llanrwst, Church Institute Rhos, Leeswood House Llangollen, Welfare House County Clinic The Mount
	Southsea, Coedpoeth, Llay, Cefn, Brymbo, Brymbo, Broughton, Llanrwst, Glan C'way, Rhosrobin, Rhos, Llangollen, Denbigh, Abergele, Rhostyllen, Chirk, Glynceiriog,

Yearly Report on the work of the North Wales Society for the Blind in the County of Denbigh (1940-41).

The Society has this year 409 Registered Blind Persons excluding evacuees) under its care in the County of Denbigh. The area is divided between five Home Teachers who visit the Blind regularly and see to their needs in the way of extra nourishment, clothing, boots, etc., applications for which are forwarded to the Society for sanction. A great deal of work is also carried on in connection with "Prevention of Blindness" by the sanctioning of spectacles, hospital treatment, drops, etc.

Many Blind Persons are taught by the Home Teachers to read Braille and Moon Embossed type and also do Handwork.

Several Blind Persons have received training in Basketry etc., at various Institutions and in Denbighshire there are 14 Home Workers who forward goods for sale at the Bangor Depot. They each receive augmentation of 50% on their earnings from the Society. There are also 4 Workers in a Workshop in Chester.

Of the number of Registered Blind, 229 plus 30 evacuees are in receipt of Unemployable Blind Grants, which are paid on behalf of the County Council by the Society. Medical Aid is also granted on application to the County Council.

White walking sticks are supplied free of charge to all who apply for same.

Library Books are forwarded weekly from Bangor to readers.

Last Christmas 377 Blind Persons in the County received a gift of 4/- each, the total amount paid out being £175 8s. 0d. This money is mostly collected by children in the schools of the area and it is much appreciated. In addition to this gift, the County Council kindly allows a Christmas gift to all Blind Persons who are in receipt of an Unemployable Blind Grant.

Through the kindness of the Crosville Motor Company, 117 Bus Vouchers were distributed in Denbighshire. These vouchers enable the holders to travel within a radius of 12 miles from their homes, for the nominal sum of 2/6 per annum.

The war has brought 48 evacuees into the area. These are visited by the Home Teachers and grants are paid them through the Society.

In the Wrexham area Blind People continue to enjoy rambles, singing classes, teas, etc.

The Society has been very fortunate in realising one of its long desired aims—that of establishing a Home for the Blind in North Wales. This Home is situated in Abergele, and it is hoped that it will be officially opened early in the New Year.

CANCER.

The following table gives the deaths and death rates from Cancer according to Sanitary Districts:—

Districts		al condend	Deaths	071505T	Rate per
		Males	Females	Total	Population
Urban Districts					
Abergele		7	8	15	2.1
Colwyn Bay		16	34	50	2.0
Denbigh		7	5	12	1.4
Llangollen		4	4	8	2.5
Llanrwst		1	4	5	1.9
Ruthin Borough		1	3	4	1.1
Wrexham Borough		20	24	44	1.5
Rural Districts	179		emi, you		5 93
Aled		2	6	8	1.1
Ceiriog	30	4	3	7	.9
Hiraethog	117	6	6	12	2.1
Ruthin	130/11	9	7	16	1.7
Wrexham		60	54	114	1.8
municipal state of the state of	-		100000000000000000000000000000000000000	THE STATE	
Whole County		137	158	295	1.7

Cancer Deaths-Age and Sex Distribution.

Age Group			Urbai	1		Rural		Grand Total
		M.	F.	Total	M.	F.	Total	Straight Land
	1							20
Inder 1 year		*						The second of
1—5						10		
5—15						1	1	1
15—45		4	8	12	3	3	6	18
45—65		23	26	49	27	28	55	104
Over 65		29	48	77	51	44	95	172
	10					ay.	Annie Marie	layoff mis
	-							
Totals		56	82	138	81	76	157	295

Christie Hospital and Holt Radium Institute, Manchester.

The appendict of appendict at the	
Total number of Cancer cases	45
Total number of non-malignant	18
	_
	64
	000
Number referred by Voluntary Hospitals	62
Number referred by Public Assistance Hospitals	-
Number referred by General Practitioners	2
Number referred by Consultants	-
	64

THE RESIDENCE	torrania	risid	Number tre	eated	Nt	ımber
			by Radiati			reated.
Cancer Cases.	Total.	Co	X-Ray, Surge mbined Techn	ry or	too a	itable or dvanced.
Lip and Mouth	10		8		2	2
Breast	1		-			1
Skin	8		7			17 7 7 10
Cervix	6		7 5 7			
Other Sites	21				14	
Non Malionaut	46		27		19	,
Non-Malignant Cases	18		8		10	
Cases	64	B. S. S.	35		29	
	01		33	100	25	
Chester Royal Infirm	arv					
Chester Royal Innin	ary.					
Deep Therapy:-						
In-patients						8
Out-patients						19
D!'						
Radium :—						
Total number	er of	atte	endances a	t th	e	
						48
Number of p						26
						20
Number of ca						16
pitai, Mai	ncnester					10
Liverpool Radium Ins	titute a	and	Hospital for	r Can	cer.	
In noticet, for	Dan	h i orla	alaina			10
In-patients fro Out-patients						18
Out-patients						,
No. 10 Margaret			Higher All Do	TPION	NEW L	11/1
Wrexham and East	Denbig	hshii	e War Me	emoria	al Ho	spital.
NT		1		,		
No. of new patien in 1940						58
Total No. of attend	dances a	at W	rexham Clin	ic (ol	1 and	
new patients)						313
No. of 1940 referr	ed case	e tro	atad in Wea	y-ham		

No. of 1940 referred cas Prestbury :—	ses treat	ted in Rad	ium Ann	exe,	
In-patients Out-patients					6
No. of 1940 referred c pital, Manchester:-		eated in C	Christie I	los-	
In-patients Out-patients					11 7
No. of 1940 referred cas and Christie Hospit		ted in Rac	lium Anı	nexe	
In-patients Out-patients					2
No. of 1940 cases not t	reated				32
Table showing comparis	son wit	h previou	s years:-	Tidier	
e testing with a obercaling	1936	1937	1938	1939	
New Patients:—				20.36 02	
Treated Not treated	10 11		25 17		
E-aminations (old	21	21	42	66	
Examinations (old patients)	133	148	178	263	
Total examinations (old and new patients)	154	169	220	329	

REPORT OF MR. J. H. WYNNE, F.R.C.V.S., COUNTY VETERINARY OFFICER, FOR THE YEAR 1940.

Diseases of Animals Acts and Orders.

The Quarterly Reports of the Divisional Veterinary Inspector, Animal Health Division of the Ministry of Agriculture and Fisheries show the total number of cases of Scheduled (Notifiable) Diseases of Animals to be

Anthrax	1	confirmed	case
Sheep Scab	11	confirmed	cases
Swine Fever	16	confirmed	cases
Tuberculosis	143	confirmed	cases

Milk and Dairies Acts and Orders.

During the Year, 35 "Tuberculin Tested" Licences were issued, four of which were surrendered; and 396 Accredited Licences were issued under the Milk (Special Designation) Orders.

Tuberculosis (Attested Herds) Schemes of the Ministry of Agriculture.

There were 289 Attested Herds and 2 supervised herds in Danbighshire at the end of 1940.

Clinical Examination of Dairy Cattle.

(a) Tuberculin Tested Herds. (These are Clinically examined every 6 months, in addition to the Testing with Tuberculin).

263() examinations were carried out, and only one cow had to be slaughtered under the Tuberculosis Order.

(b) Accredited Herds (Clinically examined every 3 months).

38,863 examinations were carried out and 97 of these cows were slaughtered under the Tuberculosis Order.

(c) Non-designated Herds. (Clinically examined every 6 months).

Denbighshire is the only County in North Wales where these Herds are periodically examined.

18,459 examinations resulted in the detection of 41 cows affected with Tuberculosis, and these were slaughtered under the Tuberculosis Order.

Tuberculin Testing of Herds Licensed to produce Tuberculin Tested and Certified Milk.

2308 Animals, including bulls, were Tuberculin Tested. 111 of these were Certified to be Reactors, and were removed from the herds.

Tracing Sources of Tuberculous Milk.

No.	of investigations outstanding from 1939	5
No.	of Positive reports resulting from the Biological examination of Milk samples	17
No.	of Herds involved (including the 5 cases from 1939)	23
No.	of cases of Tuberculosis of the Udder found	13
No.	of cases outstanding at the end of 1940	3

(Signed) J. H. WYNNE.

TABLE X.

Fublic Health (Tuberculosis) Regulations, 1924.

	MEM an	
cases remain- the Register end of the	Non- Pulmonary	8 + 2 6 5 5 6 8 1 E 0 1 1 1 1 1 1 1 1 1 1 1 1 1 1 1 1 1
No. of cases ing on the at the end	Pulmonary	24 24 25 26 28 27 4 24 24 24 24 24 24 24 24 24 24 24 24 2
ses remov- the Regis- ring the	Non- Pulmonary	1-1110001-0
No. of cases ed from the ter during	Pulmonary	
cases noti- the first ler Regula- 912, during	Non- Pulmonary	01-2010 [4.002 [0]
No. of case fied for th time under tions, 1912, year	Pulmonary	20 20 4 4 4 5 5 5 5 5 5 5 5 5 5 5 5 5 5 5 5
cases of is on Reg- the com- t of the	Non- Pulmonary	23 17 17 13 8 8 8 13 10
No. of cases Tuberculosis on ister at the mencement of	Pulmonary	22 37 24 27 64 64 64 64 64 64 64 64 64 64 64 64 64
District	March I	Abergele. Males Females Males Males Females Colwyn Bay. Females Denbigh. Females Females Males Females Males Females Females Females Males Females Females Females
		Abergele. Aled. Ceiriog. Colwyn J Denbigh.

*Revision of Register by Dr. G. L. Travis.

Public Health (Tuberculosis) Regulations, 1924.—(Continued).

No. of cases notities that the component of the first sister at	No. of cases removed from the Register at during the red of the Register at during the red of the r
--	--

TABLE XI.

Public Health (Tuberculosis) Regulations, 1930.

Part I.

Summary of notifications during the period from the 1st January, 1940, to the 31st December, 1940, in the area of the County of Denbigh.

A STATE OF THE PARTY OF THE PAR					FORM	FORMAL, NOTIFICATION	OTIF	ICAT	TON.					
		Numl	er of	Prima	Number of Primary Notifications of new cases of Tuberculosis.	tification	o suc	new	cases	of T	upercu	losis.		Total Notifica-
Age Groups	01	-	1-1	10-	15-	20	- 25	-	1-9	45-	55	1- 5- 10- 15- 20- 25- 35- 45- 55- 65-	- Total	Homs
Pulmonary Males	1	-	- 6	-	7	7 15	32	-	24	22	5	- 1	113	125
Pulmonary Females		-	2	2	91	24	28	-	- x	2	1 2	+	- 68 -	95
Non-Pulmonary Mides	2 8	- 9	3	7	2	5	- 2	-	8	2	-	:-	59	30
Non-Pulmonary Females	3 10	10	5	+	6	3	- 01	-	2	-	-	-	42	42

Supplemental Return.

Part II.

New cases of Tuberculosis coming to the knowledge of the Medical Officer of Health during the above mentioned period, OTHERWISE than by formal notification.

Age Groups	-0			10-	15-	-02	25—	$5 - \ 10 - \ 15 - \ 20 - \ 25 - \ 35 - \ 45 - \ 55 - \ 65$	45-	-55	65-	Loral
Pulm mary Mad s		:	:	:	-:	::	1 1	- :: -	:	:		
Pulmonary Females				-:	-	-						
Non-Pulmonary Males	-	-:	:	::	:	:	:		::		- ::	:
Non-Pulmonary Females			-		-:				::	:		

The source or sources from which information as to the above mentioned cases were obtained are given below:—

	No. 0	f Cases
Source of information	Pulmonary	Non- Pulmonary
Death Returns: From Local Registrars Transferable deaths from Registrar Posthumous notifications		
'Transfers' from other areas (other than ferable deaths)	Trans-	

NOTIFICATION REGISTER.


Part III.

	P	ulmona	ry	Non	-Pulmor	nary	
No. of cases of Tuberculosis remaining on December 31st, 1940, on the Register of Notifi- cations kept by the District Medical Officers of Health in	Males	Females	Total	Males	Females	Total	Total
the County	556	533	1089	282	212	494	1583
No. of cases removed from the Registers during the year	51	57	108	17	18	35	143

TABLE XII. VENEREAL DISEASES.

The following statistics, taken from the Returns supplied by the Treatment Centres, show the work undertaken during the year ended 31/12/40.

:-: 5	Pe	Persons att	tending	tending for the first time at Out-patient Clinic suffering from	first tin	me at O	ut-patie	nt	Total attend-	ttend.	No. of	jo	No. of Persons treated with	Persons
	Syp	Syphilis	Soft	Soft	Gonorrhoea	rhoea	Non-V Cond	Non-Venereal Condition	Out-patient Clinic	atient	In-Fatte days	ys	Salvarsan	rsan
	M.	표.	M.	Tr.	M.	균.	M.	17.	M.	T.	M.	표.	M.	F.
Wrexham	21	00	1	1	89	21	18	œ	1056	792	232	1117	94	40
Chester	4	2	1	1	2	6	-	1	136	35	1	1	7	. 20
Bangor	61	2	1	1	-	-	1	1	1	1	1	1	10	15
Totals	27	12	Ī	1	70	30	18	00	1192	827	232	117	97	75






TABLE XVI.

CAUSES OF DEATH AT DIFFERENT PERIODS OF LIFE IN THE ADMINISTRATIVE COUNTY OF DENBIGH, 1940.

Aut. Causes			ä															
Typhoid & Paratyphoid March Sign Sig	-		S	Age	1000	-	1		15	45	65	- All	200	-	5	15-	-45	
Typholoid & Paratypholid 1	V	LL CAUSES	2 2		Lanca Control	298	13	13	37	148	284			1000000	18	86	The second	
2 Cerebro-Spinal Fecers N 9 5 1 1 2 1 1 1 1 1 1 1 1 1 1 1 1 1 1 1 1		& Paratyphoid				1	1	1	1	1:	1 :	-	1	1:	1			
4 Whotoping Cough n 5 1 1 1 2 1 1 2 1		Spinal Fevers	4 7		-	: 10	::	:-	:01	:-	: :	:00	-	: **	-	: "	1	-
5 Diphtheria. 8 Diphtheria. 8 Diphtheria. 8 Diphtheria. 8 Diphtheria. 8 Diphtheria. 9 Diphtheria. 9 Diphtheria. 9 Diphtheria. 9 Diphtheria. 1 Diphth		Fever	2 2		-	_	:	-	-	-	-	00	_	3	-	0 01	:-	
# Wholeping Cough			2	: :	-	: :	: :	: :	: :	: :	: :	:-	: :	: :	:-	:	:	
5 Diphtheria. 6 Tuberheria. 6 Tuberheria. 4 11 11 24 11 11 24 11 11 12 11 11 11 11 11 11 11 11 11 11	4 Whoopi	ng Cough	N		2 -		:	-	:	:	:	-	:	-	:	: :	: :	: :
9 Unfluenza	5 Diphthe	ria	. 7				: :	: 81	: :	: :	: :	- 4	: :	-	: 7	:	:	-
Optimizing System F 20 17 11 21 12 11 18 8 Syphilitic Diseases F 6 3 1	6 Tuberen	losis of Rec.	4 2			:	00	8	:	::	:	6	:	3	2	-		: :
Cuber Jorns of Tuber N 5 1 2 1 2 1 5 9 13 1 2 1 6 1 6 1 1 4 2 3 1 3 1 3 1 3 1 3 1 3 1 3 1 4 2 3 1 3 1 4 4 9 1 4 9 1 4 9 1 4 9 1 4 9 1 4 9 1 4 9 1 4 9 1 4 9 1 4 9 1 4 9 1 4 9 9 1 4 9 9 1 4 9 9 1 4 9 9 1 4 9 9 1 9 1 1 1 1 1 1 1 1 1 1	pirato	ry System	-	72		: :	: :	: :	17	12		24	:	:	:-	13	00 0	
8 Syphilite Diseases	/ Other t	orms of Tuber-	N	-		:	:	-	3	-	:	22	-	: :		9 :	0	
Other resp. diseases Parameter Param	8 Syphiliti	c Diseases	Z Z			: :	00 :		2	- 7	:0	0 6	7	3	-	8.	-	
1 Ac. Politomycl. & Polito. No. 12 1 1 1 1 1 1 1 1 1			24	: 6	-	:	: :		: :	. :	1 :	. :	::	: :	: :	-	:	
1 Ac. Police mycl. & Police No. Police			N 11	200			7		0 -	6 4	13	24	-	:	-	4	6	
11 Ac. Polio-nayel, & Polio- F. 1			Z				: :	. :	. :	. :	01	17	: :	:-	: :	-	9	-
Cancer of buccase, & No. 17 19 19 19 19 19 19 19	II Ac. Polic	-myel & Polio.	4 2			-	:	:	:	:	:	1	:	1	-	1	: :	: :
3 Cancer of bus cease, & M 3	enceph		2 14	: :	: :		: :	: :	:	:	:	:	:	:	:	:	:	:
3 Cancer of buc, cav. & F 3 1 1 1 1 1 1 1 1 1	12 Ac. Inf.		N	:			:	: :	: :	: :	: :	:-	: :	: :	: :	:	:	
Cancer of stomach (m), uiterins (f) F 8 10 7 22 6 4 2 6 4 2 6 9 4 4 2 6 9 10 7 22 6 9 11 2 6 9 11 9 <td>Cancer</td> <td>hic cav</td> <td>14 3</td> <td>- 0</td> <td>:</td> <td></td> <td>:</td> <td>:</td> <td>:</td> <td>-</td> <td>:</td> <td>::</td> <td>:</td> <td>:</td> <td>:</td> <td>: :</td> <td>: :</td> <td>-</td>	Cancer	hic cav	14 3	- 0	:		:	:	:	-	:	::	:	:	:	: :	: :	-
4 Cancer of stomach & M 17		: 00	2 4	- oc	:		:	:	:0		01 0	13	:	:	:	:	3	
S Cancer of breast	Ü	4	N	17				: :	:	10	7.1	22	: :	: :	: :		70	
Cancer of all other sites Faracteristics Faracteris	15 Cancer o		4 7	16	:	-		:	-	+	=	19	:	:	: :	: :	0 00	
Diameter of all other sites N 36 11 12 26 38 11 11 11 11 11 11 11			2 4	17	: :			: :	: 5	: 9	:0	::	:	;	:	:	:	
The state The	16 Cancer o	f all other sites	M	36	-		-		+	- 5	20	46	: :	:	: :	7 00	9 1	0 86
Price-cranial vascular Pascular Pascul	17 Diabetes		HN	4 4	: :			:	3		26	38	:	:	-		15	21
Heart Disease	10 T		14	6	: :	: :			: 61	-	0 4	0 10	: :	:	:	-	- 12	
9 Heart Disease	18 Intra-cra		×	48	:			-			37	89	: :	: :	: :	: 67	- 6	57
Other dis. of circ. F. 119	19 Heart Di	sease	N N	120	: :	: :			-		88	149	:	:	:-	- 0	21	89
Bronchitis	20 Other	4	-	119		-		_		-	88	138	: :	:-		20 01	30	106
Bronchitis	system	10	N	30 30	-	:		-		÷.	00	12	:	:	:	1	:	=
Pheemmonia F 38 3 2 2 6 59 4 1 B 15 1	21 Bronchiti		. 7	49						-	35	- 89	: 7	:0	:	:0	-:	9
Other resp. diseases			4. 3	38			:				56	29	4		: :	٠:	13	7 7
Other resp. diseases		:	2 24	33			- 15				2 8	31	6 9	10	e -	40	# .	14
Uccer of stomach or M S S S S S S S S S		p. diseases	N	8 5	:				-		61	18	:	- 0	. :	0 01	0 00	7
Digarrhoea, under 2 years N	5	stomach	7 7	5.5	: :	: :	: :		-	-	4	200	:	:	:	- 0	71	3
Appendicitis May a series of the following series May a		7	· :	- 0	:0	-	:		-		:	. 67	: :	: :	: :	7 -	o -	: :
Other digestive diseases Nephritis Nep		4	2 4	1-	4 -	: :	: :	: :			: :	9 8	0.00	-	:	:	:	:
Other digestive diseases P 2 1 4 2 1 8 1 2 3 8 1 2 3 8 1 2 3 8 1 2 3 8 1 2 3 8 1 2 3 8 1 2 3 8 9 2 1 2 3 8 8 9 7 2 3 8 9 8 9 </td <td></td> <td>tis is</td> <td>N</td> <td>40</td> <td>:</td> <td></td> <td></td> <td>-</td> <td></td> <td></td> <td>52</td> <td>000</td> <td>:</td> <td>:-</td> <td>: :</td> <td>:5</td> <td>: :</td> <td>: ;</td>		tis is	N	40	:			-			52	000	:	:-	: :	:5	: :	: ;
Nephritis r 11 1 1 3 6 12 2 1 2 3 8	Other			2 6	:-	: :	: :			-	- 6	4 0		:0	:-	:	-	00 0
Puer, & Post-abort, M. 17 18 6 27 18 7 18 8 19 28 18 18 19 18 19 18 19 18 19 18 19 18 19 19			Dr.	=:	:	-		-			9	12		1 01		: 67	00 00	0 4
Supersists & Post-abort N		:	7 -	15	: :	- :	: :	:		9 0	0 9	528	:	:	;	*	1	17
Other waternal causes F 2 2 1 .		Post-abort.	7	:	:	:	:	:	:		:	: :	: :	: :	: :	N	o	=
Premature Birth F 10 10	30 Other mat	ernal causes		7 :	1 :	: :	: :		:		:	-	:	:	:	-	: :	:
Con, mal, birth inj, M 15 14		Bireh		::	: ::	: :	: :	: :	: :		: :		: :	: :	: :	: 9	: :	: :
Con., mal. birth inj. M. 15 14		DITTIN N	les .	15	100	:	:	:	:				. 15	:		:	: :	: :
Suicide F 6 5 1 16 15 11 4 2 Road Traffic acc M 7 2 4 1 13 1 6 14 Other violent causes M 7 2 1 2 2 36 1 4 1 12 All other causes M 51 4 2 10 35 1 5	32 Con. ma	birth	-	15	1 7	: :	: :	:-	: :			-	- 2	:	:	:-	:	:
Road Traffic acc. F 1 1 3 3 1 2 4 2 1 2 4 1 13 1 1 2 2 4 1 13 1 1 1 2 2 2 2 4 1 1 1 3 1 1 1 2 2 1 1 2 4 1 1 1 1 1 1 1 2 4 1 1 1 1 2 4 1 1 1 1 2 4 1 1 1 2 2 4 1 1 2 3 4 1 1 2 3 4 1 1 3 3 4 1 3 3 4 1 3 3 4 1 3 4 1 3 4 1 3 4 1 3 4 1 3 4 1 3 4 1 3 4 1 3 4 1	33 Suicide	: :	-	9 7	2	:	:		:			-	15		: :	. :	: :	: :
Other violent causes R 7 2 1 2 4 1 13 1 6 4	Road				:	: :	: :'		:				: :	: :	: :	+-	01 01	- ;
Other violent causes N 7 2 1 2 2 36 1 2 4 11 12 All other causes N 51 4 1 2 14 10 22 1 7 5		act M		-	: :	: :	21 -	_	:	-	_	13	:	-	.,	9	+	01
All other causes M 51 4 2 10 35 50 6 1 7 5		ent causes M	-	7	2	: :	-	: :	-	-	. 2	. 98	:-	: 61	- +		: 6	: 9
				212	: :	: 7	-	010			0 1	- 30			-	7	110	6

