## Contributors

Ashby-de-la-Zouch (England). Rural District Council.

## **Publication/Creation**

1961

## **Persistent URL**

https://wellcomecollection.org/works/e5puyf4a

## License and attribution


You have permission to make copies of this work under a Creative Commons, Attribution license.

This licence permits unrestricted use, distribution, and reproduction in any medium, provided the original author and source are credited. See the Legal Code for further information.

Image source should be attributed as specified in the full catalogue record. If no source is given the image should be attributed to Wellcome Collection.



Wellcome Collection 183 Euston Road London NW1 2BE UK T +44 (0)20 7611 8722 E library@wellcomecollection.org https://wellcomecollection.org



# ASHBY-DE-LA-ZOUCH RURAL DISTRICT COUNCIL





# ANNUAL REPORT

OF THE

MEDICAL OFFICER OF HEALTH

AND THE

SURVEYOR AND PUBLIC HEALTH INSPECTOR

\*

#### CHAIRMAN OF COUNCIL THE


Councillor A. J. Forrester J.P.

# VICE CHAIRMAN

Councillor A. Hart

PUBLIC	HEALTH	AND	PLANS	COMMIT	TEE
Ch	airman	8	Counc	illor A	. Hart
Vice-Ch	airman	8	Counc	illor J	. F. Lee
	HOUSIN	IG COL	MITTEE		
Ch	airman	8	Counc	illor J	. Buckley
Vice-Ch.	airman	8	Counc	illor T	. Croson
	WATER S	UPPLY	COMMIT	TEE	
Ch	airman	8	Counc	illor H	. R. Birkenhead
Vice-Ch.	airman	8	Counc	illor R	. H. Wheeldon
	CLERK (	)F THI	e coun	CIL	
	J. E.	R. Wil	Ukinson		
ACC	OUNTANT	AND 1	DEPUTY	CLERK	
	С. М. Та	ylor A	I.M.T.A	Lo	
ME	DICAL OF	FICER	OF H	EALTH	
A.	McM. W.	Segerdal	1 M.D., I	D.P.H.	
SURVEYOR	AND PI	JBLIC	HEALTH	INSPE	CTOR
C. S. Curtis	M.A.P.H.	[.,C.R.S	S.H.,DIF	. Р.Н.Н	。(Hons)
ADDITIO	NAL PUBI	LIC HI	EALTH	INSPECT	OR
Н.	Batteson A	A.R.S.H.	.,M.A.P.	H.I.	
WATER ENGI	NEER ANI	) ENG	INEERING	ASSI	STANT

C. Mugglestone A.R.I.C.S., M.R.S.H.



Rural District Council Offices, South Street, Ashby-de-la-Zouch, Leicestershire.

August, 1962.

To the Chairman and Members of the Rural District Council of Ashby-de-la-Zouch.

Mr. Chairman, Ladies and Gentlemen,

I beg to present my Report for the year 1961.

According to the Registrar General's estimate, the population has decreased from 14,050 to 13,660.

The birth rate (13.8) is lower than last year (14.2) and lower than that for England and Wales (17.4).

The death rate (12.0) is lower than last year (12.9) and the same as that for England and Wales (12.0). The death rate of infants under one year is 15.9 compared with 29.8 in 1960, and England and Wales 21.4 and the still birth rate is 15.7, compared with 18.7 for England and Wales.

The chief causes of death, as has been the case for some years past, were from diseases associated with elderly people.

It will be noted that all the parishes, with the exception of Bardon have a piped supply of water.

There are 371 cesspools in the district and 24 cesspools were constructed and 5 abolished during the year. 41 closets were converted to the water carriage system during the year. During the year extensions were carried out to Measham sewage disposal works.

52 houses were completed during the year making a total of 1.021 houses completed in the post-war period.

The total number of applicants for Council houses at the end of the year was 226 and the number of applications received during the year was 103.

Implementation of the Food Hygiene Regulations, 1955 proceeded satisfactorily and no formal action has been necessary.

1

Digitized by the Internet Archive in 2016 with funding from Wellcome Library

https://archive.org/details/b28810612

There were 348 cases of infectious diseases during the year, 317 Measles, 15 Pneumonia, 5 Erysipelas, 4 Food Poisoning, 3 Scarlet Fever, 3 Whooping Cough and 1 Puerperal Pyrexia. Measles were prevalent over the whole district from March to August. There were 7 deaths from Pneumonia. The 4 cases of Food Poisoning consisted of two outbreaks, one a family one of three persons which was probably Staphylococcal and very mild and one single case probably Salmonella infection and not Food Poisoning which was a fairly severe case. None of the cases were in hospital. The three cases of Scarlet Fever were mild.

I am pleased to record that the number of children being immunised against Diphtheria still remains high and has increased considerably compared with last year.

Four cases of Pulmonary Tuberculosis were notified during the year. This necessitated quite a lot of investigation and examination of contacts including the examination of all the pupils and staff of a small school. In addition to the examination of cases and contacts at Markfield Chest Unit, many were seen by Dr. Paul at the Outwoods Hospital, Burton-on-Trent.

To the Staff of the Public Health Department of the County Council and to Doctor Mair, Director of the Public Health Laboratory, I wish to extend my thanks for their willing help and co-operation.

Finally I wish to thank Mr. C. S. Curtis, Surveyor and Public Health Inspector and Mr. H. Batteson, Additional Public Health Inspector, for their invaluable help during the year and you, Ladies and Gentlemen, for your kindness and co-operation.

I remain,

Ladies and Gentlemen,

Your obedient servant,


A. McM. W. Segerdal. M.D., D.P.H.

Private Residence

Belvoir Cottage, Coalville, Leicestershire.

#### Telephone Number

Coalville 144



#### SECTION A

## Statistics and Social Conditions


Area (in acres)	28,267
Resident Population (R.G's. estimate)	13,660
Number of inhabited houses	4,562
Rateable Value (1st April 1961)	€158,457
Sum represented by a penny rate	£ 631
Comparability factor - Births Deaths	1.00 1.11

The chief industries in the area are agriculture; coal mining; brickmaking; stoneware and pipemaking and stone quarrying. There are also small textile works and light engineering works.

No particular industry was noted as having a specially injurious effect on health during the year.

## Vital Statistics

Still Births3 15.7Still Birth rate per 1000 (live & still)15.7Total Births191Infant Deaths3Infantile Mortality rate per 1000 live Births15.9Infantile Mortality rate per 1000 legitimate Births15.9Infantile Mortality rate per 1000 illegitimate Births0Neo-Natal Mortality rate (first four weeks) per 1000 related live Births15.5Early Neo-Natal Mortality rate (first week combined with still birth rate) per 1000 total live15.9	Rural England District & Wales
Still Births3Still Birth rate per 1000 (live & still)15.7Total Births191Infant Deaths3Infantile Mortality rate per 1000 live Births15.9Infantile Mortality rate per 1000 legitimateBirthsBirths15.9Infantile Mortality rate per 1000 illegitimateBirths0Neo-Natal Mortality rate (first four weeks)per 1000 related live Births15.5Early Neo-Natal Mortality rate (first week combinedper 1000 related live Births15.9Perinatal Mortality rate (first week combinedwith still birth rate) per 1000 total live	
Still Birth rate per 1000 (live & still)15.718Total Births191Infant Deaths3Infantile Mortality rate per 1000 live Births15.921Infantile Mortality rate per 1000 legitimate Births15.921Infantile Mortality rate per 1000 legitimate Births015.9Neo-Natal Mortality rate (first four weeks) per 1000 related live Births15.5Early Neo-Natal Mortality rate (first week) 	
Infant Deaths3Infantile Mortality rate per 1000 live Births15.921Infantile Mortality rate per 1000 legitimate Births15.921Infantile Mortality rate per 1000 illegitimate Births00Neo-Natal Mortality rate (first four weeks) per 1000 related live Births15.5Early Neo-Natal Mortality rate (first week) per 1000 related live Births15.9Perinatal Mortality rate (first week combined with still birth rate) per 1000 total live15.9	
Infantile Mortality rate per 1000 live Births 15.9 21 Infantile Mortality rate per 1000 legitimate Births 15.9 Infantile Mortality rate per 1000 illegitimate Births .0 Neo-Natal Mortality rate (first four weeks) per 1000 related live Births 15.5 Early Neo-Natal Mortality rate (first week) per 1000 related live Births 15.9 Perinatal Mortality rate (first week combined with still birth rate) per 1000 total live	191
Infantile Mortality rate per 1000 legitimate Births 15.9 Infantile Mortality rate per 1000 illegitimate Births .0 Neo-Natal Mortality rate (first four weeks) per 1000 related live Births 15.5 Early Neo-Natal Mortality rate (first week) per 1000 related live Births 15.9 Perinatal Mortality rate (first week combined with still birth rate) per 1000 total live	3
Infantile Mortality rate per 1000 illegitimate Births .0 Neo-Natal Mortality rate (first four weeks) per 1000 related live Births 15.5 Early Neo-Natal Mortality rate (first week) per 1000 related live Births 15.9 Perinatal Mortality rate (first week combined with still birth rate) per 1000 total live	
Births .0 Neo-Natal Mortality rate (first four weeks) per 1000 related live Births 15.5 Early Neo-Natal Mortality rate (first week) per 1000 related live Births 15.9 Perinatal Mortality rate (first week combined with still birth rate) per 1000 total live	
per 1000 related live Births 15.5 Early Neo-Natal Mortality rate (first week) per 1000 related live Births 15.9 Perinatal Mortality rate (first week combined with still birth rate) per 1000 total live	Births .0
per 1000 related live Births 15.9 Perinatal Mortality rate (first week combined with still birth rate) per 1000 total live	O related live Births 15.5
	0 related live Births 15.9 ate (first week combined
and sett privits 31:4	te) per 1000 total live and still births 31.4



	Rural District	England & Wales
Percentage of illegitimate live Births	3.9	
Maternal deaths including abortion	۰0	3.11
Maternal mortality rate (including abortion) per 1000 total Births	۰0	0.33

# Births

	Males	Females	Total
Live Births 8 Legitimate	94	87	181
Illegitimate	<u>3</u> <u>97</u>	<u>4</u> 91	<u>7</u> 188
Still Births 8 Legitimate	2	1	3
Illegitimate	0 2	0	0 3
Total Births (Live and Still)	<u>99</u>	92	<u>191</u>
Deaths	90	58	148

	Rural District	England & Wales
Death rate per 1000 population	12.0	12.0

.


(LINE HEAD WERE AND AND THE LAND

Causes of Death during 1961

	Males	Females	Total
Tuberculosis, respiratory	2	0	2
Syphilitic disease	0	1	1
Malignant neoplasm, stomach	2	3	5
Malignant neoplasm, lung, bronchus	3	0	3
Malignant neoplasm, breast	0	4	4
Malignant neoplasm, uterus	0	1	1
Other malignant & lymphatic neoplasms	10	4	14
Diabetes	1	1	2
Vascular lesions of nervous system	5	10	15
Coronary disease, angina	23	6	29
Hypertension with heart disease	2	0	2
Other heart disease	18	6	24
Other circulatory disease	4	2	6
Influenza	3	1	4
Pneumonia	3	4	7
Bronchitis	6	2	8
Other diseases of respiratory system	0	1	0
Ulcer of stomach and duodenum	0	1	1
Hyperplasia of prostate	1	0	1
Congenital malformation	1	0	1
Other defined and ill-defined diseases	5	10	15
All other accidents	0	1	1
Suicide	1	0	1
	90	58	148


Chief causes of death were a

Disease of heart and circulation 76 Malignant and lymphatic neoplasms (cancer) 27 Disease of respiratory system 16



# Deaths of Infants under one year of age

	Males	Females	Total
Legitimate	3	0	- 3
Illegitimate	0	0	0
	3	0	3
Deaths of Infants under four weeks of age	<u>.</u>		
Legitimate	3	0	3
Illegitimate	0	0	0
	3		3
Deaths of Infants under one week of age			
Legitimate	3	0	3
Illegitimate	0	0	0
	3	0	3



#### SECTION B

#### GENERAL PROVISIONS OF HEALTH SERVICES FOR THE AREA

#### Hospitals

All hospitals, except some private maternity and nursing homes are under the Sheffield Regional Hospital Board.

The County Homes for the aged and destitute are under the County Council. When the inmates take ill they become the responsibility of the Regional Hospital Board.

#### Cheshire Home for the Sick

The home is the largest of the Cheshire Homes and is entirely voluntary and not under the Regional Hospital Board.

During the year 5 patients were admitted to the home, 1 female, and 4 males. 4 males from the home died in various hospitals; 2 females transferred to other homes and 1 female exchanged from Hillcrest Hospital, Leicester.

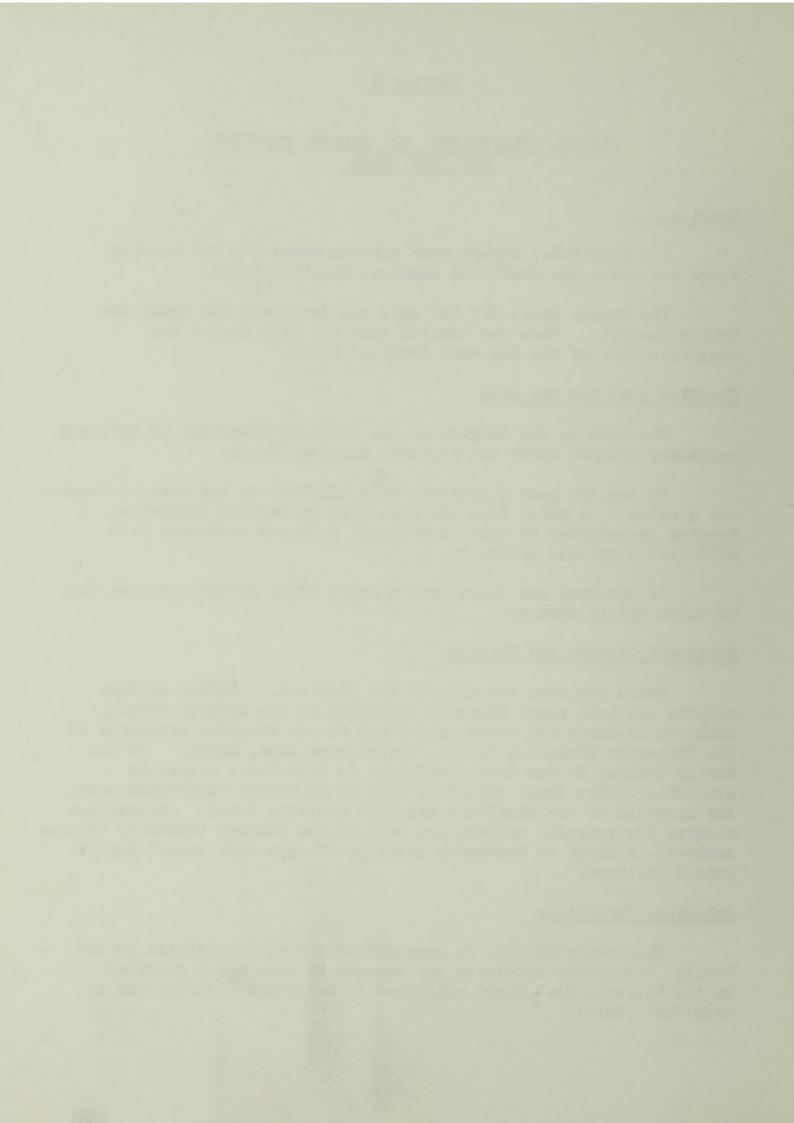
At the year end there were a total of 40 patients in the home 24 males and 16 females.

### Treatment Centres and Clinics

There are none actually in the district. Infant welfare clinics are held every Thursday afternoon at the Baptist School, Ashby-de-la-Zouch and every second and fourth Thursday afternoon at the Centenary Methodist Church, Donisthorpe Road, Moira. At the Health Centre, Bridge Road, Coalville an Ante-Natal clinic is available. The Chest clinic is held at Markfield Sanatorium under the auspices of the Sheffield Regional Hospital Board. Relaxation classes for pregnant mothers are held at the Ivanhoe Community College Ashby-de-la-Zouch on Wednesday mornings of each week except during school holidays.

#### Ambulance Facilities

The County Council is responsible for all facilities in the County. Colliery accidents are removed by ambulances provided by the National Coal Board stationed at Nailstone Colliery and at Bath Yard, Moira.



#### Nursing in the Home

All district nursing and midwifery in the home is under the Leicester County Council.

#### Health Visiting

This work is provided by the Leicester County Council and the work of Health Visitor, School Nurse and Tuberculosis Visitor is combined in a single appointment.

The Diabetic Health Visitor attends the Diabetic Clinic at the Leicester Royal Infirmary and visits the patients in their homes on request.


#### Laboratory Facilities

Public Health Laboratory, Isolation Hospital, Groby Road, Leicester.

The following examinations were made during the year :

Nose and throat swabs	1
Faeces and urine	28
Sputa	31
Water	8
Ice Cream	8
Miscellaneous	5
	81

Generally there is co-operation between the local authority and the services provided by the Executive Council and the hospital Board, and the tendency is towards closer integration.



#### SECTION C

## SANITARY CIRCUMSTANCES OF THE DISTRICT

## Water Supply

Mains supplies have been satisfactory in quality.

Particulars of water supplies to dwelling houses :

Internal Mains Water Supply		Mains water from External standpipes		Well water supply	
No. of dwelling houses	Population	No. of dwelling houses	Population	No. of dwelling houses	Population
4467	13, 338	Est. 22	Est. 77	73	Est. 245

Number of parishes with piped water supply 8

from public mains 8 16 from private reservoirs : Nil

Number of parishes without a piped supply


One (Bardon)

In 16 cases a piped supply of water has been substituted for well water.

Water Supply from Wells


	Number of Samples	taken for An	41 <b>A</b> 218
Satisfactory Unsatisfactor			tisfactory
Chemical	Bacteriological	Chemical	Bacteriological
Nil	3	Nil	4

9



# Sewage Disposal

Number of septic tanks constructed during the y Number of cesspools abolished during the year Number of septic tanks/cesspools in district at		8 24 8 5 2/61 8 371
Closet Accommodation		
Total number in district on 31st December	r 196	1
Privies 8 30 Pail Closets 8 757	W.Cs	° 8 3777
Number of closets converted to water car during the year	riage	system
Privies 8 Nil Pails	8	41
Sanitary Inspections of the Area		
Total number of complaints received	8	89
Total number of premises at which defects or nuisances were dealt with	8	82
Inspections made		
Bakehouses Dairies Drainage Works Dwelling houses Food Poisoning inquiries Food premises Refuse collection and disposal Rodent control Schools Shops Slaughter-houses and meat inspection Tents, vans, sheds etc., Verminous and dirty premises Water supplies Factories and workplaces Other inspections		3 5 268 690 11 118 66 ried out by ent Operator) 5 12 282 51 - 37 74 592 2,214




# Notices

Preliminary		Housing	Public Health
Outstanding on 1st January, 1961 Issued during the year Complied with during the year Outstanding 31st December, 1961		40 (5) (2) (2)	23 103 102 24
<u>Statutory</u> Outstanding on 1st January, 1961 Issued during the year Complied with during the year Outstanding 31st December, 1961		9 9 9	- 5 2 3
Caravan Sites Eradication of Bed bugs	**	No. of licence No action nece	
Pet Animal Act, 1951	ø	No premises in	
Prevention of Damage by Pests Act, 1949	8	Routine parish inspection, pr dwellings trea business premi time plus mate carried out by employed half	rivate ated free, ises on a erial basis y one man
Schools	8	No action take	en.

Swimming baths and Pools open to the public

8 None in area.



# SECTION D

# HOUSING

# New Houses

Houses	TY	PE	Average cost per	Average rent	
completed during the year	Prefab Permanent	Permanent	house excluding site works and land	exclusive of rates	
By Local Authority	8	23	2 bed bungalows £1,317	18/4d. p.w.	
			3 bed bungalows £1,517	23/6d. p.w.	
Private Enterprise	-	29			

# Houses in course of construction at year end

By Local Authority	9	625	
Private Enterprise	-	45	

Total number of post war houses completed by Local Authority	000	705
Total number of post war houses completed by private enterprise	000	316
Total number of applicants for Council houses at end of year	000	226
Number of applications received for Council houses during the year	000	103
Total number of Council houses in the district prior to 1939	000	322
Total number of houses acquired by Local Authority and renovated	000	15
Total number of occupied Council houses in the district	000	1,042
Total number of occupied houses in the district	000	4,562

S. PERTON

11111111111

### SECTION E

#### INSPECTION AND SUPERVISION OF FOOD

## Ice Cream

Number of premises registered for manufacture and retail	e e o	Nil
Number of premises registered for manufacture only		Nil
Number of premises registered for retail only		61
Number of samples taken		8
Results of samples 8 Grade 1 8	7 Grade 2 :	1


Ice cream is purchased from National manufacturers in all cases.

# Milk Supply

Dairies (other than dairy (Section 8 Milk & Dairi	The Reality of the second or a	wall with head while the state that the state was been a service the state of the s	2
Number on Register	g	Dairies Distributors	2 15
Number of Inspections	8	Dairies Distributors	5 19
Biological Milk Samples			
Number of routine bulk samples tak	ken		40
Results satisfactory		000	39
Evidence of living Tubercule Baci	11i	000	Nil
Evidence of Brucella Abortus			Nil

## Bacteriological Milk Samples


40 samples of designated "Tuberculin Tested" milk were taken and all proved to be satisfactory.



# Meat and other Foods


Number of licensed slaughterhouses in area	2
Number of animals slaughtered therein	1,442
Number of animals examined therein	1,442
Number of inspections of meat at time of slaughter	5%
Number of Knackers yards in area	1
Number of visits to Knackers yards	6
Meat Stalls	
Number of inspections	Nil
Meat Shops, Meat Stores etc.	
Number of inspections	40
Places where food (other than meat) is kept or prepared	for sale
Number of inspections	78
Food Hygiene Regulations, 1955	
Work in connection with the inspection of food processing the year.	remises
Number of premises inspected	36
Number of inspections made for the purpose	118
Number of informal notices served	10
Number of informal notices complied with	6
Number of informal notices outstanding at 31/12/61	5

14



MEAT INSPECTION - CARCASES INSPECTED AND CONDEMNED

	Cattle excluding Cows	Cows	Calves	Sheep and Lambs	Pigs
Number killed	373	38		784	247
Number inspected	373	38		784	247
All diseases except Tuberculosis and Cysticerci					
Whole carcases condemned	8			-	-
Carcases of which some part or organ condemned	32	2	_	1	
Percentage of number inspected affected with diseases other than Tuberculosis and	 			-	
Cysticerci	8.6	7.9	80	0.12	
Tuberculosis Only Whole carcases condemned		-		-	6
Carcases of which some part or organ condemned	1	5	-	8	1
Percentage of number inspected affected with Tuberculosis	0.17		-	-	0.4
Cysticercosis					
Carcases of which some part or organ was condemned	3	-	-	-	-
Carcases submitted to treatment by refrigeration	2		-	-	-
Generalised and totally condemned	-	-	-	-	8



## SECTION F


# PREVALENCE OF, AND CONTROL OVER INFECTIOUS DISEASES

# Infectious Diseases (other than Tuberculosis) during 1961

Disease	Final No. after Correction	Cases Admitted to Hospital	Total Deaths
Puerperal Pyrexia	1	-	-
Scarlet Fever	3	-	-
Whooping Cough	3	-	-
Dysentery	-	-	
Measles	31.7	-	-
Pneumonia	15	-	7
Erysipelas	5		-
Food Poisoning	4	-	-
Totals	348		7

# Analysis under Age Groups According to Registrar General's Return 118


Age Group	Whooping Cough	Measles	Scarlet Fever
Under 1 year	1	15	60
1 to 2	-	29	-
2 to 3	-	27	-
3 to 4	1	39	-
4 to 5	1	35	
5 to 9		158	2
10 to 14	3	9	1
15 to 24		5	-
25 and over	-	-	-
Totals	3	317	3



Age Group	Pneumonia	Erysipelas	Food Poisoning	Puerperal Pyrexia
Under 5 years	1		ca	80
5 to 14	2	-	1	
15 to 44	2	2		1
45 to 64	3	2	2	-
65 and over	7	1	1	<b>a</b> 5
Totals	15	5	4	1


# Table showing incidence of Notifiable Diseases in each Parish during year 1961

Parish	Whoop- ing Cough	Measles	Pneu- monia	Scar- let Fever	Erysipe- las	Puer- peral Pyrexia	Food Poison- ing	Total
Appleby Magna	-	5	l	-	2	8	æ	8
Bardon	-	1	6	-	69	æ	-	1
Chilcote		18	3	-		1	-	22
Coleorton	-	11	4		1	3	-	16
Heather		5			-	-	- 100	5
Measham	1	133	1	0	1	-	3	139
Oakthorpe & Donisthorpe	-	46	-		1	0	1	48
Osgathorpe	-	4	-	-	-	0	80	4
Packington	-			60	-	-		-
Ravenstone	2	8	2	1	-	æ	-	13
Snarestone	-	4		-	-	-	au	4
Staunton Harold	-	9	85	60	-		-	9
Stretton-en le-Field	-	3	8	68			œ	3
Swannington	-	14	3	-		-	-	17
Swepstone	623	46	1		æ	-	<b>a</b> 0	47
Worthington		10	-	2	-	Ξ.	-	12
Totals	3	317	15	3 -	5	1	4	348



Year 1961	Appleby Magna	Bardon	Chilcote	Coleorton	Heather	Measham	Norman ton-le-Heath	Oakthorpe and Donisthorpe	Osgathorpe	Packington	Ravenstone	Snarestone	Staunton Harold	Stretton-en-le-Field	Swannington	Swepstone	Worthington	Total
January	1	8	0	8	0	0				8	8	8	8	8			00	1
February	8	0	8	8	8	8	8	1	8		1	8		8	8	8		2
March	8	1	10		0	2		19			1	0		2	2	1	-	38
April	1	0	8	3	9	8		17	3	8		8	5	1	2	3		43
May	3	0		1	2	5	-	1	1	8	2	8	3	8	6	39	4	67
June	0	8	0	1		13	-	1	69	820	2	2	1		2	3	5	30
July		0	0	2	0	85	8	1	8	9	9	1	0	8	2	œ	1	92
August	8	0		2	3	28		6	8	0	1	1	-	8	0		0	41
September	8	0	8	2			8	69		8	1	0	8	•	8	œ	8	3
October	8		- 00	-		0	-			- 20	8	8	0	8	80	8	8	8
November	8	0	8	0	-		8			8	8	8	8	0		85	8	0
December	8	8			0				8	0	8		0	0	8	œ	639	
Totals	5	1	18	11	5	133	38	46	4		8	4	9	3	14	46	10	317

# The following table shows the incidence of Measles in each Parish monthly




#### Food Poisoning

There were two outbreaks of food poisoning, one an isolated case and the other a family one.

The isolated case was in a boy of 13 years of age and was probably Salmonella infection and not food poisoning. There was no indication as to how the infection occurred and no other member of the family was affected. He soon cleared up.


The other outbreak occurred in three members of a family of five. Only these three members who had eaten processed meat about an hour or so before were affected. The symptoms were very mild and only lasted about 36 hours; one of the three members of the family affected did not stay away from work. It was nearly a week before the notification was received and all investigations of faeces were negative. It was found that the butcher who had supplied the processed meat had a septic finger and a swab taken later from his finger revealed Bacilli Proteus. This was probably a staphlyococcal infection.



IMMUNISATION AGAINST DIPHTHERIA

Number of children who were immunised during the period 1st January - Jist December 1961

Total	243	4441
14 1947	Ň	
7 8 9 10 11 12 13 14 1954 1953 1952 1951 1950 1949 1948 1947		
12 1949	22	10
11 1950		
10		
9 1952	$\Lambda$	
8 1953		
7 1954	19	124
6		
1956		
4 1957	6	10
3	12	8
2 1959	-11	8
1 1960	103	D
Under 1 1 2 3 4 4 1961 1960 1959 1958 1957	67	8
Age at 31st December 1961	Primary Immunis- ation	Booster Inject- ion



## Statement of Particulars appearing in the Register of Notifications of cases of Tuberculosis for the year 1961

	Pulm	onary	Non	-Pul.	Total
	M.	F.	M.	F.	1
Number of cases on Register at commencement of year	15	10	5	7	37
Number of cases notified for first time during the year	2	2	8	-	. 4
Number of cases restored to Register	0	0		æ	æ
Number of cases added to Register and brought to notice other than by formal notification	9		-	83	
Number of cases removed from Register during the year	5	2		66	7
Number of cases remaining on the Register at end of year	12	10	5	7	34


## Tuberculosis - Year 1961

### Causes of Removal from Register

	MAI	LES	FEMA		
	Pulmonary	Non-Pul.	Pulmonary	Non-Pul.	Total
Cured	2	-	1		3
Left District	-	-	1		1
Died	3	-	œ		3
Total	5	63	2	-	7

One of the notified cases was a young girl. The small school she attended was visited by Doctor Blake, the Chest Physician, who skin tested all 35 children. All the members of the staff were X rayed. All results were negative.

A number of cases and several contacts were examined by Doctor Paul at The Outwoods Hospital, Burton-on-Trent.



#### FACTORIES ACT, 1937 AND 1948

## Part I of the Act

Inspections for purposes of provisions as to Health (including inspections made by Public Health Inspectors)

	<u>No. on</u> Register	<u>No. of</u> Inspections	Written Notices
Factories in which Section 7 is enforced by the Local Authority	29	34	-
Other premises in which Section 7 is enforced by the Local Authority	<u>27</u> 56	<u>40</u> <u>74</u>	-

No. of cases in which defects were found

Found	Remedied	Referred by H.M. Inspector
		and a set of the set o

4

Unsuitable and defective sanitary conveniences (S. 7) 4


## Part V111 of the Act

## Outworkers (Sections 110 and 111)

Nun	ber	of	Ou	two	orl	cer	rs		
in	Aug	ust	li	st	re	equ	iii	ced	1
by	Sec	tion	ıs	11:	1 (	1	) (	C	5

Wearing apparel making etc.

12



#### ANNUAL REPORT OF THE

#### SURVEYOR AND PUBLIC HEALTH INSPECTOR

Rural District Council Offices, South Street, Ashby-de-la-Zouch, Leicestershire.

August, 1962.

To the Chairman and Members of the Rural District Council of Ashby-de-la-Zouch.

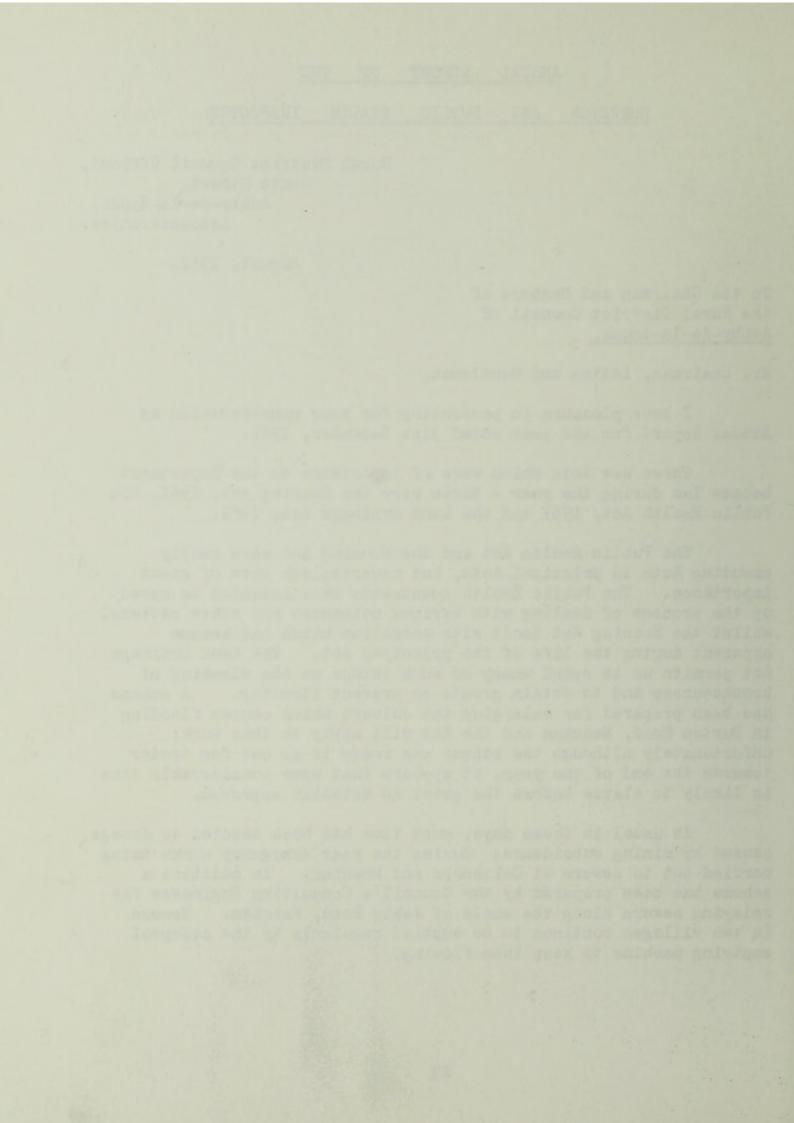
Mr. Chairman, Ladies and Gentlemen,

I have pleasure in presenting for your consideration my Annual Report for the year ended 31st December, 1961.

Three new Acts which were of importance to the department became law during the year - these were the Housing Act, 1961, the Public Health Act, 1961 and the Land Drainage Act, 1961.

The Public Health Act and the Housing Act were really amending Acts to principal Acts, but nevertheless were of great importance. The Public Health amendments were intended to speed up the process of dealing with various nuisances and other matters, whilst the Housing Act dealt with anomalies which had become apparent during the life of the principal Act. The Land Drainage Act permits us to spend money on such things as the cleaning of brookcourses and to obtain grants to prevent flooding. A scheme has been prepared for enlarging the culvert which causes flooding in Burton Road, Measham and the Act will apply to this work; unfortunately although the scheme was ready to go out for tender towards the end of the year, it appears that some considerable time is likely to elapse before the grant is actually approved.


As usual in these days, much time has been devoted to damage caused by mining subsidence; during the year emergency works being carried out to sewers at Oakthorpe and Measham. In addition a scheme has been prepared by the Council's Consulting Engineers for relaying sewers along the whole of Ashby Road, Measham. Sewers in two villages continue to be emptied regularly by the cesspool emptying machine to keep them flowing.



## COMPLAINTS

Set out below are details of the various complaints which have been received together with a table showing repairs and improvements carried out.

Dwellingsrendered fit or defects remedied Complaints received Premises inspected	42 89 112
Groundless complaints Revisits to work in hand Miscellaneous visits Premises at which nuisances abated Informal notices served Statutory notices served	9 143 26 60 103 5
Pan closets repaired Drains relaid, repaired, trapped or ventilated or cleared (does not include sewers) Cesspools cleansed or repaired	3 52 2
Chimneys repaired Damp walls remedied Ditches cleaned out Yard paving renewed Food stores provided	2 1 9 1 9 1 2 5 27
Sinks renewed or repaired Doors repaired Windows repaired or renewed Fireplaces repaired, or new ones provided	
Plastering repaired Obstructed footpaths cleared Roofs repaired Eaves gutters repaired or renewed	4 8 6 3 4 3 4
Floors repaired Smoke nuisances abated Walls repaired Flooding abated	3 4 9 4
Dirty houses cleansed Offensive accummulations removed Miscellaneous nuisances abated Dangerous well top made safe Dangerous walls made safe	1 5 8 1 2
Dangerous walls demolished Obstructive hedge removed Coppers repaired or removed Pumps repaired	5 8 1 2 2 2 3 1
Unplastered houses plastered	1



Legal proceedings were instituted in one case, against an owner for failing to comply with a Statutory Notice requiring repairs to a cottage in her ownership. The case was heard by the local Magistrates and an Order obtained for the necessary works of repair to be carried out.

#### PREVENTION OF DAMAGE BY PESTS ACT, 1949

Rodent control has continued to be carried out by your Rodent Operator who works every other week on these duties. Free treatments have continued at domestic premises and a charge made at business and agricultural holdings. There appeared to be an increase in the rat population in the Autumn and the Operator was in great demand.

A total of 781 premises were inspected during the year and 184 premises treated, necessitating a total of 1,487 visits.


#### FOOD INSPECTION

78 visits were made to licensed premises, cafes, canteens etc., As a result two new canteens were completed and construction of one canteen was in progress at the year end. The dining room of one public house was fully modernised and the kitchens at one cafe and one public house were being modernised at the end of the year.

One public house was closed during the year as was one room used in connection with food storage. Provision of hot water, washing facilities, new floors and redecoration was carried out at six premises and notices are outstanding at five premises.

#### Slaughterhouses

The only slaughterhouse which was to be renovated in the district was finally brought up to a satisfactory standard towards the middle of the year and this together with the newly constructed slaughterhouse at Measham are now the only ones in the district. The Measham premises are now active on at least three days per week and in addition to vastly improved hygienic and more humane slaughtering, the conditions under which the slaughtermen work are much improved.



#### Ice Cream

Number	of	premises	s rea	8	61	
Number	of	samples	nples taken			8
		Grade	1	8	7	
		Grade	11	8	1	

Ice Cream continues in all cases to be purchased from large national manufacturers.

#### PUBLIC CLEANSING

66 visits were made in connection with public cleansing. The question of a suitable site for disposal of refuse on the Measham side of the district is beginning to give rise to concern. The Coronet tip at Measham is now almost full and great difficulty is being experienced in obtaining an alternative site, despite the fact that there are a number of clay pits in the area. These are either still in use to a varying extent, or the owners do not wish to have them used for refuse disposal purposes.

#### FACTORIES ACT

Number of inspections of factories 8 74


### NAMING OF STREETS

Street name plates have been fixed in the village of Packington. In addition a survey has been completed of the Coleorton/Worthington area and name plates ordered so that they can be fixed. A survey for the numbering of houses in the villages of Worthington and Newbold has also been carried out.

#### TENTS, VANS, SHEDS

A survey carried out of all vans in the area has shown that none complied fully with the new regulations, but by the end of the year almost the whole of the necessary work has been carried out. These consisted in the main of improving drainage, hard standings and water supply.

At the end of December there were 22 sites which had licences, the sites consisting chiefly of single vans; of these 10 were vacant, 7 complied fully with the regulations, 2 complied partly and at 3 the necessary work had not been carried out.



In one case the owner had been advised that she must clear the site and the other two had not had sufficient time to carry out the work. A site for 2 vans was refused.

#### NEW DRAINAGE AND CLOSET CONVERSIONS

## (other than work connected with Improvement Grants/Standard Grants)

New drainage systems laid to the sewer	13
New water closets constructed to replace pan closets	10
Additional W.C. accommodation provided	1
New drainage to septic tank	1
Septic tank provided	1
Pail closets abolished	10
Visits of inspection	29

A grant of not more than £10. 0. 0. is given to encourage the conversion of pails, pans etc., to water closets.

#### SEWAGE DISPOSAL

Work of enlarging the Measham Sewage Works was almost completed at the year end but it had been found that the media in the two existing filters was perished and a scheme was put in hand for replacing this.


Authority was received for proceeding with the Atherstone Road, Measham, Newbold/Griffydam, and Swepstone/Newton Burgoland schemes and by December tenders for the carrying out of the necessary work had been accepted.

Measurements have been taken to determine the extent to which the Ravenstone works must be enlarged in order to improve these and bring them up to modern standards, but I think there is little doubt that the existing works will have to be demolished and new ones constructed completely.

Inspection of sewers and ditches and work in hand	104
Blocked sewers cleared	29
Inspection of sewage works and pumping stations	133

#### WATER SUPPLY

Further meetings were held and agreements reached in connection with the formation of a Joint Board for North West Leicestershire. Small Committees were set up to consider the technical and financial aspects and the preparation of a draft Order was commenced.



Number	of	samples	taken for analysis		
			from wells	\$	7
Number	of	samples	satisfactory	0	3
Number	of	samples	unsatisfactory		4
Number	of	visits		00	37

### HOUSING

8

2

52

3

1

6

52

317 58

#### New buildings, additions, extensions, improvements etc., New houses by local authority 23 New houses by private enterprise (includes 12 bungalows) 29 New houses drained to sewer 44 New houses drained to septic tanks New houses with water from public main 52 Kitchens Colliery buildings 13 New houses with water closets 52 61 Garages completed Workshops Office accommodation 19 Farm buildings Bathrooms and hot water systems 56 Bedrooms 16 Pails converted to water closets 15 Miscellaneous Canteens


Public houses Shop extensions Slaughterhouses extended Visits of inspection

Visits to Council properties

### TOWN AND COUNTRY PLANNING ACT. 1947

Administration in connection with development under the Act is carried out by the Council in conjunction with the Western Area Sub-Committee of the Leicestershire County Council.

During the year 260 applications were made in respect of permission to develop.



#### BUILDING BYELAWS

During the year 194 plans were submitted for consideration under the Building Byelaws.

### LOANS FOR HOUSE PURCHASE


30 properties were inspected during the year as a result of requests for loans in connection with house purchase, and in the majority of cases loans were approved. 33 visits of inspection were made.

#### IMPROVEMENT GRANTS

These grants are discretionary, Councils being themselves able to decide as a matter of policy whether to make grants or not.

It has been the Council's policy to give 50% towards the cost of work eligible for grant. Just over two thirds of the applications are from owner/occupiers.

Number of applications approved Number of works completed	17 10
Grants refused Total amount paid by way of grant Bathrooms	£3,493 10
Hot water systems	10
Bedrooms provided	1
Kitchens provided	
Wash hand basins provided	10
Sinks provided	8
Water closets provided	8 9 5
Pails abolished	
Drainage	10
Paving	7
New windows	48
Staircases	4
New floors	21
Fireplaces	14
New food stores	9
Septic tanks provided	6
Damp proof courses provided	9 6 5 2 4 2
Coal stores provided	2
Rooms plastered	4
Roofs raised	2
Visits and revisits	173



#### Almshouses

During the year the majority of the work was completed at the Almshouses in connection with the improvement schemes at Coleorton and Appleby Magna and the work at Ravenstone was completed.

At Ravenstone this work included complete reconstruction internally and the provision of water lavatories, bathrooms, hot water systems, food stores, damp proof courses, additional ventilation, new floors and general repairs. 20 self contained flats were provided.


A scheme for the renovation of one house, which is of historic interest and which had been subject to a Closing Order was submitted to and approved by the Council. A grant is being made towards this by this Council and by the Ministry of Works.

### STANDARD GRANTS

Standard Grants are not discretionary, all local authorities must make grants where the property has a life of not less than 15 years. The amounts which must be given are set out in the House Purchase and Housing Act, 1959, as amended by the Housing Act, 1961 and grant can only be given in order to provide certain amenities, i.e., (a) a fixed bath or shower in a bathroom, (b) a wash hand basin, (c) a hot water system, (d) a water closet in the dwelling, and (e) satisfactory facilities for the storage of food.

Approximately three-quarters of the applications have been from owner/occupiers.

Applications approved Works completed	23 28
Total paid by way of grant	£2,893
New bathrooms	22
Hot water systems	24
Water closets	16
Wash hand basins	24
Food stores	12
Pails abolished	8
Septic tanks provided	8 8
Visits and revisits	104



## Rent Restrictions Regulations, 1957

Applications for Certificates of Disrepair	1
Refusals to issue Certificates	
Certificates issued in respect of some defects only	1
Certificates issued in respect of all defects	-
Undertakings given by Landlords to carry out repairs	853
Undertakings not accepted by Local Authority	-
Certificates of Disrepair issued	1
Applications for cancellation of Certificates	18
Objections by tenants to cancellation of Certificates	13
Decisions of Local Authority to cancel despite objection	2
Certificates cancelled	7
Revisits of inspection	57


## Defects remedied

Wall plaster repaired		2
Boilers repaired		1
Decorations renewed		3
Ceiling plaster repaired		2
Eaves gutters repaired or	renewed	6
Rain water pipes repaired	or renewed	4
Doors and frames repaired		9
Windows repaired	2	23
Roofs repaired		55
Floors repaired		5
Chimney stacks repaired		1
Fireplaces and/or cookers	repaired	2
Walls repaired		5
Water closets repaired		3
Skirting board repaired		2
Coal stores repaired		4
Drainage		1

## SLUM CLEARANCE

Progress has of necessity slowed down. A number of scheduled properties remain to be dealt with but the question of re-housing is holding up progress.

Number of visits of inspection 8 60



## Closing Orders

Dwellings in respect of which Closing Orders made

### Demolition Orders

Dwellings in respect of which Demolition Orders made	5
Number of dwellings demolished as a result of Orders	5
Dwellings demolished following unfit conditions	1
Number of persons rehoused	31
Dwellings where undertakings to renovate were accepted	3
Demolition Orders revoked	2
Closing Orders revoked and Demolition Orders made	1

May I again express my thanks to you, Mr. Chairman and Members of the Council for the consideration you have shown during the year, my appreciation to Doctor Segerdal, the Clerk of the Council and the Accountant.

I would also thank the members of my department for their ever ready assistance and conscientiousness.

I am,

Mr. Chairman, Ladies and Gentlemen,

Your obedient servant,

C. S. Curtis.

Nil

Prepared and printed in the

department of the

Surveyor and Public Health Inspector



