[Report 1937-1938] / School Medical Service, Dunbarton County Council.

Contributors

Dunbartonshire (Scotland). County Council. School Medical Service.

Publication/Creation

1938.

Persistent URL

https://wellcomecollection.org/works/dnzjpq9g

License and attribution

You have permission to make copies of this work under a Creative Commons, Attribution license.

This licence permits unrestricted use, distribution, and reproduction in any medium, provided the original author and source are credited. See the Legal Code for further information.

Image source should be attributed as specified in the full catalogue record. If no source is given the image should be attributed to Wellcome Collection.



COUNTY COUNCIL OF DUNBARTON.

124628

Twenty-Seventh Annual Report

ON THE

Medical Inspection of School Children

1937-1938 (Year ending 31st July, 1938). Digitized by the Internet Archive in 2016 with funding from Wellcome Library

COUNTY COUNCIL OF DUNBARTON.

Twenty-Seventh Annual Report

on the

MEDICAL INSPECTION OF SCHOOL CHILDREN.

1937-1938.

(Year ending 31st July, 1938).

KIRKINTILLOCH
PRINTED BY D. MACLEOD, LTD.

CONTENTS

							Page
Preface .					 	 ***	3
List of Staff					 	 	5
Report on Me	edical Insp	ection			 	 	6
Report on Me	edical Tre	atment	•••	***	 	 	39
Report by Sci	hool Nurs	es			 	 	47
Index .					 	 	48

PREFACE.

To the County Council
of the County of Dunbarton.

Ladies and Gentlemen,

I herewith submit the Twenty-seventh Annual Report on the Medical Inspection and Treatment of School Children, which has been compiled by the School Medical Officers.

Taken generally, the figures in the various Tables show very little difference from those of the previous year.

During the year a start was made with a Scheme for Orthoptic Treatment and three clinics were established for this purpose under the supervision of the School Oculist, Dr. Tennent, and Miss Marsh, a qualified Orthoptist. The treatment of squint requires considerable patience on the part of both teacher and patient and it is hoped that both parents and children will realise that improvement or cure is only obtained by attention to instructions and perseverance with the ocular exercises prescribed. It is, of course, too early to give any definite report on individual patients.

A census of children suffering from crippling conditions, including minor spinal curvature, was undertaken in the early part of the year at the request of those who are administering the Fund set aside for Scotland by Lord Nuffield.

It is hoped that some Scheme for dealing with patients of all ages suffering from such conditions will shortly be evolved. At present our own Orthopaedic Clinics are doing good work amongst school and pre-school children and, should a National Scheme be arranged for, the clinics will be of great value in dealing with cases not requiring Hospital treatment.

An enquiry into the prevalence of speech defects was made during 1938, and it was discovered that the problem is a bigger one than was anticipated. Taking the County as a whole, it was found that upwards of 200 children had either noticeable defects in articulation or were actual stammerers. There is no doubt that this matter requires further consideration with a view to the institution of remedial classes.

During the year we were unfortunate in losing the services of Mr. Martin, L.D.S., who for 17 years had been one of our School Dentists. His appointment as Chief Dental Officer for the Cumberland County Council was, however, well deserved.

I am, Ladies and Gentlemen,


Your obedient Servant,

THOMAS LAUDER THOMSON, M.D., D.P.H.

88 College Street,

Dumbarton.

10th January, 1939.



County Council of Dunbarton.

SCHOOL MEDICAL STAFF.

Supervising School Medical Officer.
T. LAUDER THOMSON, M.D., D.P.H.

School Medical Officers.

MILDRED M. L. CATHELS, M.B., D.P.H. ANDREW D. COWAN, M.B., D.P.H. CHARLES C. SLORACH, M.B., D.P.H.

Dental Surgeons.

ALFRED C. S. MARTIN, L.D.S.
(Resigned 15th September, 1937)

ELIZABETH McKENDRICK, L.D.S.

VERA PUGH, L.D.S.

MARGARET E. CASSIE, L.D.S.

ARTHUR POLLOCK, L.D.S.
(Commenced 22nd September, 1937).

Ophthalmic Surgeon.

JAMES N. TENNENT, M.B., D.O.M.S., B.Sc. (part-time).

JAMES KERR LOVE, M.D. (part-time). (Resigned 30th June, 1938).

Nurse in Charge, Orthopaedic Clinics. MORAG GALLOWAY.

Instructresses at Orthopaedic Clinics (part-time).

ISABEL McALPINE. E. MILLER. J. MASTERTON. MARJORIE JOCKEL.
(Resigned 4th January, 1938). (Commenced 8th February, 1938)

Orthoptist (part-time).

M. W. MARSH. (Commenced 15th March, 1938).

Inspection and Clinic Nurses.

C. M. JEFFREY. M. GILMOUR. S. DOUGHERTY.

J. SCOTT.

E. STEVENSON.

K. STEVENSON.

M. MacDONALD.

Nurses for Special Schools.

J. L. THOMSON

J. MacDONALD.

Dental Attendants.

ANNIE J. RAE. WILLIAM BENNIE. BETTY MARTIN. ANNIE BLACK.

(Commenced 1st
September, 1937.)

Attendant at Orthopaedic Clinics.

A. JONES.

Clerks.

GEORGE S. BROWNE.

AGNES McM. KENNEDY.

REPORT

on the

MEDICAL INSPECTION AND TREATMENT OF SCHOOL CHILDREN IN THE COUNTY OF DUNBARTON.

I .- List of Staff.

See Page 5.

2.-(a) Number of Schools.

School Management Area.

Cumbernauld	 	***	 	***		 4
Kirkintilloch	 		 		***	 6
New Kilpatrick	 		 			 5
Old Kilpatrick	 		 			 12
Dumbarton	 		 			 9
Vale of Leven	 		 			 12
Helensburgh	 		 			 13
	Total		 			 61
						_

(b) Number of Children on Register and in Average Attendance during Session 1937-38.

School Management Area.	Average on Roll.	Average Attending.	Per Cent.
Cumbernauld	895-2	790-9	88-3
Kirkintilloch	3055-2	2766-7	90-5
New Kilpatrick	1622-6	1444-3	89-0
Old Kilpatrick	9215-1	8222-8	89-2
Dumbarton	4400-6	3961-7	90.0
Vale of Leven	3300-4	2886-2	87-4
Helensburgh	1599-5	1430-6	89-4
Total	24.088-6	21,503-2	89-3

3.-Number of Visits for Systematic Examination.

Note.—One whole day spent in school counts as two visits (morning and afternoon sessions).

Number of visits as above 494

4.-Number of Special Visits by Medical Officers.

For re-examination of defective						29
For examination of backward or	mentally	or	physically	defect	ive	
children						50
Attendances at Clinics	***					372
Attendance for office work, etc.						54
For inquiry regarding infectious						2
Others (examination for holiday	camps,	etc.)			19

5 .- Sanitary Condition of Schools.

The following notes have been supplied by the County Architect's Department.

During the Financial Year ending in May, 1938, several improvements were again carried out at schools within this County.

The larger work included the complete modernising of the boys' lavatories at Main Street Public School, Alexandria; Renton Public School and Drumchapel Public School (since taken over by Glasgow under the last boundaries' extension). In each case the offices were completely gutted, re-arranged, and equipped with modern wash-down closets.

At Bonhill Public School, Knoxland Public School, Milngavie Public School and Our Holy Redeemer's R.C. School the greater part of the woodwork was renewed, and the existing sanitary fittings generally overhauled and put into good condition.

The usual replacement of defective and broken W.C. pans was also carried out during the summer vacation period, and it can be stated with all safety that the school lavatories in this County are in a very good state of repair and cleanliness.

The old Kennedy drinking wells have now been done away with at all of our schools, and have been replaced by the modern type of drinking fountain which is proving very satisfactory.

The Property Committee, as in former years, approved of the usual expenditure on washing of classroom walls, painting, limewashing, etc., work, and the policy of improving the cross ventilation of classrooms was carried a step further when opening parts were formed in the windows of classrooms at various schools.

6.-A, B, C, D, and E.-Organisation and Administration, etc., and Co-operation with Public Health Departments.

The scheme for administration is fully described in the 1928-29 Report, pages 44-54, and 1930-31 Report, pages 7 and 8.

Mr. Martin resigned in September, 1937, and Dr. Pollock was appointed in his place.

6.-F. Parents Present at Inspection.

School Management Area.	Number of Children Examined.	No. of Parents Present at Routine Examinations.	Per Cent.	No of Parents Present at Non-Routine Examinations.
Cumbernauld	271	135	49.8	29
Kirkintilloch	914	392	42-9	182
New Kilpatrick	546	253	46.3	17
Old Kilpatrick	2783	1562	56-1	887
Dumbarton	1221	541	44-3	195
Vale of Leven	1032	666	64-5	425
Helensburgh	494	254	51-4	211
Total	7261	3803	52-3	1946

7.-THE PHYSICAL CONDITION OF THE SCHOOL CHILDREN.

A.-Total Number of Children Examined.


Age 8
Boys Girls Foral age Boys Girls
52 103 12,3 25
132 263 1215 165
68 142 1212 94
431 928 12, 442
172 360 12,5 229
171 327 12, 161
77 142 1213 58
1103 2265 1213 1174

	Non- Rou- tine		:	:	::	-	::	:	::	2	::	10	::	:	3.3		::	3
	P.	%	0.7	0.3	11	:	::	:	-0:	-0	0.9	0.3	11	:	11	:		1.0
ZESS	Bad	So.	:-	-	::	:	::	:	- :	-	22	+	::	=	11	:	mm	9
CLEANLINESS	Medium	%	9:1	1.5	9.0	1.2	0.3	0.5	4.8	4.5	-55	1.5	13.5	6.11	7.6	7.7	4.9	4.4
CLE	Med	No.	77	4	m 00	=	- :	-	19	127	60	61	740	123	208	38	143	323
	Pood	%	98.4	98.2	99.4	8.86	97.7	8.66	95.6	95.4	98.2	98.2	90.0	1.88	92.6	92.3	96.0	95.5
-	5	No.	125	266	478	903	279	545	1362	2655	590	1198	435	606	224	456	3493	6932
	Non- Rou-		::	:	::	:	:::	::	::	:	::		::		11	111	::	1
	Bad	%	::		::	:	::	:	1.0	1.0	0.5	0.5	::	-	::	-	1.0	-0
-		No.	::	:	::	:	::	:	- :	-	m :	3	11	:	::	1 :	+ :	+
REPAIR	E	%	9.1	1.0	0.6	4.0	1::		4.7	5.9	9.0	1.2	13.5	5.91	8.5	0.01	4.6	5.5
1 "	Medium	No.	4 :	7	m-	4	::	:	67	164	=4	15	99	171	30	20	169	406
	Po	%	98.4	86.66	99.4	9.66	0.00	0.001	95.2	94.0	97.7	9.86	86.5	83.5	91.8	0.06	95.3	4.46
	Good	No.	125	269	478	910	280	546	1356	2618	587	1203	443	198	222	444	3466	6851
	Non- Rou-		:::	:	::	:	::	:	::		::		::	:	::	1	::	
	P P	1%	::	:	::	:	::	:	- :	0.1	- :	0.1	::	1	1::	1	- :	0.1
YOU	Bad	No.	::	:	::	1	::	:	- :	-	- :	-	::	:	::	1 :	2	2
SLIFFICIENC	Medium	%	::	:	::	1:	::	:	0.3	0.5	- :	0	0.5	0	1:0	0.5	0.5	0
SILIS	Σ	Š	1::	:	::	1	::	1	4-	5	- :	-	:-	-	:-	-	n w	8
	Po	%	0.00	0.001	0.00	0.001	0.001	0.001	9.66	1.66	99.8	8.66	0.001	6.66	9.66	8.66	99.4	8.66
	Good	No.	127	271	481	914	280	546	1419	2777	599	1219	484	1031	242	493	3632	7251
	No. of Rou- tine cases exam-	ined	127	271	481	914	280	546	1424	2783	620	1221	484 548	1032	242 252	464	3639	7261
	į.		Boys	Total	Boys	Total	Boys	Total	Boys	Total	Boys	Total	Boys	Total	Boys	Total	Boys	Total
	School Management Area		Cumbernauld		Kirkintilloch		New Kilpatrick		Old Kilpatrick		Dumbarton		Vale of Leven		Helensburgh		Total	

7.-D. CLOTHING.

7.—B. Number of Children notified to Parents as suffering from Defects.

SCH	OOL MANAGEMENT AREA.	CUM	BERNAU	JLD.	KIR	KINTILI	оси.	NEW	KILPAT	RICK.	OLD	KILPAT	RICK.	Du	MBARTO	N.	VAL	OF L	EVEN.	HE	LENSBU	RGH		TOTAL.	-
Number	of Routine Cases examined.		271			914			546			2783			1221			1032			494			7261	
		Rou	tine.	Non-	Rout	tine.	Non-	Rou	tine.	Non-	Rou	tine.	Non-	Rou	tine.	Non-	Rou	tine.	Non-	Rou	tine.	Non-	Rou	tine.	No
CARD.	DEFECT	No.	%	Rou- tine.	No.	%	Rou- tine.	No.	%	Rou- tine.	No.	%	Rou- tine.	No.	%	Rou- tine.	No.	%	Rou- tine.	No.	%	Rou- tine.	No.	%	Ro
Α.	Vermin or Nits on Head,	3	1.1		10	1.1		1	0.2		159	5-7		116	9-5		144	13.9		31	6.2		464	6.4	
G.	Vermin on Clothing,										1	0.1		1	0.1		**						2	0.1	
J.	Unsatisfactory Footgear,																								
K.	Unsatisfactory Clothing,										2	0.1		7	0.5		2	0.2		1	0.2		12	0.2	
D.	Tonsils and Adenoids,	24		4	6	0.6	6	5	0.9	1	89	3.2	136	93	7.6		78	7.5	84	44	8.8	44	315	4.3	275
E.	Ear Disease,										13	0.4	7	1	0.1		2	0.2	3				16	0.2	10
н.	Defective Vision and Eye Disease,	7	2.5	7	18	1.9	11	7	1.2	4	115	4.1	94	65	5.8		75	7.2	53	44	8.8	27	331	4.5	196
U.M.T.	Already under Treatment,	3	1.1	5	27	2.9	4	19	3.4	2	75	2.7	23				22	2.1	3	20	4.0	1	166	2.3	38
	For Orthopædic or Ultra-Violet Light Treatment				45	4-9	7	1	0.2		81	2-9	16	28	2-2	5	12	1.1	22	6	1.2	6	173	2.3	56
P.A.	Parents Advised,	26	9:6	29	78	8.5	182	36	6-5	17	662	23.8	887	512	41-9	195	671	65-0	425	226	45.7	211	2211	30-4	1946
	Total,	39	14.3	45	184	20.1	210	69	12.6	24	1197	43.0	1163	823	67:4	200	1006	97.5	590	372	75.3	289	3690	49.8	252



7.-E. FOOTGEAR.

					ROUT	ROUTINE CASES	ES				NON-R	NON-ROUTINE
School		Number	Good	P	Me	Medium	Bad	P	Z	None	Pod	None N
Management Area		Examined.	No.	%	No.	%	Z.	%	No.	%	2	
Cumbernauld	Boys	127	126	99.2	:-	0.7	- :	8.0	::	::	::	::
	Total	271	269	99.2	-	0.4	-	0.4			:	:
Kirkintilloch	Boys Girls	481	480	99.8	2	0.5	::	::	::	::	::	::
	Total	914	116	1.66	9	0.3	:	::	:	:	-	
New Kilpatrick Boys	Boys	280	280	0.001	::	::	::	::	::	::	::	::
	Total	546	546	0.001	:	:	:	:	:	:	:	:
Old Kilpatrick	Boys	1424	1397	98·2 98·5	25 20	1.7	.:. 5	1.0	::	::	::	::
	Total	2783	2736	98.3	45	9.1	2	1.0	;	:	:	:
Dumbarton	Boys Girls	601	574	95.5	61	3.2	ω –	0.5	::	::	::	::
	Total	1221	1183	97.0	29	2.3	6	7.0	:	:	:	
Vale of Leven	Boys	484 548	446 528	92.2	36	3.6		4.0	::	::		::
	Total	1032	974	95.4	56	5.4	2	0.5	:	:	:	:
Helensburgh	Boys	242	238	98.4	4.0	1.6	::	: :	::	::	::	: :
	Total	494	484	98.0	01	2.0		:		:	:	:
Total	Boys	3639	3541	97.3	59	2.3	<u> </u>	4-0	::	::	::	::
	Total	7261	7103	98.0	144	6.1	14	0.7	:		-	:

7.-G. CLEANLINESS OF HEAD AND BODY.


(a) Verminous Conditions.

		N				ROUTINE	VE CASES	ES			ž	NON-ROUTINE CASES	TINE	ASES
SCHOOL		Routine		Ĭ	Head			Body	1y		H	Head	Bo	Body
AREA		exam-	Z	Nits	Ve	Vermin	Nits	2	Vermin	min	Nits	Vermin	Nits	Vermin
			No.	%	No.	%	No.	%	No.	%				
Cumbernauld	Boys	127	:10	3.4	:-	0.7	::	::	::	::				
	Total	271	5	- œ	-	0.3	:	:	1:	1:	1 ::	::	:	1 ::
Kirkintilloch	Boys	481	-4	3.2	:-	0.5	::	::	::	::	:::	::	::	::
	Total	914	15	9.1	-	0.1	:	:	1:	:	1 ::	1:	1:	1::
New Kilpatrick	Boys	280	-4	0.3	::	::	::	::	::	::	1::	::	::	::
	Total	546	5	6.0	:	:	:	:	:	:	1:	:	1:	1 ::
Old Kilpatrick	Boys	1424	203	0.5	::	::	5:		::	::	1::	1::	1::	1::
	Total	2783	206	7.4		:	2	1.0	::	1 ::	:	1:	1:	1:
Dumbarton	Boys	620	195	31.4	:-	:-0	::	::	:-	:-0	::	1::	1::	::
	Total	1221	209	17.1	-	1.0	:	1:	-	1.0	:	1	1:	111
Vale of Leven	Boys	484 548	148	27.0	::	::	::	::	:-	1:0	1::	::	1::	1::
	Total	1032	150	14.5	:	:	:	:	-	0.1	1 ::	1	1:	1 ::
Helensburgh	Boys	242 252	34	13.4	::	::	::	::	11	1 : :	111	::	1::	1::
	Total	464	36	7.2	:	111		111	1 ::	1 ::	1 ::	1:	1 :	1 ::
Total	Boys	3639	23 603	9.91	: 6		:4		:4	10	1::	111	1 1 1	1::
1	Total	7261	626	9.8	3	1.0	2	1.0	2	1:0	1		- "	100

	-	-				-		BO	YS.															GI	RLS.							
	-	E	ntrants				Age 8.				Age 19		-	-	Age 16.			Е	ntranta.				ge 8.				Age 12.				Age 16	
SCHOOL MANAGEMENT AREA.	Number Examined.	Average Age.	Height	Weight	Number Examined.	Average Age.	Height	Weight	Number Examined.	Average Age.	Height	Welght	Number Examined.	Average Age.	Height	Weight	Number Examined.	Average Age.	Helght	Weight	Number Examined.	Average Age.	Height	Weight	Number Examined.	Average Age.	Height	Weight	Number Examined.	Average Age.	Height	Weight
Cumbernauld,	51	5,3	41-7	39-5	51	819	48.8	55-5	25	12 %	56-9	76-4					55	5/4	41-6	38-2	52	8,1	48.0	55-1	37	12,4	58-4	80-4				-
Kirkintilloch,	159	5,5	42-3	41-9	131	812	49-6	57-1	165	12,4	56-4	79-7	26	16%	65-2	128-7	137	5,4	41-6	40-0	132	818	49.1	55-0	1000	12,	57-1	81-6	7	16/5	49.7	
New Kilpatrick,	104	5/2	43-7	44-6	74	8,2	50-5	60-4	94	127	57-3	83-3	8	16/4	64-9	120-2	83	5,5	42-9	42.8	68	819	50-3	59.7	102	127	58.0	85-7	13	16,5	62.7	
Old Kilpatrick,	467	5,7,	42-6	41-4	497	8[1	49-4	56-4	442	12%	56-5	77-9	18	10 %	66-3	135-2	433	5%	42-2	40-0	431	8,3	49-2	54-6	485	12,%	56-5	78-3	10	166	63-3	
Dumbarton,	149	5/3	41.5	39-3	188	8,5	48-9	55-1	229	124	55-6	75-6	35	16 /4	56-3	123-7	156	57.	41.8	39-1	172	8,5	48-6	53.4		12.5	56-6	79-3	45	16 4	62-1	
Vale of Leven,	158	57	42.6	41.2	156	8,7	49-0	54-7	161	12%	56-1	76-3	9	16/4	66-3	127-0	211	5,3	42-9	40-9	171	8,4	48-5	53:3		12%	56-6	78-5	4	16,4	62-9	
Helensburgh,	108	5}9	43-9	43-4	65	8/1	49-9	57-6	58	12/2	56-5	78-8	11	16,5	65-6	113-9	94	5%	43-4	42.9	77	8,4	48-9	54-0	200	123	57-5	84-5	15	16,4	63.1	
Total,	1196	5,4	42-6	41-6	1162	8/5	49-4	56-7	1174	12/5	56-5	78-3	107	16,4	65-8	124-8	1169	575	42:3	40-6	1103	8,4	48-9	55-0	1256	12,7,	57-2	81.2	94	16/4	63-1	
County Average Years 1930-31 to 1934-35	6613	5/2	42-3	41-1	6151	8/4	48-9	55-5	6591	12 5	55-8	76-9	615	16,%	65-4	122-4	6505	5/5	42-0	39-9	6173	84	48-6	53-4	6409	12,5	56-5	78-7	458	16/4	62-6	113-
County Average Years 1919-20 to 1929-30	13,328	5/4	42-1	41-2	11,863	8,1,	48-3	54-3	12,850	12/4	55-0	74-4	769	16,4	64-3	118-8	13,019	5 /4	41-7	39-7	11,582	80	48-2	52.3	12,694	12/4	55-8	75-4	774	16,5	62-2	111
Anthropometric Standard			41-0	39-9			47-0	54-9			54-9	78-7			64-3	119-0			40-8	39-6			45-6	52-1			55-7	76-4			61-7	113

*It was felt that the Anthropometric Standard was not satisfactory, as it was based on an insufficient number of observations.

A County of Dunbarton Standard has therefore been arrived at by combining and averaging the figures in previous Annual Reports for a number of years back.



-														-	
Ž	10					R	ROUTINE	E CASES.	S.					ROUTINE	ZE ZE
Z	Rou-			Head	P					Bo	Body			Head	Body
U	Cases	Ü	Good	Med	Medium	8	Bad	0	Good	Med	Medium	8	Bad	Bad	Bad
_	ined	No.	%	, o Z	%	° N	%	, o Z	%	Š	%	o Z	%		
	127	124	97.7	63	2:3	:-	7:0	112	88·3 91·8	9 6	11.7	:m	2:0	::	::
	271	261	4.96	6	3.3	-	0.3	244	1.06	24	8.8	3	=	:	:
	481	477	99.2	9	3.6	- :	0.5	462	96.1	18	3.7	-4	0.5	::	::
	914	894	6.76	61	2.0	-	-0	865	94.7	44	4.8	5	0.5	:	-
	280	278	99.3	пп	0.7	::	::	277 263	99.0	mm	<u> </u>	::	::	::	::
	546	542	99.3	4	0.7	:	1:	540	0.66	9	0-	:	:	:	:
1	1424	1398	98.2	26	3.5	:-	:0	1337	93.9	84	3.4	e –	0.5	::	::
	2783	2712	97.4	70	2.5	-	-0	2648	95.2	131	4.7	4	0.1	:	:
	620	586	97.5	20	2.5	::	::	580	96.5	18	3.0	e :	0.5	::	::
	1221	9611	0.86	25	2-0	:	:	1172	1.96	46	3.7	3	0.2		::
	484 548	474 526	0.96	10	4.0	::	::	466	96.1	18	9.00	::	::	::	::
	1032	1000	0.76	32	3.0		:	993	2.96	39	3.8	:	:	:	
	242	240	99.2	5.2	0.8	::	::	237 244	98.0	10 00	3.1	::	::		:::
1	464	487	9.86	7	1.4	:		481	97.4	-3	2.6		:	:	:
1	3639	3577	98.3	105	2.9	-7	 00	3471	95.4	161	3.9	L 80	0.5	::	::
1	7261	7092	7.76	166	2.2		0.1	6943	95.7	303	4	- 2	0.5		-

The following table shows at a glance a summary of the previous table [7.—G (a)], i.e., children in each area showing evidence of verminous condition of the head or body or both.

Schoo Managem Area			Number of Routine Cases Examined	Number showing evidence of Vermin	Percentage
Cumbernauld			271	6	2-2
Kirkintilloch			914	16	1.7
New Kilpatrick			546	5	0-9
Old Kilpatrick			2783	208	7-5
Dumbarton			1221	211	17-3
Vale of Leven		***	1032	151	14-6
Helensburgh	***		494	36	7-2
Total			7261	633	8-9

7.-H. Condition of Skin.

			SCHOOL					1	INDMON	ж.				layer	120.				50	125.				SOLICIA			ALOR	DOTA.		PROBLE	28.			OTE	2015.				T	OTAL.	
Scroot			Routine		Bo	Alce.		Booti	54.	1	Non- section.		Rout	ze.	Be	Non- otline.		Ret	rtine.		Beat	n- 250-	Rest	de e.	Non- Boutles.	,	Routise.	Non- Routine.	Re	otine.	Non- Routine.		Re	othe.		Rou	tine.	,	Lostine.		Non- Reptin
	Number of Routine Cases	Hea	4	Body.			Hea		Body.			He		Body.				ead.	Bod	7.			2	lody.		1	Head.			Body.		В	ned.	Bod	ly.			Head.	Bed	dy.	
	Examined.	No.	% N		Head.	Body.	No.	%	FD. 9	H-44	d. Body	No.	% N	0. %	Head	. Body	y. No.	%	No.	% 2	Coud.	Body.	No.	54	Body.	No.	%	Head.	No.	%	Body.	No.	%	No.	% 1	Yead.	Body.	No. %	No.	%	Read. Bo
mbernatild,	371					- 8.0					. 1			1 00					1	0-8		2	3	14	. 5			1						1	0-2					2.2	1
kistiDoch,	514			0-1							1 1	3	0-3	2 04	18	35			2	02		34	6	0-6	35			1						3	0.3					100000181	21 1
w Kilpatrick	546									8		2	0.3	1 00					1	00		1			1			1						1000					7	10000	
Klipatrick.	2283	1 1	0.1	01		1	1	0-1	2 0	1	4 11	8	0-2 1	10 00	28	80	3	0-1	8	0-2	6	75	20	0.7	68	1	0.1	7	6	0-2				14						0.20	44 25
mburton,	1221	2	01 :	0.2		1					. 1	1	0-1		. 8	1	6	0.2	6	0-3		24			12	1	0.1		2	0.1				43							8 4
e of Leves,	1032	1 1	0-1 .								1	1	0:1	1 0	1 18	11			1	0-1		25	9	0.8	33	1	0-1		1	0.1				11					23		15 7
leasburgh,	494	1	0-2	0-4		1					. 2			1 04		7						4	- 5	1.0	9									100			333		15		4 2
Total,	7961	5	0-1	0.1	1	5	1	0.1	2 0-		7 16	15	0:2	26 00	2 71	111	7	0-1	17	0-2	5	166	43	G-8	163	3	0-1	11	9	0-1	5			54 1	14		40	32 0-	4 176	2-4	94 51



		1 1 1 1 1 1 1 1 1 1 1 1 1 1 1 1 1 1 1			ď	ROUTINE	CASES				NON-ROUTINE CASES	STINE
SCHOOL		Routine	Ave	Above	Ave	Average	Be	Below	Ba	Very	Below	Very
Canc		ined	o Z	0/	Z _o .	%	No.	0/0	No.	%		
Cumbernauld	Boys	127	= 4	9.7	0==	86·6 82·7	901	4.7	:-	7:0	:::	::
	Total	172	25	9.2	229	84.5	91	5.9	-	4.0	:	:
Kirkintilloch	Boys	481	51	10.6	417	86.7	13	2.7	::	::	::	::
	Total	914	96	10.3	782	85.6	37		:	:		:
New Kilpatrick	Boys	280	55	17.1	230	82.2 78.6	77	0.7	::	:::	::	::
	Total	546	103	18.8	439	80.5	4	1.0	:	:	:	:
Old Kilpatrick	Boys	1424	3.5	9.6	1172	82.3 82.8	98	6.9	6.4	0.5		::
	Total	2783	282	1.01	2296	82.6	198	7.1	7	0.5	4	-
Dumbarton	Boys	601	53	8 = 8	491	81.7	52	9.4	3.00	8.0	::	::
	Total	1221	126	10.4	77.6	80.0	110	0.6	80	9.0	:	:
Vale of Leven	Boys	484	39	8.0	375	77.6	69	14.2	-4	0.5	1::	::
	Total	1032	100	7.6	796	1.77	133	12.9	m	0.3	3	:
Helensburgh	Boys	242	38	14.0	177	73.2	3-	12.8	. :	::		::
	Total	464	72	14.5	372	75.3	50	10.2	:	:	:	:
Total	Boys Girls	3639	387	9.01	2972	91.6	271	7.6	60	0.5		
	Total	7261	803	0.11	5891	81.2	548	7.6	16	0.5	7	-

-	UTINE	Oral		::		::	2	::		::	5			::	2		2	::	=
	NON-ROUTINE	5 or more Decayed		::		:	:	::	. :	::		1:		::		::	-	::	-
		al is	%	:-	2.0	9.0	0.5	::		2.5	2.3	8.0	1.3	4.7	4.7	7.7	8.2	2.4	2.4
		Oral	No.	2	2	3	5	11	:	32	99	-2	91	23	49	13	40	90	178
-		e Teeth	%	7.1	12.9	14.2	13.6	8.2	7.4	9.6	9.01	16.6	0.91	15.9	15.2	19.0	8-61	13.0	12.9
	ASES	5 or more Teeth Decayed	No.	26	35	68	124	23	41	138	293	100	192	70 87	157	46 52	86	474	940
	ROUTINE CASES	to 4 Teeth Decayed	%	31.5	30-3	24.9	24.7	26-4	20.5	28.3	28.2	52.1	52.5	38.2	35.7	37.2	35.8	33.6	32.9
1	RO	1 to 4 Ted Decayed	No.	40	82	120	226	74	113	402	785	313	642	185	367	90 87	1771	1224	2392
		Vo Teeth Decayed	%	61.4	1.95	60.3	61.2	65.4	72.1	58.4	58.9	29.4	30.2	42.6	44.4	35.1	36.2	50.9	51.8
		No Teeth Decayed	Z o Z	78	152	290	559	183	392	832 807	1639	177	371	206	459	94	179	1851	3751
		Number of Routine	Examined	127	172	481	914	280	546	1424	2783	620	1221	484 548	1032	242 252	464	3639	7261
				Boys	Total	Boys	Total	Boys	Total	Boys	Total	Boys	Total	Boys	Total	Boys	Total	Boys	Total
-		SCHOOL	AKEA	Cumbernauld		Kirkintilloch		New Kilpatrick		Old Kilpatrick		Dumbarton		Vale of Leven		Helensburgh		Total	

7.-J. TEETH.

7.-K. NOSE, THROAT AND LYMPHATIC GLANDS.

(a) Nose.

		Catarrh.			Obstruction	no		Others			Total	
Routine	Routine	ine		Rou	Routine		Rou	Routine		Rot	Routine	;
Examined	No.	,0/ 0/	Routine	No.	%	Routine	No.	%	Routine	No.	%	Routine
1	-	4.0	:	-	4.0	:		:	:	2	0.7	:
	-	0.1	:	2	0.2	2	4	0.4	:	7	8.0	2
	:	:	-	-	0.5	-	-	0.2	-	2	4.0	2
	4	1.5	=	9	2.3	01	7	0.5	=	113	+	32
	28	2.2	5	12	0.	е	4	0.3	;	44	3.5	80
	28	5.6	S	52	5.0	3	4	0.4	5	84	8.0	-3
	12	2.4	4	39	8.0	-	-	0.5	4	52	10.5	6
	=	1.5	25	172	2.4	20	21	0.3	21	304	4.2	99

7.-K. NOSE, THROAT AND LYMPHATIC GLANDS-Continued.

(b) I, Tonsils.

	Number		Enlarged		2	Much Enlarged	P		Removed	
SCHOOL	Routine	Rou	Routine	1	Roi	Routine		Rou	Routine	
AREA.	Examined	No.	%	Routine	No.	%	Non- Routine	No.	%	- Non-
Cumbernauld	271	13	8.4	4	:	:	2	10	3.7	1
Kirkintilloch	914	52	5.7	26	ю	0.3	2	92	0-01	:
New Kilpatrick	546	25	4.5	6	-	0.2	:	73	13.3	:
Old Kilpatrick	2783	231	8.3	57	204	7.3	79	363	13 .0	+
Dumbarton	1221	8 1	9.6	7	09	4.9	2	205	8-91	:
Vale of Leven	1032	135	12.1	4	147	13.3	46	213	20.6	-
Helensburgh	464	64	12.9	9	100	20.2	27	79	0.91	:
Total	7261	638	8.8	117	515	7.1	159	1035	14.0	-

7.-K. NOSE, THROAT AND LYMPHATIC GLANDS-Continued.

(b) 2, Adenoids.

	Present		Suspected		8	Removed
Routine	2		Routine		Routine	ne
No.	Routine	No.	%	Routine	No.	%
6 2.2	2	2	2.0	:	80	2.9
3 0.3	25	13		3	88	9.5
2 0.4	2	2	0.4	1	70	12.8
14 0.4	55	107	3.8	34	376	13.5
2 0.2	2	34	2.7	:	215	17.3
:	7	83	8.0	91	212	20.5
:	.6	53	10.7	N	87	17.6
27 0.4		700	0.0	0	1057	- 14.6

7.-K. NOSE, THROAT AND LYMPHATIC GLANDS-Continued.

(c) Lymphatic Glands-Submaxillary and Cervical.

		Soutine	н 1	,				-			1 .
	-	-uoN		-	:	:		1	:	:	1
10	Cervica	Routine	%	:	0	0.4	0.2	:	ö	9.0	0.5
Cicatrices	Ce		Š	1	-	7	S	:	-	m	2
Cica	lary	Non-	A	:	:	-	:	:	:	1.	-
	Submaxillary	Routine	%	4.0	6.0	5.	8.0	0.5	8.0	0-	0.7
	Sub	Rou	No.	-	00	00	23	7	00	5	55
		Non- outine	Я	:	:	:	:	:	:	:	1:
	Cervica	tine	%	:	:	:	:	:	:	1	1
ating	Č	Routine	No.	:	:	:	:	:	:	-	T
Suppurating	ary	Non- outine		:	:	:	:	:	:	1	1
Su	Submaxillary	12000 / 10010	%	:	:	:	:	:	:	:	T
	Subn	Routine	o Z	:	:	:	:	:	:	:	T:
	_	-noN enituo	Я	:	:	:	9	.:	-	-	8
ged	Cervical		%	:	:	:	0.03	:	:	0.5	1-0
Enlarged	ů	Routine	Š	:	:	:	-	:	:	-	12
	ary	Non- outine	Я	:	:	:	9	:	4	7	37
Markedly	Submaxillary		%	4.0	:	:	8.0	:	5.6	2.2	6.0
	Subn	Routine	o Z	-	:	:	24	:	28	=	1 9
		-noN outine	-	:	7	:	-	4	m	:	20
pa	-E		1%	4.0	-0	0.5	-0	2.7	1.0	4.0	9.0
nlarg	Cervica	Routine	No.	-	-	-	4	34	-	7	14
oly E		Non- outine	A	:	9	-	-3	1	7	1	34
Palpably Enlarged	xilla		%	:	-5	6.0	3.0	6.0	5.7	2.6	2.9
	Submaxillary	Routine	l o Z	:	=	15	85	=	65	48	219
	100	Number of Routine Cases Examined		271	914	546	2783	1221	1032	464	7261
		-					:	***		ē	1:
		SCHOOL MANAGEMENT AREA		Cumbernauld	Kirkintilloch	New Kilpatrick	Old Kilpatrick	Dumbarton	Vale of Leven	Helensburgh	Total

7.-L. EXTERNAL EYE DISEASES.

SCHOOL		No. of Routine	St	Strabismus	5	18	Blepharitis	us I	Col	Conjunctivitis	itis	Corn	Corneal Opacities	cities	ŏ	obs	Other Diseases
MANAGEMENT		Exam-	Routine	tine	Rou-	Routine	tine	Rou-	Ron	Routine	Non-	Routine	ine	Non-	Routine	-	o.
		ined	o Z	0.0	tine	No.	0/0	tine	No.	0,0	tine	No.	0/0	tine	°°Z		00
Cumbernauld	Boys	127	40	3.1	::	5	- 2	1 : :	-7	0.7		11	1 1	::	;m	2.	.0
	Total	271	7	2.5	:	2	1.0	:	3	=		:	:	:	m	-	-
Kirkintilloch	Boys	433	66	1.8	1 1	N N	0 -	3 :	4-	0.5	::	7	0.4	11	m -	00	70
	Total	914	-8	6.1	2	10	0 -	2	3	0.3	01	2	0.5	2	4	0	v
New Kilpatrick	Boys Girls	280 266	3.0	3.5	111	7	0.3	::	1 : :	1 : :	111	::		111	- m	0.3	1000
	Total	546	<u>m</u>	2.3	2	m	0.5	-		:	-	111		:	4	0.7	
Old Kilpatrick	Boys Girls	1359	23.33	3.9	::	26	8.0		5 -	0.3	: :	- 7	00	1 : :	10	0.5	
	Total	2783	901	3.8	29	21	0.7	20	9	0.5	22	3	1-0	-	16	0.5	1
Dumbarton	Boys Girls	620	20	8. 5. 2. 5.		==	7:1	::	-10	- 8	1 : :	1 : :	1 : :	::	mu	00	1
	Total	1221	40	3.2		22	1.7	9	9	0.4	10	***	1	2	80	9.0	1
Vale of Leven	Boys Girls	548	23	3.6	::	6.2	4.0	::	4-	4-0		7-	4-0	111	n m	0.0	1
	Total	1032	43	- +	15	00	0.7	5	m	0.3	=	3	0.3	-	80	2.0	1
Helensburgh	Boys Girls	242	2 8	3.3		53	0.0	::	2 ::	8.0	1 : :	-:	4.0	1::	m -	0.4	
	Total	464	20	4.0	2	150	0	1	2	0.4	9	-	0.5	1 :	4	0.8	
Total	Boys Girls	3639	127	# E		34	6.0	1 ::	00	0.3	::	410		1::	22 25	9.0	
	Total	7261	247	3.3	53	71	6.0	34	23	0.3	09	0	1-0	7	47	100	_


7.-N. EAR DISEASES.

	1	9 I								1
	1	Routine	7	15	2	57	+	15	12	122
Total	ine	,0/ /0	2.9	9-1	8. 1	÷	8.1	2.1	8-1	1.8
	Routine	No.	80	15	10	38	23	22	6	125
	2	Routine	:	:	:	3	+	***	-	8
Others	ine	%	:		:	1.0	:	4:0	8.0	1.0
	Routine	No.	:	:	:	3	:	4	+	=
	2	Routine	2	9	:	17	:	-	2	28
Wax	ine	9/0	4.0	0.3	1.3	1.0	4.0	4.0	0.5	0.3
	Routine	No.	-	9	7	3	5	+	-	24
	2	Routine	2	6	2	37	01	4	6	86
Otorrhoea	Routine	%	2.6	1.3	9-0	1:1	4.	1.3	8.0	1.2
	Roi	No.	7	12	3	32	18	4-	4	06
No. of	Cases	ined	172	914	546	2783	1221	1032	464	7261
IOONUS	ENT		Cumbernauld	Kirkintilloch	New Kilpatrick	Old Kilpatrick	Dumbarton	Vale of Leven	Helensburgh	Total

7.—M. Visual Acuity (Snellen's Test at 6 Metres), Vision shown is "Working Vision." (\mathcal{L}_n) vision of better sye. Good Vision $\Rightarrow \uparrow$ Pair Vision $= \{\cdot, \cdot\}$

Bad Vision = /, or worse.

School						-												ROUT	NE C	ASES.																			Routine
MANAGEMENT. AREA.						AGE	8.		3	10000			-		AGE 1	1.								AGE	16.							T	OTAL.						Bad
		No. Exam-	Go	od.	Fa	Ar	Da	d.	Bad in	only.	No. Exam-	Go	od.	Fa	lg.	Be	d.	Bad i	only.	No. Eram-	G	od.	,	air	Be	ıd.	Eye	only.	No. Exam-	Ge	od.	F	dr.	В	ad.	Bad Eye	in One only.	1200	One Eye only.
		Ined.	No.	%	No.	%	No.	%	No.	%	ined.	No.	%_	No.	%	No.	%	No.	%	ined.	No.	%	No.	%	No.	%	No.	%	ised.	No.	%	No.	%	No.	1 %	No.	%		
Cumbernauld,	Boys, Girls,	51 52		100-0 94-2		::	'n	5.8	3 2	6-0 4-0	25 37	23 35	92-0 94-6	2	8-0	· <u>è</u>	5.4	::	::	::	:	::	::	::	::	::	::	::	76 89	74 84	97·4 94·5	2	2-6	15	5.5	3 2	4·0 2·2	::	::
	Total,	103	100	97-1		- 11	3	2.9	5	5-0	62	58	93-6	2	3.2	2	3.2												165	158	95-8	2	1:2	5	3.0	5	3.0	4	**
Kirkintilloch,	Boys, Girls,	131 132	117 118	89-3 89-4	5 7	3·8 5·3	9 7	6-9 5-3	6 3	4.6	165 157	155 145	94-0 92-4	5	3·0 3·2	5 7	3 0 4 4	6	3·6 2·5	26 7	22 5	84·6 71·4	ï	14-3	4	15-4 14-3	1	3:8	322 296	294 268	91:3 90:6	10 13	3-1	18 15	5·6 5·0	13 7	4-0 2-4		::
	Total,	263	235	89-4	12	4.6	16	6.0	9	3-4	322	300	93-2	10	3.1	12	3-7	10	3.1	33	27	81.9	1	3-0	5	15:1	1	3:0	618	562	91-0	23	3-7	33	5.3	20	3.2	4	
New Kilpatrick,	Boys, Girls,	74 68	78 65	98-7 95-6			1 3	1-3 4-4	12	20	94 102	85 94	90·5 92·2	2 3	2·1 2·9	7 5	74	2 3	2·1 2·9	8 13	5	62·5 84·6	ï	7.7	3 1	37-5 7-7	ï	7.7	176 183	163 170	92·7 93·0	2 4	1:1	11 9	6.2	2 6	1·1 3·3		::
	Total,	142	138	97-2			4	2.8	2	1.4	196	179	91-4	5	2.5	12	6-1	5	2-5	21	16	76-2	1	4.8	4	19-0	1	4-8	359	333	92.8	6	1.6	20	5-6	8	2.2	2	1
Old Ellpatrick,	Boys, Girls,	497 431	452 372	91·0 86·3	24 29	4·8 6·7	21 30	4·2 7·0	13 9	2-6 2-0	442 485	404 428	91·5 88·3	11 30	2-4 6-2	27 27	6·1 5·5	17 12	3·8 2·4	18 10	16 7	88-9 70-0	· · · · · · · · · · · · · · · · · · ·	20.0	2	11·1 10·0	ï	10.0	957 926	872 807	91·2 87·2	35 61	3-6 6-5	50 58	5-2 6-2	30 22	3·1 2·3	::	::
	Total,	928	824	88-8	53	5-7	51	5.5	92	2.3	927	832	89-9	41	4:3	54	5-8	29	3-1	28	23	82-2	2	7:1	3	10-7	1	3.6	1883	1679	89-2	96	5:1	108	5-7	52	2.7	7	2
Dumbarten,	Boys, Girls,	188 172	175 158	93·1 91·9	8 10	4·2 5·8	5 4	2:7 2:3	3 1	1:6	229 247	218 224	95·2 90·7	8 17	3·5 6·9	3 6	1-3 2-4	'n	0-6	35 45	32 40	91·5 88·9	3 3	8·5 6·7	· .	44	2	5-7	452 464	425 422	94-0 91-0	19 30	4·2 6·4	8 12	1.8	5 2	1:1 0:4		::
	Total,	360	333	92.5	18	5.0	9	2.5	4	1.1	476	442	92.9	25	5-3	9	1.8	1	0-2	80	72	90-0	6	7:5	2	2.5	2	2.5	916	847	92-6	49	5.2	20	2.2	7	0.7		
Vale of Leven,	Boys, Girls,	156 171	139 160	89·1 93·6	9	5-8 5-3	8 2	5·1 1·1	4 1	2-5	161 162	146 144	90-7 88-9	10 10	6-2 6-1	5 8	3·1 5·0	4 2	2·4 1·2	9 4	6 3	66:7 75:0	2 1	22·2 25·0	1	11-1	::	::	326 337	291 307	89·1 91·2	21 20	6-4 5-9	14 10	4-3 2-9	8 3	2·4 0·9	11	::
	Total,	327	209	91-4	18	5.5	10	3-1	5	1.5	323	290	89-8	20	6-1	13	4:1	6	1.8	13	9	69-2	3	23-1	1	7.7			663	508	90.2	41	6-2	24	3.6	11	1:6	1	
Helensburgh,	Boys, Girls,	65 77	58 67	89·3 87·0	6 9	9·2 11·7	1 1	1.5	1	1.5	58 66	54 58	93·2 87·9	1 6	1:7	3 2	5·1 3·0	1	6-0	11 15	7 0	63-6 60-1	2 4	18-2 26-6	2 2	18·2 13·3		::	134 158	119 134	88-8 84-9	9 19	12-0	6 5	4·5 3·1	1 4	0.7 2.5		::
	Total,	142	125	88:1	15	10.5	2	1.4	1	0.7	124	112	90-4	7	5-6	5	4-0	4	3-0	26	16	61-6	6	23-0	4	15-4			292	253	86-7	28	9.6	11	3-7	- 5	1.6	4	
Total,	Boys, Girls,	1162 1103	1065	91·7 89·7	52 64	4·4 5·8	45 50	3-9 4-5	30 18	2·6 1·6	1174 1256	1085 1128	92·4 89·9	39 71	3·4 5·6	50 57	4·2 4·5	29 26	2·5 2·0	107 94	88 75	82·3 79·8	7 12	6-5 12-8	12 7	11·2 7·4	3 2	2·8 2·1	2443 2453	$\frac{2238}{2192}$	91-6 89-4	98 147	6-0	107 114	4·4 4·6	62 46	2·5 1·9	::	::
	Total,	2265	2054	90:7	116	5.1	95	4.2	48	2-1	2430	2213	91-1	110	4.5	107	4-4	55	2.3	201	163	81.2	19	9.4	19	9-4	5	2.4	4896	4430	90-5	245	5-0	221	4.5	108	2.2	22	3



7.-O. HEARING.

	-	S	Slightly Deaf			Very Deaf			Total	
SCHOOL	Routine	Rou	Routine	1 1	Routine	tine		Rou	Routine	
AREA	Examined	No.	0/0	Routine	o N	0/0	Routine	No.	0/0	Routine
Cumbernauld	271	3	Ξ	7	:	:	-	3	Ξ	m
Kirkintilloch	914	2	9.0	4	3	0.3	÷	00	8-0	4
New Kilpatrick	546	2	6.0	:	-	0.2		9	-	-
Old Kilpatrick	2783	91	9.0	=	-	1.0	:	17	9.0	=
Dumbarton	1221	26	2.1	:	2	0.2	:	28	2.2	:
Vale of Leven	1032	20	6.1	2	2	0.2	***	22	2.1	2
Helensburgh	494	=	2.2	-	:	:	:	=	2.2	-
Total	7261	86	1.2	20	6	1.0	-	95	1.3	21

7.-P. SPEECH.

		Non- Routine	2	-	-	0		-		+
Total	Routine	%	1.5	0.4	0.5	9.0	0.3	6.0	9-1	2.0
	Rou	No.	4	4	e	18	4	01	00	SI
		Routine	2		-	8	:	-	:	7
Stammering	ne	%	4.0	0.3	:	0.3	1.0	4.0	8.0	0.3
S	Routine	No.	7	3	:	6	-	4	4	23
ation	Non	Routine	:	-	:	9	:	:	:	7
Defective Articulation	ine	%	7.0	1.0	9.0	0.3	0.2	9.0	8.0	4.0
Defec	Routine	No.	2	-	9	6	3	9	+	28
N modern	Routine	Examined	172	914	546	2783	1221	1032	464	7261
	SCHOOL	AREA	Cumbernauld	Kirkintilloch	New Kilpatrick	Old Kilpatrick	Dumbarton	Vale of Leven	Helensburgh	Total

7.-Q. MENTAL CONDITION.

MANAGEMENT Can AREA Exan	THE PARTY		Dull or Backward	pui	Mer	Mentally Deficient	ient		Total	
1	Routine	Rou	Routine	N N	Routine	tine		Rou	Routine	
	Examined	No.	%	Routine	No.	%	Routine	No.	%	Routine
	271	:	1	:	:	1		:	-	:
Kirkintilloch 9	914	6	6.0	-	-	1.0	-	01	Ξ	-
New Kilpatrick 5	546	2	4.0	:	- 1	:	:	2	4.0	:
Old Kilpatrick 27	2783	7	0.7	-		:	m	7	0.2	4
Dumbarton 12	1221	-	1.0	:	:	:	:	-	1.0	:
Vale of Leven 10	1032	2	0.2		2	0.2	:	4	0.4	:
Helensburgh 4	464	:		:	:	:	:	:	:	:
77	7261	21	0.2	2	3	1.0	3	24	0.3	5

7.-R. HEART AND CIRCULATION.

		Routine		-	4	:	20		01	m	38
Total	0		%	Ξ	0.1	1.0	8.0	9.0	2.0	1.2	0-1
		nou	No.	3	10	4	23	8	20	9	74
sease	2	Routine		:	:	:	2	-	2	-	5
Functional Disease	O COLLEGE	Cine	% /0	:	0.5		1.0	1-0	0.5		1.0
Func	0	nou	No.		2		4	-	2		6
		Non-	Rou-	-	4	:	18		89	2	33
	Acquired	tine	%	2.0	9.0	0.5	0.5	4-0	Ξ	8.0	9.0
Organic Disease		Routine	No.	2	9	3	4	2	12	4	46
Organic		-uoN	Kou-	:	:	:	:	:	:	:	1
	Congenital	tine	%	0.3	0.5	1.0	1.0	1.0	0.5	4.0	0.5
	Cong	Routine	No.	-	2	_	2	2	9	7	19
No ok	Routine Cases	Exam-	ined	172	914	546	2783	1221	1032	464	7261
	SCHOOL	AREA		Cumbernauld	Kirkintilloch	New Kilpatrick	Old Kilpatrick	Dumbarton	Vale of Leven	Helensburgh	Total

7.-S. LUNGS.

Bronchial Catarrh		Br	Bronchitis	vs.	Tul	Tuberculosis	sis	S	Tuberculosis	SSP		Asthma			Total	
Routine Non-		Rou	Routine	Non-	Ro	Routine	Non-	Ro	Routine	Non-	Ron	Routine	Non	Ron	Routine	-LON
tine No.	Š		0,0	tine	Š	0,0	tine	No.	0/0	tine	Z o	000	tine	o Z	0/0	tine
1.5	1		-	2	:	1		:	1	1	:	1	-	4	5.	3
6 1 9.0	6		6.0	0	:	:	:	:	:	-	2	0.2	2	17	<u>-</u>	4
0.4	-		0.2	:		1	-	:	:	:	m	5.0	:	9	Ξ	:
1-1 11 17			0.5	22	-	-0	:	:	:	-	0	0.3	S	58	2.1	39
1 91 8.9	-		1.0	œ	4	0.3	:	:	:		2	0.5	1	16	7.4	24
2.5 8 3	e		0.3	4	:	i	1		:	;	m	0.3	3	32	3.	5
1.0 5	;		:	-	÷		1	:	:	1	_	0.5	7	9	1.2	00
2.2 41 31	+		10.4	47	15	1.0	1	1	1	2	21	0.3	13	214	2.8	103

7.-T. NERVOUS SYSTEM.

	Non-	tine	4	4	:	21	7	12	S	48
Total	tine	0/	0.3	4.0	0	0.3	4-0	0.5	4 0	0.3
	Routine	No.	-	4	=	=	2	7	7	26
	Non-	tine	-	-	:	9	:	0	:	8
Others	Routine	%	:	0.2	:	1.0	4.0	0.5	0.5	0.5
	Rou	No.	:	7	:	2	20	2	-	15
alysis	Non-	tine	:	:	:	е	:	:	-	4
Infantile Paralysis	Routine	%	0.3	0.5	1.0	1.0	:	:	0.5	1.0
Infan	Rou	No.		2	-	4	:	:	-	6
	Non-	tine	3	6		13	7	80	4	33
Chorea	Routine	%	:	:	:	1.0	:	***	:	1.0
	Rou	No.	:	:	:	2	:	:	:	2
	Non-	tine	:	:	:	2	:	-	:	3
Epilepsy	tine	%	:	:	:	:	:	***	:	1:
	Routine	No.	:	:	:	:	:	:	:	1:
No. of	Cases	ined ined	271	914	546	2783	1221	1032	464	7261
			:	4	:	:	:	:	****	1:
000	MANAGEMENT	AREA	Cumbernauld	Kirkintilloch	New Kilpatrick	Old Kilpatrick	Dumbarton	Vale of Leven	Helensburgh	Total

7.-U. TUBERCULOSIS (NON-PULMONARY).

0			Glands			Bones			Joints		Ab	Abdominal	_	0	Others			Total	
MANAGE. MENT AREA	Number of Routine	Routine	tine	Non-	Routine	tine	Rou-	Ro	Routine	Rou-	Routine	ine	Non-	Routine		Rou-	Routine	ine	Rou-
	Examined	No.	0,0	tine	S.	0/0	tine	s o	%	tine	S S	0/0	tine	S S	%	tine	S.	%	tine
Cumbernauld	172	8		:	:	1	1	:	1	:	÷	:	_	:	1	-	;	1	2
Kirkintilloch	914	1	1	:	:	1		:	:	:	:	:	;	_	-0	:	-	1.0	:
New Kilpatrick	546		1	:	:	:	8	i	:	:	:	:	:	:	:	:	:	****	:
Old Kilpatrick	2783	:	1	1	:	:	:	:	:	-		:	_	:	:	:	1	:	2
Dumbarton	1221	-	:	1	1	* *	÷	:	:	:	-	-0	1	2	1.0	:	m	0.5	:
Vale of Leven	1032	:	:	į	1	:	:	;	:	-	2	0.5	_	1	1	1	2	0.5	2
Helensburgh	494	1	ŧ		1		:	-	0.5	-	:	ī	_	:	1	:	-	0.2	2
Total	7261	:	1	1:	1	1:	1:	-	10.0	m	m	0.04	4	m	0.04	-	7	-	00

7.-V. RICKETS.

	2	Routine	:		:	-	:	:	1	-
Total	tine	%	4.0		:	1.0	2.0	***	***	1.0
	Routine	No.	-	:	:	7	6	***		12
	1	Routine	:		:		::			1
Marked	ine	0/0	4.0	:	:	1.0	0.5		:	1.0
	Routine	No.	-	:	:	2	3		:	9
	a old	Routine	:	:	:	-	:	:	:	-
Slight	tine	%	:	:	:	:	0.5	:	:	1.0
	Routine	No.	:		:	:	9	:	:	9
Number	Routine	Examined	271	914	546	2783	1221	1032	464	7261
	SCHOOL	AREA	Cumbernauld	Kirkintilloch	New Kilpatrick	Old Kilpatrick	Dumbarton	Vale of Leven	Helensburgh	Total

7.-W. DEFORMITIES.

	Number of		Congenital		Acqui	Acquired (Non-Rachitic)	(achitic)		Total	
MANAGEMENT	Routine	Routine	tine	No	Rou	Routine		Rou	Routine	
AREA	Examined	o Z	00	Routine	No.	0/0	Routine	No.	00	- Non-
Cumbernauld	271	-	4-0	***	2	0.7		3	-	
Kirkintilloch	914	-	0.1	_	19	2.9	<u>~</u>	62	- 00	. 4
New Kilpatrick	546	2	0.4	***	22	4		24	4	
Old Kilpatrick	2783	80	0.3	-	107	2.8	25	115	4	3,6
Dumbarton	1221	2	0.5		95	4.5	3	58	4.7	0 6
Vale of Leven	1032	9	9.0	-	28	2.6	6	34	3.3	0
Helensburgh	494	4	8-0	-	60	9.1	м	12	2.4	*
Total	7261	24	0.3	4	284	3.8	53	308	4.0	100

7.-X. INFECTIOUS OR CONTAGIOUS DISEASES.

		_				_				
	Non-	tine	-	12		22	01	4	91	65
Total	Routine	%	:	0.5	:	-0	-0	:	0.5	-0
	Rou	No.	1	7	**	-	-	:	-	S
eria	Non-	tine	:	:	:	-	1		:	-
Diphtheria	Routine	%	:	1	:	:	1	:	:	1:
	Rou	No.	:	:	:	:	1	:	:	1
an	Non-	tine	:	-	-	:	-	-		7
German	ine	%	:	1.0	:	:	:	:	:	0.1
	Routine	No.	:	-	:	:	:	:	:	-
ţ.	Non-	tine	:	-	:	10	3	*:	:	8
Scarlet Fever	Routine	0/0	:	:	:	:	- 0	:	:	1-0
	Rou	No.	:	:	:	:	-	:	:	-
5	Non-	tine		4	:	-	::	3	=	61
Mumps	tine	%	:	0.	:	:	1	:	0.5	0.1
	Routine	° Z	:	-	:	:	1	:	-	7
en	Non-	tine tine	-	7	:	15	:	-	2	26
Chicken	ine	%	:	:	:	-0	:	:	1	0
	Routine	S.	:	:	:	-	:	:	:	-
ing h	Non-	Kou-	:	:		:	9	***	3	6
Whooping	ine	%	:	:	:	-		:		1:
3	Routine	s.		:	3	1	:	:	1	1:
	No. of Routine	Examined	271	914	546	2783	1221	1032	464	7261
	SCHOOL	MANAGEMENT	Cumbernauld		New Kilpatrick	Old Kilpatrick	Dumbarton	Vale of Leven	Helensburgh	Total

7.-Y. OTHER DISEASES AND DEFECTS.

		Routine	00	14	00	346	85	157	72	817
Total	tine	%	3.3	6.1	9.1	3.9	7.5	5.2	4.2	4.3
	Routine	No.	6	17	6	Ξ	66	53	21	313
	-	Routine	80	4-	89	343	85	157	71	813
Others	ine	%	2.9	4.	4.	3.7	7.3	5.1	3.08	3.9
	Routine	No.	80	-3	00	103	06	52	61	293
	200	Routine		:	:	м	:	:	-	4
Hernia	ine	0/0	0.3	0.4	0.2	0.3	0.2	1.0	0.4	0.3
	Routine	o Z	-	4	-	80	Э	-	2	20
Number of	Routine	Examined	271	914	546	2783	1221	1032	464	7261
	SCHOOL	AREA	Cumbernauld	Kirkintilloch	New Kilpatrick	Old Kilpatrick	Dumbarton	Vale of Leven	Helensburgh	Total

PREVIOUS ILLNESSES.

s Le	%	6.61	22.0	21.2	29.0	26.8	21-0	26.9	25.7
Others	o N	54	201	911	608	327	227	133	1867
2	%	:	0.1	-	0.5	1.0	0.5	:	0.5
Fits	Š	1	-	:	9	-	20	:	2
ıma-	%	- 8	4	<u>.</u>	7	Ξ	1.5	-8	7
Rheuma- tism	Š	2	13	7	40	4	91	6	104
Small- pox	%	:	***	0.5	:	:	:	-	0.1
Smal	o Z	:	:	-	:	:	:	:	-
Diphtheria	%	2.2	7.4	3.7	5.5	5.2	4.3	0.9	5.3
Dipht	Š	9	19	20	146	64	55	30	388
let er	%	12.2	18.9	15.1	18.7	14.1	13.7	15.9	16.2
Scarlet	o Z	33	174	88	484	173	14	79	1172
sdu	%	28.7	26.0	33.8	31.1	39.0	37.9	38.4	33.4
Mumps	ŏ	78	237	185	869	476	391	190	2426
ken	%	24.7	32.3	39.3	38-3	39.3	40.2	36.8	37.5
Chicken	ò	19	296	215	6901	480	415	182	2724
hooping Cough	%	9.09	56.8	59.5	64.2	64.9	65.0	60.3	62.2 2724
Whooping	o Z	137	519	325	1772	793	129	298	4515
sles	%	74.9	7.77	72.9	82.9	85.8	87.4	70.4	81.5 4515
Measles	Š	203	710	398	2310	1048	905	348	6165
No. of	Cases Exam- ined	271	914	546	2783	1221	1032	464	7261
SCHOOL	MANAGEMENI AREA	Cumbernauld	Kirkintilloch	New Kilpatrick	Old Kilpatrick	Dumbarton	Vale of Leven	Helensburgh	Total

VACCINATION.

(Entrants	VI.	` .	Age 8			Age 12		Ag	Age 16			Total	
MAMAGEMENT AREA	-	Rou-	Unvace	Unvaccinated	Rou-	Unvaccinated	inated	Rou- tine	Unvac	Unvaccinated	Rou- tine Cases	Unvac	Unvaccinated	Rou- tine Cases	Unvace	Jnvaccinated
		Exam- ined	Š	0	Exam- ined	° Z	0	Exam- ined	, o Z	0/0/	Exam- ined	No.	90	Exam- ined	. oZ	9.0
Cumbernauld		901	72	6.19	103	9	63-1	62	37	29.7	1			271	174	64.2
Kirkintilloch		296	227	7.97	263	164	62.8	322	061	29.0	33	12	36.3	914	593	64.8
New Kilpatrick		187	120	64.1	142	87	61.2	961	83	42.3	21	9	28.6	546	296	54.2
Old Kilpatrick		9006	720	0.08	928	629	71.0	927	48	51.9	28	-3	46.4	2783	1873	67.3
Dumbarton		305	231	75.7	360	252	0.02	476	299	62.8	80	34	42.5	1221	918	8.99
Vale of Leven		369	295	6.62	327	236	72.1	323	171	52.9	3	2	15.3	1032	704	68.2
Helensburgh		202	901	52.4	142	83	58.4	124	40	32.2	26	9	23-1	494	235	47.6
Total	1	2365	1771	+74.9	2265	1546	*68.2	2430	1301	*53.5	201	73	*36.3	7261	1691	9.49.
		*Increa	*Increase compared with last year —	pared ar —	*Increa	*Increase compared with last year — 6-4%	pared ir —	*Increa	*Increase compared with last year — 1-4%	pared ar —	*Increase compared with last year — 12.0%	with last year —	pared ar —	increa	*increase compared with last year— 4-1"	pared

8.—Special Schools and Classes.

Special Schools—There are three Special Schools in the County—Waverley Park Home, Kirkintilloch; Milton School, Bowling; and High Street School, Dumbarton.

In Waverley Park Home, which is maintained by the West of Scotland Association for the Care of the Feeble-minded, there is at present no pupil from the County.

Milton Special School, which serves the Old Kilpatrick Area, has three classes for Mentally Defectives, with 52 on the roll, one class for Physically Defectives with 8 on the roll, and two classes for Deaf Mutes, with 17 on the roll, a total of 77.

The pupils in the Deaf Mute classes at Milton are drawn from the whole county, except the parishes of Kirkintilloch and Cumbernauld.

High Street School, Dumbarton, which serves the Dumbarton Vale of Leven Areas and Helensburgh Areas, has three classes for Mentally Defectives, with 52 on the roll, and two classes for Physically Defectives, with 25 on the roll, a total of 77.

Special Classes—(a) For Mentally Defective Children—Lairdsland School, Kirkintilloch, with 24 on the roll (two classes).

(b) For Conservation of Vision.—Lairdsland School, Kirkintilloch, with 8 on the roll; Whitecrook School, Clydebank, with 17 on the roll, College Street School, Dumbarton, with 21 on the roll. Total 46.

The following are the tot	als for t	he Cou	inty :-	-			
Mentally Defectives							128
Physically Defectives							33
Deaf Mutes							17
Conservation of Vision					***		46
	Total						
	Total	•••	***			***	224
Number of Physically De by the County Cou Number of Mentally Def by the County Cou Blind Persons in training training borne by th the Local Authority	ective (incil under l ne Coun	Childre	n in In	stitutio	ons pai	d for	13
(a) Glasgow Ro	oyal Bli	nd Asy	lum				4
(b) Edinburgh	Royal E	Blind A	sylum				0
	Total						20
							10000

Medical Inspection.—All the children attending Special Schools were medically examined during the session, as has been done each year for some time past. During the present session 136 children—71 boys and 65 girls—were examined. Of these, 83 were mentally defective and 53 physically defective. Fifty-four of these children were classed as having nutrition below average, while twelve had very bad nutrition. Fifteen showed evidence of ear, nose or throat disease, twenty had defective eyesight, while thirty-eight showed physical deformities, congenital or acquired.

Special Appliances Supplied to Pupils.—During the session the committee agreed to the provision or repair of the following appliances:—

C						Pupils.
Special Boots	***					5
Special Boots a	and Splints					4
Leg Splints and	d Spinal la	cket	wish	A C		1
Ceg opinies and	a shingi 19	cket	WITH .	Arm Cri	itches	1
Special Jacket	***					

9.-Arrangements for Physical Education and Personal Hygiene.

A. Physical Exercises. The arrangements for these remain much the same as in former years. (See Annual Reports, 1914-15, page 72; 1919-20, page 41; 1920-21, page 38; and 1927-28, page 37).

Children for whom exemption from Physical Exercises or Baths was asked were examined by the School Medical Officers and exemption was granted if sufficient reason were found. In addition to these a number of children who were found by the School Medical Officers in the course of routine examination to be suffering from such physical defect as demanded exemption from drill or baths were exempted.

The reasons for exemption were as follows :-

(a) From Drill and Baths :-

	Chorea	and R	heuma	tism	w (whh	endici		.) 20
	Affection				nts			9
	Hernia							2
	Others					+++	+ + +	37
	Т	otal						139
(b)	From Bat	hs On	ly :—					
	Ear Dise	ease			***			4
	Skin Dis	ease			+++			2
	Others							1

Cases kept under Special Observation for Heart Weakness and Other Causes.

During the session 419 cases were kept under special observation because they had defective hearts or some condition frequently associated with cardiac disease. Of this number, 179 were boys and 240 girls. Those with cardiac disease numbered 242 (102 boys and 140 girls), but only 113 children (49 boys and 64 girls) had any symptoms. The commonest symptom was breathlessness, but undue lassitude and pallor also occurred fairly frequently. The remainder seemed quite well and the heart condition was found only on examination. In 46 cases the defect seemed to be congenital, and in 196 cases acquired. Of the congenital cases 22 were boys and 24 were girls; of the acquired cases 80 were boys and 116 were girls. The heart condition in 34 cases was attributed to Rheumatism or Rheumatic Fever alone; in 17 cases to Rheumatism and Scarlet Fever; in 58 cases to Scarlet Fever alone; in 12 cases to Scarlet Fever and Diphtheria; in 25 cases to Diphtheria; in 11 cases to Chorea; in 14 cases to Pneumonia and other causes; and in 25 cases there was no ascertainable cause.

In only 74 cases was a satisfactory family history obtained, and in 25 of these a history of cardiac or rheumatic disease was got; the other 49 were definitely negative.

Of the cases other than cardiac disease kept under observation 28 (15 boys and 13 girls) were either suffering from Chorea, or more commonly, had had it recently. There were also 6 boys and 12 girls kept under observation for other reasons such as recent Scarlet Fever, general ill health, etc.

10 .- Feeding of School Children.

In the Vale of Leven Area eight children were granted a supply of milk, one pint daily, for periods varying from two to five months. In other Areas no milk was granted and no free meals supplied.

Milk-in-Schools Scheme.

I am indebted to the Director of Education for the following details in connection with the Milk-in-Schools Scheme.

The Milk-in-Schools Scheme was introduced into Schools in this County (except in seven rural schools) in April, 1935. Since that date, however, the Scheme has been introduced into Arrochar School.

The milk supplied to schools under the Scheme is Grade "A" T.T. except in two schools in outlying districts—Garelochhead and Rosneath Schools—which are supplied with ordinary milk; the source of supply being approved by the County Medical Officer.

- (a) Total number of pupils taking milk at November, 1937 ... 10,515 (Approx. 44 per cent. of Roll).
- (b) Total number of pupils taking milk at March, 1938 ... 10,141 (Approx. 42 per cent. of Roll).

No pupils were supplied with milk under this Scheme on certificate of School Management Committees, i.e., that the child had been recommended for milk by the School Medical Officer and the parent was in necessitous circumstances.

The total quantity of milk during Session 1937-38 was as follows :-

Grade "A" milk Ordinary Milk		 	 613,046 p 5,429 p	
Tota	al	 	 618,475 p	ints.

Up to date the Special Schools and Classes have not participated in the Milk-in-Schools Scheme, the Committee taking the view that as the pupils in such schools are supplied with meals there is no need for an additional ration of milk being supplied in such cases.

Employment of Children.

Permits under the Children and Young Persons (Scotland) Act, 1932, are now issued by the School Management Committees. New Bye-Laws came into operation during the Session 1933-34. The numbers of children examined by the Medical Inspectors during the year were as follows:—

	Granted.	Refused.	Total.
Cumbernauld	 _	_	_
Kirkintilloch	 43	_	43
New Kilpatrick	 50	_	50
Old Kilpatrick	 154	9	163
Dumbarton	 64	4	68
Vale of Leven	 55	4	59
Helensburgh	 22	_	22
		_	
Total	 388	17	405

Admission of Children to Approved Schools.

During the session 15 children were examined with special regard to their suitability, physically and mentally, for admission to Approved Schools. Of these 14 were committed by the Sheriff to institutions.

11.-Arrangements for Medical Treatment.

See Annual Reports, 1927-28, pages 38, 39 and 40, and 1928-1929, pages 46 to 54.

See also Annual Report for 1935-36 for summary of facilities for treatment in the County.

X-Ray Treatment of Ringworm.

No cases of Ringworm of the scalp were treated by X-Ray epilation during the session.

Ultra-Violet Light Treatment.

In Old Kilpatrick Area (Duntocher Clinic), 20 school children were treated, I for bronchitis, 3 for debility, 5 for malnutrition, I for alopecia areata, and I0 for glands. The total number of attendances was 672 and an improvement was noted in 18 cases.

In the Vale of Leven Area 30 school children were treated, 5 for debility, 10 for bronchial conditions, 4 for glands, three for skin conditions, 3 for rheumatism and 5 for other conditions. The total number of attendances was 836, and an improvement was noted in 21 cases.

In Kirkinti!loch Area 23 school children were treated, 2 for bronchitis, 16 for debility, I for anaemia, I for skin condition, 3 for glands. The total number of attendances was 406, and an improvement was noted in 23 cases.

In Dumbarton Area 29 children were treated; 5 for asthma, 3 for malnutrition, 5 for bronchitis, 4 for adenitis, 2 for general debility, 4 for septic conditions, I for Otitis, I for alopecia areata, and 4 for convalescence. The total number of attendances made was 627 and an improvement was recorded in 26 cases.

ORTHOPAEDIC TREATMENT.

The Orthopaedic Clinics in Clydebank, Kirkintilloch, and Dumbarton, under the care of Miss Morag Galloway, were in full working order during the session, each clinic being open two whole days per week.

The cases treated were as follows :-

Deformity or Disease		debank linic			mbarto Clinic	1		kintillo Clinic	ch	Т	otal	
	Boys	Girls	Total	Boys	Girls	Total	Boys	Girls	Total	Boys	Girls	Tctal
Kyphosis Kyphosis and Scoliosis	13	11	24	5	15	20	11	19	30	29	45	74
Scoliosis	12	3	15	***		6	7		15	19	17	36
Lordosis Kypho-	2	3 2	4	ï	6 3	4	7 2	8	10	5	13	18
Lordosis Chest	3	9	12	7	4	11	1	- 1	2	11	14	25
Deformities Infantile				8	7	15	1	2	3	9	9	18
Paralysis		4	4	2	1	3		2	2	2	7	9
Knock Knees Foot					***	***	***			***		
Deformities Others	12	18	30	11	16	20 18	5	12	17	21	46 17	67 35
Total	48	54	102	38	59	97	28	55	83	114	1 68	282

RESPONSE TO TREATMENT.

Clinic	Good	Fair	Unsatisfactory
Clydebank Dumbarton Kirkintilloch	63 56 49	23 28 30	16 13 4
Total	168	81	33

NUMBER OF TREATMENTS GIVEN.

Clydebank 2321, Dumbarton 2427, Kirkintilloch 1994.
Total 6742.

RESULTS OF REMOVAL OF TONSILS AND/OR ADENOIDS.

			ls and Remov		noids	Ad	Rem	onty oved.	
		Result Satisfactory.	Result Moderately Satisfactory.	Result Unsatisfactory	Total	Result Satisfactory	Result Moderately Satisfactory	Result Unsatisfactory	Total
	Number Percentage	2008 75·8	456 17·2	186 7·0	2650	245 53·8	105 23·0	106 23·2	456
Mouth Breathing	Present before operation Continuing after operation Apparently cured Beginning after operation	1451 71 1380	390 96 294 8	123 75 48 5	1964 242 1722 14	214 12 202 1	87 31 56	82 55 27	383 98 285
Deafness	Present before operation Continuing after operation Apparently cured Beginning after operation	350 50 300 8	132 68 64 4	40 30 10 4	522 148 374 16	170 28 142 5	32 13 19	15 10 5	217 51 166 5
Discharging Ear	Present before operation Continuing after operation Apparently Cured Beginning after operation	259 58 201 16	85 45 40 9	33 20 13 1	377 123 254 26	41 12 29 2	18 5 13	11 8 3 1	70 25 45 4
Discharging Nose	Present before operation Continuing after operation Apparently cured Beginning after operation	730 92 638 18	220 123 97 21	96 87 9 7	1046 302 744 46	130 16 114	63 40 23 5	69 66 3 4	262 122 140 9
Susceptibility to Colds and/or Sore Throats	Present before operation Continuing after operation Apparently cured Beginning after operation	1461 127 1334 10	378 145 233 3	127 102 25 8	1966 374 1592 21	169 19 150	70 40 30	78 71 7 3	317 130 187 4
Enlarged Glands	Present before operation Continuing after operation Apparently cured Beginning after operation	698 62 636 6	381 65 316 8	35 17 18 2	1114 144 970 16	33 10 23	10 4 6	27 20 7 4	70 34 36 4
Rheumatism or Chorea	Present before operation Continuing after operation Apparently cured Beginning after operation	110 39 71 47	73 31 42 34	9 5 4 1	192 75 117 82	10 7 3 2	i i 		11 8 3 5

TREATMENT OF MINOR AILMENTS.

District	Nurse	Number of Children dealt	Total Number of Attendances	Number of Visits to Parents	Number of Visits to Clinics or Schools	Eye Cases	Throat and Nose Cases	Ear Cases	Skin Cases	Others	Attendance at Eye Operation, Dental and X-Ray Clinics
Kirkintilloch, Cumbernauld, Cumbernauld, S. Muirhead Arms, Southern District Condorrat	C. Jeffrey	1084	4556	31	127	158	1	70	780	75	209
New Kilpatrick, Old Kilpatrick (Landward), Cumbernauld, Croy	M.M. Macdonald	1048	3180	130	113	57	31	65	792	103	222
Old Kilpatrick, (Clydebank, Elgin Street, Our Holy Redeemer's)	S. Dougherty	592	2812	41	38	64	56	81	335	56	348
Old Kilpatrick (Radnor Park, Boquhanran, Dalmuir Street Stephen's)	E.S.R. Stevenson	573	1112	90	40	14	4	90	465		265
Dumbarton (Academy, Knox- land, College St., High Street, St. Patrick's)	M. Gilmour	716	1647	2	45	25		50	548	93	274
Vale of Leven (except Renton)	J. Scott	924	2740	71	78	59		95	655	115	258
Dumbarton, (West Bridgend, St. Pat- rick's High, Clerkhill), Helens- burgh, Vale of Leven (Renton)	K. Stevenson	486	2181	131	76	16	4	43	388	35	228
Total		5423	18,228	496	517	393	96	494	3963	477	1804

THROAT, NOSE AND EAR CLINICS.

		Clydebank	×	¥	Kirkintilloch	ch		Dumbarton	no	T	Total	
	School	Pre- School	Total	School	Pre-	Total	School	Pre-	Torra	100	Pre-	1
Number of Children examined Number of Children operated on Attendances with Ambulance Home Visits for After-Care	340	86 63 63 206	426 373 373	146 128 128 128	2007	148		8000	349 276 276		148 123 123	935 797 797
Excision of Tonsils and Adenoids Excision of Tonsils only Excision of Adenoids only Others	37	94 :- :	320	116	28 : :	128	211	3 8/	242	598 598 13 62	350 92 8 23	3130 690 21 85
Discharging Ears Tonsils much enlarged Deafness Obstructed Breathing and Deafness Obstructed Breathing Rhinitis Tonsilitis Enlarged Glands Bronchitis Various Progress definite and rapid Progress retarded Still on books Sent to Hospital Died	33 323 323 323 323 323 323 323 323 323	803 33 33 33 33 33 33 33 33 33 33 33 33 3	444 405 279 279 204 403 372 107 107	120 120	α : i−∞ : nω : i 0 −n : i	10 139 80 80 80 10 10 10 10 10 10 10 10 10 10 10 10 10	23 23 23 23 204 204 223 223 223 116 62 62	33.7	261 244 244 244 244 275 275 275	553 51 30 445 78 396 549 549 10 10 11 10 10 10 10 10 10 10 10 10 10	22 22 22 27 27 27 27 27	75 666 53 35 102 102 102 102 103 103 103 103 103 103 103 103 103 103

DENTAL TREATMENT.

						L.L							
		Anaesthetics	General	35	206	1	1	812	176	139	59	70	1497
		Anae	Local	259	803	428	324	1419	820	504	165	361	5083
tions		cted	No. of Extrac- tions	541	2308	428		6627	2010	1388	563	929	15,205
Extractions		Teeth Extracted	Per- manent	69	373	885	138	972	518	342	09	128	2685
			Tem- porary	472	1935	343	273	5655	1492	1046	503	108	12,520
		Total No. of	Con- served	103	775	586	1053	1347	908	403	315	1430	2169
tment	rved	her	Per- manent	42	396	303	583	367	239	125	159	834	3048
Conservation Treatment	Conserved	by other Treatment	Tem- porary	46	259	208	205	1	9	7	09	248	1034
onservat		Teeth Filled	Per- manent	12	117	72	252	980	099	276	77	328	2774
		Teeth	Tem- porary	т	3	3	13	1	1	1	61	20	19
		Actual	Attend- ances	369	1705	874	1122	2711	2316	1274	575	1934	10,880
eated		Total	Cases	342	1404	580	1026	1522	876	531	367	616	7567
ildren Tr		No. of Emer-	Cases	153	481	145	807	503	188	101	320	764	3462
Number of Children Treated	ses	Actual	Cases Treated routine	189	923	435	219	1019	688	430	47	155	4105
Num	Routine Cases	No. of Cases	ing treat- ment	265	595	418	430	1729	1270	106	127	267	6002
	Ro	1	Cases In- spected	282	719	529	545	3157	1790	1253	175	341	1628
			<u> </u>	:	:	::	::	rick)	:	::	:	::	:
		0000	MANAGEMENT	Cumbernauld (Miss Cassie)	Kirkintilloch (Miss Cassie)	New Kilpatrick (Miss Cassle)	Old Kilpatrick (Dr. Pollock)	Old Kilpatrick (Miss McKendrick)	Dumbarton (Miss Pugh)	Vale of Leven (Miss Pugh)	Vale of Leven (Dr. Pollock)	Helensburgh (Dr. Pollock)	Total

O phthalmic Treatment of School Children,

					SCHOOL		MANAGEMENT	T AREA.				
	Dumb	Dumbarton.	Helen	Helensburgh.	Kirking	Kirkintilloch and Cumbernauld.	New Kilpatrick	New patrick.	Old Kilpatrick	rick	Vale of	f Leven.
	Boys.	Girls.	Boys.	Girls.	Boys.	Girls.	Boys.	Girls.	Boys.	Girls.	Boys.	Girls.
	R. L.	R. L.	R. L.	R. L.	R. L.	R. L.	R. L.	R. L.	R. L.	R. L.	R. L.	R. L.
Defective Vision H.A. treated with M. Spectacles M.A. Mix. A.	37 36 19 20 9 10 11 11	28 29 24 25 7 7 12 13 4 2	2 4 6 3 6 4 8 3 6 4 8	25 22 9 12 6 6 1 1	44 9 8 7	34 35 26 26 8 11 6 5	04400 04400	27770	59 63 10 9 15 15 9 10	58 57 55 54 19 19 24 25 6 7	33 38 14 4 3 3 3 3 4 4 3 3 4 3 4 3 4 3 4 3 4	32 33 18 18 6 7 2 1
Total	78 78	75 76	25 26	42 42	39 40	80 80	12 12	20 20	138 138	162 162	62 62	09 09
Defective Vision too slight to benefit from Spectacles	9	9 9	8 7	9	0	91 91	4	80	21 21	15 15	4	4
Defective Vision treated otherwise	8	9	-	4	01	13 13	2 2	0 0	= =	91 91	5	8
Total Number of Children	87	87	34	52	09	601	8	28	170	193	7.1	19
Re-examinations	611	94	22	30	76	85	15	21	154	195	73	89

Total Number of Children Examined—976. Total Number of Spectacles Supplied—682.

Ophthalmic Treatment of School Children-Continued.

Dumbarton						SCHC	OOL MAN	SCHOOL MANAGEMENT AREA.	T AREA.				
Boys. Girls. Boy	Complications.	no.	mbarton.	Helen	sburgh.	Kirkintill	loch and srnauld.	Kilpat	rick.	Kilpatr	d ick.	Vale of Leven.	Leven.
gens 42 28 0 1 5 15 2 1 7 56 1 8 13 18 18 5 7 56 1 8 1 8 1 8 1 8 1 8 1 8 1 8 1 8 1 8 1		Boy		Boys.	Girls.	Boys.	Girls.	Boys.	Girls.	Boys.	Girls.	Boys.	Girls.
gens 40 00 0 0 0 0 0 0 0 0 0 0 0 0 0 0 0		-	2	0	-	5	15	2	-	7	7	2	10
gens 42 28 14 18 13 18 5 7 56 realizable line 1		_	0	0	0	0	0	0	0	0	0	0	-;
a 6 7 0 6 7 1			28	14	81	-3		2	7	56	65	29	26
a :: 1		-	0		:	***	***	***	644	7	0	-	0
4 - 2 - 3 - 1 : : : : : : : : : : : : : : : : : :	tis	P								,			
		-	2	0	_	4	-	0	0	7	6	-	-
		9	7	-	2	m	6	0	-	9.	0.1	***	***
				***	***	0	-	***		_	0	:	
			:		***	***	****	***	***	***	***	0	-
- : : · · · · · · · · · · · · · · · · ·		0	-			0		***	***		***	***	:
phy		-	0	***		-	0	***	***	****	:	***	***
Oliferans	унд		***	***	***			***		-,	00		
Oliferans			***	***		:	****	****	::	3	0		
	****		-	****		0		****	***		:	-	0
			***	***			***	***	:	_	0	: "	
	444		***	****	:	***	:	***		***	***	0	-
		_		***	***		0			***		***	***

REPORT BY SCHOOL NURSES.

District	Nurse	Number of Children Examined	Total Number of Inspections	Number of Visits to Parents or Schools	Vermin or Nits on Head	Vermin or Nits on Body	Vermin Suspected	Unsatisfactory Clothing	Unsatisfactory Footgear	Others
Kirkintilloch, Cumbernauld (Cumbernauld, S. Muirhead Arms, Southern District, Condorrat)	C. Jeffrey	252	950	50	133	ı	79	39		
New Kilpatrick, Old Kilpatrick (Land- ward), Cumber- nauld (Croy)	M.M. Macdonald	293	1767	240	257	3	21	39	1	2
Old Kilpatrick, (Clydebank, Elgin Street, Our Holy Redeemer's)	S. Dougherty	310	1288	49	103		138	18		51
Old Kilpatrick, (Radnor Park, Boquhanran, Dalmuir St. Stephens)	E.S.R. Stevenson	261	994	110	188		229			15
Dumbarton (Academy, Knox- land, College St., High Street, St. Patrick's)	M. Gilmour	267	1287	78	236	14	5	-	1	22
Vale of Leven (except Renton)	J. Scort	392	1593	148	339	40	30	23		7
Dumbarton (West Bridgend, St. Patrick's High, Clerkhill), Vale of Leven (Renton), Helensburgh	K. Stevenson	503	1637	107	408	9	33	12	4	37
Total		2278	9516	782	1664	67	535	132	6	134

INDEX.

							1	rage
Preface	***	***		***	***	***	***	3
Administration						***	***	7
Approved Schools, Ad		Child	ren to			***	***	39
Average Heights and								lla
Cleanliness of Head ar			***		***	***	12, 13	3, 14
Clothing, Sufficiency o						***	***	10
Co-ordination with Pu	blic Healt	h Serv	ice		***	***	***	7
Defects—								
Dental							16	5, 44
Hearing								23
Mental								25
Speech								24
Visual								22a
Deformities								31
Diseases of—		***				200		
Ears								22
Eyes (external)								21
Heart and Circula	tion						***	26
Lungs					***		***	27
			***			***	***	20
Lymphatic Glands	***	***				***		28
Nervous System						***	17	
Nose						***	17	-
Skin				***	***		***	14a
Throat	Chili					***	***	18
Employment of School		***		***		***	***	38
Feeding of School Chil						***	***	38
Footgear, Sufficiency of						***	***	11
Heart Weakness, Chil			om					37
Infectious or Contagio	us Disease	es						32
								5
Medical Treatment, Ai	rrangemen	ts for						39
Medical Treatment at	Clinics						42	2, 43
Milk in Schools Schem	ne							38
Number of Schools								6
Number of School Ch	ildren							6
Number of School Ch								9
Number of Special Vis								7
Nurses, Reports by								47
Nutrition								15
Ophthalmic Treatment							45	
Orthopaedic Treatmen				***				40
Other Diseases and D			***					33
Parents present at Ins						***	***	8
							***	37
Personal Hygiene		ildaan			***	***	***	
Physical Education of		Haren	***				***	37
Previous Illnesses		· · ·		n	***	***		34
Results of Ear, Nose	and Ihroa	t Irea	tment-	-Kepor	-£	***		41
Rickets					***	***	***	30
Ringworm, X-Ray Tre						***	***	39
Sanitary Condition of						***	***	7
Special Appliances Sup								36
Special Schools and C	asses				***	***		36
Spectacles Supplied				***				45
Tuberculosis (Non-Pul			***		***		***	29
Ultra-Violet Light Tre								39
Vaccinations								35
Visual Acuity					***			22a

