Contributors

Coatbridge (Scotland). Burgh Council.

Publication/Creation

1965

Persistent URL

https://wellcomecollection.org/works/t5kd9q46

License and attribution

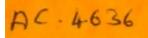
You have permission to make copies of this work under a Creative Commons, Attribution license.

This licence permits unrestricted use, distribution, and reproduction in any medium, provided the original author and source are credited. See the Legal Code for further information.

Image source should be attributed as specified in the full catalogue record. If no source is given the image should be attributed to Wellcome Collection.




Wellcome Collection 183 Euston Road London NW1 2BE UK T +44 (0)20 7611 8722 E library@wellcomecollection.org https://wellcomecollection.org



ii

H

Burgh of Coatbridge



T


REPORT

of the

Medical Officer of Health

for the

Year 1965



Burgh of Coatbridge

REPORT

of the

Medical Officer of Health

for the

Year 1965

John Williamson (Printers) Ltd., 54 Sunnyside Road, Coatbridge

CLINICS.

CHILD WELFARE CLINICS.

MONDAY	TOWNHEAD CLINIC, LOMOND ROAD	2-4 p.m.
TUESDAY	PUBLIC HEALTH DEPT., MAIN STREET	2-4 p.m.
WEDNESDAY	PUBLIC HEALTH DEPT., MAIN STREET	2-4 p.m.
THURSDAY	KIRKWOOD CLINIC, CRAIGEND DRIVE	2—4 p.m.
FRIDAY	ROSEHALL CLINIC, WHIFFLET STREET	2-4 p.m.

ANTE-NATAL CLINICS.

Domiciliary Midwifery.

TUESDAY	PUBLIC HEALTH DEPT., MAIN STREET 10 a.m12 n Jon	
TUESDAY	KIRKWOOD CLINIC, CRAIGEND DRIVE 2-4 p.m.	
WEDNESDAY	ROSEHALL CLINIC, WHIFFLET STREET 2-4 p.m.	
THURSDAY	TOWNHEAD CLINIC, LOMOND ROAD 2-4 p.m.	

ANTE AND POST-NATAL CLINICS.

Regional Hospital Board.

MONDAY	KIRKWOOD CLINIC, CRAIGEND DRIVE 2-4	p.m.
WEDNESDAY	PUBLIC HEALTH DEPT., MAIN STREET 9 a.m	-12 noon
FRIDAY	PUBLIC HEALTH DEPT., MAIN STREET 2-4	p.m.

ARTIFICIAL SUNLIGHT CLINICS. (By Appointment)

TUESDAY	 PUBLIC	HEALTH	DEPT.,	MAIN	STREET	2-4 p.m.
FRIDAY	 PUBLIC	HEALTH	DEPT.,	MAIN	STREET	2-4 p.m.

CHIROPODY CLINICS. (By Appointment).

MONDAY	 PUBLIC	HEALTH	DEPT.,	MAIN	STREET	9 a.m.—12 noon
TUESDAY	 PUBLIC	HEALTH	DEPT.,	MAIN	STREET	and
THURSDAY						anu
		HEALTH				2 p.m.—5 p.m.

T.B. CONTACT AND B.C.G. CLINICS. (By Appointment.)

SECOND AND THIRD FRIDAY OF EACH MONTH—PUBLIC HEALTH DEPT., MAIN STREET, 9-30 a.m.

VITAL STATISTICS.

SUMMARY OF VITAL STATISTICS, 1965.

Area				4005 acres.
Population	(Mid 1965)			54,249
Inhabited hous	ses	at 31	/12/65	14,984

·	No. Regd. in Area	No. co for usual	Rate per 1000 of Est. Pop.		
Repercent	III Area	Both Sexes	М.	F.	Both Sexes
Live Births	993	1189	623	566	21.9
Live Births (Illegitimate)	19	43	23	20	3.6 (1)
Still Births	3	29	12	17	24 (2)
Marriages	416		214	227	7.7
Deaths	505	551	314	237	10.2 (*)
Tuberculosis (All forms)		4	4		0.07
Tuberculosis	discourses as	June 1 ago 18		1. 1. 1. 1. 1. 1. 1. 1. 1. 1. 1. 1. 1. 1	Longia ad part
(Resp. System)		4	4	-	0.07
Children aged— Under One Year	10 10 20 DI	36	21	15	30 (3)
Under 4 Weeks	_	23	14	9	19 (3)
Deaths from Acci- dents in the home	12 10 32	11	5	6	0,20
Deaths from Road		tunity.	ALC: N	1.0180	A 1989
Transport Accidents		5	5	_	0.09
	1		1	1	1

⁽¹⁾. Per 100 live births.

(2). Per 1000 total births (including still-births).

(³). Per 1000 live births.

(*) Rate adjusted for Age and Sex Distribution-12.4.

DEATHS FROM NON-INFECTIOUS DISEASES.

i i i i i i i i i i i i i i i i i i i			No.	Rate per 1000 of Population
Heart Disease		 	 206	3.71
Circulatory Diseases		 	 23	0.41
Bronchitis		 	 24	0.43
Destates Diseases		 	 7	0.13
C - Leel II comerchage		 	 71	1.23
Malignant Neoplasms .		 	 101	1.82
Diseases of Nervous System	n	 	 7	0.13
DI-Later Malliture		 	 4	0.07
NY _ L _ L L L		 	 4	0.07

YEAR	MALES	FEMALES	TOTAL
1955	13	1	14
1956	17	1	18
1957	15	Hereiterber Dieben	15
1958	23	3	26
1959	16	4	20
1960	19	_	19
1961	24	4	28
1962	19	2	21
1963	26	4	30
1964	29	2	31
1965	23	4	27

DEATHS FROM LUNG CANCER.

MATERNITY AND CHILD WELFARE

STILL-BIRTHS.

3 still-births were registered under the Registration of Stillbirths (Scotland) Act, 1938 as having occurred within the Burgh, and of this 3, 2 were transferred out, and the probable cause of death of the remainder is shown in the accompanying table.

CAUSE OR PROBABLE CAUSE OF STILL-BIRTH.

Atelectasis, Prematurity.... 1

INFANT MORTALITY.

The number of deaths of children under one year was 36— 21 males and 15 females—giving an infant mortality rate of 30, which compares with the figure of 23 for the whole of Scotland. 23 of the total deaths occurred in children under 4 weeks old

DEATHS OF CHILDREN UNDER ONE YEAR.

Year	Number of Deaths	Rate per 1,000 of Live Births
1954	38	33
1955	48	38
1956	43	34
1957	48	36
1958	32	23
1959	31	23
1960	44	32
1961	37	27
1962	45	32
1963	49	35
1964	41	32
1965	36	30

The chief causes of death of children under one year were:-Congenital malformations, 13; Birth Injury and Atelectasis, 8; Pneumonia, 7; Immaturity, 3; Meningococcal Infections, 1; Infections of the Newborn, 3.

DEATHS OF CHILDREN BETWEEN ONE AND FIVE YEARS.

Causes	N	umber	of Deaths.
Non-Meningococcal Meningitis Disease of the Nervous System			1
Pneumonia			1
Nephritis and Nephrosis			1
Accidents in the Home		****	1

. 2101

MATERNAL MORTALITY.

There were no deaths attributable to puerperal causes.

The Table below indicates the figures for the past ten years.

1956	0	0.0
1957	2	1.9
1958	0	0.0
1959	1	0.75
1960	1	0.72
1961	0	0.0
1962	0	0.0
1963	0	0.0
1964	0	0.0
1965	0	0.0

LOCAL HEALTH AUTHORITY FUNCTIONS *

CARE OF MOTHERS AND YOUNG CHILDREN.

All Child Welfare and Ante-and-Post-Natal Clinics are staffed by Local Health Authority Nirsung Personnel, Bellshill Maternity Hospital supplying medical staff for Regional Hospital Board Ante-Natal and Post-Natal Clinics.

10,857 children attended the Child Welfare Clinics during the year and of this number 701 children born in 1965 attended the Clinics for the first time during the year.

An "At Risk" Register has been maintained during the year, the Health Visitors being responsible for the placing of names on the Register and a Medical Officer for assessing the children at intervals. At the end of the year there were 342 children on the Register all receiving special supervision.

Ascertainment of Deafness.

Elementary screening of cases of suspected deafness is carried out in Clinics and in the home by a Medical Officer and Health Visiting personnel who have been trained in these principles.

Welfare Foods.

Welfare Foods, i.e., National Dried Milk, Cod Liver Oil, Orange Juice and Vitamin Tablets are distributed daily from the Health Department, Main Street, and during Clinic Sessions at the other Clinics.

Issues in 1965 are as tabulated in the following table:-

155ues III	190.	are as ta	ouraced in the	Tonowing t	aute.
	Nat	t. Dr. Milk	Cod Liver Oil	A. & D. Tabs	
		(Tins)	(Bottles)	(Packets)	(Bottles)
January		432	306	54	1023
February		- 336	256	24	948
March		336	225	30	972
April		304	172	24	1018
May		412	246	24	-1315
June		325	178	15	1164
July		410	162	26	1286
August		295	168	11	1099
September		260	198	22	999
October		321	365	35	1414
November		245	253	27	978
December		231	222	17	974
		3907	2751	309	13190

The uptake of the above items continues to fall except Orange Juice, issues of which are slightly increased.

MIDWIFERY.

Domiciliary full-time Midwifery Services obtain in the Burgh with an establishment of 4 Midwives who practice from their own homes.

All of the midwives have been trained in the use of Gas and Air Analgesia and Pethidine, and 4 sets of Minnitt Analgesia Apparatus have been available for use throughout the year. All the midwives have been trained in the administration of Trilene.

During the year 104 Maternity Outfits have been issued.

MIDWIVES (SCOTLAND) ACT, 1951.

No emergencies were attended by Medical Practitioners.

GENERAL REPORT ON THE WORKING OF THE ACT.

The Services under Section 23 of the National Health Service (Scotland) Act, 1947, have functioned satisfactorily during the year and there are no points of importance to remark on.

HEALTH VISITING.

9 Health Visitors were employed in the Service during the year. The Health Visitors staff the Child Welfare Clinics, the Ante-natal Clinics conducted by the Regional Hospital Board, and attend the Tuberculosis Sessions. They also staff, in rotation, the Artificial Sunlight Clinics held at the Health Department. For the purpose of Health Visiting the town is divided into districts for each of which one Health Visitor is responsible.

HOME NURSING.

This Service provided under Section 25 of the National Health Service (Scotland) Act, 1947, was fulfilled by contract with the Local Branch of the District Nursing Association until April when the Home Nursing Service became directly employed by the Burgh of Coatbrdge. Seven full-time District Nurses were employed in the Coatbrdge Area durng the year. The following Table indicates the main type of cases treated by Home Nurses during the year, many of whom would have requi ed hospital treatment except for the existence of this Service.

TABLE.

Accidents			 	 29
Anaemia			 	 158
Cancer			 	 26
Cerebral 1	Haemon	rhage	 	 39
Diabetes			 	 14
Gynaecolo	~ ~		 	 8
Varicose 1			 	 15
Rheumatis			 	 12
Streptomy	cin		 	 14
Senility			 	 5
Miscellane	eous		 	 281

DOMESTIC HELP.

This Service, administered by the Welfare Department on behalf of the Health Department, was maintained to the Community during the year. As in previous years, the chief beneficiaries were the elderly of the Community.

HOME HELP SERVICE.

	Aged 65 or Aged under 65 on 1st visit in 1965					
	over on 1st visit in 1964	Chronic Sick	Mentally dis- ordered	Mater- nity	Others	Τοται
Numero or	(1)	(2)	(3)	(4)	(5)	(6)
NUMBER OF CASES	293	53	2	5	29	382

		Whole- time (1)	Part- time (2)	Whole-time equivalent of whole-time plus part-time (3)	Vacancies which would be filled immediately if staff were available (4)
	Organisers	1	-	1	-
Home Hel	ps Male	-	1	.5	
	Female	-	215	70.37	- K
Night attenders:	Male		-	2	
	Female	-		-	2 - 3
TOTAL		1	216	70.87	1 5 5

HOME HELPS.

VACCINATION AND IMMUNISATION.

Facilities for vaccination against Smallpox and Immunisation against Diphtheria, Whooping Cough and Tetanus are available at the Child Welfare Clinics held in the Health Department, Main Street, at Townhead Clinic. Lomond Road, Kirkwood Clinic, Craigend Drive, and Rosehall Clinic, Whifflet, and a reminder in the form of a birthday card is sent to each child not immunised at his/her first birthday, while Health Visitors at their visits continue to stress the necessity of maintaining a high standard of immunisation amongst the population at risk. During the year 925 children were immunised against Diphtheria, etc., and 702 received maintenance inoculations, of these 769 and 647 were inoculated at the Welfare Centres.

385 persons received Primary Vaccination agaitst smallpox during the year and of this number 307 received inoculations at the Child Welfare Clinics, while 203 persons received maintenance inoculations.

Age groupings are as tabulated in the following tables:-

PRIMARY VACCINATION OR IMMUNISATION. Return for period 1st January, 1965 to 31st December, 1965.

	Diphtheria	Tetanus (g)	326	351	32	21	14	17	4	2
ion against-	Diphtheria Diphtheria and and and	(f)	1	5	5	3	5	61	69	10
immunisat	Diphtheria and	(<i>e</i>)	I	1	1	I	1	I	1	1
ccination of	Dartiseis	(d)	1	1	1	I	1	1	1	I
f primary va	Tatonus	(c)	1	1	h	1	I	1	1	I
ull course of	Dinhtharia	(b)	1	1	1	1	I	1	1	
ted a fi		Total	5	162	144	26	00	6	4	27
Number who have completed a full course of primary vaccination or immunisation against-	XC	" Not examined " Total	1	25	23	4	1	1	1	3
umber who	Smallpox (a)	" No Takes"		9	7	1	2	1	1	1
N		" Takes"	5	131	114	21	5	7	3	23
	Vern or	BIRTH	1965	1964	1963	1962	1961	1960	1959	1958 or earlier

MAINTENANCE INOCULATIONS. Return for period 1st January, 1965 to 31st December, 1965.

lines all	Pertussis Diphtheria	and Tetanus (g)	1	73 -	214	10	9	28	12	3	1	3	1
	H	(f)	1	1	1	1	17	272	41	4	1	I	1
ainst	Diphtheria and	(e)	1	I	1	1	I	1	10	4	2	1	,
ulations aga	Pertussis	(p)	1	1	1	1	I	I	1	1	1	1	1
nance inoc	Tetanus	(c)	1	1	1	1	1	1	I	Γ	1	1	1
Number receiving maintenance inoculations against	Diphtheria	(q)	1	1	1	1	1	1	1	1	1		I
er rece		Total	1	1	1	1	5	3	2	5	2	2	203
Numb	XC	" Not Examined"	I	1	1	1	I	I	1	1	I	1	61
	Smallpox (a)	" No Takes"	1	1	1	1	1	1	1	1	1	1	31
	0.700	" Takes	1	1	I	1	3	2	1	5	1	1	III
	YEAR OF	DIKIH	1965	1964	1963	1962	1961	1960	1959	1958	1957	1956	1955 or earlier

POLIOMELYTIS.

Vaccination against Poliomyelitis continued to be available at the Child Welfare Clinics and from General Practitioners.

During the year the oral type of vaccine was used exclusively, 881 persons completing a course of three doses and 612 receiving a fourth dose, and of these, 706 and 508 respectively were carried out by Local Authority Personnel.

At the end of the year approximately 52% of children born in 1964 had completed a course of immunisation against Poliomyelitis.

ARTIFICIAL SUNLIGHT CLINIC.

Two afternoon sessions of the Artificial Sunlight Clinic are held each week under the supervision of a Health Visitor. Patients attending these clinics are referred by the General Medical Practitioners, from the Child Welfare Centres or School Medical Clinics. During the year, 96 first visits and 1184 re-visits were made. Patients attended chiefly for rheumatic conditions, arthritis, fibrositis, general debility and sub-standard physical states.

EPILEPTICS AND SPASTICS.

Where Epileptics and Spastics come to the notice of the Health Department, the Health Visitor concerned maintains observation, depending on the individual case, the Welfare Department being introduced where necessary.

PREVENTION OF ILLNESS, CARE AND AFTER-CARE. TUBERCULOSIS.

15 cases of respiratory and 1 case of non-respiratory tuber culosis were notified during the year, of which 14 and 1 respectively were confirmed.

The death rate from respiratory tuberculosis was 0.07 per thousand, which compares with the figure of 0.09 per thousand for 1964. the preliminary figure for the whole of Scotland being—0.06 per thousand.

The bed state remained satisfactory throughout the year, the waiting time being nil.

11 families in which one or more members were suffering from the disease were re-housed during the year.

A contact clinic was held twice per month throughout the year, the attendance being as follows:—

First Visits	 	 	 103
Re-Visits	 	 	 328

GROUP			rculin		ative		Vaccinated during 1965	
	GROUP	(M)	(F)	(M)	(F)	(M)	(F)	
(1)	Nurses	2	36	-	-	-	-	
(2)	Medical Students	-	_	-	_	-	-	
(3)	Contacts	55	61	53	61	53	60	
(4)	Special Groups not included in (1) to (3) above :—	0173	EVERE	10	1091	CON		
	(a) School leavers	556	542	479	475	475	473	
	(b) New born babies (c) Students	59	41	49	36	49	35	
(5)	Others	_	2	-	2		-	

B.C.G. Vaccination, 1965.

CHIROPODY.

From January 1965 until August 1965 a morning and afternoon session was held on Mondays, Tuesdays, Thursdays and Fridays. On 30th August, 1965 a full time Chiropody Service was put into operation and a fully qualified Chiropodist was engaged to carry out this Clinic. Treatment is free and by appointment only.

During the year 2399 treatment were given, 512 males and 1887 females.

HEALTH EDUCATION.

The Scottish Council for Health Education continued to give valuable assistance during the year in the form of lectures, leaflets and pamphlets, while Health Visitors take every opportunity of stressing measures for the prevention of accidents, especially in the home.

VENEREAL DISEASE.

The Clinic at Coathill Hospital for the treament of Venereal Disease ceased to function on 28th February, 1965. The Clinic is now held at Oak Lodge, Hamilton. Dr. Leslie E. Hamilton, Consultant Venereologist, has supplied the following information of the work of his Department so far as Coatbridge patients are concerned, for the year 1965.

NEW CASES.			MALES	FEMALES
Syphilis			-	_
Gonorrhoea			7	4
Non-specific Urethritis			-	-
Other venereal conditions			-	-
Non-venereal conditions			.4	3
TOTAL ATTENDANCES				
New Cases			11	7
Total attendances a	t Oak	Lodge	44	7

CONTROL OF INFECTIOUS DISEASES.

During the year 220 cases of infectious diseases (excluding tuberculosis) were notified. This figure shows a decrease of 18 on the figure for 1964, due to the drop in the number of cases of Cerebro-Spinal Fever and Dysentery notified throughout the year.

Details of the major incidence of infectious diseases are as follows:—

CEREBRO-SPINAL FEVER. 11 cases were notified, all of which were removed to hospital. 2 deaths occurred.

DYSENTERY. 8 cases were notified, all of which were removed to hospital. No deaths occurred.

PNEUMONIA. 180 cases were notified, all of which were removed to hospital. 19 deaths occurred.

SCARLET FEVER. 8 cases were notified, 5 being removed to hospital. No deaths occurred.

WHOOPING COUGH. 9 cases were notified, none of which were removed to hospital. No deaths occurred.

MENTAL HEALTH.

The undernoted tables give details of patients in or admitted to Hartwood Hospital during the year.:--

Details of Informal Patients for year ended, 31-12-65.

			Μ.	F.	Total.
Resident at 31-12-64			 70	36	106
Direct admissions sind	ce		 42	58	100
Transferred from Deta	ained H	Roll	 3	4	7
			115	98	213
Discharged since			 38	56	94
Died			 9	8	17
Total at 31-12-65			 68	34	102

Details of Detained Pa	atients	for yea	r ende	d 31-12-	65.	
				M.	F.	Total.
Total at 31-12-64				29	3	32
Admissions since				7	9	16
				36	12	48
Discharged since				4	5	9
To Informal Roll		1		3	4	7
Died				0	1	1
Total at 31-12-65				29	2	31

The following table gives details of patients under Guardianship or Informal Care as at the end of 1965:—

		Mental I	Defectives	Menta	lly ill
		M.	F.	M.	F.
	(1)	(2)	(3)	(4)	(5)
1.	No. of patients under statutory guardianship for whom the authority are "local health authority concerned" (whether resident in or outside the auth- ority's area)	6	1		
2.	No. of patients included in 1. under the guardianship of the authority	1	00 <u>1</u> 08		
3.	No. of patients included in 1. resident outside the area of the authority	2	-	-	
4.	No. of persons in the area who are not under guardianship but are receiving regular visits from the authority's staff	81	68	2	4

	Visits in respect of	Medical Officers	Health Visitors	Mental Welfare Officers
81	(1)	(2)	(3)	(4)
1.	Mental defectives under guard- ianship	9	15	30
2.	Mental defectives under informal supervision	28	266	144
3.	Mentally ill under guardianship	2	28	4
4.	Mentally ill under informal care	1	3	18

The following table indicates the number of visits and types of case visited by Local Health Authority staff during the year:—

The Senior Occupational Centre for Mental Defectives continues to function at Rosehall Institute, Coatbridge. This Centre, catering for both sexes, is open daily from Monday to Friday inclusive, from 10 a.m. until 3 p.m., the average daily attendance being 25.

WORK UNDER NURSERIES AND CHILD MINDERS' REGULATION ACT, 1948.

No applications were received and no Certificates are in force under this Act.

SCHOOL HEALTH SERVICE.

In the Burgh of Coatbridge, the School Health Services are administered and carried out by the Lanarkshire County Council in terms of their duties under the Education Act.

FOOD SUPPLY.

Details of the work done, with reference to the supply of milk ice cream, meat and other foods, are to be found in the Sanitary Inspector's Report. No medical examinations of Trade Employees were carried out under the Ice Cream (Scotland) Regulations, 1948.

FOOD HYGIENE.

Inspection of food premises was continued throughout the year and advice given where necessary by the Sanitary Inspector's Staff. Information re the proper conditions for Food Hygiene was brought to the notice of the public by means of posters, etc., during the year.

FOOD POISONING.

No outbreak of food poisoning was reported during the year.

NUTRITION.

Health Visitors, during home visits and Clinics, continued to be the chief medium for the spread of knowledge on this subject. Their efforts have been supplemented by posters, pamphlets and food demonstrations.

NATIONAL ASSISTANCE ACT.

The Local Authority maintains three homes for elderly people at Merrystone House, Woodside House and Kenilworth House. No special medical supervision is maintained by the Local Authority, each resident consulting his/her own doctor as required.

There are no other homes in the area under Section 37 of the Act. No action was necessary inder Sections 47, 48 or 50 of the Act.

NURSING HOMES REGISTRATION. (SCOTLAND) ACT, 1938.

No action was necessary under this Act and no Certificates are in force.

GENERAL SANITATION,

WATER SUPPLY.

Water is supplied to the Burgh by the Airdrie, Coatbridge and District Water Board. The supply of water has been ample for the needs of the town. Periodic examination of the water has proved it fit at all times for human consumption.

PUBLIC BATHS.

Samples of water taken at regular intervals throughout the year have all proved satisfactory.

SUPERANNUATION.

86 persons, 51 males and 35 females, were medically examined for the purpose of Superannuation.

NOISE ABATEMENT.

No action was taken under this Act during the year.

Ante-natal and Post-natal Clinics in Local Authority Premises.

		Nu	mber of won	Number of women who attended		Number	of session	Number of sessions held by	reight Solor	
		During the year	During Included in the year who were new cases	P P	Medical Midwife Officer only	Midwife only	G.P.	Hospital Me Staff	edical	Hospital Medical Total number Staff of sessions
		(1)	(2)	booked cases (3)	(4)	(2)	(9)	(1)	bred	(8)
1.	. For ante-natal examination	978	693		~1	208		142		350
5	2. For post-natal examination	446	361		1	1		142		142
					RHEIM	Numtatte	per of wor nded duri year	Number of women who attended during the year	Nu	Number of attendances
3.	3. At mothercraft classes				:		69			69

Premises.
P.
L
S
Ŧ
-
V
-
3
Coc
H
E.
50
iics
-
0
1000
e
1
T.
G
5
2
-
P
hild
-
0

by:	Total number of sessions in	columns 4 to / (8)	253
Number of sessions held by:	Hospital Medical Staff	(1)	
Numbe	G.P.	(9)	1
	Health Visitor	(5)	
1	Medical Officer	(4)	253
L	Born in 1960	(4)	696
Number of children who attended once or more often during the year	Born in 1965 Born in 1964 Born 1961-63 Born in 1960 Medical Officer	(3)	626
nber of childrer se or more ofter 1	Born in 1964	(2)	725
Nur ong	Born in 1965	(1)	701

SERVICES IN THE HOME.

Health and Tuberculosis Visiting.

1. Number of home visits and cases.

VISITED BY HEALTH VISITORS	Number of cases (1)	Number of visits (2)
1. Expectant Mothers	189	300
2. Children born in 1965	1192	8664
3. Children Born in 1964	1283	4509
4. Children Born 1960-63	2115	4410
5. School Children	-	-
6. (a) Persons aged 65 and over	34	128
(b) Persons included above who were visited at the special request of a general practitioner or hospital	_	-
7. (a) Mental Health: care and aftercare	109	312
(b) Persons included above who were visited at the special request of a general practitioner or hospital	L	-
8. (a) Other hospital aftercare	247	431
(b) Persons included above who were		
visited at the special request of a general practitioner or hospital	175	350
9. Tuberculous households	76	549
10. Other infectious diseases	-	-
11. Other	223	449

2. Total attendances by Health and Tuberculosis Visitors at-

Local Health Authority Clinics	615
Hospital Units (Ante-natal)	284
School Health Service Clinics, etc	-
G.P. Surgeries	
Chest Clinics	104

Home Nursing.

		Number of cases (1)	Number of visits (2)
1.	Total number of persons nursed during the year	601	19690
2.	Number aged under 5 at first visit in 1965	8	74
3.	Number aged 65 or over at first visit in 1965	251	11938

	_
	•
5	
-	٩.
2	e
hands	-
-	÷.
1.7	
100	
LT	÷.
_	۰.
-	× .
-	2
-	•
0	
1	2
100	
	2
	3
. James	•
-	2
-	
2	е.
-	ч.
100	
2	4
-	2
-	
2	
1000	
-	π.
-	ч.
-	
	2
1	
_	۰.
	- i
-	2
1)
	۴.
- here	- i
-	
2	
1	-
-	
1	0
OU	
100	
1000	

(i) Total number of births occurring in the area during the year-that is before correction for mother's residence:--

TOTAL-438. LIVE BIRTHS-435. STILL BIRTHS-3.

- Total number of births in (i) occurring in institutions including private maternity homes-346. (ii)
 - Number of births in (i) occurring at home:--(iii)

LIVE—91. STILL—1. TOTAL—92. (iv) Number of births in (iii) classified to show nature of attendance at birth:—

has dilad	of the second		other faits		-
Ises	Total	(9)	17	15	92
Other Domiciliary cases	All other cases	(5)		6	6
Other	Without Dr. or Midwife	(4)	-guiand	6	6
with under (2) of the alth Service Act, 1947	Dr. engaged and not present at confinement	(3)	59	1	59
Cases dealt with under Section 23 (2) of the National Health Service (Scotland) Act, 1947	Dr. engaged and present at confinement	(2)	18	1	18
		(1)	Midwives employed by the Authority (in- cluding those engaged on a fee per case basis)	Other cases not classified above	TOTALS

in	
9	
1965.	
-	
TO	
1	
4	
2	
E	
2	
F	10
27	
H	1
RETURNS,	
. 7	- 1
-	-
<	
0	
-	
-	
-STATISTICAL	
5	
-	1
-	
~	
-	
-	12
S	
1	1.3
5	
T	
5	
0	
-	
2	
0	
~	1
-	1
E	
TUBERCULOSIS	
E	
-	
F	

PART 1.-RESPIRATORY TUBERCULOSIS.

I.--Number of Cases formally notified for the first time or regarded as notified from 1st January, 1965 to 31st December, 1965.

ards Total	11	4	15
ards	1		
Upw	1		1
65	9		9
55	1	1	1
45	1	L	1
35	1	2	3
25	1	1.01	2
15	1	1	1
5	1	1	1
1	1	1	I
			1
			1
			Total
	Males	Females	-
	5 15 25 35 45 55	$\begin{array}{c ccccccccccccccccccccccccccccccccccc$	$\begin{array}{c ccccccccccccccccccccccccccccccccccc$

respiratory tuberculosis	
active	
from	г.
suffering	g the yea
be	Irin
to	du
confirmed	
Cases	
of	
IINumber	

	1		1	
	Total	11	8	14
	65 upwards	1	-	1
	55- 65	9	1	9
	45- 55	1	1	1
OUPS.	35- 45	1	I	1
AGE-GROUPS.	25-	1	1	2
	15-25	1	1	2
	5- 15	1	1	1
	1-5	1		1
	Under 1			1
				1
				1
				Total
		Males	Females	

I

ł

Note	Males Under 15 years	Females —	Totals 1	
	5 years			
AGE GROUPS	15 and under 45 2	1	3	
	45 and over 4	. 1	5	
	Total 7	2	6	

III.--Number of new cases in Table 2 admitted to Hospital for tuberculosis treatment for the first time during the year. 27

Sanatoria of Warus III other riospitais reserved for the deaminant of the tubertant		Hospital on December 31		2 	5 2 1	9 16
וחו חוב וו במחווביות		during year	2 1	10 6	10	- 30
rais reserved a	Admitted	during year	2 1	8	15 3	36
rdsorr ranno m	In Hosnital	on January 1	11	3	8 1	19
IA UT WATUS I		Sex	Male Female	Male Female	Male	
Sanator		AGE GROUPS	Under 15 years	15-44	45 and over	Total

IV.--Number of patients admitted to, discharged from or dying in Tuberculosis Hospitals, Sanatoria or wards in other Hospitals reserved for the treatment of the tuberculous. HOSPITAL ADMISSIONS AND DISCHARGES (RESPIRATORY TUBERCULOSIS).

V.--Number of patients dying from respiratory tuberculosis in Hospital accommodation other than that reserved for tuberculous patients

NIL.

....

....

	٠
71	٦.
	4
-	•
70	5
RERCT LOST	1
-	
0)
-	2
1	
1000	•
-	ς.
-)
0	1
~	
-	
100	20
T	1
~	٩.
-	13
-	
-	
-	
-	1
-	
1.00	
2	4
-	1
	4
\sim	2
	۰.
-	١.
-	
-	
-	4
	31
-	4
-	2
-	1
	2
_	٩.
0	
-	٩.
TP	٩.
Ο.	4
1-	١.
	•
-	
0	
-	
7	
1	2
-	
6	3
NON	
-	•
1	2
-	۰.
E	
-	0
-	
-	
-	
-	
PART	
-	
-	
-	
-	
	4
-	1

VI.--Number of cases formally notified for the first time or regarded as notified as suffering from non-respiratory tuberculosis during the year 1965.

	Total	-		1
	65- Upwards Total	1	1	1
	55- 65	I		1
	45- 55		I	1
AGE-GROUPS.	35- 45	1	1	1
AGE-G	25- 35	1	1	1
	15- 25	1	I	1
	5 15	I	1	1
	1-5	1	I	1
	Under 1	1	I	1
		:	1	1
				1
		1	1	TOTAL
		Males	Females	To

non-respiratory Tuberculosis during the year (excluding transfers in). VII.--Number of cases confirmed to be suffering from active

Total	11	11		11	-	11	11	1
65 Upwards	11	11	11	11	11	11	11	1
55- 65	11	11	11	11			11	I
45- 55	11	11	11			11	F I	I
35-45	11	11		11	11	11	E I	1
25- 35	11	11	11	11		11	WT Y	1
15-25	11		1	11	11	11		1
5- 15		11	11	11	11		NAT I	1
-1-2	11	11	11	11	1	11		1
Under 1	11		11	11	11	11	II	1
SEX	Males Females	Males Females	Males Females	Males Females	Males Females	Males Females	Males Females	
Form	Abdominal	2. Meningeal	Miliary Tuberculosis	Bones and Joints	Superficial Glands	Genito Urinary Organs	Other Organs	Total
	1.	5.		4.	5.	.9	7.	

PART III.-ANALYSIS OF TUBERCULOSIS DEATHS.

VIII.--Number of persons who died from tuberculosis in the area during the year with the period elapsing between notification or intimation and death.

lales			.					
Males	1	1	1	1	1,	I	1	1
Females	I	1	1	I	1	1	1	I
	Zin					1	ie.	
Males	1	1	1	1	1	1	2	4
	:	1	:	:	:	:	:	
	of who							
	osis c h			1	:		:	
	percul r deat	ath	death	ath	eath	-	1	1
	n Tub	ore de	fore	re dea	ore de	death	-	1
	l fron	h befc	ths be	befo	is bef	efore	death	
	died d only	mont	mom	ionths	month	ears b	efore	AL
	s who otified	1 one	e to 3	0 6 m	0 12 1	0 2 ye	ears b	TOTAL
	rson or n	thar	m on	m 3 t	m 6 t	m 1 t	sr 2 y	
	D G	5	5	0	8	0	0	
	of Peroto of Per	ed less	ed fro	ied fro	ed from	ed fro	ed ove	
	Males Females Males Females	Males Females Males	MalesFemalesMales	Males Females Males - - - - - - 1 - -	Males Females Males - - - - - - 1 - - - - -	Males Females Males f whom: - - - - - - - 1 - - - 1 - - - 1 - - - - - - - - - - - - - - - -	Males Females Males - - - - - - 1 - - 1 - - 1 - - 1 - - 1 - - 1 - -	Males Females Males - - - - - - - - - 1 - - - - - 1 - - 1 - - 2 - -

PART IV .- THE TUBERCULOSIS REGISTER.

IX.--Return of the number of persons resident in the area at 31st December, 1965, who were known to be suffering from tuberculosis. (Only cases in which a diagnosis of tuberculosis has been confirmed should be included. Persons in Sanatoria, etc., should be included in the figures for the area in which they have their home residence).

Form	Sex	Under 1	5-1-	5- 15	15- 25	25- 35	35- 45	45- 55	55- 65	65 Upwards	TOTAL
1. Respiratory	Males Females	11	55	9.6	32 46	22 31	42 12	43 13	25	35	177 110
2. Non- Respiratory	Males Females	11	- 1	33	5	5 14	4 6	14	- 1	64	26 26

SES
-
and and
70
(1)
-
-
(TT)
(Tracking)
70
-
and the second s
-
DISE
and the second second
70
S
5
S
SD
US
SU
SUC
SUC
SUO
OUS
SUOI
IOUS
SUOI
OI
OI
TIOUS
OI
TIO
TIO
TIO
CTIO
FECTIO
FECTIO
FECTIO
CTIO

Return of Cases (excluding Tuberculosis) notified from 1st January, 1965, to 31st December, 1965. Number of Cases coming to the knowledge of the Medical Officer of Health and accepted by him as suffering from the stated disease.

Cases not re- movdto hospital	1		11		11		1	1 1	4 v	,	55
Cases removed to hospital	00 0	n m u	-1	-	191	% [*]	- ന (~ •	-		110 98
65 and upwards	1	11	11	11	12	ן ע		11			12
35 and 45 and under 45	1	11		11	15	<u>-</u> 1	11	11			15 13
	1-	- 1		- 1	40	∩ ·	- 1				9
25 and under 35	1-	- -	- 1	11	40	7			111		44
15 and under 25	1		11		~ -	-		-	-		60
5 and under 15	5	-	- 1	11	= "	-	(n	4		21 11
1 and under 5	3	00	0		23	9	က +	-	1 1 %		31 25
Under 1	1-				122	<u> </u>		11			23 34
At all ages.		n m v		- 1	1 6	• •	-4-		-40		115 105
	W	- W	- N	A M	MF	M	M	M	MH		M
	:	÷	:	:	()	:	:	:	:		:
5 1					fiabl						
Ser.	:	:	al	:	noti	:	:	:	:		:
SE	•	:	nenz	nary	vise	:	:	:	:		: -
DISEASE	/er		Infl	Prir	herv						
DI	Fer	:	cute	cute	ot or	L	:	B	ugh		:
	binal		1, A	a, A(a (no	Feve	ver	bio	Co		TOTALS
	S-O.	tery	tonia	ionia	inonia	eral	t Fe	Lyph	ping		Ton
	Cerebro-Spinal Fever	Dysentery	Pneumonia, Acute Influenzal	Pneumonia, Acute Primary	Pneumonia (not orherwise notifiable)	Puerperal Fever	Scarlet Fever	Para-Typhoid B	Whooping Cough		
	Ö	D	Pr	Pr	Pr	PI	S	P	X		

-	
1961	
6	
-	1
	C
-	ACT
ACT	100
77	1
0	THE
1	F
4	
	PART 1 OF
01	C
E	
	-
~	L
H	~
0	H
-	4
-	P
77	
0	
FACTORIES	
14	
T	

1. INSPECTIONS FOR PURPOSES OF PROVISIONS AS TO HEALTH (INCLUDING INSPECTIONS MADE BY SANITARY INSPECTORS).

	PARTICULARS.	Total and the second se	Want of Cleanliness (S.1)	Dvercrowding (S.2)	Unreasonable Temperature (S.3)	Inadequate Ventilation (S.4) Ineffective drainage of floors (S.6)		(a) insumcient		Other offences against the Act	TOTAL
Contraction of the second seco	Found	(2)	1	1	1	11	Lare at around	11	-	- Comment	17
	Remedied	(3)	1	1	-	11	tota and spa	16	1	1 30	16
	to H.M. Inspector	(4)	1	-	-	11	and the second	11	-	1	1
	By H.M. Inspector	(5)	1	1	1	11			1	1	1
MANAN	pro.	institute (6)	1	1	-	11		11	1	L	1

34

ed

-	
÷	
ct.	
V	
(1)	
the	
Ŧ	
of	
0	
H	
-	
>	
+	
H	
Par	
-	

		ons	Τ									_						-		-					_					_	-
		Prosecutions (7)		1	1	11	1	1	1	1	1 1	I	1	1	1			1	1	1				1	1	1	1	1	1	1	1
	PET NOLLOS	Notices served (6)		1	1	11	1	1	1	11		1	1	1	1	1 1	1	ł	1	1			1	1	1	1	1	1	1	1	1
ORK.		Number of instances of work in unwholesome premises (5)	1	1	1	11	1	1	1		1	I	1	1	; 1		1	1	1	1	-	1	1	1	1	1	1	1	1	1	1
OUTWORK	134).	Number of prosecutions for failure to supply lists (4)	1	1	1		1	1	11		1	1	1	1	1		1	1	1	1	1	1	1	1	1	1	1	1	ł	1	1
Act.	(Sections 133 and 134).	Number of Number of cases of default in sending lists to the Council (3)		1	1		1	1	1		1	1	1	1	1		1	1	1	1		1 1	1	1	1	1	1	1	1	1	
Part VIII. of the Act.	(Sections	Number of outworkers in August list required by (2) (c)	-	1	1	1	1	1	1		1	1	1	1	1		1	1	1	1			1	1	1	1	1	1	1	1	-
t VII			-																												-
Par			1:			: :					; ;						: :				or parts						:	:			
					:	: :		***			: :					: :					r of Do										
		/ORK				sgr			:		ins	ra pnels		:			: :			Dane	Necep							Christmas			
		NATURE OF WORK (1)	og, etc.	ing	I Nate	Hangi	ry	***			nd Cha	and G		ys		Nets		111	alls	····	In or n	d an fr			ns, etc.			ackers.			
		TURE	(Makit	I Wash	oni	niture	pholste	***	Articla	STOR NO.	ables a	nchors		avi but		Wire 1			ennis B		Indua a				Button			mas Cr	tc.		
		NA	Wearing Apparel (Making, etc.	Cleaning and Washing	Household Linen	Curtains and Furniture Hangings	Furniture and Upholstery	late	File Making	Septor n	Iron and Steel Cables and Chains	Steel A		Locks, Latches and Keys	Artificial Plowers	Nets, other than Wire Nets		***	Racquets and Tennis Balls	Paper Bags	thereof made wholly or nertially of Danar	aking	ing	Feather sorting	Carding, etc., of Buttons, etc.	Coys	Basket Making	Chocolates and Sweetmeats Cosaques, Christmas Crackers,	Stockings, etc.	Textile Weaving	des
			aring	Clean	usehol	rtains	rniture	Electro-Plate	File Making	Fur Pulling	n and	n and	Cart Gear	cks, L	Herial	ts. oth	Tents	Sacks	cquets	Paper Bags	there	Brush Making	Pea Picking	ather	rding,	I paili	sket A	ocolat	Stoc	xtile \	Lampshades



All	W4		Other infective and parasitic diseases $\dots \overline{F} = \frac{1}{2}$		Malignant neoplasms of respiratory system M 2.	Malignant reopasms or junpatic and memory F	Benign and unspecified neoplasms K			Vascular lesions affecting central nervous system M 38 F 33	24.X	1 1 1		Arterioscierotic heart disease, including coronary m 12 disease		-W4			Pneumonia (except of Newborn) M	· · · · M 2		Ulcer of stomach and duodenum F		Gastritis, duodenitis, enteritis and colitis (except M diarrhoea of newborn) F	- WH.	E 14.			Deliveries and complications of pregnancy, child birth and the puerperium	congential maliormations of nervous system and we sense organs	- W -	Birth injuries, postnatal asphyxia and atclectasis M	 	Other diseases peculiar to early infancy and F immaturity unqualified E	Senility without mention of psychosis M	W		M		
nuq nuq	4	1-	11	11	111	-94	11			11			- 00 4	111	11	11	000	11	00	04	1	1	11		11	11	- I	- e	n –			019	00	-0-	• •	- ~	1 1	D m m	551 23	314 14
W.C	11		11		11			11	11	11	11		11		11				4 "	0	11-	- 1			11			11		- (-		11	11	11	11	111	13	1 7
	11	11	11	111	11	111	11	11	11	11-	•	- 1	11		11	111	11		- 1	11	11	11		111	11	11				111	11			111		11	11		4	0
		11	11			111	11	1	11			11		11	11				11	11	11			111	11	11	1.1	11		111	11	11	11		1	11	-	111	-	-
		11	- 1		11	111	11	11	11		11		11	11	11		11		11	11	11	11			11	11	11	11			11		11	111	1	1-	11	11-	m	-
	11	11	11.	-01	-			11	11	111	11	-	-	1-	11	111	11	11	11	11	11	11	11		11	11	11	11				11	11					1-1	2 10	1
	-	11	111	n m –		-00	11	11	117	-	11	-	- 5	- -	11				11	1 1	11		11	-	11	11	11	11	-	11	111	11	11	111	1	11		- 1 1	0 22	3 14
	-	11	111	044		100	11	11	111	-	11	1-	· " =	- m	11		11	111	11	11	11	11	1		1-	11	- 1	11	1 1	111		11	11		1	101	-	-	38	27
	11	11	111	8150 8150		1==	11	11	111	000	11	-	1 40	19-1			- 1			90	- 1	10	-	111	11		-	11.	- 1		11					101	-		105	67
T		11	11:	× + 0		10.4	11		1.15	14	11	01	1.	10.00				m 4	-0	1000	-0	100	1		11.	- 1	11	11-	- 1	111	11	11	11	111	1		-	-11	163 1	6
			11-	1	1-	11-	11	11			11	11	-	1000				500						11	11		- 1	- 1 -		111	11	11	11	111	-	111		11	120 47	64 22

CAUSES OF DEATH.

