The nomenclature of diseases, drawn up by a Joint Committee appointed by the Royal College of Physicians.

Contributors

Royal College of Physicians of London. Ord, William M. 1834-1902 Royal College of Physicians of London

Publication/Creation

London : Harrison & Sons, 1884.

Persistent URL

https://wellcomecollection.org/works/mtaz2q5a

Provider

Royal College of Physicians


License and attribution


This material has been provided by This material has been provided by Royal College of Physicians, London. The original may be consulted at Royal College of Physicians, London. where the originals may be consulted. This work has been identified as being free of known restrictions under copyright law, including all related and neighbouring rights and is being made available under the Creative Commons, Public Domain Mark.

You can copy, modify, distribute and perform the work, even for commercial purposes, without asking permission.



Wellcome Collection 183 Euston Road London NW1 2BE UK T +44 (0)20 7611 8722 E library@wellcomecollection.org https://wellcomecollection.org









NOMENCLATURE OF DISEASES.

Digitized by the Internet Archive in 2015

https://archive.org/details/b24976817

NOMENCLATURE OF DISEASES

DRAWN UP BY

A JOINT COMMITTEE

APPOINTED BY

THE ROYAL COLLEGE OF PHYSICIANS

OF

LONDON.

(Subject to Decennial Revision.)

SECOND EDITION,

BEING THE

FIRST REVISION.

LONDON:

PRINTED BY HARRISON AND SONS, ST. MARTIN'S LANE, Printers in Ordinary to Her Majesty.

1884.

ROYAL C	LIBRARY	SNAIDIANS
OLADS	c 616	1884
Auca.	21767	
account	1 '	

. . .

PREFACE TO THE FIRST EDITION, 1869.

FOR perfecting the statistical registration of diseases, with a view to the discovery of statistical truths concerning their history, nature, and phenomena, the want of a generally recognised Nomenclature of Diseases has long been felt as an indispensable condition.

The advantages accruing from accurate statistics of disease are likely to be the greater and the surer in proportion as the field of investigation is the wider.

The statistics of a single town may be instructive; but more instruction will be obtained from the compared statistics of various and many towns. This is alike true of different districts of the same country, and of different countries and climates: and the most instructive sanitary statistics would be those which related to the whole of the inhabited portions of the globe.

For the registration of such statistical facts it is clearly requisite that there should be a uniform Nomenclature of Diseases, co-extensive with the area of investigation; and taking the largest area, the universal globe, the Nomenclature would need to be one that can be understood and used by the educated people of all nations.

Among the great ends of such a uniform Nomenclature must be reckoned that of fixing definitely, for all places, the things about which medical observation is exercised, and of forming a steady basis upon which medical experience may be safely built. Another main use of the statistical registration of diseases on a wide scale, is that it must tend to throw light upon the causes of disease, many of which causes, when duly recognised, may be capable of prevention, removal, or diminution.

When a general and uniform Nomenclature of Disease has once been carefully framed, when we are sure that medical observation is occupying itself everywhere with the selfsame diseases, the value of statistical tables becomes very high, as representing the course of events in disease under various circumstances of time, place, season, climate, manners and customs, age, sex, race, and treatment.

This general, or common, or *standard* nomenclature need not be imposed upon every nation and people as its proper nomenclature. It could not. It would be unintelligible by the people at large, and embarrassing to those by whom the necessary returns must be made. But the nomenclature proper or peculiar to each country, and which may be called its *national* nomenclature, should be readily convertible into the *standard* nomenclature.

The one, or the other, of these standard and national nomenclatures may first be framed by an English (or by any other) Committee, or the two may be framed simultaneously.

The Committee appointed by the Royal College of Physicians of London have prepared a Nomenclature suitable to England, and to all countries where the English language is in common use. For each name they have supplied the corresponding Latin term, which is the language of ancient science, and probably the fittest language for a nomenclature common to all the world; and also the equivalent term in the three modern languages which are the richest in medical learning and literature, the French, the German, and the Italian languages: and in this way they hope to have laid the foundation for a Nomenclature of Diseases in any language extant on the earth.

In the English list of names, it seemed desirable that as little deviation as possible should be made from those employed by the Registrar-General of England; otherwise his settled plans and his forms of returns, which have been followed for thirty years, would require to be remodelled; the comparison of future with past returns would be made difficult and perplexing, if not impossible; and a damaging break would be caused in evidence which becomes more and more trustworthy and valuable, in proportion as it is prolonged and continuous.

Again, it is desirable that all lists should consist, as much as may be possible, of short names—names comprised in one word, or in the fewest words; also, in the nomenclature proper, or national, that they should be names in common and popular use, especially when these are single, or short, and distinctive, and imply no erroneous or doubtful theories.

Names are not necessarily to be excluded, however, merely because they may seem to express only vague or imperfect knowledge; such names as DROPSY, CONVUL-SIONS, PALSY—disorders which may severally depend upon various and different morbid changes within the body, not always easy of recognition. It has been well observed by Dr. FARR, whose aid has been of great value to the Committee, that the refusal to sanction such terms as these in the registration of diseases, 'would have an obvious tendency to encourage reckless conjecture' in making returns.

Some names (as SMALL-POX) speak for themselves: many (as DIPHTHERIA) require to be defined, for the sole purpose, however, of identification : to others (as BRIGHT'S DISEASE) it is expedient, for the same purpose only, to append synonyms.

When fixed names have been given to diseases, their classification becomes a matter of some importance.

A good classification aids and simplifies the registration of diseases; helpstowards a more easy comparison and knowledge of them, and towards the storing of experience respecting them; and facilitates the discovery of general principles from the collected, grouped, and compared phenomena.

But a good classification is a very difficult matter.

Diseases might be classified according to their symptoms; to their causes; to their intimate nature; to the tissues, or to the systems, of the body that are affected; or to the parts of the body as they lie anatomically.

After much consideration, the Committee have resolved ' that the proposed classification of diseases should be based upon anatomical considerations.'

In subservience to this anatomical distribution, diseases may also be grouped as being general or local.

General diseases are such as affect the whole frame rather than any special part of it. Local diseases are such as occupy special parts of the body.

General diseases may be conveniently subdivided into two sections, A and B.

Section A comprehends those disorders which appear to involve a morbid condition of the blood, and which

viii

present for the most part, but not all of them, the following characters. They run a definite course, are attended with fever, and frequently with eruptions on the skin, are more or less readily communicable from person to person, and possess the singular and important property of generally protecting those who suffer them from a second attack. They are apt to occur epidemically. Of these epidemic visitations, Dr. FARR observes, that they distinguish one country from another, one year from another, have formed epochs in chronology, have decimated armies and disabled fleets, have influenced the fate of cities—nay, of empires.

Section B comprises, for the most part, disorders which are apt to invade different parts of the same body simultaneously or in succession. These are sometimes spoken of as constitutional diseases, and they often manifest a tendency to transmission by inheritance.

The construction of this Nomenclature has been so long in hand, that it may be proper and not uninteresting to record the circumstances of its origin and progress.

The idea which led to the formation of a general Nomenclature of Diseases originated in a correspondence between Dr. DUMBRECK, of the Medical Department of the Army, and Dr. SIBSON, respecting the need of such a Nomenclature for use in the Army Medical Service.

But at the *Comitia majora* of the Royal College of Physicians, held on the ninth day of July, 1857, it was resolved, on the motion of Dr. NAIRNE, in consequence of a letter addressed to the College by the Hospitals Committee of the Epidemiological Society, 'That a Committee be appointed to prepare a Nomenclature of Diseases, and х

that such Committee have full power to co-operate with other bodies.'

The following Fellows of the College were appointed members of the Committee by the President of the College :—

DR. MAYO-President.	DR. BABINGTON.
DR. ALDERSON—Treasurer,	DR. ADDISON.
now President.	DR. NAIRNE.
DR. HAWKINS-Registrar.	DR. BARKER.
Dr. JEAFFRESON,	Dr. Budd.
DR. PITMAN,	DR. GULL.
DR. BENCE JONES, Censors.	DR. BALY.
DR. RISDON BENNETT	DR. BARCLAY.
DR. MUNK-Librarian.	Dr. Sibson.
	DR. PARKES.

At the first meeting of the Committee DR. SIBSON was appointed Secretary.

The following representative members afterwards consented to co-operate in carrying into effect the objects of the Committee :—

MR. STANLEY, President of the Royal College of Surgeons.

DR. DRUITT, Representative of the Master of the Worshipful Society of Apothecaries.

SIR JOHN LIDDELL, Director-General of the Medical Department of the Navy.

DR. LOGAN, C.B., Director-General of the Medical Department of the Army.

SIR J. RANALD MARTIN, C.B., Physician to the Secretary of State for India in Council.

DR. FARR, Representative of the Registrar-General.

MR. SIMON, Medical Officer of Health, now the Medical Officer of the Privy Council.

MR. HOLMES, Secretary of the Hospitals Committee of the Epidemiological Society.

The Meetings of the Committee were suspended in 1858, in consequence of the passing of the Medical Act of that year, and of the alterations thereby rendered necessary in the constitution and regulations of the College.

They were resumed in 1863, and the following members were then or subsequently added to the Committee :—

SIR THOMAS WATSON, BART., President of the Royal College of Physicians.

MR. LUKE, President of the Royal College of Surgeons.

DR. BRYSON, R.N., C.B., Director-General of the Medical Department of the Navy.

DR. BALFOUR, Deputy Inspector-General of Hospitals, and Head of the Statistical Branch at the Army Medical Board.

DR. STARK, Representative of the Registrar-General of Scotland.

DR. N. M. BURKE, Representative of the Registrar-General of Ireland.

DR. MACKAY, R.N., Deputy Inspector-General of Hospitals and Fleets.

MR. MOORE, Surgeon to the Middlesex Hospital.

DR. C. J. B. WILLIAMS.	DR. QUAIN.
DR. BARLOW.	Dr. Kirkes.
DR. ARTHUR FARRE.	DR. WILKS.
DR. BLACK.	DR. BRISTOWE.
DR. FREDERIC WEBER.	DR. HENRY THOMPSON.
DR. CHARLES WEST.	DR. HERMANN WEBER.
DR. CHAMBERS.	DR. GUENEAU DE MUSSY.
DR. MONRO.	DR. MCWILLIAM.
DR. GEORGE JOHNSON.	

A classification sub-committee was formed, consisting

of-

SIR THOMAS WATSON, BART.

DR. FARR. MR. SIMON.

DR. BARCLAY.

DR. BALFOUR

DR. C. J. B. WILLIAMS. DR. QUAIN. MR. HOLMES. DR. SIBSON. A definition sub-committee was also formed, consisting of—

DR. BARLOW.	DR. SIBSON.
DR. ARTHUR FARRE.	DR. PARKES.
DR. WEST.	DR. KIRKES.
DR. CHAMBERS.	DR. WILKS.
Dr. Monro.	DR. BRISTOWE,
DR. GEORGE JOHNSON.	MR. MOORE.
DR. BARCLAY.	MR. HOLMES.
DR. BALFOUR.	

Mr. GASKILL and Dr. NAIRNE (Commissioners in Lunacy) attended the meetings of the Committee when the subject of INSANITY was under consideration.

Mr. CARTWRIGHT and Mr. TOMES attended the meetings of the Committee when the diseases of the TEETH were under consideration.

The Latin Nomenclature was prepared by Dr. HENRY THOMPSON, and revised by Dr. BLACK.

The French Nomenclature was prepared by Dr. GUENEAU DE MUSSY.

The German Nomenclature was drawn up by Dr. HER-MANN WEBER, and revised by Dr. FREDERIC WEBER.

The Italian Nomenclature was drawn up by Dr. FREDERIC WEBER, and was revised by Professor PACINI of Florence, at the personal request of Dr. Farr, and by Professor POLLI of Milan.

The List of Deformities was drawn up by Dr. ARTHUR FARRE.

The Botanical Terms were revised by Dr. HOOKER.

The entire work has been edited by the Secretary, Dr. SIBSON. Dr. BARCLAY took part with the Secretary in editing the whole of the Nomenclature, but more especially the Medical portion.

The Surgical portions of the Nomenclature were prepared, and in conjunction with the Secretary, edited by Mr. MOORE and Mr. HOLMES.

Official changes during the period of the existence of the Committee led also to the introduction into it of the following additional members :—


Mr. PARTRIDGE, as President of the Royal College of Surgeons; and

DR. BIRKETT, DR. OWEN REES, DR. HANDFIELD JONES, DR. BASHAM, DR. HERBERT DAVIES, DR. GUY, DR. PEACOCK, DR. WEGG,

as Censors of the College.

Dr. ALDERSON'S first official act, after his election as President of the College, was to appoint Sir THOMAS WATSON Chairman of the Committee.

THOMAS WATSON, Chairman.



PREFACE TO THE SECOND EDITION.

THE Revision of the Nomenclature of Diseases began to be considered in October, 1880.

A Committee was nominated by the President of the College, and consisted, at first, of the following members :—

DR. BENNETT (now SIR RISDON BENNETT)—President. DR. PITMAN (now SIR HENRY PITMAN)—Registrar. DR. BARCLAY (now Treasurer).

Dr. Bristowe. Dr. Peacock. Dr. Andrew. Dr. Payne. Dr. Bucknill. Sir Joseph Fayrer. Dr. Galabin. Dr. Dickinson. Dr. Pye-Smith.

DR. HERMANN WEBER.

Dr. Gowers. Dr. Buzzard. Dr. Stone. Dr. Savage. Dr. Barnes. Dr. Radcliffe. Dr. Mahomed. Dr. Lauder Brunton. Dr. Stevenson. Dr. Ord.

MR. SIMON, C.B.

DR. BUCHANAN (Local Government Board).

DR. WILLIAM OGLE (Registrar-General's Office).

DR. REID (now SIR J. W. REID, K.C.B.) (Director of the Medical Department of the Navy).

DR. KIDD (Deputy Inspector-General, Army Medical Department).

MR. HUTCHINSON.

DR. ORD was appointed Secretary.

The following gentlemen subsequently consented to assist in the work of the Committee, and were appointed members :—

MR. ERICHSEN (President of the Royal College of Surgeons). MR. MARSHALL (President of the Royal College of Surgeons).

Mr. Holmes.	MR. NETTLESHIP.
Mr. Hulke.	MR. DALBY.
Mr. C. S. Tomes.	MR. MARCUS BECK.
Dr. Cobbold.	MR. WALSHAM.
T T D D T	

MR. JAMES N. DICK (Deputy Inspector-General, R.N.).

SIR WILLIAM JENNER, K.C.B., on becoming President of the College, joined the Committee, but appointed SIR RISDON BENNETT to be Chairman of the Committee.

The Committee nominated a Sub-Committee on Classification, consisting of the following members :---

DR. BRISTOWE.
MR. DICK.
Dr. Kidd.
DR. ORDSecretary.

On this Committee DR. LLOYD, Fleet-Surgeon, R.N., subsequently replaced MR. DICK.

The Committees, during their sittings, received valuable aid from DR. FOLSOM, U.S.A.; DR. BILLINGS, of the Surgeon-General's Department, Washington; DR. GRAHAM, Registrar-General, Ireland; SIR JOSEPH FAYRER, and DR. GAVIN MILROY.

The following Sub-Committees were appointed to consider the arrangement of Local Diseases :---

For Diseases of the Nervous System, DR. RADCLIFFE, DR. BUZZARD, DR. GOWERS;

For Mental Diseases, DR. BUCKNILL, DR. SAVAGE;

For Diseases of the Eye, MR. HULKE, MR. NETTLESHIP;

xvi

- For Diseases of the Circulatory System, DR. PEACOCK, DR. ANDREW;
- For Diseases of the Absorbent and Digestive Systems, DR. PAYNE, DR. PYE-SMITH;
- For Diseases of the Urinary System, MR. HOLMES, DR. DICKINSON;
- For Diseases of the Female Organs of Generation, DR. BARNES, DR. GALABIN;

For Diseases of the Skin, DR. PYE-SMITH, DR. ORD;

For Poisons, DR. STEVENSON, DR. LAUDER BRUNTON;

For Injuries and Operations, MR. ERICHSEN, MR. MARCUS BECK;

For Parasites, DR. COBBOLD, DR. ORD.

The Section of Diseases of the Ear was revised by MR. DALEY.

The Section of Diseases of the Teeth by MR. C. S. TOMES.

The Section of Diseases of the Bones by MR. WALSHAM.

The List of New Growths was drawn up by MR. HULKE.

The Processes of Syphilis and Tubercle by DR. BRISTOWE.

The following gentlemen consented to undertake the revision of the translation of the Nomenclature :---

For the Latin, DR. GREENHILL;

For the French, DR. H. GUENEAU DE MUSSY, DR. CHEPMELL;

For the German, DR. HERMANN WEBER, DR. PORT ;

For the Italian, DR. FREDERIC WEBER, DR. PAN-TALEONI, of Rome.

The entire work has been edited by the Secretary, ')R. ORD.



MEMORANDUM OF THE SUB-COMMITTEE ON CLASSIFICATION.

A.—As Relates to the Section Entitled in the First Edition "General Diseases."

1. As regards the question, What should be comprehended in a Nomenclature of Diseases ? we are of opinion that it should include the names of all known diseases, and the names of all morbid processes and states component of diseases; that it should cover all known causes of disease; that it should cover all known causes of disease; that it should, by means of its internal arrangement, indicate the relation of causes and effects in the production of disease.

2. As regards the classification of names, it has been already recognised that the uses subserved by a Nomenclature require more than a simple enumeration or catalogue of diseases. Some of the chief uses of a Nomenclature may be with convenience set for a moment in our view. The first line of the Preface to the first edition of the book under revision, declares the "perfecting the statistical registration of diseases" to be the object of the undertaking. This object has certainly not been as yet attained. No complete statistical registration of diseases has been attempted. Failing completeness, we have to note the existence of several important departments of registration having, individually, distinct objects. The Registrar-General's Department tabulates b 2

XX MEMORANDUM OF THE SUB-COMMITTEE ON CLASSIFICATION.

deaths and causes of death ; the Army and Navy Medical Departments tabulate diseases as well as deaths occurring in the two services ; under the Local Government Board a certain regard is had to the prevalence of diseases in various parts of the kingdom. The inquiries conducted by these authorities have, in addition to their statistical value, a common etiological intent. The reports of the Registrars of Hospitals and of Medical Officers of Infirmaries, on the other hand, being more particularly constructed to further the study of disease, deal chiefly with the distribution of morbid processes within the body, and, in estimating the fatality of diseases, seek rather to find the proportion of deaths to attacks than the proportion of the number of attacks or deaths to the population.

The complexity of the arrangement by which the Nomenclature should be fitted to these several purposes grows at each step. Deaths are, in at least the final reports of the Registrar-General, recorded under one name only,-under the name of that disease which is the most obvious cause, whether ultimate or proximate. The registration of the Army and Navy Medical Departments in recording sickness as well as deaths calls for many more names. There are many diseases, skin-diseases for example, which are not likely to be returned as causes of death, and these must be provided for. In the ultimate returns of these departments, as in the Registrar-General's, each case comes under one name only, so that one kind of classification will meet the requirements of both registrations, and the only real difference is numerical. But the registration of hospitals and allied institutions takes note equally of ultimate and proximate causes of death, endeavours to state the complications of diseases, and seeks alike in fatal and not-fatal sickness to show the distribution of morbid processes among the organs of the body. Instead of simple returns under one name for each individual, ill or dead, there is required a, commonly, multiple return for each disease or morbid process, as affecting several parts at once, or for each organ as the seat of more than one nameable process.

Keeping before us the necessary co-existence of those two dissimilar methods, we have endeavoured to make such arrangements as may serve each. But regarding the infinitely greater numerical importance and the public claims of the former, we have drawn our main lines of classification with a preponderant subordination to its objects.

The changes which we have to propose (i) in naming, and (ii) in classification, are as follows :--

(i). In naming.

A The general omission of definitions.

B The omission of most of the varieties of diseases.

C The omission of the terms.

Febricula			(12).
Equinia Mitis			(25).
Puerperal Fever .			(32).
Puerperal Ephemera			(33).
Gonorrhœal Rheuma	tism		(35).
Synovial Rheumatism	n		(36)
Muscular Rheumatis	m .		(37).
Chronic Rheumatism			(38).
Chronic Gout.			(40).
Gouty Synovitis			(41).
Lupus			(46).
Rodent Ulcer			(47).
Ergotism		(betwo	een 52 and 52
General Dropsy			1

XXII MEMORANDUM OF THE SUB-COMMITTEE ON CLASSIFICATION.

D The substitution of Epidemic Diarrhœa for Simple Cholera (17).

of Splenic Fever for Malignant Pustule (26).

- of Osteo-arthritis for Chronic Osteo-arthritis (42).
- of Malignant New Growth, Non-Malignant New Growth, and Cyst, for Cancer (44), Colloid (45), Non-Malignant Tumours and Cysts (p. 19, et seq.), Lupus, and Rodent Ulcer. The list of the New Growths and Cysts to be removed from its present position and to be placed for reference at the end of the book, with the list of parasites, of poisons, of injuries, etc.
- The list of the processes of Syphilis and Tubercle, similarly, to be placed for reference at the end of the book.

E The addition of Epidemic Rose-rash (Rötheln) (5),

of Typho-malarial fever (17),

- of Malarial cachexia (23),
- of Myxœdema (68),
- of Parangi (71),
- of Leucocythæmia (76),
- of Hæmophilia (77),
- of Idiopathic anæmia (75),
- of Glycosuria (79),
- of the effects of certain external and internal causes of disease.

For the collection of names thus altered we have next to propose a new title. The term "General Diseases" fails to express the nature of the group which it heads. It is used apparently in the signification "not local." The Latin translation, "Morbi corporis universi," certainly conveys more clearly the idea intended. But even this term does not include all the species of the original or of the proposed group. We have, therefore, used a retranslation of the Latin, with an additional phrase to cover the cases not included by the term "morbi corporis universi." Our proposed version is "Diseases of the MEMORANDUM OF THE SUB-COMMITTEE ON CLASSIFICATION. XXIII

Whole Body, and Diseases which may be distributed in several parts at one time (General Diseases)."

(ii). In classification.

Bearing in mind the needs of the Registrar-General, and the suggestions of the United States National Board of Health, we have drawn up a classification of this part of the Nomenclature on the basis of etiology. In the first place we have established four Groups, viz. :--

- A Diseases dependent on Morbid Poisons. (Specific Febrile Diseases.)
- B Diseases dependent on External agents other than Morbid Poisons.
- C Developmental Diseases.
- D Not classified, or Miscellaneous Diseases.

Within these groups we have, by further division into sub-groups, indicated several closer alliances of causal relation.

Group A contains five sub-groups. The first and most typical comprehends the Exanthemata, with other specific febrile diseases closely resembling them; the second, malarial fevers; the third, septic diseases; the fourth, venereal diseases; the fifth, febrile diseases communicable from animals to man.

Group B contains four sub-groups of diseases produced by parasites, poisons, injuries, and errors of diet respectively.

Group C is not sub-divided.

In Group D lines are used to indicate alliances or isolation.

XXIV MEMORANDUM OF THE SUB-COMMITTEE ON CLASSIFICATION.

No names are proposed for the sub-groups.

The collection of groups thus formed and constituted does not include many morbid states or processes which are often found existing in several parts of the body at one time. We may cite Inflammation as such a one. Under the system by which one nominal return records each death, a case in which several parts have been affected by inflammation,-by way of example, lung, pleura, and pericardium,-will, if it prove fatal, appear as a case of inflammation of only one of those parts-will appear as pneumonia, or pleuro-pneumonia, or pleuritis, or pericarditis, according to the apparently predominant share taken by any of the inflammations in causing the death. If "inflammation" were added to the list of what we may call for brevity's sake "general diseases," and the return were to be made under that head, the information conveyed would still be imperfect, and vagueness in returns would be fostered. But in Hospital reports it is most desirable that the exact distribution of multiple inflammations should be recorded. We have, therefore, prepared an additional table of "Morbid States and Processes, as such." This table is a modification of the list to be found at pages 29 and 31 of the first edition, placed there as a guide to the order of return under the several sections of Local Diseases. In some of its items, as, for instance, in "Parasitic Invasion," it overlaps the Section of "General Diseases." We have been content to allow such overlapping, seeing that the list will still remain as a guide to the internal arrangement of the Sections of "Local Diseases," and will, in this sense, be an independent

MEMORANDUM OF THE SUB-COMMITTEE OF CLASSIFICATION. XXV

Section. Again, we have made this table precedent and introductory to the Section of "General Diseases" on the ground that its constituents are in various associations the elements of all the diseases subsequently tabulated. It contains, so to speak, the alphabet out of which the diseases are spelled. We trust that its introduction here may be justified on the principle that the enumerations of this book should be as entire and complete as possible, and on the representation that for the purposes of Hospital registration the Section "General Diseases" and the Section "Local Diseases" are insufficient, and that this table will supply the deficiency. The table is intended to form, in complementary conjunction with the other sections, the basis of a cross tabulation, in which the horizontal lines of this alphabet may cut the vertical lines of an anatomical alphabet. By this means it will be possible in returns of Diseases to delineate completely their comparative distribution within the body.

B.-AS RELATES TO LOCAL DISEASES.

As regards the general arrangement of Local Diseases, but few—as few as possible—changes have been made. The Diseases of the Lymphatic System, previously scattered through several sections, have been gathered into one, to which a note of anatomical distribution is subjoined. The Diseases of the Spleen, Thymus, Thyroid Body, and Supra-renal Capsules have been brought into nearness with the Diseases of the Lymphatic System, and the whole group has been placed next in order to the

XXVI MEMORANDUM OF THE SUB-COMMITTEE ON CLASSIFICATION.

Diseases of the Digestive System. The Diseases of the Male Urethra have been transferred, with Diseases of the Prostate, to Diseases of the Male Generative Organs. The Section of Affections Connected with Pregnancy has been omitted. As regards the internal arrangement of the several sections of Local Diseases, it may be first stated that the names are placed in each section according to the order set forth in the enumeration at page 3. Next, that while the Sub-Committee fully admit the wisdom of the remark at page vii of the Preface to the First Edition, to the effect that-"Names are not necessarily to be excluded merely because they may seem to express only vague or imperfect knowledge," they have felt it right to indicate, as strongly as possible, the necessity of avoiding the use of the names of symptoms, wherever the names of diseases or of causes of symptoms can with reasonable certainty be substituted. In framing the Section of Diseases of the Nervous System, they have gone so far as to make two sub-sections : the first for cases in which the actual morbid process is determined; the second for single symptoms, or for several symptoms grouped under one name, the cause not being accurately determined. Taking, for example, the first name in the Second Section, they would indicate that the name Apoplexy should be used only when the morbid condition cannot be recognised; that wherever one of its several possible causes, such as cerebral hæmorrhage, can be recognised or demonstrated, the return should be made under such cause. No other section has been thus distinctly sub-divided, but in the order of names, the separation between definitely recognised states or causes, on the one hand, and symptoms on the other, is everyMEMORANDUM OF THE SUB-COMMITTEE ON CLASSIFICATION. XXVII

where indicated; symptoms being placed after morbid processes.

INDEX.

The Index, which is in some senses the real Nomenclature, includes every name, and, of compound names, every part. Many names now expunged from the List of Diseases are retained in italics; and several names still to some extent in use, but not included in the general list, are also inserted in italics, with references, in each case, directing the return of the conditions covered by the disused or not recognised name under the now recognised name.

LATIN SYNONYMS.

DR. HENRY THOMPSON (whose extreme care and accuracy had been conspicuously shown in the former edition) was invited again to superintend the Latin Synonyms, and upon his declining to undertake the task a second time, it was put into the hands of Dr. Greenhill.

MEMORANDUM OF THE REVISER OF THE LATIN SYNONYMS.

With respect to the Latin Synonyms, as one of the main reasons for introducing them was to render the Nomenclature more accessible to foreigners, it was thought better to endeavour to make them as useful as possible, by employing the terms that are commonly accepted as constituting the current medical language of the present day. By adopting this method, a very heterogeneous collection of words has been put together; one set being genuine Greek or Latin terms, of which some still retain their original meaning, while others are used in a sense altogether different; another set of words has been introduced in a more or less Latinized form from other languages; a third has been legitimately formed chiefly on the Greek model, to represent diseases that were unknown in ancient times; and a fourth has been barbarously formed with the same object, and has now obtained such a degree of popularity that it would be practically impossible to expel them from the medical vocabulary. But, notwithstanding the medley of words

MEMORANDUM OF THE REVISER OF THE LATIN SYNONYMS. XXIX

thus introduced, which must necessarily be offensive to scholars, it was believed that the utility of this Nomenclature would be seriously lessened if any other method should be adopted. At the same time it is hoped that the careful reader will be able to notice, that, when two or more words, or forms of the same word, presented themselves for adoption, every care has been taken to select that which seemed most in accordance with classical usage. An occasional want of uniformity in words and forms of expression will be noticed, which, however, is believed to be of no real importance, and which, in a work of this kind, is almost unavoidable.

EXPLANATIONS.

-3:6-

The following Explanations are offered for the guidance of persons using the Nomenclature for purposes of registration of diseases :—

The name of the disease to be registered should first be sought in the Alphabetical Index at the end of the book. It will be observed that the names in the Index are printed, for the most part, in Egyptian type, a smaller number being printed in *Italics*. The Egyptian type denotes names which are recognised in this Nomenclature; the *Italics* names which are not recognised. To the names in *Italics* are added references showing under what recognised names the disease supposed to be indicated should be returned. The numbers not included in brackets show the page on which the name under which the return should be made is to be found. The numbers included in brackets show other pages on which the name is recorded, for purpose of crossreference, but not for ordinary return.

In referring from the Index to the body of the book it will be observed that the name of every disease is preceded by a number, and that some names are printed in Roman type, others in *Italics*. The names printed in Roman type are to be returned just as they stand; the names printed in *Italics* are not to be returned as they stand. To each of them is prefixed a number included in brackets marking the position of the proper return. The names in *Italics* indicate, for the most part, local manifestations of general diseases, and the references are intended to ensure the return of such local manifestations under their common casual name—to aid, in fact, the primary classification of registered names of diseases.*

It will be obvious that the names in *Italics* are placed in the several sections of local diseases in order to effect completeness of classification, and ultimately to help reference.

^{*} For example, in the list of diseases of the Stomach, on page 103, Malignant New Growth of that organ is included, but is printed in *Italics*. In making return, it should be placed among other Malignant New Growths, to which the prefixed number (63) in brackets refers it.

EXPLANATIONS.

Where varieties are observable in the forms of disease such varieties are indicated by their being "indented"—*i.e.*, printed below and somewhat to the right of the principal heading, each being preceded by a distinguishing letter. Such lists are given by way of example, and are not to be regarded as exhaustive.

Diseases should only be returned under such general names as "Dropsy," "Convulsions," "Palsy," when the morbid conditions upon which they depend are unknown, but when the cause has been ascertained, the case should be registered under the head of the primary disease, the secondary affections being also specified.

New Growths are to be returned under Nos. 62 and 63 among "General Diseases." For the sub-division of New Growths the table at page 307 is to be consulted, and the return should always include the particular New Growth and its anatomical position.

Cysts are returned among "Local Diseases."

Surgical Operations, Parasites, Malformations, the list of Cysts and New Growths (Tumours), and the processes of Syphilis and Tubercle are placed in an Appendix.

Notes in explanation of particular cases are given in various parts of the work.

Arrangement of Local Diseases.

The attention of persons making use of this Nomenclature is especially called to the "Enumeration" on page 3. That list includes nearly all the important morbid states and processes which affect the various organs, and is, therefore, a key to the general arrangement of such states and processes which is adopted throughout the book.

CONTENTS.

AN	ENI	UMEI	RATIO	ON (JF	MORE	311	O STATES AN	D	
	PR	OCES	SES	AS	SU	JCH,	II	RRESPECTIV	Е	
	OF	THE	PAI	RT C	DR	PART	S	AFFECTED		3

PAGE

DISEASES OF THE WHOLE BODY, AND)
DISEASES WHICH MAY BE DISTRI-	-
BUTED IN SEVERAL PARTS OF THE	5
BODY AT ONE TIME (GENERAL	
DISEASES)	
GROUP ADISEASES DEPENDENT ON MORBID POISONS	
(SPECIFIC FEBRILE DISEASES)	. 5
SUB-GROUP 1	. 5
SUB-GROUP 2	
SUB-GROUP 3	. 9
SUB-GROUP 4	
SUB-GROUP 5	. 11
GROUP BDISEASES DEPENDENT ON EXTERNAL AGENTS	3
OTHER THAN MORBID POISONS	. 11
SUB-GROUP 1-DISEASES DEPENDENT ON PARASITES	. 11
SUB-GROUP 2-EFFECTS OF POISONS	. 11
SUB-GROUP 3-EFFECTS OF INJURIES AND CLIMATE	. 13
SUB-GROUP 4-DISEASES PRODUCED BY ERRORS OF DIET	. 13
GROUP CDEVELOPMENTAL DISEASES	. 15
GROUP DNOT CLASSIFIED	. 15

- CONTENTS.		XX	xiii
			AGE
LOCAL DISEASES			19
DISEASES OF THE NERVOUS SYSTEM			19
SUB-SECTION 1			19
SUB-SECTION 2			25
SUB-SECTION 3-MENTAL DISEASES			29
DISEASES OF THE EYE		•	33
DISEASES OF THE CONJUNCTIVA			33
", " CORNEA			35
., " Sclerotic			37
			39
" " , CHOROID AND CILIARY BODY .		•	41
,, ,, OPTIC NERVE		•	43
	•	•	45
··· ··· ·· ··· ··· ··· ··· ··· ··· ···	•	•	45
" "	•	•	47
AFFECTIONS OF THE GLOBE	•	•	47
N	•	•	49
T T		•	51
		•	51
" " LACRYMAL GLAND		•	51
" " LACRYMAL TRACTS · · ·		•	53
" " LACRYMAL SAO		•	53 53
,, ,, NASAL DUCT		•	55
OPRIT AND NELCHROUPING PADTS	•	•	57
" ORBIT AND MEIGHBOURING TARIS	•	•	91
DISEASES OF THE EAR			59
DISEASES OF THE EXTERNAL EAR			59
,, . " MIDDLE EAR			61
,, ,, INTERNAL EAR			63
DIGRACES OF THE NOSE			
DISEASES OF THE NOSE	•	•	63
DISEASES OF THE CIRCULATORY SYSTEM			67
DISEASES OF THE HEART AND ITS MEMBRANES .			67
DISEASES OF THE MEMBRANES			67
" " MUSCULAR SUBSTANCE OF THE HEAR	т.		69
DISEASES OF THE BLOOD-VESSELS			73
DISEASES OF THE ARTERIES			73
", ", VEINS			75
		-	

		TS	

				PAGE
DISEASES OF THE RESPIRATORY SYSTEM				77
DISEASES OF THE RESPIRATORY SYSTEM, NOT STI	RICTLY	LOCA	L .	77
., ., LARYNX				79
" " TRACHEA AND BRONCHI .				81
" " LUNG				83
,, ,, PLEURA				87
DISEASES OF THE DIGESTIVE SYSTEM .				87
Diseases of the Lips				87
., "Мостн				89
" JAWS, INCLUDING THE ANTRU	м.			91
., ,, TEETH, ALVEOLI, AND GUMS				91
DISEASES OF THE DENTAL PULP				91
", ", DENTINE AND CEMENTUM .				93
" " ,, DENTAL PERIOSTEUM .				93
" " PERIOSTEUM, GUMS, AND ALV.	EOLI			93
ERRORS OF FORM, NUMBER, ATTACHMENT, AND			INT	0.*
OF THE DENTAL TISSUES AND ALVEOLI .	•	•	•	95
Diseases of the Tongue				97
", ", PALATE AND FAUCES				97
,. ,, SALIVARY GLANDS				99
				101
" " ., Stomach				103
", ", INTESTINES				105
,, ,, RECTUM AND ANUS				109
,, ,, LIVER				113
" " " HEPATIC DUCTS AND GALL-BI	LADDE	R.		115
", " PANCREAS				117
,, ,, PERITONÆUM				117
DISEASES OF THE LYMPHATIC SYSTEM .				119
DISEASES OF THE SPLEEN				119
" " LYMPHATICS				121
", " Тнумиз				123
DISEASES OF THE THYROID BODY				123
DISEASES OF THE SUPRA-RENAL CAPSULES	2			125
DISEASES OF THE SOTRA-REARD OATSOLE.	5.		•	120
DISEASES OF THE URINARY SYSTEM .				127
DISEASES OF THE KIDNEY AND DUCTS				127
U-man Dracoppupa			•	127
DISEASES OF THE BLADDER	•	•	•	129
DISEASES OF THE DEADDER		+		191

xxxiv

CONTENTS.				xxxv
				PAGE
DISEASES OF THE GENERATIVE SYSTEM .				135
DISEASES OF THE MALE ORGAN	IS	•	•	135
Diseases of the Urethra				135
" " PROSTATE GLAND				137
", ", PENIS				137
", " Scrotum				139
" Spermatic Cord				139
" " TUNICA VAGINALIS			•	
", " TESTICLE				141
DISEASES OF THE FEMALE ORGA	INS	•		143
DISEASES OF THE OVARY				143
" " FALLOPIAN TUBE				145
", ", UTERINE LIGAMENTS AND OF TH	E AI	JACE	NT	
PERITONÆUM AND CELLULAI	R TIS	SUE		147
" ", UTERUS, INCLUDING THE CERVIN	τ.			147
" " VAGINA				151
" " VULVA				153
FUNCTIONAL AND SYMPTOMATIC DISORDERS OF	THE	Fema	LE	
Organs of Generation				157
AFFECTIONS CONNECTED WITH PREGNANCY	ζ.			159
" " " PARTURITIO	ON			161
" CONSEQUENT ON PARTURITIC				167
"				
DISEASES OF THE FEMALE BREAST				171
DIGRACES OF THE MALE DEFACT				
DISEASES OF THE MALE BREAST	•	•	•	173
DISEASES OF THE ORGANS OF LOCOMOTION				175
			·	
DISEASES OF BONES (EXCLUSIVE OF THE SPINE)	•		•	175
""JOINTS (""")	•	•	•	177
", " THE SPINE		•	•	181
11 11	•	•		183
" " TENDONS AND FASCLE				185
" ", BURSÆ AND SHEATHS OF TENDONS	•	•	•	187
DISEASES OF THE CONNECTIVE TISSUE .			•	189
COMPOSITION OF THE COMPOSITE HOUSE			•	100
DISEASES OF THE SKIN				189
PARASITIC DISEASES OF THE SKIN				197

CONTENTS.

											PAGE
			PO	ISO	NS						199
	METALS AND THE	IR SAL	LTS								199
	CAUSTIC ALKALIE										
	NON-METALS AND										
	ACIDS AND ACID										201
	ORGANIC SUBSTAN	ICES			. /						203
	VEGETABLE POIS										203
	ANIMAL POISONS										207
	POISONOUS GASES	AND	VAPO	URS							209
	MECHANICAL IRE	ITANT	s								211
	IRRITANT DRUGS										
	POISONED WOUN	DS									211
			INJ	UR	IES						215
GEN	ERAL INJURIE	s									215
LOC	AL INJURIES									•	217
	ENUMERATION OF										217
			Firs	t Sec	tion.						
	INJURIES OF NER	VES									219
	" Blo										219
	INJURIES OF .										
		VEINS									221
	INJURIES OF LYM										
	Muz							US TISS			
	" шос			ad Se							
	Injuries of the										225
							•		•	•	225
	A. OF THE HE. B. ,, ,, FAC						•			•	227
											229
	Injuries of the			•				•	•	•	231
	" "	EAR	-					voor		·	201
	""	NECK	COLL					VERT	EBRAJ	L	231
		CHES				•	•				233
	" "	BACK		•		•	•			•	237
	" "	ABDO		•	•		:			•	239
	., .,				-			ATION		•	241
	., .,	UPPE								•	241
	·· ··								-	•	245
	** **	LOWE	R LX	TREM	THES				• -	•	240

CONTENTS.	xx	xvii
		AGE
APPENDIX		251
ALLENDIA	• •	201
SURGICAL OPERATIONS		251
Descence of Witness and Disease		251
Removal of Tumours from Parts		251 251
		251
REMOVAL OF FOREIGN BODIES	-	251 251
Opening of Abscess		251 253
		255
Operations on the Eye and its Appendages		1000
OPERATIONS ON THE EYELIDS		253
", ", OTHER APPENDAGES OF THE EYE		253
" " EYEBALL · · · ·		253
Operations on the Ear		255
,, ,, Nose		257
., ., OTHER PARTS OF THE HEAD AND FACE, INC.		
тне Моитн		257
OPERATIONS ON THE CIRCULATORY ORGANS		259
OPERATIONS ON ARTERIES		259
" FOR THE CURE OF ANEURYSMS		261
" ON VEINS		261
,, FOR HÆMORRHAGE		261
Operations on the Respiratory Organs		263
,, ,, DIGESTIVE ORGANS		263
., ., LYMPHATIC ORGANS		267
" " THYROID BODY		269
,, ,, URINARY ORGANS		269
" " GENERATIVE ORGANS		271
I. MALE		271
II. FEMALE		273
Obstetric Operations		275
		279
Ong une on Learning		279
OPERATIONS ON BONES		279 279
", " JOINTS		281
", ", MUSCLES, TENDONS, FASCIÆ, AND BURSÆ ", ", CONNECTIVE TISSUE.		281
" " LIMES AS A WHOLE		281
AMPUTATIONS		281
OPERATIONS ON THE SKIN		283
OPERATIONS NOT CLASSIFIED		283

xxxviii

CONTENTS.

	PAGE
HUMAN PARASITES	284
Entozoa	284
CLASS A. TREMATODA	284
" B. CESTODA · · · · ·	285
"С. МЕМАТОРА	286
" D. ACANTHOCEPHALA · · · · · · ·	287
" E. INSECTA PARASITICA · · · · · ·	287
Естодоа	288
CLASS E. INSECTA PARASITICA	288
" F. ARACHNIDA PARASITICA (CHIEFLY ECTOZOAL)	289
"G. SUCTORIA PARASITICA · · · · · ·	290
Epiphyta and Entophyta	290
MALFORMATIONS	293
MALFORMATIONS RESULTING FROM INCOMPLETE DEVELOPMENT	
OR GROWTH.	293
OF THE NEEVOUS SYSTEM	293
Operate on Spectar Server	293
,, VASCULAR SYSTEM	293
", " RESPIRATORY SYSTEM	295
"" " DIGESTIVE SYSTEM	295
" " URINARY SYSTEM	297
""" MALE ORGANS OF GENERATION	297
", " FEMALE ORGANS OF GENERATION	297 297
	201
Malformations associated with Incomplete Coalescence of	
PARTS WHICH SHOULD BECOME CONJOINED	299
A. ON THE VENTRAL MEDIAN PLANE AND VISCERAL ARCHES .	299
B. ", " DORSAL MEDIAN PLANE · · · ·	299
MALFORMATIONS RESULTING FROM COALESCENCE OF PARTS WHICH	
SHOULD REMAIN DISTINCT	301
MALFORMATIONS RESULTING FROM THE EXTENSION OF A COM-	
	301
MALFORMATIONS RESULTING FROM THE COALESCENCE OF TWO	
Fœtuses, or from Excess in Number of the Parts of	
ONE FETUS	301
MALFORMATIONS CONSISTING IN THE DISPROPORTIONATE GROWTH	
OF PARTS	303
CONGENITAL DISPLACEMENTS AND UNUSUAL POSITION OF PARTS	
OF THE FETUS	303
Congenital Distortions	305

CONTENTS.		х	xxix	
CLASSIFICATION OF TUMOUR	RS		page 307	
CLASS I. EXTRAVASATION TUMOURS " II. TRANSUDATION AND EXUDATION TUMOURS " III. RETENTION TUMOURS OR CYSTS " IV. PROLIFERATION TUMOURS	• • • •	• • • •	307 307 307 309	
PROCESSES OF SYPHILIS			313	
PROCESSES OF TUBERCLE			315	

INDEX .



NOMENCLATURE OF DISEASES.

CONDITIONUM ET ACTIONUM MORBIDARUM ELENCHUS SIMPLICITER, NULLA PARTIS AFFECTÆ RATIONE HABITA.

LATIN EQ. Hypertrophia Atrophia Hyperæmia *a.* Activa *b.* Passiva Hæmorrhagia Anæmia

Hydrops Inflammatio Effusio serosa

Effusio plastica

Suppuratio Ulceratio

Gangræna

Cicatrizatio. Degeneratio

a. Adiposa
b. Calcarea
c. Fibrosa
d. Mucosa
e. Colloides
f. Lardacea

g. Pigmentaria. Neoplasma.

Formatio cystica

- Tuberculosis Affectiones mechanicæ a. Luxatio
- b. Dilatatio
 c. Contractio
 d. Strictura
 e. Compressio
 f. Obturatio

FRENCH Hypertrophie Atrophie Hyperémie Active Passive Hémorrhagie Anémie

Hydropisie

Inflammation Epanchement séreux Epanchement plastique Suppuration Ulcération

Gangrène

Cicatrisation Dégénérescence

> Graisseuse Calcaire Fibroïde Muqueuse Colloïde Lardacée

Pigmenteuse Néoplasie

Formation cystique Tuberculose Lésions mécaniques Déplacement (Luxation) Dilatation Contraction Rétrécissement Compression Occlusion Atrophie Hyperaemie Active Passive Haemorrhagie Anaemie. Syn. Blutarmuth Wassersucht Entzündung Seröser Erguss Plastischer Erguss Eiterung Geschwürsbildung Brand. Syn. Gangrän Vernarbung Degeneration. Syn. Entartung Fettige Kalkförmige Fibroide Schleim-Colloid-Speckige oder amyloide Pigment-

GERMAN

Hypertrophie

Neubildung

Cystenbildung

Tuberculose

Mechanische Affectionen Lageveränderugen (Verrenkung) Erweiterung Zusammenziehung Strictur Compression Einkeilung ITALIAN Ipertrofia Atrofia Iperemia Acuta Passiva Emorragia Anemia

Idropisia Inflammazione Effusione sierosa

Effusione plastica

Suppurazione Ulcerazione

Gangrena

Cicatrizzamento Degenerazione

> Grassosa. Calcarea Fibroide Mucosa Colloide Lardacea

Sostanza colorante Tessuti di nuova formazione Formazione cistica Tubercolosi Affezioni meca-

niche Deviazioni (Lussazione) Dilatazione Contrazione Restringimento Compressione Tamponamento

AN ENUMERATION OF MORBID STATES AND PROCESSES AS SUCH, IRRESPECTIVE OF THE PART OR PARTS AFFECTED.

3

Hypertrophy. Atrophy. Hyperæmia. *a.* Active. *b.* Passive.

Hæmorrhage. Anæmia.

Dropsy.

Inflammation. Serous effusion. Plastic effusion.

Suppuration.

Ulceration (caries).

Gangrene (necrosis).

Cicatrisation. Degeneration. a. Fatty. b. Calcareous. c. Fibroid. d. Mucous. e. Colloid. f. Lardaceous. g. Pigmentary.

New growth.

Cyst-formation.

Tuberculosis. Mechanical affections.

a. Displacement (dislocation).

b. Dilatation.

c. Contraction.

d. Stricture.

e. Compression.

f. Plugging (impaction).

в2

LATIN EQ. g. Perforatio. h. Laceratio i. Diruptio j. Fractura Concretum Calculus Coagulum Morbus parasiticus Evolutio imperfecta Deformitas ingenita Actionum naturalium vitia a. Plus æquo b. Minus æquo c. Minus recte

FRENCH Perforation Déchirure Rupture Fracture Concrétion Calcul Caillot Maladie parasitaire D'arret de développement Vice de conformation

Vices fonctionnels

par excès par diminution par imperfection Durchbohrung Zerreissung Zerreissung Fractur Concretion Stein Gerinnsel Parasitäre-Erkrankungen Bildungsfehler Missbildung

GERMAN

Functionsstörungen mit Uebermass mit Mangel mit Verkehrung

ITALIAN Perforamento Lacerazione Rottura Frattura Concrezione Calcolo Coagolo Malattia parassitica Evoluzione imperfetta Vizi di conformazione Disordini funzionati per eccesso per difetto di perversione

MORBI CORPORIS UNIVERSI, ET II QUIBUS PLURES CORPORIS PARTES EODEM TEMPORE AFFICIUNTUR. (MORBI GENERALES.)

Ordo I.

MORBI QUI EX VENENIS MORBIDIS ORIUNTUR.

Classis 1.

1. Variola

Variole. Syn. Petite vérole. Blattern. Syn. Vajuolo Menschenpocken

2. Vaccinia

3. Varicella

Vaccine Varicelle

Rougeole

- 4. Morbilli
- 5. Rubeola Notha. Roséole *Idem valet* Roseola epidemica
- 6. Scarlatina, sive Scarlatine febris rubra

Kuhpocken Windpocken. Syn. Wasserpocken, Varicellen Masern Epidemische Roseola, Rötheln

Scharlachfieber

Vaccina Varicella

Rosolia Fersa Roseola epidemica

Febbre scarlattina

MORBID STATES AND PROCESSES.

g. Perforation.

h. Laceration.

i. Rupture.

j. Fracture.

Concretion. Calculus (Stone). Coagulum (Clot). Parasitic invasion.

Errors of development.

Malformation.

Disorders of function.

a. Of excess.

b. Of defect.

c. Of perversion.

DISEASES OF THE WHOLE BODY, AND DISEASES WHICH MAY BE DISTRIBUTED IN SEVERAL PARTS AT ONE TIME.— (GENERAL DISEASES.)

GROUP A.

DISEASES DEPENDENT ON MORBID POISONS.—(SPECIFIC FEBRILE DISEASES.)

Sub-Group 1.

1. Small-pox.

Note.—In every case the presence or absence of marks of vaccination, and, when marks are present, their number, size, and character should be noted.

2. Cow-pox.

3. Chicken-pox.

4. Measles.

5. Epidemic rose rash. Synonyms, Rötheln, German measles. Called, by some authors, Rubeola, Rubella.

6. Scarlet fever. Synonym, Scarlatina.

T	0 Frances	0	Increase
LATIN EQ. 7 Donomia	FRENCH.	GERMAN.	ITALIAN.
7. Denguis	Dengue	Dengue	Dengue Tife petecebiele
8. Typhus	Typhus	Exanthematischer Typhus. Syn. Fleckfieber	Tifo petecchiale
9. Pestis	Peste	Pest	Peste
10. Febris recidiva	Fièvre à rechutes	Typhus recurrens	Febbre recidive
11. Catarrhus epide- micus	Grippe	Grippe. Syn. In- fluenza	Influenza. Sin. Catarrho epi- demice
12. Pertussis	Coqueluche	Keuchhusten. Syn. Stick- husten	Tosse convulsiva Sin. T. canina
13. Parotitis	Oreillon	Mumps. Syn. Ziegenpeter	Parotitide. Sin. Orecchioni
14. Diphtheria	Diphthérite	Diphtherische Entzündung der Rachenschleim- haut. Syn. Diph- theritis	Difterite
15. Febris cerebrospi- nalis. <i>Idem</i> <i>valet</i> Meningitis epidemica ce- rebrospinalis	Meningite céré- brospinale épi- démique. Syn. Fièvre pour- purée maligne	Epidemische Me- ningitis. Syn. Epidemische Cerebro-spinal- Meningitis Genickkrampf	Febbre cerebro- spinale. Sin. Meningitide ce- rebro-spinale
16. Febris continua, simplex	Fièvre continu- ente simple	Fieber von unbe- stimmtem Cha- racter	Febbre continua semplice
V. Febricula	Fièvre éphémère	Febricula	Febbricola. Sin. Febbre effimera
17. Febris enterica. <i>Idem valet</i> Febris typhoides	Fièvre typhoïde ou Dothiénen- térie	Abdominal- typhus. Syn. Ileotyphus	Tifo enterico. Sin. Febbre tifoide
Febris typhomala- rialis	Fievre paludéenne typhoïde	Typhöses Malaria- fieber	Tifo malarico
18. Febris flava	Fièvre jaune épidémique	Gelbes Fieber. Syn. Gelbfieber	Febbre gialla
19. Cholera pestifera. <i>Idem valent</i> Cholera asiatica, Cholera epi- demica	Choléra. Autre- ment, Choléra asiatique, Cho- léra épidémique	Cholera ; Asia- tische Cholera	Coléra asiatico

DISEASES OF THE WHOLE BODY.

Dengue. Synonym, Break-bone fever.
 Typhus.

9. Plague.

10. Relapsing Fever. Synonym, Famine fever.

11. Influenza. Synonym, Epidemic catarrh.

12. Whooping-cough.

13. Mumps.

14. Diphtheria.

15. Cerebro-spinal fever. Synonym, Epidemic cerebrospinal meningitis.

16. Simple continued fever. *Definition*. Continued fever having no obvious distinguishing character. *Variety*: Febricula.

17. Enteric fever. Synonyms, Typhoid fever, Gastric fever, Pythogenic fever.

Note.—Fevers symptomatic of worms, teething, or other sources of irritation should not be included under this head; nor should Enteric fever occurring in children be returned as "Infantile remittent fever."

Typho-malarial fever.

Note.—A combination of Malarial and Enteric fevers occurring in some countries has received and is generally known by the name of Typhomalarial fever. It is returned under this head in the classification of the United States.

18. Yellow fever.

19. Cholera. Synonyms, Asiatic cholera, Epidemic cholera.

LATIN EQ.	FRENCH	German	ITALIAN
20. Cholera sporadica	Choléra sporadique	Sporadische Cho- lera	Coléra sporadico
21. Diarrhœa epidemica	Diarrhée épidé- mique	Epidemischer Durchfall	Diarrea epidemica
22. Dysenteria	Dysentérie	Ruhr. Syn. Dy- senterie	Dissenteria
	Classis	2.	
23. Febris malarialis	Fièvre paludéenne	Malariafieber Wechselfieber	Febbre da malaria
a. F. intermittens	Fièvre intermit-	Kaltes Fieber. Syn. Intermittens	Febbre intermit-
b. F. remittens	Fièvre rémittente	Bösartiges ende-	Febbre remittente
c. Cachexia malarialis	Cachexie palu- déenne	misches Fieber Malariakachexie	Cachessia malarica
24. Beriberia	Béri-Béri	Beri-Beri	Beri-Beri
	Classis	3.	
25. Phagedæna	Affection phagé- dénique	Phagedaenischer Zustand	Fagedena
26. Erysipelas	Érysipèle	Erysipelas. Syn. Rothlauf	Risipola
27. Pyæmia	Pyohémie	Pyaemie	Piemia. Sin. Pie- masia
28. Septicæmia	Septicémie	Septicaemie	Setticemia

8

Classis 4.

29. Syphilis

a. Syphilis primaria

b. Syphilis secundaria

Syphilis Syphilis primitive Syphilis secondaire Syphilis Primāre Syphilis Secundäre Syphilis. Syn. Constitutio-nelle Syphilis Sifilide S. primaria S. secondaria

DISEASES OF THE WHOLE BODY.

20. Sporadic cholera. Synonyms, Simple cholera, Cholera nostras, Cholera infantum.

21. Epidemic diarrhœa.

22. Dysentery.

Sub-Group 2.

23. Malarial fever.

a. Intermittent. Synonym, Ague.

b. Remittent.

c. Malarial cachexia

24. Beri-Beri.

Sub-Group 3.

25. Phagedæna.

Varieties: a. Sloughing phagedæna. b. Hospital gangrene.

26. Erysipelas.

Varieties: a. Simple. b. Phlegmonous.

27. Pyæmia.

28. Septicæmia.

Puerperal fever.

Note.—The term "Puerperal fever" should no longer be used. Pyæmia, Septicæmia, and Erysipelas occurring in puerperal women should be described as "Puerperal pyæmia," "Puerperal septicæmia," and "Puerperal erysipelas" respectively. The other conditions included under the term "Puerperal fever" should be returned according to No. 513, p. 117, under Diseases of Parturition, the word "Puerperal" being in all cases prefixed to the word denoting the local process.

Sub-Group 4.

29. Syphilis. Synonym, Pox.

a. Primary. Hard chancre or infecting sore.

b. Secondary, or Constitutional.

Note.—" Tertiary syphilis" is a term sometimes applied to the later symptoms when separated by an interval of apparent health from the ordinary Secondary syphilis. Note.—For list of processes, see p. 313.

LATIN EQ. 30. Gonorrhœa	F вексн Gonorrhée. <i>Syn.</i> Blennorrhagie	GERMAN Tripper. Syn. Go- norrhöe	Italian Gonorrea
	Classis	5.	
31. Hydrophobia	Hydrophobie	Hundswuth. Syn. Wasserscheu	Idrofobia
32. Equinia VFarciminum	Morve Farcin	Rotz Wurm	Ciamurro Farcino
 33. Equinia mitis 34. Febris splenica. <i>Idem valet</i> Morbus lanarius 	Morve bénigne Charbon	Rotz Milzbrandfieber	Equinia Febbre splenica. Malattia degli scardassori di lana
VPustula maligna	Pustule maligne	Milzbrand. Syn. Pustula maligna, Karbunkel-	Pustola maligna

10

Ordo II.

MORBI QUI E CAUSIS EXTERNIS (VENENIS SOLUM MORBIDIS EXCEPTIS) ORIUNTUR.

Classis 1.

MORBI PARASITICI.

35. Parasiti animales

86. Parasiti vegetabiles Parasite

Parasite animal Th Parasite végé- Pf tal

Thierische Parasiten Pflanzliche Parasiten

krankheit

Parassiti vegetabili

Parassiti animali

Classis 2.

VENENORUM EFFECTUS.

37. Venena animalia

38. Venena vegetabilia

39. Venena inorganica

Poisons d'origine animale Poisons d'origine végétale Poisons de nature inorganique Thierische Gifte Pflanzliche Gifte Anorganische Gifte Veleni animali

Veleni vegetabili

Veleni inorganici

DISEASES OF THE WHOLE BODY.

30. Gonorrhœa. Synonyms, Clap, Blennorrhœa, Blennorrhœia.

Sub-Group 5.

- 31. Hydrophobia. Synonym, Rabies.
- 32. Glanders.

Variety : Farcy.

- 33. Horse-pox.
- 34. Splenic fever. Synonyms, Charbon, Wool-sorter's disease.

Variety : Malignant pustule.

Note.—Although the term Anthrax is used by authors as a synonym of Splenic fever and Charbon, it is not here included, being already generally accepted as the classical equivalent of Carbuncle. To the latter meaning, according to this Nomenclature, its use should be restricted.

GROUP B.

DISEASES DEPENDENT ON EXTERNAL AGENTS OTHER THAN MORBID POISONS.

Sub-Group 1.

DISEASES DEPENDENT ON PARASITES.

35. Animal parasites.

36. Vegetable parasites. For a list of the parasites infesting the human body, see p. 284, et seq.

Sub-Group 2.

Effects of Poisons.

37. Animal poisons.

38. Vegetable poisons.

39. Inorganic poisons. For a list of poisons, see p. 199, et seq.

Classis 3.

LÆSIONUM ET AËRUM EFFECTUS.

LATIN EQ.	FRENCH	German	ITALIAN
40. Corporum extraneo- rum effectus	Effets de la pré- sence de corps étrangers	Wirkungen von Fremdkörpern	Effetti della pre- senza di corpi estranei
41. Læsionum mechani- carum effectus	Effets de lésions mécaniques	Wirkungen von mechanischen Einflüssen	Effetti di corpi meccanici
a. Generales b. Locales	Généraux Locaux	Allgemeine Locale	Generali Topici
42. Nimii nisus et inten- tionis effectus	De travail et d'efforts excessifs	Wirkungen von übermässiger Anstrengung und Spannung	Effetti d'eccessivo sforzo
43. Veneris immodicæ effectus	Effets d'excès vé- nériens	Wirkungen von geschlecht- lichen Aus- schweifungen	Effetti d'eccessi venerei
44. Caloris effectus	Effets de la chaleur	Wirkungen von Hitze	Effetti dal caldo
45. Frigoris effectus	Effets du froid	Wirkungen von Kälte	Effetti dal freddo
46. Electricitatis ef- fectus	Effets de l'électri- cité	Wirkungen von Electricität	Effetti d'elettricità
47. Rerum chemica- rum effectus	Effets d'agents chimiques	Wirkungen von chemischen Agentien	Effetti d'agenti chimici
48. Aërum effectus	Effets du climat	Wirkungen des Klimas	Effetti d'influenze climateriche

Classis 4.

MORBI DIÆTETICI.

49. Acrasia, <i>sive</i> cibi nimietas	Excès de table	Ueberladung	C
50. Fames	Faim et privation	Hunger	In
51. Scorbutus	Scorbut	Scorbut	S
52. Alcoholismus	Alcoöl	Alcoholismus	A
V.—Delirium tremens, sive alcoholicum	Delirium tremens	Delirium tremens- Syn. Säufer wahnsinn	

Crapula

Inedia Scorbuto Alcoolismo Delirium tremens

DISEASES DEPENDENT ON EXTERNAL AGENTS.

Sub-Group 3.

EFFECTS OF INJURIES AND CLIMATE.

40. Effects of the presence of foreign bodies.

Effects of mechanical injuries.
 a. General.
 b. Local.

42. Effects of excessive exertion and strain.

43. Effects of excessive venery.

44. Effects of heat.

45. Effects of cold.

46. Effects of electricity.

47. Effects of chemical agents.

48. Effects of climate.

For list of injuries, see p. 215, et seq.

Sub-Group 4.

DISEASES PRODUCED BY ERRORS OF DIET.

49. Surfeit.

50. Starvation.

51. Scurvy.

52. Alcoholism. Variety: Delirium tremens.

.

Ordo III.

MORBI EX EVOLUTIONE.

	LATIN EQ.	FRENCH	German	ITALIAN
53.	Partus intempes- tivus	Naissance avant terme	Frühgeburt	Parto prematuro
54.	Deformitates in- genitæ	Vices de conform- ation	Missbildungen	Vizi di conforma- zione
55.	Debilitas	Débilité	Schwäche	Debolezza
56.	Senectus	Marasme sénile	Hohes Alter	Vecchiaja

Ordo IV.

MORBI NON IN CLASSES DISTRIBUTI.

57. 1	Rheumatismus acutus. <i>Idem</i> <i>valet</i> Febris rheumatica	Rhumatisme arti- culaire aigu	Acuter Gelenk- rheumatismus. Syn. Rheuma- tisches Fieber	Reumatismo arti- colare acuto
58. 1	Rheumatismus	Rhumatisme	Rheumatismus	Reumopatia
59. I	Podagra	Goutte	Gicht	Podagra
60. (Osteoarthritis	Arthrite sêche	Deformirende Ge- lenkentzündung	Osteo-artritide
61. (Cystis	Kyste	Cyste	Cistide
62. T	l'umores non ma- ligni	Tumeurs non-ma- lignes	Gutartige Ge- schwülste	Tumori non-ma- ligni
63. T	fumores maligni, item, Cancer Sar- coma, etc.	Tumeursmalignes	Bösartige Ge- schwülste, ein- schliesslich Krebs, Sarkom, etc.	Tumori maligni, Cancro, Sarco- ma, etc.
64. I	Fuberculum	Tubercule	Tuberkel	Tubercolo
65. S	Struma	Scrofule	Scrophulose	Scrofola
66. R	Rachitis	Rachitisme	Rhachitis. Syn. Englische Krankheit	Rachitide
67. C	retinismus	Crétinisme	Cretinismus	Cretinismo
68. N	Iyxœdema	Myxœdéma	Myxoedem	Mixedema

GROUP C.

DEVELOPMENTAL DISEASES.

- 53. Immaturity at birth. Synonym, Premature birth.
- 54. Malformations.
 - See list at p. 293.
- 55. Debility.

56. Old age.

GROUP D.

NOT CLASSIFIED.

57. Rheumatic fever. Synonym, Acute rheumatism.

58. Rheumatism.

Note.—Under this term it is proposed to include such affections as are generally described as subacute and chronic rheumatism.

- 59. Gout.
- 60. Osteo arthritis. Synonyms, Arthritis nodosa, Arthritis deformans, Rheumatoid arthritis.
- 61. Cyst.

To be returned under the several anatomical systems. 62. Non-malignant new growth.

63. Malignant new growth, including Cancer, Sarcoma, &c.

Note.—For list of new growths and cysts, see p. 307.

64. Tubercle.

Note.—For list of processes, see p. 315. 65. Scrofula.

66. Rickets.

- 67. Cretinism.
- 68. Myxœdema.

LATIN EQ.	FRENCH	German	ITALIAN
69. Lepra vera. <i>Idem</i> <i>valet</i> Elephanti- asis Græcorum	Lèpre vraie. Syn. Eléphantiasis des Grecs	Aussatz	Lebbra. <i>Sin.</i> Elefantiasi dei Greci
70. Morula	Pian	Framboesia	Framboësia
71. Parangia	Parangia	Parangi	Parangi
72. Purpura	Purpura	Purpura	Porpora
73. Anæmia	Anémie	Anaemie. Syn Blutarmuth	Anemia
74. Chlorosis. <i>Idem va-</i> <i>let</i> Fœminarum pallor luteus	Chlorose. Syn. Pales couleurs	Chlorose. Syn. Bleichsucht	Clorosi
75. Anæmia idiopathica	Anémie grave	Progressive per- niciöse anaemie	Anemia idiopatica
76. Leucocythæmia	Leucocythémie	Leukaemie	Leucocitemia
77. Hæmophilia	Hémophilie	Bluterkrankheit. Syn. Haemophilie	Emofilia
78. Diabetes mellitus	Diabete sucré	Zuckerharnruhr	Diabete mellito
79. Glycosuria	Glycosurie	Glycosurie	Glicosuria

69. Leprosy. Synonym, Elephantiasis Græcorum. Varieties : a. Tubercular. b. Anæsthetic. Note.—Elephantiasis Arabum is a different

disease, and is to be returned under No. 62, and p. 309.

70. Yaws.

71. Parangi.

72. Purpura.

73. Anæmia.

74. Chlorosis. Synonym, Green sickness.

75. Idiopathic anæmia. Synonym, Pernicious anæmia.

76. Leucocythæmia. Synonym, Leuchæmia.

77. Hæmophilia.

78. Diabetes mellitus. Synonym, Persistent glycosuria.
 79. Glycosuria.

PARTIUM SINGULARUM MORBI. (MORBI LOCALES).

NERVORUM APPARATUS MORBI.

CLASSIS 1.

LATIN EQ.	FRENCH	GERMAN	ITALIAN
80. Hypertrophia	Hypertrophie	Hypertrophie	Ipertrofia
81. Atrophia	Atrophie	Atrophie	Atrofia
82. Congestio	Congestion	Congestion	Congestione
83. Hæmorrhagia	Hémorrhagie	Hæmorrhagie	Emorragia
84. Anæmia	Anémie	Anaemie	Anemia
85. Hydrops	Hydropisie	Wassersucht	Idropisia
V. aHydrocephalus chronicus sive longus	Hydrocéphale chro- nique	Chronischer Hydro- cephalus	Idrocefalo eronico
1. Ingenitus	Congénitale	Angeborener	Congenito
2. Actionis morbidæ effectus <i>sive</i> acqui- situs	Acquise	Erworbener	Acquisite
bHydrorrhachis interna	Hydrorachis interne	Hydrorrhachis in- terna	Idrorachitide in- terna

LOCAL DISEASES.

19

DISEASES OF THE NERVOUS SYSTEM.

The diseases printed in *Italics* under this heading are inserted for the sake of local classification only, and are not to be registered here, but at the place referred to in each instance by number.

It has been found necessary to divide this section into three sub-sections. The first contains the names of morbid states and processes affecting the several parts of the nervous system; the second, the names of symptoms and groups of symptoms related with such pathological conditions or with other conditions not accurately known; the third, the names of mental diseases.

Cases should be returned according to the first subsection when the pathological conditions shall have been verified by post-mortem examination, or may be inferred with certainty from the symptoms. But cases wanting such verification should be returned according to the second and third sub-sections.

SUB-SECTION 1.

The names refer, unless it be otherwise indicated, to affections of the Brain and Spinal Cord, their membranes, and the nerves; and, in returns, the parts affected should be specified.

80. *Hypertrophy.

81. *Atrophy.

82. *Congestion.

- 83. *Hæmorrhage.
- 84. *Anæmia.

85. *Dropsy.

Varieties :

a. Chronic hydrocephalus.

1. Congenital.

2. Acquired.

b. Hydrorrhachis interna.

^{*} The part affected should be specified according to the following order:-Dura mater, Arachnoid, Pia mater, Cerebrum, Corpus striatum, Thalamus, Cerebellum, Pons Varolii, Medulla oblongata, Spinal cord, Nerves, Cerebral ventricles.

		20		
	LATIN EQ.	FRENCH	German	ITALIAN
86. I	nflammatio	Inflammation	Entzündung	Infiammazione
	1. Cerebri et medullæ spinalis mem- branarum. Idem valet Meningitis cerebrospinalis	Méningite cérébro- spinale	Cerebrospinal - me- ningitis	Meningitide cere- brospinale
	2. Cerebriet ejus mem- branarum. <i>Idem</i> <i>valet</i> Meningo- encephalitis	du cerveau et de ses membranes. Meningo - ence - phalite	des Gehirns und seiner Häute	del cervello e sue membrane
	3. Cerebri membra- narum. Idem valet Meningitis	Méningite	Gehirnhautentzün- dung. Syn. Meningitis	Meningitide
	Va. Duræ ma- tris	de la dure-mère	derDuraMater <i>Syn.</i> Pachymeningitis	della dura madre
	V.—b. Piæ matris et membranæ arachnoidis	de la pie mère et de l'arachnoïde	der Pia Mater und Arachnoidea <i>Syn.</i> Leptomeningitis	della pia madre e dell'aracnoïde
(64.)	Vc. Meningitis tuberculosa. Id. valet Hydro- cephalus acutus	Méningite tubercu- leuse	Tuberculöse Hirn- hautentzündung. Syn. Acuter Wasserkopf	Meningitide tuber colare, Sin. Idro cefalo acuto
(29.)	V.—d. Meningitis syphilitica	Méningite syphi- litique	Syphilitische Me- ningitis	Meningitide sifili tica
	4. Cerebri inflamma- tio. Idem valet Encephalitis	Cérébrite	Entzündung der Hirnsubstanz	Infiammazione de cervello
	5. Meningomyelitis	Méningo-myélite	Entzündung des Rückenmarks und seinerHäute. Syn. Meningo- myelitis	Meningo-mielitid
	6. Meningitis spinalis	Méningite spinale	Entzündung der Rückenmarks- häute. Syn. Me- ningitis spinalis	Meningitide spi nale
	V.—a. Pachyme- ningitis	Pachyméningite	Pachymeningitis	Pachimeningitide
(64.)	Vb. Tuberculosa	Tuberculeuse	Tuberculöse	Tubercolosa
(29.)	V.—c. Syphilitica	Syphilitique	Syphilitische	Sifilitica
	7. Myelitis	Myélite	Entzündung des Rückenmarks. Syn. Myelitis	Mielitide
	V. Cornuum ante- riorum. <i>Idem</i> <i>valet</i> Poliomye- litis anterior	Des cornes anté- rieurs. Syn. Polio - myélite antérieure	Der Vorderhörner. Syn. Polio- myelitis anterior Essentielle Kin- der-lähmung	Polio - mielitid anteriore
	8. Neuritis	Névrite	Neuritis	Neuritide
(15.)	Febris cerebrospinalis	Méningite cérébro- spinale épidé- mique	Epidemische Me- ningitis	Febbre cerebro spinale
87. (Cerebri abscessus	Abcès du cerveau	Abscess (des Ge- hirns)	Ascesso cerebral
	a. Ex auris morbo	Suite de maladie de l'oreille	Von Affectionen des Felsenbeins	da malattia dell orecchio
(27.)	b. Pyæmicus	d'origine pyohé- mique	Pyaemischer	Piemico

86. Inflammation.

- 1. Of the membranes of the brain and spinal cor-Synonym. Cerebro-spinal meningitis.
- 2. Of the brain and its membranes. Synonym, Meningo-encephalitis.
- 3. Of the cerebral membranes. Synonym, Meningitis.

Varieties :

- a. Of the dura mater. Synonym, Pachymeningitis.
- b. Of the pia mater and arachnoid.
- (64.) c. Tubercular meningitis. Synonym, Acute hydrocephalus.
- (29.) d. Syphilitic meningitis.
- 4. Of the brain. Synonym, Encephalitis.
- 5. Of the spinal cord and its membranes. Synonym, Meningo-myelitis.

6. Spinal meningitis.

Varieties :

- a. Pachymeningitis.
- (64.) b. Tubercular.

(29.) c. Syphilitic.

7. Myelitis.

Variety:

Of the anterior cornua. Synonyms, Anterior poliomyelitis, Tephromyelitis, Anterior cornual myelitis (Essential paralysis, Infantile paralysis).

8. Neuritis.

(15.) Cerebro-spinal fever.

- 87. Abscess of the brain. Varieties :
 - a. From disease of the ear.
- (27.) b. Pyæmic.

	22		
LATIN EQ. 88. Mollities	FRENCH Ramollissement	GERMAN Erweichung (des	ITALIAN Rammollimento
1. rubens.	1	Gehirns) 1. rothe	1. rosso
2. albens	1. rouge 2. blanc	2. weisse	2. bianco
3. flavens	3. jaune	3. gelbe	3. giallo
89. Sclerosis	Sclérose	Sclerose	Sclerosi
00. Delet0818	Scierose	belefuse	ocierosi
1. Circumscripta	Circonscrite. Syn. Rubanée, en plâques dissémi- nées	Inselförmige mul- tiple	Isolata
2. Diffusa	Diffuse	Diffuse	Diffusa
3. Miliaria	Miliaire	Miliare	Miliare
Distributiones variæ			
a. Cornuum ante- riorum materiæ cinereæ medullæ spinalis	Des cornes anté- rieurs de la moëlle	Der grauen Vor- derhörner des Rückenmarks. Syn. Progressive Muskelatrophie	Delle colonne au- teriori
b. Columnarum lateralium	Des cordons laté- raux	Der Seitenstränge. Syn. Spastische Spinalparalyse	Delle colonne late- rali
c. Columnarum posteriorum	Des cordons posté- rieurs (ataxie lo- comotrice, mala- die de Duch- enne).Syn.Tabes dorsalis	Der Hinterstränge. Syn. Tabes dor- salis	Delle colonne pos- teriori (atassia locomotrice. Sin. Tabe dorsale)
d. Nervorum	Des nerfs	Der Nerven	Dei nervi
90. Cystis	Kyste	Cyste	Ciste
(62.) Tumores non maligni	Tumeurs non-ma- lignes	Gutartige Ge- schwülste	Tumori non-ma- ligni
(63.) Tumores maligni	Tumeurs malignes	Bösartige Ge- schwülste	Tumori maligni
(64.) Tubercula deposita	Dépôt tuberculeux	Tuberculöse Ablagerung	Deposito tubercolare
1. Tubercula miliaria, sive Granulosa	Miliaire, Granula- tion tuberculeuse	Miliar- oder gra- nulärer Tuberkel	Tubercolo miliare
2. Tubercula flava	Tubercule jaune	Gelber Tuberkel	Tubercolo giallo
(29.) Morbus syphiliticus	Maladie syphili- tique	Syphilitische Af- fection	Malattia sifilitica
(35-36.) Morbus para- siticus	Maladie parasi- taire	Parasitäre Erkrankungen	Malattia parassi- tica
(40-48.) Lasiones	Blessures	Verletzungen	Lesioni

88. Softening, of brain or cord.

1. Red.

2. White.

3. Yellow.

89. *Sclerosis. Synonym, Chronic interstitial inflammation, formerly called Grey degeneration.

Varieties :

1. Insular. Synonym, Disseminated.

- 2. Diffuse.
- 3. Miliary.

Varying distributions :

a. Of the anterior cornua of the grey matter of the spinal cord (Progressive muscular atrophy).

b. Of the lateral columns (Spastic spinal paralysis).

c. Of the posterior columns (Locomotor ataxy. Synonym, Tabes dorsalis).

d. Of nerves.

*90. Cyst.

*(62.)	Non-malignant New Growth	.)	Return	acco	ording to	the
		7			tumours	at
*(63.)	Malignant New Growth.	J	page	307.		

*(64.) Tuberculosis.

1. Miliary or granular tubercle.

Note.-To be referred to Tubercular meningitis.

2. Yellow tubercle.

*(29.) Syphilitic disease.

*(35-36.) Parasitic disease.

Return cases of this kind according to list at p. 284. *(40-48.) Injuries.

Return according to list at pages 219, 227, and 237.

^{*} The part affected should be specified according to the following order:--Dura mater, Arachnoid, Pia mater, Cerebrum, Corpus striatum, Thalamus, Cerebellum, Pons Varolii, Medulla oblongata, Spinal cord, Nerves, Cerebral ventricles.

	24		
LATIN EQ.	FRENCH	German	ITALIAN
(44.) Nimii caloris effectus	Effets de chaleur excessive	Wirkung grosser Hitze	Effetti d'eccessivo caldo
a. Solis ictus. Idem valet Insolatio	Coup de soleil. Syn. Insolation	Sonnenstich	Colpo di sole
b. Apoplexia e calore	Apoplexie suite de chaleur	Hitzschlag	Apoplessia da afa
(54.) Deformitates inge- nitæ	Vices de confor- mation	Missbildungen	Vizi di conforma- zione
a. Meningocele b. Encephalocele. c. Spina bifida	Méningocèle Encephalocèle Spina bifida	Meningocele Encephalocele Spina bifida	Meningocele Encefalocele Spina bifida
(299-310.) Arteriarum cerebralium morbi	Maladies des ar- tères cérebrales	Krankheiten der Gehirnarterien	Malattie delle ar- terie cerebrali
311–320.) Venarum et sinuum cerebra- lium morbi	Maladies des veines et sinus céré- braux	Erkrankungen der Gehirnvenen und der Sinuse	Malattie delle vene cerebrali e dei seni
	CLASSIS	2.	
91. Apoplexia	Apoplexie	Apoplexie. Syn. Hirnschlag	Apoplessia
92. Paralysis	Paralysie	Paralyse. Syn. Lähmung	Paralisi
93. Hemiplegia	Hémiplégie	Hemiplegie. Syn. Halbseitige Lähmung	Emiplegia
94. Paraplegia	Paraplégie	Paraplegie	Paraplegia
V. Hemiparaplegia	Hémiparaplégie	Hemiparaplegia	Emiparaplegia
95. Paralysis localis	Paralysie locale	Oertliche Läh- mung	Paralisi locale
96. Ophthalmoplegia externa	Ophthalmoplégie externe	Ophthalmoplegia externa	Oftalmoplegia esterna
97. Paralysis glosso- labiopharyngea	Paralysie bulbaire. Syn. Labio- glosso-laryngée	Glosso-labio-pha- ryngealparalyse <i>Syn.</i> Bulbärpa- ralyse	Paralisi glosso- labio-faringea
98. Paralysis ascen- dens acuta	Paralysie aiguë ascendante	Acute aufstei- gende Spinal- paralyse	Paralisi acuta ascendente
99. Paralysis post morbum acutum	Paralysie suite de maladie aiguë	Paralyse nach acuten Krank- heiten	Paralisi in seguito a malattie acute
V. Paralysis diph- therica	Paralysie diphthé- ritique	Diphtheritische Lähmung	Paralisi difteri- tica

DISEASES OF THE NERVOUS SYSTEM.

(44.) Heat-stroke.

Varieties : a. Sunstroke. Synonym, Insolatio.

b. Heat-apoplexy.

*(54.) Malformations.

Return according to list at pages 293, 299, 301, 303.

a. Meningocele.

b. Encephalocele.

c. Spina bifida.

(299-310.) Diseases of the cerebral arteries.

(311-320.) Diseases of the cerebral veins and sinuses.

SUB-SECTION 2.

91. Apoplexy. Synonym, Stroke.

- 92. Paralysis. Synonym, Palsy. Note.—This term is to be used only when exact information is wanting.
- 93. Hemiplegia.
- 94. Paraplegia. Variety: Hemiparaplegia.
- 95. Local paralysis.

96. Ophthalmoplegia externa.

97. Glosso-labio-pharyngeal paralysis. Synonym, Bulbar paralysis.

Note.-The nerves affected should be specified.

- 98. Acute ascending paralysis.
- 99. Paralysis after acute disease.

Variety : Diphtheritic paralysis.

^{*} The part affected should be specified according to the following order :--Dura mater, Arachnoid, Pia mater, Cerebrum, Corpus striatum, Thalamus, Cerebellum, Pons Varolii, Medulla oblongata, Spinal cord, Nerves, Cerebral ventricles.

	26		
LATIN EQ.	FRENCH	German	ITALIAN
100. Paralysis toxica	Paralysie toxique	Toxische Spinal- paralyse	Paralisi tossica
a. Paralysis ex plumbo	Paralysie satur- nine	Bleilähmung	Paralisi litargi- rosa
V. Paralysis carpum debilitans	Paralysie des ex- tenseurs de l'avant-bras	Handextensoren- lähmung	Paralisi degli es- tensori della mano
101. Paralysis pseudo- hypertrophica	Paralysie pseudo- hypertrophique	Pseudo-Hypertro- phie der Mus- keln	Paralisi pseudo- ipertrofica
102. Anæsthesia	Anesthésie	Anaesthesie	Anestesia
103. Anæsthesia generalis	Anesthésie géné- rale	Allgemeine Anaesthesie	Anestesia gene- rale
104. Hemianæsthesia	Hémianesthésie	Hemianaesthesie	Emianestesia
105. Anæsthesia localis	Anesthésie locale	Lokale Anae- sthesie	Anestesia topica
106. Eclampsia	Éclampsie	Eklampsie	Eclampsia
107. Convulsio (sive Membrorum dis- tentio) infantilis	Convulsions de l'enfance	Kinderkrämpfe	Convulsioni dei bambini
108. Laryngismus stri- dulus. <i>Idem va-</i> <i>lent</i> Spasmus glottidis, Angina spasmodica	Spasme de la glotte. Syn. Angine spas- modique	Millar'sches Asth- ma. Syn. Krampf der Glottis, Spas- mus glottidis	Spasmo della glot- tide
109. Musculorum spas- mus	Spasme muscu- laire	Muskelkrampf	Spasmo muscolore
1. Tonicus	Tonique	Tonischer	Tonico
2. Clonicus	Clonique	Klonischer	Clonico
V.			
a. Notariorum spas- mus	Crampe des écri- vains	Schreibekrampf	Spasmo degli scrivani
b. Spasmus histri- onicus	Crampe faciale	Mimischer Ge- sichtskrampf	Spasmo istrionico
c. Balbuties	Bégaiement	Stammeln	Balbuzie
d. Torticollis	Torticollis	Nickkrampf. Syn. Torticollis	Torticolli
e. Athetosis	Athétose	Athetosis	Atetosi
f. Post hemiplegiam chorea	Chorée post-hémi- plégique	Chorea nach Hemi- plegie	Corea post- emiplegica
110. Tremor ex hydrar- gyro	Tremblement mercuriel	Quecksilberzittern	Tremito mercu- riale
111. Paralysis agitans	Paralysie agitans	Paralysis agitans	Paralisi tremola

100. Toxic paralysis.

- a. Lead palsy. Variety: Wrist-drop.
- 101. Pseudo-hypertrophic paralysis.
- 102. Anæsthesia. *Note.*—This term is to be used only when exact information is wanting.
- 103. General anæsthesia.
- 104. Hemi-anæsthesia.

105. Local anæsthesia.

Note.-The distribution should be specified.

- 106. Eclampsia. Synonym, Symptomatic convulsions. Note.—When the cause is known, the return should be made under the head of that cause.
- 107. Infantile convulsions.
- 108. Laryngismus stridulus. Synonyms, Spasm of the glottis, Spasmodic croup.
- 109. Spasm of muscle. Synonym, Cramp. Note.—The muscles affected should be specified.
 - 1. Tonic.
 - 2. Clonic.

Varieties of spasm:

- a. Writer's cramp. Synonym, Scrivener's palsy.
- b. Histrionic spasm.
- c. Stammering.
- d. Wry-neck. Synonym, Torticollis.
- e. Athetosis.
- f. Post-hemiplegic chorea.
- 110. Mercurial tremor.

111. Paralysis agitans. Synonym, Shaking palsy.

112.	Aphasia	Aphasie	Aphasie
113.	Mutitas	Mutisme, Mutité	Stummheit
114.	Hyperæsthesia	Hyperesthésie	Hyperaesthesie
115.	Hyperæsthesia generalis	Hyperesthésie générale	Allgemeine Hyperaesthesie
116.	Hyperæsthesia localis	Hyperesthésie locale	Lokale Hyperae- sthesie
117.	Neuralgia	Névralgie	Neuralgie

FRENCH

V. : a. Neuralgia faciei

LATIN EQ.

1

b. Ischias 118. Vertigo V. Auditoria

119. Hemicrania

120. Tetanus.

V. Trismus

121. Tetania (31.) Hydrophobia

122. Epilepsia

123. Chorea.

V.-Hemichorea 124. Hysteria V.-Hysteroepilepsia. 125. Catalepsis

126. Syncope, sive Animæ defectio

faciale Sciatique Vertige Auriculaire. Syn. Maladie de Ménière Migraine

Névralgie

Tétanos

Trismus

Tétanie Hydrophobie

Syncope

Épilepsie, Haut Mal Chorée. Danse de St. Guy Hémichorée Hystérie Hystéro-epilepsie Catalepsie

Neuralgie Ischias Schwindel Ohrenschwindel. Syn. Ménièresche Krankheit Hemicranie. Syn. Migraine Tetanus. Syn. Starrkrampf Trismus. Syn. Kieferklemme Tetanie Hydrophobie. Syn. Wasserscheu Epilepsie. Fallsucht Veitstanz. Syn. Chorea Hemichorea Hysterie Hysteroepilepsie

Gesichts-

Micrania Tetano

Trismo

Tetano Idrofobia

Epilessia

Corea

Emicorea Isterismo Istero-epilessia Catalepsia

Sincope

CLASSIS 3.

MENTIS AFFECTUS.

127. Hypochondriasis 128. Insania

Hypochondrie Folie, Aliénation mentale

Hypochondrie Irresein

Catalepsie

Syncope

Ipocondriasi Insania

28

GERMAN

Afasia Mutezza Iperestesia

ITALIAN

Iperestesia generale Iperestesia locale

Neuralgia

Faciale neuralgia Sciatica Vertigine Uditoria

- 112. Aphasia.
- 113. Dumbness.
- 114. Hyperæsthesia.

Note.—This term is to be used only when exact information is wanting.

- 115. General hyperæsthesia.
- 116. Local hyperæsthesia. Note.—The distribution should be specified.
- 117. Neuralgia.

Note.—The locality should be specified. *Varieties*:

a. Facial. Synonym, Tic douloureux.

- b. Sciatica.
- 118. Vertigo. Variety: Auditory. Synonym, Ménière's disease.
- 119. Megrim. Synonym, Paroxysmal sick-headache.
- 120. Tetanus. Synonym, Lock-jaw.

Variety : Trismus.

- 121. Tetany.
- (31.) Hydrophobia.
- 122. Epilepsy. Synonym, Falling sickness.
- 123. Chorea. Synonym, St. Vitus's dance.

Variety : Hemichorea.

- 124. Hysteria. Variety : Hystero-epilepsy.
- 125. Catalepsy.
- 125A. Somnambulism.
- 126. Syncope.

SUB-SECTION 3.

MENTAL DISEASES.

- 127. Hypochondriasis.
- 128. Insanity.

Note.—This term should be employed only when the case does not manifestly come under one of the following heads:—

	LATIN EQ.	FRENCH	German	ITALIAN
129.	Mania	Manie	Manie. Syn. Tob- sucht	Pazzia
130.	Melancholia	Mélancholie	Melancholie	Malinconia
	Dementia, ex aliqua causa prodiens	Démence	Blödsinn, mit Ein- schluss des erworbenen	Demenza
132.	Amentia. Idem valet Mentis imbecillitas in- genita	Idiotisme	Idiotismus (ange- borener)	Idiotismo (innato)
133.	Insanorum para- lysis generalis	Paralysie des aliénés. <i>Syn.</i> Paralysie géné- rale	Allgemeine pro- gressive Para- lyse. Syn. Paralyse der Irren	Paralisi generale de'pazzi
134.	Puerperarum in- sania	Folie puerpérale	Puerperales Irre-	Insania puerperale
135.	Epilepticorum in- sania	Délire épileptique	Epileptisches Irresein	Insania epilettica
136.	Pubescentium in- sania	Hypochondrie des jeunes	Pubertätsirresein	Insania pube- scente
137.	Insania climacte- rica	Aliénation clima- térique	Klimakterisches Irresein	Insania climate- rica
138.	Insania senilis	Démence sénile	Seniles Irresein	Insania senile
139.	Insania toxica, ex alcohole, poda- gra, plumbo, etc.	Délire alcoölique, goutteux, sa- turnin	IrreseinausIntoxi- cationen durch Alkohol, Gicht, Blei	Insania tossica, da alcoole, gotta, piombo
(52)	. V.—Delirium tre- mens, sive Al- coholicum	Delirium tremens	Delirium tremens. Syn. Säuferwahn- sinn.	Delirio tremolo
140.	Insania trauma- tica	Délire traumatique	Traumatisches Irresein	Insania trauma- tica
141.	Insania cum mani- festa cerebri de- pravatione con- juncta	Folie suite de ma- ladie organique du cerveau	Irreseinverbunden mit organis- chen Verän- derungen im Gehirn	Insania accom- pagnata da certa o certe lesioni del cervello
142.	Insania febres, vis- cerum inflamma- tiones, etc., sub- sequens	Aliénation men- tale suite de fièvres, d'in- flammation des viscères, etc.	Consecutives Ir- resein nach fie- berhaften Pro- cessen, entzünd- lichen Organer- krankungen, u.s.w.	Insania in seguito a febbri, a in- fiammazioni dei visceri, etc.

- 129. Mania.
- 130. Melancholia.
- 131. Dementia, including Acquired imbecility.
- 132. Idiocy. Synonym, Congenital imbecility.
- 133. General paralysis of the insane.
- 134. Puerperal insanity.
- 135. Epileptic insanity.
- 136. Insanity of puberty.
- 137. Climacteric insanity.
- 138. Senile insanity.
- 139. Toxic insanity, from alcohol, gout, lead, etc.

Variety :

- (52.) Delirium tremens.
- 140. Traumatic insanity.
- 141. Insanity associated with obvious morbid change or changes in the brain.
- 142. Consecutive insanity, from fevers, visceral inflammations, etc.

Note.—So-called cases of Monomania should be named according as the prevailing symptoms are those of Mania, Melancholia, or Dementia; and distinct hereditary tendency should be mentioned.

OCULORUM MORBI.

TUNICÆ CONJUNCTIVÆ MORBI.

LATIN EQ. 143. Hyperæmia 144. Ecchymosis 145. Œdema sub tunica conjunctiva a. Chemosis $V. \left\{ \begin{array}{l} Inflammation is \\ Passiva \end{array}
ight.$ 146. Emphysema 147. Conjunctivitis. Idem valet Ophthalmia a. Catarrhalis. Idem valet Mucopurulenta b. Purulenta 1. Simplex 2. Gonorrhoïca (30.)3. Neonatorum c. Membranosa Diphtherica (14.) d. Phlyctenularis. Idem valet Pustularis, herpetica, scrofulosa e. Chronica f. Granularis. Idem valet Trachoma 1. Papillaris 2. Follicularis g. Xerophthalmia (62.) Tumores non maligni a. Pterygium (Unguis, Cels.) b. Pinguecula (63.) Tumores maligni

FRENCH Hyperémie Ecchymose Œdème sous-conjonctival, Chemosis Inflammatoire Passif Emphysème Conjonctivite.Syn. Ophthalmie

> Ophthalmie catarrhale Syn. Muco-purulente Ophthalmie purulente Simple Ophthalmie blennorrhagique

Des nouveau-nés Membraneuse

Diphthéritique

Phlycténulaire Syn. Pustuleuse, herpétique, scrofuleuse

Chronique

Granuleuse. Syn. Trachoma

Papillaire

Folliculaire

Xérophthalmie Tumeurs non-malignes

Ptérygion

Pinguicula Tumeurs malignes GERMAN Hyperaemie Ekchymosis Oedem

> Chemosis Entzündliche Passive

Emphysem Entzündung der Bindehaut. Syn. Augenent-

zündung Catarrhalische Augenentzündung

Purulente Augenentzündung

Einfache Gonorrhoische

Der Neugeborenen Membranöse Diphtheritische

Phlyctenuläre. Syn. Pustuläre, herpetische, scrophulöse

Chronische Granulöse, S

Granulöse. Syn. Trachom

Papilläres Folliculäres

Xerophthalmus Gutartige Ge-

schwülste Pterygium. Syn. Flügelfell Pinguecula

Bösartige Geschwülste ITALIAN Iperemia Ecchimosi Edema del tessuto subcongiuntivo. Chemosi Infiammatoria Passiva Enfisema Congiuntivitide

Oftalmia catarrale

Oftalmia purulenta Semplice

Oftalmia gonorroica

Dei neonati

Membranosa

Difteritica

Flittenulare. Sin. Pustulare, Erpetica, scrofolosa

Cronica Granulare. Sin. Tracoma

Papillare Folliculare

Serottalmia

Tumori non-maligni Pterigio

Pinguecula Tumori maligni

33

Register the diseases printed here in *Italics*, not under this heading, but at the place referred to in each instance by number.

DISEASES OF THE CONJUNCTIVA.

- 143. Hyperæmia.
- 144. Ecchymosis.

145. *Œdema.

a. Chemosis. { Inflammatory. Passive.

146. *Emphysema.

147. Conjunctivitis. Synonym. Ophthalmia.

a. Catarrhal. Synonym, Muco-purulent.

b. Purulent.

1. Simple.

(30.)

(14.)

2. Gonorrhœal.

3. Of new-born infants.

c. Membranous.

Diphtheritic.

d. Phlyctenular. Synonyms, Pustular, herpetic, scrofulous.

e. Chronic.

f. Granular. Synonym, Trachoma.

1. Papillary.

2. Follicular.

g. Xerophthalmia.

(62.)	Non-malignant New Growth.	7
	a. Pterygium.	Return according to the
	b. Pinguecula.	list of tumours at p. 307.
(63.)	Malignant New Growth.] .

* When the cause of this condition is known, the return should be made under the head of such cause, the local condition being also specified

LATIN EQ. (35, 36) Morbus parasiticus

148. Maculæ metallicæ in conjunctiva
a. Ex argenti nitrate
b. Ex plumbo
(40-48.) Læsiones

> a. Corpora adventitia

(54.) Deformitates ingenitæ

149. Keratitis

- a. Exterior
- b. Ex vulnere
- c. Suppurans
 - 1. Circumscripta. Idem valet Onyx
- 2. Diffusa d. Interior
- Idem valet Parenchymatosa
- (29.) e. Syphilitica
 - f. Vascularis
 1. Pannus
 2. Keratitis vascularis profunda
- 150. Ulcus a. Acutum
 - b. Chronicum
 - 1. Vasculare sive phlyctenulare
 - 2. Non vasculare
 - c. Serpiginosum
 - d. Suppurans
 - e. Cum sphacelo

FRENCH Maladie parasitaire

Taches métalliques Nitrate d'argent Plomb Lésions

Corps étrangers

Vices de conformation

TUNICÆ CORNEÆ MORBI.

Kératite

Superficielle Traumatique Kératite suppurée

> Circonscrite.Syn. Onyx, abcès Diffuse

Kératite interstitielle Syn. Parenchymateuse

Syphilitique

Vasculaire Pannus Kératite vasculaire profonde

Keratiteulcéreuse Aiguë Chronique

> Vasculaire ou phlycténulaire

Non-vasculaire

Serpigineuse Suppurative Phlegmoneuse Hornhautentzündung Oberflächliche Traumatische Suppurative

> Umschriebene.Syn. Onyx, Abscess Diffuse Interstitielle

Syn. Parenchymatöse Syphilitische

Vasculäre Pannus Tiefliegende vasculäre Hornhautentzündung

Geschwür Acutes Chronisches

> Mit Gefäss oder Phlyctänenbildung Ohne Gefässbildung Serpiginöses Eiterndes Zerfallendes

ITALIAN

Malattia parassitica

Macchie metalliche Danitrato d'argento Da piombo Lesioni

Corpi estranei

Vizi di conformazione

Cheratitide

Superficiale

Traumatica Cheratitide con suppurazione

Circoscritta. Sin. Onice

Diffusa

Cheratitide interstiziale

Sin. Parenchimatosa Sifilitica

Vascolare

Panno Keratitide vascolare profonda

Ulcera

Acuta Cronica

> Vascolare o flittenulare

Non-vascolare

Serpiginosa Suppurante Gangrena

Fremdkörper

Missbildungen

Verletzungen

GERMAN

krankungen

Von Höllenstein

Er-

Parasitäre

Metallische

Flecken

Von Blei

(35, 36.) Parasitic disease. Return such cases according to the l	151. Areas
p. 284. 148. Metallic deposits.	anter 153. Cornes
	.et
a. From nitrate of silver.	Kerny
b. From lead.	154. Commun.
(40-48.) Injuries.	000
Return such cases according to the list at	p.229.
a. Foreign bodies.	and the second se
(54.) Malformations. Return such cases according to the list 293, 299, 303.	at pp. 1. A
	Tuchard for
DISEASES OF THE CORNEA.	156. Partie
149. Keratitis.	
a	lien -
a. Superficial.	(d.t.) Thurst
b. Traumatic.	
c. Suppurative.	(40-48.) La
1. Circumscribed. Synonyms, Onyx, ab	scess.
2. Diffuse. d. Interstitial. Synonym, Parenchymatous.	(49) a. Corp.
(29.) e. Syphilitic.	
Return according to table at p. 313.	
f. Vascular.	157. Inflama
1. Pannus.	a li
2. Deep vascular keratitis.	11 A. A.
	158. Staphy
150. Ulcer.	
a. Acute.	
b. Chronic.	e 100
Varieties :	(\$2.) Tumos
1. Vascular or phlyctenular.	
1	$(105.)$ T_{10}
2. Non-vascular.	
	- 4.8 (.65)
c. Serpiginous.	
d. Suppurating.	

e. Sloughing.

D 2

LATIN EQ.	FRENCH	GERMAN	ITALIAN
151. Arcus senilis	Arc-sénile	Arcus senilis	Arco senile
152. Hydrophthalmus anterior	Hydrophthalmie antérieure	Hydrophthalmus anterior	Idrottalmo ante- riore
153. Cornea cacumina- ta. <i>Idem valet</i> Keratoconus	Conicité de la cornée	Keratokonus	Cornea conica
154. Cornea opaca. Idem valent Albugo, Nebula, Leucoma	Opacité de la cor- née	Trübung. Syn. Leucom	Leucoma
a. Pellicula calcarea transversa	Pellicule calcaire transverse	Bandförmige Hornhauttrü- bung	Tunica calcares transversa
b. Ex plumbo	Dépot saturnin	von Blei	da piombo
155. Staphyloma, sive Uvatio	Staphylôme	Staphyloma	Stafiloma
156. Fistula	Fistule	Fistel	Fistola
(62.) Tumores non ma- ligni	Tumeurs non-ma- lignes	Gutartige Ge- schwülste	Tumori non-ma ligni
(63.) Tumores maligni	Tumeurs malignes	Bösartige Ge- schwülste	Tumori maligni
(40-48.) Lasiones	Lésions	Verletzungen	Lesioni
(40) a. Corpora adventitia	Corps étrangers	Fremde Körper	Corpi estranei

TUNICÆ SCLEROTICÆ MORBI.

 157. Inflammatio a. Episcleritis b. Sclerotitis 	Inflammation Episclérite Sclérotite	Entzündung Episcleritis Sclerotitis	Infiammazione Episclerotitide Sclerotitide
158. Staphyloma, sive Uvatio	Staphylome	Stapbyloma	Stafiloma
a. Anterior	Antérieur	Vorderes	Anteriore
b. Æquatoria	Equatorial	Aequatorielles	Equatoriale
c. Posterior	Postérieur	Hinteres	Posteriore
(62.) Tumores non ma- ligni	Tumeurs non-ma- lignes	Gutartige Ge- schwülste	Tumori non-ma- lıgui
(63.) Tumores maligni	Tumeurs malignes	Bösartige Ge- schwülste	Tumori maligni
(29.) Syphilis	Syphilis	Syphilis	Sifilide
(40-48.) Lasiones	Lésions	Verletzungen	Lesioni

151. Arcus senilis.

152. Hydrophthalmos anterior. Synonym, Kerato-globus.

153. Conical cornea. Synonym, Kerato-conus.

154. Opacity. Synonyms, Albugo, Nebula, Leucoma.

a. Transverse calcareous film.

b. From lead. 155. Staphyloma.

156. Fistula.

(62.) Non-malignant New Growth.

(63.) Malignant New Growth.

Return according to the list of tumours at p. 307.

(40-48.) Injuries.

Return such cases according to the list at p. 231.

(40.) a. Foreign bodies.

DISEASES OF THE SCLEROTIC.

157. Inflammation.

a. Episcleritis.

b. Sclerotitis.

158. Staphyloma.

a. Anterior.

b. Equatorial.

c. Posterior.

(62.) Non-malignant New Growth.

Return according to the list of tumours at p. 307.

(63.) Malignant New Growth.

(29.) Syphilis.

(40-48.) Injuries.

Return such cases according to the list at p. 229.

LATIN EQ.	FRENCH	GERMAN	ITALIAN
151. Arcus senilis	Arc-sénile	Arcus senilis	Arco senile
152. Hydrophthalmus anterior	Hydrophthalmie antérieure	Hydrophthalmus anterior	Idrottalmo ante- riore
153. Cornea cacumina- ta. <i>Idem vale</i> Keratoconus	Control of the	Keratokonus	Cornea conica
154. Cornea opaca. Idem valent Albugo, Nebula, Leucoma	, née	Trübung. Syn. Leucom	Leucoma
a. Pellicula calcares transversa	a Pellicule calcaire transverse	Bandförmige Hornhauttrü- bung	Tunica calcarea transversa
b. Ex plumbo	Dépot saturnin	von Blei	da piombo
155. Staphyloma, sive Uvatio	e Staphylôme	Staphyloma	Stafiloma
156. Fistula	Fistule	Fistel	Fistola
(62.) Tumores non ma- ligni	- Tumeurs non-ma- lignes	Gutartige Ge- schwülste	Tumori non-ma- ligni
(63.) Tumores maligni	Tumeurs malignes	Bösartige Ge- schwülste	Tumori maligni
(40-48.) Lasiones	Lésions	Verletzungen	Lesioni
(40) a. Corpora adventitia	Corps étrangers	Fremde Körper	Corpi estranei

TUNICÆ SCLEROTICÆ MORBI.

157. Inflammatio<i>a.</i> Episcleritis<i>b.</i> Sclerotitis	Inflammation Episclérite Sclérotite	Entzündung Episcleritis Sclerotitis	Infiammazione Episelerotitide Selerotitide
158. Staphyloma, sive Uvatio	Staphylome	Stapbyloma	Stafiloma
a. Anterior	Antérieur	Vorderes	Anteriore
b. Æquatoria	Equatorial	Aequatorielles	Equatoriale
c. Posterior	Postérieur	Hinteres	Posteriore
(62.) Tumores non ma- ligni	Tumeurs non-ma- lignes	Gutartige Ge- schwülste	Tumori non-ma- lıgui
(63.) Tumores maligni	Tumeurs malignes	Bösartige Ge- schwülste	Tumori maligni
(29.) Syphilis	Syphilis	Syphilis	Sifilide
(40-48.) Lasiones	Lésions	Verletzungen	Lesioni

151. Arcus senilis.

152. Hydrophthalmos anterior. Synonym, Kerato-globus.

153. Conical cornea. Synonym, Kerato-conus.

154. Opacity. Synonyms, Albugo, Nebula, Leucoma.

a. Transverse calcareous film.

b. From leads 155. Staphyloma.

156. Fistula.

(62.) Non-malignant New Growth.

(63.) Malignant New Growth.

Return according to the list of tumours at p. 307.

(40-48.) Injuries.

Return such cases according to the list at p. 231.

(40.) a. Foreign bodies.

DISEASES OF THE SCLEROTIC.

157. Inflammation.

a. Episcleritis.

- b. Sclerotitis.
- 158. Staphyloma.

a. Anterior.

b. Equatorial.

c. Posterior.

(62.) Non-malignant New Growth.
 (63.) Malignant New Growth.
 Return according to the list of tumours at p. 307.

(29.) Syphilis.

(40-48.) Injuries.

Return such cases according to the list at p. 229.

IRIDIS MORBI.

LATIN EQ. 159. Atrophia 160. Hæmorrhagia 161. Iritis a. Ex vulnere (29.) b. Syphilitica (58.) c. Rheumatica (59.) d. Arthritica e. Serosa. Idem valet Keratitis punctata (64.) f. Tuberculosa, sive strumosa (30) g. Gonorrhoïca h. Sympathetica 162. Synechia a. Posterior b. Anterior 163. Myosis a. Senilis b. Ex synechiis posterioribus c. Ex eserina, aut aliis myoticis d. Paralytica (dilatoris paralysis) e. Spinalis. Idem valet Tabica 164. Mydriasis a. Anæmica b. Traumatica c. Ex atropia, aut aliis mydriaticis d. Paralytica

165. Iridoplegia. Idem valet Iridis paralysis

FRENCH Atrophie Hémorrhagie Iritis Iritis traumatique Iritis syphilitique Iritis rhumatismale Iritis arthritique Iritis séreuse Iritis scrofuleuse Iritis blennorrhagique Iritis par sympathie Synéchie Postérieure Antérieure Myose Senile Resultant de synéchies postérieures Resultant de l'ésérine ou autres myotiques Paralytique (paralysie du dilateur) Spinale. Syn. Tabique Mydriase

i yunaso

Anémique Traumatique

Causée par l'atropine ou autres mydriatiques

Paralitique. Immobilité reflexe du sphincter

Iridoplégie. Syn. Paralysie de l'iris Hæmorrhagie Iritis Traumatische Iritis Syphilitische Iritis Rheumatische Iritis Gichtische Iritis Seröse Iritis Scrophulöse Iritis Gonorrhoische Iritis Sympathische Iritis Synechie Vordere Hintere Myosis Senile

GERMAN

Atrophie

Durch hintere Synechien

Durch Eserin und andere Myotica

Paralytische (Lähmung des Erweiterers)

Spinale. Syn. Tabetische

Mydriasis

Anaemische Traumatische

Durch Atropin oder andere Mydriatica

Paralytische. Reflectorische Pupillenstarre

Iridoplegie. Syn. Lähmung der Iris Atrofia Emorragia Iritide Iritide traumatica Iritide sifilitica Iritide reumatica

ITALIAN

Iritide artritica Iritide sierosa

Iritide scrofolosa

Iritide gonorroica

Iritide simpatica Sinechia Posteriore

Anteriore

Miosi Senile

> Da sinechia posteriore

> Da eserina o altri miotici

Paralitica

Spinale. Sin. Tabetica

Midriasi

Anemica

Traumatica

Da atropina o altri remedi midriatici

Paralitica (Paralisi dello sfintere). Immobilità reflessa

Iridoplegia

DISEASES OF THE IRIS.

159. A	trophy.
160. H	læmorrhage.
161. In	ritis.
	a. Traumatic.
(29.)	b. Syphilitic.
(58.)	c. Rheumatic.
(59.)	d. Gouty.
	e. Serous. Synonym, Keratitis punctata.
(64.)	f. Tubercular. Synonym, Scrofulous.
(30.)	g. Gonorrhæal.

, ,

h. Sympathetic.

162. Synechia.

a. Posterior.

b. Anterior.

163. *Myosis.

a. Senile.

b. From posterior synechiæ.

c. From eserine or other myotics.

d. Paralytic. (Paralysis of dilator.)

e. Spinal. Synonym, Tabetic.

164. *Mydriasis.

a. Anæmic.

b. Traumatic.

c. From atropine or other mydriatics.

d. Paralytic. (Paralysis of sphincter.) Variety : Reflex immobility.

165. *Iridoplegia. Synonym, Paralysis of iris.

^{*} When the cause of this condition is known, the return should be made under the head of such cause, the local condition being also specified.

LATIN EQ.	FRENCH	GERMAN	ITALIAN
166. Iris tremula	Tremblement de l'iris	Iriszittern	Iride tremola
(62.) Tumores non ma- ligni	Tumeurs non-ma- lignes	Gutartige Ge- schwülste	Tumori non-ma- ligni
(63.) Tumores maligni	Tumeurs malignes	Bösartige Ge- schwülste	Tumori maligni
(40-48.) Lasiones	Lésions	Verletzungen	Lesioni
(54.) Deformitates in- genitæ	Vices de confor- mation	Missbildungen	Vizi di conforma- zione
a. Irideremia	Iridérémie	Irideremie	Irideremia
b. Coloboma	Colobome	Colobom	Coloboma
c. Membrana pupil- laris persistens	Persistance de la membrane pupil-	Persistirende Pu- pillarmembran	Membrana pupil- lare persistente
turis persistens	laire		

TUNICÆ CHOROIDIS ET CORPORIS CILIARIS MORBI.

167.	Atrophia	Atrophie	Atrophie	Atrofia
168.	Hæmorrhagia	Extravasation de sang	Hæmorrhagie	Emorragia
169.	Choroiditis	Choroïdite	Choroiditis	Coroiditide
	a. Serosa. Idem valet Iridochoroiditis	Séreuse. Syn. Irido-choroidite	Seröse. Syn. Irido- choroiditis	Sierosa
	b. Plastica	Plastique	Plastische	Plastica
	c. Suppurans	Suppurative	Eitrige	Suppurativa
(29.)	d. Syphilitica	Syphilitique	Syphilitische	Sifilitica
(64.)	e. Tuberculosa, sive strumosa	Tuberculeuse	Tuberculöse	Tubercolare
(62.)	Tumores non ma- ligni	Tumeurs non-ma- lignes	Gutartige Ge- schwülste	Tumori non-ma- ligni
(63.)	Tumores maligni	Tumeurs malignes	Bösartige Ge- schw ü lste	Tumori maligni
(40-4	8.) Lasiones	Lésions	Verletzungen	Lesioni
	a. Diruptio	Déchirure	Ruptur	Rottura
(54.)	Deformitates in- genitæ	Vices de confor- mation	Missbildungen	Vizi di conforma- zione
	a. Coloboma	Colobome	Colobom	Coloboma

Albinismus

Albinismo

Albinisme

b. Albinismus

40

166. Tremulous iris.

(62.) Non-malignant New Growth.

Return according to the list of tumours at p. 307.

(63.) Malignant New Growth.

(40-48.) Injuries.

Return such cases according to the list at p. 231.

(54.) Malformations.

Return such cases according to the list at pp. 293, 299, 303.

a. Irideremia.

b. Coloboma.

c. Persistent pupillary membrane.

d. Polycoria.

DISEASES OF CHOROID AND CILIARY BODY.

167. *Atrophy.

168. Hæmorrhage.

169. *Choroiditis.

a. Serous. Synonym, Irido-choroiditis.

b. Plastic.

(63.) Malignant New Growth.

- c. Suppurative.
- (29.) d. Syphilitic.
- (64.) e. Tubercular.

(62.) Non-malignant New Growth.

Return according to the list of tumours at p. 307.

(40-48.) Injuries.

Return such cases according to the list at p. 227.

a. Rupture.

(54.) Malformations.

Return such cases according to the list at pp. 293, 299.

- a. Coloboma.
- b. Albinism.

* When the cause of this condition is known, the return should be made under the head of such cause, the local condition being also specified.

LATIN EQ. 170. Hypopyon	FRENCH Hypopion	GERMAN Hypopyon	Італіая Іроріо
171. Glaucoma	Glaucome	Glaucom	Glaucoma
171. Glaucoma	Giaucome	Graucom	Glaucoma
a. Simplex, sine dolore aut congestione	Simple, sans dou- leur ni conges- tion	Einfaches, ohne Schmerz oder Congestion	Semplice, senza dolore o con gestione
b. Ex inflammatione	Inflammatoire	Entzündliches	Infiammatorio
1. Acutum	Aigü	Acutes	Acuto
2. Chronicum sice	Chronique	Chronisches	Cronico
longum			
longum V.—Fulminans	Foudroyant	Fulminirendes	Fulminante
	Foudroyant Hémorrhagique	Fulminirendes Haemorrhagisches	Fulminante Emorragico

42

NERVI OPTICI ET RETINÆ MORBI.

NERVI.

172. Atrophia disci optici aut papillæ	Atrophie du disque optique ou de la papille	Atrophie der Seh- nervenscheibe oder Papille	Atrofia della pa- pilla
173. Disci optici con- gestio	Congestion du disque optique	Congestion der Sehnervenscheibe	Congestione
174. Disci opticiædema.	Œdème du disque optique	Oedem der Sehner- venscheibe. Syn. Stauungspapille	Edema della pa- pilla
175. Inflammatio. Idem valet Neuritis optica sive papil- litis	Inflammation.Syn. Névrite optique ou papillite	Entzündung. Syn. Optische Neu- ritis	Infiammazione. Sin. Neurite ottica o papillite
176. Neuroretinitis	Névro-rétinite	Neuroretinitis	Neuro-retinitide
(62.) Tumores non ma- ligni	Tumeurs non-ma- lignes	Gutartige Ge- schwülste	Tumori non-ma- ligni
(63.) Tumores maligni	Tumeurs malignes	Bösartige Ge- schwülste	Tumori maligni
(54.) Deformitates in- genitæ	Vices de confor- mation	Missbildungen	Vizi di conforma- zione
a. Thecæ coloboma	Colobome de la gain e	Colobom der Scheide	Coloboma dell' involucro

170. Hypopyon.

Note.—This condition is placed here separately, and not under the diseases of any particular part, its relations being too various to allow of more definite position.

171. *Glaucoma.

Note.—This affection is placed here separately, and not under the diseases of any particular part, its relations being too various to allow of more definite position.

a. Simple, without pain or congestion.

b. Inflammatory.

1. Acute.

2. Chronic.

Variety : Fulminans.

c. Hæmorrhagic.

d. Secondary.

DISEASES OF THE OPTIC NERVE AND RETINA.

NERVE.

172. Atrophy of optic disc or papilla.

173. Congestion of optic disc.

174. Œdema of optic disc.

175. *Inflammation. Synonyms, Optic neuritis or papillitis,

176. *Neuro-retinitis.

(62.) Non-malignant New Growth.

Return according to the list of tumours at p. 307.

(63.) Malignant New Growth.

(54.) Malformations.

Return such cases according to the list at p. 293, 299.

a. Coloboma of the sheath.

^{*} When the cause of this condition is known, the return should be made under the head of such cause, the local condition being also specified.

RETINÆ.

LATIN EQ.	FRENCH	German	ITALIAN
177. Atrophia	Atrophie	Atrophie	Atrofia
178. Hæmorrhagia	Hémorrhagie	Hæmorrhagie	Emorragia
179. Retinæ ischæmia	Ischémie de la Rétine	Ischaemie der Netzhaut	Ischemia della retina
180. Separatio. Idem valet Hydrops subretinalis.	Décollement. Syn. Hydropisie sous rétinienne	Netzhautabhe- bung. Syn. Hy- drops subreti- nalis	Distano. Sin. Idro- pisia infraretinale
181. Retinitis	Rétinite	Retinitis	Retinitide
a. Hæmorrhagica (550–551.) b. Albuminurica (78.) c. Diabetica (76.) d. Leucocythæmica (29.) e. Syphilitica	Hæmorrhagique Albuminurie Diabétique Leucocythémie Syphilitique	Hæmorrhagische Nephritische Diabetische Leucocythaemische Syphilitische	Emorragica Albuminurica Diabetica Leucocitemica Sifilitica
f. Pigmentaria	Pigmentaire	Pigmentäre	Pigmentoria
(62.) Tumores non ma- ligni	Tumeurs non-ma- lignes	Gutartige Ge- schwülste	Tumori non-ma- ligni
(63.) Tumores maligni	Tumeurs malignes	Bösartige Ge- schwülste	Tumori maligni
(40-48.) Lasiones	Lésions	Verletzungen	Lesioni
(54.) Deformitates in- genitæ	Vices de confor- mation	Missbildungen	Vizi di conforma- zione
a. Nervorum fibræ opacæ	Opacité de fibres nerveuses	Markhaltige Ner- venfasern	Fibre opache del nervo
LEN	TIS EJUSQUE CA	APSULÆ MORBI.	
182. Cataracta (Suffu- sio, Cels.)	Cataracte	Staar	Cateratta
1. Vera sive lenticularis	Lenticulaire ou véritable	Linsen- oder wahrer Staar	Cateratta vera o lenticolare
a. Polaris anterior.	Polaire antérieure	VordererPolarstaar	Polare anteriore
V. Pyramidalis	Pyramidale	Pyramidenstaar	Piramidale
b. Polaris posterior.	Polaire postérieure	HintererPolarstaar	Polare posteriore
c. Nuclearis	Du noyau	Kernstaar	Nucleolare
d. Corticalis	Corticale	Rindenstaar	Corticale

Harter. Seniler

Syn.

Corticale e. Dura. Idem valet Senilis Dure. Syn. Sénile

Corticale Dura

RETINA.

177. *Atrophy.

178. *Hæmorrhage.

179. Ischæmia retinæ.

180. Detachment. Synonym, Subretinal dropsy.

181. *Retinitis.

a. Hæmorrhagic.

(550-551.) b. Albuminuric.

- (78.) c. Diabetic.
- (76.) d. Leucocythæmic.
- (29.) e. Syphilitic.
 - f. Pigmentary.

(62.) Non-malignant New Growth.

Return according to the list of tumours at p. 307.

(63.) Malignant New Growth.

(40-48.) Injuries.

Return such cases according to the list at p. 229.

(54.) Malformations.

Return cases of this class according to the list at pp. 293, 299.

a. Medullated nerve-fibres. Synonym, Opaque nervefibres.

DISEASES OF THE LENS AND ITS CAPSULE.

182. *Cataract.

1. Lenticular or true cataract.

a. Anterior polar.

Variety : Pyramidal.

- b. Posterior polar.
- c. Nuclear.
- d. Cortical.
- e. Hard. Synonym, Senile.

^{*} When the cause of this condition is known, the return should be made under the head of such cause, the local condition being also specified.

	46		
LATIN EQ.	FRENCH	GERMAN	ITALIAN
f. Mollis	Molle	Weicher	Molle
g. Lamellaris. Idem valet Zonularis	Lamellaire	Schichtstaar. Syn. Faserschichten- staar	Lamellare
(78.) h. Diabetica	Diabétique	Diabetischer	Diabetica
i. Traumatica size ex vulnere	Traumatique	Traumatischer	Traumatica
k. Morgagniana	Morgagnienne	Morgagnischer	del Morgagni
l. Contracta	Ratatinée	Geschrumpftre	Corrugata
m. Calcarea	Calcaire	Kalkstaar	Calcarea
2. Cataracta capsularis	Cataracte capsu- laire	Kapselstaar	Cateratta cristal- loidea
183. Aphakia	Aphakie	Aphakie	Afachia
184. Luxatio	Luxation	Dislocation	Lussazione
(54.) Deformitates in- genitæ	Vices de confor- mation	Missbildungen	Vizi di conforma- zione
	Corporis Vitr	EI MORBI.	
185. Hæmorrhagia	Hémorrhagie	Hæmorrhagie	Emorragia
186. Hyalitis	Hyalodite	Hyalitis	Ialoidite
187. Synchysis	Synchysis	Glaskörperver- flüssigung. Syn. Synchyse	Sinchisi
188. Vasa nova in cor- pore vitreo	Nouvelle forma- tion de vais- seaux dans le corps vitré	Gefässneubil- dungen im Glaskörper	Vasi nuovi dell' ialoidea
189. Opacitates	Opacités	Glaskörpertrü- bungen	Opacità
(35.) Morbus parasiticus	Maladie para- sitaire	Parasitäre Er- krankungen	Malattia paras- sitica
(54.) Deformitates in- genitæ	Vices de confor- mation	Missbildungen	Vizi di conforma- zione
a. Arteria hyaloides persistens	Persistance de l'artère hya- loïdienne	Persistenz der Arteria hyaloidea	Persistenza dell' arteria ioloidea
	GLOBI M	ORBI.	
190. Panophthalmitis	Panophthalmie	Panophthalmitis	Panoftalmitide
191. Globi contractio. <i>Idem valet</i> Phthisis Globi	Phthisie ou atro- phie du globe	Schwund des Augapfels. Syn. Phthisis bulbi	Tisi o atrofia del globo

f. Soft.

g. Lamellar. Synonym, Zonular.

- (78.)
- h. Diabetic. i. Traumatic.
- . Traumano.
- k. Morgagnian.
- l. Shrunken.
- m. Calcareous.
- 2. Capsular cataract.
- 183. Aphakia.
- 184. Dislocation.
- (54.) Malformations.

Return such cases according to the list at p. 293.

DISEASES OF THE VITREOUS HUMOUR.

- 185. *Hæmorrhage.
- 186. *Hyalitis.
- 187. *Synchysis.

188. New blood-vessels in vitreous.

189. *Opacities.

In all cases of disease of the vitreous, state whether any and what other disease of the eye is present.

(35.) Parasitic disease.

Return cases of this kind according to list at p. 284, et seq.

(54.) Malformations.

Return such cases according to the list at p. 293.

a. Persistent hyaloid artery.

AFFECTIONS OF THE GLOBE.

190. Panophthalmitis.

191. Shrunken eyeball. Synonym, Phthisis bulbi.

^{*} When the cause of this condition is known, the return should be made under the head of such cause, the local condition being also specified.

LATIN EQ.	FRENCH	GERMAN	ITALIAN
192. Ossis in oculo for- matio	Ossification du globe	Vorknöcherung im Innern des Auges	Ossa formantisi nell'occhio
(54.) Deformitates in- genita	Vices de confor- mation	Missbildungen	Vizi di conforma- zione
a. Anophthalmus	Anophthalmie	Anophthalmus	Anoftalmo
b. Microphthalmus	Microphthalmie	Mikrophthalmus	Microftalmo

VISUS DEFECTIONES.

193. Ametropia a. Myopia, sive visus brevior b. Hypermetropia c. Astigmatismus 1. Myopicus 2. Hypermetropicus 3. Mistus 4. Abnormis d. Presbyopia, sive visus longior e. Anisometropia 194. Asthenopia a. Muscularis b. Accommodativa 195. Accommodationis morbi a. Spasmodici b. Paralytici 196. Macropsia 197. Micropsia 198. Nyctalopia 199. Niphablepsia 200. Hemeralopia 201. Achromatopsia, sive falsa colorum cognitio a. Coloris rubri cum

viridi confusio

Amétropie Myopie

Hypermétropie Astigmatisme Myope Hypermétrope

Mixte Irrégulier Presbytie

Anisométropie Asthénopie Musculaire Accommodative Désordres de l'accommodation Spasmodique Paralitique Macropsie Micropsie Nyctalopie Cécité due à la neige Héméralopie Dyschromatopsie ou Daltonisme, Achromatopsie Rouge-verte

Ametropie . Kurzsichtigkeit

> Hypermetropie Astigmatismus Myopischer Hypermetropischer

Gemischter Unregelmässiger Fernsichtigkeit

Anisometropie Asthenopie Muskuläre Accommodative Accommodationsstörungen Spasmodische Paralytische Makropsie Mikropsie Nyctalopie Schneeblindheit

Hemeralopie Farbenblindheit

Roth-Grünblindheit Ametropia Miopia

> Ipermetropia Astigmatismo Miopico Ipermetropico

Misto Irregolare Presbiopia

Anisometropia Astenopia Muscolare Accomodativa Disordini d'accomodazione Spasmodici Paralitici Macropsia Micropsia Nittalopia Cecità nevale

Emeralopia Incapacità a distinguere colori. Daltonismo. Rosso-verde

48

192. Formation of bone in the eye. (State part affected.)

(54.) Malformations.

Return such cases according to the list at pp. 293, 299.

a. Anophthalmos.

b. Microphthalmos.

DISORDERS OF VISION.

193. Ametropia.

a. Myopia.

b. Hypermetropia.

c. Astigmatism.

1. Myopic.

2. Hypermetropic.

3. Mixed.

4. Irregular.

d. Presbyopia.

e. Anisometropia.

194. Asthenopia.

a. Muscular.

b. Accommodative.

195. Disorders of accommodation.

a. Spasmodic.

*b. Paralytic.

196. Macropsia.

197. Micropsia.

198. Night-blindness. Synonym, Nyctalopia.

199. Snow-blindness.

200. Day-blindness. Synonym, Hemeralopia.

201. *Colour-blindness.

a. Red-green.

49

^{*} When the cause of this condition is known, the return should be made under the head of such cause, the local condition being also specified.

	50		
LATIN EQ. b. Cærulei]cum flavo c. Violacei] d. Ex toto	FRENCH Bleue Violette Absolue	GERMAN Blau Violett } Gelb- blindheit Totale	ITALIAN Turchino Violetto Totale
202. Chromatopsia	Chromatopsie	Chromatopsie	Cromatopsia
203. Muscæ volitantes	Mouches volantes	Mückensehen	Mosche volitanti
204. Photopsia	Photopsie	Photopsie	Fotopsia
205. Diplopia	Diplopie	Diplopie	Diplopia
206. Hemiopia. Idem valet Hemia- nopsia	Hémiopie	Hemiopie	Emiopia
207. Amblyopia	Amblyopie	Amblyopie	Ambliopia
208. Amaurosis	Amaurose	Amaurose	Amaurosi
209. Irritatio sympa- thetica	Irritation sym- pathique	Sympathische Reizung	Irritazione sim- patica
210. Globi neuralgia	Névralgie du globe	Neuralgie des Augapfels	Nevralgia del bulbo
Mu	USCULORUM APPA	RATUS MORBI.	
211. Strabismus	Strabisme	Strabismus. Syn. Schielen	Strabismo
a. Paralyticus	Paralitique	Paralytischer	Paralitico
b. Spasmodicus	Spasmodique	Spasmodischer	Spasmodico
c. Concomitans	Concomitant	Concomitirender	Concomitante
212. Nystagmus	Nystagmus	Nystagmus	Nistagmo
a. Ingenitus	Congénital	Angeborener	Congenito
b. Acquisitus	Acquis	Erworbener	Acquissito
L	ACRYMARUM APP.	ARATUS MORBI.	
Glandulæ lacry- malis			
213. Inflammatio. <i>Idem</i> <i>valet</i> Dacryoa- denitis	Inflammation. Syn.Dacryadénite	Entzündung. Syn. Dacryoadenitis	Infiammazione
214. Abscessus	Abcès	Abscess	Ascesso

c. Violet J -yenow

d. Total.

State whether congenital or acquired. If acquired, to be returned under the disease of optic nerve causing it.

202. Chromatopsia.

203. *Muscæ volitantes.

204. Photopsia.

205. *Diplopia.

206. Hemiopia. Synonym, Hemianopsia.

207. *Amblyopia.

208. *Amaurosis.

Note.—The terms Amblyopia and Amaurosis are to be used only when the cause of blindness is unknown.

209. Sympathetic irritation.

210. *Neuralgia of eyeball.

DISORDERS OF THE MUSCULAR APPARATUS.

211. Squint. Synonym, Strabismus.

- a. Paralytic. Classify according to the nerve or nerves affected.
- b. Spasmodic.

Classify according to the nerve or nerves affected.

c. Concomitant.

State, in all cases of Squint, whether it be convergent, divergent, or irregular.

212. *Nystagmus.

a. Congenital.

b. Acquired.

AFFECTIONS OF THE LACRYMAL APPARATUS. Of lacrymal gland.

213. Inflammation. Synonym, Dacryoadenitis.

214. Abscess.

* When the cause of this condition is known, the return should be made under the head of such cause, the local condition being also specified.

	92		
LATIN EQ.	FRENCH	GERMAN	ITALIAN
215. Ductuum excernen- tium distensio. <i>Idem valet.</i> Dac- ryops	Distension des conduits excré- toires. Syn. Dacryops	Ausdehnung der Drüsenausführ- ungsgänge. Syn. Dacryops	Dacriopia
216. Fistula Tractuum (sive viarum) lacry- malium	Fistule	Fistel	Fistola
217. Punctorum eversio	Renversement des points lacry- maux	Auswärtskehrung der Thränen- punkte	Eversione dei punti
218. Punctorum et canaliculorum strictura et ob- literatio (atresia)	Rétrécissement et atrésie(oblitéra- tion) des points et des conduits	Strictur und Ob- literation der Thränenpunkte und Röhrchen	Atresia dei punti e del canale la- grimale
Sinus lacrymalis	Deservest	Deservertitie	Dacriocistite
219. Dacryocystitis. Syn. Mucocele	Dacryocystite (mucocèle)	Dacryocystitis	
220. Abscessus	Abcès	Abscess	Ascesso
221. Fistula Ductus nasalis	Fistule	Fistel	Fistola
222. Strictura	Rétrécissement	Strictur	Stringimento
223. Membranæmucosæ densatio	Epaississement de la muqueuse	Verdickung der Schleimhaut	Ingrossamento della membrana interna
224. Dacryolithi	Dacryolithe	Thränenstein	Dacriolite
225. Corpus adventi- tium in puncto	Corps étranger dans le point	Fremdkörper im Thränenpunkt	Corpo estraneo nel orifizio lag- rimale
226. Epiphora	Epiphora	Thränenträufeln	Epifora
(62.) Tumores non ma- ligni	Tumeurs non-ma- lignes	Gutartige Ge- schwülste	Tumori non-ma- ligni
(63.) Tumores maligni	Tumeurs malignes	Bösartige Ge- schwülste	Tumori maligni
(36.) Morbus parasiticus (fungus) in cana- liculo aut sinu	Maladie parasi- taire(fongus) du conduit ou du sac	Parasitäre Er- krankung(Pilze) im Thränen- rohrchen oder Sack	Fungo nel canale o nel sacco
(54.) Deformitates in- genitæ	Vices de confor- mation	Missbildungen	Vizi di conforma- zione
a. Punctum duplex	Point lacrymal bifide	Doppelter Thränen- punkt	Orifizio lagrimale doppio
(40-48.) Lasiones	Lésions	Verletzungen	Lesioni

TIGEASES OF THE FIE	DISEASES	OF	THE	EYE.
---------------------	----------	----	-----	------

215.	Distension of excretory ducts. Synonym, Dacryops.
216.	Fistula.
210.	
	Of lacrymal tracts.
217.	Eversion of puncta.
218.	Stricture and obliteration (atresia) of puncta and canaliculi.
010	Of lacrymal sac.
219.	Dacryocystitis. Synonym, Mucocele.
220.	Abscess.
221.	Fistula.
	Of nasal duct.
222.	Stricture.
223.	Thickening of lining membrane.
224. Da	cryo-lithiasis.
225. Fo	reign body in punctum.
226. *E	piphora.
(62) No	Of the several parts. m-malignant New Growth.
(02.) 110	Keturn according to the
(63.) Ma	<i>dignant New Growth.</i> \int list of tumours at p.307.
(36.) Pa	rasitic disease (fungus) in canaliculus or sac.
(54.) Ma	Iformations.
()	Return such cases according to the list at pp. 293, 303.

a. Double punctum.

(40-48.) *Injuries.* Return such cases according to the list a p. 231.

^{*} When the cause of this condition is known, the return should be made under the head of such cause, the local condition being also specified.

PALPEBRARUM MORBI.

LATIN EQ.	FRENCH	GERMAN	ITALIAN
227. Hæmatoma	Hématome	Haematom	Ematoma
228. Emphysema	Emphysème	Emphysem	Enfisema
229. Blepharitis, sive Tarsi ophthalmia	Inflammation des fibro-cartilages tarses	Tarsalentzündung der Augenlider	Oftalmia tarsale
230. Lippitudo	Lippitudo	Chronische Con- junctivalblen- norrhoe	Occhi lipposi
231. Hordeolus	Orgelet	Gerstenkorn	Orzajolo
232. Abscessus	Abcès	Abscess	Ascesso
(853.) Carbunculus. Idem valet Anthrax	Anthrax	Carbunkel. Syn. Anthrax	Antrace
233. Trichiasis	Trichiasis	Trichiasis	Trichiasi
234. Entropion	Entropion	Entropium	Entropio
a. Spasmodicum	Spasmodique	Spastisches	Spasmodico
b. Organicum	Organique	Organisches	Organico
235. Ectropion	Ectropion	Ectropium	Ectropio
236. Madarosis	Madarosis	Madarosis	Madarosi
237. Blepharophimosis	Blépharoprimose	Augenlider- krampf	Blefarospasmo
238. Symblepharon	Symblépharon	Symblepharon	Simblefarone
239. Ankyloblepharon	Ankyloblépharon	Ankyloblepharon	Anchiloblefaro
240. Ptosis	Ptosis	Ptosis	Ptosi
a. Traumatica, <i>sive</i> ex' vulnere	Traumatique	Traumatische	Traumatica
b. Paralytica	Paralytique	Paralytische	Paralitica
241. Chalazion. Idem valet Cystis tarsalis, Cystis meibomiana	Chalazion ou grê- lon. Syn. Kyste de la glande Meibomienne	Chalazion. Syn. Hagelkorn	Calazio. <i>Sin</i> . Ciste Meibomiana
(62.) Tumores non ma- ligni	Tumeurs non-ma- lignes	Gutartige Ge- schwülste	Tumori non-ma- ligni
(63.) Tumores maligni	Tumeurs malignes	Bösartige Ge- schwülste	Tumori maligni
(860.) Xanthelasma	Xanthélasma	Xanthelasma	Xantelasma
(29.) Syphilis	Syphilis	Syphilis	Sifilide

DISEASES OF THE EVELIDS.

- 227. Hæmatoma. Synonym, Black eye.
- 228. *Emphysema.
- 229. Blepharitis. Synonyms, Tinea tarsi, ophthalmia tarsi.
- 230. Blear-eye. Synonym, Lippitudo.
- 231. Stye. Synonym, Hordeolum.
- 232. Abscess.
- (853.) Carbuncle. Synonym, Anthrax.
- 233. Trichiasis.
- 234. Entropion.
 - a. Spasmodic.
 - b. Organic.
- 235. Ectropion.
- 236. Madarosis.
- 237. Blepharophimosis.
- 238. Symblepharon.
 - Note.-If congenital, return under No. 54.
- 239. Ankyloblepharon.
- 240. Ptosis.

a. Traumatic.

b. Paralytic.

241. Chalazion. Synonyms, Tarsal cyst, Meibomian cyst.

- (62.) Non-malignant New Growth.
 (63.) Malignant New Growth.
 Return according to the list of tumours at p. 307.
- (860.) Xanthelasma.
- (29.) Syphilis.

Return according to table at p. 313.

^{*} When the cause of this condition is known, the return should be made under the head of such cause, the local condition being also specified.

LATIN EQ.	FRENCH	GERMAN	ITALIAN
(35–36.) Morbus parasi- ticus	Maladie parasi- taire	Parasitäre Erkrankungen	Malattia parassi- tica
(35.) a. Phthiriasis	Phthiriase	Pediculosis. Syn. Phthiriasis	Ftiriasi
(40-48.) Lasiones	Lésions	Verletzungen	Lesioni
(54.) Deformitates in- genitæ	Vices de confor- mation	Missbildungen	Vizi di conforma- zione
a. Ablepharon	Ablépharon	Ablepharon	Ablefaro
b. Coloboma	Colobome	Colobom	Coloboma
c. Ptosis ingenita	Ptosis congénitale	Augeborene Ptosis	Ptosi congenita
d. Epicanthis	Epicanthis	Epicanthis	Epicante
242. Blepharospasmus	Blépharospasme	Lidkrampf	Blefarospasmo

ORBITÆ ET PARTIUM VICINARUM MORBI.

243. Hæmorrhagia	Hémorrhagie	Hæmorrhagie	Emorragia
244. Emphysema	Emphysème	Emphysem	Emfisema
245. Phlegmone	Phlegmon	Cellulitis	Cellulite
a. Traumatica, sive ex vulnere	Traumatique	Traumatische	Traumatica
b. Ex extensione	Par extension	Durch Continuität	Da estensione
c. Idiopathica	Idiopathique	Idiopathische	Idiopatica
(29.) d. Gumma syphili- ticum	Gomme syphilitique	Syphilitisches Gumma	Gomma sifilitico
246. Abscessus	Abcès	Abscess	Ascesso
247. Erysipelas	Erysipèle	Erysipelas	Risipola
248. Periostitis	Periostite	Periostitis	Periostite
249. Caries	Carie	Caries	Carie
250. Necrosis	Nécrose	Nekrose	Necrosi
251. Sinuum frontalium distensio	Distension des sinus frontaux	Erweiterung der Frontalsinuse	Distensione dei seni frontali
a. Chronica	Chronique	Chronische	Cronica
b. Abscessus	Abcès	Durch Eiter	Ascesso
(62.) Tumores non ma- ligni	Tumeurs non-ma- lignes	Gutartige Ge- schwülste	Tumori non-ma- ligni
(63.) Tumores maligni	Tumeurs malignes	Bösartige Ge : schwülste	Tumori malign i
252. Proptosis VPulsatilis	Exophthalmie Pulsatile	Exophthalmus Pulsirender	Exoftalmia Pulsatile

56

(35-36.) Parasitic disease. Return such cases according to the list at p. 289.
(35.) a. Phthiriasis.

(40-48.) Injuries.

Return such cases according to the list at p. 229.

- (54.) Malformations. Return such cases according to the list at pp. 293, 299.
 - a. Ablepharon.
 - b. Coloboma.
 - c. Congenital ptosis.
 - d. Epicanthus.
- 242. *Blepharospasm.

DISEASES OF THE ORBIT AND NEIGHBOURING PARTS.

243. Hæmorrhage.

244. *Emphysema.

245. Cellulitis.

a. Traumatic.

b. By extension.

c. Idiopathic.

(29.) d. Syphilitic gumma.

- 246. Abscess.
- 247. *Erysipelas.
- 248. *Periostitis.

249. Caries.

250. Necrosis.

251. Distension of frontal sinuses.

a. Chronic.

b. Abscess.

(62.) Non-malignant New Growth.

(63.) Malignant New Growth.

Return according to the list of tumours at p. 307.

- (00.) manghant itea area
- 252. *Proptosis. Variety : Pulsatile.

^{*} When the cause of this condition is known, the return should be made under the head of such cause, the local condition being also specified.

LATIN EQ.

a. Aneurysma

b. Arteriæ et venæ inter se communicatio

c. Sinuum venosorum obstructio

(542.) Bronchocele exophthalmica. Idem valet Gravesii morbus, Basedovii morbus

(40-48.) Lasiones

FRENCH

Anévrisme

Intercommunication arterioveineuse

Obstruction des sinus veineux

Goitre exophthalmique. Syn. Maladie de Graves, Maladie de Basedow

Lésions

GERMAN

Communication

und Vene

Basedow'sche

Verletzungen

Krankheit

Aneurysma

zwischen Arterie

Stauung in den

venösen Sinusen

ITALIAN Aneurisma

> Intercommunicazione arteriovenosa

Ostruzione dei seni venosi

Broncocele exoftalmica. Sin. Malattia del Graves, Malattia del Basedow

Lesioni

AURIS MORBI.

AURIS EXTERNÆ MORBI.

AURICULÆ ET AURIS FORAMINIS.

253. Auris hæmatoma Hématome de Haematom des Ematoma dell' l'oreille Ohrs orecchio Inflammation 254. Inflammatio Entzündung Infiammazione Acute a. Acuta Aiguë Acuta b. Chronica, sive longa Chronique Chronische Cronica Abcès Abscess 255. Abscessus Ascesso Talgdrüsenge-Tumeur sébacée Tumore sebaceo 256. Cystis sebacea schwulst Tumeurs Gutartige Ge-Tumori (62.) Tumores non manon-manon-maschwülste ligni lignes ligni Polipo a. Polypus Polype Polyp

	b. Exostosis	Exostose	Exostose	Esostosi
(63.)	Tumores maligni	Tumeurs malignes	Bösartige Ge- schwülste	Tumori maligni
(29.)	Syphilis	Syphilis	Syphilis	Sifilide
257.	Cerumen nimium	Accumulation de cérumen	Ansammlung von Ohrenschmalz	Accumulamento del cerume
(59.)	Deposita podagrica	Dépôts gouteur	Gichtische Abla- gerungen	Depositi artritici

58

a. Aneurysm.

b. Arterio-venous intercommunication.

c. Obstruction of venous sinuses.

(542.) Exophthalmic goître. Synonyms, Graves's disease, Basedow's disease.

(40-48.) Injuries.

Return such cases according to the list at p. 231.

DISEASES OF THE EAR.

Register the diseases here printed in *Italics*, not under this heading, but at the place referred to in each instance by number.

DISEASES OF THE EXTERNAL EAR. * AURICLE AND EXTERNAL MEATUS.

253. Hæmatoma of the auricle.

254. Inflammation.

a. Acute.

b. Chronic.

255. Abscess.

256. Sebaceous cyst.

(62.) Non-malignant New Growth.

a. Polypus.

Return under Fibroma, p. 309, Adenoma, p. 311, or Simple Granulation - tumour, p. 311, according to structure. b. Exostosis. Return according to the list of tumours at p. 307, et seq.

(63.) Malignant New Growth.

(29.) Syphilis.

257. Accumulation of wax in external meatus.

(59.) Gouty deposit.

* Specify in all cases which of these parts is affected.

(35–36.) Morbus parasi-	Maladie parasi-	Parasitäre	Malattia paras-
ticus	taire	Erkrankungen	sitica
(36.) a. Aspergillus	Aspergillus	Aspergillus	Aspergillo
(54.) Deformitates inge-	Vices de confor-	Missbildungen	Vizi di configura-
nitæ	mation		zione
(40-48.) Lasiones	Lésions	Verletzungen	Lesioni
a. Corpora adventi-	Corps étrangers du	Fremde Körper	Corpie stranei nel
tia in foramine	conduit auditif		meato esterno

AURIS MEDIÆ MORBI.

TYMPANI, MEMBRANÆ TYMPANI, OSSICULORUM, TUBÆ EUSTACHIANÆ ET CELLULARUM MASTOIDEARUM.

258. Inflammatio	Inflammation	Entzündung	Infiammazione
1. Non suppurans. <i>Idem valet</i> Catarrhus	Non-suppurative. Syn. Catarrhe	Nicht eitrige. Syn. Katarrh	Catarro non sup- purativo
2. Suppurans	Suppurative	Eitrige	Suppurativo
a. Cellularum mas- toidearum	Maladies des cel- lules mastoï- diennes	Innerhalb der Cellulæ mastoi- deæ	Malattie delle cel- lette mastoidee
259. Membranæ tym- pani ulceratio	Ulcération du tympan	Verschwärung des Trommelfells	Ulcerazione della membrana del timpano
260. Ossiculorum ne crosis	Nécrose des osselets	Nekrose der Ge- hörknöchelchen	Necrosi degli ossetti
261. Ossiculorum anky- losis	Ankylose des osselets	Ankylose der Ge- hörknöchelchen	Anchilosi degli ossetti
(62.) Tumores non ma- ligni	Tumeurs non-ma- lignes	Gutartige Ge- schwülste	Tumori non-ma- ligni
a. Polypus	Polype	Polyp	Polipo
(63.) Tumores maligni	Tumeurs malignes	Bösartige Ge- schwülste	Tumori malign i
(29.) Syphilis	Syphilis	Syphilis	Sifilide
262. Tubæ Eustachianæ obstructio	Obstruction de la trompe d'Eustache	Verstopfung der Eustachischen Ohrtrompete	Ostruzione della tromba Eusta- chiana

60

GERMAN

ITALIAN

FRENCH

externe

LATIN EQ.

DISEASES OF THE EAR.

(35-36.) Parasitic disease. Return cases of this kind according to the list at p. 284, et seq. (36.)a. Aspergillus. (54.) Malformations.

Return cases of this kind according to the list at p. 293.

(40-48.) Injuries.

Return cases of this kind according to the list at p. 231.

a. Foreign bodies in external meature.

DISEASES OF THE MIDDLE EAR.

* TYMPANUM, MEMBRANA TYMPANI, OSSICLES, EUSTACHIAN TUBE, AND MASTOID CELLS.

258. Inflammation.

1. Non-suppurative. Synonym, Catarrh.

2. Suppurative. a. Within the mastoid cells.

259. Ulceration of membrana tympani.

260. Necrosis of ossicles.

261. Ankylosis of ossicles.

(62.) Non-malignant New Growth.

a. Polypus.

Return under Fibroma, p. 309, or Adenoma, p. 311, according to structure.

Return according to the list of tumours at p. 307, et seq.

(63.) Malignant New Growth.

(29.) Syphilis.

Return according to table at p. 313. 262. [†]Obstruction of Eustachian tube.

^{*} Specify in all cases which of these parts is affected.
† When the cause of this condition is known, the return should be made under the head of such cause, the local condition being also specified.

LATIN EQ.	FRENCH	German	ITALIAN
263. Membrana tym- pani perforata	Perforation du tympan	Durchbohrung des Trommelfells	Perforamento della membrana del timpano
(40-48.) Lasiones	Lésions	Verletzungen	Lesioni
	AURIS INTERN	Æ Morbi.	
264. Necrosis	Nécrose	Nekrose	Necrosi
(29.) Syphilis	Syphilis	Syphilis	Sifilide
(62.) Tumores maligni	Tumeurs malignes	Bösartige Ge- schwülste	Tumori maligni
(54.) Deformitates in- genitæ	Vices de confor- mation	Missbildungen	Vizi di conforma- zione
265. Tinnitus	Bourdonnement	Ohrensausen	Tinnito
266. Surditas	Surdité	Taubheit	Sordità
a. Surdorum mutitas	Surdi-mutité	Taubstummheit	Sordo-mutismo
(118.) Vertigo auditoria. Idem valet Menierii morbus	Maladie de Ménière	Ohrenschwindel. Syn.Ménière'sche Krankheit	Vertigine uditoria. Sin. Malattia del Ménière

62

NASI MORBI.

Hypertrophie Hypertrophie Ipertrofia 267. Hypertrophia a. Cutis et glandu-larum sebacearum de la peau et des glandes sébacées della cute e glan-dole sebacce der Haut und der Talgdrüsen der Schleimhaut della de la muqueuse b. Membranæ mumembrana mucosa COSE Epistaxis Nasenbluten. Syn. 268. Epistaxis Epistassi Epistaxis Inflammation Entzündung Infiammazione 269. Inflammatio 270. Abscessus Abcès Abscess Ascesso

263. Perforation of membrana tympani.

(40-48.) Injuries.

Return such cases according to the list at p. 231.

DISEASES OF THE INTERNAL EAR.

264. Necrosis.

(29.) Syphilis.

Return according to table at p. 313.

(62.) Malignant New Growth.

Return according to the list of tumours at p. 307.

(54) Malformations.

Return such cases according to the list at p. 293.

265. *Tinnitus.

266. *Deafness.

a. Deaf-dumbness.

(118.) Auditory vertigo. Synonym, Ménière's disease.

†DISEASES OF THE NOSE.

Register the diseases printed here in Italics, not under this heading, but at the place referred to in each instance by number.

267. Hypertrophy.

Note-The word Lipoma is sometimes used as a synonym for this affection. But this term, being already appropriated in this nomenclature to fatty tumour, is therefore inapplicable here.

a. Of skin and sebaceous glands.

b. Of mucous membrane.

268. Epistaxis.

269. Inflammation.

a. Nasal catarrh. Synonym, Corvza. 270. Abscess.

* When the cause of this symptom is known, the return should be made

under the head of such cause, the local condition being also specified. † In returns of diseases of the nose the part affected should be stated according to the following order :-Skin and nostrils, mucous membrane, and naso-pharyngeal orifice ; olfactory membrane and nerves ; bones and cartilages.

LATIN EQ.	FRENCH	German	ITALIAN
271. Ulceratio	Ulcération	Geschwürsbil- dung	Ulcerazione
272. Ozæna	Ozène	Ozaena	Ozena
273. Necrosis	Nécrose	Nekrose	Necrosi
a. Ossium nasalium	des os propres du nez	der Nasenknochen	delle ossa nasali
b. Ossis ethmoïdis et vomeris	de l'ethmoïde et du vomer	des Siebbeins und des Pflugschar- beins	dell'etmoide e del vomere
c. Cartilaginum	des cartilages	der Nasenknorpel	delle cartilagini
274. Cystis sebacea	Kyste sébacé	Talgcyste	Ciste sebacea
(62.) Tumores non ma- ligni	Tumeurs non-ma- lignes	Gutartige Ge- schwülste	Tumori non-ma- ligni
a. Verruca.	Verrue	Warze	Verruca
b. Nasi aut nasi cum pharynge polypus	Polype nasal ou naso-pharyngéal	Polyp der Nase oder im Nasenrachen- raum	Polipo del naso o naso-faringeo
(63.) Tumores maligni	Tumeurs malignes	Bösartige Ge-	Tumori maligni

(ou) rumores manym	a uniour o mangrico	schwülste	2 anor mangin
(29.) Syphilis	Syphilis	Syphilis	Sifilide
275. Septum perfora- tum	Perforation de la cloison	Perforation des Septum	Perforazione del setto
276. Rhinolithi	Calculs des fosses nasales	Rhinolithen	Rinoliti
(54.) Deformitates in- genitæ	Vices de confor- mation	Missbildungen	Vizi di conforma- zione
(40-48.) Lasiones	Lésions	Verletzungen	Lesioni
(40.) a. Corpora adventi- tia	Corps étrangers	Fremde Körper	Corpie estranei
277. Odoratus perditus aut depravatus	Perte ou perver- sion de l'odorat	Verlust oder Ab- normität des Geruchsinns	Perdita o per- vertimento dell' odorato

271. Ulceration.

272. *Ozæna.

- 273. Necrosis.
 - a. Of nasal bones.
 - b. Of ethmoid and vomer.

c. Of cartilages.

- 274. Sebaceous cyst.
- (62.) Non-malignant New Growth.
 - a. Wart.
 - b. Polypus, nasal or nasopharyngeal. Return under Fibroma, p. 309, Adenoma, p. 311, or Lipoma, p. 309, according to structure.

Return according to the list of tumours at p. 307, et seq.

- (63.) Malignant New Growth. Return according to table at p. 307.
- (29.) Syphilis.
- 275. Perforation of the septum.
- 276. Rhinoliths.
- (54.) Malformations.

Return such cases according to the list at pp. 293, 299, 303.

(40-48.) Injuries.

Return such cases according to the list at pp. 227, 229.

- (40.) a. Foreign bodies.
- 277. *Loss or perversion of the sense of smell. Synonym, Anosmia.

^{*} When the cause of this condition is known, the case should be returned under the head of the primary disease, the secondary affection being also specified.

SANGUINIS APPARATUS MORBI.

CORDIS EJUSQUE MEMBRANARUM MORBI.

MEMBRANARUM MORBI.

LATIN EQ. 278. Hæmopericardium 279. Hydropericardium 280. Inflammatio 1. Pericarditis cum endocardite 2. Pericarditis V.-Suppurans (27). Pyæmica 3. Endocarditis 281. Pericardium adhærens 282. Pneumopericardium 283. Valvarum morbi 1. Aorticarum 2. Mitralium 3. Pulmonalium 4. Tricuspidum v. a. Excrescentia b. Habitus crassior et fibrosior c. Ulceratio d. Atheroma, (Degeneratio adiposa et cal-

carea)

French Hémopéricarde Hydropéricarde

Inflammation Péri- et endo-cardite Péricardite Péricardite sup-

purée Pyo-hémique

Endocardite Péricarde adhérent

Pneumo-péricarde

Maladies des valvules Aortiques Mitrales Pulmonaires

Tricuspides

Végétations Épaississement fibroïde Ulcération

Athérome, Calcification (Dégénérescence graisseuse ou calcaire) GERMAN Haemopericardium Herzwassersucht. Syn. Hydropericardium Entzündung

> Peri- und Endocarditis

Pericarditis

Eiterige Pericarditis Pyämische

Pericarditis Endocarditis

Verwachsung des Pericardiums

Pneumo-pericardium Klappenerkrankungen Der Aortenklappen Der Mitralklappen Der Pulmonalarterie Tricuspidal-Der klappen Vegetationen Fibröse Verdickung Geschwürsbildung Atheroma, Verknöcherung, und (Fettige kalkige Entartung)

Italian Emopericardio

Idropericardio

Infiammazione Peri- ed endo-carditide Pericarditide

Pericarditide suppurativa

Pericarditide piemica

Endocarditide

Aderenza pericardica

Pneumo-pericardio

Malattie delle valvole Aortiche Mitrali Polmonali

Tricuspidali

Escrescenze Ingrossamento fibroide Ulcerazione

Ateroma, Ossificazione (Degenerazione grassosa e calcarea)

DISEASES OF THE CIRCULATORY SYSTEM.

Register the diseases printed here in *Italics*, not under this section, but at the place referred to in each instance by number.

DISEASES OF THE HEART AND ITS MEMBRANES.

DISEASES OF THE MEMBRANES.

278. Hæmopericardium.

- 279. Hydropericardium.
- 280. Inflammation.
 - 1. Peri- and Endo-carditis.
 - 2. Pericarditis. Varieties : Suppurative.

(27.) *Pyæmic.*

3. Endocarditis.

- 281. Adherent pericardium. Note.—This includes partial adhesions, whatever their nature may be.
- 282. Pneumopericardium.
- 283. Valvular disease. Anatomical distribution.
 - 1. Aortic.
 - 2. Mitral.
 - 3. Pulmonic.

4. Tricuspid.

Varieties :

- a. Vegetations.
- b. Fibroid thickening and contraction.

c. Ulceration.

d. Atheroma (chronic inflammation with fatty and calcareous degeneration).

LATIN EQ.	FRENCH	GERMAN	ITALIAN
e. Aneurysma	Anévrisme	Aneurysma	Aneurisma
f. Laceratio	Déchirure	Zerreissung. Syn. Ruptur	Lacerazione
g. Ostiorum dila- tatio simplex	Dilatation simple	Einfache Erwei- terung der Ein- mündung	Dilatazione sem- plice dell'orifizio
(54.) h. Deformitates in- genitæ	Vices de confor- mation	Missbildungen	Vizi di conforma- zione
(62.) Tumores non ma- ligni	Tumeurs non-ma- lignes	Gutartige Ge- schwülste	Tumori non-ma- ligni
(63.) Tumores maligni	Tumeurs malignes	Bösartige Ge- schwülste	Tumori maligni
(64.) Tubercula	Tubercule	Tuberkel	Tubercolo
(29.) Morbus syphiliticus	Maladie syphili- tique	Syphilitische Er- krankung	Malattia sifilitica
(35.) Morbus parasiticus	Maladie parasi- taire	Parasitäre Er- krankungen	Malattia parassi- tica
(13.) Læsiones	Lésions	Verletzungen	Ferite
284. Cordis coagula	Caillots dans le cœur	Gerinnungen im Herzen	Coagoli di sangue nel cuore
a. Thrombus	Thrombus	Thrombus	Trombo
b. Embolus	Embolie	Embolus	Embolo

CORDIS SUBSTANTIÆ MUSCULARIS MORBI.

285. Hypertrophia a. Lateris sinistri b. Lateris dextri Côté droit 286. Atrophia 287. Inflammatio. Idem valet Myocarditis

288. Abscessus 289. Degeneratio a. Adiposa b. Fibrosa

c. Pigmentaria

Hypertrophie Côté gauche

Atrophie Inflammation. Syn. Myocardite

Degenerescence

Fibroïde

Graisseuse

Pigmenteuse

Abcès

Hypertrophie Der linken Seite

Der rechten Seite

Atrophie Entzündung. Syn. Myocarditis

Abscess Entartung Fettige Fibröse Pigment

Del ventricolo sinistro Del ventricolo destro Atrofia Infiammazione. Syn. Miocarditide Ascesso Degenerazione Grassosa Fibroide Sostanza colorante

Ipertrofia

e. Aneurysm (of valves).

f. Laceration.

g. Simple dilatation of orifice.

(54.) h. Malformation.

Note.—It should be specially recorded whether the valve-disease gave rise to obstruction or to regurgitation, or both.

(62.) *Non-malignant New Growth.

Return according to the list of tumours at p. 307.

- (63.) *Malignant New Growth.
- (64.) *Tubercle.
- (29.) * Syphilitic disease.

Return according to the table at p. 313.

(35.) *Parasitic disease.

Return according to the table at p. 284, et seq.

- (13.) Injuries.
- 284. Clots in the Heart.
 - a. Thrombus.

b. Embolus.

Note.—Cases are to be returned under this head only when the condition has evidently existed during life. The names should not be applied to postmortem clots.

DISEASES OF THE MUSCULAR SUBSTANCE OF THE HEART.

285. Hypertrophy:

a. of left side.

b. of right side.

- 286. Atrophy.
- 287. Inflammation. Synonym, Myocarditis.
- 288. Abscess.
- 289. Degeneration.
 - a. Fatty.
 - b. Fibroid.
 - c. Pigmentary.

* State the seat of the affection, and whether it was or was not accompanied by peri- or endo-carditis.

	10		
LATIN EQ.	FRENCH	GERMAN	ITALIAN
290. Arteriarum coro- nariarum morbus	Maladies des ar- tères cardi- aques	Krankheiten der Kranzarterien	Malattie delle ar- terie coronarie
a. Aneurysma	Anévrisme	Aneurysma	Aneurisma
291. Adipis nimia abun- dantia	Surcharge de graisse	Uebermässige Fettablagerung	Eccesso di grasso
(62.) Tumores non ma- ligni	Tumeurs non-ma- lignes	Gutartige Ge- schwülste	Tumori non-ma- ligni
(63.) Tumores maligni	Tumeurs malignes	Bösartige Ge- schwülste	Tumori maligni
(64.) Tubercula	Tubercule	Tuberkel	Tubercolo
(29.) Morbus syphiliticus	Maladie syphili- tique	Syphilitische Er- krankung	Malattia sifilitica
292. Dilatatio	Dilatation	Dilatation	Dilatazione
a. Lateris sinistri	Côté gauche	Der linken Seite	Del ventricolo si- nistro
b. Lateris dextri	Côté droit	Der rechten Seite	Del ventricolo de- stro
293. Aneurysma	Anévrisme	Aneurysma	Aneurisma
294. Diruptio	Rupture	Ruptur. Syn. Zer- reissung	Rottura
(35.) Morbus parasiticus	Maladie parasi- taire	Parasitäre Erkrankungen	Malattia parassitica
(54.) Deformitates in- genitæ	Vices de confor- mation	Missbildungen	Vizi di conforma- zione
(40-48.) Læsiones	Lésions	Verletzungen	Ferite
(542.)Bronchocele exoph- thalmica. Idem valent Gravesii Morbus, Basedovii Morbus	Goître exophthal- mique. Syn. Ma- ladie de Graves, de Basedow	Basedow'sche Krankheit	Broncocele esoftal- mica. Sin. Ma- lattia del Graves, del Basedow
295. Cyanosis, sive morbus cæruleus	Cyanose	Cyanose. Syn. Blausucht	Cianosi
296. Angina pectoris	Angine de poi- trine	Angina pectoris	Angina pectoris
297. Syncope, <i>idem valet</i> animæ defectio	Syncope	Syncope. Syn. Ohnmacht	Sincope
298. Cordis palpitatio et tumultus	Palpitations et ir- régularité des battemens du cœur	Herzklopfen und Unregelmässig- keit in der Herzthätigkeit	Palpitazione ed ir- regolarità del cuore

DISEASES OF THE CIRCULATORY SYSTEM.

290. Disease of the coronary arteries.

a. Aneurysm.

- 291. Excessive growth of fat.
- (62.) Non-malignant New Growth.
- (63.) Malignant New Growth.

Return according to the list of tumours at p. 307.

- (64.) Tubercle.
- (29.) Syphilitic disease.
- 292. Dilatation : a. of left side.

b. of right side.

- 293. Aneurysm (of the heart).
- 294. Rupture.

Note.—In returning cases of ancurysm and rupture, the situation ought to be stated.

(35.) Parasitic disease.

Return cases of this class according to the list at p. 284.

(54.) Malformations.

Return cases of this kind according to the list at pp. 293, 295, 303.

(40-48.) Injuries.

Return cases of this kind according to the list at pp. 235, 237.

(542.) Exophthalmic goître. Synonyms, Graves's disease, Basedow's disease.

295. *Cyanosis.

296. *Angina pectoris.

297. *Syncope. Synonym, Fainting fit.

298. *Palpitation and irregularity of the action of the heart.

^{*} When the cause of this condition is known, the return should be made under the head of such cause, the local condition being also specified

VASORUM SANGUIFERORUM MORBI.

ARTERIARUM MORBI.

LATIN EQ. FRENCH GERMAN ITALIAN 299. Hypertrophia Ipertrofia Hypertrophie Hypertrophie Der Muskelhaut della tonaca musa. Tunicæ muscularis de la tunique muscolare culaire b. Tunicæ fibrosæ de la tunique Der fibrösen Haut della tonaca fibrosa fibreuse 300. Arteritis Arteritide Artérite Entzündung der Arterien. Syn. Arteritis V.-1. Periarteritis Peri-artérite Periarteritis Peri-arteritide 2. Endarteritis Endo-artérite Endarteritis Endo-arteritide 301. Degeneratio Dégénérescence Entartung Degenerazione a. Atheroma (adiposa Athérome (grais-Atheroma (fettiges Ateroma (grassosa et calcarea) seux et calcaire) und kalkförmiges) e calcarea) b. Calcarea primi-Calcaire primitive Primäre kalkför-Calcareo primario genia mige c. Lardacea Lardacée Speckige Lardaceo d. Sclerotica Sclerotische Sclerosique Sclerotica Tubercolosi (64.) Tuberculosis Tuberculose Tuberculose Malattia sifilitica (29.) Morbus syphiliticus Maladie syphili-Syphilitische Erkrankung tique 302. Dilatatio Dilatation Erweiterung. Syn. Dilatazione Dilatation 303. Coarctatio et obli-Rétrécissementou Verengerung und Ristringimento e oblitération Obliteration obliterazione teratio par 304. Occlusio ex com-Occlusion Verschliessung Chiusura da comdurch Comprespressione pressu compression sion Aneurisma Anévrisme Aneurysma. Syn. 305. Aneurysma Schlagadergeschwulst a. Fusiforme Fusiforme Fusiforme Fusiforme Sacciforme. b. Sacculatum Sacciforme Syn. Saccato Sackartiges Aneurysma c. Diffusum Diffus Diffusum. Syn. Diffuso Diffuses Aneu-

rysma

DISEASES OF THE CIRCULATORY SYSTEM.

DISEASES OF THE BLOOD-VESSELS.

The vessel affected should in all cases be specified *

DISEASES OF THE ARTERIES.

299. Hypertrophy. a. Of muscular coat.

b. Of fibrous coats.

300. Arteritis.

Varieties :

- 1. Periarteritis.
- 2. Endarteritis.

301. 'Degeneration.

- a. Atheroma (fatty and calcareous). Synonym, Endarteritis deformans.
- b. Primary calcareous.

c. Lardaceous.

- d. Arterio-capillary fibrosis.
- (64.) Tuberculosis.

(29.) Syphilitic disease.

302. Dilatation.

303. Narrowing and obliteration.

304. Occlusion by compression.

305. Aneurysm.

a. Fusiform.

b. Saccular.

c. Diffused (cavity bounded by the surrounding tissues).

Note.—When the aneurysm has burst, state the part or viscus into or through which the rupture has taken place.

^{*} Order of return : Arch of aorta, descending thoracic aorta and thoracic branches; abdominal aorta and abdominal branches; arteries of head and neck, of upper extremity, of lower extremity. Order of veins to correspond. But the cerebral arteries and sinuses are to be returned with the brain; the ophthalmic vessels with the eye.

	(4		
LATIN EQ.	FRENCH	German	ITALIAN
d. Dirupta ex parte arteria. Idem va- let Aneurysma dissecans	Anévrisme dissé- quant	Aneurysma disse- cans	Rottura parziale dell'arteria
e. Miliare	Miliaire	Miliäres	Miliario
306. Aneurysma trau- maticum, <i>sive</i> ex vulnere	Anévrisme trau- matique	Traumatisches Aneurysma	Aneurisma trau- matico
307. Arteriæ diruptio	Rupture	Zerreissung. Syn. Ruptur der Ar- terie	Rottura dell' ar- teria
1. Omnium tuni- carum	De toutes les tuniques	Aller Häute	Di tutte le tonache
a. Ex ipsius vitio	Par maladie de l'artère	Durch Krankheit der Arterie	Da malattia dell' arteria
b. Ex morbo ex- traneo	Par maladie exté- rieure à l'artère	Durch Krankheit ausserhalb der Arterie	Da malattia al di fuori dell'arteria
2. Interiorum solum tunicarum	De la seule tunique interne	Der innern Haut allein	Dell'interna tonaca soltanto
308. Obstructio ex im- pactis coagulis	Par enchassement de caillots	Durch Gerinnsel	Da otturamento
1. Thrombus 2. Embolus	Thrombose Embolie	Thrombose Embolie	Trombosi Embolismo
309. Aneurysma cirsoi- des	Anévrisme cir- soïde	Aneurysma cir- soideum	Aneurisma cir- soide
310. Aneurysma ex anastomosi	Anévrisme par anastomose	Anastomosirendes Aneurysma	Aneurisma per anastomosi
(54.) Deformitates in- genitæ	Vices de confor- mation	Missbildungen	Vizi di conforma- zione
(40-48.) Læsiones	Lésions	Verletzungen	Ferite

VENARUM MORBI.

311. Phlebitis	Phlébite	Phlebitis. Syn. Venenentzün- dung	Flebitide
a. Plastica	Adhésive	Adhaesive	Adesiva
b. Suppurans	Suppurative	Eiterige	Suppurativa
VPeriphlebitis	Periphlébite	Periphlebitis	Periflebitide
312. Phlegmasia dolens	Phlegmasia alba dolens	Phlegmasia alba dolens	Flemmasia do- lente
313. Varix	Varice	Erweiterung. Syn. Varix	Varice
314. Obstructio	Obstruction	Verstopfung	Ostruzione

DISEASES OF THE CIRCULATORY SYSTEM.

d. Dissecting.

e. Miliary. 386. Traumatic aneurysm.

307. Rupture of artery.

1. Of all coats.

a. From disease of artery.

b. From disease external to artery.

2. Of inner coats only.

308. Obstruction or occlusion by clot.

1. Thrombosis.

2. Embolism.

309. Cirsoid aneurysm.

310. Aneurysm by anastomosis.

- (54.) Malformations. Return such cases according to the list at p. 295.
- (40-48.) Injuries. Return such cases according to the list at pp. 219, 221.

DISEASES OF THE VEINS.

311. Phlebitis.

a. Plastic. b. Suppurative. Variety : Periphlebitis. 312. Phlegmasia dolens.

313. Varix.

314. Obstruction.

FRENCH GERMAN LATIN EQ. ITALIAN 315. Obliteratio Oblitération Obliteration Chiusura, turamento 316. Thrombosis Thrombose Thrombose Trombosi V.-Phlebolithi Phlébolithes Venensteine Fleboliti (35-36.) Morbus parasi-Maladie Parasitäre Malattia parasiparas-Erkrankungen ticus taire sitica 317. Nævus Neo Nævus Naevus (40-48.) Lasiones Lésions Verletzungen Lesioni Entrée d'air Entrata d'aria a. Aëris irruptio Lufteintritt Anévrisme arté-318. Aneurysma arteri-Aneurysma ar-Aneurisma arteam inter venamrioso-veineux terio-venosum rio-venoso que 319. Aneurysma vari-Anévrisme vari-Varicöses Aneu-Aneurisma varicosum queux rysma coso a. Traumaticum, sive Traumatique Traumatisches Traumatico ex vulnere Spontané b. Spontaneum Spontanes Spontaneo 320. Varix aneurysmati-Varice anévris-Varix aneurysma-Varice aneurismamale ticus tica cus Traumatischer Traumatica a. Traumaticus, sive Traumatique ex vulnere b. Spontaneus Spontanée Spontaner Spontanea

SPIRITUS ORGANORUM MORBI.

SPIRITUS ORGANORUM MORBI AD PARTES SINGULAS NON RESTRICTI.

(11.) Catarrhus epide- micus	Grippe	Grippe. Syn. In- fluenza	Influenza
321. Angina trachealis	Croup	Croup. Syn. Häu- tige Bräune	Laringitide mem- branacea
(14.) Diphtheria	Diphthérite	Diphtheritis	Difteritide
(12.) Pertussis	Coqueluche	Keuchhusten	Tosse convulsiva
322. Asthma ex fœni- sicio	Asthme de foin. Syn. Asthme d'été	Heu-Asthma	Asma dei mie- titori
(1005.) Asphyxia	Asphyxie	Asphyxie	Asfissia

315. Obliteration.

316. Thrombosis.

Variety: Phleboliths.

(35-36.) Parasitic disease.

Return such cases according to the list at p. 284, et seq.

317. Nævus.

(40-48.) Injuries.

Return such cases according to the list at p. 221.

a. Entrance of air.

318. Arterio-venous aneurysm.

319. Varicose aneurysm. Varieties : a. Traumatic.

b. Spontaneous.

320. Aneurysmal varix.

Varieties : a. Traumatic.

. Haumano.

b. Spontaneous.

DISEASES OF THE RESPIRATORY SYSTEM.

Register the diseases printed here in *Italics*, not under this heading, but at the place referred to in each instance by number.

DISEASES OF THE RESPIRATORY SYSTEM NOT STRICTLY LOCAL.

(11.) Influenza.

321. Croup.

(14.) Diphtheria.

(12.) Whooping cough.

322. Hay-asthma. Synonym, Hay-fever.

(1005.) *Asphyxia.

^{*} When the cause of this condition is known, the return should be made under the head of such cause, the local condition being also specified.

LARYNGIS MORBI.

LATIN EQ.	FRENCH	GERMAN
323. Glottidis œdema	Œdème de la glotte	Oedem der Glottis
a. Acutum	Aigu	Acutes
b. Chronicum sive longum	Chronique	Chronisches
324. Inflammatio	Inflammation	Entzündung
1. Laryngitis	Laryngite	Entzündung des Kehlkopfs
a. Acuta	Aiguë	Acute
b. Chronica sive longa	Chronique	Chronische
c. Catarrhalis	Catarrhale	Catarrh
2. Perichondritis	Perichondrite	Perichondritis
(14.) Diphtheria	Diphthérite	Diphtheritis
325. Abscessus	Abcès	Abscess
326. Ulceratio	Ulcération	Geschwürsbil- dung
327. Cartilaginum ne- crosis	Nécrose des carti- lages	Nekrose der Knor- pel
328. Cartilaginum ossi- ficatio	Ossification des cartilages	Verknöcherung der Knorpel
329. Cartilaginum ary- tænoidium anky- losis	Ankylose des cartilages aryté- noïdes	Ankylose der Giessbecken- knorpel
330. Cystis	Kyste	Cyste
(62.) Tumores non ma- ligni	Tumeurs non-ma- lignes	Gutartige Ge- schwülste
(63.) Tumores maligni	Tumeurs malignes	Bösartige Ge- schwülste
(64.) Tubercula	Tubercule	Tuberkel
(29.) Syphilis.	Syphilis	Syphilis
331. Coarctatio	Rétrécissement	Verengerung
a. ex compressu	par compression	durch Compression
b. ex strictura	par étroitesse, diminution du calibre	durch Strictur
(40-48.) Lasiones	Lésions	Verletzungen
a. Corpora adventitia	Corps étrangers	Fremde Körper
(54.) Deformitates in-	Vices de confor-	Missbildungen

mation

genitæ

ITALIAN Edema della glottide Acuta Cronica

Laringitide Acuta Cronica

Infiammazione

Catarro Pericondritide Difterite Ascesso Ulcerazione Necrosi delle cartilagini Ossificazione delle cartilagini Anchilosi delle cartilagini aritenoidee Ciste Tumori non-maligni Tumori maligni Tubercolo Sifilide

Stringimento da compressione da restringimento

Lesioni

Corpi estranei Vizi di conformazione

DISEASES OF THE LARVNX.

323. Œdema glottidis.

- a. Acute. b. Chronic.
- 324. Inflammation. a. Laryngitis.
 - a. Acute. b. Chronic.
 - c. Catarrhal.
 - b. Perichondritis.
- (14.) Diphtheria.
- 325. Abscess.
- 326. Ulceration.
- 327. Necrosis of cartilages.
- 328. Ossification of cartilages.
- 329. Ankylosis of arytænoid cartilages.

330. Cyst.

(62.) Non-malignant New Growth.

Return according to the list of tumours at p. 307.

- (63.) Malignant New Growth.
- (64.) Tubercle.
- Return according to the table at p. 315.
- (29.) Syphilis.
 - Return according to the table at p. 313.
- 331. Narrowing.
 - a. By compression.
 - b. By stricture.

(40-48.) Injuries.

Return cases of this kind according to the list at page 233.

- a. Foreign bodies.
- (54.) Malformations.

Return cases of this kind according to the list at page 295.

	LATIN EQ.	FRENCH		GERMAN	ITALIAN	s.
332.	Aphonia	Aphonie		Stimmlosigkeit	Afonia	
333.	Laryngis paralysis	Paralysie larynx	du	Lähmung des Kehlkopfs	Paralisi laringe	della
334.	Glottidis spasmus	Spasme de glotte	la	Spasmus glottidis. Syn. Kehlkopf- krampf	Spasmo glottide	della
335.	Anæsthesia	Anésthésie		Anaesthesie	Anestesia	
336.	Hyperæsthesia	Hyperésthésie		Hyperaesthesie	Iperestesia	
337.	Neuralgia	Névralgie		Neuralgie	Neuralgia	

TRACHEÆ ET BRONCHIORUM MORBI.

338. Bronchitis	Bronchite	Bronchitis	Bronchitide
a. Acuta	Aiguë	Acute	Acuta
b. Chronica sive longa	Chronique	Chronische	Cronica
c. Catarrhalis	Catarrhe bronchi- que	Bronchialcatarrh	Catarro-bronchiale
d. Plastica	Pseudo-membra- neuse	Bronchialcroup	Plastico
(14.) Diphtheria	Diphthérite	Diphtheritis	Difterite
339. Ulcus	Ulcère	Geschwür	Ulcera
340. Cartilaginum ne- crosis	Nécrose des car- tilages	Nekrose der Knor- pel	Necrosi delle car- tilagini
341. Cartilaginum ossi- ficatio	Ossification des cartilages	Verknöcherung der Knorpel	Ossificazione delle cartilagini
342. Cartilaginum mol- lities	Ramollissement des cartilages	Erweichung der Knorpel	Rammolimento delle cartilagini
(62.) Tumores non ma- ligni	Tumeurs non-ma- lignes	Gutartige Ge- schwülste	Tumori non-ma- ligni
(63.) Tumores maligni	Tumeurs malignes	Bösartige Ge- schwülste	Tumori maligni
(64.) Tubercula	Tubercule	Tuberkel	Tubercolo
(29.) Syphilis	Syphilis	Syphilis	Sifilide
343. Bronchiorum dila- tatio. <i>Idem valet</i> Bronchiectasis	Dilatation des bronches	Erweiterung der Bronchien. Syn. Bronchiektasie	Dilatazione dei bronchi. <i>Sin.</i> Bronchietasia
344. Coarctatio	Rétrécissement	Verengerung	Ristringimento
(35.) Morbus parasiticus	Maladie parasi- taire	Parasitäre Er- krankungen	Malattia parassi- tica

DISEASES OF THE RESPIRATORY SYSTEM.

332. *Aphonia.

333. *Paralysis of larynx.

State the muscles affected.

334. *Spasm of glottis.

335. *Anæsthesia.

336. *Hyperæsthesia.

337. *Neuralgia.

DISEASES OF THE TRACHEA AND BRONCHI.

338. Bronchitis.

- a. Acute.
- b. Chronic.
- c. Catarrhal.
- d. Plastic.
- (14.) Diphtheria.
- 339. Ulcer.

340. Necrosis of cartilages.

Note.—If this affection be due to tuberculosis or syphilis, it must be returned under the head of the primary affection.

341. Ossification of cartilages.

342. Softening of cartilages.

(62.) Non-malignant New Growth,

Return according to the list of tumours at p.307.

81

- (63.) Malignant New Growth.
- (64.) Tubercle.

Return according to table at p. 315.

(29.) Syphilis.

Return according to table at p. 313.

343. Dilatation of bronchi. Synonym, Bronchiectasis.

344. Contraction.

(35.) Parasitic disease. Return cases of this kind according to the list at page 284, et seq.

* When the cause of this symptom is known, the return should be made under the head of such cause, the local condition being also specified.

FRENCH GERMAN in-Vices de confor-Missbildungen mation Lésions Verletzungen

(40.) a. Corpora adventitia in trachea aut bronchiis

LATIN EQ.

(54.) Deformitates

(40-48.) Lasiones

genitæ

345. Asthma spasmodicum Corps étrangers de la trachée ou des bronches Asthme spasmodique Fremde Körper in der Trachea oder den Bronchien Nervöses Asthma ITALIAN Vizi di conformazione

Lesioni

Corpi estranei nella trachea o nei bronchi

Asma spasmodico

PULMONIS MORBI.

pas-

346. Congestio passiva

347. Hæmorrhagia

- a. Hæmoptysis
- b. Apoplexia pulmonalis
- 348. Œdema
- 349. Pneumonia, sive peripneumonia
 - a. Lobularis. Idem valet Catarrhalis b. Lobaris. Idem valet Anginosa

sive Pneumo - hémorrhagie Hémoptysie Apoplexie pulmo-

Œdème Pneumonie

naire

Congestion

Lobulaire. Syn. Catarrhale Lobaire. Syn. Croupeuse Passive Congestion Lungenblutung

Bluthusten Apoplexie der Lunge

Oedem

Lungenentzündung. Syn. Pneumonie Lobuläre. Syn. Katarrhalische

> Lobäre. Syn. Croupöse

Congestione passiva Stravaso polmonale Emottisia Apoplessia polmonale

Edema Pneumonitide

> Lobolare, Sin. Catarrale Lobare

- 350. Abscessus351. Vomica
- (27.) Pyæmia
- 352. Gangræna
- 353. Cirrhosis. Idem valet Phthisis fibrosa
 354. Induratio fusca

355. Induratio nigra

Abcès Vomique Pyohémie Gangrène

Cirrhose. Syn. Phthisie fibroïde

Inducation brune Inducation ardoise Abscess Caverne Pyæmie Brand. Syn. Gangrän Cirrhose. Syn. Lungenschumpfung Braune Induration Schwarze Induration Ascesso Vomica *Piemia* Gangrena

Cirrosi. Sin. Tisi fibroidea

Indurimento bruno Indurimento nero

(54.) Malformations.

Return cases of this kind according to the list at page 295.

(40-48.) Injuries.

Return such cases according to the list at p. 233.

(40.) a. Foreign bodies in trachea or bronchi.

345. *Spasmodic asthma.

DISEASES OF THE LUNG.

Note.—It should be stated whether one lung or both be affected; and, if one only, whether the right or left, and in what lobe or lobes.

346. Passive congestion.

347. Hæmorrhage.

a. Hæmoptysis.

b. Pulmonary apoplexy.

348. Œdema.

349. Pneumonia.

Varieties :

a. Lobular. Synonym, Catarrhal.

b. Lobar. Synonym, Croupous.

Note.—The term "secondary" has been applied to Pneumonia when it occurs as a complication of some other disease: such cases ought to be returned under the head of the primary affection.

350. Abscess.

351. Vomica.

(27.) Pyamia.

352. Gangrene.

353. Cirrhosis. Synonyms, Fibroid phthisis, Chronic interstitial inflammation.

354. Brown induration.

355. Black induration. Synonym, Iron-grey induration.

* When the cause of this symptom is known, the return should be made under the head of such cause, the local condition being also specified.

	04		
LATIN EQ.	FRENCH	German	ITALIAN
356. Phthisis pneumo- nica acuta	Phthisie pulmo- naire aiguë	Acute pneumo- nische Phthisis	Tisi acuta pneu- monitica
357. Phthisis pneumo- nica chronica, sive longa	Phthisie pulmo- naire chronique	Chronische pneu- monische Phthisis	Tisi cronica pneu- monitica
358. Aneurysma	Anévrisme	Aneurysma	Aneurisma
(62.) Tumores non ma- ligni	Tumeurs non-ma- lignes	Gutartige Ge- schwülste	Tumori non-ma- ligni
(63.) Tumores maligni	Tumeurs malignes	Bösartige Ge- schwülste	Tumori maligni
(64.) Tubercula	Tubercule	Tuberkel	Tubercolo
(29.) Syphilis	Syphilis	Syphilis	Sifilide
359. Emphysema	Emphysème	Emphysem	Emfisema
a. Vesiculare	Vésiculaire	Vesiculäres	Vesicolare
b. Interlobulare	Interlobulaire	Interlobuläres	Interlobulare
360. Apneumatosis	Apneumatose	Apneumatosis	Apneumatosi
361. Atelectasis, sive explicatio imperfecta	Atélectasie	Atelectase	Atelettasia
362. Collapsio	Collapsus	Collaps	Collasso
363. Embolus	Embolie	Embolie	Embolismo
(35.) Morbus parasiticus	Maladie parasi- taire	Parasitäre Erkrankungen	Malattia parassi- tica
(54.) Deformitates in- genitæ	Vices de confor- mation	Missbildungen	Vizi di conforma- zione
(40-48.) Lasiones	Lésions	Verletzungen	Lesioni
364. Fabrorum molario- rum phthisis	Phthisie des tra- vailleurs à la pierre de grès	Schwindsucht der Mühlsteinar- beiter	Tisi degli scal- pellini
365. Cultrariorum asthma	Phthisie des aigui- seurs	Asthma der Schleifer	Asma degli arro- tini
366. Metallariorum asthma	Asthme des mi- neurs	Asthma der Berg- leute	Asma de' mina- tori
367. Alia incommoda e corporum irritan- tium aut mecha- nice aut chemice aut aliter noxio- rum inhalatione	Autres affections dues à l'inhala- tion de matières irritantes ou vénéneuses	Andere Affectio- nen verursacht durch die Ein- athmung me- chanischer, che- mischer, oder sonstig schäd- licher reizender Substanzen	Altre affezioni dovuti all'inala- zione d'irritanti mecanici chi- mici od in altro modo velenosi

356. Acute pneumonic phthisis.

357. Chronic pneumonic phthisis.

358. Aneurysm (of branches of Pulmonary artery).

(63.) Malignant New Growth.

(62.) Non-malignant New Growth.

Return according to the list of tumours at p. 307.

(64.) Tubercle.

Return according to the list at p. 315.

(29.) Syphilis. Return according to the list at p. 313.

359. Emphysema.

a. Vesicular.

b. Interlobular,

360. Apneumatosis.

361. Atelectasis.

362. Collapse.

363. Embolism. (Infarct.)

(35.) Parasitic disease.

Return cases of this kind according to the list at page 284.

(54.) Malformations.

Return cases of this kind according to the list at pages 295, 303.

(40-48.) Injuries.

Return cases of this kind according to the list at pages 235, 237.

364. Millstone-maker's phthisis.

365. Grinders' asthma.

366. Miners' asthma.

367. Other affections due to inhalation of mechanical, chemical, or otherwise poisonous, irritants.

PLEURÆ MORBI.

LATIN EQ.	FRENCH	GERMAN	ITALIAN
368. Hydrothorax	Hydrothorax	Hydrothorax	Idrotorace
369. Pleuritis	Pleurésie	Pleuritis. Syn. Rippenfellent- zündung	Pleuritide
a. Acuta	Aiguë	Acute	Acuta
b. Chronica, sive longa	Chronique	Chronische	Cronica
370. Empyema	Empyème	Empyem	Empiema
371. Adhærentia, item densatio et calci- ficatio	Adhérences, avec épaissement et calsification	Adhaesionen. Syn. Verwachsungen mit Einschluss der Verdickung und Verknö- cherung	Aderenze, com- presi ingrossa- menti ed calcifi- cazioni
(62.) Tumores non ma- ligni	Tumeurs non-ma- lignes	Gutartige Ge- schwülste	Tumori non-ma- ligni
(63.) Tumores maligni	Tumeurs malignes	Rösartige Ge- schwülste	Tumori maligni
(64.) Tubercula	Tubercule	Tuberkel	Tubercolo
(29.) Syphilis	Syphilis	Syphilis	Sifilide
372. Pneumothorax	Pneumothorax	Pneumothorax	Pneumotorace
(40-48.) Lasiones	Lésions	Verletzungen	Lesioni

CONCOCTIONIS APPARATUS MORBI.

LABRORUM MORBI.

373.	Ulcus		
374.	Fissura		
(62.)	Tumores ligni	non	ma-
(63.)	Tumores	malig	ni

Ulcère Fissure Tumeurs non-malignes Tumeurs malignes Geschwür Fissur Gutartige schwülste Bösartige schwülste

Ge-

Ge-

Ulcera Fissura Tumori non-maligni Tumori maligni

DISEASES OF THE RESPIRATORY SYSTEM.

DISEASES OF THE PLEURA.

Note.—It should be stated whether one or both pleuræ be affected, and, if one only, whether the right or the left.

368. Hydrothorax.

369. Pleurisy.

Varieties :

a. Acute.

b. Chronic.

370. Empyema.

371. Adhesions, including thickening and calcification.

(62.) Non-malignant New Growth.
(63.) Malignant New Growth.
(64.) Tubercle. Return according to table at p. 315.
(29.) Syphilis. Return according to table at p. 313.
372. Pneumothorax. The cause of this condition should be stated.

(40-48.) Injuries.

Return cases of this kind according to the list at page 235.

DISEASES OF THE DIGESTIVE SYSTEM.

Register the diseases printed here in *Italics*, not under this heading, but at the place referred to in each instance by number.

DISEASES OF THE LIPS.

It should be stated whether the upper or lower lip or both are affected.

373. Ulcer.

374. Fissure.

(62.) Non-malignant New Growth.

Return according to the list of tumours at p. 307.

(63.) Malignant New Growth.

88

FRENCH GERMAN Gilis Syphilis	Italian Sifilide
	Vizi di conforma- zione
	Labbro leporino Paralisi
-	hilis Syphilis es de confor-Missbildungen ation ec de lièvre Hasenscharte

ORIS MORBI.

375. Stomatitis	Stomatite	Stomatitis. Syn. Entzündung der Mund- schleimhaut	Stomatitide
(14.) Diphtheria	Diphthérite	Diphtheritis	Difterite
376. Stomatitis ulcerans	Stomatite ulcé- reuse	Ulcerative Stoma- titis	Stomatitide ulce- rosa
377. Stomatitis vesi- culosa	Stomatite vésicu- leuse	Vesiculäre Stoma- titis	Stomatide vesico- lare
378. Noma, sive oris gangræna. Idem valent Stomatitis gangrænosa, Cancrum oris	Gangrène de la bouche	Noma. <i>Syn.</i> Wasserkrebs	Cancro della bocca
379. Cystis	Kyste	Cyste	Ciste
a. Ranula	Grenouillette	Ranula	Ranula
(62.) Tumores non ma- ligni	Tumeurs non-ma- lignes	Gutartige Ge- schwülste	Tumori non-ma- maligni
(63.) Tumores maligni	Tumeurs malignes	Bösartige Ge- schwülste	Tumori maligni
(29.) Syphilis	Syphilis	Syphilis	Sifilide
(35-36.) Morbus parasi- ticus	Maladie parasi- taire	Parasitäre Er- krankungen	Malattia paras- sitica
(36.) a. Aphthæ	Muquet parasitaire	Parasitischer Soor	Afte parassiliche

(29.) Syphilis.

Return according to table at p. 313.

(54.) Malformations.

Return such cases according to the list at p. 299.

a. Hare-lip.

(92.) *Paralysis.

DISEASES OF THE MOUTH.

Note.—If the affection of the mouth, throat, or parts connected therewith depend on syphilis, scurvy, local irritants, or any other definite cause, the fact should be stated.

- 375. Stomatitis.
- (14.) Diphtheria.
- 376. Ulcerative stomatitis.
- 377. Vesicular stomatitis. Synonyms, Herpes of the mouth, Follicular stomatitis.
- 378. Noma. Synonyms, Gangrenous stomatitis, Cancrum oris.
- 379. Cyst.

a. Ranula.

- (62.) Non-malignant New Growth.
 (63.) Malignant New Growth.
- (29.) Syphilis.

Return according to table at p. 313.

(35-36.) Parasitic disease.

Return cases of this class according to the list at p. 290.

(36.) a. Thrush. Synonym, Aphthæ. Parasite, Oidium albicans.

Note—The use of the term Thrush should be restricted to this disease.

* When the cause of this condition is known, the return should be made under the head of such cause, the local affection being also specified.

MAXILLARUM MORBI, ITEM ANTRI.

LATIN EQ.	FRENCH	GERMAN	ITALIAN
380. Ossium faciei hypertrophia	Hypertrophie des os de la face	Hypertrophie der Gesichtsknochen	Ipertrofia delle ossa della faccia
VLeontiasis ossea.	Léontiasis osseuse	Leontiasis ossea	Leontiasi ossea
381. Antri abscessus	Abcès de l'antre d'Highmore	Abscess der Kie- ferhöhle	Ascesso dell'antro
382. Cystis	Kyste	Cyste ,	Ciste
(62.) Tumores non ma- ligni	Tumeurs non-ma- lignes	Gutartige Ge- schwülste	Tumori non-ma- ligni
(63.) Tumores maligni	Tumeurs malignes	Bösartige Ge- schwülste	Tumori maligni
(40.) Corpora adventitia in antro	Corps étrangers de l'antre d'Highmore	der Highmors-	Corpi estranei nell'antro High- moriano
(54.) Deformitates in- genitæ	Vices de confor- mation	Missbildungen	Vizi di conforma- zione
a. Maxilla lamb- doides	Machoire en V	V-förmiger Kiefer	Mascella in forma di V
b. Latera minus symmetrica	Asymétrie latérale	Seitliche Asymme- trie	Assimetria laterale

DENTIUM, ALVEOLORUM ET GINGIVARUM MORBI.

383. Dentitio

Dentition

Zahnen

Dentizione

MEDULLÆ DENTIUM MORBI.

384. Inflammatio Inflammation 385. Ulceratio Ulcération
386. Gangræna Gangrène
(62) Tumores non maligni lignes a. Polypus Polype

Degenerationes
 Adiposa
 Calcarea

Dégénérescence Graisseuse

Calcaire

Entzündung Verschwärung oder Geschwürsbildung Gangrän. Syn. Brand Gutartige Geschwülste Polyp

Entartungen Fettige Kalkförmige Entartung Infiammazione Ulcerazione

Gangrena

Tumori non-maligni Polipo

Degenerazione Grassosa Calcarea

DISEASES OF THE DIGESTIVE SYSTEM.

DISEASES OF THE JAWS, INCLUDING THE ANTRUM.

The affections of the alveoli are to be returned with those of the teeth. (See pp. 93, 95, 97.)

380. Hypertrophy of the bones of the face.

- Variety : Leontiasis ossea. 381. Abscess of the antrum.
- 382. Cyst.
- (62.) Non-malignant New Growth. Return according to the
- (63.) Malignant New Growth.
- (40.) Foreign bodies in the antrum. Return under Injuries, at p. 229.
- (54.) Malformations.
 - Return such cases according to the list at p. 297.

list of tumours at p. 307.

- a. V-shaped maxilla.
- b. Lateral asymmetry.

DISEASES OF THE TEETH, ALVEOLI, AND GUMS.

383. Teething.

Note .- Any affection, such as convulsions and paralysis, induced by this condition should be specified.

OF THE DENTAL PULP.

- Inflammation. 384.
- 385. Ulceration.

386. Gangrene.

- (62.)Non-malignant New Growth.
 - Return according to the list of tumours at 307, et sey.
 - a. Polypus.

Return under Fibroma, polypoid, p. 309.

- Degenerations. 387.
 - 1. Fatty.
 - 2. Calcareous.

DENTINÆ ET CÆMENTI MORBI.

LATIN EQ.	FRENCH	GERMAN	ITALIAN
388. Caries	Carie	Caries	Carie
389. Necrosis	Nécrose	Nekrose	Necrosi
(62.) Tumores non ma- ligni	Tumeurs non-ma- lignes	Gutartige Ge- schwülste	Tumori non-ma- ligni
Exostosis	Exostose	Exostose	Esostosi
Odontoma.	Odontome	Odontom	Odontoma
1. Calcificatum	Calcifié	Verkalktes	Calcificato
2. Cysticum aut fibrosum non calcificatum	Kystique ou fibreux, non calcifié	Nicht verkalktes cystisches oder fibröses	Non-calcificato cistico o fibroso
390. Extenuatio	Absorption	Absorption	Atrofia
	PERIOSTEI DENT	IUM MORBI.	

391. Inflammatio		Inflammation	Entzündung	Infiammazione	
392. Abscessus. valet Paruli		Abcès	Abscess	Ascesso	
ereece T ter tre	.9			***	

PERIOSTEI, GINGIVARUM, ET ALVEOLORUM MORBI.

393. Hypertrophia	Hypertrophie	Hypertrophie	Ipertrofia
394. Atrophia	Atrophie	Atrophie	Atrofia
395. Inflammatio	Inflammation	Entzündung	Infiammazione
(883.) a. Mercurialis	Hydrargyrique	Mercurielle	Mercuriale
(895.) b. Phosphorica	Phosphorée	Durch Phosphor	Fosforica
(58.) c. Rheumatica	Rhumatismale	Rheumatische	Reumatica
(29.) d. Syphilitica	Syphilitique	Syphilitische	Sifilitica
(51.) e. Scorbutica	Scorbutique	Scorbutische	Scorbutica
(1-8.) f. Exanthematica	$Exanth\acute{e}mateuse$	Exanthematische	Esantematica
396. Suppuratio	Suppuration	Vereiterung	Suppurazione
397. Gingivarum duri- ties	Induration, chez l'enfant	Verhärtung	Induramento (nell' infanzia)
398. Ulceratio	Ulcération	Verschwärung	Ulcerazione
399. Caries	Carie	Caries	Carie
400. Necrosis	Nécrose	Nekrose	Necrosi
401. Gangræna	Gangrène	Brand. Syn. Gan- grän	Gangrena

DISEASES OF THE DIGESTIVE SYSTEM.

OF DENTINE AND CEMENTUM.

- 388. Caries.
- 389. Necrosis.
- (62.) Non-malignant New Growth.

Exostosis.	Return according to the list of tumours
Odontoma.	at pp. 307, 309.
1. Calcified.	
2. Uncalcified cystic or fibrou	us.)

Absorption. 390.

OF THE DENTAL PERIOSTEUM.

- 391. Inflammation.
- Abscess. Synonym, Gum-boil. 392.

OF THE PERIOSTEUM, GUMS, AND ALVEOLI.

Note.-Whenever these parts are affected separately, the locality of the affection should be noted in the return.

- 393. Hypertrophy.
- 394. Atrophy.
- 395. Inflammation.
- (883.)a. Mercurial.
- (895.)b. Phosphoric.
- (58.) c. Rheumatic.
- (29.) d. Syphilitic.
- (51.)e. Scorbutic.
- f. Exanthematous. (1-8.)
- 396. Suppuration.
- 397. Induration of gums.
- 398. Ulceration.
- 399. Caries.
- 400. Necrosis.
- 401. Gangrene.

LATIN EQ.	FRENCH	GERMAN	ITALIAN
(62.) Tumores non ma- ligni	Tumeurs non-ma- lignes	Gutartige Ge- schwülste	Tumori non-ma- ligni
a. Epulis	Épulis	Epulis	Epulide
b. Polypus	Polype	Polyp	Polipo
1			
c. Nævus	Tumeur nævoïde	Naevus	Tumore nevoide
d. Papilloma.	Papillome	Papillom	Papilloma
e. Exostosis	Exostose	Exostose	Esostosi
(63.) Tumores maligni	Tumeurs malignes	Bösartige Ge- schwülste	Tumori maligni
(29.) Syphilis	Syphilis	Syphilis .	Sifilide
(882.) Cærulea ex plumbo gingiva	Liséré bleu satur- nin	Blauer Rand durch Blei	Gengiva plumbea

DENTES IPSI ET ALVEOLI QUOAD FORMAM, NUMERUM, NEXUM, ET EVOLUTIONEM MINUS RECTE ORDINATI.

(29.) Dentes syphilitici	Dents syphilitiques	Syphilitische Zähne	Denti sifilitici
402. Structura abnor- mis	Structure anor- male	Abnorme Struktur	Struttura anor- male
1. Corticis dentium	de l'émail	des Zahnschmelzes	dello smalto
2. Dentinæ	de la dentine	des Zahnbeins	della dentina
3. Cæmenti	du cément	der Wurzelrinde	del cemento
403. Favo similes dentes	Dents alvéolées	Zahnfäule	Denti a cellette
404. Dentium forma abnormis	Conformation anormale	Abnorme Form der Zähne	Forma anormale
405. Supra numerum justum dentes	Dents surnu- méraires	Ueberzählige Zähne	Denti suprannu- merari
406. Dentium aut om- nium aut ali- quorum defectus	Défaut de dents total ou partiel	Ausbleiben der Zähne, vollstän- diges oder theil- weises	Soppressione to- tale o parziale
407. Dentes minus recte positi	Position anormale	Falsche Stellun- gen der Zähne	Malpositura dei denti
408. Dentes impacti	Enfoncement des dents	Eingekeilte Zähne	Inchiovatura di denti
409. Cystis dentigera	Kyste renfermant une ou plusieurs dents	Zahnführende - Cyste	Ciste dentigena

DISEASES OF THE DIGESTIVE SYSTEM.

(62.) Non-malignant New Growth.
a. Epulis. Return under Fibroma, p. 309, or Myeloid, p. 313, according to structure.
b. Polypus. Return under Fibroma, p. 309.
c. Nævoid tumour. d. Papilloma. e. Exostosis.
(63.) Malignant New Growth.

(29.) Syphilis.

Return according to table at p. 313.

(882.) Blue line from lead.

See list of poisons, page 199.

ERRORS OF FORM, NUMBER, ATTACHMENT, AND DEVELOP-MENT OF THE DENTAL TISSUES AND ALVEOLI.

- (29.) Syphilitic teeth.
- 402. Abnormal structure :
 - 1. of enamel,
 - 2. of dentine,
 - 3. of cementum.
- 403. Honeycombed teeth.
- 404. Abnormal form of teeth.
- 405. Supernumerary teeth.
- 406. Suppression of teeth, total or partial
- 407. Malposition of teeth.
- 408. Impaction of teeth.
- 409. Dentigerous cyst.

	96		
LATIN EQ.	FRENCH	GERMAN	ITALIAN
410. Alveolorum evolu- tio abnormalis	Développement anormal des al- véoles	Abnorme Ent- wicklung der Alveolen	Svilluppo anor- male degli al- veoli
(40–48.) Maxillarum et dentium læ- siones	Lésions des mâch- oires et des dents	Verletzungen der Kieferund Zähne	Lesioni delle mas- celle e dei denti
411. Odontalgia	Mal de dents	Zahnschmerz	Mal di denti
	LINGUÆ N	Iorbi.	
412. Hypertrophia. <i>Idem valet</i> Ma- croglossa	Hypertrophie. Syn. Macro- glossie	Hypertrophie. Syn. Macro- glossie	Ipertrofia. Sin. Macroglossa
413. Atrophia	Atrophie	Atrophie	Atrofia
414. Inflammatio. Idem valet Glossitis	Glossite	Zungenentzün- dung	Glossitide
415. Abscessus	Abcès	Abscess	Ascesso
416. Ulcus	Ulcère	Geschwür	Ulcera
(62.) Tumores non ma- ligni	Tumeurs non-ma- lignes	Gutartige Ge- schwülste	Tumori non ma- ligni
(63.) Tumores maligni	Tumeurs malignes	Bösartige Ge- schwülste	Tumori maligni
(29.) Syphilis	Syphilis	Syphilis	Sifilide
a. Syphilis primaria b. Syphilis secundaria	Syphilis primitive Syphilis secondaire	Primäre Syphilis Secundäre Syphilis	Sifilide primaria Sifilide secondaria
(54.) Deformitates in- genitæ	Vices de confor- mation	Missbildungen	Vizi di conforma- zione
a. Lingua frenata	Filet	Anwachsung der Zunge	Brevità del frenulo
(92.) Paralysis	Paralysie	Lähmung	Paralisi
(102.) Anæsthesia	Anésthésie	Anaesthesie	Anestesia
417. Gustus perditus aut depravatus	Perte ou perver- sion du goût	Verlust oder Ab- normität	Perdita o perverti- mento del gusto
	PALATI ET FAUG	CIUM MORBI.	
418. Tonsillarum hyper- trophia	Hypertrophie des amygdales	Hypertrophie der Tonsillen	Tonsille ipertro- fiche
419. Uva descendens	Élongation de la luette	Verlängerung des Zäpfchens	Ugola allungata
420. Faucium resolutio	Relâchement du gosier	Erschlaffung der Fauces	Rilassatezza delle fauci

DISEASES OF THE DIGESTIVE SYSTEM.

410. Abnormal development of alveoli.

- (40-48.) Injuries of jaws and teeth. Return such cases according to the list at p. 229.
- 411. *Toothache. Synonym, Odontalgia.

DISEASES OF THE TONGUE.

412. Hypertrophy. Synonym, Macroglossa.

- 413. Atrophy.
- 414. Inflammation. Synonym, Glossitis.
- 415. Abscess.
- 416. Ulcer.
- (62.) Non-malignant New Growth.
- (63.) Malignant New Growth.
- (29.) Syphilis.

Return according to table at p. 313.

- a. Primary.
- b. Secondary, or Constitutional.
- 416A. Leucoplacia. Synonyms, Tylosis, Ichthyosis linguæ.
- (54.) Malformations.

Return such cases according to the list at p. 303.

Return according to the list of tumours at p. 307.

a. Tongue-tie.

- (92.) *Paralysis.
- (102.) *Anæsthesia.
- 417. *Loss or perversion of the sense of taste.

DISEASES OF THE PALATE AND FAUCES.

- 418. Hypertrophy of tonsils.
- 419. Elongated uvula.
- 420. Relaxed throat.

^{*} When the cause of this condition is known, the return should be made under the head of such cause, the local affection being also specified.

LATIN EQ.	FRENCH	GERMAN	ITALIAN
421. Faucium dolor. <i>Idem valet</i> Fauci- um inflammatio catarrhalis	Mal de gorge	Halsschmerz	Angina delle fauci
422. Cynanche tonsil- laris	Esquinancie	Angina tonsillaris. Syn. Parenchy- matöse und phlegmonöse Entzündung des Rachens	Angina tonsillare
423. Tonsillitis follicu- laris	Amygdalite folli- culaire	Folliculäre Ent- zündung der Mandeln	Tonsillitide folli- colare
424. Faucium ulceratio	Ulcérations	Geschwürige Halsentzün- dung	Angina ulcerosa
425. Cynanche gangræ- nosa. <i>Idem valet</i> Cynanche putris.	Angine gangré- neuse. Syn. — maligne	Angina maligna. Syn. gangrae- nosa	Angina maligna
(14.) Diphtheria	Diphthérite	Diphtheritis	Difterite
(62.) Tumores non ma- ligni	Tumeurs non-ma- lignes	Gutartige Ge- schwülste	Tumori non-ma- ligni
(63.) Tumores maligni	Tumeurs malignes	Bösartige Ge- schwülste	Tumori maligni
(29.) Syphilis	Syphilis	Syphilis	Sifilide
426. Faucium strictura, item cicatrices et adhærentia.	Rétrécissement du gosier	Strictur oder Ver- engerung der Fauces	Ristringimento delle fauci
(54.) Deformitates in- genitæ	Vices de confor- mation	Missbildungen	Vizi di conforma- zione
a. Palatum fissum	Fente congénitale du palais	Wolfsrachen	Palato fesso
(92.) Paralysis	Paralysie	Lähmung	Paralisi

GLANDULARUM SALIVOSARUM MORBI.

427. Inflammatio	Inflammation	Entzündung	Infiammazione
428. Abscessus	Abcès	Abscess	Ascesso
429. Fistula salivosa	Fistule salivaire	Speichelfistel	Fistola salivale
(13.) Parotitis	Oreillons	Mumps. Syn. Ziegenpeter	Parotitide o Orec- chioni
430. Cystis	Kyste	Cyste	Cistide
a. Ranula	Grenouillette	Ranula	Ranula

DISEASES OF THE DIGESTIVE SYSTEM.

- 421. Sore throat. Synonym, Catarrhal inflammation of fauces.
- 422. Quinsy. Synonym, Suppurative tonsillitis.
- 423. Follicular tonsillitis.
- 424. Ulceration of the fauces.
- 425. Sloughing sore throat. Synonym, Putrid sore throat. Note.—This affection must be distinguished from malignant scarlet fever.
- (14.) Diphtheria.
- (62.) Non-malignant New Growth.

(63.) Malignant New Growth.

Return according to the list of tumours at p. 307.

- (29.) Syphilis.
 - Return according to the table at p. 313.
- 426. Stricture of the fauces, including cicatrices and adhesions.
- (54.) Malformations.
 - Return such cases according to the list at pp. 295, 299. a. Cleft palate.
 - ~ 1

(92.) *Paralysis.

DISEASES OF THE SALIVARY GLANDS. †

- 427. Inflammation.
- 428. Abscess.
- 429. Salivary fistula.
- (13.) Mumps.

430. Cyst.

· a. Ranula.

* When the cause of this affection is known, the return should be made under the head of such cause, the local condition being also specified.
+ The gland affected should be specified.

FRENCH	GERMA
Tumeurs non-ma- lignes	Gutartige schwülste
Tumeurs malignes	Bösartige schwülste
Calcul salivaire	Speichelste
Salivation	Speichelflus
	Tumeurs non-ma- lignes Tumeurs malignes Calcul salivaire

AN Ge-Geein ISS

ITALIAN Tumori non-maligni Tumori maliyni

Calcolo salivale Ptialismo o Salivazione

PHARYNGIS ET ŒSOPHAGI MORBI.

433. Pharyngitis folli- cularis	Pharyngite folli- culeuse	Folliculäre Ra- chenentzündung	Infiammazione follicolare della faringe
434. Post pharyngem abscessus	Abcès rétro-pha- ryngien	Retropharyngeal- abscess	Asscesso retro- faringeale
435. Ulceratio	Ulcération	Verschwärung	Ulcerazione
(14.) Diphtheria	Diphthérite	Diphtheritis	Difterite
(62.) Tumores non ma- ligni	Tumeurs non-ma- lignes	Gutartige Ge- schwülste	Tumori non ma- ligni
(63.) Tumores maligni	Tumeurs malignes	Bösartige Ge- schwülste	Tamori maligni
(29.) Syphilis	Syphilis	Syphilis	Sifilide
436. Dilatatio, item diverticula	Dilatation, y com- pris les diver- ticules	Erweiterung, mit Einschluss der Divertikel	Dilatazione, com- presi diverti- coli
437. Strictura	Rétrécissement	Strictur	Ristringimento
438. Perforatio	Perforation de l'œsophage	Perforation	Perforazione
439. Œsophagi varix	Varices de l'œso- phage	Varicen in der Speiseröhre	Varice dell' eso- fago
(40-48.) Lasiones	Lésions	Verletzungen	Lesioni
(40.) a. Corpora adventitia	Corps étrangers	Fremde Körper	Corpi estranei
(47.) b. Exedentia	Lésion par sub- stances corro- sives	Verletzung durch ätzende Sub- stanzen	Lesioni prodotte da sostanze cor- rosive
(54.) Deformitates in- genitæ	Vices de confor- mation	Missbildungen	Vizi di conforma- zione
440. Dysphagi a , sive Devorandi diffi- cultas	Dysphagie	Dysphagie. Syn. Schlingbe- schwerden	Disfagia
(92.) Paralysis	Paralysie	Lähmung	Paralisi

DISEASES OF THE DIGESTIVE SYSTEM. 101

1	02.)	Non-malignant New Growth. Return according to the
(63.)	Malignant New Growth. \int list of tumours at p. 307.
4	31.	Salivary calculus.
	32.	
	DI	SEASES OF THE PHARYNX AND ŒSOPHAGUS.
4	33.	Follicular inflammation of the pharynx.
4	34.	Post-pharyngeal abscess.
4	35.	Ulceration.
(1	14.)	Diphtheria.
((62.)	Non-malignant New Growth. Return according to the
(63.)	Malignant New Growth. \int list of tumours at p. 307.
0	29)	Syphilis.
(-	-0.)	Return according to the table at p. 313.
4	36.	Dilatation, including diverticula.
4	37.	*Stricture.
4	38.	*Perforation.
4	39.	Varix of the œsophagus.
		a second s
		8.) Injuries.
(4	40.)	a. By foreign bodies. b. By corrosive substances.
(4	£7.)	b. By corrosive substances. Return such cases according to the list at
		p. 233.
C	54.)	Malformations.
(.		Return such cases according to the list at p. 295.
4	40.	*Dysphagia.
(92.)	*Paralysis.

VENTRICULI MORBI.

	LATIN EQ.	FRENCH	German	ITALIAN
441. I	Iæmorrhagia	Hémorrhagie	Blutung. Syn. Haemorrhagie	Emorragia
442. I	nflammatio Idem valet Gastritis	Gastrite	Magenentzün- dung	Gastritide
V	7.			
	1. Acuta	Aiguë	Acute	Acuta
:	2. Chronica, sive longa	Chronique	Chronische	Cronica
:	3. Catarrhalis	Catarrhale	Katarrhalische	Catarrale
•	4. Phlegmonodes aut suppurans	Phlegmoneuse, ou suppurative	Phlegmonöse oder eitrige	Flemmonosa o suppurativa
443. U	Ilceratio	Ulcération	Geschwürsbil- dung	Ulcerazione
	V.		0	
	Ulcus perforans	Ulcère perforant	Perforirendes Ge- schwür	Ulcera perforante
444. N	forbus lardaceus	Mal lardacé	Speckige Degene- ration	Lardacea
(62.)	Tumores non ma- ligni	Tumeurs non-ma- lignes	Gutartige Ge- schwülste	Tumori non-ma- ligni
(63.)	Tumores maligni	Tumeurs malignes	Bösartige Ge- schwülste	Tumori maligni
445. D	Dilatatio	Dilatation	Erweiterung	Dilatazione
446. C	Coarctatio	Contraction	Verengerung	Contrazione
447. S	Strictura	Rétrecissement	Strictur	Ristringimento
0	z. Cardiæ	du cardia	der Cardia	del cardia
2	b. Pylori	du pylore	des Pylorus	del piloro
448. P	Perforatio	Perforation	Perforation	Perforazione
	aceratio aut di- ruptio spontanea	Rupture, ou dé- chirure spontanée	Spontane Zerreis- sung oder Rup- tur	Lacerazione o rot- tura spontanea
450. F	listula gastrica	Fistule gastrique	Magenfistel	Fistola gastrica
451. I	~	Hernie	Bruch	Ernia
	5.) Morbus parasi- ticus	Maladie parasi- taire	Parasitäre Er- krankungen	Malattia parassi- tica
40-48.	.) Lasiones	Lésions	Verletzungen	Lesioni

DISEASES OF THE STOMACH.

- 441. Hæmorrhage.
- 442. Inflammation. Synonym, Gastritis.

Varieties :

- 1 Acute.
- 2. Chronic.
- 3. Catarrhal.
- 4. Phlegmonous or suppurative.
- 443. Ulceration.

444.

Variety : Perforating ulcer. Lardaceous disease.

- (62.) Non-malignant New Growth.
 (63.) Malignant New Growth.
 Return according to the list of tumours at p. 307.
- 445. *Dilatation.

446. *Contraction.

- 447. *Stricture : *a.* of cardia. *b.* of pylorus.
- 448. *Perforation.

449. Spontaneous laceration or rupture.

450. Gastric fistula.
451. Hernia.
(35-36.) Parasitic disease. Return such cases according to the list at p. 284, et seq.
(40-48.) Injuries. Return such cases according to the list at p. 239.

^{*} When the cause of this condition is known, the return should be made under the head of such cause, the local affection being also specified.

LATIN EQ.	FRENCH	GERMAN	ITALIAN
452. Dyspepsia	Dyspepsie	Dyspepsie	Dispepsia
453. Gastrodynia	Gastrodynie	Gastrodynie. Syn. Cardialgie	Gastrodinia
454. Pyrosis	Pyrosis	Sodbrennen	Pirosi
455. Vomitus	Vomissement	Erbrechen	Vomito
	Intestinorum	M Morbi.	
456. Hæmorrhagia, item	Hémorrhagie	Hæmorrhagie	Emorragia
Melæna	Mélæna	Melaena	Melena
457. Inflammatio	Inflammation	Entzündung	Infiammazione
1. Catarrhalis. <i>Idem</i> <i>valet</i> Muco-	Catarrhale. Syn. Muco-entérite	Katarrhalische. Syn. Darmkatarrh	Catarrale
enteritis (14.) 2. Diphtherica	Diphthéritique	Diphtheritische. Syn. Darmdiph-	Difteritica
3. Ulcerans	Ulcéreuse	therie Ulcerative	Ulcerosa
a. Enteritis	Entérite	Enteritis. Syn. Dünndarment- zündung	Enteritide
b. Typhlitis. Idem valet Cæci intes- tini inflammatio	Typhlite, Peri- typhlite	Blinddarmentzün- dung	Tiflitide
c. Colitis	Colite	Dickdarmentzün- dung	Colitide
458. Ulcus	Ulcère	Geschwür	Ulcera
459. Abscessus sub pe- ritonæo ortus; item, Perityphli- tis suppurans	Abcès sous-péri- tonéal	Abscess im Subpe- ritonealgewebe	Ascesso nel tes- suto sotto-peri- toneale
460. Morbus lardaceus	Dégénérescence lardacée	Speckige Degene- ration	Lardacea
(62.) Tumores non ma- ligni	Tumeurs non-ma- lignes	Gutartige Ge- schwülste	Tumori non-ma- ligni
(63.) Tumores maligni	Tumeurs malignes	Bösartige Ge- schwülste	Tumori maligni
(64.) Tubercula	Tubercule	Tuberkel	Tubercolo
461. Dilatatio	Dilatation	Erweiterung	Dilatazione
a. Coli diverticula	Diverticules ou poches du colon	Divertikel oder Ausstülpungen am Dickdarm	Diverticoli o tasche del intestino colon
462. Tympanites	Tympanite	Tympanites. Syn. Meteorismus	Timpanite

DISEASES OF THE DIGESTIVE SYSTEM.

- 452. *Dyspepsia. Synonym, Indigestion.
- 453. *Gastrodynia Synonym, Stomach-ache.
- 454. *Pyrosis. Synonym, Water-brash.
- 455. *Vomiting.

DISEASES OF THE INTESTINES.

- 456. Hæmorrhage, including Melæna.
- 457. Inflammation.
 1. Catarrhal. Synonym, Muco-enteritis.
- (14.) 2. Diphtheritic.
 - 3. Ulcerative. a. Enteritis.
 - b. Typhlitis. Synonym. Inflammation of the cæcum.
 - c. Colitis.
- 458. Ulcer.
- 459. Abscess in the sub-peritoneal tissue, including suppurative perityphlitis.
- 460. Lardaceous disease.
- (62.) Non-malignant New Growth. Return a

Return according to the list of tumours at p. 307.

- (63.) Malignant New Growth.
- (64.) Tubercle.

Return according to table at p. 315.

Dilatation.
 a. Diverticula, or pouches of the colon.

462. †Tympanites.

Note.-Cause to be stated, if known.

^{*} These, being names of symptoms, should be used only when the cause is unknown. When the cause is known, the return should be made under the head of such cause, the local condition being also specified.

[†] When the cause of this affection is known, the return should be made under the head of such cause, the local affection being also specified.

		100	
	LATIN EQ.	FRENCH	German
463.	Obstructio	Obstruction	Verstopfung
464.	Strictura	Rétrécissement	Strictur
465.	Intussusceptio. <i>Idem valet</i> In- vaginatio	Intussusception. Syn. Invagina- tion	Intussusception. Syn. Einstül- pung
466.	Volvulus. Idem valet Ileus	Iléus, ou Vol- vulus	Volvulus. Syn. Achseldreh- mung
467.	Strangulatio in- terna	Etranglement in- terne	Innere Einschnü- rung
468.	Hernia	Hernie	Bruch
	a. Reponendi patiens	Réductible	Reducirbarer
	b. Reponendi non pa- tiens	Irréductible	Nichtreducirbarer
	c. Obstructa	Engouée	Obstruitter
	d. Inflammata	Enflammée	Entzündeter
	e. Strangulata	Étranglée	Eingeklemmter
	1. Diaphragmatica	Diaphragmatique	Zwerchfellbruch
	2. Epigastrica	Épigastrique	Epigastrischer Bruch
	3. Ventralis	Ventrale	Bauchbruch
	4. Umbilicaris	Ombilicale	Nabelbruch
	5. Lumbaris	Lombaire	Lendenbruch
	6. Inguinalis	Inguinale	Leistenbruch
	a. Obliqua	Oblique	Aeusserer Lei- stenbruch
	b. Recta	Directe	Innerer Leisten- bruch
	c. Imperfecta	Incomplète	Unvollständiger Leistenbruch
	d. Scrotalis, aut labialis	Scrotale, ou labiale	Hodensackbruch
	e. Ingenita	Congénitale	Angeborener
	f. Infantilis	De l'enfance	Der Kinder
	7. Femoralis	Fémorale	Schenkelbruch
	8. Obturatoria	Obturatrice	Bruch deseirunden Loches
	9. Perinealis	Périnéale	Mittelfleischbruch
	10. Vaginalis	Vaginale	Scheidenbruch
	11. Ischiadica	Ischiatique	Bruch des Hüft- beinausschnittes
(515.)	12. Omentalis	${ ilde E} piplo \" ique$	Netzbruch

ITALIAN Ostruzione Ristringimento Invaginamento

Volvolo

Strozzamento interno

Ernia Reducibile Irreducibile

> Intassata Infiammata Strozzata Diaframmatica Epigastrica

Ventrale Ombelicale Lombare Inguinale Obliqua

Diretta

Incompleta

Scrotale

Congenitale Infantile Femorale Otturatoria

Perineale Vaginale Ischiatica

Omentale

DISEASES OF THE DIGESTIVE SYSTEM.

- 463. *Obstruction.
- 464. Stricture.
- 465. Intussusception. Synonym, Invagination.
- 466. Volvulus. Synonym, Twist of the gut.
- 467. Internal strangulation.
- 468. Hernia. Syn. Rupture.
 - a. Reducible.
 - b. Irreducible.
 - c. Obstructed.
 - d. Inflamed.
 - e. Strangulated.
 - 1. Diaphragmatic.
 - 2. Epigastric.
 - 3. Ventral.
 - 4. Umbilical.
 - 5. Lumbar.
 - 6. Inguinal.
 - a. Oblique.
 - b. Direct.
 - c. Incomplete,
 - d. Scrotal, or labial
 - e. Congenital.
 - f. Infantile.
 - 7. Femoral.
 - 8. Obturator.
 - 9. Perineal.
 - 10. Vaginal.
 - 11. Ischiatic.
- (515.) 12. Omental. See p. 119.
 - 13. Post-peritoneal. Syn. Retroperitoneal.

* When the cause of this condition is known, the return should be made under the head of such cause, the local condition being also specified.

Turne Da		0	
LATIN EQ.	FRENCH	GERMAN	ITALIAN
469. Velamentorum herniarum morbi	Maladies des sacs herniaires	Krankheiten des Bruchsackes	Malattie dei sac- chi erniarii
a. Inflammatio	Inflammation	Entzündung	Infiammazione
b. Cohærentia	Adhérence	Verwachsung	Aderenze
c. Suppuratio	Suppuration	Vereiterung	Suppurazione
d. Hydrops	Hydropisie	Wassersucht	Idropisia
e. Laceratio	Déchirure	Zerreissung	Lacerazione
470. Perforatio	Perforation	Perforation	Perforazione
471. Fistula	Fistule	Fistel	Fistola
472. Concreta	Concrétions	Concretionen	Concrezioni
(40-48.) Læsiones	Blessures	Verletzungen	Lesioni
(40.) Corpora adventi- tia	Corps étrangers	Fremde Körper	Corpi estranei
(35–36.) Morbus para- siticus	Maladie parasi- taire	Parasitäre Er- krankungen	Malattia parassi- tica
(54.) Deformitates in- genitæ	Vices de confor- mation	Missbildungen	Vizi de conforma- zione
(19.) Cholera	Choléra	Cholera	Colera
(21.) Diarrhæa epidemica	Diarrhée épi- démique	Epidemischer Durchfall	Diarrea epidemica
(22.) Dysenteria	Dysentérie	Ruhr. Syn. Dys- enterie	Dissenteria
473. Diarrhœa, sive alvus soluta	Diarrhée	Durchfall. Syn. Diarrhöe	Diarrea
474. Constipatio, sive alvus adstricta	Constipation	Verstopfung	Costipazione
475. Colica (Colum, Plin.)	Colique	Kolik	Colica
(882.) V.—Colica (sive colum) ex plumbo	Colique de plomb	Blei-Kolik	Colica litargirosa
476. Paralysis	Paralysie	Lähmung	Paralisi

RECTI INTESTINI ET ANI MORBI.

477. Hæmorrhagia	Hémorragie	Blutung	Emorragia
478. Abscessus	Abcès	Abscess	Ascesso
479. Ulceratio	Ulcération	Geschwürsbild- ung	Ulcerazione

DISEASES OF THE DIGESTIVE SYSTEM.

- 469. Diseases of hernial sacs.
 - a. Inflammation.
 - b. Adhesion.
 - c. Suppuration.
 - d. Dropsy.
 - e. Laceration.
- 470. Perforation.
- 471. Fistula.
- 472. Concretions.
- (40-48.) Injuries.

Return such cases according to the list at p. 239.

(40.) Foreign bodies.

(35-36.) Parasitic disease.

Return such cases according to the list at p. 284.

(54.) Malformations.

Return such cases according to the list at pp. 295, 303.

(19.) Cholera.

(21.) Epidemic diarrhaa.

(22.) Dysentery.

- 473. *Diarrhœa.
- 474. *Constipation.

475. *Colic.

(882.) Variety: Lead colic.

476. *Paralysis.

DISEASES OF THE RECTUM AND ANUS.

- 477. Hæmorrhage.
- 478. Abscess.
- 479. Ulceration.

^{*} These, being names of symptoms, are to be used only when the cause is unknown. When the cause is known, the return should be made under the head of such cause, the local condition being also specified.

	110		
LATIN EQ.	FRENCH	GERMAN	ITALIAN
(32.) Tumores non ma- ligni	Tumeurs non-ma- lignes	Gutartige Ge- schwülste	Tumori non-ma- ligni
a, Ani condyloma	Condylome de l'anus	Condylom des Afters	Condiloma dell' ano
(63.) Tumores maligni	Tumeurs malignes	Bösartige Ge- schwülste	Tumori maligni
a. Recti intestini b. Ani.	du rectum de l'anus	des Mastdarms des Afters	dell' intestino retto dell' ano
(29.) Syphilis	Syphilis	Syphilis	Sifilide
480. Hæmorrhoïdes<i>a.</i> Interiores<i>b.</i> Exteriores	Hémorroides Internes Externes	Haemorrhoiden Innere Aeussere	Emorroidi Interne Esterne
481. Prolapsio	Prolapsus	Vorfall. Syn. Pro- laps	Procidenza
482. Strictura	Rétrécissement	Strictur	Ristringimento
483. Fistula in ano	Fistule à l'anus	Afterfistel. Syn. Fistula ani	Fistola dell' ano
484. Ani rhagades	Fissure à l'anus	Fissura ani. Syn. Fissur des Afters	Fissure dell' ano
(583.) Fistula rectum in- ter et vesicam	Fistule recto-vé- sicale	Fistula recto-vesi- calis. Syn. Mast- darmblasen- fistel	Fistola retto-ve- scicale
(595.) Fistula rectum in- ter et urethram	Fistule recto-uré- thrale	Fistula recto-ure- thralis. Syn. Mastdarmharn- röhrenfistel	Fistola retto-ure- trale
(679.) Fistula rectum in- ter et vaginam	Fistule recto-va- ginale	Fistula recto-vagi- nalis.Syn.Mast- darmscheiden- fistel	Fistola retto-vagi- nale
(40-48.) Læsiones	Lésions	Verletzungen	Lesioni
(40.) Corpora adventitia in recto intestino	Corps étrangers du rectum	Fremde Körper	Corpie estranei dell intestino retto
(35-36.) Morbus parasi- ticus	Maladie parasi- taire	Parasitäre Er- krankungen	Malattia parassi- tica

(62.)	Non-malignant New Growth.	
(63.)	the list	ccording to of tumours 07, et seq.
	a. Of rectum, b. Of anus.	
(29.)	Syphilis.	010
480.	Return according to the table at p Piles. Synonym, Hæmorrhoids.	. 010.
100.	a. Internal. b. External.	
481.	Prolapsus.	
482.	†Stricture.	
483.	Fistula in ano.	
484.	Fissure of the anus.	
(583.)	.) Recto-vesical fistula.	

(595.) Recto-urethral fistula.

(679.) Recto-vaginal fistula.

(40-48.) Injuries.

Return such cases according to the list at pp. 239, 241.

(40.) Foreign bodies in the rectum. See Injuries, p. 241.

(35-36.) Parasitic disease.

Return such cases according to the list at p. 284, et seq.

^{*} When this condition is caused by syphilis or gonorrhœa, the return must be made under those names, pp. 9-11.
+ When the cause of this affection is known, the return should be made

⁺ When the cause of this affection is known, the return should be made under the head of such cause, the local affection being also specified.

		112		
LATIN EQ.	FRI	ENCH	German	ITALIAN
(54.) Deformitates genitæ	in- Vices d mation	e confor-	Missbildungen	Vizi di conforma- zione
485. Ani spasmus	Spasme ter	du sphinc-	Krampf des Sphincter Ani	Spasmo dello sfin- tere dell' ano
486. Neuralgia	Névralg	ie	Neuralgie	Nevralgia
487. Ani pruritus	Prurit		Pruritus Ani	Prurito all' ano
	J	ECORIS N	Iorbi.	
488. Hypertrophia	Hypertr	ophie	Hypertrophie	Ipertrofia
489. Atrophia	Atrophie		Atrophie	Atrofia
490. Congestio	Congesti	ion	Hyperaemie der Leber, mit Ein- schluss der Mus- katnussleber	Congestione del fegato
491. Atrophia a flava. <i>Idem</i> Icterus gra		Ictère	Acute gelbe Atro- phie	Atrofia acuta
492. Inflammatio	Inflamma	ation	Entzündung	Infiammazione
a. Hepatitis	Hépatit	e	Leberentzündung. Syn. Hepatitis	Epatitide
b. Perihepatitis	Périhép	atite	Perihepatitis	Peri-epatitide
c. Cirrhosis. V.		e. Syn. Hé- chronique itielle	Cirrhosis. Syn. Chronische inter- stitielle Leberent- zündung	Cirrosi, Sin, Epati- tide cronica in- terstiziale
1. Jecur clavifo	orme Foie gr	anuleux	Granulirte Leber	Fegato granelloso
2. Cirrhosis h trophica		rophique	Hypertrophische Cirrhosis	Ipertrofia
493. Abscessus	Abcès		Abscess	Ascesso
(27.) <i>Pyæmia</i>	Pyohémie		Pyaemie	Piemia
494. Jecur adiposu			Fettleber. Syn. Fettige Entar- tung der Leber	Fegato grassoso
495. Jecur lardac <i>Idem v</i> Jecoris mo amyloides, d cereum	valent rbus	lcé	Speckleber. Syn. Speckige oder amyloide Ent- artung der Le- ber	Fegato lardaceo. <i>Sin.</i> Malattia amiloidea del fegato
496. Cystis	Kyste		Cyste	Cistite

(54.) Malformations.

Return such cases according to the list at p. 295.

- 485. *Spasm of the sphincter ani.
- 486. *Neuralgia.
- 487. *Pruritus ani.

DISEASES OF THE LIVER.

- 488. Hypertrophy.
- 489. Atrophy.
- 490. Congestion, including nutmeg liver.
- 491. Acute yellow atrophy. Synonym, Icterus gravis.
- 492. Inflammation. a. Hepatitis.
 - b. Perihepatitis.

c. Cirrhosis. Syn., Chronic interstitial hepatitis.

Varieties :

- a. Hobnail liver.
- b. Hypertrophic cirrhosis.
- 493. Abscess.

Note.—When abscess of the liver is associated with dysentery, injury, or any other condition, the fact should be stated.

- (27.) Pyæmia.
- 494. Fatty liver.
- 495. Lardaceous liver. Synonyms, Amyloid disease of the liver; Waxy liver.

496. Cyst.

^{*} This, being the name of a symptom, should be used only when the cause is unknown. Otherwise the return should be made under the head of the cause, the symptom being also stated.

	114		
LATIN EQ.	FRENCH	German	ITALIAN
(62.) Tumores non ma- ligni	Tumeurs non-ma- lignes	Gutartige Ge- schwülste	Tumori non-ma- ligni
(63.) Tumores maligni	Tumeurs malignes	Bösartige Ge- schwülste	Tumori maligni
(64.) Tubercula	Tubercule	Tuberkel	Tubercolo
(29.) Syphilis	Syphilis	Syphilis	Sifilide
497. Venæ portæ in- flammatio	Inflammation de la veine porte	Entzündung der Pfortader	Infiammazione della vena porta
498. Venæ portæ ob- structio	Obstruction de la veine porte	Verstopfung der Pfortader	Ostruzione della vena porta
(40-48.) Lasiones	Lésions	Verletzungen	Lesioni
(35.) Morbus parasiticus	Maladie parasi- taire	Parasitäre Er- krankungen	Malattia parassi- tica
a. Hydatis	Hydatide	Leberechinococcus	Idatide
(54.) Deformitates in- genitæ	Vices de confor- mation	Missbildungen	Vizi di conforma- zione
499. Icterus.	Jaunisse. Syn. Ictère	Gelbsucht. Syn. Icterus	Itterizia
DUCTUUM	JECORIS ET VES	ICULÆ FELLIS M	Iorbi.
500. Inflammatio	Inflammation	Entzündung	Infiammazione
501. Ulceratio	Ulcération	Geschwürsbild- ung	Ulcerazione
(62.) Tumores non ma- ligni	Tumeurs non-ma- lignes	Gutartige Ge- schwülste	Tumori non ma- ligni
(63.) Tumores maligni	Tumeurs malignes	Bösartige Ge- schwülste	Tumori maligni
502. Vesiculæ fellis dila- tatio	Dilatation de la vésicule du fiel	Erweiterung der Gallenblase	Dilatazione della vescichetta del fiele
503. Strictura	Rétrécissement	Strictur	Ristringimento
504. Perforatio	Perforation	Perforation	Perforazione
a. Fistula biliaris	Fistule biliaire	Gallenfistel	Fistola biliare
505. Ductus obliteratus	Oblitération du conduit	Obliteration des Gallengangs	Obliterazione del condotto

DISFASES OF THE DIGESTIVE SYSTEM.

(62.) Non-malignant New Growth. Return according to the
(63.) Malignant New Growth. \int list of tumours at p. 307.
(64.) Tubercle. Return according to the table at p. 315.
(29.) Syphilis.
Return according to the table at p. 313. 497. Inflammation of the vena portæ. Synonym, Pyle- phlebitis.
498. *Obstruction of the vena portæ.
(40-48.) Injuries. Return such cases according to the list at p. 239.
(35.) Parasitic disease. Return such cases according to the list at p. 284, et seq.
a. Hydatid. (54.) Malformation. Return such cases according to the list at
p. 295. 499. †Jaundice. Synonym, Icterus.
DISEASES OF THE HEPATIC DUCTS AND GALL- BLADDER.
500. Inflammation.
501. Ulceration.
(62.) Non-malignant New Growth. Return according to the
(63.) Malignant New Growth. \int list of tumours at p. 307.
502. Dilatation of the gall-bladder.
503. Stricture.
504. Perforation.
a. Biliary fistula.
505. Obliteration of duct.

^{*} When the cause of this condition is known, the return should be made under the head of such cause, the local condition being also specified. † This, being the name of a symptom, should be used only when the cause is unknown. Otherwise the return should be made under the head of the cause, the symptom being also stated.

LATIN EQ.	FRENCH	German	ITALIAN
506. Obstructio	Obstruction	Verstopfung	Ostruzione
507. Calculi biliares, sive fellei	Calculs biliaires	Gallensteine	Calcoli biliari
a. Colica biliaris	Coliques hépa- tiques	Abgang von Gal- lensteinen durch den Gallengang	Passagio di calcoli attraverso il con- dotto
(40-48.) Lasiones	Lésions	Verletzungen	Lesioni
(35–36.) Morbus parasi- ticus	Maladie parasi- taire	Parasitäre Er- krankungen	Malattia parassi- tica
(35.) a. Distoma hepa- ticum	Distome hépatique	Distoma hepaticum	Distoma epatico
(54.) Deformitates in- genitæ	Vices de confor- mation	Missbildungen	Vizi di conforma- zione

PANCREATIS MORBI.

508. Abscessus	Abcès	Abscess	Ascesso
509. Cystis	Kyste	Cyste	Ciste
(62.) Tumores non ma- ligni	Tumeurs non-ma- lignes	Gutartige Ge- schwülste	Tumori non-ma- ligni
(63.) Tumores maligni	Tumeurs malignes	Bösartige Ge- schwülste	Tumori maligni
510. Ductus obstructio	Obstruction du canal pancréa- tique	Verstopfung des Ductus	Ostruzione del condotto
511. Calculus	Calcul	Stein	Calcolo
	PERITONÆI	Morbi.	
512. Ascites	Ascite	Ascites. Syn. Bauchwasser- sucht	Ascite
513. Peritonitis	Péritonite	Bauchfellent- zündung	Peritonitide.
a. Acuta	Aiguë	Acute	Acuta
b. Chronica, sive longa	Chronique	Chronische Perito- nitis	Cronica
c. Suppurans	Suppurative	Eiterige Peritonitis	Suppurativa
(64.) d. Tuberculosa	Tuberculeuse	Tuberkulöse	Tubercolosa
e. Purperarum	Puerpérale	Puerperale	Puerperale

- 506. †Obstruction.
- 507. Gallstones.

a. Biliary colic.

- (40-48.) Injuries. Return such cases according to the list at p. 239.
- (35–36.) Parasitic disease. Return such cases according to the list at p. 284, et seq.

(35.) a. Fluke.

(54.) Malformations. Return such cases according to the list at p. 295.

DISEASES OF THE PANCREAS.

508. Abscess.

509. Cyst.

- (62.) Non-malignant New Growth. Return according to the
- (63.) Malignant New Growth \int list of tumours at p. 307.
- 510. Obstruction of the duct.

511. Calculus.

DISEASES OF THE PERITONÆUM.

512. *Ascites.

513. Peritonitis.

- a. Acute. b. Chronic.
- (64.) c. Suppurative. d. Tubercular. e. Puerperal.

LATIN EQ.	FRENCH	GERMAN	ITALIAN
514. Adhærentia	Adhérences du péritoine	Verwachsungen des Bauchfells	Aderenze del peri- toneo
515. Hernia omentalis	Hernie épiploïque	Netzbruch	Ernia omentale
(35.) Morbus parasiticus	Maladie parasi- taire	Parasitäre Er- krankungen	Malattia parassi- tica
(62.) Tumores non ma- ligni	Tumeurs non-ma- lignes	Gutartige Ge- schwülste	Tumori non-ma- ligni
(63.) Tumores maligni	Tumeurs malignes	Bösartige Ge- schwülste	Tumori maligni
(40-48.) Læsiones	Lésions	Verletzungen	Lesioni
(54.) Deformitates in- genitæ	Vices de conforma- tion	Missbildungen	Vizi di conforma- zione

ORGANORUM LYMPHATICORUM MORBI.

LIENIS MORBI.

516. Hypertrophia	Hypertrophie	Hypertrophie	Ipertrofia
517. Durities et ampli- ficatio ex febre intermittente	Induration et aug- mentation de volume suite de fièvre paludé- enne	Induration und Vergrösserung durch Wechsel- fieber	Indurimento e aumento di vo- lume in sequito a febbre inter- mittente
(76.) Leucocythæmia. Idem valet Leu- chæmia	Leucocythémie. Syn. Leukémie	Leukaemie	Leucocitemia
518. Atrophia	Atrophie	Atrophie	Atrofia
519. Congestio	Congestion	Anschwellung. Syn. Milztumor	Congestione
520. Splenitis	Splénite	Milzentzündung	Splenitide
521. Abscessus	Abcès	Abscess	Ascesso
(27.) Pyamia	Pyohémie	Pyaemie	Piemia
522. Lien lardaceus. <i>Idem valent</i> , Lienis morbus amyloides, Lien cereus	Dégénérescence lardacée	Speckige Entar- tung. Syn. Amyloide Ent- artung	Milza lardacea. <i>Sin</i> . Malattia amiloide
523. Cystis	Kyste	Cyste	Ciste

- 514. Adhesions.
- 515. Omental hernia.
- (35.) Parasitic disease.

Return cases of this kind according to the list at p. 284, et seq.

- (62.) Non-malignant New Growth.
 (63.) Malignant New Growth.
 - Note.--When peritonitis is associated with tumours, the fact should be stated.

(40-48.) Injuries.

Return cases of this kind according to the list at p. 239.

(54.) Malformations.

DISEASES OF THE LYMPHATIC SYSTEM.

Register the diseases printed here in *Italics*, not under this heading, but at the place referred to in each case by number.

DISEASES OF THE SPLEEN.

516. Hypertrophy.

517. Inducation and enlargement from ague. Synonym, Ague-cake.

(76.) Leucocythæmia. Synonym, Leuchæmia.

- 518. Atrophy.
- 519. Congestion.

520. Splenitis.

- 521. Abscess.
- (27.) Pyæmia.
- 522. Lardaceous spleen. Synonyms, Amyloid disease of the spleen; Waxy spleen; Sago spleen.

523. Cyst.

Return cases of this kind according to the list at pp. 295, 299, 303.

LATIN EQ.	FRENCH	GERMAN	ITALIAN
(62. Tumores non ma- ligni	Tumeurs non-ma- lignes	Gutartige Ge- schwülste	Tumori non-ma- ligni
(63.) Tumores maligni	Tumeurs malignes	Bösartige Ge- schwülste	Tumori maligni
(64.) Tubercula	Tubercule	Tuberkel	Tubercoli
524. Embolus	Embolie	Embolie	Embolismo
(40-48.) Lasiones	Lésions -	Verletzungen	Lesioni
(35.) Morbus parasiticus	Maladie parasi- taire	Parasitäre Er- krankungen	Malattia parassi- tica
(54.) Deformitates in- genitæ	Vices de conforma- tion	Missbildungen	Vizi di conforma- zione

GLANDULARUM LYMPHATICARUM MORBI.

525. Glandularum hypertrophia	Hypertrophie des ganglions lym- phatiques	Anschwellung der Lymphdrüsen	Ipertrofia delle glandule
526. Glandularum atro- phia	Atrophie des ganglions	Atrophie der Drüsen	Atrofia delle glan- dule
527. Vasorum lymphi- ferorum inflam- matio. <i>Idem valet</i> Lymphangitis	Inflammation des lymphatiques (angioleucite)	Entzündung der Lymphgefüsse. Syn. Lymphan- gitis	Infiammazione de linfatici
528. Vasorum lymphi- ferorum suppu- ratio	Suppuration des lymphatiques	Vereiterung der Lymphgefässe	Suppurazione de' linfatici
529. Glandularum in- flammatio	Inflammation des ganglions	Entzündung der Lymphdrüsen	Infiammazione delle glandule
530. Glandularum sup- puratio	Suppuration des ganglions	Vereiterung der Lymphdrüsen. Syn. Lympha- denitis	Suppurazione delle glandule
(62.) Tumores non ma- ligni	Tumeurs non-ma- lignes	Gutartige Ge- schwülste	Tumori non-ma- ligni
(63.) Tumores maligni	Tumeurs malignes	Bösartige Ge- schwülste	Tumori maligni
(64.) Tubercula	Tubercule	Tuberkel	Tubercoli

(62.)	Non-malignant New Growth. Malignant New Growth.
(63.)	Malignant New Growth. J Ist of tumours at p. 307.
(64.)	Tubercle. Return according to the table at p. 315.
524.	Embolism. (Infarct.)
(40-4	8.) Injuries. Return such cases according to the list at p. 239.
(35.)	Parasitic disease. Return such cases according to the list at p. 284, et seq.
(54.)	Malformations. Return such cases according to the list at p. 303.
	DISEASES OF THE LYMPHATICS.
The lo	cality of the vessels or glands affected should in each case be indicated.*
525.	Hypertrophy of lymph-glands.
526.	Atrophy of lymph-glands.
527.	Inflammation of lymph-vessels. Synonym, Lymph- angitis.
528.	Suppuration of lymph-vessels.
529.	†Inflammation of lymph-glands. Suppuration of lymph-glands.
530.	Suppuration of lymph-glands.
(62.)	Non-malignant New Growth. Malignant New Growth.
(63.)	Malignant New Growth. J Hot of Callours at p. 501.
	Tubercle.

Return according to the Table at p. 315.

^{*} Order of return : Lymph-vessels of head and neck, of thorax, of abdomen, of upper and lower extremity ; thoracic duct ; glands of head and neck, of thorax, of abdomen, of axilla, of groin.
† If this condition be due to gonorrhœa, the return must be made under that head, No. 30, p. 11.

	122		
LATIN EQ.	FRENCH	German	ITALIAN
(65.) Glandulæ in caseum conversæ(scrofula)	Dégénérescence caséeuse(scrofule)	Verkäsung (Skro- fulose)	Degenerazione ca- ciosa (scrofola)
531. Lymphadenoma. <i>Idem valet</i> Hodg- kinii morbus	Lymphadénome. Syn. Maladie de Hodgkin	Lymphadenom. Syn. Lympho- sarcom	Limfadenoma. Sin. Malattia del Hodgkin
(29.) Syphilis	Syphilis	Syphilis	Sifilide
a. Bubo syphiliticus	Bubon syphilitique	Syphilitischer Bubo	Bubone sifilitico
532. Vasa obstructa	Obstruction des lymphatiques	Obstruction der Lymphgefässe	Ostruzione de' vasi linfatici
a. Ductus thoracis obstructus	Obstructions du canal thoracique	Verstopfung des Ductus thoracicus	Ostruzione del con- dotto toracico
533. Vasa obliterata	Oblitération des lymphatiques	Obliteration der Lymphgefässe	Chiusura de' vasi linfatici
534. Vasa dilatata. <i>Idem valet</i> Lym- phangiectasis	Dilatation des vaisseaux	Erweiterung der Lymphgefässe	Limfangietasi
(62.) Elephantiasis	Éléphantiasis	Elephantiasis	Elefantiasi
(567.) Chyluria	Chylurie	Chylurie	Chiluria
535. Vasorum diruptio	Rupture des vais- seaux	Zerreissung der Lymphgefässe	Rottura dei vasi
536. Fistula lymphalis	Fistule lympha- tique	Lymphfistel	Fistola linfatica
537. Lymphorrhœa	Lymphorrhée	Lymphfluss	Flusso linfatico
(40-48.) Læsiones	Lésions	Verletzungen	Lesioni

(35-36.) Morbus parasiticus Maladie parasitaire Parasitäre Erkrankungen Malattia parassitica

GLANDULÆ THYMI MORBI.

538. Hypertrophia
(62.) Tumores non maligni
(63.) Tumores maligni Hypertrophie Tumeurs bénignes Tumeurs malignes

Hypertrophie Gutartige Geschwülste Bösartige Geschwülste Ipertrofia Tumori non-maligni Tumori maligni

CORPORIS THYROIDIS MORBI.

539. Hypertrophia 540. Atrophia Hypertrophie Atrophie Hypertrophie Atrophie Ipertrofia Atrofia

DISEASES OF THE LYMPATHIC SYSTEM.

(65.) Caseation. (Scrofula.)

531. Lymphadenoma. Synonym, Hodgkin's disease.

(29.) Syphilis. a. Syphilitic bubo. Return according to the Table at p. 313.

532. Obstruction of vessels.

a. Obstruction of thoracic duct. Note.—Cause to be stated.

533. Obliteration of vessels.

534. Dilatation of vessels. Synonym, Lymphangiectasis.

(62.) Elephantiasis. {
In cases where the presence of the Filaria sanguinis hominis is proved, the fact should be noted.

535. Rupture of vessels.

536. Lymph-fistula.

537. Lymphorrhoea.

(40-48.) Injuries.

Return such cases according to the list at p. 221.

(35-36.) Parasitic disease. Return such cases according to the list at p. 284, et seq.

DISEASES OF THE THYMUS.

538. Hypertrophy (including delayed involution).

(62.) Non-malignant New Growth.

Return according to the list of tumours at p.307.

(63.) Malignant New Growth.

DISEASES OF THE THYROID BODY.

Register the diseases printed here in *Italics*, not under this heading, but at the place referred to in each instance by number.

539. Hypertrophy.

540. Atrophy.

LATIN EQ.	FRENCH	German	ITALIAN
541. Inflammatio	Inflammation	Entzündung	Infiammazione
a. Acuta	Aiguë	Acute	Acuta
b. Chronica, sive longa	Chronique	Chronische	Cronica
542. Bronchocele	Goître Syn. Bronchocèle	Kropf. Syn. Stru- ma	Gozzo
a. Parenchymatosa	Goître parenchy- mateux	Parenchymatöser Kropf	Broncocele paren chimatoso
b. Fibrosa	Goître fibreux	Fibröser	Broncocele fibroso
c. Gelatinosa, sive colloides	Bronchocèle géla- tineux	Gelatinöser	Broncocele gela tinoso
d. Cystica	Goître kystique	Cystischer	Broncocele cistico
e. Vascularis (Pul- sans)	Bronchocèle pul- satile	Pulsirender Kropf	Broncocele pu' sante
f. Exophthalmica (Gravesii morbus; Basedovii morbus)	Goître exophthal- mique. Maladie de Graves	Basedow'sche Krankheit	Broncocele esof talmico
(62.) Tumores maligni	Tumeurs malignes	Gutartige Ge- schwülste	Tumori malign i
(35–36.) Morbus parasi- ticus	Maladie parasi- taire	Parasitäre Er- krankungen	Malattia parassi- tica
(40-48.) Lasiones	Lésions	Verletzungen	Lesioni

CAPSULARUM SUPRARENALIUM MORBI.

543. Hypertrophia	Hypertrophie	Hypertrophie	Ipertrofia Atrofia
544. Atrophia	Atrophie	Atrophie	
545. Morbus lardaceus	Dégénérescence lardacée	Speckige Degene- ration	Lardacea
(62.) Tumores non ma- ligni	Tumeurs non-ma- lignes	Gutartige Ge- schwülste	Tumori non-ma- ligni
(63.) Tumores maligni	Tumeurs malignes	Bösartige Ge- schwülste	Tumori maligni
(64.) Tuberculum	Tubercule	Tuberkel	Tubercolo
546. Addisoni morbus. <i>Idem valet</i> Cutis ærea, Me- lasma Addisoni	Maladie d'Addi- son. Syn. Me- lasma Addisoni, Maladie bronzée d'Addison	Addison'sche Krankheit. <i>Syn.</i> Melasma Addisoni	Malattia dell' Ad- dison. Sin. Melasma dell' Addison

541. Inflammation.

a. Acute.

b. Chronic.

542. Goître. Synonym, Bronchocele.

Note.—This term is applied to all enlargements of the thyroid body. Varieties :

a. Parenchymatous goître.

b. Fibrous goître.

c. Gelatinous (colloid) goître.

d. Cystic goître.

e. Vascular goître (pulsating, aneurysmal).

f. Exophthalmic goître. (Graves's disease; Basedow's disease.)

(62.) Malignant New Growth.

Return according to the list of tumours at p. 307.

(35-36.) Parasitic disease.

Return cases of this kind according to the list at p. 284, et seq.

(40-48.) Injuries.

DISEASES OF THE SUPRA-RENAL CAPSULES.

Register the diseases printed here in *Italics*, not under this heading, but at the place referred to in each instance by number.

543. Hypertrophy.

544. Atrophy.

545. Lardaceous disease.

(62.) Non-malignant New Growth.

(63.) Malignant New Growth.

Return according to the list of tumours at p. 307.

(64.) Tubercle.

Return according to the Table at p. 315.

546. Addison's disease. Synonyms, Bronzed skin. Melasma Addisoni.

URINÆ APPARATUS MORBI.

RENUM ET DUCTUUM MORBI.

	LATIN EQ.	FRENCH	GERMAN	ITALIAN
547.	Hypertrophia	Hypertrophie	Hypertrophie	Ipertrofia
548.	Atrophia	Atrophie	Atrophie	Atrofia
549.	Congestio passiva	Congestion pas- sive	Passive Conges- tion	Congestione pas- siva
550.	Nephritis acuta	Néphrite aiguë	Acute Nephritis	Nefritide acuta
	Idem valent Albu- minuria acuta, Ne- phritis acuta des- quamans, tubalis, <i>sive</i> diffusa, Ana- sarca renalis acuta	Albuminurie aiguë, Néphrite des- quamative, Ana- sarque aiguë d'origine rénale	Acute parenchy- matöse Nephritis	Sin. Albuminuria acuta, Nefritide desquamativa acuta, Idropisia renale acuta
551.	Brightii morbus.	MaladiedeBright.	Bright'sche	Malattia di Bright.
	Idem valet Albu- minuria chronica, sive longa	Syn. Albumi- nurie chronique	Krankheit. Chronische Al- buminurie	Albuminuria cronica
	1. Nephritis chronica sive longa	Néphrite chronique	Chronische paren- chymatöse Ne- phritis	Nefritide cronica
	2. Renes granulosi. Idem valent Ne- phritis interstitialis chronica, Renes granulatim con- tracti, Renes poda- grici, Renum cir- rhosis, Renum fibrosis	Rein granuleux. Syn. Reins goutteux, Reins ratatinés, Né- phrite desqua- mative chroni- que, Degénéres- cence fibreuse	Chronische inter- stitielle Ne- phritis. Syn. Schrumpfniere. Gichtische Nie- renentartung	Rene granulare. Sin. Rene gra- nulare contrat- to, Nefritide desquamativa cronica, Rene artritico
552.	Pyelitis	Pyélite	Pyelitis	Pielitide
553.	Abscessus	Abcès .	Abscess	Ascesso
	a. Renum	Du rein	Nierenabscess	Dei reni
	b. Nephritis suppu- rans disseminata	Néphrite suppura- tive disséminée	Disseminirte eitrige Nephritis	Nefritide dissemi- nata suppurativa
(27.)	c. Pyæmicus	Pyo-hémique	Pyaemische	Piemica
	d. Pyonephrosis	Pyo-néphrosique	Pyonephrosis	Pionefrosi
	e. Abscessus peri- nephriticus	Abscès perinéphri- tique	Perinephritischer Abscess	Ascesso perinefri- tico
554.	Renes lardacei. <i>Idem valent</i> Mor- bus amyloides, Renes cerei	Rein lardacé	Amyloide Entar- tung der Niere	Rene lardaceo. Sin. Malattia amiloide, Rene ceroso
555.	Cystis	Kyste	Cyste	Ciste

DISEASES OF THE URINARY SYSTEM.

Register the diseases printed here in *Italics* not under this heading, but at the place referred to in each case by number.

DISEASES OF THE KIDNEY AND DUCTS.

- 547. Hypertrophy.
- 548. Atrophy.
- 549. *Passive congestion (in diseases of heart and lungs).
- 550. Acute nephritis. Synonyms, Acute albuminuria; Acute desquamative, parenchymatous, tubal, or diffuse nephritis; Acute renal dropsy.

Var.: Glomerular nephritis.

Note.—This condition is also spoken of as acute Bright's disease. For convenience in returns, the diseases comprehended under the term chronic Bright's diseases are here subjoined.

551. Bright's disease. Synonym, Chronic albuminuria.

Sub-divisions :

- 1. Chronic nephritis. Synonyms, Chronic parenchymatous, tubular or diffuse nephritis; Large white kidney of nephritis.
- Granular kidney. Synonyms, Chronic interstitial nephritis; Contracting granular kidney; Gouty kidney; Cirrhosis of kidney; Fibrosis of kidney.
- 552. Pyelitis.
- 553. Abscess.

a. Of kidney.

- b. Disseminated suppurative nephritis. Synonym, Surgical kidney.
- (27.) c. Pyæmic.
 - d. Pyonephrosis.
 - e. Perinephritic abscess.

554. Lardaceous kidney. Synonyms, Amyloid kidney, Waxy kidney.

555. Cysts.

^{*} When the cause of this symptom is known, the return should be made under the head of such cause, the local affection being also specified.

	128		
LATIN EQ.	FRENCH	German	ITALIAN
556. Morbus cysticus	Maladie kystique	Cystische De- generation	Malattia cistica
557. Hydronephrosis	Hydronéphrose	Hydronephrose	Idronefrosi
(62.) Tumores non ma- ligni	Tumeurs non-ma- lignes	Gutartige Ge- schwülste	Tumori non-ma- ligni
(63.) Tumores maligni	Tumeurs malignes	Bösartige Ge- schwülste	Tumori maligni
(64.) Tubercula	Tubercule	Tuberkel	Tubercolo
(29.) Syphilis	Syphilis	Syphilis	Sifilide
558. Renes mobiles	Rein mobile	Wanderniere	Rene mobile
559. Calculus	Calcul	Stein	Calcolo
a. in ipso rene b. in pelve	du rein du bassinet	in der Niere im Nierenbecken	nel rene nella pelvi
c. in uretere	Colique néphré. Syn. Passage de calculs par l'ure- tère	Abgang eines Steins durch den Ureter	Passaggio d' un calcolo lungo l' uretere
560. Embolus	Embolie	Embolie	Embolismo
561. Thrombosis	Thrombose	Thrombose	Trombosi
(35–36.) Morbus parasi- ticus	Maladie parasi- taire	Parasitäre Er- krankungen	Malattia parassi- tica
(40-48.) Læsiones	Lésions	Verletzungen	Lesioni
(54.) Deformitates in- genitæ	Vices de confor- mation	Missbildungen	Vizi di conforma- zione
562. Nephralgia	Néphralgie	Nierenschmerz	Nefralgia

URINA DEPRAVATA.

(78.) Diabetes mellitus	Diabète sucré		Zuckerharnruhr	Diabete mellito
(79.) Glycosuria	Glycosurie		Glycosurie	Glicosuria
563. Diabetes insipidus	Diurèse		Diabetes insipidus. Syn. Polyurie	Diuresi
564. Urina suppressa	Suppression rine	d'u-	Harnverhaltung	Soppresseione dell' orina. Sin. Iscuria renale

DISEASES OF THE URINARY SYSTEM.

556. Cystic disease.

557. Hydronephrosis.

(62.) Non-malignant New Growth.

(63.) Malignant New Growth.

Return according to the list of tumours at p. 307.

(64.) Tubercle.

Return according to table at p. 315.

(29.) Syphilis.

Return according to table at p. 313.

558. Movable kidney. (See Malformations, p. 303.)

559. *Calculus.

a. in kidney.

- b. in pelvis.
- c. in ureter.

560. Embolism. (Infarct.)

561. Thrombosis. (Infarct.)

(35-36.) Parasitic disease.

Return cases of this kind according to the list at p. 284, et seq.

(40-48.) Injuries.

Return cases of this kind according to the list at p. 239.

(54.) Malformations.

Return cases of this kind according to the list at pp. 297, 301, 303.

562. †Nephralgia.

URINARY DISORDERS.

(78.) Diabetes mellitus.

(79.) Glycosuria.

563. Diabetes insipidus. Synonyms, Diuresis; Polyuria.

564. Suppression of urine.

^{*} For list of Calculi, see No. 584, "Diseases of the Bladder."

[†] When the cause of this symptom is known, the return should be made under the head of such cause, the local affection being also specified.

LATIN EQ.	FRENCH	GERMAN	ITALIAN
565. Hæmaturia	Hématurie	Blutharnen. Syn. Nierenblutung	Ematuria renale
566. Hæmaturia inter- mittens. <i>Idem</i> <i>valet</i> Hæmaturia paroxysmalis	Hématurie inter- mittente ou pas- sagère	Intermittirende Haematurie	Ematuria inter- mittente
567. Chyluria	Chylurie	Chylurie	Chiluria
568. Albuminuria	Albuminurie	Albuminurie	Albuminuria
569. Lithuria	Lithurie	Lithurie	Lituria
570. Oxaluria	Oxalurie	Oxalurie	Ossaluria
571. Phosphuria	Phosphaturie	Phosphaturie	Fosfuria
	VESICÆ M	Iorbi.	
572. Hypertrophia	Hypertrophie	Hypertrophie	Ipertrofia
573. Hæmorrhagia	Hémorrhagie	Haemorrhagie	Emorragia
574. Inflammatio. Idem valet Cystitis	Inflammation. Syn. Cystite	Entzündung. Syn. Blasenentzün- dung	Infiammazione. Sin. Cistitide
a. Acuta	Aiguë	Acute. Syn. Acuter Blasencatarrh	Acuta
b. Minus acuta	Sub-aiguë	Subacute	Sub-acuta
c. Chronica, sive longa	Chronique	Chronische. Syn. Chronischer Bla- sencatarrh	Cronica
d. Suppurans	Suppurative	Eiterung	Suppurazione
575. Ulceratio	Ulcération	Geschwürsbil- dung	Ulcerazione
576. Sphacelus	Gangrène	Brand	Gangrena
(62.) Tumores non ma- ligni	Tumeurs non-ma- lignes	Gutartige Ge- schwülste	Tumori non-ma- ligni
(63.) Tumores maligni	Tumeurs malignes	Bösartiye Ge- schwülste	Tumori maligni
577. Hernia	Hernie	Hernie	Ernia della vescica
578. Inversio	Inversion	Inversion	Inversione della vescica
579. Distentio	Distension	Abnorme Ausdeh- nung	Dilatazione della vescica
580. In sacculos partitio	Vessie à poches	Divertikel der Blase	Vescica a diverti- coli
581. Diruptio	Rupture	Zerreissung	Rottura della vescica

- 565. †Hæmaturia.
- 566. Intermittent hæmaturia. Synonyms, Paroxysmal Paroxysmal hæmatinuria; Pahæmaturia; roxysmal hæmoglobinuria.
- 567. †Chyluria.
- 568.†Albuminuria.
- 569. [†]Lithuria. Syn. Excess of uric acid in the urine.
- 570. †Oxaluria.
- 571. [†]Phosphuria.

DISEASES OF THE BLADDER.

- 572. Hypertrophy.
- 573. †Hæmorrhage.
- 574. *Inflammation. Synonym, Cystitis.

a. Acute.

b. Sub-acute.

c. Chronic.

d. Suppurative.

575. Ulceration.

576. Sloughing.

(62.) Non-malignant New Growth.

Return according to the list of tumours at p. 307.

- Malignant New Growth. (63.)
- 577. Hernia.
- 578. Inversion.
- 579. [†]Distension.
- 580. *†*Sacculation.

581. †Rupture.

^{*} When this affection is caused by gonorrhœa, the return should be made under the head of Gonorrhœa, No. 30, p. 11. + When the cause of this affection is known, the return should be made

under the head of such cause, the local affection being also specified.

		132		
	LATIN EQ.	FRENCH	GERMAN	ITALIAN
58	2. Fistula vesicam inter et intestina	Fistule vésico-in- testinale	Blasendarmfistel	Fistola vescico-in- testinale
58	3. Fistula rectum inter et vesicam	Fistule recto-vési- cale	Fistula recto-vesi- calis. Syn. Mast- darmblasenfistel	Fistola retto- vescicale
(6	69.)Fistula uterum inter et vesicam	Fistule utéro-vési- cale	Gebärmutter- Blasenfistel	Fistola utero- vescicale
(6	79.) Fistula vesicam inter et vaginam	Fistule vésico-va- ginale	Blasen-Scheiden- fistel	Fistola vescico- vaginale
58	4. Calculus	Calcul	Stein	Calcolo
	a. Acidum uricum	Acide urique	Harnsäure	Acido urico
	b. Urates	d'urates	Harnsaure Salze	Urati
	c. Xanthina	Xanthine	Xanthoxyd. Xanthin	Ossido urico. Sin. Ossido xantico
	d. Cystina	Cystine	Cystin	Ossido cistico
	e. Calcis oxalas	Oxalate de calcium	Oxalsaurer Kalk	Ossalato di calce
	f. Calcis phosphas	Phosphate de calcium	Phosphorsaurer Kalk	Fosfato di calce
	g. Phosphas triplex	Triple phosphate	Trippelphosphat	Fosfato triplice
	h. Calculus fusilis	Fusible	Schmelzbarer	Fusibile
	i. Calcis carbonas	Carbonate de calcium	Kohlensaurer Kalk	Carbonato di calce
	k. Calculus fibrinosus	Fibrineux	Fibrinöser Stein	Fibrinoso
(3	5–36.) Morbus para- siticus	Maladie parasi- taire	Parasitäre Erk- rankungen	Malattia parassi- tica
(4	0-48.) Læsiones	Lésions	Verletzungen	Lesioni
			The In The same	Corpi estranei
	0.) a. Corpora adventitia	Corps étrangers	Fremde Körper	Vizi di conforma
(0	54.) Deformitates in- genitæ	Vices de confor- mation	Missbildungen	zione
	a. Extroversio, sive Vesica foras patens	Extroversion	Extroversion	Estrofio vessicale
(9	2.) Paralysis	Paralysie	Lähmung	Paralisi
	85. Vesica irritabilis	Irritabilité	Reizbarkeit	Irritabilità
(1	109.) Spasmus	Spasme	Krampf Neuralgie	Spasmo Nevralgia
	17.) Neuralgia	Névralgie		
	86. Urinæ retentio	Rétention d'urine	Harnverhaltung	Ritenzione d'orina
	87. Urinæ incontinen- tia	Incontinence d'u- rine	Unwillkührlicher Urinabgang	Enuresi

- 582. Vesico-intestinal fistula.
- 583. Recto-vesical fistula.
- (669.) Utero-vesical fistula.

(679.) Vesico-vaginal fistula.

- 584. Calculus.
 - a. Uric acid.
 - b. Urates.
 - c. Xanthin. Synonyms, Uric oxide, Xanthic oxide.
 - d. Cystine.
 - e. Oxalate of calcium.
 - f. Phosphate of calcium.
 - g. Triple phosphate. Syn. Ammonio-magnesian phosphate.
 - h. Fusible.
 - i. Carbonate of calcium.
 - k. Fibrinous.

This list does not include calculi of exceptional character, as indigo, &c., which are to be returned under this head.

(35–36.) Parasitic disease.

Return cases of this kind according to the list at p. 284, et seq.

(40-48.) Injuries.

Return cases of this kind according to the list at p. 241.

- (40.) a. Foreign bodies.
- (54.) Malformations.

Return cases of this kind according to the list at p. 299.

- a. Extroversion.
- (92.) *Paralysis.
- 585. *Irritability.
- (109.) * Spasm.

(117.) * Neuralgia.

- 586. *Retention of urine.
- 587. *Incontinence of urine.

^{*} When the cause of this symptom has been ascertained, the return should be made under the head of such cause, the local condition being stated.

GENITALIUM MORBI.

GENITALIUM VIRILIUM MORBI. URETHRÆ (sive URINÆ ITINERIS) MORBI.

LATIN EQ.	FRENCH	GERMAN	ITALIAN
588. Urethritis	Uréthrite	Entzündung der Harnröhre	Uretritide
(30.) Gonorrhæa	Gonorrhée	Tripper	Gonorrea. Sin. Blenorrea Scola- zione
589. Gonorrhœa mucosa	Goutte militaire	Nachtripper	Scolo cronico. Sin. Gouetta
590. Lacunarum ab- scessus	Abcès des la- cunes	Abscess der La- cunae	Ascesso lacunare
591. Abscessus urinalis	Abcès urineux	Urinabscess	Ascesso orinario
592. Ulcus	Ulcère	Geschwür	Ulcera
593. Strictura	Rétrécissement	Strictur	Ristringimento
a. Organica, sive ex morbo inhærenti	Organique	Organische	Organico
b. Traumatica, sive ex vulnere	Traumatique	Traumatische	Traumatico
c. Spasmodica	Spasmodique	Krampfhafte	Spasmodico
594. Fistula urinalis	Fistule urinaire	Urinfistel	Fistola orinaria
595. Fistula rectum in- ter et urethram	Fistule recto-uré- thrale	Fistula recto-ure- thralis. Syn. Mastdarmharn- röhrenfistel	Fistola retto- uretrale
596. Urinæ extravasa- tio, sive suffusio	Infiltration d'urine	Infiltration des Urins	Stravaso d' orina
597. Calculus infixus	Calcul enchatonné	Eingekeilter Stein	Calcolo incasto- nato
(40-48.) Læsiones	Lésions	Verletzungen	Lesioni
(40.) a. Corpora adventitia	Corps étrangers	Fremde Körper	Corpi estranei
(54.) Deformitates in- genitæ	Vices de confor- mation	Missbildungen	Vizi di conforma- zione
a. Atresia ingenita	Atrésie congénitale	Angeborene Atresie	Atresia congenita

DISEASES OF THE GENERATIVE SYSTEM.

Register the diseases printed here in *Italics*, not under this heading, but at the place referred to in each instance by number.

DISEASES OF THE MALE ORGANS OF GENERATION. DISEASES OF THE URETHRA.

588. Urethritis.

(30.) Gonorrhæa.

589. *Gleet.

- 590. *Lacunar abscess.
- 591. Urinary abscess.
- 592. Ulcer.
- 593. Stricture.
 - a. Organic.

b. Traumatic.

- c. Spasomdic. Note.—When the cause of the stricture is known, it should be specified.
- 594. Urinary fistula.
- 595. Recto-urethral fistula.

596. Extravasation of urine.

597. Impacted calculus.

(40-48.) Injuries.

Return cases of this kind according to the list at p. 241.

(40.) a. Foreign bodies.

(54.) Malformations.

Return cases of this kind according to the list at pp. 297, 299.

a. Congenital atresia.

^{*} When this affection is caused by gonorrhœa, the return should be made under the head of Gonorrhœa, No. 30, p. 11.

136

GLANDULÆ PROSTATÆ MORBI.

LATIN EQ.	FRENCH	GERMAN	ITALIAN
598. Hypertrophia. <i>Idem valet</i> Ampli- ficatio chronica	Hypertrophie	Chronische Ver- grösserung	Aumento di vo- lume cronico
599. Atrophia	Atrophie	Atrophie	Atrofia
600. Inflammatio	Inflammation	Entzündung	Infiammazione
a. Acuta	Aiguë	Acute	Acuta
b. Chronica, sive longa	Chronique	Chronische	Cronica
601. Abscessus	Abcès	Abscess	Ascesso
602. Cystis	Kyste	Cyste	Ciste
(62.) Tumores non ma- ligni	Tumeurs non-ma- lignes	Gutartige Gc- schwülste	Tumori non-ma- ligni
(63.) Tumores maligni	Tumeurs malignes	Bösartige Ge- schwülste	Tumori maligni
(64.) Tubercula	Tubercule	Tuberkel	Tubercolo
603. Calculus*	Calcul	Stein	Calcolo
I	PENIS (COLIS, Co	els.) Morbi.	
603A. Œdema	Œdème	Oedem	Edema
604. Inflammatio	Inflammation	Entzündung	Infiammazione
a. Balanitis	Balanite	Eicheltripper. Syn. Balanitis	Balanitide
(830.) Herpes præputialis	Herpes præputialis	Herpes praeputial is	Erpete prepuziale
605. Abscessus	Abcès	Abscess	Ascesso
606. Ulcus	Ulcère	Geschwür	Ulcera
(25.) Phagedæna	Affection phagé- dénique	Phagedaenischer Zustand	Fagedena
607. Gangræna	Gangrène	Brand	Gangrena
(62.) Tumores non ma- ligni	Tumeurs non-ma- lignes	Gutartige Ge- schwülste	Tumori non-ma- ligni
a. Condyloma	Condylome	Condylom	Condiloma
(63.) Tumores maligni	Tumeurs malignes	Bösartige Ge- schwülste	Tumori maligni
(29.) Syphilis	Syphilis	Syphilis	Sifilide
608. Phimosis	Phimosis	Phimosis	Fimosi
609. Paraphimosis	Paraphimosis	Paraphimosis	Parafimosi
(40-48.) Lasiones	Lésions	Verletzungen	Lesioni

DISEASES OF THE PROSTATE GLAND.

598. Hypertrophy. Synonym, Chronic enlargement.

- 599. Atrophy.
- 600. *Inflammation.
 - a. Acute. b. Chronic.
- 601. *Abscess.
- 602. Cyst.
- (62.) Non-malignant New Growth.
- (63.) Malignant New Growth.
- (64.) Tubercle.
- 603. Calculus.

DISEASES OF THE PENIS.

- 603A. Œdema.
- 604. Inflammation.
 *a. Of the glans. Synonym, Balanitis.
- (830.) *Herpes præputialis.
- 605. *Abscess.
- 606. *Ulcer.
- (25.) Phagedæna.
- 607. Gangrene.
- (62.) Non-malignant New Growth.

Return according to the list of tumours at p. 309, et seq.

Return according to the list of tumours at p. 307.

- *a. Condyloma. (63.) Malignant New Growth.
- (29.) Syphilis.

Return according to the table at p. 313.

- 608. *Phimosis.
- 609. *Paraphimosis.
- (40-48.) Injuries.

Return such cases according to the list at pp. 241, 243.

^{*} When this affection is caused by gonorrhæa, the return should be made under the head of Gonorrhæa, No. 30, p. 11.

LATIN EQ.	FRENCH	GERMAN	ITALIAN
(54.) Deformitates in- genitæ	Vices de confor- mation	Missbildungen	Vizi di conforma- zione
a. Phimosis ingenita	Phimosis—congé- nital	Phimosis—angebo- rene	Fimosi—congenita
610. Priapismus	Priapisme	Priapismus	Priapismo
611. Chordæ	Blénorrhagie . cordée	Chorda	Corda
	Scroti M	ORBI.	
612. Œdema	Œdème	Oedem	Edema
613. Inflammatio	Inflammation	Entzündung	Infiammazione
614. Abscessus	Abcès	Abscess	Ascesso
615. Sphacelus	Gangrène	Brand	Gangrena
(62.) Tumores non ma- ligni	Tumeurs bénignes	Gutartige Ge- schwülste	Tumori non-ma- ligni
(62.) Elephantiasis	Éléphantiasis	Elephantias is	Elefantiasi
(63.) Tumores maligni	Tumeurs malignes	Bösartige Ge- schwülste	Tumori maligni
a. Carcinoma cami- nos purgantium	Cancer épithélial. Syn. Cancer des ramoneurs	Epithelialkrebs	Cancro epiteliale. Sin. Cancro degli spazzacammini
(29.) Syphilis	Syphilis	Syphilis	Sifilide
(54.) Deformitates in- genitæ	Vices de confor- mation	Missbildungen	Vizi di conforma- zione
616. Pruritus	Prurit	Pruritus	Prurito

FUNICULI SEMINALIS MORBI. ,

617. Hydrocele

LATIN EO

V. a. Cystica b. Diffusa 618. Inflammatio 619. Abscessus

Hydrocèle

Enkystée Diffuse Inflammation Abcès Hydrocele. Syn. Wasserbruch

Cystische Infiltrirte Entzündung Abscess Idrocele

Cistica Diffusa Infiammazione Ascesso

138

Genar

FRENCH

DISEASES OF THE GENERATIVE SYSTEM.

(54.) Malformations.

Return such cases according to the list at pp. 297, 299.

a. Phimosis—congenital.

610. *Priapism.

611. *Chordee.

DISEASES OF THE SCROTUM.

- 612. Œdema.
- 613. Inflammation.
- 614. Abscess.
- 615. Sloughing.
- (62.) Non-malignant New Growth.
- (62.) Elephantiasis.
- (63.) Malignant New Growth.

Return according to the list of tumours at p. 307.

- a. Chimney-sweeper's cancer.
- (29.) Syphilis.
 - Return according to the table at p. 313.
- (54.) Malformations.

Return such cases according to the list at p. 299.

616. †Pruritus.

DISEASES OF THE SPERMATIC CORD.

617. Hydrocele.

_ Varieties :

- a. Encysted.
- b. Diffused. 618. ‡Inflammation.

619. ‡Abscess.

* When the cause of this affection is known, the return should be made under the head of such cause, the secondary affection being also specified.

⁺ When the cause of this symptom has been ascertained, the return should be made under the head of such cause, the local condition being also specified.

[‡] When this affection is caused by gonorrhœa, the return should be made under the head of Gonorrhœa, No. 30, p. 11.

schwülste ligni lignes ligni 620. Cirsocele Varicocèle Varicocele. Varicocele Syn. Krampfaderbruch (117.) Neuralgia Névralgie Neuralgie Nevralgia (40-48.) Lasiones Lésions Verletzungen Lesioni TUNICÆ VAGINALIS MORBI. Hématocèle Haematocele Ematocele Hydrocele. Syn. Hydrocèle Idrocele Wasserbruch

Angeborene Congenita b. Infantilis Des enfants Bei Kindern Infantile c. Cystica Enkystée Cystische Cistica 623. Inflammatio. Idem Inflammation Entzündung. Syn. Infiammazione valet Periorchitis Periorchitis Corps libres Freie Körper Corpi liberi

Testiculorum Morbi.

Atrophie Inflammation Orchite Aiguë Chronique

Epididymite

Abcès

Kyste

Tumeurs

lignes

Tumeurs malignes

Fongus du testicule

non-ma-

Abscess

Cyste

Gutartige

Bösartige schwülste

schwülste

Fungus testis

Nebenhodenentzündung

Vorfallder Hodensubstanz. Syn. Atrofia Infiammazione Orchitide Acuta Cronica

ITALIAN

non-ma-

Tumori

Epididimitide

Ascesso

Ernia del testicolo. Sin. Fungo testicolare

Cistide

Tumori non-maligni Tumori maligni .

140

GERMAN

Ge-

Gutartige

FRENCH

Tumeurs non-ma-

621. Hæmatocele 622. Hydrocele v. a. Ingenita Congénitale

sive

ma-

624. Corpora libera

LATIN EQ.

(62.) Tumores non

625. Atrophia 626. Inflammatio 1. Orchitis a. Acuta b. Chronica, longa 2. Epididymitis 627. Abscessus

628. Tubulorum procidentia. Idem Testicali valent

- hernia, Testiculi fungus 629. Cystis
- (62.) Tumores non maligni
- (63.) Tumores maligni

Atrophie Entzündung Acute

Chronische

Hodenentzündung

Ge-

Ge-

(62.) Non-malignant New Growth.

Return according to the list of tumours at p. 307. 620. Varicocele.

(117.) *Neuralgia.

(40-48.) Injuries.

Return such cases according to the list at p. 243.

DISEASES OF THE TUNICA VAGINALIS.

- Hæmatocele. 621.
- 622. Hydrocele.

Varieties :

- a. Congenital. (See Malformations, p. 297.)
- b. Infantile.
- c. Encysted.

Inflammation. Synonym, Periorchitis. 623.

624. Loose bodies.

DISEASES OF THE TESTICLE.

- 625. Atrophy.
- Inflammation. 626.
 - 1. Orchitis.
 - a. Acute.
 - b. Chronic.

+2. Epididymitis.

627. Abscess.

- 628. Protrusion of tubuli. Synonyms, Fungus testis; Hernia testis.
- 629. Cyst.
- (62.)Non-malignant New Growth.

Return according to the list of tumours at p. 307.

(63.) Malignant New Growth.

^{*} When the cause of this symptom has been ascertained, the return should be made under the head of such cause, the local condition being also specified. + When this affection is caused by gonorrhœa, the return should be made

under the head of Gonorrhœa, No. 30, p. 11.

LATIN EQ.	FRENCH	GERMAN	ITALIAN
(64.) Tubercula	Tubercule	Tuberkel	Tubercolo
(29.) Syphilis	Syphilis	Syphilis	Sifilide
(40-48.) Læsiones	Lésions	Verletzungen	Lesioni
(54.) Deformitates in- genitæ	Vices de confor- mation	Missbildungen	Vizi di conforma- zione
a. Positura prava	Déplacement	Abnormität der Lage	Vizi di posizione
630. Spermatorrhœa	Spermatorrhée	Samenfluss. Syn. Spermatorrhöe	Spermatorrea
631. Coëundi impotentia	Impuissance	Impotenz	Impotenza
(117.) Neuralgia	Névralgie	Neuralgie	Nevralgia

GENITALIUM MULIEBRIUM MORBI.

OVARII MORBI.

- 632. Hypertrophia
- 633. Atrophia
- 634. Hæmorrhagia
- 635. Inflammatio. *Idem* valet Oöphoritis
- 636. Abscessus
- 637. Cystis
 - a. Tumor cysticus simplex
 - b. Tumor cysticus multiplex
 - c. Tumor cysticus fœcundus
 - d. Cystosarcoma
 - e. Intus innascente materia morbida
 - f. Cystis dermatoides

Hypertrophie Atrophie Hémorrhagie Inflammation. Syn. Oophorite Abcès

Kyste simple

Kyste composé

Tumeur cystique prolifèrante Kystosarcome

Avec productions

intra-cystiques Kyste dermoïde Hypertrophie Atrophie Haemorrhagie Entzündung

Abscess Cyste Einfache Cyste

> Zusammengesetzte Cystengeschwulst Cystengeschwulst

Cystosarcom

Mit intracystischen Gebilden Dermoidcyste Ipertrofia Atrofia Emorragia Infiammazione

Ascesso

Ciste Tumore cistico simplice Tumore cistico complesso Cisti prolifera

Cisto-sarcoma

Con formazioni intracisticine Cisti cutanea o pilifera

DISEASES OF THE GENERATIVE SYSTEM.

(64.)	Tubercle.
. /	Return according to the table at p. 315.
(29.)	Syphilis.
	Return according to the table at p. 315.
(40 - 48)	3.) Injuries.
	Return such cases according to the list at
	p. 243.
(54.)	Malformations.
	Return such cases according to the list at
	pp. 297, 303, 305.
	a. Malposition.
630.	*Spermatorrhœa.
000.	of our of the second seco
091	*Tunnoton on

631. *Impotence.

(117.) *Neuralgia.

DISEASES OF THE FEMALE ORGANS OF GENERATION.

DISEASES OF THE OVARY.

632. Hypertrophy.

- 633. Atrophy.
- 634. Hæmorrhage.
- 635. †Inflammation. Synonym, Oöphoritis.
- 636. Abscess.

637. Cyst.

a. Simple cystic tumour.

b. Multiple cystic tumour.

c. Proliferous cystic tumour.

d. Cystosarcoma.

e. With intracystic growths.

f. Dermoid cyst.

(See next page.)

^{*} When the cause of this symptom has been ascertained, the return should be made under the head of such cause, the local condition being also specified.

⁺ When this affection is caused by gonorrhœa, the return should be made under the head of Gonorrhœa, No. 30, p. 11.

LATIN EQ.	FRENCH	GERMAN	ITALIAN
1. Cystis continens corpora ad tegu- mentorum simili- tudinem structa, <i>e.g.</i> capillos, se- bum	Kyste contenant des débris der- moïdes	Cyste enthaltend nur hautartige Gebilde oder deren Producte, wie Haar und Fett	Cisti contenento capelli, e grasso
2. Cystis continens ossa, dentes, cor- pora musculosa aut nervosa	Kyste contenant des os, des dents, des tissus mus- culeux ou ner- veux	Cyste enthaltend auch Knochen, Zähne, Muskel- und Nerven- gewebe	Cisti continente denti tessuto muscolare o ner- voso o ossa
(62.) Tumores non ma- ligni	Tumeurs non-ma- lignes	Gutartige Ge- schwülste	Tumori non-ma- ligni
a. Myofibronia. Idem valet Tumor fibrosus	Tumeur fibreuse	FibröseGeschwulst	Tumore fibroso
(63.) Tumores maligni	Tumeurs malignes	Bösartige Ge- schwülste	Tumori maligni
(64.) Tubercula	Tubercule	Tuberkel	Tubercolo
(35.) Morbus parasiticus	Maladie parasi- taire	Parasitäre Erk- rankungen	Malattia parassi- tica
638. Ovarium loco mo- tum	Luxation	Dislocation	Dislocatura
a. Prolapsum	Prolapsus	Vorfall. Syn. Prolaps	Procidenza
b. Translatum	Transplantation	Transplantation	Traspiantamento
639. Hernia	Hernie	Hernie	Ernia
(54.) Deformitates in- genitæ	Vices de confor- mation	Mixsbildungen	Vizi di conforma- zione

TUBÆ FALLOPIANÆ MORBI.

640.	E sanguine disten- tio. Syn. Hæma- tosalpinx	Epanchement san- guin	Ausdehnung durch Blut. Syn.Haemo- salpinx	Distensione pro- dotta da sangue
641.	Hydrops	Hydropisie	Wassersucht	Idropisia
642.	Inflammatio	Inflammation	Entzündung	Infiammazione
643.	Suppuratio	Suppuration	Eiterung	Suppurazione
644.	Cystis	Kyste	Cyste	Cisti
	a. Partis extremæ fimbriatæ	des franges	des Abdominalendes	con estremità fim- briata
(62.)	Tumores non ma- ligni	Tumeurs non-ma- lignes	Gutartige Ge- schwülste	Tumori non-ma- ligni
(63.)	Tumores maligni	Tumeurs malignes	Bösartige Ge- schwülste	Tumori maligni

- 1. Containing only tegumentary structures or their products, such as hair and fat.
- 2. Containing also bones, teeth, muscular or nervous tissue.
- (62.) Non-malignant New Growth. Return according to a. Myo-fibroma. Synonym, the list of tumours Fibroid tumour. at p. 309, et seq. (63.) Malignant New Growth. (64.)Tubercle. Return according to the table at p. 315. (35.) Parasitic disease. Return cases of this class according to the list

at p. 284, et seq.

638. Displacement.

a. Prolapse.

b. Transplantation.

639. Hernia.

(54.) Malformations.

Return such cases according to the list at pp. 297, 303, 305.

DISEASES OF THE FALLOPIAN TUBE.

640. Distension with blood. Synonym, Hæmatosalpinx.

- 641. Dropsy. Synonym, Hydrosalpinx.
- 642. *Inflammation. Synonym, Salpingitis.
- 643. *Suppuration.

644. Cyst.

a. Of fimbriated extremity.

(62.) Non-malignant New Growth. Return according to the list of tumours at p. 307. (63.) Malignant New Growth.

^{*} When this affection is caused by gonorrhœa, the return should be made under the head of Gonorrhaa, No. 30, p. 11. L

	146		
LATIN EQ.	FRENCH	German	ITALIAN
(64.) Tubercula	Tubercule	Tuberkel	Tubercolo
645. Tuba loco mota	Luxation	Dislocation	Deviazione
646. Hernia	Hernie	Hernie	Ernia
647. Dilatatio	Dilatation	Dilatation	Dilatazione
648. Strictura	Rétrécissement	Strictur	Ristringimento
649 Occlusio	Occlusion	Verschliessung	Occlusione
650. Adhærentia	Adhérences	Verwachsung	Aderenze
651. Productio	Élongation	Verlängerung	Allungamento
	ientorum More et Membranæ		RITONÆI
652. Hæmatocele	Hématocèle	Hæmatocele	Ematocele
a. Intra peritonæum	Hématocèle péri- tonéale	Intraperitoneale	Ematocele intra- peritoneale
b. Extra peritonæum	Hématocèle péri- utérine on pel- vienne	Extraperitoneale	Ematocele pelvica o periuterina
653. Inflammatio	Inflammation	Entzündung	Infiammazione
a. Peritonitis pelvica	Péritonite pel- vienne	Peritonitis pelvica. Syn. Perime- tritis	Peritonitide pel- vica
b. Phlegmone pelvica	Phlegmon pelvien	Cellulitis pelvica. Syn. Parame- tritis	Cellulite pelvica
c. Lymphangitis	Lymphangite	Lymphangitis	Limfangitide
654. Abscessus	Abcès	Abscess	Ascesso
655. Cystis	Kyste	Cyste	Cistide
a. Parovarii	Parovarien	Parovarialcyste	Ciste parovaria
(62.) Tumores non ma- ligni	Tumeurs non-ma- lignes	Gutartige Ge- schwülste	Tumori non-ma- ligni
a. Myofibroma. Idem valet tumor fibrosus	Tumeur fibroïde	Fibro-musculäre Geschwulst	Fibro-muscolare
656. Varix	Varice	Varix	Varice
657. Thrombosis	Thrombose	Thrombose	Trombosi
UTE	RI MORBI, ITEM	CERVICIS EJUS.	
658. Hypertrophia	Hypertrophie	Hypertrophie	Ipertrofia
a. Subinvolutio	Subinvolution	Mangelhafte Involution	Sotto involuzione
b. Hyperplasia	Hyperplasie	Hyperplasie	Iperplasia
c. Cervix producta	Élongation du col	Verlängerung des Cervix	Allungamento del collo dell' utero

659. Atrophia a. Superinvolutio b. Atrophia senilis 659.* Hæmorrhagia

Atrophie Superinvolution Atrophie sénile

Hémorrhagie

Atrophie Superinvolution Senile Atrophie Haemorrhagie

Atrofia Sovra involuzione Atrofia senile

Emorragia

(64.) Tubercle.

Return according to the table at p. 315.

645. Displacement.

646. Hernia.

647. Dilatation.

648. Stricture.

649. Occlusion.

650. Adhesion.

651. Elongation.

DISEASES OF THE UTERINE LIGAMENTS, AND OF THE ADJACENT PERITONÆUM AND CELLULAR TISSUE.

652. Hæmatocele.

a. Intra-peritoneal.

b. Extra-peritoneal.

653. Inflammation.

a. Pelvic peritonitis. Synonym, Perimetritis.

b. Pelvic cellulitis. Synonym, Parametritis.

c. Lymphangitis.

654. Abscess.

655. Cyst.

a. Parovarian cyst.

(62.) Non-malignant New Growth.

a. Myo-fibroma. Synonym, Fibroid tumour. Return according to the list of tumours at p. 309, et s:q.

656. Varix.

657. Thrombosis.

DISEASES OF THE UTERUS, INCLUDING THE CERVIX. 658. Hypertrophy.

a. Subinvolution.

b. Hyperplasia.

c. Elongation of the cervix.

659. Atrophy.

a. Superinvolution.

b. Senile atrophy.

659* Hæmorrhage.

L 2

LATIN EQ.	FRENCH	GERMAN	ITALIAN
660. Inflammatio. Idem valet Metritis	Inflammation -	Entzündung Syn. Metritis	Infiammazione
a. Catarrhalis. <i>Idem</i> <i>valet</i> Endome- tritis	Catarrhale	Katarrhalische Syn. Endome- tritis	Catarrale
b. Granulosa	Inflammation granuleuse	Granluöse Ent- zündung	Infiammazione granulosa
661. Abscessus	Abcès	Abscess	Ascesso
662. Ulcus	Ulcère	Geschwür	Ulcera
663. Abrasio	Erosion	Erosionen	Abrasione
664. Gangræna	Gangrène	Brand. Syn. Gan- grän	Gangrena
(62.) Tumores non ma- ligni	Tumeurs non-ma- lignes	Gutartige Ge- schwülste	Tumori non-ma- ligni
a. Myofibroma. Idem valet Tumor fibrosus	Tumeur fibroïde	Fibro musculäre Geschwulst	Tumore fibro-mus- colare
b. Polypus	Polype	Polyp	Polipo

(63.) Tumores maligni	Tumeurs malignes	Bösartige Ge- schwülste	Tumori maligni
(64.) Tubercula	Tubercule	Tuberkel	Tubercolo
(29.) Syphilis	Syphilis	Syphilis	Sifilide
(30.) Gonorrhæa	Gonorrhée	Tripper. Syn. Gonorrhöe	Gonorrea. Sin. Blenorrea Scola- zione
665. Uterus loco motus et distortus	Déplacement et flexion	Lageverände- rungen und Verdrehungen	Deviazioni e fles- sioni
a. Uterus pronus	Antéversion	Anteversion	Antiversione
 b. Uterus resupinatus c. Uterus provolutus d. Uterus retroflexus e. Uterus inversus 	Rétroversion Antéflexion Rétroflexion Renversement	Retroversion Anteflexion Retroflexion Inversion	Retroversione Antiflessione Retroflessione Introversione
f. Uterus prolapsus 1. Procidentia	Prolapsus Procidence	Vorfall Procidenz	Prolasso - Procidenza
g. Hernia	Hernie	Hernie	Ernia

DISEASES OF THE GENERATIVE SYSTEM.

660. Inflammation. Synonym, Metritis.

a. Catarrhal. Synonym, Endometritis.

b. Granular.

- 661. Abscess.
- 662. Ulcer.
- 663. Abrasion. Synonym, Erosion.
- 664. Gangrene.
- (62.) Non-malignant New Growth.
 - a. Myo-fibroma. Synonym, Fibroid tumour.
 - b. Polypus.

Note.—Under this head should be returned all nonmalignant pedunculated tumours growing from the cavity or neck of the uterus. They should be returned among the tumours, according to their structure.

Return according to the list of tumours at p. 309.

- (63.) Malignant New Growth.
- (64.) Tubercle.

Return according to the table at p. 315.

(29.) Syphilis.

Return according to the table at p. 313.

(30.) Gonorrhæa.

665. Displacements and distortions.

- a. Anteversion.
- b. Retroversion.
- c. Anteflexion.
- d. Retroflexion.
- e. Inversion.
- f. Prolapsus.
 - 1. Procidentia.
- g. Hernia.

LATIN EQ.	FRENCH		
666. Distentio	Distension		
a. E sanguine. <i>Idem</i> valet Hæmato- metra	Par le sang, ou Héma- tométrie		
b. E secretis. <i>Idem</i> <i>valet</i> Hydro- metra	Par les sécrétions, ou Hydrométrie		
c. E pure. Idem valet Pyometra	Par le pus, ou Pyo- métrie		
667. Strictura	Rétrécissement		
a. Oris externi	de l'orifice		
b. Oris interni	de l'orifice interne		
c. Canalis	du canal		
668. Occlusio. Idem valet Atresia	Occlusion de l'ori- fice		
a. Oris externi	de l'orifice externe		
b. Oris interni	de l'orifice interne		
c. Canalis	Occlusion du canal		
669. Fistula	Fistule		
a. Uterum inter et vesicam	Fistule utéro-vési- cale		
b. Uterum inter et intestinum	Fistule utéro - intestinale		
670. Laceratio aut di- ruptio	Déchirure ou rup- ture de l'uterus		
a. Ipsius uteri	du corps de l'uté- rus		
b. Cervicis	du col		
671. Cervicis ectropion	Ectropion du col		
(35.) Morbus parasiticus	Maladie parasi- taire		
(54.) Deformitates in- genitæ	Vices de confor- mation		
	VAGINÆ N		
672. Atrophia	Atrophie		
070 T.0	TO		

mit Blut. Syn. Haematometra
Traematometra
mit Secret. Syn. Hydrometra
mit Eiter. Syn. Pyometra
Stenose
des äusseren Mut- termundes
des inneren Mut- termundes
des Canals
Verschluss. Syn. Atresie
des äusseren Mut- termundes
des inneren Mut- termundes
des Canals
Fistel
Gebärmutter - Bla- senfistel
Gebärmutter-

GERMAN

Aus-

Abnorme

dehnung

ITALIAN

Distensione

Ematometra

Idrometra

Piometra

Ristringimento dell' orificio

del os interno

dell'

del

utero

del canale Occlusione

orificio del os esterno

del os interno

Occlusione

canale

vescicale Fistola utero intes-

Lacerazione e rot-

tura dell'utero

del corpo dell'

del collo dell' utero

Ectropio del collo dell' utero

Malattia parassi-

Vizi di conforma-

ammazione tarro. Sin. Leu-

tinale

utero

tica

zione

ofia

correa Gonorroica

Fistola Fistola

Darmfistel Zerreissung oder Ruptur der Gebärmutter des Uteruskörpers des Cervix

Ectropium des Cervix Parasitäre Erkrankungen

Missbildungen

IORBI.

672.	Atrophia	Atrophie	Atrophie	Atre
673.	Inflammatio	Inflammation	Entzündung	Infi
	a. Catarrhalis. Idem valet Leucorrhœa	Catarrhe. Syn. Leucorrhée	Catarrh. Syn. Weisser Fluss	Ca
	b. Gonorrhoica	I. Blenorrhagique	Gonorrhoische	Ι.

666. Distension.

a. With blood. Synonym, Hæmatometra.

b. With secretion. Synonym, Hydrometra.

c. With pus. Synonym, Pyometra.

667. Stricture.

a. Of the external os.

b. Of the internal os.

c. Of the canal. 668. Occlusion. Synonym, Atresia.

a. Of the external os.

b. Of the internal os.

c. Of the canal.

669. Fistula.

a. Utero-vesical.

b. Utero-intestinal.

670. Laceration or rupture.

a. Of the body of the uterus.

b. Of the cervix.

671. Ectropium of the cervix.

(35.) Parasitic disease.

Return cases of this kind according to the list at p. 284, et seq.

(54.) Malformations.

Return cases of this kind according to the list at pp. 297, 301.

DISEASES OF THE VAGINA.

672. Atrophy.

673. Inflammation.

a. Catarrhal.

b. Gonorrhœal.

675. Cicatrix aut habe-Cicatrice ou bride Narbe oder Band nula 676. Cystis Kyste Cyste Tumeurs non-ma-Gutartige Ge-(62.) Tumores non-maschwülste ligni lignes T. Fibroïde Fibro-musculäre a. Myofibroma. Idem valet Tumor fibrosus Geschwulst b. Polypus Polype Polyp c. Verruca Verrues Warzen Tumeurs malignes Bösartige Ge-(63.) Tumores maligni schwülste Syphilis (29.) Syphilis Syphilis Prolapsus Vorfall. Syn. Pro-677. Prolapsio laps Cystocèle Blasenbruch. Syn. a. Cystocele Cystocele Rectocèle Mastdarmbruch. b. Rectocele Syn. Rectocele Verschluss. 678. Occlusio. Idem Occlusion, ou Atrésie Syn. Atresie valet Atresia. Fistule 679. Fistula Fistel

Fistule vésico-va-

Uréthro-vaginale

Urétéro-vaginale

Fistule vaginale

recto-va-

ginale

Fistule

Lésions

ginale

a. Vesicam inter et vaginam

LATIN EQ.

674. Abscessus

- b. Urethram inter et vaginam
- c. Ureterem inter et vaginam
- d. Rectum inter et vaginam

e. In vagina

(40-48.) Lasiones

a. Laceratio (54.) Deformitates ingenitæ

> a. Vulvæ membrana impervia

680. Hypertrophia 681. Hæmorrhagia

Déchirure Vices de conformation

Imperforation de l'hymen

Undurchbohrtes Hymen

Blasen - Scheiden-

Harnröhren-Schei-

Harnleiter - Schei-

Mastdarm-Schei-

fistel

denfistel

denfistel

denfistel

Verletzungen

Zerreissung

Missbildungen

Scheiden Fistel

VULVÆ MORBI. Hypertrophie Hémorrhagie

Hypertrophie Hæmorrhagie Ipertrofia

Emorragia

ITALIAN Ascesso Cicatrice o briglia

Ciste Tumori non-mamaligni

Polipo Verruche Tumori maligni *

Sifilide Procidenza

Cistocele

Rettocele

Occlusione

Fistola Fistola vesicovaginale Fistola uretrovaginale Uretero-vaginale

> Fistola retto-vaginale Fistola vaginale

Lesioni

Lacerazione Vizi di conformazione

Imene imperforato

Fibro-muscolare

152

FRENCH

Abcès

GERMAN

Abscess

674.	*Abscess
675.	Cicatrix or band.
	Cyst. Non-malignant New Growth.
	a. Myo-fibroma. Synonym, Fibroid tumour. b. Polypus. c. Warts.
(63.)	Malignant New Growth. J
(29.)	Syphilis.
677.	Prolapse.
	a. Cystocele.
	b. Rectocele.
678.	Occlusion. Synonym, Atresia.
679.	Fistula.

a. Vesico-vaginal.

b. Urethro-vaginal.

c. Uretero-vaginal.

d. Recto-vaginal.

e. Vaginal (*i.e.*, communicating with some external surface).

(40-48.) Injuries.

Return such cases according to the list at p. 241.

a. Laceration.

(54.) Malformations.

Return such cases according to the list at pp. 297, 301.

a. Imperforate hymen.

DISEASES OF THE VULVA.

680. Hypertrophy. Note .- Specify the part.

681. Hæmorrhage.

^{*} When this affection is caused by gonorrhœa, the return should be made under the head of Gonorrhœa, No. 30, p. 11.

LATIN EQ.	FRENCH	GERMAN	ITALIAN
682. Labiorum œdema	Œdème des grandes lèvres	Oedem der grossen Schamlippen	Edema delle labbra
683. Inflammatio	Inflammation	Entzündung	Infiammazione
684. Abscessus	Abcès	Abscess	Ascesso
685. Ulcus	Ulcère	Geschwür	Ulcera
(25.) Phagedæna	Affection phagé- dénique	Phagedaenischer Zustand	Fagedena
686. Gangræna	Gangrène	Brand	Gangrena
(820.) Labiorum eczema	Eczéma des grandes lèvres	Eczem der grossen Schamlippen	Eczema delle labbra
687. Cystis	Kyste	Ċyste	Ciste
(62.) Tumores non ma- ligni	Tumeurs non-ma- lignes	Gutartige Ge- schwülste	Tumori non-ma- ligni
a. Urethræ tumor vasculosus	Tumeur vasculaire du méat urinaire	Erectile Ge- schwulst der Harnröhre	Tumore vascolare del meato ori- nario
b. Elephantiasis	Éléphantiasis	Elephantias is	Elefantiasi
c. Verrucæ	Verrues	Warzen	Verruche
d. Condyloma	Condylome	Condylom	Condiloma
(63.) Tumores maligni	Tumeurs malignes	Bösartige Ge- schwülste	Tumori maligni
a. Lupus	Lupus	Lupus	Lupus
(29.) Syphilis	Syphilis	Syphilis	Sifilide
(30.) Gonorrhæa	Gonorrhée	Tripper. Syn. Gonorrhöe	Gonorrea
688. Occlusio	Occlusion	Verschluss. Syn. Atresie	Occlusione
(316.) Thrombus	Thrombus	Thrombus	Trombosi
(313.) Varix	Varice	Varix	Varice
(40-48.) Lasiones	Lésions	Verletzungen	Lesioni
		-	
(54.) Deformitates in- genitæ	Vices de confor- mation	Missbildungen	Vizi di conforma- zione

.

682. Œdema of the labia.

683. Inflammation. Note.-Specify the part.

- 684. Abscess. Note.-Specify the part.
- 685. Ulcer.
- (25.) Phagedæna.
- 686. Gangrene.
- (820.) Eczema.
- 687. Cyst. Note.-Specify the part.

(62.) Non-malignant New Growth.

a. Vascular tumour of the meatus urinarius. Syn., Urethral caruncle.
b. Elephantiasis. Note.—Specify the part.

Return according to the list of tumours at p. 309, et seq.

a. Lupus.

*c. Warts.

*d. Condyloma. (63.) Malignant New Growth.

- (29.) Syphilis.
- (30.) Gonorrhæa.

688. Occlusion.

Note.—When congenital, to be referred to Malformations.

- (316.) Thrombus. Synonym, Hæmatoma.
- (313.) Varix.

(40-48.) Injuries.

Return such cases here according to the list at p. 241.

(54.) Malformations.

Return such cases here according to the list at p. 297.

^{*} When this affection is caused by gonorrhœa, the return should be made under the head of Gonorrhœa, No. 30, p. 11.

GENITALIUM MULIEBRIUM ACTIONUM NATURALIUM VITIA, ITEM VITIA SYMPTOMATICA.

	LATIN	Ed.	
689.	Ameno	rrhœ	a.
	Idem	valet	Men-
			prove-
	nienti	a	

(54.) a. Ex partium defectione ingenita

> b. Ex incrementi inopiâ sub ætatem puberem

- c. E suppressis in tempus menstruis
- d. Ex uteri superinvolutione aut atrophia
- e. Ex ovariorum atrophia

f. E causis generalibus, sive ad totum corpus pertinentibus

Menstrua non apparentia ex profluvii interclusione

690. Menstrua exilia

691. Menstrua ectopica

a. Vicaria

- b. E supplemento
- 692. Dysmenorrhœa. *Idem valet* Menstrua difficilia
- 693. Menorrhagia. Idem valet Menstrua immodica
- 694. Metrorrhagia. Idem valet Hæmorrhagia uterina

French Aménorrhée

Par vice de confor-

Par arrêt de déve-

suppression

loppement

temporaire

Par superinvolu-

de la matrice

Par atrophie des

Suite de causes

stitutionnelles

struction méca-

Menstruation in-

Menstruation sub-

générales ou con-

la-

ob-

ovaires

Menstruation

nique

suffisante

Menstruation

ectopique

stitutive

Dysmenorrhée

Ménorrhagie

uterine

Métrorrhagie. Syn.

Hémorrhagie

Supplémentaire

tente par

tion ou atrophie

mation

Par

Amenorrhöe

GERMAN

Von ursprünglichem Bildungsfehler

Von mangelhafter Entwickelung zur Zeit der Pubertät

Von temporärer-Unterdrückung

Von Superinvolution oder Atrophie des Uterus

Von Atrophie der Ovarien

Von allgemeinen oder constitutionellen Ursachen

Latente Menstruation von mechanischer Verstopfung

Spärliche Menstruation Ektopische Men-

struation Vicariirende Menstruation

Supplementäre

Dysmenorrhöe

Menorrhagie

Metrorrhagie. Syn. Uterinblutung Amenorrea

ITALIAN

Da conformazione difettosa primitiva

Da sviluppo mancante al tempo della pubertà

Da soppressione temporaria

Da sovra involuzione o atrofia dell'utero

Da atrofia delle ovaria

Da cause generali o costituzionale

Mestruazione latente da impedimento meccanico

Mestruazione insufficiente

Mestruazione etopica Mestruazione vi-

caria

Di supplemento

Dismenorrea

Menorragia

Metrorragia. Sin. Emorragia uterina

DISEASES OF THE GENERATIVE SYSTEM.

*FUNCTIONAL AND SYMPTOMATIC DISORDERS OF THE FEMALE ORGANS OF GENERATION.

689. Amenorrhoea. Synonym, Absent menstruation.

Varieties :

- (54.)
- a. From original defective formation. Note.—Specify the congenital defect under Malformations.
 - b. From want of development at the time of puberty.
 - c. From temporary suppression.

d. From superinvolution or atrophy of uterus.

e. From atrophy of ovaries.

f. From general or constitutional causes.

Latent menstruation (from mechanical obstruction). Note.—Return under Cause.

690. Scanty menstruation.

691. Ectopic menstruation.

a. Vicarious.

b. Supplementary.

692. Dysmenorrhoea. Synonym, Painful menstruation.

693. Menorrhagia. Synonym, Excessive menstruation.

694. Metrorrhagia. Synonym, Uterine hæmorrhage.

^{*} When the cause of any of the following conditions is known, the return should be made under the head of such cause, the local condition being also specified.

LATIN EQ.	FRENCH	GERMAN	ITALIAN
695. Leucorrhœa	Leucorrhée	Leucorrhöe	Leucorrea
(74.) Chlorosis	Chlorose. Syn. Pâles couleurs	Chlorose. Syn. Bleichsucht	Clorosi
696. Vaginismus	Vaginisme	Vaginismus	Vaginismo
697. Dyspareunia	Dyspareunie	Dyspareunia	Dispareunia
698. Sterilitas	Stérilité	Sterilität	Sterilità
699. Pruritus	Prurit	Pruritus	Prurito
(117.) Coccygodynia	Coccygodynie	Coccygodynie. Syn. Steissbeinschmerz	Coccigedinia

158

MALA GRAVIDIS INCIDENTIA.

709. Metritis	Hystérite. Syn. Métrite	Metritis	Metritide
701. Profluvium aquo- sum ex utero. <i>Idem valet</i> Hy- drorrhœa	Hydrorrhée	Hydrorrhöe	Idrorrea
702. Amnii hydrops	Hydropisie de l'amnios	Hydramnios	Idropisia dell' amnios
703. Hysteralgia, sive metralgia	Hystéralgie	Neuralgie der Ge- bärmutter	Isteralgia
704. Dolores et spasmi spurii, <i>sive</i> nothi	Crampes	Falsche Wehen und Krämpfe	Dolori spurii e' crampi
(673.) Vaginæ catarrhus	Catarrhe du vagin	Catarrh	Catarro della va- gina
705. Menstrua	Menstruation	Blutabgang	Mestrui
706. Hæmorrhagia	Hémorrhagie	Haemorrhagie	Emorragia
707. Uterus loco motus	Déplacements de l'utérus	Lageveränderun- gen	Dislogamenti dell' utero
a. Uterus pronus	Antéversion	Anteversion	Antiversione
b. Uterus resupina- tus	Rétroversion	Retroversion. Syn. Rückwärtsbie- gung	Retroversione
c. Uterus provolutus	Antéflexion	Anteflexion	Antiflessione
d. Uterus retroflexus	Rétroflexion	Retroflexion	Retroflessione
e. Uterus prolapsus	Prolapsus	Prolapsus. Syn. Vorfall	Prolasso
f. Hernia	Hernie	Hernie	Ernia

DISEASES OF THE GENERATIVE SYSTEM.

695. Leucorrhœa.

- (74.) Chlorosis. Synonym, Green sickness.
- 696. Vaginismus.
- 697. Dyspareunia.

698. Sterility.

699. Pruritus.

(117.) Coccygodynia.

AFFECTIONS CONNECTED WITH PREGNANCY.

In cases in which local disease or disorder of other than the generative organs is associated with pregnancy, the return should be made under the head of such local disease, the coexistence of pregnancy being stated.

700. Metritis.

701. Discharge of watery fluid from the uterus. Synonym, Hydrorrhœa.

702. Dropsy of the amnion. Synonym, Hydrops amnii.

703. Hysteralgia.

704. Spurious pains and cramp.

(673.) Catarrh of the vagina.

705. Menstruation.

706. Hæmorrhage.

- 707. Displacements of the uterus.
 - a. Anteversion.
 - b. Retroversion.
 - c. Anteflexion.
 - d. Retroflexion.
 - e. Prolapsus.
 - f. Hernia.

LATIN EQ.	FRENCH	German	ITALIAN
708. Uteri cervicis ex- tensio	Allongement hy- pertrophique du col	Verlängerung des Cervix	Ailungamento del collo dell'utero
(866.) Vulvæ pruritus	Prurit de la vulve	Pruritus der äus- seren Scham	Prurito della vulva
709. Abortus	Avortement	Abortus. Syn. Fehlgeburt	Aborto
710. Partus intempes- tivus	Accouchement prématuré	Frühgeburt	Travaglio prema- turo
711. Fœtus mortuus	Enfant mort-né	Todtgeborenes Kind	Nato morto
712. Extra uterum gestatio	Gestation extra- utérine	Extrauterin- schwanger- schaft	Gestazione extra uterina
a. in tubo	Tubaire	Tuben	Tubaria
b. in tubo et ovario	Tubo-ovarienne	Tubo-ovarial	Tubario-ovaria
c. in tubo et utero	Tubo-utérine	Tubo-uterin	Tubario-uterina
d. in ovario	Ovarienne	Ovarial	Ovaria
e. in peritonæo	Peritonéale	Abdominalschwan- gerschaft	Peritoneale
f. in utero deformi	Avec vice de con- formation de l'uterus	Schwangerschaft bei abnorm ge- bildetem Uterus	Nell' utero mal- conformato

MALA PARTURIENTIBUS INCIDENTIA.

713.	Uteri resolutio	A
714.	Uteri immodica distentio	D
	a. Ex amnii liquore immodico	
	b. Ex gestatione multiplici	
715.	Impedimenta cor- porea partui ob- stantia	0
	a. Os uteri occlusum	
	b. (1) Os uteri rigi- dum	
	(2) Vagina rigida	
	(3) Perineum rigi- dum	

Atonie de l'utérus Distension exagérée de l'utérus

Par excès du fluide de l'amnios

Par gestation multiple

Obstacle matériel à l'expulsion du fœtus

> Occlusion de l'orifice

> Rigidité de l'orifice

Rigidité du vagin

Rigidité du périnée

Atonie der Gebärmutter Uebermässige Ausdehnung der Gebärmutter Durch zu grosse

Menge des Fruchtwassers

Durch Zwillinge, Drillinge u. s. w.

Mechanisches Hinderniss bei der Austreibung des Foetus

> Durch Verschluss des Muttermundes

Durch Unnachgiebigkeit des Muttermundes

Durch Unnachgiebigkeit der Scheide

Durch Unnachgiebigkeit des Damms Atonia dell' utero

Soverchia distensione dell'utero

Da sovrabbondanza delle acque dell' amnios

Da gemelli, trigemelli, etc.

Impedimenti meccanici alla funzione dell'utero

> Da chiusura della bocca dell' utero

> Da rigidità della bocca dell' utero

> Da rigidità della vagina

Da rigidità del perineo 708. Elongation of cervix uteri.

- (866.) Pruritus vulva.
- 709. Abortion.
- 710. Premature labour. Synonym, Miscarriage.
- 711. Still-birth.
- 712. Ectopic gestation. Synonym, Extra-uterine gestation.
 - a. Tubal.
 - b. Tubo-ovarian.
 - c. Tubo-uterine.
 - d. Ovarian.
 - e. Peritoneal.
 - f. In abnormally formed uterus.

AFFECTIONS CONNECTED WITH PARTURITION.

713. Atony of the uterus.

714. Over-distension of the uterus.

a. From excess of liquor amnii.

b. " multiple gestation.

715. Mechanical obstacle to the expulsion of the foetus.

a. From occlusion of the os uteri.

b. " rigidity-

(1) of the os uteri.
 (2) " " vagina.
 (3) " " perineum.
 M

LATIN EQ. c. Uterus partim retroflexus d. Uteri cervix male collocata e. Cervicis uteri carcinoma f. Vaginæ carcinoma g. Vagina coarctata h. Cicatrix aut habenula in vagina i. Cystis vaginalis k. Vesica prolapsa 1. Vesicæ calculus m. Rectum intestinum distentum n. Rectum prolapsum o. Tumor V. 1. Uteri 2. Ovarii 3. Pelvis 4. Recti intestini 5. Vesicæ 6. Partium exteriorum p. Polypus q. Ossis coxarum fractura r. Exostosis 8. Cs coxarum distortum vel constrictum t. Loco motæ in pelvim lumborum vertebræ. Idem valet Spondylolisthesis u. Coccygis ankylosis v. Pelvis angusta

Rétroflexion partielle de la matrice Position anormale du col Carcinome du col Carcinome du vagin Étroitesse du vagin Cicatrice du vagin Kyste du vagin Prolapsus de la vessie Calcul dans la vessie Distension du rectum Prolapsus du rectum Tumeur de l'utérus de l'ovaire du basin du rectum de la vessie des parties externes Polype Fracture du bassin Exostose Rétrécissement ou difformité du bassin

Luxation des vertèbres lombaires sur le bassin. Syn. Spondylolisthesis Ankylose du coccyx

Etroitesse du bassin

GERMAN Partielle Retroflexion der Gebärmutter Abnorme Lage des Cervix Durch Krebs des Mutterhalses Krebs der Scheide Durch Enge der Scheide Durch Vernarbung oder Bandbildin der ung Scheide Durch Vaginalcyste Durch Vorfall der Blase Durch Stein in der Blase Durch Ausdehnung des Mastdarms Durch Vorfall des Mastdarms Durch Geschwulst der Gebärmutter des Eierstocks des Beckens des Mastdarms

der Blase

der äusseren

Durch Fractur des

Durch Verkrüm-

mung oder Verengerung

Leudenwirbel in

das Becken. Syn.

Ankylose

abnorme

des

Spondylolis-

des Steissbeins

Kleinheit

Beckens

des

der

Theile

Durch Polyp

Beckens

Beckens

Verrenkung

thesis

Durch

Durch

Durch Exostose

ITALIAN

Retroflessione parziale dell' utero

Positione anormale del collo dell' utero

Per cancro del collo dell' utero

Cancro della vagina Da strettezza della vagina

Da cicatrice o briglia nella vagina

Da cisti vaginale

Da prolasso della vescica Da calcolo nella

vescica

Da distensione del retto

Da prolasso del intestino retto Da tumore

uterino delle ovaja pelvico dell' intestino retto della vescica delle parti esterne Da polipo Da pelvi fratturata

Da esostosi Da pelvi distorta o ristretta

Vertebre lombari slogate nella pelvi. Sin. Spondylolistesia

Da coccige anchilotico

Da pelvi angusta

162

FRENCH

AFFECTIONS CONNECTED WITH PARTURITION.

163

с.	Fro	m partial retroflexion of the uterus.
d.	"	malposition of the cervix uteri.
e.	,,	cancer of the cervix uteri.
<i>f</i> . <i>g</i> .	,, ,,	cancer of the vagina. narrowness of the vagina.
h.	"	cicatrix or band in the vagina.
i.	.,	vaginal cyst.
k.	"	prolapsus of the bladder.
1.		stone in the bladder.
<i>m</i> .		distended rectum.
n.	"	prolapsus of the rectum.
0.	"	tumour. Varieties :
		1. Uterine.
		2. Ovarian. 3. Pelvic.
		4. of the rectum
		 of the bladder. of external parts.
p. q.		polypus. fractured pelvis.
r. 8.	" "	exostosis. distorted or contracted pelvis.
t.	"	dislocated lumbar vertebræ into pelvis. Synonym, Spondylolisthesis.
и.	"	ankylosed coccyx.
v.	,,	diminutive pelvis.

м 2

LATIN EQ.

- w. Uterus penitus in pronum versus pendente abdomine
- x. Fœtus prægrandis
- y. Fortus male collocatus
- z. Fœtus deformitas
- a. Fœtus morbo adauctus
- β. Fœtus mortuus
- y. Partus multiplex
- δ. Duo vel plures inter se involuti fœtus
- Membranarum fœtus crassitudo inusitata
- ζ. Funis brevitas inusitata
- η. Corpora adventitia in vagina
- 716. Hæmorrhagia
 - a. E secundis præviis. *Idem valet* Hæmorrhagia inevitabilis
 - b. E secundis casu separatis. *Idem valet* Hæmorrhagia fortuita
 - c. Ex cervicis uteri aut labii thrombo
- 717. Uteri diruptio aut laceratio
- 718. Vaginæ diruptio aut laceratio
- 719. Vulvæ diruptio aut laceratio
- 720. Vesicæ diruptio aut laceratio

FRENCH

- Antéversion totale de l'utérus, avec relâchement des parois abdominaux
- Volume exagéré du fœtus
- Position vicieuse du fœtus
- Formation vicieuse du fœtus

Volume excessif du fœtus par suite de maladie

- Mort du fœtus
- Pluralité de fœtus
- Entrelacement de deux ou plusieurs fœtus
- Par épaisseur anormale des membranes
- Par défaut de longueur normale du cordon
- Corps étrangers du vagin
- Hémorrhagie
 - Suite de placenta prævia, ou insertion près du col
 - Suite du détachement accidentel du placenta
 - Thrombus du col ou des grandes lèvres
- Rupture ou déchirure de l'utérus
- Rupture ou déchirure du vagin
- Rupture ou déchirure de la vulve
- Rupture ou déchirure de la vessie

GERMAN

Hochgradige Anteversion der Gebärmutter (mit Hängebauch)

- Durch abnorme Grösse des Foetus
- Durch abnorme Lage des Foetus
- Durch Missbildung des Foetus
- Durch Vergrösserung des Foetus in Folge von Krankheit
- Tod des Foetus
- Mehrfache Geburt
- Verschlingung von zwei oder mehr Foetusen
- Durch abnorme Dicke der Eihäute
- Durch abnorme Kürzedes Nabelstrangs
- Fremdkörper in der Scheide
- Haemorrhagie
- Durch Placenta praevia
- Durch zufällige Ablösung der Placenta
- Durch Thrombose des Cervix uteri oder des Labium
- Ruptur oder Zerreissung der Gebärmutter
- Ruptur oder Zerreissung der Scheide
- Ruptur oder Zerreissung der äusseren Scham
- Ruptur oder Zerreissung der Harnblase

ITALIAN

Antiversione estrema dell' utero

Da grandezza smoderata del feto

- Da cattiva posizione del feto
- Da vizio di formazione del feto
- Da aumento del feto per malattia

Morte del feto

- Pluralità di feti
- Due o piu feti intralciati
- Da grossezza insolita delle membrane
- Da cortezza insolita del funicolo
- Corpi estranei nella vagina
- Emorragia
 - Da placenta previa
 - Da distacco accidentale della placenta
 - Da trombo nel collo dell'utero o nelle grandi labbra
- Rottura e lacerazione dell' utero
- Rottura e lacerazione della vagina
- Rottura e lacerazione della vulva
- Rottura e lacerazione della vescica urinaria

AFFECTIONS CONNECTED WITH PARTURITION. 165

w. From extreme anteversion of the uterus (with pendulous abdomen).

- x. " excessive size of the foetus.
- y. " malposition of the foetus.

z. "	malformation of	of the	foetus.	Synonym,
	Monstrosity	of the	foetus.	

- a. " enlargement of the foctus from disease.
- 3. " death of the foetus.

γ. " plural births.

- δ. " entanglement of two or more fœtuses.
- ϵ . " unusual thickness of the foetal membranes.
- ζ. " unusual shortness of the funis.
- η . " foreign bodies in the vagina.

716. Hæmorrhage.

- a. From placenta prævia. Synonym, Unavoidable hæmorrhage.
- b. " accidental detachment of the placenta. Synonym, Accidental hæmorrhage.
- c. " thrombus of the cervix uteri or labium.
- 717. Rupture or laceration of the uterus.

718.	"	• • • •	vagina.
719.	"		vulva.
720.	.,		urinary bladder.

721. Perinei diruptio aut laceratio	Rup ru	
722. Secundarum reten- tio	Réte ce	
a. Ex uteri resolutione	Pa	
b. Ex contracto sine or- dine aut ad horo- logii similitudinem utero	Pa	
c. Præter naturam ad- hærentium	Pa	
723. Uterus inversus	Ren l'i	
(106.) Membrorum dis- tentio	Con E	
(711.) Fætus mortuus	Enf	

LATIN EQ.

(53.) Partus intempestivus

FRENCH	
pture ou déchi- rure du périnée	Ru
étention du pla- centa	Re
Par atonie de l'u- térus	1
Par contraction ir- régulière	1
Par adhérences anormales	1
enversement de l'utérus	In
onvulsions. Eclamosie	Co

Éclampsie Enfant mort-né Né avant terme

GERMAN
Ruptur oder Zer- reissung des Damms
Retention der Placenta
Durch Atonie der Gebärmutter
Durch unregel- mässige oder Sanduhr-Zusam- menziehung
Durch abnorme Adhaesionen
Inversion der Ge- bärmutter
Convulsionen
TodtgeborenesKind
Frühgeburt

ITALIAN

Rottura e lacerazione del perineo

Ritenzione della placenta

> Da atonia dell' utero

Da contrazioni irregolari o a guisa d'oriuolo a polvere

Da aderenze straordinarie

Inversione dell' utero

Convulsioni

Nato morto Parto prematuro

MALA PUERPERIS INCIDENTIA.

- 724. Hæmorrhagia post partum
- 725. Placentæ fragmentorum, membranæ, aut coaguli retentio

726. Lactantium febris

- (513.) Puerperarum peritonitis. Idem valet, Metroperitonitis
- (527.) P. lymphangitis

(28.) P. septicamia

(27.) P. pyæmia

Hémorrhagie après l'accouchement Rétention de fragments du placenta ou des membranes ou des caillots Fièvre de lait

Métro - péritonite. Syn. Péritonite puerpérale

> P. lymphangite P. septicémie P. pyohémie

Haemorrhagie nach der Geburt

Zurückhaltung von Placentarstücken,Eihautresten oder Blutgerinnseln

Milchfieber

Bauchfellentzündung. Metroperitonitis

> Lymphangitis Septicaemie Pyaemie

Emorragia dopo il parto

Ritenzione di frammenti della placenta, membrane, coagoli, etc.

Febbre del latte

Metro-peritonitide. Sin. Puerperale

> Limfangitide Setticemia Piemia

721. Rupture or laceration of the perineum.

722. Retention of the placenta.

a. From atony of the uterus.

b. " irregular or hour-glass contraction.

c. " preternatural adhesions

723. Inversion of the uterus.

(106.) Convulsions.

(711.) Still birth.

(53.) Premature birth.

AFFECTIONS CONSEQUENT ON PAR-TURITION.

724. Post-partum hæmorrhage.

725. Retention of placental fragments, membrane, or clots.

726. Milk fever.

(513.) Puerperal peritonitis.

(527.)	,,	lymphangitis.
(28.)	,,	septicamia.
(27.)	,,	pyæmia.

Note.—These affections are frequently included under the common term "puerperal fever," which has been expunged from this Nomenclature. See No. 28, p. 9.

LATIN EQ.	FRENCH	GERMAN	ITALIAN
727. Metritis	Métrite	Gebärmutterent- zündung. Me- tritis	Metrite
(311.) Phlebitis	Phlébite	Phlebitis	Flebitide
(316.) Thrombosis venosa	Thrombus veineux	Thrombose der venen	Trombosi venosa
(312.) Phlegmasia dolens	Phlegmasia alba dolens	Phlegmasia alba dolens	Flemmasia venosa
728. Phlegmone pelvica	Phlegmon pelvien	Zellgewebsent- zündung des Beckens	Cellulitide pelvica
729. Iliorum et pelvis abscessus	Abcès des fosses iliaques, et de la région pel- vienne	Abscess der Beckengegend	Ascesso iliaco e pelvico
730. Sphacelus	Sphacèle	Gangränescenz	Sfacelo
a. Uteri cervicis	du col utérin	des Mutterhalses	dell collo dell' utero
b. Vaginæ	du vagin	der Scheide	della vagina
c. Perinei	du périnée	des Damms	del perineo
d. Vesicæ	de la vessie	der Blase	della vescica
e. Recti intestini	du rectum	des Mastdarms	dell' intestino retto
(679.) Fistula	Fistule	Fistel	Fistola
a. Vesicam inter et vaginam	Vésico-vaginale	Blasen-Scheiden- fistel	Vesico-vaginale
b. Urethram inter et vaginam	Uréthro-vaginale	Harnröhren-Schei- denfistel	Uretero-vaginale
c. Ureterem inter et vaginam	Urétéro-vaginale	Harnleiter - Schei - denfistel	Uretro-vaginale
d. Fistula rectum in- ter et vaginam	Fistule recto-va- ginale	Mastdarm - Schei- denfistel	Fistola retto-vagi- nale
e. Vaginalis	Vaginale	Scheidenfistel	Vaginale
(735.) Mammæ inflam- matio	Inflammation du sein	Entzündung der Brustdrüse	Infiammazione delle mammelle
(736.) Mammæ abscessus	Abcès du sein	Abscess der Brustdrüse	Ascesso delle mam- melle
(134.) Puerperarum in- sania	Manie puerpérale	Mania puerperalis	Mania puerperale
(106.) Membrorum in puerperis dis- tentio. Idem valet Eclampsia	Convulsions puer- pérales. Syn. Éclampsie	Puerperal-Convul- sionen. Syn. Eclampsie	Convulsioni puer- perali. Sin. Eclampsia
(120.) Tetanus	Tétanos	Tetanus. Syn. Starrkrampf	Tetano

169

727. Metritis.

- (311.) Phlebitis.
- (316.) Venous thrombosis.
- (312.) Phlegmasia dolens.
- 728. Pelvic cellulitis.
- 729. Iliac and pelvic abscesses.
- 730. Sloughing *a.* of the cervix uteri.
 - b. of the vagina.
 - c. of the perineum.
 - d. of the bladder.
 - e. of the rectum.

(679.) Fistula.

a. Vesico-vaginal.

b. Urethro-vaginal.

c. Uretero-vaginal.

d. Recto-vaginal.

e. Vaginal (i.e., communicating with some external surface).

(735.) Inflammation of the breast. Synonym, Mastitis.

(736.) Abscess of the breast.

(134.) Puerperal insanity.

(106.) Convulsions.

(120.) Tetanus.

LATIN EQ.

731. Mors repentina post partum

> a. Ex concussu aut nervorum vi exinanita

(284, 308.) b. Ex coagulorum in corde arteriaque pulmonàli impactione

1. Embolus

2. Thrombosis

- (40.) c. Ex aëris in venas introitu,separatis secundis
- (83. d. Ex hæmorrhagia in cerebro

170

FRENCH Mort subite après l'accouchement

> Par secousse ou épuisement du système nerveux

Par logement de caillots dans le cœur et l'artère pulmonaire Embolie

Thrombose

Par entrée de l'air dans les veines, consécutive à la séparation du placenta

Par hémorrhagie cérébrale Plötzlicher Tod nach Entbindung Durch Collaps oder Erschütterung des Nervensystems Durch Gerinnsel im Herzen und in der Lungenarterie

GERMAN

Embolie Thrombose

Durch Eintritt von Luft in die Venen bei Ablösung der Placenta

Durch Gehirnblutung

ITALIAN

Morte repentina dopo il parto

> Da colpo o forza nervosa esausta

Da impacciamento di fibrina nel cuore e nell'arteria pulmonale Embolismo

- Trombosi
- Da entrata d'aria nelle vene

Da emorragia cerebrale

MAMMÆ MULIEBRIS MORBI.

732. Hypertrophia

V. a. Glandularis

b. Membranæ adiposæ aut cellulosæ

733. Atrophia
 V.
 Involutio senilis
 734. Hyperæmia

735. Inflammatio a. Acuta

- b. Chronica, sive longa
- 736. Abcessus

a. Extra glandulam

b. In glandula ipsa

c. Post glandulam

Hypertrophie

Glandulaire

du tissu graisseux ou connectif

Atrophie

Involution sénile Hyperémie Inflammation Aiguë Chronique Abcès Superficiel

> Dans la substance de la glande Post, ou Rétromammaire

der Drüsensubstanz des Fettes oder Bindegewebes Atrophie

Hypertrophie

Senile Involution

Hyperaemie

Entzündung

Acute

Chronische

Abscess

In dem subcutanen Gewebe vor der Brustdrüse

In der Drüsensubstanz Hinter der Brustdrüse Ipertrofia

Glandulare

del tissuto adiposo o cellulose

Atrofia

Involuzione senile

Iperemia

Infiammazione

Acuta

Cronica

Ascesso

In fronte della glandula

Nella sostanza della glandula Dietro la glandula 731. Sudden death after delivery.

a. From shock or nervous exhaustion.

(284, 308.) b. From impaction of coagula in the heart and pulmonary artery.

1. Embolism.

2. Thrombosis.

(40.) c. From entrance of air into veins (from separation of the placenta).
(83.) d. From cerebral hæmorrhage.

DISEASES OF THE FEMALE BREAST.

Register the diseases printed here in *Italics*, not under this heading, but at the place referred to in each instance by number.

732. Hypertrophy.

Varieties : a. Glandular.

b. Of fatty or connective tissue.

733. Atrophy.

Variety : Senile involution.

- 734. Hyperæmia.
- 735. Inflammation.
 - a. Acute.

b. Chronic.

736. Abscess.

a. Superficial to gland.

b. In substance of gland.

c. Behind gland.

Lower Ro	Enner	Constant	Tauran
LATIN EQ. 737. Fistula	FRENCH Fistule	German Fistel	ITALIAN Seno
738. Papilla scissa	Gerçures du ma- melon	Excoriation der Warzen. Syn. Wunde Warzen	Capezzolo fesso
739. Papilla ulcerata	Ulcération du ma- melon	Geschwüre der Warzen	Capezzolo ulcerato
(820.) Eczema	Eczéma	Eczem	Eczema
740. Cystis	Kyste	Cyste	Ciste
(62.) Tumores non ma- ligni	Tumeurs non-ma- lignes	Gutartige Ge- schwülste	Tumori non-ma- ligni
a. Mammarum tumor chronicus, sive lon- gus. Idem valet, Tumor adenoïdes.	Hypertrophie du sein. Syn. Tumeur aden- oïde	Chronische Brus- teldrüsenge- schwulst. Syn. Adenoidge- schwulst	Tumore delle mam melle cronico Sin. Tumore adenoïde
(63.) Tumores maligni	Tumeurs malignes	Bösartige . Ge- schwülste	Tumori maligni
(29.) Syphilis	Syphilis	Syphilis	Sifilide
741. Papilla depressa	Rétraction du ma- melon	Tiefliegende Brustwarzen	Capezzolo de presso
(35.) Morbus parasiticus	Maladie parasi- taire	Parasitäre Er- krankungen	Malattia paras sitica
(54.) Deformitates in- genitæ	Vices de conforma- tion	Missbildungen	Vizi di conforma zione
a. Mammarum aut papillarum plus justo numerus	Nombre excessif de seins ou de ma- melons	Ueberzählige Brustdrüsen oder Warzen	Numero excessive di mammelle di capezzoli
b. Mammarum aut papillarum minus justo numerus	Absence partielle ou complète de seins ou de ma- melons	Mangel einer Brustdrüse oder Warze	Numero deficient di mammelle o capezzoli
742. Galactorrhœa, sive lactis profluvium	Galactorthée	Galactorrhöe	Galattorrea
743. Lactis inopia	Absence de lait	Agalactie	Deficienza di latte
(114.) Hyperæsthesia	Hyperesthésie	Hyperaesthesie	Iperestesia
(117.) Mastodynia, sive mammarum dolor. Idem valet Neu- ralgia	Mastodynie. Syn. Névralgie du sein	Mastodynie. Syn. Neuralgie	Mastodinia

MAMMILLÆ VIRILIS MORBI.

744. Hypertrophia 745. Inflammatio Hypertrophie Inflammation Hypertrophie Entzündung Ipertrofia Infiammazione 737. Sinus.

738. Chapped nipple.

739. Ulcerated nipple.

- (820.) Eczema.
- 740. Cyst.

(62.) Non-malignant New Growth.

a. Chronic mammary tumour. Synonym, Adenoid tumour. Return according to the list of tumours at pp. 311 and 313.

- (63.) Malignant New Growth.
- (29.) Syphilis.
- 741. Depressed nipple.
- (35.) Parasitic disease. Return cases of this class according to the list at p. 284, et seq.
- (54.) Malformations. Return cases of this class according to the list at p. 303.

a. Excessive number of breasts or nipples.

b. Deficient number of breasts or nipples.

- 742. Galactorrhœa.
- 743. Deficiency of milk.
- (114.) *Hyperæsthesia.
- 117.) *Mastodynia. Synonym, Neuralgia.

DISEASES OF THE MALE BREAST.

Register the diseases here printed in *Italics*, not under this heading, but at the place referred to in each instance by number,

744. Hypertrophy.

745. Inflammation.

* When the cause of this affection is known, the return should be made under the head of such cause, the local condition being also specified.

LATIN EQ.	FRENCH	GERMAN	ITALIAN
746. Cystis	Kyste	Cyste	Ciste
(62.) Tumores non ma- ligni	Tumeurs non-ma- lignes	Gutartige Ge- schwülste	Tumori non-ma- ligni
(63.) Tumores maligni	Tumeurs malignes	Bösartige Ge- schwülste	Tumori maligni

ORGANORUM CORPUS MOVENTIUM MORBI.

OSSIUM (PRÆTER SPINAM) MORBI.

747. Hypertrophia

Hypertrophie

Hypertrophie

V.-Concentrica V.-Eccentrica. Idem valet Osteoporosis 748. Atrophia 749. Inflammatio a. Ostitis

> V.-Ostitis deformans b. Periostitis

- 1. Circumscripta. *Idem valet* Ossium nodi
- 2. Periostitis diffusa. Idem valet Abscessus periostei acutus
- c. Osteomyelitis
- d. Perichondritis

750. Abscessus chronicus, sive longus

751. Caries

752. Necrosis

V.-a. Centralis b. Intra-ossa

- 753. Ossium mollities. Idem valet Osteomalacia
- 754. Degeneratio adiposa

Concentrique Eccentrique. Syn. Ostéoporose Atrophie Inflammation

Ostéite déformante

Ostéite

Périostite Nodosité

Périostite diffuse. Syn. Périostite suraiguë

Ostéo-myélite Périchondrite

Abcès chronique

Carie Nécrose

> Centrale Intra-osseuse

Ostéo-malacie

Dégénérescence graisseuse Concentrische Excentrische

Atrophie Entzündung Knochenentzündung

Osteitis deformans Knochenhautentzündung Nodi

Diffuse Periostitis

Osteomyelitis Perichondritis Chronischer Abscess

Knochenfrass Nekrose

Centrale Innerhalb der Knochensubstanz Osteomalacie

Fettige Entartung

Ipertrofia

Concentrica Eccentrica. Sin. Osteoporosi Atrofia

Infiammazione Osteitide

Osteitide deformante Periostitide

Nodi

Periostitide diffusa. Sin. Ascesso periosteale acuto Osteo-mielitide Pericondritide Ascesso cronico

Carie Necrosi

> Centrale Intra-ossea

Rammollimento delle ossa

Degenerazione grassosa 746. Cyst.

(62.) Non-malignant New Growth.

(63.) Malignant New Growth.

Return according to the list of tumours at p. 307.

DISEASES OF THE ORGANS OF LOCO-MOTION.

Register the diseases printed here in *Italics*, not under this heading, but at the place referred to in each instance by number.

*DISEASES OF BONES (EXCLUSIVE OF THE SPINE).

Note.—In all cases the bone affected must be specified.

747. Hypertrophy.

Varieties : Concentric. Eccentric. Synonym, Osteoporosis.

748. Atrophy.

749. Inflammation.

a. Osteitis or Ostitis.
 Variety:
 Osteitis deformans.
 b. Periostitis.

1. Circumscribed. Synonym, Node.

- Diffuse. Synonym, Acute periosteal abscess.
- c. Osteo-myelitis.
- d. Perichondritis.
- 750. Chronic abscess.
- 751. Caries.
- 752. Necrosis.

Variety :

- a. Central.
- h. Intra-osseous.

753. Mollities ossium. Synonym, Osteo-malacia.

754. Fatty degeneration.

* Diseases of the cartilages of the ribs must be returned here.

LATIN EQ.	FRENCH	German	ITALIAN
755. Costarum cartila- ginum ossificatio	Ossification des cartilages cos- taux	Verknöcherung der Rippen- knorpel	Ossificazione delle cartilagini cos- tali
(59.) Deposita podagrica	Dépôt goutteux	Gichtische Abla- gerungen	Depositi gottosi
756. Cystis	Kyste	Cyste	Ciste
(62.) Tumores non ma- ligni	Tumeurs non-ma- lignes	Gutartige Ge- schwülste	Tumori non-ma- ligni
(63.) Tumores maligni	Tumeurs malignes	Bösartige Ge- schwülste	Tumori maligni
(64.) Tuberculum	Tubercule	Tuberkel	Tubercolo
(29.) Syphilis	Syphilis	Syphilis	Sifilide
(66.) Rachitis	Rachitisme	Rhachitis	Rachitide
757. Fractura spontanea	Fracture sponta- née	Spontane Fractur	Frattura spon- tanea
758. Fractura non- coiens, aut arti- culus nothus	Fracture non-ré- unie, ou fausse articulation	Unvereinig te Fractur oder falsches Gelenk	Frattura non- unita, o falsa articolazione
(35.) Morbus parasiticus	Maladie parasi- taire	Parasitāre Erkran- kungen	Malattia parassi- tica
(54.) Deformitates in- genitæ	Vices de confor- mation	Missbildungen	Vizi di conforma- zione
(40-48.) Lasiones	Blessures	Verletzungen	Lesioni

ARTICULORUM (PRÆTER SPINAM) MORBI.

759.	Articuli hydrops	Hydrarthrose	Gelenkwasser- sucht	Idropisi artico
760.	Inflammatio. Idem valet Arthritis	Inflammation. Syn. Arthrite	Entzündung	Infiamm
	1. Synovitis	Synovite	Synovitis	Sinovit
	a. Acuta	Aiguë	Acute	Acut
	b. Chronica, sive longa	Chronique	Chronische	Cron
	V.—1. Membranæ synovialis in pul- pam degeneratio	Arthrite fo gueuse	on- Fungöse Ent- artung der Synovial- membran	

sia de colazioni delle nazione

itide

ta nica

Degenerazione polposa del-la membra: a sinoviale

755. Ossification of cartilages of ribs.

(59.) Gouty deposit.

756. Cyst.

(62.) Non-malignant New Growth.

(63.) Malignant New Growth. [list of tumours at p. 307.

- (64.) Tubercle.
- (29.) Syphilis.

(66.) Rickets.

757. Spontaneous fracture.

758. Un-united fracture, or false joint.

(35.) Parasitic disease. Return such cases according to the list at p. 284, et seq.
(54.) Malformations. Return such cases according to the list at p. 293, et seq.

(40-48.) Injuries.

Return such cases according to the list at p. 225, et seq.

DISEASES OF JOINTS (EXCLUSIVE OF THE SPINE).

Note.-In all cases the joint affected is to be stated.

759. Dropsy. Synonym, Hydrops articuli.

760. *Inflammation. Synonym, Arthritis.

1. Synovitis.

Varieties :

a. Acute:

b. Chronic.

1. Pulpy degeneration of synovial membrane.

177

Return according to the

^{*} When the cause of this affection has been ascertained, the case should be returned under the head of the primary disease, the secondary affection being also specified.

		178		
	LATIN EO.	FRENCH	German	ITALIAN
	Abscessus	Abcès	Abscess	Ascesso
(27.)	a. Abscessus pyæmicus	Abcès pyohémique	Pyaemischer Ab- scess	Ascesso piemico
762.	Cartilaginis ulcera- tio	Ulcération des cartilages	Ulceration des Knorpels	Ulcerazione della cartilagine
763.	Ankylosis	Ankylose	Ankylose	Ancilosi
	a. Ossea	Osseuse	Knöcherne	Ossea
	b. Fibrosa	Fibreuse	Fibröse	Fibrosa
	c. Spuria, sive notha	Fausse	Falsche	Falsa
764.	Deformitas ex an- kylosi	Difformité suite d'ankylose	Deformität durch Ankylose	Deformità da ancilosi
(59.)	Deposita podagrica	Dépôt goutteux (tophus)	Gichtische Abla- gerungen	Deposito gottoso
(59.)	Inflammatio syno- vialis podagrica	Inflammation gout- teuse	Gichtische Entzün- dung	Sinovitide gottosa
(58.)	Rheumatismus	Rhumatisme	Rheumatismus	Reumatismo
(30.)	Rheumatismus gonorrhoïcus	Rhumatisme blen- norrhagique	Gonorrhoische Rheumatismus	Reumatismo go- norroico
(60.)	Osteoarthritis chro- nica, sive longa. Idem valet Ar- thritis rheumatica chronica, sivelonga	Arthrite rhuma- tismale chro- nique, rhuma- tisme noueux	Chronische Osteo- arthritis. Syn. Arthritis defor- mans	Osteo-artritide cronica
	a. Coxæ malum senile	Coxalgie sénile	Malum coxae senile	Malattia del coccige senile
	b. Digitorum nodi	Nodosités des doigts	Auftreibungen an den Gelenkenden der Finger	Nodi delle dita
(89.)	Charcotii morbus	Maladie de Charcet	Charcot'sches Ge- lenkleiden	Malattia del Char- cot
765.	Cartilaginis et summorum os- sium articula- rium degeneratio	Dégénérescence des cartilages et des surfaces articulaires des os	Entartung des Knorpels und der Gelenk- flüchen der Knochen	Degenerazione della cartilagine e delle estre- mità articolari delle ossa
(62.)	Tumores non ma- ligni	Tumeurs non-ma- lignes	Gutartige Ge- schwülste	Tumori non-ma- ligni
(63.)	Tumores maligni	Tumeurs malignes	Bösartige Ge- schwülste	Tumori maligni
(65.)	Struma	Maladie scrofu- leuse	Scrophulöse Affection	Malattia scrofo- losa
	a. Coxæ morbus	Coxalgie	Morbus coxae	Coxalgia
766.	Corpus liberum	Corps libres	Freie Gelenkkör- per. Syn. Gelenkmaüse	Corpi cartilagi- nosi liberi
	a. Cartilago libera	Cartilages acciden- tels	Frei bewegliche Knorpel	Cartilagine liberi

DISEASES OF THE ORGANS OF LOCOMOTION.

179

761 Abscess. Synonym, Suppurative arthritis.

(27.) a. Pyæmic abscess.

762. Ulceration of cartilage.

763. Ankylosis.

Varieties :

- a. Bony.
- b. Fibrous.
- c. Spurious.
- 764. Deformity from ankylosis.
- (59.) Gouty deposit.
- (59.) Gouty inflammation.
- (58.) Rheumatism.
- (30.) Gonorrhæal arthritis. Synonym, Gonorrhæal rheumatism.
- (60.) Chronic osteo-arthritis. Synonym, Chronic rheumatic arthritis.
 - a. Malum coxæ senile.
 - b. Digitorum nodi.
- (89.) Charcot's disease.

Return under Locomotor ataxy, p. 23

- 765. Degeneration of cartilage, and of the articular surfaces of bones.
- (62.) Non-malignant New Growth.

Return according to the list of tumours at p.307.

- (63.) Malignant New Growth.
- (65.) Scrofulous disease.

a. Morbus coxæ.

766. Loose body.

a. Loose cartilage.

N 2

	180		
LATIN EQ.	FRENCH	German	ITALIAN
767. Cartilago articu- laris loco mota	Déplacement du cartilage articu- laire	Dislocation des Gelenkknorpels	Dislogamento del- la cartilagine articolare
768. Ligamentorum re- solutio	Relâchement des ligaments	Erschlaffung der Bänder	Rilassamento de' ligamenti
769. Genua introrsum flexa. <i>Idem valet</i> Genu valgum	Genou cagneux. Syn. Genu val- gum	Nach innen ge- krümmte Beine	Gambe storte all' interno
770. Genua arcuata. <i>Idem valet</i> Genu varum	Genou convexe en dehors. Syn. Genu varum	Säbelbeine	Gambe storte all' esterno
771. Articuli perforati	Perforation des articulations	Perforation der Gelenke	Perforazione delle articolazioni
(40-48.) Læsiones	Lésions	Verletzungen	Lesioni
(117.) Articulorum neu- ralgia	Névralgie	Neuralgie der Ge- lenke	Nevralgia artico- lare
	Spinæ Me	ORBI.	
772. Atrophia, item ex compressione ab- sorptio	Atrophie, y com- prise la résorp- tion suite de compression	Atrophie mit Ein- schluss des Schwundes durch Druck	Atrofia, inchiuso assorbimento in seguito a pres- sione
(60.) Osteoarthritis chro- nica, sive longa	Arthrite rhuma- tismale chro- nique	Chronische osteo- arthritis	Osteo-artritide cronica
773. Abscessus pso- adici, lumbares, post pharyngem, aliique	Abcès du psoas, abcès lombaire, rétropharyngien et autres	Psoas-, lumbar-, Retropharyn- geal-,und andere Abscesse	Ascesso del psoas, lumbare, retro- faringeale ed altri
774. Ligamentorum et cartilaginum ul- ceratio	Ulcération des ligaments et cartilages	Ulceration der Bänder und Knorpel	Ulcerazione dei li- gamenti e delle cartilagini
775. Caries et necrosis	Carie et nécrose	Caries und Ne- krose	Carie e necrosi
776. Curvatura angu- laris. <i>Idem valet</i> Pottii morbus	Courbure angu- laire. Syn. Mal de Pott	Anguläre Ver- krümmung. Syn. Pott'sches Uebel	Curvezza ango- lare. Sin. Malat- tia del Pott
777 Competence and	0 1 1 1 1	C1 1:	0. 1

- laris. *Idem valet* Pottii morbus 777. Curvatura extrans-
- verso. Idem va-let Skoliosis

Courbure latérale. Syn. Scoliose

Skoliose

Scoliosi

DISEASES OF THE ORGANS OF LOCOMOTION. 181

767.	Dislocation of articular cartilage.
768.	Relaxation of ligaments.
769.	*Knock-knee, or in-knee. Synonym, Genu valgum.
770.	*Bow-leg, or out-knee. Synonym, Genu varum.
771.	Perforation of joints. Note.—This refers to perforation by disease, and in returning it the original affection should be stated.
(40-4	18.) Injuries. Return such cases according to the list at p. 229, et seq.
(117.)) †Neuralgia of joints.
	DISEASES OF THE SPINE.
	State the region or vertebra affected.

772. Atrophy, including absorption from pressure.

(60.) Chronic osteo-arthritis. Synonym, Chronic rheumatic arthritis.

773. Psoas, lumbar, post-pharyngeal, and other abscesses.

774. Ulceration of ligaments and cartilages.

775. †Caries and necrosis.

776. Angular curvature. Synonym, Pott's disease.

777. Lateral curvature. Synonym, Skoliosis.

^{*} When this deformity is congenital, it must be returned under Malformations, pp. 15, 305.

[†] When the cause of this affection has been ascertained, the case should be returned under the head of the primary disease, the secondary affection being also specified.

	182		
LATIN EQ.	FRENCH	GERMAN	ITALIAN
778. Curvatura in dor- sum. <i>Idem valet</i> Kyphosis	Courbure en ar- rière. Syn. Cy- phose	Kyphose	Cifosi
779. Curvatura in fron- tem. <i>Idem valet</i> Lordosis	Courbure en avant. Syn. Lor- dose	Lordose	Lordosi
(66.) Curvatura rachi- tica	Courbure rachiti- que	Rhachitische Ver- krümmung	Curvatura rachi- tica
780. Luxatio, sive loco motus	Luxation	Dislocation	Deviazione
781. Ankylosis	Ankylose	Ankylose	Ancilosi
(62.) Tumores non ma- ligni	Tumeurs non-ma- lignes	Gutartige Ge- schwülste	Tumori non-ma- ligni
(63.) Tumores maligni	Tumeurs malignes	Bösartige Ge- schwülste	Tumori maligni
782. Fractura spon- tanea	Fracture spon- tanée	Spontane Fractur	Frattura spon- tanea
(35.) Morbus parasiticus	Maladie para- sitaire	Parasitäre Er- krankungen	Malattia parassi- tica
(54.) Deformitates in- genitæ	Vices de conforma- tion	Missbildungen	Vizi di conforma- zione
a. Spina bifida	Spina bifida	Spina bifida	Spina bifida
(40-48.) Lasiones	Lésions	Verletzungen	Lesioni

MUSCULORUM MORBI.

	783.	Hypertrophia
1	784.	Atrophia
	785.	Inflammatio
	786.	Abscessus
	787.	Gangræna
	788.	Degeneratio adi- posa
	789.	Infiltratio adiposa
	790.	Degeneratiofibrosa

Hypertrophie
Atrophie
Inflammation
Abcès
Gangrène
Dégénérescence graisseuse
Infiltration grais seuse
Dégénérescence fibroïde

Hypertropie	
Atrophie	
Entzündung	
Abscess	
Brand	
Fettige Entartung	
Fettige Infiltra- tion	
Fibröse Entartung	

Ipertrofia Atrofia Infiammazione Ascesso Gangrena Degenerazione grassosa Infiltramento grassoso Degenerazione fibrosa

DISEASES OF THE ORGANS OF LOCOMOTION.

778. Posterior curvature. Synonym, Kyphosis.

779. Anterior curvature. Synonym, Lordosis.

(66.) Rickety curvature.

780. Dislocation.

781. Ankylosis. Synonym, Synostosis.

(62.) Non-malignant New Growth. Return according to the list of tumours at p. 307. (63.) Malignant New Growth.

782. *Spontaneous fracture. (Specify the cause.)

(35.) Parasitic disease. Return such cases according to the list at p. 284, et seq.

(54.) Malformations. Return such cases according to the list at pp. 301, 305.

a. Spina bifida.

State the nature of the contents of the projecting sac.

(40-48.) Injuries.

Return such cases according to the list at p. 237.

DISEASES OF THE MUSCLES.

Note .- In all cases the affected muscle or muscles should be stated.

783. Hypertrophy.

- 784. Atrophy.
- 785. Inflammation.
- 786. Abscess.
- 787. Gangrene.
- 788. Fatty degeneration.

789. Fatty infiltration.

Fibroid degeneration. 790.

^{*} When the cause of this affection has been ascertained, the case should be returned under the head of the primary disease, the secondary affection being also specified.

	184		
LATIN EQ.	FRENCH	German	ITALIAN
791. Ossificatio, sive in calcem conversio	Ossification	Verknöcherung	Ossificazione
792. Cystis	Kyste	Cyste	Ciste
(62.) Tumores non ma- ligni	Tumeurs non-ma- malignes	Gutartige Ge- schwülste	Tumori non-ma- ligni
a. Tumor spongiosus	Tumeur érectile	Erectile Ge- schwulst	Tumore erettile
(63.) Tumores maligni	Tumeurs malignes	Bösartige Ge- schwülste	Tumori maligni
(29.) Morbus syphiliticus	Maladie syphiliti- que	Syphilitische Er- krankung	Malattia sifilitica
793. Contractio	Contracture	Contractur	Contrazione
794. Diruptio spon- tanea	Rupture spon- tanée	Spontane Zerreis- sung	Rottura spontanea
(35–36.) Morbus parasi- ticus	Maladie parasi- taire	Parasitäre Er- krankungen	Malattia parassi- tica
a. Trichinosis	Trichinose	Trichinenkrank- heit	Trichinosi
(40-48.) Lasiones	Lésions	Verletzungen	Lesioni
in the second			
(109.) Spasmus	Spasme	Krampf	Spasmo
(92.) Paralysis	Paralysie	Lähmung	Paralisi
795. Virium defectio	Epuisement	Erschöpfung	Esaurimento
TE	NDINUM ET FASC	MORBI.	
796. Inflammatio	Inflammation	Entzündung	Infiammazione
797. Tendo adhærens	Adhérence des tendons	Adhaesion der Sehnen	Aderenze de' ten- dini
798. Tendinum et fas- ciarum coarc- tatio	Retraction des tendons et des aponévroses	Contraction der Sehnen und Fascien	Contrazione de' tendini e fascie
799. Arcus palmaris contractus. Syn. Dupuytrenii con- tractio	Retraction de l'aponévrose palmaire	Contraction der Palmarfascie. Syn. Dupuy- tren'sche Con- traction	Contrazione delle aponevrosi
(62.) Tumores non ma- ligni	Tumeurs non-ma- lignes	Gutartige Ge- schwülste	Tumori non-ma- ligni
(63.) Tumores maligni	Tumeurs malignes	Bösartige Ge- schwülste	Tumori maligni

DISEASES OF THE ORGANS OF LOCOMOTION.

- 791. Ossification.
- 792. Cyst.
- (62.) Non-malignant New Growth.

a. Erectile tumour.

Return according to the list of tumours at p.307.

(63.) Malignant New Growth.

- (29.) Syphilitic disease.
- 793. Contracture.
- 794. Spontaneous rupture.
- (35-36.) Parasitic disease. Return such cases according to the list at p. 284, et seq. a. Trichinosis.
- (40-48.) Injuries.

Return such cases according to the list at p. 223.

- (109.) *Spasm. Synonym, Cramp.
- (92.) *Paralysis.
- 795. *Exhaustion.

DISEASES OF TENDONS AND FASCIÆ.

- 796. Inflammation.
- 797. Adhesion of tendons.

798. Contraction of tendons and fasciæ.

799. Contracted palmar fascia. Synonym, Dupuytren's contraction.

(62.) Non-malignant New Growth.

(63.) Malignant New Growth.

Return according to the list of tumours at p. 307.

* When the cause of this affection has been ascertained, the case should be returned under the head of the primary disease, the secondary affection being also specified.

LATIN EQ.	FRENCH	GERMAN	ITALIAN	
800. Manus curta	Main-bot	Klumphand	Mano torta	
801. Talipes	Pied-bot	Klumpfuss	Piede torto	
a. Varus	Varus	Talipes varus	Talipes varo	
b. Valgus	Valgus	" valgus	" valgo	
c. Equinus	Pied équin	" equinus	" equino	
d. Calcaneus	Calcaneus	,, calcaneus	,, calcaneo	
e. Equinovarus	Equin-varus	,, equino- varus	" equino- varo	
f. Equinovalgus	Equin-valgus	,, equino- valgus.	,, equino- valgo	
802. Pes planus. Idem valet Valgus spurius	Pied-plat	Plattfuss	Piede plano. Sin. Valgo spuiro	
803. Diruptio spon- tanea	Rupture spon- tanée	Spontane Zerreis- sung	Rottura spon- tanea	
(40-48.) Lasiones	Lésions	Verletzungen	Lesioni	

BURSARUM ET TENDINUM THECARUM, MORBI.

804. Bursæ inflammatio. <i>Idem valet</i> . Bur- sitis	Inflammation des bourses mu- queuses	Schleimbeutelent- zündung. Syn. Bursitis	Infiammazione
a. Acuta	Aiguë	Acute	Acuta
b. Chronica vel longa	Chronique	Chronische	Cronica
V.—Patellæ bursa amplificata	Hygroma du genou	Hygrom der Bursa patellae. Syn. Erguss in die Bursa pa- tellae	Igroma del ginoc- chio
805. Bursæ abscessus	Abcès des bourses muqueuses	Abscess der Bursa	Ascesso delle borse
806. Thecarum ab- scessus	Abcès des gaînes tendineuses	Sehnenscheiden- abscess	Ascesso delle va- gine dei tendine
807. Bunion	Oignon	Bunion	Bunione
808. Ganglion	Ganglion	Ganglion	Ganglio
a. Ganglion palmare diffusum	Ganglion palmaire diffus	Diffuses Ganglion palmare	Ganglio palmare diffuso
809. Bursæ tumor	Tumeur des bourses mu- queuses	Geschwulst der Bursa	Tumore delle borse

DISEASES OF THE ORGANS OF LOCOMOTION.

187

- 800. *Club-hand.
- 801. *Club-foot.

a.	Talipes	varus.
ь.	,,	valgus.
с.	,,	equinus.
d.	,,	calcaneus.
e.	"	equino-varus.
f.	"	equino-valgus.

802. Flat-foot. Synonym, Spurious valgus.

803. Spontaneous rupture.

(40-48.) Injuries.

Return such cases according to the list at p. 223.

DISEASES OF BURSÆ AND SHEATHS OF TENDONS.

804. Inflamed bursa. Synonym, Bursitis.

a. Acute. b. Chronic. Variety : Housemaid's knee.

805. Bursal abscess.

806. Thecal abscess.

- 807. Bunion.
- 808. Ganglion.

a. Diffused palmar ganglion.

809. Bursal tumour.

^{*} When these deformities are congenital, they must be returned under Malformations, pp. 15, 305.

TELÆ CONNEXIVÆ MORBI.

LATIN EQ.	FRENCH	German	ITALIAN
810. Hæmorrhagia	Hémorrhagie	Haemorrhagie	Emorragia
810A. Œdema	Œdème	Oedem	Edema
811. Inflammatio. Idem valet Cellulitis	Inflammation. Syn. Cellulite	Entzündung. Syn. Cellulitis	Infiammazione. Sin. Cellulite

812. Abscessus 813. Sphacelus (852) Furunculus (853) Carbunculus. Idem valet Anthrax (26.) Erysipelas phlegmonodes (62.) Tumores non maligni (63.) Tumores maligni 814. Emphysema 815. Obesitas 35-36.) Morbus parasi-

ticus

(40.) Corpora adventitia

Sphacèle Clou ou furoncle Anthrax Erysipèle phlegmoneux Tumeurs non-malignes Tumeurs malignes

Abcès

Emphysème Obésité Maladie parasitaire

Abscess Brand Furunkel Carbunkel. Syn. Anthrax Phlegmone Gutartige Geschwülste Ge-Bösartige schwülste Emphysem Fettsucht Parasitäre Erkrankungen

Sfacelo Foruncolo Antrace Erisipola flemmonosa Tumori non-maligni

Ascesso

Tumori maligni

Emfisema Obesità Malattia parassitica

Corps étrangers

Fremde Substanzen

Corpi estranei

CUTIS MORBI.

(26.) <i>Ei</i> 816. Ei	ythen	as. na, sub quo ne compre- intur—	<i>Érysipèle</i> Érythèm compre	ie ce mot	<i>Erysipela</i> Erythema		<i>Risipola</i> Eritema	
a. 1	Ervther	na leve	Eryther	na leve	Erythen	na leve	Eritem	a lieve
ь.	"	margi- natum	"	margi- natum	"	margi- natum	"	marginato
c.	"	papulatum	23	papula- tum	33	papula- tum	**	papulato
d.	"	nodosum	- ,,	nodosum	33	nodo- sum	11	nodoso
е.	.,,	iris	,,	iris	,,	iris	"	iride

DISEASES OF THE CONNECTIVE TISSUE.

Register the diseases printed here in Italics, not under this heading, but at the place referred to in each instance by number.

*Hæmorrhage. 810.

810A. Œdema.

811. Inflammation. Synonym, Cellulitis.

Note.-It is desirable that the use of this term, which is founded on an obsolete physiological terminology, should be discontinued.

812. Abscess.

813. Slough.

(852.) Boil.

(853.) Carbuncle. Synonym, Anthrax.

(26.) Phlegmonous erysipelas.

(63.) Malignant New Growth.

814. *Emphysema.

Undue formation of fat. Synonym, Obesity. 815.

(35-36.) Parasitic disease.

Return cases of this class according to list at p. 284, et seq.

(40.) Foreign substances.

Return such cases under Injuries, p. 223.

DISEASES OF THE SKIN.

Register the diseases printed here in Italics, not under this heading, but at the place referred to in each instance by number.

Note .- Where the disease is local, its situation should be specified.

(26.) Erysipelas.

816. Erythema, including-

a. leve.

b. marginatum,

c. papulatum,

d. nodosum.

e. iris.

(62.) Non-malignant New Growth. Return according to the list of tumours at p. 307.

^{*} When the cause of this affection has been ascertained, the case should be returned under the head of the primary disease, the secondary affection being also specified.

	190		
LATIN EQ.	FRENCH	GERMAN	ITALIAN
817. Roseola	Roséole	Roseola	Rosalia
818. Urticaria	Urticaire	Urticaria. Syn. Nesselsucht	Orticaria
819. Dermatagra	Pellagre	Pellagra	Pellagra
820. Eczema	Eczéma	Eczem	Eczema
821. Intertrigo	Intertrigo	Intertrigo	Intertrigine
822. Impetigo	Impetigo	Impetigo	Impetigine
823. Rupia	Rupia	Rupia	Rupia
824. Ecthyma	Ecthyma	Ecthyma	Ectima
825. Pityriasis	Pityriasis	Pityriasis	Pitiriasi
a. Rubra	Rubra	Rubra	Rossa
826. Prurigo	Prurigo	Prurigo	Prurigine
a. Senilis	Senilis	Senilis	Senile
827. Lichen, sub quo nomine compre- henduntur—	Lichen	Lichen	Lichene
a. planus	planus	planus	plano
b. tropicus	tropicus	tropicus	tropico
828. Psoriasis	Psoriasis	Psoriasis	Psoriasi
829. Miliaria. Idem valet Sudamina	Miliaria. Syn. Su- damina	Miliaria. Syn. Su- damina	Miliaria, Sin. Su- damina
830. Herpes, sub quo nomine compre- henduntur—	Herpès, ce mot comprend—	Herpes	Erpete
a. facialis	facial	facialis	faciale
b. præputialis	du prépuce	praeputialis	prepuziale
831. Zona. <i>Idem valent</i> , Herpes zoster, Cingulum	Herpès zoster. Syn. Zona	Zona. Syn. Gür- telrose	Herpete cingolo. Sin. Fuoco di S. Antonio
832. Pemphigus. Idem valet Pompholyx	Pemphigus	Pemphigus. Syn. Pompholyx	Penfigo. Sin. Pon- folice
a. foliaceus	foliaceus	foliaceus	foliaceo
833. Acne	Acné	Acne. Syn. Fin- nenausschlag	Acne
834. Gutta rosea. Idem valet Acne rosa- cea	Acné rosacea cou- perose	Acne rosacea	Acne rosacea

DISEASES OF THE SKIN.

- 817. Roseola. Synonym, Rose rash.818. Urticaria. Synonym, Nettle rash.
- 819. Pellagra.
- 820. Eczema. Synonym, Moist tetter.
- 821. Intertrigo.
- 822. Impetigo. Synonym, Eczema pustulosum.
- 823. *Rupia.
- 824. †Ecthyma.
- 825. Pityriasis, including

a. rubra. Synonym, Dermatitis exfoliativa.

- 826. Prurigo, including a. senilis.‡
- 827. Lichen, including

a. planus,

b. tropicus. Synonym, Prickly heat.

828. Psoriasis. Synonym, Dry tetter. This term includes conditions to which the term Lepra was formerly applied.

829. Miliaria. Synonym, Sudamina.

830. Herpes, including

a. facialis. Synonym, labialis. b. præputialis.

831. Zona. Synonyms, Herpes Zoster, Shingles.

832. Pemphigus. Synonym, Pompholyx, including

a. foliaceus.

833. Acne.

834. Gutta rosea. Synonym, Acne rosacea.

^{*} When this disease is due to syphilis, the return should be made under that disease.

[†] When the cause of this affection has been ascertained, the case should be returned under the head of the primary disease, the secondary affection being also specified.

I When this affection is due to pediculi, the fact should be stated.

LATIN EQ.	FRENCH	GERMAN	ITAL
Sycosis. <i>Idem va-</i> <i>let</i> Mentagra	Sycosis. Syn. Mentagra	Sycosis. Syn. Mentagra	Sicosi. tagra
Steatorrhœa. Idem valet Seborrhœa	Stearrhœa	Stearrhoea. Syn. Seborrhoea	Stearre
a. Steatorrhœa sim- plex	Stearrhœa simplex	Stearrhœa simplex	Stearre
b. " nigricans	,, nigri- cans	" nigri- cans	"
Ichthyosis	Ichthyosis	Ichthyosis	Ittiosi
Scleroderma. Idem valet Scleria- sis, sub quo nomine compre- honditur	Sclérème, ce mot comprend—	Scleroderma. Syn. Scleroma	Sclerode Sclero
	Sycosis. Idem va- let Mentagra Steatorrhœa. Idem valet Seborrhœa a. Steatorrhœa sim- plex b. " nigricans Ichthyosis Scleroderma. Idem valet Scleria- sis, sub quo	Sycosis.Idem va- let MentagraSycosis.Syn. MentagraSteatorrhœa.Idem valet SeborrhœaStearrhœaa. Steatorrhœa sim- plexStearrhœa simplexb.,nigricansjex,nigri- cansIchthyosisIchthyosisScleroderma.Idem valetsis,subnominecompre-	Sycosis.Idem va- let MentagraSycosis.Syn.Sycosis.Syn. MentagraSteatorrhœa.Idem valet SeborrhœaStearrhœaStearrhœaStearrhœa.Syn. Mentagraa. Steatorrhœa sim- plexStearrhœa simplexStearrhœa simplexStearrhœa simplexb.,nigricans,nigri- cansstearrhœa simplexb.,nigricans,nigri- cansIchthyosisIchthyosisIchthyosisIchthyosisScleroderma.Idem valetScleria- sis, sub quo nomine compre-Sclerome comprend—Scleroma.

a. Morphæa. Idem valet Addisoni Cheloides

839. Leucoderma

840. Albinismus

841. Canities

842. Melasma

(546.) Addisoni Melasma

843. Lentigo et Ephelis

844. Chloasma 845. Alopecia, sub quo nomine comprehenditur a. Areata

846. Atrophia, sub quo nomine comprehenduntura. Atrophia linearis

c. Atrophia un-

guium 847. Pernio

848. Ambusta ex frigore 849. Ulcus

Morphæa ou Cheloïde d'Addison

Leucoderma Albinismus Canitie Melasma Melasma Addisoni Lentigo et Ephelis

Chloasma Alopécie

Limitée ou par plaques Atrophie, ce mot comprend-

Atrophie linéaire

Atrophie des ongles

Engelure Congélation Ulcère

Areata

Atrophie

Chloasma

Alopecia.

Kahlheit

Morphaea

Leucoderma

Addi-

Syn.

Albinismus

Canities

Melasma

Melasma

soni

Lentigo und Ephe-

lis. Syn. Sommersprossen

Lineare Atrophie Atrophie der Nägel

Frostbeule Erfrierung. Geschwür

earrea

ITALIAN

cosi. Sin. Men-

Stearrea semplice

nigricante

tiosi eleroderma. Sin. Sclerosi

Morfea

Leucoderma Albinismo Canizie Melasma Melasma dell' Addison Lentigine ed Efe-

lidi

Cloasma Alopecia

Areata

Atrofia

Atrofia lineare

Atrofia delle unghie Geloni Assiderazione Ulcera

835. Sycosis. Synonym, Mentagra. Note.—When the Microsporon mentagrophytes or the Demodex folliculorum is discovered, its presence should be stated, and the return should be made under the list of Parasites, Nos. 97 and 128.

836. Steatorrhoea. Synonym, Seborrhoea.

a. Steatorrhœa simplex.

b. " nigricans.

837. Ichthyosis.

838. Scleroderma. Synonym, Scleriasis, including-

a. Morphoea. Synonym, Keloid of Addison.

- 839. Leucoderma.
- 840. Albinism, or congenital deficiency of pigment.
- 841. Canities, or acquired whiteness of the hair.
- 842. Melasma. Synonym, Melanoderma.

(546.) Addison's disease.

843. Freckles. Synonyms, Lentigo, Ephelis.

844. Chloasma.

845. Alopecia. Synonyms, Baldness, Calvities, including

a. Areata. Synonyms, Area, Porrigo decalvans.

846. Atrophy, including-

a. Linear atrophy.

b. Atrophy of nails.

847. Chilblain.

848. Frostbite.

849. Ulcer.

	194		
LATIN EQ.	FRENCH	GERMAN	ITALIAN
850. Cicatrices	Cicatrices	Narben	Cicatrici
851. Fissuræ. Idem valet Rhagades	Fissures	Fissuren. Syn. Rhagaden	Ragadi
852. Furunculus	Clou ou furoncle	Furunkel	Foruncolo
853. Carbunculus. Idem valet Anthrax	Anthrax	Carbunkel	Antrace
(34.) Pustula maligna	$Pustule\ maligne$	Milzbrand. Syn. Pustula maligna	Pustola maligna
854. Gangræna	Gangrène	Brand	Gangrena
a. Senilis	Senile	Seniler	Senile
855. Ulcus ex cubando	Plaies ou escharres causées par le décubitus pro- longé	Decubitus	Decubito
856. Paronychia, sub quo nomine com- prehenditur	Panaris, ou Tour- niole	Paronychia	Patereccio
a. Onychia	Onychie	Onychia	Onice
857. Clavus	Cor	Hühnerauge	Callo
(807.) Bunion	Oignon	Bunion	Bunione
858. Cornu	Excroissance cornée	Hauthorn	Escrescenze cornee
(69.) Lepra	Lèpre	Aussatz	Elefantiasi dei Greci
859. Lupus, sub quo nomine compre- henditur—	Lupus, ce mot comprend—	Lupus	Lupus
a. Erythematosus	Erythématique	Erythematosus	Eritematoso
860. Xanthelasma. <i>Idem</i> <i>valent</i> Xanthoma, Vitiligoidea	Xanthélasma	Xanthelasma	Xantelasma
861. Tumor cheloides	Chéloïde	Keloid	Cheloide
862. Tumor sebaceus	Tumeur sébacée	Talgdrüsenge- schwulst	Tumore sebaceo
863. Molluscum con- tagiosum, sive sebaceum	Molluscum con- tagieux, ou Sé- bacé	Molluscum con- tagiosum	Mollusco conta- gioso

DISEASES OF THE SKIN.

850. Cicatrices (state the cause).

Note.—Under this heading are only to be returned cases presenting a definite morbid character.

851. Fissures. Synonyms, Chaps, Rimæ, Rhagades.

852. Boil.

853. Carbuncle. Synonym, Anthrax.

(34.) Malignant pustule. Synonym, Splenic fever.

854. Gangrene.

Variety :

a. Senile.

855. Bed-sore.

856. Whitlow, including-

a. Onychia.

857. Corn.

(807.) Bunion.

858. Horn.

(69.) Leprosy.

859. Lupus, including-

a. Lupus erythematosus.

860. Xanthelasma. Synonyms, Xanthoma, Vitiligoidea.

861. Cheloid, or Keloid.

862. Wen. Synonym, Sebaceous tumour.

863. Molluscum contagiosum vel sebaceum.

LATIN EQ.	FRENCH	German	ITALIAN
(62.) Tumores non ma- ligni	Tumeurs non-ma- lignes	Gutartige Ge- schwülste	Tumori non-ma- ligni
a. Tumor adiposus	Tumeur graisseuse	Fettgeschwulst	Tumore adiposo
b. Nævus	Nuevus	Naevus	Neo
c. Elephantiasis	Éléphantiasis	Elephantias is	Elefantiasi
d. Verrucæ	Verrués	Warzén	Verruche
e. Condyloma	Condylome	Condylom	Condiloma
f. Molluscum fibrosum	Mollusque fibreux	Molluscum fibro- sum	Mullusco-fibroso
(63.) Tumores maligni	Tumeurs malignes	Bösartige Ge- schwülste	Tumori maligni
(70.) Morula	Frambæsia	Framboesia	Framboësia
(71.) Parangia	Parangia	Parangi	Parangi
864. Furunculus Delhi- nus	Bouton de Delhi	Beule von Delhi	Gavocciolo di Delhi
865. Malum Aleppense	Bouton d'Alep	Beule von Aleppo	Gavocciolo d' Aleppo
(29.) Syphilis	Syphilide	Syphilis	Sifilide
866. Pruritus	Pruritus	Pruritus	Prurito
867. Hyperidrosis (item Bromidrosis). <i>Idem valet</i> Sudor fœtidus	Hyperhidrose (y comprise Bromi- drose)	Hyperidrosis	Iperidrosi: com- prisa Bromi- drosi. <i>Sin</i> . Su- dore fetido
868. Anidrosis	Anidrose	Anidrosis	Anidrosi
869. Chromidrosis	Chromidrose	Chromidrosis	Cromidrosi
	CUTIS MORBI P		
870. Tinea tondens	Teigne tonsurante	Tinea tonsurans	Tigna tonsurante
871. Favus. <i>Idem valet</i> Tinea favosa	Teigne faveuse	Favus. Syn. Erbgrind	Tigna favosa
872. Tinea versicolor. <i>Idem valet</i> Pity- riasis versicolor	Tinea versicolor	Tinea versicolor. Syn. Pityriasis versicolor	Tigna versicolore
873. Scabies. Idem valet Psora	Gale	Scabies. Syn. Krätze	Rogna
874. Phthiriasis	Phthiriase	Phthiriasis	Ftiriasi

(62.)	Non-malignant New Growth.
	a. Fatty tumour.
	b. Nævus.
	c. Elephantiasis. Synonym, Barbadoes leg, Pachy- derma. d. Warts. Return according to the list of tumours at p. 309, et seq.
	e. Condyloma.
	f. Molluscum fibrosum. Syn.,
-	Fibroma molluscum.
(63.)	Malignant New Growth.
(70.)	Yaws. Synonym, Frambæsia.
	Parangi disease.
	Delhi boil.
865.	Aleppo button,
(29.)	Syphilis. (Syphiloderma.)
866.	Pruritus.
867.	Hyperidrosis (including Bromidrosis. Synonym,

Foetid sweat).

- 868. Anidrosis.
- 869. Chromidrosis.

PARASITIC DISEASES OF THE SKIN.

- 870. Ringworm. Synonyms, Tinea tonsurans on the scalp, T. circinata on the body, T. marginata on the perineum.
- 871. Favus. Synonyms, Porrigo lupinosa, Tinea favosa.
- 872. Tinea versicolor. Synonym, Pityriasis versicolor.
- 873. Itch. Synonym, Scabies.
- 874. Phthiriasis. Synonym, Lousiness.
- 874.* Irritation by nettles and other stinging plants.

VENENA.

METALLA ET SALES METALLICI.

LATIN EQ. 875. Antimonium 876. Arsenicum 877. Barium 878. Bismuthum 879. Chromium a. Potassæ bichromas b. Plumbi chromas c. Acidum chromicum 880. Cuprum 881. Ferrum 882. Plumbum a. Colica, sive columex plumbo. Idem valet Colica, sive colum pictorum b. Paralysis ex plumbo c. Insania ex plumbo d. Cachexia ex plumbo e. Gingiva cærulea f. Arthritis saturnina, sive ex plumbo 883. Hydrargyrus a. Tremor mercurialis, sive ex hydrargyro b. Dentium periostei inflammatio mercurialis, sive ex hydrargyro c. Insania mercurialis, sive ex hydrargyro 884. Potassium 885. Argentum

886. Zincum

FRENCH Antimoine Arsenic Barium Bismuth Chrome Bichromate de potasse Chromate de plomb Acide chromique Cuivre Fer Plomb Colique de plomb Syn. Colique des peintres ou de Poitou Paralysic saturnine Délire saturnin Cachexie saturnine Liséré bleu saturnin des gencives Arthrite saturnine Mercure Tremblement mercuriel Inflammation mercurielle du périoste dentaire Délire mercuriel

Potassium Argent Zinc

GERMAN Antimon Arsenik Barium Wismuth Chrom Doppeltchromsaures Kali Chromsaures Bleioxyd Chromsäure Kupfer Eisen Blei Bleicolik. Syn. Colica saturnina

Bleilähmung Irresein durch Blei Bleikachexie

Blauer Rand des Zahnfleisches Gelenkaffection

durch Blei Quecksilber. Syn.

Mercur Quecksilberzittern

Mercurielle Entzündung des Zahnperiosts

Irresein durch Mercur Kalium

Silber Zink ITALIAN Antimonio Arsenico Bario Bismuto Cromio Bicromato di potassa Cromato di piombo Acid chromico Rame Ferro Piombo

Paralisi litargirosa Pazzia litargirosa Cachessia litargirosa Orlo della gengiva azzurro Artritide litargirosa

Colica de' pittori

Mercurio

Tremito mercuriale

Infiammazione mercuriale del periosteo de' denti

Pazzia mercuriale

Potassio Argento Zinco

POISONS.

In returning cases of poisoning, the precise agent should be stated, and also whether the case were one of acute or of chronic poisoning.

METALS AND THEIR SALTS.

- 875. Antimony.
- 876. Arsenic.
- 877. Barium.
- 878. Bismuth.
- 879. Chromium.
 - a. Bichromate of potash.

b. Chromate of lead. Synonym, Chrome yellow.

c. Chromic acid.

880. Copper.

881. Iron.

882. Lead.

a. Lead colic. Synonym, Painter's colic.

- b. Lead palsy.
- c. Lead insanity.
- d. Lead cachexia.
- e. Blue gum.

f. Saturnine arthritis.

883. Mercury.

- a. Mercurial tremor.
- b. Mercurial inflammation of the dental periosteum.

c. Mercurial insanity.

- 884. Potassium.
- 885. Silver.
- 886. Zinc.

ALCALIA CAUSTICA.

LATIN EQ.	FRENCH	German	ITALIAN
887. Ammonia	Ammoniaque	Ammoniak	Ammoniaca
888. Calx	Protoxyde de cal- cium	Kalk	Calce
889. Potassa	Potasse	Kali	Potassa
890. Soda	Soude	Natron. Syn. Soda	Soda
891. Sales alcalini	Sels alcalins	Alkalische Salze	Sali alcalini
METAL	LIS SIMILIA ET	EX EIS COMPOSIT	·A.
892. Bromum	Brome	Brom	Bromio
893. Soda et calx chlo- rata	Chlorure sodique et calcique	Chlornatron und Chlorkalk	Sodac calce clori- nata
894. Iodum	Iode	Jod	Iodio
895. Phosphorus	Phosphore	Phosphor	Fosforo
a. Alveolorum inflam- matio et necrosis ex phosphoro	Inflammation et nécrose des alvé- oles causées par le phosphore	Phosphor-Entzün- dung und Ne- krose der Alve- olen	Inflammazione fos- forica e necrosi degli alveoli
	ACIDA ET SAI	LES ACIDI.	
896. Acidum aceticum	Acide acétique	Essigsäure	Acido acetico
897. Acidum hydro- chloricum	Acide hydrochlo- rique	Salzsäure	Acido idroclorico
898. Acidum hydroflu- oricum	Acide fluorhy- drique	Fluorwasserstoff- säure	Acido idrofluorico
899. Acidum nitricum	Acide nitrique	Salpetersäure	Acido nitrico
900. Acidum oxalicum	Acide oxalique	Oxalsäure	Acido ossalico
a. Potassæ oxalas acida. Idem valet Sal limonis	Oxalate de potasse acide	Saures oxalsaures Kali. Syn. Klee- salz	Ossalato di potassa acido
901. Acidum phosphori- cum	Acide phospho- rique	Phosphorsäure	Acido fosforico
902. Acidum phospho- rosum	Acide phospho . reux	Phosphorige Säure	Acido fosforoso
903. Acidum sulphuri- cum	Acide sulfurique	Schwefelsäure	Acido solforico
a. Indigi sulphas	Sulfate d'indigo	Indigschwefel- säure	Solfato d' indigo
 Potassæ aut sodæ bisulphas 	Bisulfate de po- tasse ou de soude	Saures schwefel- saures Kali oder Natron	Bisolfato di potassa e soda
c. Alumen	Alun	Alaun	Alumina
904. Acidum tartari-	Acide tartarique	Weinsteinsäure	Acido tartarico

cum

POISONS.

CAUSTIC ALKALIES.

- 887. Ammonia.
- 888. Lime.
- 889. Potash.
- 890. Soda.
- 891. Alkaline salts.

NON-METALS AND THEIR COMPOUNDS.

- 892. Bromine.
- 893. Chlorinated soda and lime.
- 894. Iodine.
- 895. Phosphorus.
 - a. Phosphoric inflammation and necrosis of the alveoli.

ACIDS AND ACID SALTS.

- 896. Acetic acid.
- 897. Hydrochloric acid.
- 898. Hydrofluoric acid.
- 899. Nitric acid.
- 900. Oxalic acid. a. Acid oxalate of potash. Synonym, Salt of lemon.
- 901. Phosphoric acid.
- 902. Phosphorous acid.
- 903. Sulphuric acid.
 - a. Sulphate of indigo.
 - b. Bisulphate of potash or of soda.

c. Alum.

904. Tartaric acid.

ORGANICA.

202

	ATIN EQ.	
905.	Alcohol	1
906.	Anilina	
907.	Benzoleum]
908.	Acidum carbazoti- cum. Idem valet Acidum picricum	1
909.	Acidum carbolicum	1
910.	Chloralis hydras	(
911.	Chloroformum	(
912.	Acidum hydrocy- anicum	1
	a. Oleum amygdalæ amaræ	
	b. Aqua laurocerasi	
	c. Potassii cyanidum	
913.	Nitrobenzoleum	1
914.	Nitroglycerinum	1
915.	Petroleum]
916.	Resorcina	1
917.	Terebinthina	1

Aniline Benzole Acide carbazotique Acide carbolique ou phénique Chloral Chloroforme Acide cyanhydrique Huile d'amandes amères Eau de laurier cérise Cyanure de potassium Nitro-benzole Nitro-glycérine Pétrole Résorcine **Férébenthine**

FRENCH

Alcohol

Alcohol (Spiritus) Anilin Benzol Pikrinsäure

Carbolsäure

Chloralhydrat

Bittermandelöl

Kirschlorbeerwas-

Chloroform

Blausäure

ser

Nitrobenzol

Petroleum

Resorcin

Terpentin

Nitroglycerin

Cyankalium

GERMAN

Alcoole Anilina Benzole Acido picrico

ITALIAN

Acido carbolico

Idrato di cloral Cloroformio Acido idrocianico

> Olio di mandorle amare Acqua di lauro-ceraso Cianuro di potassio

Nitro-benzina Nitro-glicerina Petroleo Resorcina Terebintina

VENENA VEGETABILIA.

918.	Absinthium	Absinthe	Wermuth	
919.	Helleborus niger	Ellébore noir	Helleborus	niger
			(schwarze	

920. Faba calabarica

a. Eserina 921. Camphora 922. Ricini semina

923. Cevadilla 924. Cocculus indicus

a. Picrotoxina

Esérine Camphre Graines de ricin

Fève de Calabar

Cévadille Cocculus indicus

Picrotroxine

Eserin Campher Samen von Ricinus (Wunderbaum) Sabadilla Cocculus Indicus (Kockelskörner) Pikrotoxin

Nieswurz)

Calabarbohne

Assenzio Elleboro nero

Physostigma venenosum. Fava di Calabar Eserina Canfora

Semi di Ricino

Cevadilla Cocco indiano

Picrotossina

POISONS.

ORGANIC SUBSTANCES.

- 905. Alcohol.
- 906. Aniline.
- 907. Benzol or Benzine.
- 908. Carbazotic acid. Synonym, Pieric acid.
- 909. Carbolic acid.
- 910. Chloral hydrate.
- 911. Chloroform.
- 912. Hydrocyanic acid. Synonym, Prussic acid.
 - a. Oil of bitter almonds.
 - b. Laurel-water.
 - c. Cyanide of potassium.
- 913. Nitro-benzol.
- 914. Nitro-glycerine.
- 915. Petroleum.
- 916. Resorcin.
- 917. Turpentine.

VEGETABLE POISONS.

- 918. Absinthe. (ARTEMISIA ABSINTHIUM.-Linnæus.)
- 919. Black hellebore. (HELLEBORUS NIGER.-Linnæus.)
- 920. Calabar bean. (PHYSOSTIGMA VENENOSUM -Balfour.)

a. Eserine.

- 921. Camphor. (CAMPHORA OFFICINARUM.-F. Nees and Obermaier.)
- 922. Castor-oil seeds. (RICINUS COMMUNIS .- Linnaus)
- 923. Cevadilla or Sabadilla. (ASAGREA OFFICINALIS.-Linnæus.)
- 924. Cocculus indicus. (ANAMIRTA COCCULUS .- Wight and Arnott.)

a. Pierotoxin.

	20.
LATIN EQ.	FRENCH
925. Colchicum	Colchique
000 01 11	
926. Colocynthis	Coloquinte
927. Oleum crotonis	Huile de croton
928. Lolium temulen- tum	Ivraie
929. Belladonna	Belladone
a. Atropia	Atropine
930. Duboisia	Duboisia
931. Elaterium	Élatérium
932. Æthusa cynapium	Faux persil
933. Digitalis	Digitale
a. Digitalina	Digitaline
934. Gambogia	Gomme-gutte
935. Gelsemium	Jasmin jaune
936. Conium	Ciguë
a. Conia	Conicine
937. Œnanthe crocata	Œnanthe crocata
938. Hyoscyamus	Jusquiame
a. Hyoscyamina	Hyoscyamine
939. Cannabis indica	Chanvre indien
940. Lobelia inflata	Lobelia inflata
941. Jaborandi	Jaborandi
a. Pilocarpina	Pilocarpine
942. Laburnum	Laburnum
943. Aconitum	Aconit
a. Aconitia	Aconitina

GERMAN Colchicum (Herbstzeitlose) Coloquinte Krotonöl

Lolium temulentum (Taumellolch) Belladonna

(Tollkirsche) Atropin

Duboisin Elaterium (Springgurken-Extract)

Æthusa cynapium (Hundspetersilie ; kleiner Schierling)

Digitalis (Fingerhut) Digitalin

Gutti (Gummigutt) Gelsemium

Conium (Fleckschierling) Coniin

Oenanthe crocata (Rebendolde)

Hyoscyamus (Bilsenkraut) Hyoscyamin

Cannabis indica (Indischer Hanf) Lobelia (Lobelia inflata) Jaborandi Pilocarpin Laburnum Aconit (Sturmhut)

Aconitin

ITALIAN Colcico

Colocinte Olio di crotone

Lolium temulentum

Belladonna

Atropina

Duboisia Elaterio

Æthusa cynapium

Digitale

Digitalina

Gambogio

Gelseminio

Cicuta

Conia

Œnanthe crocata

Giusquiamo

Giusquiamina

Cannabe indica

Lobelia inflata

Jaborandi Pilocarpina Laburnum Aconite Aconitine

POISONS.

.....

925.	Colchicum. (COLCHICUM AUTUMNALE.—Linnæus.)
926.	Colocynth. (CITEULLUS COLOCYNTHIS.—Schrad.)
	Croton oil. (CROTON TIGLIUMLinnæus.)
928.	Darnel. (LOLIUM TEMULENTUMLinnæus.)
929.	(ATROPA BELLADONNALinnæus.)
	a. Atropia.
930.	
931.	Elaterium. (ECBALIUM OFFICINARUMRich.)
932.	Fool's parsley. (#THUSA CYNAPIUMLinnæus.)
933.	Foxglove. Digitalis. (DIGITALIS PURPUREALinnæus.)
	a. Digitalin.
024	
304.	Gamboge. (GARCINIA MORELLA, var. PEDICELLATADesrous.,
935.	Gelsemium, or Yellow jasmine.
	(GELSEMIUM SEMPERVIRENSAit.)
936.	Hemlock. Conium. (CONIUM MACULATUMLinnæus.)
	a. Conia.
0.07	
937.	Hemlock dropwort. (@NANTHE CROCATALinnæus.)
938.	Henbane. Hyoscyamus. (HYOSCYAMUS NIGERLinnæus.)
	a. Hyoscyamin.
939.	Indian hemp. (CANNABIS INDICA, CANNABIS SATIVALinnæus.)
940.	Indian tohaqoo: Lobalia (construction I'man)
940.	Indian tobacco: Lobelia. (LOBELIA INFLATALinnaus.)
941.	Jaborandi. (PILOCARPUS PENNATIFOLIUS.—Lemaire.) a. Pilocarpine.
942.	Laburnum. (LABURNUM VULGARE Griesbach.)
	Monkshood. Aconite. (ACONITUM NAPELLUSLinnæus.)
	a. Aconitia.

	206		
LATIN EQ.	FRENCH	GERMAN	ITALIAN
944. Nux vomica	Noix vomiquè	Nux vomica (Brechnuss)	Noce vomica
a. Strychnia	Strychnine	Strychnin	Strichnina
b. Brucia	Brucine	Brucin	Brueina
945. Opium	Opium	Opium	Oppio
a. Morphia	Morphine	Morphin	Morfina
946. Fungi venenosi	Champignons vé- néneux	Giftige Pilze	Funghi velenosi
a. Panis mucidus	Pain moisi	Schimmeliges Brot	Pane muffato
b. Maizena venenosa	Maïs vénéneux	Giftiger Mais	Fromento velenoso
947. Grana venenosa	Graine vénéneuse	Giftige Samen- körner	Grani avvelenati
a. Ergota	Ergot de seigle	Secale (Mutter- korn)	Segala cornuta
b. Lathyrus	Lathyrus, Pois carré	Lathyrus	Lathyrus
948. Ligustrum vulgare	Tröene	Ligustrum (Hart- riegel)	Ligustro volgare
949. Sabina	Sabine	Sabina (Sade- baum)	Sabina
950. Scilla	Scille	Scilla (Meer-	Scilla
951. Stramonium	Pomme épineuse	Strammonium (Stechapfel)	Stramonio
952. Tabacum	Tabac	Tabak	Tabacco
a. Nicotina	Nicotine	Nicotin	Nicotina
953. Upas antiaricum	Upas antiar	Upas antiar	Upas antiar
954. Upas tieuticum	Upas tieuté	Upas tieute (Strychnos tieute)	Upas tieute
955. Cicuta virosa	Ciguë vireuse	Cicuta virosa (Wasserschier- ling)	Cicuta virosa
956. Veratrum album	Ellébore blanc	Veratrum album (weisse Nies- wurz)	Elleboro bianco
a. Veratria	Vératrine	Veratrin	Veratrina
957. Uralia. Curara	Curare	Woorara. Curara	Curaro
958. Taxus baccata	If	Taxus baccata (Eibenbaum)	Taxus baccata

VENENA ANIMALIA.

959. Caro rancida et morbida

Viande avancée et gâtée

Faules und krankes Fleisch

Carne guasta ed infetta

POISONS.

	944.	NUX VOMICA. (STRYCHNOS NUX VOMICA.—Linnæus.)
		a. Strychnia.
		b. Brucia.
	945.	Opium. (PAPAVER SOMNIFERUMLinnæus.)
	~	a. Morphia.
	946.	Poisonous fungi. (The species of fungus should be
		specified.)
		a. Mouldy bread. b. Poisonous maize.
	947.	Poisonous grain.
	• • • •	a. Ergot of rye. (SPHERIA PURPUREAFries.)
*		b. Lathyrus. (LATHYRUS SATIVUS.—Linnæus.)
	948.	Privet. (LIGUSTRUM VULGARE.)
č		
	949.	Savin. (JUNIPERUS SABINALinnaus.)
		~
	950.	Squill. (SCILLA MARITIMALinnæus.)
	951.	Thorn apple. Stramonium.
		(DATURA STRAMONIUM.—Linnæus.)
	952.	Tobacco. (NICOTIANA TABACUMLinnæus.)
		a. Nicotine.
		Upas antiar. (ANTIARIS TOXICARIALeschenhault.)
	954.	Upas tieuté. (STRYCHNOS TIEUTELeschenhault.)
	955.	Water hemlock. (CICUTA VIROSALinnæus.)
	956.	White hellebore. (VERATRUM ALBUMLinnæus.)
	000.	THE HEREBOIC. (TRAILER ADDIA Diminens.)
		a. Veratria.
	957.	a. Veratria. Wourali. Woorara. Curara.
		(STRYCHNOS TOXIFERA Schomburgh.)
	958.	Yew. (TAXUS BAGCATALinnæus.)
		the second se
		ANIMAL POISONS.

959. Decayed and diseased meat.

		208		
	LATIN EQ.	FRENCH	German	ITALIAN
960.	Caseus venenosus	Fromage véné- neux	Giftiger Käse	Formaggio ve- lenoso
961.	Pisces venenosi, item mollusca et crustacea	Poissons, mol- lusques, et crus- tacés vénéneux	Giftige Fische Mollusken und Krustenthiere	Pesci, moluschi, e crostacei, ve- lenosi
962.	Caro venenosa	Viande vénéneuse	Giftiges Fleisch	Carne velenosa o venetica
	a. Botuli b. Opera pistoria	Saucisses Pâtés empoisonnés	Würste Pasteten	Salsiccie Migliaccio
963.	Lac venenosum	Lait vénéneux	Giftige Milch	Latte avvelenato
964.	Cantharis	Cantharidine	Canthariden. Syn. Spanische Fliegen	Cantaridi
	a. Cantharidina	Cantharide	Cantharidin	Cantaridina
	А	ËRES ET VAPORI	ES VENENOSI.	
965.	Ammonia	Ammoniaque	Ammonium	Ammoniaca
966.	Hydrogenii arseniuretum	Arséniure d'hy- drogène gazeux	Arsenwasserstoff- gas	Idrogeno arseni- urato
967.	Methylenæ bichlo- ridum	Bichlorure de me- thylène	Methylenchlorid	Biclorido di meti- lene
968.	Carbonis bisul- phidum	Bisulfure de car- bone	Schwefelkohlen- stoff	Carbonio bisulfico
969.	Bromum	Brome	Brom	Bromo
970.	Acidum carboni- cum	Acide carbonique	Kohlensäure	Acido carbonico
971.	Oxidum carboni- cum	Oxide de carbone	Kohlenoxydgas	Ossido carbonico
	a. Vapor e ligni car- bone	Vapeur de charbon	Holzkohlendünste	Vapori di carbone
	b. Vapor ex fornace	Vapeur des fours à chaux	Brennofendämpfe	Vapori di fornace da calcina
972.	Chlorum	Chlore	Chlor	Cloro
973.	Chloroformi vapor	Vapeur de chloro- forme	Chloroformdampf	Vapore di cloro- formio
974.	Carbonis vapor	Vapeur de charbon de terre	Kohlengas	Gas del carbon fossile
975.	Cyanogenium	Cyanogène	Cyanogen	Cianogeno
976.	Ætheris vapor	Vapeur d'éther	Aetherdampf	Vapore d'etere
977.	Acidum hydrochlo- ricum	Acide chlorhy- drique	Salzsäure	Acido idroclorico
978.	Acidum hydroflu- oricum	Acide fluorhy- drique	Fluorwasserstoff- säure	Acido idrofluorico
979.	Vapores nitrici	Vapeurs nitriques	Salpetersaure Dämpfe	Vapori nitrici
980.	Amyli nitris	Nitrite d'amyle	Amylnitrit	Nitrito d'amilo

POISONS.

- 960. Poisonous cheese.
- 961. Poisonous fish, mollusks, and crustaceans. Note.—The animal to be specified.
- 962. Poisonous meat. a. Sausages.

b. Pies.

- 963. Poisonous milk.
- 964, Cantharides. Synonym, Spanish fly.

a. Cantharidin.

POISONOUS GASES AND VAPOURS.

- 965. Ammonia.
- 966. Arseniuretted hydrogen.
- 967. Bichloride of methylene,
- 968. Bisulphide of carbon.
- 969. Bromine.
- 970. Carbonic acid gas.
- 971. Carbonic oxide.
 - a. Charcoal fumes.
 - b. Kiln vapours.
- 972. Chlorine.
- 973. Chloroform vapour.
- 974. Coal gas.
- 975. Cyanogen.
- 976. Ether vapour.
- 977. Hydrochloric acid:
- 978. Hydrofluoric acid.

979. Nitric vapours.

980. Nitrite of amyl.

Р

LATI	N EQ.	FRENCH	German	ITALIAN
981. Oxidum	nitrosum	Oxide nitreux	Stickoxydul	Ossido nitroso
982. Acidum	osmicum	Acide osmique	Osmiumsäure	Acido osmico
983. Aliæ e: noxiæ		Autres émana- tions nuisibles	Andere schädliche Ausdünstungen	Altri effluvi nocivi
984. Exhalat tridæ	iones pu- et morbidæ	Exhalations pu- trides et mor- bides	Faulige und krankhafte Ausdünstungen	Esalazioni putride e morbose
985. Hydrog phure		Hydrogène sul- furé	Schwefelwasser- stoff	Idrogeno solforato
986. Acidum sum	sulphuro-	Acide sulfureux	Schweflige Säure	Acido solforoso
		CORPORA IRE	RITANTIA.	
987. Vitrum	contusum	Verre pilé	Zerstossenes Glas	Vetro pestato
988. Ferri sc	obs	Limaille de fer	Eisenfeilspäne	Limatura di ferro
		MEDICAMENTA	IRRITANTIA.	
busdar bus ex	noda qui- n homini- quibusdam amentis in-	Effets anormaux produits sur les individus par de certains drogues	Abnorme Wirk- ungen von ge- wissen Arznei- mitteln auf ein- zelne Individuen	Effeti anormali cagionati da diverse droghe in diversi in- dividui

VULNERA VENENO INFECTA.

990.	a. Ex animalibus venenosis	Animaux véni- meux	Von giftigen Thieren	Da animali vele- nosi
	1. Serpentibus	Serpents	Schlangen	Serpebiscie
	2. Scorpionibus	Scorpions	Scorpionen	Scorpioni
	3. Insectis acu- leatis	Insectes à aiguillon	Stechenden In- secten	Insetti pugenti
	4. Piscibus	Poissons	Fischen	Pesci

991.	b. Ex animalibus quæ male habent morbi contagiosi	Animaux affectés de maladies con- tagieuses	Von Thieren mit Infections- Krankheiten	Da animali infetti da malattie con- tagiose
(2.)	Vaccinia	Vaccine	Kuhpocken	Vaccina
(31.)	Hydrophobia, sive Rabies	Hydrophobie	Hundswuth. Syn. Wasser- scheu	Idrofobia

POISONS.

- 981. Nitrous oxide. Synonym, Laughing-gas.
- 982. Osmic acid.
- 983. Other noxious effluvia.
- 984. Putrid and morbid exhalations.
- 985. Sulphuretted hydrogen.
- 986. Sulphurous acid.

MECHANICAL IRRITANTS.

- 987. Pounded glass.
- 988. Steel filings.

IRRITANT DRUGS.

989. Exanthems and other abnormal effects occasionally produced in individuals by certain drugs. The particular drug should be specified.

POISONED WOUNDS.

Varieties :

990. a. By venomous animals.

- 1. Snakes.
- 2. Scorpions.
- 3. Stinging insects.

Cases of death from stings of insects should be entered here, and those of irritation only from that cause under Parasites, p. 288, *et seq*.

4. Fish.

Note.—The animal to be specified in cases not mentioned here.

991. b. By animals having infectious disease.

- (2.) *Cow-pox.*
- (31.) Hydrophobia, or Rabies.

211

P 2

LATIN EQ.	FRENCH	GERMAN	ITALIAN
(32.) Equinia	Morve	Rotz	Ciamurro
(32.) Farciminum	Farcin	Wurm	Farcino
(34.) Febris splenica	Charbon	Milzbrandfieber	Febbre splenica
(34.) Pustula ma- ligna	Pustule maligne	Milzbrand. Syn. Pustula maligna	Pustola ma- ligna
992. c. Ex animalium mortuorum corporibus	Provenant de cadavres d'ani- maux	Von abgestor- bener thier- ischer Materie	Da materia ani- male corrotta
993. d. Ex humoribus morbidis	De sécrétions morbides	Von krankhaften Absonderungen	Da secrezioni morbose
994. e. Exmateriavege- tabili	De substances végétales	Von Pflanzen- stoffen	Da sostanze vege- tabili
995. 1. Ex sagittis ve- nenatis	Flèches empoison- nées	Vergiftete Pfeile	Freccie avveleante
(957.) Ex Uralia	Curare	Woorara	Wourali. Sin. Curaro
996. 2. Ex injectione hypodermica	Injections souscu- tanées	Subcutane Ein- spritzungen	Injezioni sottocu- tanee
997. f. Ex materia min- erali, sive me- tallica	De substances minérales	Von mineralischen Substanzen	Da sostanze mine- rali

POISONS.

(32.)	Glanders.
(32.)	Farcy.
(34.)	Splenic fever.
(34.)	Malignant pustule.
(34.)	

992. c. By dead animal matter.

993. d. By morbid secretions.

994. e. By vegetable substances.

- 995. 1. Poisoned arrows.
- (957.) Wourali.
- Subcutaneous injection. *Note.*—In returning such cases, specify the agent employed.

997. f. By mineral substances.

LÆSIONES.

214

CORPORIS UNIVERSI LÆSIONES. (GENERALES.)

et

élec-

LATIN EQ. 998. Ambusta

FRENCH Brûlures et Echaudures

Effets du froid

Congélation

Effets d'irritants

chimiques

Coup de foudre

Effets de la cha-

Coup de soleil

Lésions multiples

chaleur

Apoplexie, suite de

Sécousse

leur

Asphyxie

Des noyés

gers

couché

dessus

Strangulation

Obstruction

voies aériennes

trique

corrosifs

GERMAN Verbrennungen und Verbrühungen

Erfrierungen Frostbeule

Wirkungen chemischen Reiz- und Aetzmitteln

Blitzschlag

Elektrischer Schlag

Hitzschlag

Vielfache Verletzungen

Asphyxie Ertrinken

> Verstopfung der Luftwege durch

Erdrücken

Gasartige Gifte

Mangel

Verhungern

Wasserentziehung, Durst Erschöpfung Shock

ITALIAN Bruciature e scottature

Effetti del freddo Assiderazione

Effetti d' irritanti chimici e corrosivi

Colpo di fulmine Colpo elettrico

Colpo da afa

Colpo di sole Apoplessia da afa

Lesioni molteplici

Asfissia, per

Annegamento

Strangolazione

Otturamento delle vie respiratorie con sostanze estrance

Soffocazione da essere stato giaciuto sopra

Schiacciare

Vapori deleteri

Inedia

Mamanza di cose necessarie cella vita Siti

Esaurimento Urto

999. Frigoris effectus a. Ambustio ex frigore

1000. Chemice irritantium et corrosivorum effectus

1001. Fulminis ictus 1002. Ictus electricus

1003. Caloris ictus

a. V.-Solis ictus b. Apoplexia ex calore

1004. Læsio multiplex

1005. Asphyxia

- a. Demersorum
- b. Strangulatorum
- c. Spiritus itinera ex corporibus adventitiis obturata
- d. Ex corpore superincubante
- e. Ex thoracis compressu
- (47.) f. Ex aëribus venenosis

1006. Rerum necessariarum inopia a. Fames

b. Sitis

1007. Virium defectio 1008. Concussus

Privation

Poisons gazeux

Faim

Soif

Épuisement Choc

Sonnenstich Hitzschlag

Erdrosseln

Fremdkörper

par corps étran-Suffocation causée par corps vivant

Par compression

des

par

INJURIES.

GENERAL INJURIES.

General Note.—In all cases of injury specify, first, whether accidental, judicial, homicidal, self-inflicted, or in battle; second, by what mechanism or agent inflicted.

998. Burns and scalds.*

Note.—When limited to one part of the body, the part is to be specified; and in all cases the extent and depth of the injury are to be stated.

999. Effects of cold.[†]

a. Frost-bite.

Note.—When limited to one part of the body, the part is to be specified.

1000. Effects of chemical irritants and corrosives.

1001. Lightning stroke. 1002. Electrical shock.

1002. Electrical shock.

1003. Heat-stroke.

Varieties : a. Sunstroke. Synonym, Insolatio. b. Heat-apoplexy.

1004. Multiple injury. (The cause and nature to be stated.)

1005. Asphyxia. Synonym, Suffocation.

a. From Submersion.

- b. , Strangulation.
- c. " Plugging of air-passages with foreign substances.
- d. " Overlying.
- e. " Compression of chest.

(47.) f. , Gaseous poisons. See the list at p. 209.

1006. Privation.[†]

a. Starvation.

b. Deprivation of water, thirst.

1007. Exhaustion.

1008. Shock.

* Including effects of explosions.

† Any secondary affection that may have been induced by this cause ought to be stated.

PARTIUM SINGULARUM LÆSIONES. (LOCALES.)

LÆSIONUM LOCALIUM ELENCHUS SIMPLICITER NULLA PARTIS AFFECTÆ RATIONE HABITA.

LATIN ÉQ. Ambusta FRENCH Brûlures et Echaudures

Frigoris actio

a. Ambustio ex frigore Abrasio

a. Ambustio ex frietione Contusio

a. Cum formato hæmatomate

Vulnus

V.

a. ex incisione

- b. ex contusione c. ex laceratione
- d. ex punctura

e. ex tormentorum pilis

f. Cum corporibus adventitiis infixis

g. Cum tota corporis partis disjunctione

k. Veneno infectum
 1. E materie septicâ

2. Ex animalibus venenatis Congélation Abrasion

Action du froid

Brûlure parfriction

Contusion

Avec production de kyste sanguin ou hématoma

Blessure

par incision par contusion par lacération par ponction par arme à feu

Avec penetration de corps étrangers

Avec séparation complète d'une partie du corps

Empoisonnée Par matière septique

Par venin septique GERMAN Verbrennungen und Verbrühungen Erfrierung

Frostbeule

Abrasion Syn. Abschürfung

> Entzündung durch Reibung

Contusion. Syn. Quetschung

> Mit Bildung eines Haematom oder Blutgeschwulst

Wunde

Schnittwunde Quetschwunde Risswunde Stichwunde Schusswunde

Mit Einlagerung von Fremdkörpern Mit vollkommener Abtrennungeines Körpertheils Vergiftete Wunde Durch septische Stoffe

Durch Thiergifte

ITALIAN

Bruciature e scottature

Congelatura o assiderazione Geloni Abrasione

Per stregamento

Contusione

Producente un ematoma o cistide sanguinosa

Ferita

Incisiva Contusa Lacerata Da punta Palla di schioppo

Con permanenza corpi estranei

Con separazione completa d' una parte del corpo

Avvelenata Da sostanza or-

ganica putrescente Da veleno animale

General Note.—In all cases of injury specify, first, whether accidental, judicial, homicidal, self-inflicted, or in battle; second, by what mechanism or agent inflicted.

In the list of local injuries an arrangement, somewhat similar to that of local diseases, has been adopted. The various kinds of injuries which may befall tissues and parts are first enumerated; secondly, the injuries which are known to affect certain generally distributed systems and tissues of the body are named; thirdly, the injuries affecting the several anatomical regions of the body are named. No returns should be made under the first list, which is simply for guidance in return under the other two; in the second list the return will be made according to the nature of the injury, and the part affected, according to an order indicated in each section; in the third list the injuries and parts are enumerated together.

ENUMERATION OF LOCAL INJURIES, AS SUCH, INDEPENDENT OF THE PART AFFECTED.* Burns and scalds. The degree to be stated.

Action of cold.

a. Frost-bite. Abrasion.

a. Brush-burn (or friction burn).

Bruise or contusion.

a. With formation of hæmatoma or blood-cyst.

Wound.

Varieties :

- a. Incised.
- b. Contused.
- c. Lacerated.
- d. Punctured.
- e. Gunshot.

f. With lodgment of foreign bodies.

- g. With complete separation of a part of the body.
- h. Poisoned.

1. By decomposing organic matter.

2. By animal venom.

^{*} Any injury not included in the subsequent tables must be returned according to this list, under the head of the system or region affected. The names in this list are therefore not numbered.

	and a set of the set o		C. AL BEDREES.	A A IS AFAIN UT
	Membri strangu- latio	Etranglement d'une partie	Einschnürung eines Körper- theils	Strozzamento d'un membro
	Stremma	Effort	Verstauchung	Torsione
	Partis aut par- tium e loco ex- pulsio	Luxation	Dislocation von einem oder mehreren Kör- pertheilen	Slogamento
	Partis mollis di- ruptio	Rupture des par- ties molles	Ruptur eines weichen Körper- theils	Rottura di parti molli
	Fractura	Fracture	Fractur	Frattura
	Partis compressio perfecta	Ecrasement com- plet d'une partie	Zermalmung eines Körpertheils	Schiacciatura completa d' una parte
	Partis avulsio	Avulsion d'une partie	Losreissung eines Körpertheils	Distaccamento d'una parte
		SECTIO PI	CIMA.	
		NERVORUM I	ÆSIONES.	
1009.	Contusio	Contusion	Contusion. Syn. Quetschung	Contusione
1010.	Stremma	Effort	Verstauchung	Torsione
	Compressio	Compression	Compression	Compressione
	Diruptio	Rupture	Ruptur. Syn. Zerreissung	Rottura

1013. Vulnus a. Punctio b. Sectio

LATIN EQ.

Blessure Ponction Division

sung Wunde Punction Trennung

Ferita Puntura Taglio

ITALIAN

VASORUM SANGUIFERORUM LÆSIONES.

ARTERIARUM LÆSIONES.

1014. Contusio	Contusion	Contusion. Quetschur	Syn.	Contusione
1015. Diruptio	Rupture	Ruptur. Zerreissur	Syn.	Rottura
a. Imperfecta	Partielle	Theilweise		Parziale
b. Perfecta	Complète	Vollständige	0	Completa

GERMAN

FRENCH

Strangulation of a part.

Strain or sprain. Displacement of a part or parts.

Rupture of soft part.

Fracture. Complete crush of a part.

Avulsion of a part.

FIRST SECTION.

INJURIES OF NERVES.*

- Contusion. 1009.
- 1010. Strain.
- 1011. Compression.
- 1012. Rupture.
- 1013. Wound.
 - a. Puncture.
 - b. Division.

INJURIES OF BLOOD-VESSELS.[†]

INJURIES OF ARTERIES.

1014. Contusion.

1015. Rupture.

a. Partial. (State of which coats.) b. Complete.

^{*} Injuries of nerves to be returned according to the following order :— Cranial nerves, brachial plexus and branches, intercostal nerves, lumbar plexus, sacral plexus, sympathetic.
† Injuries of blood-vessels to be returned according to the following order :—Arch of aorta, descending thoracic aorta, and thoracic branches; abdominal aorta and abdominal branches; arteries of head and neck; of upper extremity; of lower extremity. Order of veins to correspond.

	220		
LATIN EQ.	FRENCH	GERMAN	ITALIAN
1016. Vulnus	Blessure	Wunde	Ferita
a. Punctio	Ponction	Punction	Puntura
b. Sectio absoluta aut non absoluta	Division partielle ou complète	Trennung, theil- weise oder voll- ständige	Taglio parziale o completo
	VENARUM LÆ	SIONES.	
1017. Contusio	Contusion	Contusion. Syn. Quetschung	Contusione
1018. Diruptio	Rupture	Ruptur. Syn. Zerreissung	Rottura
a. Cum extravasa- tione hypodermica	Avec extravasation sous-cutanée	Mit subcutaner Ex- travasation	Con stravaso sotto- cutaneo
1019. Vulnus	Blessure	Wunde	Ferita
a. Punctio	Ponction	Punction	· Puntura
b. Sectio absoluta aut non absoluta	Division partielle ou complète	Trennung theil- weise oder voll- standige	Taglio parziale o completo
c. Cum aëre admisso	Avec introduction d'air	Mit Lufteintritt	Con entrata d'aria
Organ	ORUM LYMPHATI	CORUM LÆSIONE	s.
1020. Corpora adven- titia	Corps étrangers	Fremde Körper	Corpi estranei
1021. Vasorum lymphi- ferorum vulnus	Blessures des lymphatiques	Wunde von Lympfgefässen	Ferite di vasi lin- fatici
a. Ductus thoracis	Du conduit thora- cique	Des Ductus thora- cicus	Del condotto tora- cico
1022. Glandulæ con- tusio	Contusion de glande	Contusion einer Drüse	Contusione d'una glandula
1023. Glandulæ vulnus	Plaie de glande	Wunde einer Drüse	Ferita d'una glan- dula
GLANDULARUM	SECERNENTIUM	ET VISCERUM I	ÆSIONES.
1024. Contusio	Contusion	Quetschung	Schiacciatura

1024. Contusio	Contusion	Quetschung	Schiacciatura
1025. Diruptio et lace- ratio	Rupture et dé- chirure	Ruptur und Zer- reissung	Rottura e lacera- zione
1026. Vulnus	Blessure	Wunde	Ferita
1027. Corpora adventi- tia in ductibus infixa	Obstruction de conduit par corps étrangers	Einkeilung von Fremdkörpern in Drüsengän- gen	Corpi estranei impacciati nei condotti
1028. Ductuum vulnus aut diruptio	Plaie ou rupture de canaux	Verwundung oder Ruptur von Drü- sengängen	Ferite o rottura dei condotti

1016. Wound.

a. Puncture.

b. Division, partial or complete.

INJURIES OF VEINS,

1017. Contusion.

1018. Rupture.

a. With subcutaneous extravasation.

- 1019. Wound.
 - a. Puncture.
 - b. Division, partial or complete.
 - c. With entrance of air.

INJURIES OF THE LYMPHATIC SYSTEM.* 1020. Foreign bodies.

1021. Wound of lymph-vessels.

a. Of thoracic duct.

1022. Contusion of gland.

1023. Wound of gland.

INJURIES OF SECRETING GLANDS AND VISCERA.

(The part to be specified in the order of local diseases.)

1024. Bruise.

1025. Rupture and laceration.

1026. Wound.

1027. Impaction of foreign bodies in ducts.

1028. Wound or rupture of ducts.

^{*} Injuries of the lymphatic system to be returned according to the following order :---Lymph-vessels of head and neck, of thorax, of abdomen, of upper and lower extremity; thoracic duct; glands of head and neck, of thorax, of abdomen, of axilla, of groin.

MUSCULORUM LÆSIONES.

LATIN EQ.	FRENCH	GERMAN	ITALIAN	
1029. Contusio	Contusion	Quetschung	Schiacciatura	
1030. Vulnus	Blessure	Wunde	Ferita	
1031. Stremma	Effort	Verstauchung	Torsione	
1032. Loco motus	Luxation	Dislocation	Lussazione	
1033. Diruptio	Rupture	Ruptur	Rottura	
a. Ex contractione violenta	Par rétraction violente	Durch gewaltsame Contraction	Da contrazione violenta	
b. Ex vi externâ	Par violence ex- terne	Durch äussere Ge- walt	Da violenza esterna	

TENDINUM ET EORUM THECARUM LÆSIONES.

1034. Vulnus aut sectio

- a. Imperfecta
- b. Perfecta
- 1035. Stremma
- 1000. Dicuma
- 1036. Diruptio
 - a. Ex musculorum contractione violentâ
 - b. Ex vi externâ

1037. Loco motus

Partielle Complète Effort Rupture Par rétraction musculaire violente Par violence externe Luxation

Plaie ou section

Wunde oder Trennung Theilweise Vollständige Verstauchung Ruptur Durch gewaltsame Muskelcontrac tion Durch äussere Gewalt Dislocation Ferita o separazione Parziale Completa Torsione Rottura Da contrazione muscolare violenta Daviolenza esterna

Lussazione

CUTIS ET TELÆ HYPODERMICÆ LÆSIONES.

1038. Ambusta	Brûlures et Echaudures	Verbrennungen und Verbrüh- ungen	Bruciature e scot- tature
1039. Ambustio ex fri- gore	Congélation	Erfrierung	Assiderazione
1040. Irritantium aut corrosivorum ef- fectus	Effets d'irritants ou de corrosifs	Wirkungen von Reiz- oder Aetz- mitteln	Effeti d'irritanti o corrosivi
1041. Abrasio	Abrasion	Abrasion. Syn. Abschürfung	Abrasione
1042. Contusio	Contusion	Quetschung	Schiacciatura
1043. Vulnus	Blessure	Wunde	Ferita
1044. Corpus adventi- tium	Corps étrangers	Fremde Körper	Corpi estranei

INJURIES OF MUSCLES.

(The muscle to be specified.)

-	00	0	D .
н	02	4	Bruise.
	04	v.	Di uno.

- 1030. Wound.
- 1031. Strain.
- 1032. Displacement.
- 1033. Rupture.
 - a. From violent contraction.
 - b. From external violence.

INJURIES OF TENDONS AND THEIR SHEATHS.

(The tendon to be specified.)

1034. Wound or division.

a.	Par	tial.	
1000			

b. Complete.

- 1035. Strain.
- 1036. Rupture.

a. From violent muscular contraction.

b. From external violence.

1037. Displacement of tendon.

INJURIES OF SKIN AND SUBCUTANEOUS TISSUE.

(The locality and extent to be specified.)

- 1038. Burns and scalds.
- 1039. Frost-bite.
- 1040. Effects of irritants or corrosives.
- 1041. Abrasion,
- 1042. Bruise.
- 1043. Wound.
- 1044. Foreign body.

MEMBRANÆ MUCOSÆ ET TELÆ SUBMUCOSÆ LÆSIONES.

LATIN EQ.	FRENCH	GERMAN	ITALIAN
1045. Ambusta	Brûlures	Verbrennungen und Verbrüh- ungen	Bruciature e scot- tature
1046. Irritantium aut corrosivorum effectus	Effets d'irritants ou corrosifs	Wirkungen von Reiz- oder Aetz- mitteln	Effeti d'irritanti o corrosivi
1047. Abrasio	Abrasion	Abrasion	Abrasione
1048. Contusio	Contusion	Contusion	Contusione
1049. Vulnus	Blessure	Wunde	Ferita
1050. Corpus adventi- tium	Corps étrangers	Fremde Körper	Corpi estranei

SECTIO SECUNDA.

IN CAPITE ET IN FACIE LÆSIONES.

A .--- IN CAPITE.

1051. Epicranii contusio

a. Cephalhæmatoma

- 1. Infra epicranium
- 2. Infra pericranium

1052. Epicranii vulnus

a. Osse non nudato

b. Osse nudato

1053. Cranii contusio

- 1054. Calvariæ superioris fractura
 - a. Simplex, osse non depresso; aut fissa fractura
 - b. Simplex, osse depresso
 - c. Foras patens, osse non depresso

Contusion du cuir chevelu Céphalematome

- Sous le cuir chevelu Sous le péricrâne
- Plaie du cuir chevelu Sans dénudation

de l'os Avec dénudation de l'os

Contusion du crâne

Fracture de la voûte du crâne

Fracture simple, sans enfoncement

Fracture simple, avec enfoncement

Fracture compliquée, sans enfoncement Contusion der Kopfhaut Hæmatom des Kopfs Unter der Kopfhaut

Unter dem Pericranium

Wunde der Kopfhaut:

Ohne Bloslegung des Knochens Mit Bloslegung des

Knochens Contusion des

Schädels

Fractur des Schädeldaches

> Einfache, ohne Depression oder Fissur

> Einfache, mit Depression

> Complicite, ohne Depression

Contusione de pericranio Cefalematoma

> Sotto l' integumento

Sotto il pericranio

Ferita del pericranio:

L' osso non denudato

L' osso denudato

Contusione del cranio

Frattura della volta del cranio

Semplice, senza depressione

Semplice, con de pressione

Composta, senza depressione

INJURIES OF MUCOUS MEMBRANE AND SUBMUCOUS TISSUE.

The locality and extent to be specified.

1045. Burns and scalds.

1046. Effects of irritants or corrosives.

1047. Abrasion.1048. Contusion.1049. Wound.1050. Foreign body.

SECOND SECTION.

INJURIES OF THE HEAD AND FACE.

A .- OF THE HEAD.

1051. Contusion of the scalp.

a. Cephalhæmatoma.

1. Beneath scalp.

2. Beneath pericranium.

1052. Scalp-wound.

a. Bone not exposed.

b. Bone exposed.

1053. Contusion of skull.

1054. Fracture of the vault of the skull.

a. Simple, without depression; or fissured fracture.

b. " with depression.

c. Compound, without depression.

		0	
LATIN EQ.	FRENCH	GERMAN	ITALIAN
d. Foras patens, osse depresso	Fracture compli- quée, avec enfon- cement	Complicirte, mit Depression	Composta, con de- pressione
e Externæ tantum lamellæ fractura	Fracture limitée à la table externe	Fractur der äus- seren Tafel allein	Frattura della la- mina esteriore soltanto
f. Internæ tantum lamellæ fractura	Fracture limitée à la table interne	Fractur der inne- ren Tafel allein	Frattura della la- mina interna soltanto
g. E punctione	Par ponction	Durch Stich	Puntata
h. Ex incisione	Par incision	Durch Schnitt	Incisa
i. E penetratione	Pénétrante	Penetrirende	Penetrante
1055. Basis calvariæ fractura	Fracture de la base du crâne	Fractur der Basis des Schüdels	Frattura della base del cranio
1056. Calvariæ vulnus	Blessure du crâne	Wunde des Schä- dels	Ferita del cranio
1057. Cerebri concussio	Commotion céré- brale	Gehirnerschütte- rung. Syn. Com- motio cerebri	Concussione del cervello
1058. Cerebri compres- sio	Compression du cerveau	Hirndruck	Compressione del cervello
1059. Cerebri vulnus	Plaie du cerveau	Gehirnwunde	Ferita del cervello
1060. Cerebri contusio	Contusion du cer- veau	Contusion des Gehirns	Contusione del cervello
1061. Cerebri, sine cal- variæ fractura, laceratio	Déchirure du cer- veau, sans frac- ture	Zerreissung des Gehirns, ohne Fractur	Lacerazione del cervello, senza frattura
1062. Cerebri fungus, aut hernia	Hernie du cerveau	Hernia cerebri. Syn. Hirnbruch	Ernia del cervello

B .--- IN FACIE ET IN ORE.

1063. Contusio

1064. Vulnus

- a. Summæ cavitatis narium punctio
 - 1. Cum cerebri læsione

b. Linguæ 1065. Stenonis ductus læsio

1066. Corpora adventitia in naribus

Contusion Blessure Plaie par ponction de la vôute nasale

Avec blessure du cerveau De la langue Lésion du conduit

de Sténon

Corps étrangers des fosses nasales

Contusion Wunde Stichwunde durch die obere Wand der Nasenhöhle Mit Gehirnwunde Der Zunge Verletzung des Ductus Stenonianus Fremde Körper in der Nase

Contusione

Ferita

Ferita puntata del volta della cavità nasale

Con ferita del cervello

Della lingua

Lesione del condotto Stenoniano

Corpi estranei nel naso

d. Compound, with depression.

e. Fracture of outer table only.

f. Fracture of inner table only.

g. Punctured.

h. Incised.

i. Penetrating.

1055. Fracture of the base of the skull.

1056. Wound of the skull.

1057. Concussion of the brain.

1058. Compression of the brain. State cause.

1059. Wound of the brain.

State lobe or convolution, when possible.

1060. Contusion of the brain.

1061. Laceration of the brain, without fracture of skull.

State lobe or convolution, when possible.

1062. Fungus or hernia cerebri.

B. -OF THE FACE AND MOUTH.

1063. Contusion.

1064. Wound.

a. Punctured wound of roof of nasal cavity.

1. With wound of brain.

b. Of tongue. 1065. Injury of Steno's duct.

1066. Foreign bodies in the nose.

Q 2

	22	8	
LATIN EQ.	FRENCH	GERMAN	ITALIAN
1067. Corpora adventi- tia in antro	Corps étrangers de l'antre d'Highmore	Fremde Körper in der Highmors- höhle	Corpi estranei nell' antro Highmoriano
1068. Corpora adventi- tia in partibus mollioribus	Corps étrangers des parties molles	Fremde Körper in den Weichthei- len	Corpi stranieri nelle parti molli
1069. Ossium faciei fractura	Fracture des os de la face	Fractur der Ge- sichtsknochen	Frattura delle ossa della faccia
1070. Narium cartilagi- nes loco motæ	Luxation des car- tilages du nez	Luxation der Nasenknorpel	Lussazione delle cartilagini na- sali
1071. Alveolorum et dentium læsi- ones	Lésions des alvé- oles et des dents	Verletzungen der Alveolen und der Zähne	Lesioni degli al- veoli e dei denti
1072. Maxilla inferior loco mota	Luxation de la mâ- choire inferieure	Verrenkung des unterkiefers	Lussazione della mascella inferiore
	In Oculo L	ÆSIONES.	
1073. Contusio	Contusion	Contusion. Syn. Quetschung	Contusione
1074. Contusus oculus, ruptâ scleroticâ.	Contusion, avec rupture de la	Quetschung, mit Ruptur der	Contusione con rottura della

- Idem valet Ruptum album oculi
- 1075. Contusus oculus lente elisâ
- 1076. Contusus oculus cum hæmorrhagia interiore
- 1077. Corpora adventitia in cornea aut conjunctiva
- 1078. Corpora adventitia intra oculum
- 1079. Palpebrarum vulnus
- 1080. Conjunctivæ vulnus
- 1081. Scleroticæ vulnus

sclérotique

Contusion, avec du luxation crystallin

Contusion, avec hémorrhagie intra-orbitaire

- Corps étrangers de la cornée ou de la conjonctive
- Corps étrangers dans la cavité de l'œil

Plaie des paupières

Plaie de la conjonctive

Plaie de la sclérotique

- Sclerotica. Syn. Ruptur des Augapfels
- Quetschung, mit Dislocation der Linse

Quetschung, mit Bluterguss in den Augapfel

- Fremde Körper in der Hornhaut und Bindehaut
- Fremde Körper im Inneren des Augapfels Wunde der Augenlider
- Wunde der Bindehaut
- Wunde der Sclerotica

sclerotica

Contusione con lussazione della lente

- Contusione con emorragia nell' interno del globo
- Corpi estranei nella cornea o congiuntiva
- Corpi estranei nella cavità dell' occhio
- Ferita delle palpebre
- Ferita della congiuntiva
- Ferita della sclerotica

1067. Foreign bodies in the antrum.

1068. ", ", " soft parts.

1069. Fracture. (Specify the bone.)

1070. Dislocation of nasal cartilages.

1071. Injuries of the alveoli and teeth.

1072. Dislocation of the lower jaw.

INJURIES OF THE EYE.

1073.	Contusion.	
1074.	"	with rupture of the sclerotic. Synonym Ruptured globe.
1075.	"	with dislocation of the lens.
1076.	"	with hæmorrhage into the globe.
1077.	Foreign bo	dies in the cornea or conjunctiva.
1078.	"	in the cavity of the eye.
1079.	Wound of	the eyelid.
1080.	"	conjunctiva.
1081.		sclerotic.

			·•	
	LATIN EQ.	FRENCH	GERMAN	ITALIAN
1082.	Corneæ vulnus	Plaie de la cornée	Wunde der Hornhaut	Ferita della cornea
1083.	Lentis vulnus	Plaie du cry- stallin	Wunde der Linse	Ferita della lente
1084.	Iridis vulnus	Plaie de l'iris	Wunde der Iris	Ferita dell' iride
1085.	Loco motus ocu- lus	Luxation du globe de l'œil	Dislocation des Augapfels	Lussazione del globo dell' oc- chio
1086.	Partium intra or- bitam vulnera et læsiones	Plaies et blessures des parties in- tra-orbitaires	Wunden und Ver- letzungen des Inhalts der Au- genhöhle	Ferite e lesioni delle parti en- tro l'orbita
1087.	Sacculi lacry- malis et ductus læsiones	Lésions du sac lacrymal et de son conduit	Verletzungen des Thränensackes und Ganges	Lesioni del sacco e condotto lag- rimale
1088.	Palpebrarum et oculi læsiones chemicæ	Lésions par agents chimiques	Chemische Ver- letzungen der Augenlider und des Auges	Lesioni chimiche delle palpebre e dell' occhio

AURIS LÆSIONES.

1089. Pinna contus	a Contusion l'hélix		schung hrmuschel	der Schiad elic	cciatura dell' e
a. Pinnæ h toma	æma- Hématome l'hélix		ematom Ohrmuschel		toma dell'
1090. Pinna vulnera	ata Plaie de l'hé		nde der O uschel	hr- Ferite	dell' elice
1091. Cartilaginis osse disjund		de l'os K	. U.		azione delle tilagini dell' o
1092. Membranæ t pani dirupti			tur des Tro elfells	om- Rottu pan	ra del tim-
a. E concussi	Dre Par contre-	The second se	urch Erschüt ung	ter- Da c	oncussione
1093. Membrana t pani vulner		and the second se	nde des Tro elfells	om- Ferita pan	del tim-
1094. Corpora ad titia in foran		méat äi	and the second		estranei nel ato externo
Cervicis.	PRÆTER VERTI	EBRARUM (Column	M LÆSIO	NES.

CERVICIS, PRÆTER VERTEBRARUM COLUMNAM LÆSIONES.

1095.	Partium rum cor		Contusion ties mo		Contusion Weichtheil	der e	Contusione delle parti molli
1096.	Ossis fractura	hyoïdis	Fracture hyoïde	de l'os	Fractur des genbeins	Zun-	Frattura dell'osso ioide

1082.	Wound of t	he cornea.
1083.	,,	lens.
1084.	"	iris.
1085.	Dislocation	of the globe.

1086. Wounds and injuries of the parts within the orbit.

1087. Injuries of the lacrymal sac and duct.

1088. Chemical injuries of the eyelids and eye.

INJURIES OF THE EAR.

1089. Contusion of pinna.

a. Hæmatoma of pinna.

1090. Wound of pinna.

1091. Separation of cartilage from bone.

1092. Rupture of membrana tympani.

a. From concussion. 1093. Wound of membrana tympani.

1094. Foreign bodies in the external meatus.

INJURIES OF THE NECK, EXCLUSIVE OF VERTEBRAL COLUMN.

1095. Contusion of the soft parts.

1096. Fracture of the hyoid bone.

	232		
LATIN EQ.	FRENCH	GERMAN	
1097. Laryngis cartila- ginum fractura	Fracture des carti- lages du larynx	Fractur der Kehl- kopfsknorpel	
1098. Trachea rupta	Rupture de la tra- chée-artère	Ruptur der Tra- chea	
1099. Os hyoïdes loco motum	Luxation de l'os hyoïde	Verrenkung des Zungenbeins	
1100. Vulnus	Blessure	Wunde	
a. In summa carne	Superficielle	Oberflächliche	
b. Vias aërias pene- trans	Plaie pénétrante des voies aëri- ennes	Eröffnung der Luftwege	
c. Œsophagum pene- trans	Plaie pénétrante de l'œsophage	Eröffnung der Speiseröhre	
a. A parte externa	du dehors	von aussen	
β . A parte interna	du dedans	von innen	
d. Ex ore	Par la bouche	Vom Munde aus	
1101. Ductûs thoracici læsio	Lesion du conduit thoracique	Verletzung des Ductus thoraci- cus	
1102. Ambustio in la- rynge	Brûlure du larynx	Verbrennung und Verbrühung des Kehlkopfs	
1103. Corpora adven- titia in spiritus itineribus	Corps étrangers dans les voies aériennes	Fremde Körper in den Luftwegen	
1104. Corpora adven- titia in pharynge	Corps étrangers dans le pharynx	Fremde Körper im Schlunde	
1105. Corpora adven- titia in œso- phago	Corps étrangers dansl'œsophage	Fremde Körper in der Speiseröhre	
1106. E corrosivis in pharynge et œsophago læsio	Lésion du pha- rynx et de l'œ- sophage par substances cor- rosives	Verletzung des Schlundes und der Speiseröhre durch ätzende Substanzen	

LÆSIONES IN THORACE.

1107. Contusio 1108. Costarum cartilagines loco motæ a. De osse pectorali b. Inter se

Contusion Luxation descartilages costaux Du sternum Les uns des autres

Contusion Dislocation der Rippenknorpel Vom Brustbein Von einander

Contusione

rosive

Slogamento delle cartilagini costali Dall' sterno L'una dall' altra

dell' osso ioide Ferita Superficiale Apertura dei tubi aërei Apertura del esofago dal di fuori dall indentro Dalla bocca Lesione del condotto toracico Bruciatura e scottatura della laringe

estranei

estranei

estranei

nelle vie della respirazione

nella faringe

nell' esofago

Lesione della fa-

ringe e dell' eso-

fago prodotte

da sostanze cor-

della tilagini laringe Rottura trachea

ITALIAN

Frattura delle car-

Lussazione

Corpi

Corpi

Corpi

della

1097. Fracture of the cartilages of the larynx.

1098. Rupture of the trachea.

1099. Dislocation of the hyoid bone.

1100. Wound.

a. Superficial.

b. Opening air-passages.

c. Opening cesophagus,

a. from without. β . from within. d. From the mouth. 1101. Injury of thoracic duct.

1102. Burn and scald of the larynx.

1103. Foreign bodies in the air-passages.

1104.	"	"	pharynx.	
1105.			œsophagus	

,,

.,

1106. Injury of the pharynx and cesophagus by corrosive substances.

cesophagus.

INJURIES OF THE CHEST.

1107. Contusion. 1108. Dislocation of costal cartilages:

> a. from sternum. b. from each other.

	26	94	
LATIN EQ.	FRENCH	GERMAN	ITALIAN
1109. Costarum frac- tura cartilagi- numque in cos- tis, illæso pul- mone aut corde	Fracture des côtes (et des carti- lages) sans lé- sion du poumon ou du cœur	Fractur der Rip- pen (mit Ein- schluss der Rip- penknorpel) ohneVerletzung der Lunge	Frattura delle coste e loro car- tilagini senza danno del pol- mone
1110. Costarum frac- tura cartilagi- numque in cos- tis, læso pul- mone	Fracture des côtes (et des cartil- ages) avec lé- sion du poumon	Fractur der Rip- pen (mit Ein- schluss der Rip- penknorpel) mit Verletzung der Lunge	Frattura delle coste e loro car- tilagini con danno del pol- mone
a. Cum emphysemate	Avec emphysème	Mit Emphysem	Con enfisema
b. Cum pneumotho- race	Avec pneumotho- rax	Mit Pneumothorax	Con pneumotorace
c. Cum hæmothorace	Avec hémothorax	Mit Haemothorax	Con emotorace
1111. Costarum frac- tura cartilagi- numque in costis cum cordis aut pericardii læsi- one	Fracture des côtes (et des cartilages) avec lésion du cœur ou du péricarde	Fractur der Rip- pen (mit Ein- schluss der Rip- penknorpel) mit Verletzung des Herzens oder Pericardiums	Frattura delle coste e loro car- tilagini con lesi- one del cuore o del pericardio
1112. Ossis pectoralis fractura	Fracture du ster- num	Fractur des Brust- beins	Frattura dello sterno
1113. Laterum vulnus	Blessure des pa- rois	Wunde der Brust- wandungen	Ferita delle pareti
a. Cum arteriæ inter- costalis læsione	Avec blessure de l'artère inter- costale	Mit Wunde einer Intercostalarterie	Con ferita dell' ar- teria intercostale
b. Cum arteriæ mam- mariæ internæ læsione	Avec blessure de l'artère mam- maire interne	Mit Wunde der Mammaria in- terna	Con ferita dell' arteria mammale interna
1114. Thoracis vulnus perforans	Plaie pénétrante de la poitrine	Perforirende Wunde der Brust	Ferita penetrante del torace
1115. Pleuræ aut pul- monis vulnus penetrans	Plaie des poumons ou des plèvres	Penetrirende Wunde der Pleura und Lunge	Ferita penetrante la pleura ed il polmone
1116. Mediastini prioris vulnus	Plaie du médiastin antérieur	Wunde des vor- deren Media- stinum	Ferita del media- stino anteriore
1117. Pericardii et cordis vulnus	Plaie du péricarde et du cœur	Wunde des Peri- cardiums und Herzens	Ferita del peri- cardio e del cuore
1118. Cordis aut pul- monis sine vul- nere contusio	Contusion du cœur ou du poumon sans plaie	Contusion des Herzens oder der Lunge ohne Wunde	Contusione del cuore o del pol- mone senza ferita

1109. Fracture of the ribs (including costal cartilages), without injury to lung or heart.

1110. Fracture of the ribs (including costal cartilages), with injury to lung.

a. with emphysema.b. with pneumothorax.

c. with hæmothorax. 1111. Fracture of the ribs (including costal cartilages), with injury to heart or pericardium.

1112. Fracture of the sternum.

1113. Wound of the parietes.

a. with wound of intercostal artery.

b. with wound of internal mammary artery.

1114. Perforating wound of the chest.

1115. Penetrating wound of the pleura or lung.

1116. Wound of the anterior mediastinum.

1117. Wound of the pericardium and heart.

1118. Contusion of the heart or lung without wound.

LATIN Eq.FRENCHGERMANFLATIN1119. Cordis and planom racturamRubrur du como sans blessureo fractureRubrur des Her zens ode ohn wunde och wunde och retra vannesRubrur des Her zens ode ohn wunde och verletzunge rende KörperRottura de locoro senza fraita o fratura1120. Alise pomo a solonoms s. Corpora adventitaiAutres Issions de pomo Corpora dventitaiAutres Issions de pomo CorporationAutres Issions corporationAutres Issions corporationAut		23	36	
monis diruptio cita vuluus aut fracturamo.d. u poumon fracturezens oder der Lunge ohne Wunde oder Fracturo.d. o.de Johnone fractura1120. Alie pulsones a. Corpora adventitiAntres lésions des poumonsAndree Lungen- verletzungenAltre lesioni dei polmoni1120. Alie pulsones a. Corpora adventitiAntres lésions des poumonsAndree Lungen- verletzungenAltre lesioni dei polmoni1121. Contusio 1122. Stremma a. SpineContusion EffortContusion VerstauchungContusion Torsione1123. Vuluus a. SpineEffort fracture de la col lone sansluxa- tion de la col lone sansluxa- tion de la co- loneContusion VerstauchungContusion Torsione1125. Spina fracta et dulla compressa sioneFracture et luxa- tion de la col loneFracture de la co- lone esansluxa- tion de la col loneFracture de la co- lone kansluxa- tion de la moëlleFractur de la sione esion de la moëlleFractur a della spina dorsale1126. Spinae fracta dulla compressa sione methodulla la- sioneFracture compli- quéeComplicite Frac- turFractura comiun- tur1127. Spinae fractura sione sione della mi- dulla compressa sione della moëlleArec lésion de la merés pinaus nerés pinau complèteMit Verletzang des RückemarksSema fasione della midolla1128. Spinae Intatio, aut imperfectaArec lésion de la moëlleMit Verletzang des RückemarksSlogamento della midolla spinale1129. Medulla sine fra- tura aut luxa- <br< td=""><td>LATIN EQ.</td><td>FRENCH</td><td>GERMAN</td><td>ITALIAN</td></br<>	LATIN EQ.	FRENCH	GERMAN	ITALIAN
lessionespoumonsverletzungenpolmonia. Corpora adventitiaCorps étrangersFrende KörperCorpi estranei1121. ContusionContusionContusionContusion1122. StremmaEffortVerstauchungTorsione1123. VulnusBlessureWundeFeritaa. Spinsde la colonne ver tébraledes Rückgratsdella spina dorsale1124. Spina fracta, non autem loco motaFracture de la co- lonneFracture des Rück- grats ohne Ver- renkungFractura della spina dorsale1125. Spina fracta et loco motaFracture e luxa- tion de la co- lonneFracture des Rück- grats ohne Ver- renkung des sione della midelFrattura adella spina dorsale1126. Spinae fractura foras patensFracture compli- acec compres- sione della möelleComplicite Frac- met CorpFrattura cominu- tiva1127. Spinae fractura sioneFracture compli- guéeOhne Verletzung an metileFrattura cominu- tiva1128. Spinae Inzatio, aut perfecta ac. Sine fractura b. Cum medulle la- sioneAree lásion de la moëlleMit Verletzung an RückenmarksMit Verletzung an moëlle moëlle e on complèteMit Verletzung an RückenmarksSione della midolla spinal1129. Medulla concusa tione compressa tione compressaCompression de la moëlle e sant fracture niluxa- to ne compression de la <td>monis diruptio citra vulnus <i>aut</i></td> <td>ou du poumon sans blessure ou</td> <td>zens oder der Lunge ohne Wunde oder</td> <td>o del polmone senza ferita o</td>	monis diruptio citra vulnus <i>aut</i>	ou du poumon sans blessure ou	zens oder der Lunge ohne Wunde oder	o del polmone senza ferita o
LESIONES A TERGO.1121. Contusion 1122. Stremma a. SpinaContusion Effort Blessure de la colonne ver- toraleContusion Effort Blessure de la colonne ver- toraleContusion Winde de strickgratsContusion Torsione1124. Spina fracta, non autem locomotaFracture de la colonne ver- torne sans luar, ion de la colonne tionFracture de la colonne torne de la colonne 	1120. Aliæ pulmonum læsiones			
1121. ContusioContusionContusionContusion1122. StremmaEffortEffortVerstauchungTorsione1123. VulnusBlessuredela spina dorsaleFracture de la co- lonne sans luxa- tionFracture de la co- lonne sans luxa- 	a. Corpora adventitia	Corps étrangers	Fremde Körper	Corpi estranei
1122. StremmaEffortVerstauchungTorsione1123. VulnusBlessureWundeFeritaa. Spinæde la colome ver- tébralede Rückgratsdella spina dorsale1124. Spina fracta, non autem loco motaFracture de la co- lone sans luxa- tionFracture de la co- lonne sans luxa- tionFracture de la co- lonneFracture de la co- lonneFracture a lussa- zione1125. Spina fracta et dula compressa fractura simplexFracture comple- soinde la moëlleFracture compli- quéeFracture compli- guéeFratura semplice, com compress- sione della mi- dolla spinale1127. Spinæ fractura soneFracture compli- quéeOhne Verletzung des RückenmarksSenza lesione della midolla1128. Spinæ luxatio, aut imperfectaAvee lésion de la moëlleMit Verletzung des RückenmarksMit Verletzung des RückenmarksSlogamento della spinal dorsale1129. Medulla concussa tion e compressa tione compressaSans fracture Avee fractureMit Fractur de la moëlleSlogamento della spinal1130. Medulla sine frac- tura aut luxa- tionPlaie on déchirure de la moëlleCompression des RückenmarksSlogamento ella spinale1131. Medullavulnerata aut lacerataPlaie on déchirure de la moëllePlaie on déchirure de la moëlleFeri		LÆSIONES A	TERGO.	
1123. Vulnus a. SpinæBlessure de la colonne ver- tébraleWunde des RückgratsFerita della spina dorsale1124. Spina fracta, non autem loco motaFracture de la co- lonne sans luxa- tionFracture de la co- lonneFracture de la moëlleSens la co- lonneFracture de la co- lonneCompleitaSenza lessone della spinal1128. Spina loratara ingerfectaAree lésion de la moëlleMit Verletzung des RickenmarksMit Verletzung des lone FracturSogamento della midolla1129. Medulla concussa ione compressa tionCompression de la moëlleMit Fractur de la mo	1121. Contusio	Contusion	Contusion	Contusione
a. Spinsde la colonne ver- tébraledes Rückgratsdella spina dorsale1124. Spina fracta, non autem loco motaFracture de la co- lone sans luxa- tionFracture de la co- lone sans luxa- tion de la co- lone o motaFracture de la co- lone sans luxa- tion de la co- lone and loneFractur des RückgratsFrattura della spina dorsale senza lussazione1125. Spina fracta et loco motaFracture et luxa- tion de la co- lonneFracture et luxa- tion de la co- lonneFracture et luxa- tion de la co- lonneFracture de la co- tom de la co- lonneFracture de la co- tom de la co- lonneFracture de la co- tom de la co- lonneFracture de la co- spinal dorsaleFrattura della spina dorsale1126. Spinze cum me- dulla compressa fractura simplexFracture compres- sion de la moëlleFracture compres- sion de la moëlleFracture de la co- pression de la moëlleFracture a lussa- zione della mi- dolla spinale1127. Spinze fractura sioneFracture compli- quéeCom picter Frac- turCon lesione della midolla1128. Spina luxatio, aut meerfecta erfectaLuxation de la co- moëlleMit Verletzung von SpinalnervenCon lesione della spinal spinal1129. Medulla concussa tone compressa tione compressa tone compressa tone compressa tone compressa tone compressaCompression des midollaSogamento della spinal spinal1130. Medulla vulnerata aut lacerataPlaie on déchirure de la moëlleCompression des midolla spinaleMidolla spinale concusol de la midolla s	1122. Stremma	Effort	Verstauchung	Torsione
tóbrale1124. Spina fracta, non autem loco motaFracture de la co- lonne sans luxa- tionFracture de la co- lonne sans luxa- tionFracture de la co- grats ohne Ver- renkungFrattura della spina dorsale1125. Spina fracta et loco motaFracture et luxa- tion de la co- lonneFracture et luxa- tion de la co- lonneFractur des Rück- grats ohne Ver- renkungFrattura della spina dorsale1126. Spinæ cum me- dulla compressa fractura simplexFracture es imple, avec compres- sion de la moëlleFracture compli- quéeFracture compli- turFracture compli- della spinale1127. Spinæ fractura sioneFracture compli- quéeSans lésion de la moëlleMit Verletzung des SpinalnervenSenza lesione della midolla1128. Spine luxatio, aut imperfectaAvec lésions des norel espinalumlæsioneMit Verletzung des SpinalnervenSigamento della spinal1129. Medulla concussa tione compressa tione compressa tione compressaCompression de la moëlle épinièreSigamento della spinalSlogamento della spinal1130. Medulla sine frac- tura aut luxa- tionCompression de la moëlle épinièreCompression de la soide le anoëlleCompression della mit FracturConcussione della midolla spinale1131. Medullav	1123. Vulnus	Blessure	Wunde	Ferita
autem loco motalonne sans luxa- tiongrats ohne Ver- renkungspinadorsale senza lussazione1125. Spina fracta et loco motaFracture et luxa- tion de la co- lonneFracture et luxa- tion de la co- lonneFractur und Ver- renkungFractura e lussa- zioneFrattura e lussa- zione1126. Spinæ cum me- dulla compressa fractura simplexFracture simple, avec compres- sionde la moëlleFracture omple, avec compres- sionde la moëlleFractura the lussa- renkungFractura e lussa- zioneFractura e lussa- zione1127. Spinæ fractura foras patens sioneFracture compli- quéeComplicirte Frac- turComplicirte Frac- turFrattura cominu- tiva1128. Spinæ luxatio, aut imperfectaLuxation de la co- lorm fracturaAree lésions des merf spinauxMit Verletzung des Rückgrat, theil- weise oder voll- ständigeMit Verletzung ces midollaSlogamento della spinal dorsale1129. Medulla concussa tione compressa tione compressa tione compressaCompression de la moëlleMit Fractur Ohne FracturSlogamento della spinal1131. Medullavulnerata aut lacerataPlaie ou déchirure de la moëllePlaie ou déchirure de la moëlleSungession de la moëlleSompression de la midolla spinale1131. Medullavulnerata aut lacerataPlaie ou déchirure de la moëllePlaie ou déchirure de la moëlleFerita o lacerazi- one della mi-	a. Spinæ		des Rückgrats	della spina dorsale
loco motation de la co- lonnerenkung des Rückgratszionedella spina dorsale1126. Spinæ cum me- dulla compressa fractura simplexFracture simple, avec compres- siond la moëlleFracture simple, avec compres- siond la moëlleFracture, mitFractura semplice, con- pression des RückenmarksFrattura semplice, con- con compres- sione della mi- dolla spinale1127. Spinæ fractura foras patensFracture compli- quéeComplicite Frac- turFrattura cominu- tivaa. Sine medullæ læ- sioneSans lésion de la moëlleOhne Verletzung des RückenmarksSenza lesione della midollab. Cum nervorum spinalium læsioneAvec lésions de la moëlleMit Verletzung von SpinalnervenCon lesione della midolla1128. Spinæ luxatio, aut imperfectaLuxation de la co- lonne vertébrale partielleMit Verletzung von SpinalnervenSlogamento della spina1129. Medulla concussa tione compressa tione compressaCompression de la moëlleMit Fractur Mit FracturSlogamento della spina1130. Medulla sine frac- tura aut luxa- tionCompression de la moëlleCompression de la moëlleCompression de la midolla spinale1131. Medullavulnerata aut lacerataPlaie ou déchirure de la moëlleWunde oder Zer- reissung desFerita o lacerazi- one della mi-		lonne sans luxa-	grats ohne Ver-	spina dorsale
dulla compressa fractura simplexavec compres- sion de la moëllemit pressioncompression pressioncon compres- sione1127. Spinæ fractura foras patensFracture compli- quéeComplicitre Frac- turComplicitre Frac- turFrattura cominu- tivaa. Sine medullæ læ- sioneSans lésion de la moëlleOhne Verletzung des RückenmarksSenza lesione della midollab. Cum medullæ læ- sioneAvec lésion de la moëlleMit Verletzung des RückenmarksCon lesione della midolla1128. Spinæ luxatio, aut imperfectaLuxation de la co- lonne vertébrale partielleVerrenkung am Rückgrat, theil- weise oder voll- ständigeSlogamento della spinal1129. Medulla concussa tione compressaCompression de la moëlleCompression de la midollaSlogamento della spinal1130. Medulla sine frac- tura aut luxa- tione compressaCompression de la moëlleCompression des RückenmarksConcussione della midolla1131. Medullavulnerata aut lacerataPlaie on déchirure de la moëlleWinde oder Zer- reissung desFerita o lacerazi- one della mi- dolla spinale		tion de la co-	renkung des	zione della
1127. Spinæ fractura foras patensFracture compli- quéeComplicirte Frac- turFrattura cominu- tivaa. Sine medullæ læ- sioneSans lésion de la moëlleOhne Verletzung des RückenmarksSenza lesione della midollab. Cum medullæ læ- sioneAvec lésion de la moëlleMit Verletzung des RöckenmarksSenza lesione della midollac. Cum nervorum spinalium læsioneAvec lésions des nerfs spinaluxMit Verletzung von SpinaluervenCon lesione della midolla1128. Spinæ luxatio, aut imperfectaLuxation de la co- lonne vertébrale partielleVerrenkung am Rückgrat, theil- weise oder voll- ständigeSlogamento della spinal vertébrale parziale o com- pletaa. Sine fractura b. Cum fracturaSans fracture Avec fractureOhne Fractur Mit FracturSlogamento della spinal1129. Medulla concussa tione compressaCompression de la moëlleCompression de la moëlleCompression des RückenmarksConcussione della midolla1130. Medulla sine frac- tura aut luxa- tionCompression de la moëlleCompression des RückenmarksCompression des RückenmarksCompression della midolla spinale1131. Medullavulnerata aut lacerataPlaie ou déchirure de la moëlleWunde oder Zer- reissung desFerita o lacerazi- one della mi-	dulla compressa	avec compres-	mit Com- pression des	con compres- sione della mi-
a. Sine medullæ læ- sioneSans lésion de la moëlleOhne Verletzung des RückenmarksSenza lesione della midollab. Cum medullæ læ- sioneAvec lésion de la moëlleMit Verletzung des 				Frattura cominu-
sionemoëlleRückenmarksmidollac. Cum nervorum spinaliumlæsioneAvec lésions des nerfs spinauxMit Verletzung von SpinalnervenCon lesione della nervi spinali1128. Spinæ luxatio, aut imperfecta aut perfectaLuxation de la co- lonne vertébrale partielle ou complèteVerrenkung am Rückgrat, theil- weise oder voll- ständigeSlogamento della spina dorsale parziale o com- pletaa. Sine fractura b. Cum fracturaSans fractureOhne Fractur Mit FracturSenza frattura Con frattura1129. Medulla concussa tione compressaCompression de la moëlle sans fracture ni luxa- tionCompression de la moëlle sans fracture ni luxa- tionCompression des ne FracturCompression des RückenmarksCompression des sola erretur oder Verrenk- ungCompression des sola erretur oder Verrenk- ungCompression des ne Fractur oder Zer- reissung desFerita o lacerazi- one della mi-	a. Sine medullæ læ-	Sans lésion de la	Ohne Verletzung des Rückenmarks	
spinalium læsionenerfs spinauxSpinalnervennervi spinali1128. Spinæ luxatio, aut imperfectaLuxation de la co- lonne vertébrale partielleVerrenkung am 				
imperfectalonne vertébrale partielleRückgrat, theil- weise oder voll- ständigespinadorsale parziale o com- pletaa. Sine fractura b. Cum fracturaSans fractureOhne FracturSenza frattura ComplèteSenza frattura Con frattura1129. Medulla concussaCommotion de la moëlle épinièreErschütterungdes RückenmarksConcussione della midolla spinale1130. Medulla sine frac- tura aut luxa- tione compressaCompression de la moëlleCompression de la moëlleCompression des suckenmarksCompression des suckenmarks1131. Medulla vulnerata aut lacerataPlaie ou déchirure de la moëllePlaie ou déchirure de la moëlleWunde oder Zer- reissungFerita o lacerazi- one della mi-				
b. Cum fracturaAvec fractureMit FracturCon frattura1129. Medulla concussaCommotion de la moëlle épinièreMit FracturCon frattura1130. Medulla sine frac- tura aut luxa- tione compressaCompression de la moëlle sans fracture ni luxa- tionCompression des Rückenmarks ohne Fractur oder Verrenk- ungCompressione della midolla spinale1131. Medulla vulnerata aut lacerataPlaie ou déchirure de la moëlleWunde oder Zer- reissung desFerita o lacerazi- one della mi-	imperfecta aut	lonne vertébrale partielle ou	Rückgrat, theil- weise oder voll-	spina dorsale parziale o com-
1129. Medulla concussaCommotion de la moëlle épinièreErschütterung des RückenmarksConcussione della midolla spinale1130. Medulla sine frac- tura aut luxa- tione compressaCompression de la moëlle sans fracture ni luxa- tionErschütterung des RückenmarksConcussione della 		Sans fracture	Ohne Fractur	🛓 Senza frattura
1130. Medulla sine frac- tura aut luxa- tione compressamoëlle épinièreRückenmarksmidolla spinale1130. Medulla sine frac- tura aut luxa- tione compressaCompression de la moëlleCompression des fracture ni luxa- tionCompression des Rückenmarks ohneCompression des Rückenmarks ohneCompression della midolla spinale1131. Medulla vulnerata aut lacerataPlaie ou déchirure de la moëllePlaie ou déchirure reissungWunde oder Zer- reissungFerita o lacerazi- one				
tura aut luxa- tione compressa fracture ni luxa- tion fracture ni luxa- tion der Verrenk- aut lacerata Plaie ou déchirure aut lacerata de la moëlle Rückenmarks midolla spinale ohne Fractur senza frattura o oder Verrenk- ung Verrenk- reissung des one della mi-	1129. Medulla concussa			
aut lacerata de la moëlle reissung des one della mi-	tura aut luxa-	moëlle sans fracture ni luxa-	Rückenmarks ohne Fractur oder Verrenk-	midolla spinale senza frattura o
			reissung des	one della mi-

- 1119. Rupture of the heart or lung without wound or fracture.
- 1120. Other injuries of lungs.

a. Foreign bodies.

INJURIES OF THE BACK. (Including the whole vertebral column.)

- 1121. Contusion.
- 1122. Sprain.
- 1123. Wound.

a. Of spine.

1124. Fracture, without displacement.

1125. " with displacement.

1126. Simple fracture with compression of cord.

1127. Compound fracture.

- a. without injury to cord.
- b. with injury to cord.
- c. with injury to spinal nerves.
- 1128. Dislocation of spine, partial or complete.
 - a. without fracture.
 - b. with fracture.
- 1129. Concussion of cord.
- 1130. Compression of cord without fracture or dislocation.

1131. Wound or laceration of cord.

LÆSIONES IN ABDOMINE, SIVE VENTRE.

LATIN EQ.	FRENCH	German	ITALIAN
1132. Contusio	Contusion	Contusion	Contusione
1133. Contusio ruptis musculis	Contusion avec rupture des muscles	Contusion mit Ruptur der Muskeln	Contusione con rottura di mus- coli
1134. Contusio ruptis visceribus	Contusion avec rupture des vis- cères	Contusion mit Ruptur der Ein- geweide	Contusione con rottura delle viscere
1135. Abdominis vulnus	Plaie des parois de l'abdomen	Wunde der Bauch- decken	Ferita delle pareti
a. Integumentum non penetrans	Superficielle	Oberflächliche	Superficiale
b. Integumentum pe- netrans	Pénétrante	Penetrirende	Penetrante
1136. Abdominis vulnus cum viscerum illæsorum pro- lapsione	Plaie des parois avec sortie des viscères non blessés	Wunde der Bauch- decken mit Vor- fall der unver- letzten Einge- weide	Ferita delle pareti con protrusione delle viscere non offese
1137. Abdominis vulnus cum viscerum læsorum pro- lapsione	Plaie des parois avec sortie des viscères blessés	Wunde der Bauch- decken mit Vor- fall der ver- wundeten Ein- geweide	Ferita delle pareti con protrusione delle viscere ferite
1138. Abdominis vulnus cum viscerum in sede manen- tium vulnere	Plaie des parois avec blessure mais sans sortie des viscères	Wunde der Bauch- decken mit Ver- wundung der nicht vorgefal- lenen Einge- weide	Ferita delle pareti con ferita del- le viscere non- protruse
1139. Viscerum vulnus sine abdominis vulnere	Blessure des vis- cères sans bles- sure des parois	Wunde der Einge- weide ohne Wunde der Bauchdecken	Ferita delle vi- scére senza fe- rita delle pareti
a. Per rectum	Par le rectum	Durch den Mast- darm	Per l' intestino retto
b. Per vaginam	Par le vagin	Durch die Scheide	Per la vagina
1140. Corpora adven- titia in peri- tonæo sita	Corps étrangers de la cavité péritonéale	Fremde Körper in der Bauchhöhle	Corpi estranei nella cavità de peritoneo
1141. Corpora adven- titia in ven- triculo	Corps étrangers de l'estomac	Fremde Körper im Magen	Corpi estranei nello stomaco
1142. Corpora adven- titia in intestinis	Corps étrangers et concrétions des intestins	Fremde Körper und Concre- tionen im Darm- kanal	Corpi estranei e concrezioni intestinali

· · ·	INJURIES OF THE ABDOMEN.
1132.	Contusion.
1133.	" with rupture of muscles.
1134.	" with rupture of viscera.
1135.	Wound of parietes.
	a. Superficial.
	b. Penetrating.
1136.	" " with protrusion of uninjured viscera.
1137.	" " with protrusion of wounded viscera.
1138.	" " with wound of unprotruded viscera.

1139. Wound of viscera without wound of parietes.

a. through the rectum.

b. " vagina. 1140. Foreign bodies in the peritoneal cavity

1141. stomach. ,, 99

intestine. 1142. ,, 12

LÆSIONES IN PELVI ET GENITALIBUS.

LATIN EQ.	FRENCH	GERMAN	ITALIAN
1143. Contusio	Contusion	Contusion	Contusione
1144. Urethræ masculæ perinei, scroti, penisque vulnus	Blessure de l'urèthre chez l'homme, du pé- rinée, du scro- tum et du pénis	Wunde der männ- lichen Harn- röhre, des Damms, Hoden- sacks und Glieds	Ferita del uretra maschia, del perineo, dello scroto e del pene
1145. Perinei muliebris et vulvæ vulnus	Blessure du pé- rinée chez la femme, et de la vulve	Wunde des weib- lichen Damms und der äusse- ren Scham	Ferita del peri- neo e della vul- va nella fem- mina
1146. Vaginæ et partium interiorum mu- liebrium vulnus	Blessure du vagin et des organes sexuels internes	WundederScheide und der inneren weiblichen Or- gane	Ferita della va- gina e degli or- gani interni femminili
1147. Recti intestini vulnus	Blessure du rec- tum	Wunde des Mast- darms	Ferita dell' inte- stino retto
1148. Ani vulnus	Blessure de l'anus	Wunde des Afters	Ferita dell' ano
1149. Vesicæ vulnus	Blessure de la vessie	Wunde der Blase	Ferita della ve- scica
1150. Vesicæ sine vul- nere ruptio aut laceratio	Rupture de la vessie, sans blessure	Ruptur der Blase ohne Wunde	Rottura della ve- scica senza ferita
1151. Vesicæ ex frac- tura ruptio aut laceratio	Rupture de la ves- sie avec frac- ture	Ruptur der Blase durch Fractur	Rottura della ve- scica da frat- tura
1152. Urethræ ex pelvis fractura lacera- tio	Déchirure de l'urèthre, avec fracture du bassin	Zerreissung der Harnröhredurch Beckenfractur	Lacerazione dell' uretra con frat- tura della pelvi
1153. Urethræ diruptio	Rupture de l'urè- thre	Ruptur der Harn- röhre	Rottura dell' ure- tra
1154. Læsiones utero gravido illatæ	Lésions de l'utérus pendant la ges- tation	Verletzungen der schwangeren Gebärmutter	Lesioni dell' utero gravido
1155. Corpora adven- titia in vagina	Corps étrangers du vagin	Fremde Körper in der Scheide	Corpi estranei nella vagina
1156. Corpora adven- titia in recto in- testino	Corps étrangers du rectum	Fremde Körper im Mastdarm	Corpi estranei nell' intestino retto
1157. Corpora adventi- tia in vesica et urethra	Corps étrangers dans la vessie et dans l'urèthre	Fremde Körper in der Blase und der Harnröhre	Corpi estranei nella vescica e nell' uretra

241

INJURIES OF THE PELVIS AND ORGANS OF GENE-RATION.

1143.	Contusion.
1144.	Wound of the male urethra, perineum, scrotum, and penis.
	subminister and a submit allowed the
1145.	" female perineum and vulva.
1146.	" vagina and internal female organs.
1147.	" rectum.
1148.	" anus.
1149.	" bladder.
1150.	Rupture or laceration of the bladder without wound.
1151.	" " " from fracture.
1152.	Laceration of urethra from fracture of pelvis.
1153.	Rupture of urethra.
1154.	Injuries of the pregnant uterus.
1155.	Foreign bodies in the vagina.
1156.	" " rectum.
1157.	" " bladder and urethra.

R

LATIN EQ.	FRENCH	GERMAN	ITALIAN
1158. Fractum et loco motum os coxa- rum	Fracture et luxa- tion du bassin	Fractur und Ver- renkung des Beckens	Frattura e lussa- zione della pelvi
1159. Testiculi con-	Contusion du tes-	Contusion des	Schiacciatura del
tusio	ticule	Hodens	testicolo
a. Cum formata	Avec formation	Mit Bildung von	Con ematocele in-
hæmatocele	d'hématocèle	Haematocele	dotta
1160. Testiculi vulnus	Plaie du testicule	Wunde des Ho- dens	Ferita del testicolo
1161. Vasis deferentis	Rupture du canal	Ruptur des vas de-	Rottura del vaso
diruptio	déférent	ferens	deferente
1162. Funiculi seminalis hæmatocele dif- fusa	Hématocèle dif- fuse du cordon	Diffuse Haema- tocele des Sa- menstrangs	Ematocele diffusa del cordone spermatico
1163. Genitalia mutilata	Mutilation des or-	Verstümmelung	Mutilazione degli
	ganes génitaux	der Genitalien	organi genitali

242

IN MEMBRIS SUPERIORIBUS LÆSIONES.

1164. Contusio	Contusion	Contusion	Contusione
1165. Stremma	Entorse	Verstauchung	Distorsione
1166. Vulnus	Plaie	Wunde	Ferita
1167. Articuli vulnus	Plaie d'articula- tion	Wunde des Ge- lenks	Ferita delle arti- colazione
1168. Bursarum læ- siones	Lésions des bourses mu- queuses	Verletzungen der Schleimbeutel	Lesioni delle borse
1169. Epiphysium di- ductio	Séparation des épiphyses	Trennung der Epi- physen	Distacco delle epifisi
1170. Claviculæ, sive juguli fractura	Fracture de la clavicule	Fractur des Schlüsselbeins	Frattura della clavicola
1171. Ossis scapularum fractura	Fracture de l'é- paule	Fractur des Schul- terblatts	Frattura della scapola
1172. Humeri fractura	Fracture de l'hu- mérus	Fractur des Ober- armknochens	Frattura dell' omero
1173. Brachii fractura	Fracture de l'a- vant-bras	Fractur des Vor- derarms	Frattura dell' avanbraccio
a. Radii	Du radius	Des Radius	Del radio
b. Ulnæ	Du cubitus	Der Ulna	Dell' ulna
c. Ossium amborum	Des deux os	Beider Knochen	Ambo le ossa.
1174. Carpi, metacarpi, et phalangium fractura	Fracture du carpe, métacarpe et des phalanges	Fractur der Hand- wurzel, Mittel- hand und Fin- gerknochen	Frattura del car- po, metacarpo e delle falangi

LOCAL INJURIES.

1158.	Fracture and dislocation of the pelvis.
	Note any injury of adjoining or included soft
	parts that may be associated.
1120	Q

1159. Contusion of testicle.

a. With formation of hæmatocele (true or false).

1160. Wound of testicle.

1161. Rupture of vas deferens.

- 1162. Diffused hæmatocele of cord.
- 1163. Mutilation of genitals. (Specify the part.)

INJURIES OF THE UPPER EXTREMITIES.

- 1164. Contusion.
- 1165. Sprain. (Specify which joint.)
- 1166. Wound.
- 1167. " of joint.
- 1168. Injuries of bursæ.
- 1169. Separation of epiphyses.
- 1170. Fracture of the clavicle.
- 1171. " " scapula.
- 1172. " " humerus.
- 1173. " " bones of the forearm.

a. radius.

- b. ulna.
- c. both bones.
- 1174. " " carpus, metacarpus, and phalanges.

Note.—In all cases of fracture, state whether simple, comminuted, or compound, and whether by direct or indirect violence.

R 2

	LATIN EQ.	FRENCH	GERMAN	ITALIAN
1175.	Fractura surcula- ria, <i>sive</i> ossis flexura	Fracture incom- plète	Biegung der Knochen	Frattura incom- pleta dell' osso
1176.	Claviculæ luxatio	Luxation de la clavicule	Verrenkung der Clavicula	Slogamento della clavicola
1177.	Scapulæ luxatio	Luxation de l'omo- plate	Verrenkung der Scapula	Slogamento della scapola
1178.	Humeri luxatio	Luxation de l'hu- mérus	Verrenkung des Humerus	Slogamento dell omero
1179.	Radii luxatio	Luxation du ra- dius	Verrenkung des Radius	Slogamento del radio
1180.	Ulnæ luxatio	Luxation de l'ulna	Verrenkung der Ulna	Slogamento dell' ulna
1181.	Radii et ulnæ luxatio	Luxation duradius et du cubitus	Verrenkung des Radius and der Ulna	Slogamento del radio e dell' ulna
1182.	Carpi luxatio	Luxation du carpe	Verrenkung des Carpus	Slogamento del carpo
1183.	Metacarpi lux- atio	Luxation du méta- carpe	Verrenkung des Metacarpus	Slogamento del metacarpo
1184.	Phalangium pol- licis luxatio	Luxation des pha- langes du pouce	Verrenkung der Phalangen des Daumens	Slogamento delle falangi del pol- lice
1185.	Phalangium digi- torum luxatio	Luxation des phalanges des doigts	Verrenkung der Phalangen der Finger	Slogamento delle falangi delle dita

IN MEMBRIS INFERIORIBUS LÆSIONES.

1186. Contusio	Contusion	Contusion	Contusione
1187. Stremma	Entorse	Verstauchung	Distorsione
1188. Vulnus	Plaie	Wunde	Ferita
1189. Articuli vulnus	Plaie d'articula- tion	Wunde des Ge- lenks	Ferite dell' arti- colazione
1190. Bursarum læsi- ones	Lésions des bourses mu- queuses	Verletzungen der Schleimbeutel	Lesione delle borse
1191. Epiphysium di- ductio	Séparation d'épi- physes	Trennung der Epiphysen	Distacco delle epifisi
1192. Femoris fractura	Fracture du fémur	Fractur des Ober- schenkelkno- chens	Frattura del fe- more
1193. Cervicis femoris fractura	Fracture du col du fémur	Fractur des Halses des Oberschen- kelknochens	Frattura del collo del femore

	LOCA	L IN	JUF	RIES.
--	------	------	-----	-------

1175.		ick frac bone.)	ture, or bending of bone. (Specify
1176.	Dislocati	ion of th	e clavicle.
1177.	"	"	scapula.
1178.	"	"	humerus.
1179.	"	,,	radius.
1180.	"	"	ulna.
1181.	"	"	radius and ulna.
1182.	"	"	carpus.
1183.	,,,,,,,,,,,,,,,,,,,,,,,,,,,,,,,,,,,,,,,	"	metacarpus.
1184.	"	"	phalanges of the thumb.
1185.	,, dire		phalanges of the fingers. In all cases of dislocation, state the I whether simple or compound.

INJURIES OF THE LOWER EXTREMITIES.

- 1186. Contusion.
- 1187. Sprain. (Specify which joint.)
- 1188. Wound.
- 1189. " of joint.,
- 1190. Injuries of bursæ.
- 1191. Separation of epiphyses.
- 1192. Fracture of the femur.
- 1193. " " cervix femoris.

	246		
LATIN EQ.	FRENCH	GERMAN	ITALIAN
1194. a. Eadem intra cap- sulam	Fracture intracap- sulaire	Intracapsuläre	Frattura del collo intracapsulare
1195. b. Eadem extra cap- sulam	Fracture extra- capsulaire	Extracapsuläre	Frattura del collo extra capsulare
1196. Processus ma- joris fractura	Fracture du grand trochanter	Fractur des Tro- chanter major	Frattura del tro- cantere mag- giore
1197. Patellæ fractura	Fracture de la rotule	Fractur der Knie- scheibe	Frattura della rotula
1198. Cruris, utriusque ossis fractura	Fracture de la jambe, des deux os	Fractur des Unter- schenkels, bei- der Knochen	Frattura della gamba, d'ambe- due le ossa
1199. Tibiæ solius frac- tura	Fracture du tibia	Fractur des Schienbeins al- lein. Syn. der Tibia	Frattura della ti- bia
1200. Suræ solius frac- tura	Fracture du pé- roné	Fractur des Wa- denbeins allein. Syn. der Fibula	Frattura della fi- bula
1201. Ossium pedis fractura	Fracture des os du pied	Fractur der Fuss- knochen	Frattura delle ossa del piede
a. Tarsi	Du tarse	Des Tarsus	Del tarso
b. Metatarsi	Du métatarse	Des Metatarsus	Del metatarso
c. Phalangium digi- torum	Des phalanges des orteils	Der Phalangen der Zehen	Delle falangi delle dita del piede
1202. Fractura sur- cularia, sive ossis flexura	Fracture incom- plète	Biegung der Knochen	Frattura incom- pleta dell'osso
1203. Loco motum femur ad coxam	Luxation de la hanche	Verrenkung der Oberschenkels im Hüftgelenk	Lussazione del femora all'anca
1204. Loco mota patella	Luxation de la rotule	Verrenkung der Kniescheibe	Lussazione della rotula
1205. Loco motum genu	Luxation du genou	Verrenkung des Knies	Lussazione del ginocchio
a. Subluxatio	Subluxation	Subluxation	Sublussazione
b. Imperfecta	Partielle	Theilweise	Parziale
c. Perfecta	Complète	Vollständige	Completa
1206. Loco motum suræ caput	Luxation de la tête du péroné	Verrenkung des Kopfs des Wa- denbeins	Lussazione del capo del perone
1207. Loco motus pes circa talos	Luxation du cou- de-pied	Verrenkung des Fusses, am Knöchel	Lussazione del piede, alla ca- viglia o nodo
a. Cum tibiæ et fibulæ fractura	Avec fracture du tibia et du péroné	Mit Fractur des Schienbeins und Wadenbeins	Con frattura della tibia e fibola

LOCAL INJURIES.

1194.	Fracture o	f the c	ervix femoris : a. Intracapsular.
1195.	,,	,,	b. Extracapsular.
1196.	"	"	trochanter major.
1197.	"	"	patella.
1198.	"	,,	leg, both bones.
1199.	"	"	tibia alone.
1200.	."	"	fibula alone.
1201.	"	"	bones of the foot.
1202.		le, com	a. of the tarsus. b. ,, metatarsus. c. ,, phalanges of toes. -In all cases of fracture, state whether minuted, or compound. cture, or bending of bone.
1203.	Dislocatio	on of t	the femur at the hip.
1204.	"	,,	patella.
1205.	"	"	knee.
			a. Subluxation. b. Partial.
1206.	Dislocatio	on of h	c. Complete. lead of the fibula.
1207.	"	ť	he foot, at the ankle.
	a. with	fractu	re of the tibia and fibula.

	240		
LATIN EQ.	FRENCH	GERMAN	ITALIAN
b. Cum fibulæ solius fractura	Avec fracture du péroné seulement	Mit Fractur des Wadenbeins al- lein	Con frattura della sola fibola
c. Sine fractura	Sans fracture	Ohne Fractur	Senza frattura
1208. Loco motus pes calcaneum inter astragalumque, et os scaphoides inter astraga- lumque	Luxation des ar- ticulations cal- canéo-astra- galiennes et scapho-astraga- liennes	Verrenkung des Fusses in der Articulatio talo- calcanea und in der Articulatio talo-navicularis	Lussazione delle articolazioni calcaneo-astra- galoide e scafo- astragaloide
1209. Loco motus astra- galus	Luxation de l'as- tragale	Verrenkung des Sprungbeins. Syn. Talus oder Astragalus	Lussazione déll' astragalo
1210. Loco motum os calcis	Luxation du cal- canéum	Verrenkung des Fersenbeins. Syn. Calcaneus	Lussazione del calcagno
1211. Loco mota cætera tarsi ossa	Luxation des autres os du tarse	Verrenkung an- derer Fusswur- zelknochen	Lussazione delle altre ossa del tarso
1212. Loco motus meta- tarsus et pha- langes	Luxation des mé- tatarsiens et des phalanges	Verrenkung der Mittelfuss- und Zehenknochen	Lussazione del metatarso, e delle falangi

LOCAL INJURIES.

b. with fracture of the fibula only.

c. without fracture.

- 1208. Dislocation at the calcaneo-astragaloid and scaphoastragaloid joints.
- 1209. Dislocation of the astragalus.
- 1210. " " os calcis.
- 1211. " " other tarsal bones.
- 1212. " " metatarsus and phalanges. Note.—In all cases of dislocation, state the direction, and whether simple or compound.

250

APPENDIX.

OPERA CHIRURGICA.

TUMORUM A PARTIBUS ABLATIO.

LATIN EQ. Tumorum fluidorum paracentesis

a. Per galvanopunctionem

b. Per sequentes infusiones

c. Per derivationem

FRENCH Ponction de tumeurs fluides

Avec électro-puncture Avec injections subséquentes Avec drainage

Paracentese von Geschwülsten mit flüssigem Inhalt Mit Galvanopunctur Mit nachfolgenden Einspritzungen Mit Drainage

GERMAN

ITALIAN

Paracentesi per tumori contenenti liquidi

> Con galvano puntura Con injezioni consecutive Con tubo a fogna

ADVERSUS CYSTIM HYDATICAM.

- a. Peracupunctionem b. Per galvanopunctionem
- c. Per paracentesim aut aspirationem
- d. Per paracentesim et derivationem

e. Per ablationem

Par acupuncture Par électro-puncture Par paracentèse ou aspiration Par paracentèse et drainage Extirpation

Durch Acupunctur Durch Galvanopunctur Durch Anzapfen oder Aspiration Durch Anzapfen und Drainage Entfernung

Agopuntura Galvano-puntura

aspirazione "drainage" Estirpazione

CORPORUM ADVENTITIORUM ABLATIO.

Globulorum plumbeorum Aliorum corporum infixorum

Balles ou petit plomb Autres substances implantées ou arrêtées dans les tissues

Kugeln und sonstiges Geschoss

Andere eingelagerte oder eingekeilte Substanzen

Altre sostanze conficcate

Palle e pallini

0 impiantate nei tessuti

Abscessus Apertio.

Per aspirationem

Par aspiration

Durch Aspiration

Per aspirazione

Per paracentesi o Paracentesi e

APPENDIX.

SURGICAL OPERATIONS.

REMOVAL OF TUMOURS FROM PARTS.

State the method of operation, the site of the tumour, and its nature, according to the list of tumours.

Paracentesis of fluid tumours.

a. With galvano-puncture.

b. With subsequent injections.

c. With drainage.

FOR HYDATID CYST.

(Specify the part.)

a. By acupuncture.

b. By galvano-puncture.

c. By tapping or aspiration.

d. By tapping and drainage.

e. Removal.

REMOVAL OF FOREIGN BODIES. Bullets and shot.

Other embedded or impacted substances.

OPENING OF ABSCESS.

(Specify the method and the part.) By aspiration.

OPERA CHIRURGICA CIRCA NERVOS.

LATIN EQ.	FRENCH	German	ITALIAN			
Neurotomia	Névrotomie	Neurotomie	Nevrotomia			
Nervi extensio	Extension du nerf	Nervendehnung	Stendimento del nervo			
Divisi nervi con- junctio	Réunion du nerf coupé	Wiedervereinig- ung getrennter Nerven (Ner- vennaht)	Riunione del nervo diviso			
OPERA CHIRUR	GICA CIRCA OCU	LUM ET EJUS AI	PPENDICES.			
	OPERA CIRCA P	ALPEBRAS.				
Adversus entro- pion	De l'entropion	Bei Entropium	Per entropio			
Adversus ectro- pion	De l'ectropion	Bei Ectropium	Per ectropio			
Adversus symble- pharon et anky- loblepharon	Du symblépha- ron	Bei Symblepha- ron und An- chyloblepharon	Per sinblefaro ed anchiloblefaro			
Adversus trichia- sim	Du trichiasis	Bei Trichiasis	Per trichiasi			
Ad palpebram re- stituendam	Blépharoplastie	Plastische Lid- operation	Per ristaurazione della palpebra			
OPERA CIRCA CÆTERAS OCULI APPENDICES.						
Adversus strabis- mum	Du strabisme	Bei Schielen. Syn. Strabismus	Per strabismo			
Adversus ptery- gion, sive unguem	Du ptérygion	Bei Pterygium	Per terigio			
Adversus epipho- ram	De l'épiphora	Bei Thränenträu- feln	Per epifora			
Adversus fis- tulam lacryma- lem et lacryma- rum interclusi- onem	De la fistule et des tumeurs lacry- males	Bei Thränenfistel und Verstopf- ung des Thrä- nenkanals	Per fistola lagri- male ed ostru- zione de' con- dotti lagrimali			
Adversus glan- dulæ lacry- malis morbum	En cas de maladie de la glande lacrymale	Bei Krankheiten der Thränen- drüse	Per malattia del- la glandula la- grimale			
OPERA IN IPSO OCULO.						

IPS0

Pupilla factitia

Pupille artificielle

Künstliche Pupil- Pupilla artificiale lenbildung

APPENDIX. SURGICAL OPERATIONS.

OPERATIONS ON NERVES.

(Specify the nerve.)

Section of nerve. Stretching of nerve.

Reunion of divided nerve.

OPERATIONS ON THE EYE AND ITS APPENDAGES.

OPERATIONS ON THE EYELIDS.

For entropion.

- " ectropion.
- " symblepharon and ankyloblepharon.
- " trichiasis.
- , restoration of eyelid.

OPERATIONS ON THE OTHER APPENDAGES OF THE EYE.

For strabismus.

- " pterygium.
- " epiphora.
- ., fistula lacrymalis and lacrymal obstruction.
- " disease of the lacrymal gland.

OPERATIONS ON THE EYEBALL. Artificial pupil.

	254		
LATIN EQ.	FRENCH	German	ITALIAN
Iridectomia	Iridectomie	Iridectomie	Iridectomia
Lentis solutio	Dissolution du crystallin	Auflösung der Linse	Soluzione della lente
Lentis depressio	Abaissement du crystallin	Depression der Linse	Depressione della lente
Lentis extractio	Extraction du crystallin	Extraction der Linse	Estrazione della lente
Capsulæ opacæ laceratio	Lacération de la capsule	Zerreissung der getrübten Kap- sel	Lacerazione della capsula opacata
Capsulæ opacæ extractio	Extraction de la capsule	Extraction der getrübten Kap- sel	Estrazione della capsula opacata
Corporum adventi- tiorum extractio	Extraction des corps étrangers	Extraction frem- der Körper	Estrazione di cor- pi estranei
Adversus staphy- loma, <i>sive</i> uva- tionem	Staphylome	Bei Staphylom	Stafiloma
Oculi excisio	Excision du globe de l'œil	Extirpation des Augapfels	Estirpazione del globo
	Opera circa	AUREM.	
Polypi ablatio	Excision de polype	Entfernung von Polypen	Rimossa d' un polipo
Membranæ tym- pani perforatio	Perforation du tympan	Künstliche Per- foration des Trommelfells	Perforazione della membrana del timpano
Tubæ Eustachianæ inflatio	Insufflation de la trompe d'Eu- stache	Luftinjection in die Tuba	Soffiamento d'aria nella tuba d'Eu- stachio
TubæEustachianæ catheterismus	Cathéterisme de la trompe d'Eu- stache	Katheterisiren der Tuba	Cateterismo della tuba Eustachio
Tensoris tympani tenontotomia	Ténotomie du muscle tenseur du tympan	Tenotomie des Tensor tympani	Tenotomia del tensore del tim- pano
Cellarum mastoi- dearum perfora- tio	Perforation des cellules mastoï- diennes	Anbohrung des Warzenfort- satzes	Perforazione delle cellule dell'apofisi mastoidea
Ceruminis et cor- porum adventi- tiorum ab auris foramine ablatio	Enlèvement de cerumen ou de corps étrangers du conduit audi- tif externe	Entfernung von Ohrenschmalz und Fremdkör- pern aus dem äusseren Ge- hörgang	Rimozione del cerume e di corpi estranei dal meato esterno

Iridectomy. Solution of the lens.

Depression of the lens.

Extraction of the lens.

Laceration of opaque capsule.

Extraction of opaque capsule.

Extraction of foreign bodies. For staphyloma.

Excision of the eyeball.

OPERATIONS ON THE EAR. Removal of polypus. Perforation of membrana tympani.

Inflation of Eustachian tube.

Catheterism of Eustachian tube.

Tenotomy of the tensor tympani.

Perforation of mastoid cells.

Removal of wax and foreign bodies from external meatus.

OPERA CIRCA NASUM.

LATIN EQ. FRENCH GERMAN ITALIAN Ablation de tu-Entfernung des quem vocant meur graisseux sogenannten Lidetto Lipoma lipoma, ablatio dit lipome poma Ablationdupolype Extraction der tractio nasal Nasenpolypen lipo nasale Par les voies natu-Durch die natürli-Per le vie naturali naturales relles chen Wege b. Naso e loco ad Par déplacement Mittelsttemporärer Per momentane des Dislocation von tempus moto 08 Knochen 0880 naso-Ablation de po-Entfernung der Rimozione pharyngealis Nasenrachenlype naso-phapolipo ryngien ablatio polypen faringeale Narium Tamponnement Tamponade bei Tamponaggio contra epistaxim obdes fosses Nasenbluten turatio nasales contre epistassi l'épistaxis Rhinoplastie Rhinoplastik Per ristauro del tuendum naso

OPERA CIRCA OS ET ALIAS CAPITIS ET FACIEI PARTES.

Terebratio	Trépanation	Trepanation	Trapanazione
Ossis depressi elevatio	Pour rélever un os enfoncé	Elevation eines einwärts getrie- benen Knochen- theils	Sollevamento di osso depresso
Capitis paracen- tesis	Paracentèse de la tête	Punction der Schädehöhle	Paracentesi cefa- lica
Antri paracen- tesis	Paracentèse du sinus maxillaire	Punction der Kieferhöhle	Paracentesi dell' antro
Maxillæ superioris excisio	Résection du maxillaire su- périeur	Resection des Oberkiefers	Eccisione della mascella superi- ore
Maxillæ inferioris excisio	Resection du maxillaire in- férieur	Resection des Unterkiefers	Eccisione della mascella inferi- ore
Linguæ ablatio perfecta aut imperfecta	Ablation de la langue totale ou partielle	Partielle oder totale Entfer- nung der Zunge	Rimozione della lingua in parte o totale
Adversus ranulam	Opération de la grénouillette	Bei Ranula	Per ranula

Tumoris adiposi, Polypi nasalis exa. Per vias

Polypi

Ad nasum resti-

256

Ablazione del cosi

Estrazione del po-

slogamento temporale d' un

d'un naso-

delle narici per

(Rinoplastica

OPERATIONS ON THE NOSE.

Removal of so-called lipoma.

Extraction of nasal polypus.

a. Through the natural passages.

b. By temporary displacement of nose.

Removal of naso-pharyngeal polypus.

Plugging nares for epistaxis.

For restoration of nose. (State the method.)

OPERATIONS ON OTHER PARTS OF THE HEAD AND FACE, INCLUDING THE MOUTH.

> Trephining. Raising depressed bone.

Cephalic paracentesis.

Tapping antrum.

Excision of upper jaw (partial or complete).

lower jaw (partial or complete).

Removal of tongue in part or in whole. (State the method.)

For ranula. Division of frænum of tongue.

	200		
LATIN EQ.	FRENCH	German	ITALIAN
Adversus fistulam salivosam	Opération de la fistule salivaire	Bei Speichelfistel	Per fistola salivale
Adversus concreta salivosa	Opération des con- crétions salivaires	Bei Speichel- steinen	Per concrezione salivale
Tonsillarum abla- tio	Excision des amygdales	Abtragung der Mandeln	Rimozione della tonsilla
Uvæ abscissio	Excision de la luette	Abtragung des Zäpfchens	Taglio dell' ugola
Glandulæ sub- maxillaris ab- latio	Extirpation de la glande salivaire	Entfernung der Submaxillar- speicheldrüse	Rimozione della glandula sotto- mascellare
Adversus labrum leporinum	Opération du bec- de lièvre	Bei Hasenscharte	Per labbro fesso
Adversus palatum fissum	Division congéni- tale du voile du palais	Bei Gaumenspalte	Per palato fesso
a. Molle palatum so- lum	Staphyloraphie	Spaltung des weichen Gau- mens allein	Palato molle solo
b. Durum palatum, item molle	Staphyloplastie	Des harten und weichen Gau- mens	Palato duro e molle
Ad labrum resti- tuendum	Chiloplastie	Lippenbildung	Per ristauro del labbro
Dentium extractio	Extraction des dents	Ausziehen der Zähne	Per estrazione di denti
Dentium obturatio	Obturation des dents	Plombiren der Zähne	Piombare di denti

OPERA CIRCA SANGUINIS APPARATUM.

Pericardii	para-	Paracentese	du	Paracentese	des	Paracentesi	del
centesis		péricarde		Herzbeutel	8	pericardia	

OPERA CIRCA ARTERIAS.

Ligatura		Ligature	Ligatur. Syn. Unterbindung	Legatura
Constrictio poraria	tem-	Constriction tem- poraire	Temporäre Zu- sammenschnü- rung	Costringimento temporario
Acupressura		Acupressure	Acupressur	Acupressione

258

For salivary fistula.

For salivary concretions.

Removal of tonsils.

Cutting off uvula.

Removal of submaxillary gland.

For harelip.

For cleft palate.

a. Soft palate only.

b. Hard and soft palate.

For restoration of lip. For extraction of teeth.

Stopping teeth.

OPERATIONS ON THE CIRCULATORY ORGANS.

Paracentesis of pericardium.

OPERATIONS ON ARTERIES.

(Specify the artery.)

Ligature. State the material used.

a. With division of middle and internal coats.

b. Without division of any coats.

Temporary constriction.

Acupressure.

OPERA CIRCA ANEURYSMATA.

LATIN EQ.	FRENCH.	GERMAN.	ITALIAN.
Per arteriæ com- pressionem	Par compression de l'artère	Durch Compres- sion der Arterie	Compressione dell'arteria
a. Per digitos	Digitale	Mit dem Finger	Digitale
b. Per instrumenta	Instrumentale	Mit besonderen Apparaten	Istrumentale
Per circulationis in membro cohi- bitionem per- fectam	Par arrestation complète de la circulation du membre	Durch vollstän- dige Aufhebung der Circulation in dem Gliede	Per fermare le cir- colazione com- pletamente in un arto
Per arteriæ liga- turam	Par ligature de l'artère	Durch Unterbind- ung der Arterie	Per legatura d' un arteria
Per sacci sectio- nem et ligatu- ram internam	Par incision du sac et ligature de l'intérieur	Durch Incision des Sacks und Unterbindung von seiner In- nenfläche aus	Incisione del sacco e legatura dall indentro del sacco
Per sanguinis co- agulationem ar- tificiosam	Par coagulation artificielle	Durch künstliche Coagulation des Bluts	Coagulo artificiale del sangue
a. Per vim chemicam	Par des agents chimiques	Durch chemische Agentien	Per agenti chemici
b. Per corpora adventi- tia	Par corps étran- gers	Durch Fremdkör- per	Per corpi estranei
c. Per acupunctionem	Par acupuncture	Durch Acupunctur	Per agopuntura
d. Per galvanopunc- tionem	Par électro-punc- ture	Durch Elektro- punctur	Per galvanopun- tura
Per contrectatio- nem	Par manipulation	Durch Manipula- tion	Manipolazione
Per flexionem	Par flexion	Durch Flexion	Per flessione
Per sacci ipsius directam com- pressionem	Par compression dirècte du sac	Durch directe Compression des Sackes	Per compressione diretta del sacco
	OPERA CIRCA	VENAS.	
Phlebotomia	Phlébotomie	Phlebotomie	Flebotomia
Varicum oblitera- tio	Oblitération de veines varicoses	Obliteration von varicösen Ve- nen	Ostruzione delle vene varicose

OPERA ADVERSUS HÆMORRHAGIAM.

Compressio a. Directa b. Indirecta

Compression Directe Médiate ou indirecte

Compression Directe Indirecte

Compressione Diretta Indiretta

OPERATIONS FOR THE CURE OF ANEURYSMS.

By compression of artery.

a. Digital.

b. Instrumental.

State the nature of the apparatus used.

By complete (or by partial) arrest of the circulation in a limb.

" ligature of artery. (State where applied.)

" incision of sac, and ligature from within the sac.

" artificial coagulation of blood.

a. by chemical agents.

b. by foreign bodies.

c. acupuncture. d. galvanopuncture.

" manipulation.

" flexion.

" direct compression of sac.

OPERATIONS ON VEINS.

(Specify the vein.)

Phlebotomy. Obliteration of varices. (State the method used.) Excision of varices.

OPERATIONS FOR H. MORRHAGE.

Compression.

a. Direct.

b. Indirect.

262

LATIN EQ.

a. Ad locum san-

guinis eruptionis

b. Procul a loco sanguinis eruptionis, cordi propius

Acupressura

Torsio Cauterizatio

Styptica adhibita

- a. Mechanica
- b. Chemica

Ligature Sur l'orifice béant

FRENCH

A une certaine distance de l'orifice, du côté du cœur

Acupressure Torsion Cautérisation Agents styptiques Mécaniques Chimiques

Unterbindung Orte der Am Blutung Oberhalb der blutenden Stelle, centralen am Theil Acupressur Torsion Kauterisation Anwendung der Styptica Mechanischer Chemischer

GERMAN

ITALIAN

Legatura Al punto che mette sangue In distanza dal punto che mette sangue dal lato prossimale Acupressione Torsione

Cauterizzazione

Stittici applicati

Meccanici Chimici

Rimossa

epiglottide

Laringotomia

Tracheotomia

tomia

Tiroidotomia

Laringo-tracheo-

dell'

OPERA CIRCA SPIRITUS ORGANA.

Epiglottidis ablatio Laryngotomia Tracheotomia Laryngotracheotomia Thyrotomia Laryngis extirpatio Laryngis catheterismus Pleuræ paracentesis a. Cum partis costæ

excisione

Excision de l'epiglotte Laryngotomie Trachéotomie Larnyngo-trachéotomie Thyrotomie Extirpation du larynx Cathétérisation du larynx Paracentèse de la plèvre (Thoracentèse) résection Avec partielle d'une côte

Entfernung der Epiglottis Laryngotomie Tracheotomie Laryngo-tracheotomie Thyrotomie Exstirpation des Kehlkopfs Katheterisation Kehlkopfs Paracentese der Pleura Mit Resection eines Rippenstückes

Estirpazione della laringe Cateterismo della laringe Paracentesi della pleura

> Con recisione di parte d'una costa

OPERA CIRCA CONCOCTIONIS ORGANA.

Pharyngis extir-	Extirpation du pharynx	Exstirpation des	Estirpazione della
patio		Pharynx	faringe
Partis pharyngis excisio	Excision partielle du pharynx	Excision eines Theils vom Pharynx	Eccisione di parte della faringe
Œsophagi cathe-	Cathétérisation de	Katheterisation	Cateterismo dell
terismus	l'œsophage	des Oesophagus	esofago

Ligature.

a. At bleeding point.

b. At a distance from bleeding point, on proximal side.

Acupressure. Torsion Cauterisation. Application of styptics.

a. Mechanical.b. Chemical.

OPERATIONS ON THE RESPIRATORY ORGANS.

Removal of epiglottis.

Laryngotomy. Tracheotomy. Laryngo-tracheotomy.

Thyrotomy. Extirpation of larynx.

Catheterisation of larynx.

Paracentesis of pleura. (State for what condition and by what method.)

a. With excision of part of a rib, or of ribs.

OPERATIONS ON THE DIGESTIVE ORGANS.

Extirpation of pharynx.

Excision of part of pharynx.

Catheterisation of œsophagus.

	201	
LATIN EQ.	FRENCH	German
Esophagotomia	Esophagotomie	Oesophagotomie
Gastrotomia	Gastrotomie	Gastrotomie (Eröffnung des Magens)
Gastrostomia	Gastrostomie	Gastrostomie
Partis ventriculi excisio	Excision partielle de l'estomac	Partielle Resec- tiondes Magens
Gastrenchyta ad- hibita	Application de la pompe stoma- cale	Anwendung der Magenpumpe
Ventriculi elotio	Lavage de l'esto- mac	Ausspühlen des Magens
Partis intesti- norum excisio	Excision d'une portion d'intestin	Resection eines Darmstückes
Adversus fistulam in abdomine, <i>sive</i> ventre	Fistule abdomi- nale	Bei Abdominalfis- tel
Colotomia	Colotomie	Colotomie
A parte inguinis	Inguinale	Inguinal-
\mathbf{A} parte lumborum	Lombaire	Lumbar-
Adversus herniam	Opération de la hernie	Bruchoperation. Syn. Hernio- tomie
Adversus stran- gulationem	De la hernie étran- glée	Bei Einklemmung
Adversus stran- gulationem vela- mentum aperi- endo	En ouvrant le sac	Bei Einklemmung mit Eröffnung des Sacks
Adversus stran- gulationem illæ- so velamento	Sans ouvrir le sac	Bei Einklemmung ohne Eröffnung des Sacks
In integrum resti- tutio	Cure radicale	Radical-Operation
Adversus recti in- testini strictu- ram	Rétrécissement du rectum	Bei Strictur des Mastdarms
a. Per dilatationem simplicem	Par dilatation sim- ple	Durch einfache Er- weiterung
b. Per dilatationem violentam	Par dilatation forcée	Durch forcirte Er- weiterung
c. Per incisionem	Par incision	Durch Incision
Sphincteris ani sectio	Sphincter de l'anus	Schnitt des Sphincter ani
Adversus fistulam	Fistule à l'anus	Bei Mastdarmfis-

in ano

GERMAN ITALIAN ophagotomie Esofagotomia trotomie Gastrotomia Eröffnung des Iagens) Gastrostomia strostomie Eccisione di parte tielle Reseciondes Magens della stomaco wendung der lagenpumpe sspühlen des Iagens ection eines Darmstückes Fistola Abdominalfisel nale otomie nguinalumbarchoperation. Hernio-Syn. omie Einklemmung Einklemmung Strozzata nit Eröffnung les Sacks sacco Einklemmung hne Eröffnung les Sacks dical-Operation Strictur des Mastdarms Durch einfache Er-Per weiterung Durch forcirte Er-Per weiterung urch Incision des mitt

tel

Ricorso alla tromba stomacale Lavare to stomaco Eccisione di parte d'un intestino addomi-Colotomia Inguinale Lombare Per ernia Strozzata

- con del apertura
- Strozzata senza apertura del sacco Cura radicale

Ristringimento del retto

> dilatazione semplice dilatazione forzata Per incisione

Sfintere dell' ano Fistola nell' ano

264

Œsophagotomy. Gastrotomy.

Gastrostomy. Excision of portion of stomach.

Application of the stomach-pump.

Washing out the stomach.

Excision of portion of intestine.

For abdominal fistula.

Colectomy. Colotomy.

> a. Inguinal. b. Lumbar.

For hernia. Note.—The nature of the hernia to be stated.

For strangulation.

33

22

with opening of sac.

without opening of sac.

Radical cure.

Note.—The mode of operation to be stated. For stricture of the rectum.

a. By simple dilatation.

b. By forcible dilatation.

c. By incision.

Division of the sphincter ani.

For fistula in ano.

FRENCH

F

U

E

P

P

T

Ρ

LATIN EQ. Adversus rhagadas in ano

Adversus recti intestini ulcus

Partis recti intesadversus tini carcinoma abscissio

Adversus anum impervium

Adversus hæmorrhoïdes

Recti intestini adversus hæmorrhagiam obturatio

Adversus jecoris cystim hydatidicam

- a. Per acupunctionem
- b. Per galvanopunctionem
- c. Per paracentesim aut aspirationem
- d. Per paracentesim et derivationem
- Cholecystotomia adversum calculum infixum
- Lienis excisio
- Abdominis sectio Idem valet Laparotomia
- Abdominis paracentesis

Recti intestini per anum exploratio

PRENCH	
issure	E
lcère du rectum	E
xcision partielle du rectum pour cancer	P
our imperfora- tion de l'anus	B
our hémorrho- ïdes	B
amponnement du rectum con- tre l'hémorrha- gie	г
our kyste hyda- tique du foie	I
Par acupuncture	
Par électro-punc- ture	
Par paracentèse ou aspiration	

Par paracentèse et " drainage "

Ch

- Cholecystotomie pour enlever les calculs biliares
- Extirpation de la rate
- Section abdominale. Syn. Laparotomie
- Paracentèse de l'abdomen
- Exploration de l'intestin par le rectum

GERMAN	ITALIAN
Bei Fissur des Afters	Fessure anali
Bei Geschwür des Mastdarms	Ulcera del retto
Partielle Resec- tion des Mast- darms wegen Carcinom	Rimossa di parti del retto per cancro
Bei Atresie des	Per ano imper-
Mastdarms	forato
Bei Hæmorrhoi- den	Per emorroidi
Tamponirung des	Tapponaggio del
Mastdarms bei	retto per emor-
Blutung	ragia
Bei Echinococcus	Per cistide idatica
der Leber	del fegato
Durch Acupunctur	Per agopuntura
Durch Elektro-	Per galvano-pun-
punctur	tura
Durch Punction	Per paracentesi o
oder Aspiration	aspirazione
Durch Punction	Per paracentesi o
und Drainage	"drainage"
Cholecystotomie bei eingeschlos- senen Gallen- steinen	Colecistotomia per levare calcoli biliari
Extirpation der	Eccisione della
Milz	milza
Bauchschnitt. Syn. Laparotomie.	Laparatomia
Paracentese des	Paracentesi addo-
Unterleibs	minale
Exploration des	Esplorazione degli
Darms durch	intestini per

ro no imperorroidi naggio del per emortide idatica egato gopuntura galvano-punparacentesi o irazione paracentesi o rainage " totomia per calcoli re ri della ne a. tomia ntesi addole

azione degli intestini per l'ano

OPERA CIRCA ORGANA LYMPHATICA.

Glandularum lymphaticarum morbidarum ablatio

Extirpation de glandes lymphatiques malades

Entfernung von erkrankten Lympdrüsen

den Anus

Rimossa di glandole limfatiche malate

For anal fissure.

For ulcer of the rectum.

Removal of part of rectum for cancer. Removal of polypus of rectum.

For imperforate anus.

For hæmorrhoids. (State the method.) Plugging of the rectum for hæmorrhage.

For hydatid cyst of the liver.

a. By acupuncture.

b. By galvano-puncture.

c. By tapping or aspiration.

d. By tapping and drainage. Cholecystotomy, for impacted gall-stone.

Excision of spleen.

Abdominal section. Synonym, Laparotomy.

Paracentesis of the abdomen. (State for what concondition and by what method.) Exploration of intestine per anum. (State method.)

OPERATIONS ON THE LYMPHATIC ORGANS.

Removal of diseased lymphatic glands.

OPERA CIRCA CORPUS THYROIDE.

LATIN EQ.		FRENCH	GERMAN	ITALIAN
Bronchoceles	ab-	Extirpation de	Exstirpation einer	Rimossa del bron-
latio		bronchocèle	Kropfdrüse	cocele
Bronchoceles	pa-	Ponction de bron-	Punction bei	Paracentesi del
racentesis		chocèle	Kropf	broncocele
Bronchoceles	in-	Injection de bron-	Injection bei	Injezione del bron-
jectio		chocèle	Kropf	cocele

OPERA CIRCA URINÆ APPARATUM.

Nephrotomia	Néphrotomie	Nephrotomie	Nefrotomia
Nephrectomia	Néphrectomie	Exstirpation der Niere	Nefrectomia
Calculorum rena- lium ablatio. <i>Idem valet</i> Ne- phrolithotomia	Pour rétirer les calculs du rein. Syn. Néphro- lithotomie	Entfernung von Nierensteinen. Syn. Nephro- lithotomie	Nefrolitotomia
In hydronephrosi	Dans les cas d'hy- dronéphrose	Bei Hydrone- phrose	Idronefrosi
In pyonephrosi	Dans les cas de pyonéphrose	Bei Pyonephrose	Pionefrosi
Vesicæ paracen- tesis	Paracentèse de la vessie	Paracentese der Blase	Paracentesi vesci- cale
a. Supra pubem	Sus-pubienne	Ueber der Sym- physe	Soprapubica
b. Per rectum in- testinum	Par le rectum	Paracentese der Blase durch den Mastdarm	Rettale
Calculorum ex ve- sica ablatio	Extraction des cal- culs de la vessie	Entfernung von Blasensteinen	Estrazione di cal- coli vescica
Per lithotomiam	Lithotomie	Lithotomie	Litotomia
a. Supra pubem	Sus-pubienne	Bauchblasen- schnitt	Soprapubica
b. Ab alterutro la- tere	Latérale	Seitensteinschnitt	Laterale
c. Ab utroque la- tere	Bilatérale	Doppeltseiten- steinschnitt	Bilaterale
d. A mediâ parte	Médiane .	Medianstein- schnitt	Mediana
e. A mediâ parte et ab utroque latere	Medio-bilatérale	Medianbilateral- schnitt	Medio-bilaterale
f. A parte perinei et recti intestini	Recto-perinéale	Rectoperineal- schnitt	Retto-perineale

APPENDIX. SURGICAL OPERATIONS.

OPERATIONS ON THE THYROID BODY.

Removal of bronchocele. Thyrectomy. (State. method used.) Tapping of bronchocele.

Injection of bronchocele.

OPERATIONS ON THE URINARY ORGANS.

Nephrotomy. Nephrectomy.

Removal of renal calculi. Syn., Nephro-lithotomy.

For hydronephrosis.

For pyonephrosis.

Tapping of bladder: (state the method.)

a. above the pubes.

b. through the rectum.

Removal of vesical calculi.

By lithotomy.

a. Supra-pubic.

b. Lateral.

- c. Bilateral.
- d. Median.

e. Medio-bilateral.

f. Recto-perineal.

LATIN EQ. Per lithotripsin

a. A parte perinci

 b. Fragmentorum evulsio
 Urethræ fœmineæ dilatatio

Per vaginam lithotomia Calculorum ex urethrâ ablatio

In urethræ strictura

a. Per dilatationem gradatim effectam

b. Per dilatationem continuam

c. Per dilatationem violentam

d. Per urethrotomiam interiorem

e. Per urethrotomiam externam, aut sectionem a parte perinei Lithotritie périnéale Extraction des fragments Dilatation de l'urèthre chez la femme.

FRENCH

Lithotritie

Lithotomie vaginale

Extraction de calculs urèthraux

Contre le rétrécissement de l'urèthre Par dilatation progressive

Par dilatation continue

Par dilatation forcée

Urèthrotomie interne

Urèthrotomie externe ou section périnéale GERMAN Lithotritie. Syn. Steinzertrümmerung Perineale Lithotritie Extraction von Fragmenten

Erweiterung der weiblichen Harnröhre

Scheidensteinschnitt

Entfernung von Harnröhrensteinen

Bei Strictur der Harnröhre

> Durch allmälige Erweiterung

Durch fortdauernde Erweiterung Durch forcirte Erweiterung Innere Urethroto-

Aeussere Urethrotomie oder Perinealschnitt

mie

Bei Phimose

Bei Paraphimose

Bei Hypospadie

Bei Epispadie

Bei Ektopie

Blase

Penis

Amputation

de

de

ITALIAN Litotrizia

Litotrizia perineale

Estrazione di frammenti

Per mezzo della dilatazione dell' uretra nella donna

Litotomia vaginale

Rimossa di calcoli uretrali

Per ristringimento dell' uretra

Per dilatazione graduale

Per dilatazione continua

Per dilatazione forzata

Uretrotomia interna

Uretrotomia esterna o sezione perineale

OPERA CIRCA GENITALIA.

I.-VIRILIA.

PENIS. (COLIS. Cels.)

Adversus phimosim Adversus paraphimosim

Adversus hypospadiam

Adversus epispadiam

Adversus vesicæ extroversionem

Penis amputatio

contro to primosio	
Contre le paraphi- mosis	
Contre l'hypo- spadias	
Contre l'epispa- dias	
Contre l'exstro- phie de la vessie	
Amputation de la verge	

Contre le phimosis

,	Parafimosi						
	Per ipospadia						
	Per epispadia						
er	Per estrofia della vesica						
8	Amputazione del pene						

Fimosi

By lithotrity.

a. Perineal lithotrity.

b. Extraction of fragments. Dilatation of female urethra.

Vaginal lithotomy.

Removal of urethral calculi.

For stricture of the urethra.

a. By gradual dilatation.

b. " continuous dilatation.

c. " forcible dilatation. (State method.)

d. " internal urethrotomy. (State method.)

e. " external urethrotomy or perineal section. Passing of catheter.

OPERATIONS ON THE GENERATIVE ORGANS.

I.-MALE.

PENIS.

For Phimosis.

" Paraphimosis.

" Hypospadias.

" Epispadias.

" Extroversion of bladder.

Amputation of penis.

SCROTUM ET TESTIS.

LATIN EQ. Adversus hydro-	FRENCH Paracentèse d'hy-	German Bei Hydrocele	Italian Paracentesi per							
celem a. Paracentesis b. Sanatio perfecta	drocèle Paracentèse Cure radicale	Punction Radicaloperation	idrocele Paracentesi Cura radicale							
or summer periodu	ouro nuticuio	Audicatoperation	Cura radicale							
Adversus hæma- tocelem	Pour hématocèle	Bei Haematocele	Per ematocele							
Castratio	Castration	Castration	Castrazione							
Adversus testiculi fungum	Pour fungus du testicule	Bei Fungus des Hodens	Per fungo del testicolo							
II.—MULIEBRIA.										
Ovarii exsectio	Ovariotomie	Ovariotomie	Ovariotomia							
Oöphorectomia	Oöphorectomie. Syn. Castration des femmes	Oophorectomie Syn. Castra- tion der Frauen	Ooforettomia. Sin. Castrare							
Cystium in ovario et cystium in ligamento lato paracentesis	Paracentèse de Kystes de l'ovaire et du ligament large	Paracentese von Ovarialcysten und von Cysten im breiten Mut- terband	Paracentesi di cisti ovarie e di cisti nel liga- mento largo							
Tubæ Fallopianæ excisio	Excision du con- duit de Fallope	Excision der Tuben	Eccisione della tromba Fallo- piana							
Fœtus ectopici, <i>sive</i> extra uterum gestati detractio	Extraction du fœtus néces- sitée par ges- tion ectopique ouextra-utérine	Entfernung des Foetus bei ekto- pischer oder Extrauterin- schwanger- schaft	Rimozione del feto nella gravi- danza ettopica o estra-uterina							
Uteri cervicis ablatio	Excision du col de la matrice	Entfernung des Cervix	Rimossa del collo dell'utero							
Uteri supra cer- vicem ablatio	Extirpation de l'utérus au des- sus du col	Entfernung des Uterus oberhalb des Cervix	Rimossa dell'utero aldi la del collo							
Uteri totius ablatio	Extirpation totale de la matrice	Entfernung des ganzen Uterus	Rimossa di tutto l'utero							
Fœtus reliquiarum ablatio	Extirpation de débris de fœtus	Zur Entfernung von Foetus- resten	Rimossa di avanzi del feto							
Uteri oris et cer- vicis dilatatio	Pour aggrandir l'orifice et le col de l'utérus	Zur Erweiterung des Os und Cer- vix uteri	Per allargare la bocca interna ed il collo dell'							

utero

APPENDIX. SURGICAL OPERATIONS.

SCROTUM AND TESTIS.

For Hydrocele.

a. Tapping.

b. Radical cure.

(State by what means effected. For Hæmatocele.

Castration. For Fungus testis.

II.-FEMALE.

Ovariotomy. Removal of enlarged or diseased ovary.
Oöphorectomy. Removal of healthy ovaries. Syn., Spaying.

Paracentesis of ovarian cysts and of cysts in broad ligament. (State method used.)

Excision of Fallopian tube.

Removal of fœtus in ectopic or extra-uterine gestation.

Removal of cervix uteri.

- " uterus above cervix.
- " whole uterus.

For removal of foetal remains.

For enlarging os and cervix uteri.

273

FRENCH

LATIN EQ.

- Adversus uteri cervicis lacerationem aut fissuram
- Adversus hæmapost tocelem uterum et abscessum
- Uteri interni rasura
- Adversus menstrua retenta
- Adversus vaginæ aut uteri atresiam
- Ad vaginam contrahendam
- Adversus fistulam rectum inter et vaginam
- Adversus fistulam uterum inter et vesicam
- Adversus fistulam vesicam inter et vaginam
- Adversus perineum ruptum
- Vaginæ adversus hæmorrhagiam obturatio
- Clitoridis amputatio
- Membranæ vulvæ reliquiarum ablatio
- Adversus coccygodyniam

- En cas de lacération ou fissure du col Pour hématocèle rétro-utérine et pour abcès rétro-utérin Râclement de la cavité utérin Pour rétention du fluide menstruel Pour atrésie du vagin on de l'utérus Pour rétrécir le vagin Fistule rectovaginale Fistule vésicoutérine Fistule vésicovaginale Pour rupture du périnée
- Tamponnement du vagin pour hémorrhagie
- Amputation du clitoris
- Excision de débris de l'hymen
- Pour coccygiodynie

German	ITALIAN
Bei Zerreissung	Per lacerazione o
oder Fissur des	fissura dell
Cervix	utero
Bei retrouteriner	Per ascesso e
Haematocele	ematocele retro-
und Abscess	uterina
Ausschaben der Gebärmutter- höhle	Raschiare la cavita dell' utero
Bei zurückgehal- tener Menstru- alflüssigkeit	Per mestrui rite- nuti
Bei Atresie der	Per atresia della
Scheide oder	vagina o dell
Gebärmutter	utero
Zur Verengung	Per restrignere la
der Scheide	vagina
Matsdarm-	Fistola retto-vagi-
Scheidenfistel	nale
Blasen - Gebär-	Fistola vescico-
mutterfistel	uterina
Blasenscheiden-	Fistola vescico-
fistel	vaginale
Bei Dammriss	Per lacerazione del perineo
Tamponirung der	Tapponaggio della
Scheide bei Blu-	vagina per
tung	emorragia
Amputation der	Amputazione della
Clitoris	clitoride
Entfernung von Hymenresten	Rimossa di parti rimanenti dell' imene
BeiCoccygodynie. Syn. Steiss- beinschmerz	Per coccigodinia
TETRICIA.	
Anlegung des	Applicazione della

OPERA OBST

Vectis adhibitus	Application lévier	du	du Anlegung Hebels	des	Applicazione della leva	
Forceps adhibita	Application forceps	du	Anlegung Zange	der	Applicazione forcipe	del

For lacerated or fissured cervix uteri.

For retro-uterine hæmatocele and abscess.

Scraping the cavity of the uterus.

For retained menstrual fluid.

For atresia of vagina or uterus.

For contracting the vagina. For recto-vaginal fistula.

For utero-vesical fistula.

For vesico-vaginal fistula.

For ruptured perineum.

Plugging of vagina for hæmorrhage.

Amputation of clitoris.

Removal of remains of hymen.

For coccygodynia.

OBSTETRIC OPERATIONS.

Application of lever.

" forceps. T 2

276

LATIN EQ. Versio

- Embryotomia
- a. Craniotomia
- b. Decollatio
- c. Corporis bipartitio
- d. Evisceratio

Uteri oris et cervicis dilatatio

a. Per manum

- b. Per incisionem
- c. Per instrumenta

Symphysiotomia Sectio Cæsarea

- a. Simplex
- b. Uteri ablatio subsequens
- Ad secundas ante partum evellendas
- Ad secundas tollendas
- 1. Per manuum usum externum
- 2. Per manuum usum internum

Uteri inversi restitutio

- Ad partum inducendum
- Ad ovum tollendum

1. In abortů

2. In molis aut membranis corruptis Version Embryotomie

FRENCH

- Craniotomie Décapitation Bisection du corps
- Eviscération

Dilatation de l'orifice et du col de l'utérus

- Manuelle Par incision
- Par dilatation artificielle
- Symphyséotomie Opération césarienne Simple
 - Suivie d'extirpation de l'utérus
- Ayant pour objet la séparation du placenta avant la naissance de l'enfant
- Extraction du placenta
 - Par manipulation extérieure
 - Par introduction de la main

Pour réduire une inversion utérine

- Pour provoquer l'accouchement
- Pour l'extraction de l'œuf
 - En cas d'avortement
 - En cas de môles ou membranes malades

Wendung

GERMAN

- Embryotomie Craniotomie Decapitation Durchschneiden des Foetus Evisceration
- Erweiterung des Muttermundes und des Cervix
 - Manuelle Instrumentelle
- Durch künstliche Dilatatoren
- Symphyseotomie Kaiserschnitt

Einfacher

- Mit nachfolgender Entfernung des Uterus.
- Bei vorzeitiger Lösung der Placenta während der Geburt
- Zur Entfernung der Placenta Durch äussere
 - Handgriffe Mit Einführung der Hand
- Reposition bei Umstülpung der Gebärmutter
- Zur Einleitung der Geburt
- Zur Entfernung der Frucht
 - Bei dem künstlichen Abortus Bei Molenschwangerschaft

- ITALIAN Versione. Sin. Volgimento Embriotomia Craniotomia Decapitazione Bisezione del corpo Eviscerazione
- Dilatazione della bocca interna e del collo dell' utero
 - Colla mano
 - Per incisione
 - Con dilatatori artificiali
- Simfiseotomia
- Taglio cesareo

Semplice

- Seguito da rimossa dell'utero
- Per separazione della placenta prima del parto
- Per rimossa della placenta Con manipulazione esterna Con introdurre la mano
- Reduzione dell' utero inverso
- Per indurre il travaglio del parto
- Per rimossa dell' uovo

Nell avorto

In caso di mola o di membrane diffettose

APPENDIX. SURGICAL OPERATIONS.

Version. Synonym, Turning.

Embryotomy.

a. Craniotomy.

b. Decapitation.

c. Bisection of the body.

d. Evisceration.

Dilatation of the os and cervix uteri.

a. By hand.

b. By incision.

c. By artificial dilators.

Symphysiotomy. Cæsarian section.

a. Simple.

b. Followed by removal of uterus.

For separation of placenta before birth of child.

For removal of placenta.

1. By external manipulation.

2. By introducing the hand.

Reduction of inverted uterus.

For induction of labour.

For removal of ovum.

1. In abortion.

2. In moles or diseased membranes.

LATIN EQ.	FRENCH	GERMAN	ITALIAN
Injectiones in uterum ad hæmorrhagiam cohibendam	Injections dans l'utérus pour arrêter l'hé- morrhagie	Einspritzungen in die Gebärmut- terhöhle zur Stillung von Blutungen	Injezioni nella cavità dell'utero per fermare emorragie
1. Aquæ calidæ aut frigidæ	Eau chaude ou froide	Wasser, heiss oder kalt	Acqua calda o fredda
2. Liquorum astrin- gentium	Liquides astrin- gents	Adstringirende Flüssigkeiten	Liquidi astringenti
Transfusio	Transfusion	Transfusion	Transfusione
	OPERA CIRCA	Маммам.	

Extirpation Exstirpation Rimossa

Ablatio

OPERA CIRCA ORGANA CORPUS MOVENTIA.

OPERA CIRCA OSSA.

Periosteotomia	Périostéotomie	Periosteotomie	Periosteotomia
Osteotomia	Ostéotomie	Osteotomie	Osteotomia
Ossium excisio	Excisions des os	Resection von Knochen	Risezione delle ossa
Sequestrorum ab- latio	Extraction de sé- questres	Entfernung von Sequestern	Rimossa di se- questri
Adversus frac- turam non co- euntem	Opération pour obtenir la ré- union d'une fracture	Operation für unvereinigte Fracturen	Operazione per fratture non unite
Ossium iterata fractura	Reproduction de la fracture OPERA CIRCA	Refractur von Knochen	Frattura ripro- dotta
	OT MA CHICA	Inficcios.	
Loco motorum restitutio	Réduction des luxations	Einrenkung von Verrenkungen	Riduzione delle lussazioni
Extensio aut flexio violenta	Extension forcée des articula- tions	Streckung von steifen und con- trahirten Gelen- ken	Estensione forzata delle articola- lazioni ancilo- tiche e deformi
Sectio	Incision des arti- culations	Incision von Ge- lenken	Incisione delle ar- ticolazioni
Excisio perfecta aut imperfecta	Excision des articulations partielle ou complète	Resection von Ge- lenken theil- weise oder voll- ständige	Risezione delle articolazioni par- ziale o completa

Injections into uterus to arrest hæmorrhage.

1. Water, hot or cold.

2. Astringent fluids.

(The nature of the fluid should be specified.) Transfusion.

(The fluid used should be specified.)

OPERATIONS ON THE BREAST.

Removal. (State whether complete or partial.)

OPERATIONS ON THE ORGANS OF LOCOMOTION. ON BONES.

(Specify the bone.)

Periosteotomy.

Osteotomy.

Excision.

(State whether for necrosis, injury, or disease, and whether total or partial; and specify the seat and method of operation.)

Removal of sequestra.

(State the method.)

Operation for ununited fracture. (State the method.)

Refracture of bone.

ON JOINTS.

(Specify the joint.)

Reduction of dislocations.

State whether for recent or old dislocation. Forcible extension or flexion.

Incision.

Excision, partial or complete.

280

LATIN EQ.	FRENCH		GERMAN	ITALIAN
Corporum liber rum ablatio	o- Extraction corps libres	de	Entfernung von freien Körpern. Syn. Gelenk- mäusen	Estrazione di corpi liberi
Paracentesis a aspiratio	ut Paracentèse aspiration	ou	Punction oder Aspiration	Paracentesi o as- pirazione

OPERA CIRCA MUSCULOS, TENDINES, FASCIAS, ET BURSAS.

Myotomia	Myotomie		Myotomie		Miotomia	
Tenotomia, sive tenontotomia	Ténototor	nie	Tenotomie		Tenotomia	
Fasciarum sectio	Aponévro	tomie	Trennung Fascien	von	Divisione fascie	delle
Cicatricum adhæ- rentium sectio	Section rences cielles	d'adhé- cicatri-	Trennung narbigen haesionen	von Ad-	Divisione sioni forn cicatrici	

OPERA CIRCA TELAM CONNEXIVAM.

cica- Cicatrices

Adversus trices

Narben Cicatrici

.

OPERA CIRCA MEMBRA INTEGRA.

AMPUTATIO.

Circularis	Méthode circulaire	Zirkelschnitt	Circolare
a. Sine modifica-	Pure	Reiner	Pura
b. Cum modifica- tione	Modifiée	Modificirter	Modificata
Ovata	Méthode ovalaire	Ovalairschnitt	Ovale
Cum marginibus pendulis	Méthode à lam- beaux	Lappenschnitt	Falda

Læsionis causa amputatio	Amputation pour lésions	Amputationem bei Verletzungen	Amputazioni per lesioni
a. Primaria	Primaire	Primäre	Primaria
b. Media	Intermédiate	Intermediäre	Intermediaria
c. Secundaria	Amputations se- condaires	Secundäre	Amputazioni se- condarie

Removal of loose bodies.

Tapping or aspiration. ON MUSCLES, TENDONS, FASCIÆ, AND BURSÆ.

(Specify the part.)

Myotomy. Tenotomy.

Division of fasciæ.

Division of cicatricial adhesions.

ON CONNECTIVE TISSUE.

For cicatrices.

ON LIMBS AS A WHOLE.

AMPUTATIONS.

(State in all cases the conditions on account of which the amputation was performed; the joint at which the limb was disarticulated; or the exact point at which the bone or bones were sawn.)

(State also the method as follows) :--

Circular.

a. Pure.

b. Modified.

Oval.

Flap.

(State whether by single or double flap; if double, give the relative length of the flaps, and whether they were lateral or antero-posterior; also whether made by transfixion or by dissection; and whether composed of skin and fat only, or including muscles.)

Amputations for injury.

a. Primary.

b. Intermediate.

c. Secondary.

282

LATIN EQ	2.	FRENCH	GERMAN	ITALIAN
Morbi causa am- putatio		Ampututions pour maladie	Amputationen bei krankhaften Zuständen	Amputazioni per malattie
Deformitatis causa amputatio		Amputations pour difformité	Amputationen we- gen Deformität	Amputazioni per diformità
		OPERA CIRCA	CUTEM.	
Cucurbitula bita	adhi-	Ventouses	Schröpfen	Ventosare
Adversus vetustum	ulcus	Ulcère chronique	Bei chronischem Geschwür	Ulcera cronica
Adversus trices	cica-	Cicatrice	Bei Narben	Cicatrici
Cutis inserti	io .	Greffe cutanée	Verpflanzung der Haut	Innestamento di cute

OPERA NON IN CLASSES DISTRIBUTA.

Transfusio
Injectio in venas alii præter san- guinem liquoris
Injectio hypoder- mica
Respiratio artifi- ciosa
Animæ in de- mersis resti- tutio
Animæ a suspen- dio restitutio

Veneno affectorum curatio Transfusion Injections dans les veines de liquides autres que le sang Injection hypodermique Respiration artificielle Rappel à la vie des personnes noyées Rappel à la vie

des personnes pendues Traitement de cas d'empoisonne-

ment

Transfusion Einspritzung von anderen Flüssigkeiten als Blut in die Venen Einspritzung unter die Haut Künstliche Respiration Wiederbelebung von Ertrunkenen Wiederbelebung von Erhängten

Behandlung von Vergiftungsfällen

nn.		P			
	-0.0		CT1.	63.83	0
	as	u u	34	011	×C
					-

Injezione nelle vene di fluidi altri che sangue

Injezione sotto cutanea

Respirazione artificiale

Resuscitazione degli annegati

Resuscitazione degli impiccati

Cure di casi d'avelenamento APPENDIX. SURGICAL OPERATIONS.

Amputations for disease.

Amputations for deformity.

OPERATIONS ON THE SKIN. Cupping.

For chronic ulcer. (State the locality.)

For cicatrices. (State the locality.)

Skin-grafting.

OPERATIONS NOT CLASSIFIED.

Transfusion. Injection of other fluid than blood into veins.

Subcutaneous injection.

Artificial respiration.

22

Resuscitation of drowned persons.

hanged persons.

Treatment of cases of poisoning.

HUMAN PARASITES.

SUBDIVISIONS.

1. ENTOZOA.

- 2. ECTOZOA, including the burrowing and so-called "free" parasites.
- 3. ENTOPHYTA AND EPIPHYTA.

CLASSES.

- A. TREMATODA. English synonym, Flukes.
- B. CESTODA. English synonym, Tape-worms.
- C. NEMATODA. English synonym, Round-worms and Thread-worms.
- D. ACANTHOCEPHALA. English synonym, Thornheaded worms.
- E. INSECTA PARASITICA. English synonyms, Parasitic flies, gnats, fleas, beetles, and true bugs.
- F. ARACHNIDA PARASITICA. English synonym, Parasitic mites and ticks.
- G. SUCTORIA PARASITICA. English synonym, Leeches.

ENTOZOA.

CLASS A. TREMATODA.

- 1. Fasciola hepatica. (Linnæus.) Synonym, Common fluke. Habitat : Liver.
- 2. Distoma crassum. (Busk.) Synonym, Large human fluke. Habitat: Duodenum.
- 3. Distoma lanceolatum. (Mehlis.) Habitat : Hepatic duct; intestines.

- 4. Distoma ophthalmobium. (Diesing.) An immature form. *Habitat*: Eye.
- 5. Distoma heterophyes. (Siebold.) Synonym, Egyptian fluke. Habitat : Small intestines.
- 6. Distoma conjunctum. (Cobbold.) Habitat: Liver.
- 7. Distoma Sinense. (Cobbold.) Habitat: Liver.
- 8. Distoma Ringeri. (Cobbold.) Habitat : Lungs.
- 9. Bilharzia hæmatobia. (Cobbold.) *Habitat*: Portal and venous blood; renal vessels; right side of heart.
- 10. Tetrastoma renale. (Della Chiaje.) Habitat : Tubes of the kidney.
- 11. Hexathyridium venarum. (Treutler.) Habitat : Venous blood.
- 12. Hexathyridium pinguicola. (Treutler.) Habitat : Ovary.
- 13. Amphistoma hominis. (Lewis and McConnell.) Habitat: Intestines.

CLASS B. CESTODA.

- 14. Bothriocephalus latus. (Bremser.) Habitat: Intestines.
- 15. Bothriocephalus cordatus. (Leuckart.) Habitat Intestines.
- Bothriocephalus cristatus. (Davaine.) Habitat : Intestines.
- 17. Tænia solium. (Linnæus.) Habitat : Intestines.
- Cysticercus of the Tænia solium. Synonym, Cysticercus telæ cellulosæ. Habitat: Connective tissue
- 19. Tænia mediocanellata. (Küchenmeister.) Habitat: Intestines.
- 20. Tænia acanthotrias. (Weinland.) Larval state only known; doubtful species. *Habitat*: Intestines.
- 21. Tænia flavopuncta. (Weinland.) Habitat: Intestines.
- 22. Tænia nana. (Siebold.) Habitat : Intestines.
- 23. Tænia lophosoma. (Cobbold.) Habitat : Intestines.
- 24. Tænia elliptica. (Batsch.) Habitat: Intestines.
- 25. Cysticercus tenuicollis: larval state of the Tænia marginata. *Habitat*: Soft parts generally.

- 26. Tænia Madagascariensis. (Davaine.) Habitat : Intestines.
- 27. Tænia abietina. (Weinland.) Probably a mere variety of T. mediocanellata.
- 28. Echinococcus hominis. Synonyms, Hydatid of the Tænia echinococcus. Echinococcus veterinorum. Larval state of the so-called Hydatid tapeworm of the dog. Habitat: Soft parts and organs generally.
- 29. Tænia tenella. (Cobbold.) The Cysticercus ovis (Cobbold) or Mutton-measle is probably the source of this worm.

CLASS C. NEMATODA.

- Ascaris lumbricoides. (Linnæus.) Habitat: Intestines.
 Ascaris Mystax. (Rudolphi.) Habitat: Intestines.
- 51. Ascaris Mystax. (Rudoiphi.) Haoitat: Intestines.
- 32. Trichocephalus dispar. (Rudolphi.) Habitat: Intestines.
- 33. Trichina spiralis. (Owen.) Habitat : Muscles.
- 34. Filaria Medinensis. Gmelin.) Synonym, Dracunculus Medinensis. English synonym, Guinea-worm. Habitat: Skin and subcutaneous tissues.
- Filaria oculi. (Nordmann.) Synonym, Filaria lentis. (Diesing.) Habitat: Eye.
- 36. Filaria labialis. (Pane.) Habitat : The lips.
- 37. Filaria hominis oris. (Leidy.) An immature form; doubtful species.
- 38. Filaria trachealis. (Bristowe and Rainey.) An immature form; doubtful species.
- 39. Filaria sanguinis hominis. (Lewis.) Synonym, Filaria Bancrofti. (Cobbold.) Habitat: In the mature state, the lymph-vessels; the larvæ probably occupying the lymph-vessels in the day, and passing into the blood at night.
- 40. Filaria Loa. (Guyot.) Synonym, Dracunculus Loa. (Cobbold.) Habitat: The eye of negroes.
- 41. Eustrongylus gigas. (Diesing.) Habitat : Kidney, intestines.

APPENDIX, HUMAN PARASITES.

- 42. Strongylus bronchialis. (Cobbold.) Synonym, Filaria bronchialis. Habitat : Bronchial tubes.
- 43. Dochmius duodenalis. (Leuckart.) Synonyms, Sclerostoma duodenale. (Cobbold.) Ancylostomum duodenale. (Dubini.) Habitat: Duodenum.
- 44. Oxyuris vermicularis. (Bremser.) English synonym, Thread-worm. Habitat : Rectum
- 45. Leptodera stercoralis. (Bavay.) Synonym, Anguillula stercoralis. Cause of the Cochin-China diarrhoea. *Habitat*: Intestines.
- 46. Leptodera intestinalis. (Bavay.) Synonym, Anguillula intestinalis. Habitat: Intestines.
- 47. Leptodera teres. (Schneider.) Synonyms, Rhabditis Cornwalli. (Cobbold.) Pelodera setigera. (Bastian.) Habitat : Muscles.
- 48. Rhabditis genitalis. (Schreiber.) Habitat: Urine.

CLASS D. ACANTHOCEPHALA.

 Echinorhynchus gigas. (Goeze.) Synonym, Echinorhynchus hominis. (Lamble.) Habitat: Intestines.

CLASS E. INSECTA PARASITICA.

- 50. Œstrus hominis. (Say.) English synonym, Larva of the gad-fly. This is distinct from œstrus bovis, which also, it is said, attacks man. *Habitat*: Intestines.
- 51. Œstrus Guildingii. (Hope.) Synonym, Guilding's Bot: occurs at Trinidad.
- 52. Œstrus Livingstonii. (Cobbold.) Habitat : Skin.
- 53. Cuterebra noxialis. Synonym, Macaco worm. Habitat: Intestines.
- 54. Blaps mortisaga. English synonym, The Churchyard beetle. Habitat: Intestines.
- 55. Tenebrio molitor. English synonym, The meal-worm. Habitat: Intestines.
- 56. Anthomyia canicularis. (Macquart.) Synonym, Musca canicularis. (Linnæus.) Habitat : Intestines.

57. Musca vomitoria. English synonym, The blue-bottle fly. Larva. Habitat: Nostrils; intestines.

58. Musca Cæsar. English synonym, The sheep-fly. Larva. Habitat: Open wounds.

59. Musca domestica. English synonyms, House-fly, maggots. Larva. 7

60. Musca stabulans. Larva.

61. Musca larvarum. Larva. (Habitat: Open wounds

and sores.

62. Musca carnaria. Larva.63. Musca cibaria. Larva.

64. Musca nigra. Larva.

65. Lucilia hominivora. Larva. Habitat : Mouth, pharynx, and nostrils.

66. Helophilus pendulus. Larva. English synonym, Rat-tailed maggot. Habitat: Intestines.

ECTOZOA.

CLASS E. INSECTA PARASITICA.

- 67. Stomoxys calcitrans. English synonym, The legsticker.
- 68. Hæmatopota pluvialis. English synonym, The clegg.
- 69. Glossina morsitans. The tzetse.
- 70. Chironomus plumosus. English synonym, The midge.

71. Culex anxifer. The mosquito.

72. Culex pipiens. Gnat.

73. Culex pulicans. Gnat.

74. Culex annulatus. Gnat.

75. Simulium reptans. Creeping gnat.

76. Pangonia Brucei. The scroop or zimb.

77. Conorhinus nigrovarius. The pampas benchucha.

78. Acanthia lectularia. The bed bug.

79. Acanthia rotundata. Réunion Island bug.

80. Acanthia ciliata. Kasan bug.

81. Reduvius personatus. Fly-bug.

82. Reduvius amœnus. Borneo bug.

83. Reduvius serratus. Indian bug.

84. Reduvius cruentus. Bloodthirsty bug.

85. Pulex irritans. The common flea.

APPENDIX. HUMAN PARASITES.

- 86. Pulex penetrans. (Gmelin.) English synonym, The jigger, or chigoe. Habitat: Females bury themselves in the skin of the feet.
- 87. Phthirius inguinalis. English synonym, Crab-louse.
- 88. Pediculus capitis. (Nitzsch.) English synonym, Head-louse.
- 89. Pediculus palpebrarum. (Le Jeune, in Guillemeau.) English synonym, Eyelid louse.
- 90. Pediculus vestimenti. (Nitzsch.) English synonym, Body-louse; clothes-louse.
- 91. Pediculus tabescentium. English synonym, Distemper louse.
- 92. Ornithomyia avicularis. Cage-bird louse. Transfers itself to skin of man.

CLASS F. ARACHNIDA PARASITICA (CHIEFLY ECTOZOAL).

- 93. Pentastoma denticulatum. (Siebold.) *Habitat*: Liver and small intestines. This is the larval state of Pentastoma tænioides of the dog.
- 94. Pentastoma constrictum. Habitat: Liver.
- 95. Sarcoptes scabiei (Latreille.) Synonym. Acarus. English synonym, Itch-mite.

Note.—The disease Scabies to be returned amongst the parasitic diseases of the skin.

- 96. Sarcoptes crustosæ. (Fürstenburg.) The Norway itch-mite.
- 97. Demodex folliculorum. (Owen.) Synonym, Simonia.
- 98. Tyroglyphus Mericourti. (Laboulbène.) Méricourt's West Indian mite.
- 99. Entarsus cancriformis. (Hessling.)
- 100. Coelognathus morsitans. (Hessling.)
- 101 Argas Persicus. The Persian or Miana bug
- 102. Argas Chinche. The Columbian bug.
- 103. Ixodes hominis. (Koch.) English synonym, The tick.
- 104. Ixodes Monbata. The Angola tick.
- 105. Ixodes Carapato. The Brazilian tick.
- 106. Galeodes araneoides. The camel tick. Transfers itself to man.

- 107. Leptus autumnalis. English synonym, The harvestbug.
- 108. Trombidium cinereum. Larva.
- 109. Gamasus, species of. Dung-beetle mite. Transfers itself to man.

CLASS G. SUCTORIA PARASITICA.

- 110. Sanguisuga medicinalis. (Savigny.) English syn., the grey leech.
- 111. Sanguisuga officinalis. (Savigny.) English synonym, The green leech.
- 112. Sanguisuga interrupta. (Moquin-Tandon.) The dragon-leech.
- 113. Sanguisuga tagalla. (Meyen.) The Ceylon woodleech.

114. Sanguisuga Javanica. (Wahlberg.) The Java leech.

115. Hæmopis sanguisuga. (Moquin-Tandon.) The horseleech. Attacks the mouth and nasal passages.

- 116. Hæmenteria officinalis. (Filippi.) The American leech.
- 117. Hæmenteria Mexicana. (Filippi.) The Mexican leech.
- 118. Hæmenteria Ghiliana. (Filippi.) The Brazilian leech.
- 119. Cyclobdella lumbricoides. The blind leech of Brazil.

EPIPHYTA AND ENTOPHYTA; EXTERNAL AND INTERNAL VEGETABLE PARASITES.

- 120. Leptothrix buccalis. (Wedl. Robin.) English synonym, Alga of the mouth.
- 121. Oïdium albicans. (Link.) English synonym, Thrush fungus. Habitat: Mouth in cases of thrush, and certain mucous and cutaneous surfaces.
- 122. Sarcina ventriculi. (Goodsir.) Habitat: Stomach.
- 123. Torula cerevisiæ. (Turpin.) Synonym, Cryptococcus cerevisiæ. (Kützing.) English synonym, Yeast-plant. Habitat: Stomach, bladder, &c.

APPENDIX. HUMAN PARASITES.

- 124. Chionyphe Carteri. *Definition*: A cotton fungus occurring in the disease called Mycetoma. *Habitat*: Deep tissues, and bones of the hands and feet.
- 125. Achorion Schönleinii. (Remak.) Habitat: Tinea favosa
- 126. Trichophyton tonsurans. (Malmsten.)
- 127. Microsporon furfur. (Eichstädt.) Habitat: Tinea versicolor.
- 128. Microsporon mentagrophytes. (Gruby.) Habitat : Follicles of hair in Sycosis or Mentagra.
 - The foregoing list might be extended by the addition of various parasitic vegetations, which have been reported under the names of Algæ, Fungi, Bacteria, Bacilli, &c. Their characters as species are still the subject of inquiry.

DEFORMITATES,

INGENITÆ, ET EX RUDI POST PARTUM EVOLUTIONE EXORTÆ.

DEFORMITATES EX RUDI EVOLUTIONE VEL INCREMENTO EXORTÆ.

NERVORUM APPARATUS.

Cerebri defectio. Cerebrum rude vel minus absolutum. Medulla spinæ aut nulla aut inchoata. Nervorum cum centris suis commissura imperfecta.

SENSUUM SINGULARIUM APPARATUS.

Oculorum defectus. Oculi imperfecti. Arteria hyaloides persistens. Palpebræ imperfectæ. Palpebrarum perpetua conjunctio. Palpebrarum defectus. Ptosis ingenita. Epicanthis. Auris exterior aut imperfecta aut nulla. Foramen auris clausum. Auris interior imperfecta.

Nasus aut imperfectus aut nullus.

SANGUINIS APPARATUS.

Cordis defectus.

Cordis cava numero deficientia.

a. Singulæ auriculæ cum singulis ventriculis.

b. Binæ auriculæ cum singulis ventriculis.

Septa imperfecta.

a. Septum auricularum.

1. Foramen ovale persistens.

b. Septum ventriculorum.

MALFORMATIONS,

CONGENITAL, AND DUE TO ERRORS OF DEVELOPMENT SUBSEQUENT TO BIRTH.

MALFORMATIONS RESULTING FROM INCOMPLETE DEVELOPMENT OR GROWTH.

OF THE NERVOUS SYSTEM.

Brain absent.

Brain rudimentary or incompletely developed. Spinal cord absent or imperfect. Continuity of nerves with nerve-centres incomplete.

OF THE ORGANS OF SPECIAL SENSE.

Eyes absent. (Anophthalmos.) Eyes imperfect. (Microphthalmos.) Persistent hyaloid artery. Eyelids incomplete. Eyelids remaining united. (Symblepharon.) Eyelids absent. (Ablepharon.) Congenital ptosis. Epicanthus. External ear absent or imperfect. Meatus externus closed. Internal ear imperfect. Nose absent or imperfect.

OF THE VASCULAR SYSTEM.

Heart absent.

Cavities of heart deficient in number.

a. One auricle and one ventricle.

b. Two auricles and one ventricle. Septa incomplete.

a. Auricular.

1. Foramen ovale persistent. b. Ventricular. Ostia obstructa aut imperfecta.

a. Ostium dextrum auriculam inter ventriculumque.

b. Ostium pulmonale.

c. Ostium sinistrum auriculam inter ventriculumque.

d. Ostium aorticum.

Cordis valvæ imperfectæ.

Foramen ovale præmature clausum.

Ductus arteriosus præmature clausus.

Aortæ et arteriæ pulmonalis capita inter se transposita.

Aorta ascendens a ventriculo sinistro orsa, descendens a dextro per ductum arteriosum.

Ductus arteriosus pervius.

Aortæ descendentis caput coarctatum aut obliteratum.

Pericardium aut nullum aut imperfectum.

Arteriarum distributio abnormis.

Venarum distributio abnormis.

Ambarum distributio abnormis.

SPIRITUS APPARATUS.

Pulmonum defectus (alterutrius vel utriusque). Pulmonum lobi numero deficientes. Larynx et trachea aut nulla aut inchoata.

CONCOCTIONIS APPARATUS.

Dentes aut nulli aut inchoati. Fauces coarctatæ aut imperviæ. Œsophagus impervius.

Intestina impervia, coarctata, in sacculos partita, aut in variis partibus interrupta.

Intestinorum ostium abnorme. Anus coarctatus aut impervius. Anus in situ inusitato. Jecur præter naturam exiguum. Vesiculæ fellis defectus.

Jecoris ductus impervii.

Ductus vitellinus persistens.

APPENDIX, MALFORMATIONS.

Orifices obstructed or imperfect.

a. Right auriculo-ventricular aperture.

b. Pulmonic aperture.

- c. Left auriculo-ventricular aperture.
- d. Aortic aperture.

Cardiac valves imperfect.

Foramen ovale prematurely closed.

Ductus arteriosus prematurely closed.

Origins of aorta and pulmonary artery transferred.

Origin of ascending aorta from left ventricle and of descending aorta from right ventricle, through the ductus arteriosus.

Ductus arteriosus pervious.

Commencement of descending aorta contracted or obliterated.

Pericardium absent or defective (hernia). Abnormal distribution of arteries.

"	,,	of veins.
"	"	of both.

OF THE RESPIRATORY SYSTEM.

Lung (one or both) absent.

Pulmonary lobes deficient in number. Larynx and trachea absent or imperfect.

OF THE DIGESTIVE SYSTEM.

Teeth deficient or imperfectly developed. Fauces narrowed or impervious. Œsophagus impervious.

Stomach divided by constrictions.

Intestine impervious, narrowed, sacculated, diverticulate, or interrupted in various regions.

Intestine opening abnormally.

Anus narrowed or impervious.

Anus in unusual situations.

Liver preternaturally small.

Gall-bladder absent.

Biliary ducts impervious.

Vitelline duct persistent.

URINÆ APPARATUS.

Renum defectus (alterutrius vel utriusque). Renes multifidi. Ureteres aut nulli aut impervii. Urachus persistens.

GENITALIUM VIRILIUM.

Penis (sive coles) pusillus. Phimosis ingenita. Testiculorum defectus (alterutrius vel utriusque). Hydrocele ingenita. Partium exteriorum defectus. Mülleri ductus persistens.

GENITALIUM MULIEBRIUM.

Ovariorum defectus (alterutrius vel utriusque). Uteri totius aut partis defectus. Uterus impervius. Uterus pusillus. Vaginæ totius aut partis defectus. Vagina impervia. Vagina in sinum desinens. Partium exteriorum defectus. Partes exteriores infantilibus similes. Partium exteriorum fœtalis conditio persistens.

ALLÆ HUJUS GENERIS DEFORMITATES.

Caput aut nullum aut rude.

Calvaria imperfecta.

Maxilla inferior aut nulla aut imperfecta.

Membra superiora et inferiora aut nulla aut rudia. Membra inferiora aut nulla aut rudia.

Membrum inferius alterutrum aut nullum aut rude.

Manus pedesque scapularum et coxarum ossibus inserti.

Manuum pedumque digiti numero deficientes.

APPENDIX. MALFORMATIONS.

OF THE URINARY SYSTEM.

Kidney (one or both) absent. Kidney lobulated. Ureters absent or impervious. Urachus persistent.

OF THE MALE ORGANS OF GENERATION. Penis diminutive. Congenital phimosis. Testicle (one or both) absent. Congenital hydrocele. External organs absent. Persistent Müller's ducts.

OF THE FEMALE ORGANS OF GENERATION.

Ovary (one or both) absent. Uterus absent in whole or in part. Uterus impervious. Uterus diminutive. Vagina absent in whole or in part. Vagina impervious. Vagina a cul-de-sac. External organs absent.

" " of infantile type. Persistence of early foetal state of external organs.

OTHER MALFORMATIONS OF THIS CLASS.

Head absent, or rudimentary. Cranium defective. Lower jaw absent or defective. Upper and lower extremities absent Lower extremities absent One lower extremity absent Hands and feet articulated to scapulæ and pelvis.

Fingers and toes deficient in number.

DEFORMITATES INGENITÆ EX PARUM COËUNTIBUS, QUÆ DEBUERANT CONJUNGI, PARTIBUS.

A.—MEDIARUM REGIONUM A PRIORI PARTE ET ARCUBUS VISCERALIBUS.

Faciei fissura. Iridis fissura. Choroidis et processuum ciliarium fissura. Scleroticæ fissura. Retinæ fissura. Nervi optici involucri fissura. Palpebrarum fissura. Labri fissura. a. Labrum leporinum simplex b. Labrum leporinum duplex. Palati fissura. a. Palati duri. b. Palati mollis. Nasi fissura. Nasi et buccarum fissura. Thoracis fissura. Ossis pectoralis fissura. Diaphragmatis, sive septi transversi fissura. Pericardii fissura. Abdominis fissura. Commissuræ pectinis fissura. Membranæ prioris vesicæ fissura (dimidio posteriore foras everso). Fissuræ branchiales persistentes. Urethræ fissura epispadica. Urethræ fissura hypospadica. Scroti fissura.

B .- MEDIARUM REGIONUM A TERGO.

Calvariæ fissura. Meningocele. Encephalocele.

APPENDIX. MALFORMATIONS.

MALFORMATIONS ASSOCIATED WITH INCOMPLETE COALESCENCE OF PARTS WHICH SHOULD BECOME CONJOINED.

A .- ON THE VENTRAL MEDIAN PLANE AND VISCERAL ARCHES.

Fissure of the face.

,,	,,	iris.	Coloboma.
,,	,,	choroid and ciliary process	ses. "
,,	,,	sclerotic.	.,
,,	"	retina.	.,
"	,.	sheath of optic nerve.	
,,	,,	eyelids.	,,
"	"	lip. <i>a.</i> Single harelip. <i>b.</i> Double harelip.]
"	"	palate. <i>a.</i> Hard palate. <i>b.</i> Soft palate.	State combi- nations of these.
,,	,,	nose. Naso-buccal fissure	
,,	,,	chest-wall.	
"	"	sternum.	
"	"	diaphragm.	
,;	"	pericardium.	
,,	,,	abdominal walls.	
,,	"	pubic symphysis.	
"	"	anterior wall of the urina (with extroversion of th half).	

Persistent branchial fissures. Epispadic fissure of the urethra. Hypospadic fissure of the urethra. Fissure of the scrotum.

B .- ON THE DORSAL MEDIAN PLANE.

Fissure of the skull. Meningocele. Encephalocele. Vertebrarum in spina fissura. Spina bifida.

- a. Ex toto.
- .
- b. Ex parte.
 - 1. Cervicis.
 - 2. Lumborum.
 - 3. Sacri.

Medullæ in spina fissura.

DEFORMITATES INGENITÆ EX COËUNTIBUS QUÆ DEBUERANT IN PERPETUUM DISSOCIARI, PARTIBUS.

Membra inferiora commissa. Fœtus syreniformis. Digiti manus aut pedis cohærentes. Unoculus. Cyclops. Renes in unum conjuncti.

DEFORMITATES INGENITÆ EX LATIUS PATENTE DIMI-DIARUM A LATERIBUS PARTIUM COMMISSURA (DUPLICATA OMNIA REPRÆSENTANTES).

Uterus duplex.

a Cum duplici vagina.

b. Cum unica vagina.

NUMERO SUPERANTIBUS.

Uterus bicornis. Vagina duplex.

DEFORMITATES EX BINIS INTER SE FŒTIBUS COHÆRENTIBUS, VEL EX UNIUS FŒTUS PARTIBUS

Fœtus, plus minus absolutus, alio in fœtu inclusus.

Fœtus, plus minus absolutus, tumorem repræsentans cute obductum.

Foetus duplex.

- a. Altera pars integra, altera appendix tantummodo.
- b. Utraque pars plus minus integra.
 - Partes mediæ conjunctæ, superiora et inferiora discreta.
 - 2. Superiora conjuncta, inferiora discreta.
 - 3 Inferiora conjuncta, superiora discreta.

APPENDIX. MALFORMATIONS.

Fissure of the spinal column. Spina bifida. a. Complete.

b. Partial.

1. Cervical region.

2. Lumbar ,

3. Sacral

Fissure of the spinal cord.

MALFORMATIONS RESULTING FROM COALESCENCE OF PARTS WHICH SHOULD REMAIN DISTINCT.

> Lower extremities conjoined. Syreniform fœtus. Fingers or toes conjoined. Unoculus. Cyclops. Double kidney. Synonym, Horse-shoe kidney.

MALFORMATIONS RESULTING FROM THE EXTENSION OF A COMMISSURE BETWEEN THE LATERAL HALVES OF PARTS (CAUSING APPARENT DUPLICATION).

> Double uterus. *a.* With double vagina. *b.* With single vagina. Uterus bicornis. Double vagina.

MALFORMATIONS RESULTING FROM THE COALESCENCE OF TWO FOETUSES, OR FROM EXCESS IN NUMBER OF THE PARTS OF ONE FOETUS.

Foetus, more or less perfect, contained within another foetus.

Foetus, more or less perfect, constituting a tumour covered by integument.

Double foetus.

a. One perfect, the other an appendage.

b. Both more or less perfect.

- 1. The middle parts united, the upper and lower distinct.
- 2. The upper parts united, the lower distinct.
- 3. The lower parts united, the upper distinct.

Superantia numero puncta lacrymalia Superantes numero pupillæ Superantes numero artus, et digiti manus pedisque. Superantes numero cordis cava. Superantes numero cordis valvulæ. Superantes numero pulmones. Lienes duo aut plures. Superantes numero renes. Superantes numero renes. Superantes numero ureteres. Superantes numero ovaria. Superantes numero mammæ. Superantes numero papillæ. Superantes numero dentes. Foetus reliquiæ in testiculo.

DEFORMITATES EX ABNORMI PARTIUM MAGNI-TUDINE.

Nasi. Linguæ. Clitoridis. Membrorum. Aliarum partium.

MUTATIO LOCI ET PARTIUM POSITURA INUSITATA IN FŒTU INGENITA.

Viscera inter se transposita. Cerebri hernia *sive* ectopia. Cordis hernia *sive* ectopia. Pulmonum hernia *sive* ectopia. Renis hernia *sive* ectopia (ren mobilis). Intestinorum hernia *sive* ectopia.

Varietates :

Per diaphragma, sive septum transversum. *Idem valet* Hernia diaphragmatica. Per abdomen. *Idem valet* Hernia abdominalis.

Per umbilicum. Idem valet Hernia umbili-

caris.

APPENDIX. MALFORMATIONS.

Supernumerary puncta lacrymalia.

pupils.

.,,

- " limbs, fingers, and toes.
- , cavities of the heart.
- valves of the heart.
- lungs.
- , spleen.
- kidney.
- ,, ureters.
- ., ovaries.
- " mammæ.
- " nipples.
 - teeth.

Foetal remains in testicle.

...

MALFORMATIONS CONSISTING IN THE DISPROPOR-TIONATE GROWTH OF PARTS.

Of nose.

- " tongue.
- " clitoris.
- " limbs.
- " other parts.

Congenital Displacements and Unusual Positions of Parts of the Fotus.

Transposition of viscera.

Hernia or ectopia of the brain.

,,	"	heart.
"	"	lungs.
,,	,,	kidney (movable kidney).
		intesting

" intestines.

Varieties of intestinal hernia :

Through the diaphragm. Synonym, Diaphragmatic hernia.

Through the abdominal walls. Synonym, Abdominal hernia.

Through the umbilicus. Synonym, Umbilical hernia.

Testiculus in ventre retentus. Testiculus in foramine inguinali retentus. Ovarii hernia *sive* ectopia.

DISTORTIONES INGENITA:.

Cranii. Spinæ. Thoracis. Membrorum, item varia talipedis genera.

APPENDIX. MALFORMATIONS.

Testicle retained in the abdomen. """"inguinal canal. Hernia or ectopia of the ovary. (Specify position.)

CONGENITAL DISTORTIONS.

Of cranium.

" spine.

,, thorax.

" limbs, including the several kinds of club-foot.

TUMORUM IN CLASSES DISTRIBUTIO.

CLASSES.

I. TUMORES EX SUFFUSIONE sive EXTRAVASATIONE.

CYSTICI.

II. TUMORES EX TRANSUDATIONE ET EXUDATIONE.

III. TUMORES EX RETENTIONE.

IV. TUMORES EX PROLIFERATIONE.

Classis I.-Tumores ex Suffusione, sive Extravasatione.

LATIN EQ.	FRENCH	German	ITALIAN
1. Hæmatoma. Idem valet Tumor san- guineus	Hématome	Haematom. Syn. Blutgeschwulst	Ematoma
a. Cystiforme	Kystiforme	Cystenförmiges	Cistiforme
b. Parenchymatosum	Parenchymateux	Parenchymatöses	Parenchimatoso
c. Polypoides	Polypoïde	Polypoides	Polipoide

Classis II .- Tumores ex Transudatione et Exudatione.

1. Hygroma. Idem valet Tumor aquo- sus sive hydrops	Hygrome	Hygrom	Igroma
2. Bursarum muco- sarum hydrops	Hydropisie de bourses mu- queuses	Hydropsie der Schleimbeutel	Idropisia dell borse mucose
3. Bursarum mucosa- rum hygroma pro- liferans	Hygrome prolifé- rant de bourses muqueuses	Proliferirendes Hygrom der Schleimbeutel	Igroma proliferante delle borsemucose
4. Ganglion	Ganglion	Ganglion	Ganglio

Classis III .- Tumores ex Retentione, sive Cystes.

1. In loco formationis	Rétention au lieu	Retention in loco	Retenzione nel
retentio	de formation	formationis Syn.	luogo della
		Retentionscysten	formazione

CLASSIFICATION OF TUMOURS,

COMPREHENDING MALIGNANT NEW GROWTHS, NON-MALIGNANT NEW GROWTHS, AND CYSTS.

In deference to the needs of the various registration authorities, a distinction has been made in the general and local tables between Malignant and Non-malignant New Growths. The Tumours are, however, here classified according to their mode of origin and their structure. Such a classification involves in certain cases the association under one head of Malignant and Non-malignant Growths, as, for instance, under Sarcoma. To facilitate returns under the general tables, the Malignant Growths are here marked by two asterisks; the names which include both kinds of growth, by one. The classification of Tumours, to be complete, must include Cysts as well as New Growths. The Cysts are accordingly introduced here, but in italics, and should be returned severally among the local affections of organs.

CLASSES.

I. EXTRAVASATION TUMOURS.

II. TRANSUDATION AND EXUDATION TUMOURS.

CYSTIC.

III. RETENTION TUMOURS.

IV. PROLIFERATION TUMOURS.

Class I.-Extravasation Tumours.

1. Hæmatoma. Synonym, Blood-tumour.

a. Cystiform.b. Parenchymatous.c. Polypoid.

Class II.—Transudation and Exudation Tumour

1. Hygroma. Synonym, Watery tumour or dropsy.

2. Dropsy of bursæ mucosæ.

3. Proliferating hygroma of bursæ mucosæ.

4. Ganglion.

Class III.-Retention tumours, or Cysts.

1. Retention in loco formationis.

x 2

LATIN EQ.	FBENCH	German	ITALIAN
a. Ranula	Grenouillette	Ranula	Ranula
b. Parovarii cystis c. Tumor sebaceus	Kyste parovarien Tumeur sébacée	Parovarialcyste Talgdrüsenge- schwulst	Ciste parovaria Tumore sebaceo
d. Mucocele	Mucocèle	Mucocele. Syn. Schleim-cyste	Mucocele
2. In loco distante re- tentio	Rétention lointaine	Retention in loco distante	Ritenzione in luogo distante
CLASSIS IV.	-TUMORES I	EX PROLIFER.	ATIONE.
1. Fibroma. <i>Idem valet</i> Tumor fibrosus	Tumeur fibreuse	Fibrom. Syn. Bindegewebs- geschwulst	Tumore fibroso
Var.			
a. Diffusum	Diffuse	Diffuses	Diffuso
1. Elephantiasis	Éléphantiasis	Elephantiasis	Elefantiasi
b. Papillare	Papillaire	Papilläres	Papillare
c. Polypoides	Polypoïde	Polypoides	Polipoide .
1. Molluscum fibro- sum	Mollusque fibreux	Molluscum fibrosum	Mollusco fibroso
d. Tuberosum	Tubéreux	Tuberöses	Tuberoso
1. Epulis	Epulide	Epulis	Epulide
e. Tumor osseus	Tumeur osseuse	Knochenge- schwulst	Tumore osseo
f. Tumor Cheloides	Kéloïde	Keloid	Cheloide
2. Lipoma. <i>Idem valet</i> Tumor adiposus	Lipome	Lipom. Syn. Fett- geschwulst	Lipoma. Sin. tumore grassoso
3. Myxoma. <i>Idem valet</i> Tumor mucosus, Collonema	Myxome. Syn. Tumeur colloide	Myxom. Syn. Schleimgewebs- geschwulst	Missoma. Sin. Tumore mucoso
4. Chondroma. Idem valet Tumor car- tilaginosus	Tumeur cartilagi- neuse	Chondrom. Syn. Knorpelge- schwulst	Tumore cartilagi- noso
Var.			
a. Ecchondrosis	Enchondrose	Ecchondrose	Eccondrosi
b. Enchondroma	Enchondroma	Enchondrom	Encondrosi
c. Enchondroma os- teoides	Enchondroma ostéoide	Osteoidchondrom	Encondroma oste- oide
5. Osteoma. <i>Idem valet</i> Tumor osseus	Tumeur osseuse	Osteom. Syn. Knochenge- schwulst	Tumore osseo
Var.			
a. Exostosis	Exostose	Exostose	Esostosi
b. Hyperostosis	Hyperostose	Hyperostose	Iperostosi
c. Osteophytum	Ostéophyte	Osteophyt	Osteofite
d. Odontoma	Odontome	Odontom	Odontoma
6. Psammoma	Psammome	Psammom. Syn. Sandgeschwulst	Psammoma

APPENDIX. CLASSIFICATION OF TUMOURS.

- a. Ranula.
- b. Parovarian cyst.
- c. Wen. Synonym, Sebaceous cyst, or tumour.
- d. Mucocele.

2. Retention in loco distante.

CLASS IV. – PROLIFERATION TUMOURS.

1. Fibroma. Synonym, Fibrous tumour.

Varieties :

- a. Diffuse.
 - 1. Elephantiasis.
- b. Papillary.
- c. Polypoid. Synonym, Fibrous polypus. 1. Molluscum fibrosum.
- d. Tuberous. 1. Epulis in part. e. Bony.

f. Keloid.

- 2. Lipoma. Synonym, Fatty tumour.
- *3. Myxoma. Synonym, Mucous or gelatinous tumour.

4. Chondroma. Synonym, Cartilaginous tumour.

Varieties :

- a. Ecchondrosis.
- *b. Enchondroma.
- *c. Osteoid Enchondroma.

5. Osteoma. Synonym, Bony tumour.

Varieties :

- a. Exostosis.
- b. Hyperostosis.
- c. Osteophyte.
- d. Odontoma.

6. Psammoma. Synonym, Brain-sand tumour.

LATIN EQ. 7. Melanoma

8. Myoma

Var. Myofibroma. Idem valet Uteri tumor fibrosus

9. Neuroma

10. Adenoma

a. Polypus mucosus b. Mammarum tumor chronicus, sive lon-Idem valet gus. *Idem val* Tumor adenoïdes

c. Molluscum contagiosum

11. Cystis dermatoides

12. Angeioma.

a. Simplex. Idemvalet Teleangeiectasis

- b. Cavernosum Idem valet Nævus 1. Arteriosum
- 2. Venosum

3. Mistum

13. Papilloma. Idem valet Tumor verrucosus

a. Verruca b. Condyloma latum

c. Condyloma

d. Urethræ caruncula

14. Glioma

15. Tumores ex granulatione

> Var. a. Simplex b. Lupus

Myome

Névrome

Adénome

Mélanome

Myo-fibrome. Syn. Tumeur fibreuse

Polype muqueux

Tumeur adenoïde. Syn. Hypertro-

Tumeur vascu-

Télangiectasie

Tumeur verru-

Plaque muqueuse

Caroncle uréthrale

Tumeurs produits

par hypertro-

phie de granu-

derma-

Syn.

Syn.

Syn.

Syn.

phie du sein

Mollusque

Kystes

toïdes

Angeioma.

laire

Simple.

Caverneux.

Nævus

Artériel

Veineux

Mixte

Papilloma.

queuse

Condylome

Verrue

Gliome

lations

Simple

Lupu

FRENCH

GERMAN Melanom. Syn. Pigmentgeschwulst

Myom. Syn. Muskelgeschwulst Myofibrom.

Syn. Uterusfibroid

Adenom. Syn. Drüsengeschwulst Schleimpolyp Chronische Brustdrüsengeschwulst. Syn. Adenoidgeschwulst

Neurom

Molluscum contagiosum

Dermoidcyste

Angiom. Syn. Gefässgeschwulst

Syn. Einfaches. Telangiektasie Cavernöses. Syn. Nævus Arterieller Venöser Gemischter

Papillom. Syn. Papillargeschwulst Warze

Flaches Schleimhaut Condylom Spitzcondylom

Carunkel der Harnröhre Gliom

Granulationsgeschwülste

Einfache Lupus

Neuroma

Adenoma

Polipo mucoso Tumore delle mammelle cronico. Sin. Tumore adenoïde

ITALIAN

Tumore fibroso

Melanoma

Mioma

Mollusco contagioso

Cutaneo o pilifero

Angeioma

Semplice

Sin. Cavernoso. Neo Arterioso Venoso Misto

Papilloma

Verruca Tubercolo mucoso

Condiloma

Caruncula uretrale

Glioma

Tumori di granulazione

> Semplice Lupus

7. Melanoma. Synonym, Pigment-tumour of meninges.

8. Myoma. Synonym, Muscle-tissue tumour.

Varieties: Myo-fibroma. Synonym, Fibroid tumour of uterus. Striped muscle tumour. Synonym, Rhabdomyoma.

9. Neuroma. Synonym, Nerve-tissue tumour. 10. Adenoma. Synonym, Glandular tumour.

a. Mucous polypus.

b. Chronic mammary tumour. Synonym, Adenoid tumour.

c. Molluscum contagiosum.

11. Dermoid cyst.

12. Angeioma. Synonym, Blood-vessel tumour.

a. Simple. Synonym, Teleangeiectasis.

b. Cavernous. Synonym, Nævus.

- 1. Arterial.
- 2. Venous.

3. Mixed.

13. Papilloma. Synonym, Warty tumour.

a. Wart.

b. Mucous tubercle.

c. Condyloma.

d. Urethral caruncle.

*14. Glioma. Synonym, Neuroglia tumour. 15. Granulation-tumours.

Varieties :

a. Simple.

b. Lupus.

312

LATIN EQ.	FRENCH	GERMAN	ITALIAN
c. Gumma	Gomme	Gumma	Gomma
d Lepra,siveElephan tiasis Græcorus		Aussatz	Elefantiasi dei Greci
e. Morula	Frambæsia	Framboesia	Framboêsia
f. Equinia	Morve	Rotz	Cimurro
g. Farciminum	Farcin	Wurm	Farcino
h. Tuberculum	Tubercule	Tuberkel	Tubercolo
16. Lymphoma	Gangliome	Lymphom	Linfoma
17. Sarcoma	Sarcome	Sarkom	Sarcoma
a. Cellas habens ro tundas	A Cellules arrondis	Rundzelliges	A cellule rotonde
b. Cellas habens fusi formes	- A Cellules fusi- formes	Spindelzelliges	A fusa
c. Melanoticum	Mélanotique	Melanotisches	Melanotiche
d. Myeloides	À Myéloplaxes	Myeloidgeschwulst	Mieloide
1. Epulis, partim	Epulide, en partie	Epulis, zum Theil	Epulis, in parte
18. Carcinoma	Cancer	Carcinom. Syn. Krebs	Cancro
Var.			
a. Epithelioma Ulcus erodens	Cancer épithélial Ulcère rongeur	Epithelialkrebs Ulcus rodens	Cancro epiteliale Ulcera rodente

- b. Scirrhus
- c. Carcinoma medullosum
- d. Carcinoma melanoticum
- e. Carcinoma osteoides
- cylinf. Carcinoma droides. Idem valet Adenoides
- g. Morbus colloides

Squirrhe Cancer médullaire

Mélanose

Cancer ostéoîde Cylindroïde. Syn. Adénoide

Cicatricielle

Cancer colloïde

SYPHILIS.

Scirrhus Markschwamm

Melanotischer Krebs Osteoidkrebs Cylindrom. Adenoid

Gallertkrebs

Scirro Cancro midollare

Syn.

Primäre Syphilis

Constitutionelle

Sifilide primaria Constituzionale

Cancro melanotico

Syn.

Cancro osteode

Adenoide

gelatinoso

Cancro colloide o

Cilindroïde.

Infiammatoria ed esudativa

Gommatosa

Ulcerosa e distruttiva

Cicatriciale

Syphilis primitive 1. Syphilis primaria 2. Syphilis ingenita Constitutionnelle a. Cum inflamma-Inflammatoire et tione et exudaexsudative tione b Gummosa Gommeuse c. Ulcerans Ulcéreuse et phaet erodens gédénique

d. Cum cicatrice

Entzündliches und exsudatives Syphilid Gummatöses Syphilid Geschwüriges und destructives Syphilid Narbiges Syphilid

c. Gumma.

d. Lepra Arabum or Elephantiasis Gracorum.

e. Yaws.

f. Glanders.

g. Farcy.

h. Tubercle.

*16. Lymphoma. Synonym, Lymphatic-tissue tumour, including Lymphadenoma.

*17. Sarcoma.

Varieties :

a. Round-celled.

b. Spindle-celled.

c. Melanotic.

d. Myeloid. Synonym, Sarcomagiganto-cellulare.

1. Epulis, in part.

**18. Carcinoma. Synonym, Cancer.

Varieties :

a. Epithelioma.

Sub-variety : Rodent ulcer.

Note.—Chimney-sweeper's Cancer is to be returned under Epithelioma.

b. Scirrhus.

c. Medullary.

d. Melanotic.

e. Osteoid.

f. Cylindroid. Synonym, Adenoid.

g. Colloid. Synonym, Reticular or alveolar cancer.

SYPHILIS.

1. Primary. State the part affected.

2. Constitutional. State if congenital.

a. Inflammatory and a exudative.

b. Gummatous.

c. Ulcerative and destructive. Of parts of body according to order of local disease.

d. Cicatricial.

TUBERCULUM.

LATIN EQ.

I. Cinereum

- a. Simplex
- b. Cum inflammatione

et

- c. Ulcerans erodens
- d. Retrogradum cum cicatrice

2. Tuberculum flavum

- a. Simplex
- b. Cum inflammatione
- c. Ulcerans et erodens
- d. Retrogradum cum cicatrice

FRENCH Gris Simple

Inflammatoire

Ulcéreux et phagédénique

Rétrograde et cicatriciel

Tubercule jaune

Simple Inflammatoire

Ulcéreux et phagédénique

Rétrograde et cicatriciel GERMAN Grauer Tuberkel Einfacher Entzündlicher

Zur Ulceration und Destruction führender

Rückgängiger mit Narbenbildung

Gelber Tuberkel Einfacher

Entzündlicher

Zur Ulceration und Destruction führender

Rückgängiger mit Narbenbildung ITALIAN

Bigio Semplice Infiammatorio

Ulceroso e distruttivo

Retrogrado con cicatrisi

Tubercolo giallo Semplice

Infiammatorio


Ulceroso e distruttivo

Retrogrado e tendente a cicatrizzare

TUBERCLE.

1. Grey. <i>a.</i> Sin <i>b.</i> Inf	nple. lammatory.	٦	
	erative and tructive.	de-	Of parts of body, ac- cording to order of local disease.
	trograde icatricial.	and	
2. Yellow.			
a. Sin b. Inf	nple. lammatory.	7	
	cerative and tructive.	de-	Of parts of body, ac- cording to order of local disease.
	trograde icatricial.	and	

315



(317)

INDEX.

ARD	ABS
Abdomen, Contusion of, 239	ABDOMINIS VULNUS, CUM VISCERUM IN SELE
with rupture of muscles, 239	MANENTIUM VULNERE, 238
	- PARACENTESIS, Opus chirurgicum, 266
- paracentesis of, Operation, Note, 267	Ablepharon, Malformation, (57), 15, 293
- Wound of, with protrusion of uninjured	Abnormal development of the alveoli, 97
viscera, 239 — — — — — of wounded viscera, 239	 — distribution of Arteries, Malformation, 295
with wound of unprotruded vis- cera, 239	
- Non-malignant tumours of, see	veins, Malformation, 295
of the peritonæum, Note, 119; and of the	— form of teeth, 95
other abdominal viscera under their several	- structure of cementum, 95
sections	dentine, 95
- Injuries of the, 239	— — — enamel, 95
- Wound of the parietes of the, 239	— — — teeth, 95
- Wound of viscera without wound of the	Abortion, 161
parietes of the, 239	Abortus, 160
Abdominal fistula, operation for, 265	Abrasio uteri, 148
Abdominal Hernia, see Hernia or Ectopia	Abrasion, 217
of intestines through abdominal walls,	— of the uterus, 149
Malformation, (109), 15, 303	— — — skin, 223
Abdominal paracentesis, Operation, 267	— — — mucous membranes, 225
- section, Operation, 267	Abscess, acute periosteal, see Diffuse Perio-
- walls, Fissure of, Malformation, 299	stitis, 175
Abdominis, Contusio, 238	- of the anus, 109
RUPTIS MUSCULIS, 238	— — antrum, 91
VISCERIBUS, 238	— — bones, Chronic, 175
- SECTIO, Opus chirurgicum, 266	— — brain, 21
- VULNUS, 238	from disease of the ear, 21
	— — — Pyæmic, (21), 9
238	- breast, female, 171
LÆSORUM PROLAPSIONE, 238	— — — — behind gland, 171

ABS	ABS
Abscess of the breast, female, in substance of	Abscess Pyzemic, of the brain, (21), 9
gland, 171	— — joints, (179), 9
superficial to gland, 171	kidney, (127), 9
— — external ear, 59	liver, (113), 9
- Bursal, 187	lung, (83), 9
- of the connective tissue, 189	
— — dental periosteum, 93	- of the testicle, 141
— — eyelids, 55	- Thecal, 187
female breast, 171	- of the tongue, 97
	- Urinary, of the male urethra, 135
heart, muscular structure, of, 69	- of the uterus, 149
- Iliac and pelvic, following parturition,	— — uterine ligaments, 147
169	vagina, 153
- of the intestines, in the subperitoneal	— — vulva, Note, 155
tissue, 105	Abscessus antri, 90
— — joints, 179	- APERTIO, 250
— — kidney, 127	PER ASPIRATIONEM, 250
— — lacrymal gland, 51	- ARTICULORUM, 178
— — — sac, 53	- BURSÆ, 186
— — larynx, 79	- CEREBRI, 20
liver, Note, 113	EX AURIS MORBO, 20
— Lacunar, 135	PYÆMICUS, (20), 8
— Lumbar, 181	- COLIS, 136
- of the lung, 83	- FORAMINIS AURIS, 58
— — external meatus, 59	- FUNICULI SEMINALIS, 138
- of muscles, 183	- GLANDULÆ PROSTATÆ, 136
- of the nose, 63	LACRYMALIS, 50
- opening of, Operation, 251	- GLANDULARUM SALIVOSARUM, 98
- in the orbit, 57	- ILIORUM ET PELVIS POST PARTUM, 168
- of the ovary, 143	- INTESTINI RECTI ET ANI, 108
— — pancreas, 117	
- penis, 137	INTESTINORUM SUB PERITONÆO ORTUS, 104
- Perinephritic, 127	- JECORIS, 112
- Periosteal, acute, see Diffuse periostitis,	- LACUNARUM, 134
175 Best shows and 101 101	- LARYNGIS, 78
- Post-pharyngeal, 101, 181	- LIENIS, 118
- of the prostate gland, 137	- LINGUÆ, 96
- Psoas, 181	— MAMMÆ FŒMINEÆ, 170
- of the rectum, 109	- MUSCULORUM, 182
salivary glands, 99	MUSCULORUM CORDIS, 68
septum of the nose, 63	- NASI, 62
	- ORBITÆ, 56
-	- OSSIUM CHRONICUS VEL LONGUS, 174
— — spleen, 119	- OVARII, 142

- - sub-peritoneal tissue, 105

EXPLANATIONS.—The names for common use are printed in Egyptian type, Latin names proper in ROMAN SMALL CAPITALS, and Synonyms, which are not to be employed in the registration of diseases, in *Italics*. The figures refer to the page where the disease is to be met with; the figures without brackets indicating where the disease should be registered; and the figures within brackets where the disease is entered for the sake of classification only, and not for registration.

- PALPEBRARUM, 54

ABS

ABSCESSUS PANCREATIS, 116 - PERINEPHRITICUS, vide RENUM ABSCESSUS, 126

- PERIOSTEI ACUTUS, vide PERIOSTITIS DIFFUSA, 174
- PONE PHARYNGEM, 100, 180
- PSOADICI, LUMBARES, POST PHARYNGEM, ALHQUE, 180 - PULMONIS, 82
- PYÆMICUS ARTICULORUM, (178), 8
- RENUM, 126
- SEPTI NASI, 62
- SINUS LACRYMALIS, 52
- TELÆ CONNEXIVÆ, 188
- TESTICULI, 140
- THECARUM, 186
- URINALIS, 134
- UTERI, 148
- - LIGAMENTORUM, 146
- VAGINÆ, 152
- VULVÆ, 154
- Absent menstruation, see Amenorrhœa, 157 Absinthe, Poison, 203 ABSINTHIUM, Venenum, 202
- Absorption of dentine and cementum, 93
- Acanthia lectularia, Parasite, 288
- ciliata, Parasite 288
- rotundata, Parasite, 288
- Acanthocephala, Parasites, 287 ACCOMMODATIONIS MORBI, 48
- ACCRETIO NOVA, (2)
- Accumulation of wax in external meatus, 59
- Acetic acid, Poison, 201 Achorion Schönleinii, Parasite, 291
- ACHROMATOPSIA, 48
- Acid, Acetic, Poisor, 201
- Carbazotic, Poison, 203
- Carbolic, Poison, 203
- Carbonic, Gas, Poison, 209
- Hydrochloric, Poison, 201; Vapour, Poison, 209
- Hydrocyanic, Poison, 203
- Hydrofluoric, Poison, 201; Vapour, Poison, 209
- Nitric, Poison, 201
- Osmic, Poison, 211
- Oxalate of potash, Poison, 201
- Oxalic, Poison, 201
- Phosphoric, Poison, 201
- Phosphorous, Poison, 201
- Picric, see Carbazotic Acid, Poison, 203

ACU Acid, Prussic, see Hydrocyanic Acid, Poison, 203 - Sulphuric, Poison, 201 - Sulphurous, Poison, 211 Tartaric, Poison, 201 ACIDA ET SALES ACIDI, Venena, 200 ACIDS AND ACID SALTS, Poisons, 201 ACIDI SALES, Venena, 200 ACIDUM ACETICUM, Venenum, 200 - CARBAZOTICUM, Venenum, 202 - CARBOLICUM, Venenum, 202 - CARBONICUM, Venenum, 208 - CHROMICUM, Venenum, 198 - HYDROCHLORICUM, Venenum, 200, 208 - HYDROCYANICUM, Venenum, 202 - HYDROFLUORICUM, v. 200, 208 - NITRICUM, Venenum, 200 - OSMICUM, Venenum, 210 - OXALICUM, Venenum, 200 - PHOSPHORICUM, Venenum, 200 - PHOSPHOROSUM, Venenum, 200 - SULPHURICUM, Venenum, 200 - SULPHUROSUM, Venenum, 210 - TARTARICUM, Venenum, 200 Acne, 191 Acne rosaceæ, see Gutta rosea, 191 Aconite, Poison, 205 Aconitia, Poison, 205 ACONITUM, Venenum, 204 Acquired imbecility, 31 (No. 131) - whiteness of hair, see Canities, 193 ACRASIA, 12 Action of cold, 13, 217 ACTIONUM NATURALIUM VITIA, 4 ACUPRESSURA, Opus chirurgicum, 258, 262 Acupressure, Operation, 259, 263 Acupuncture of Hydatid Cyst, 251 Acute albuminuria, see Acute Nephritis, 127 - ascending paralysis, 25 - atrophy of liver, 113 - Bright's disease, 127 - bronchitis, 81 - cystitis, see Inflammation of the urinary bladder, 131 Acute desquamative nephritis, Acute see nephritis, 127 - hydrocephalus, see Tubercular meningitis, (21), 15 Acute inflammation of the female breast, 171 - - prostate gland, 137

thyroid gland, 125

320)

ACU Acute laryngitis, 79 nephritis, 127 - orchitis, 141 A cute periosteal abscess, see Diffuse periostitis, 175 Acute parenchymatous nephritis, 127 pneumonic phthisis, 85 Acute renal dropsy, see Acute nephritis, 127 Acute Rheumatism, 15 - synovitis, 177 tubal nephritis, 127 Addison, keloid of, see Morphœa, 193 ADDISONI CHELOIDES, vide MORPHEA, 192 - MELASMA, (192), 124 - MORBUS, (192), 124 Addison's disease, (193), 125 Adenoid carcinoma, see Cylindroid carcinoma, Tumour, 313 - tumour of breast, see Chronic mammary tumour of, (173), 15, 311 Adenoma, Tumour, 311 ADHÆRENTIA IN PLEURA, 86 Adherent pericardium, Note, 67 Adhesions of the Fallopian tube, 147 - - peritonæum, 119 — — pleura, 87 — — soft palate, 99 - — tendons, 185 AD NASUM RESTITUENDUM, Opus chirurgicum, 256 ADVERSUS FRACTURAM NON COEUNTEM, Opus chirurgicum, 278 PALATUM FISSUM, Opus chirurgicum, 258 AER ET VAPORES VENENOSI, 208 **AËRUM EFFECTUS**, 12 ÆTHERIS VAPOR, Venenum, 208 ÆTHUSA CYNAPIUM, Venenum, 204 AFFECTIONES MECHANICE (2) AFFECTIONS CONNECTED WITH PAR-TURITION, 161 - PREGNANCY, 159 - CONSEQUENT ON PARTURITION, 167 Affections of the lacrymal apparatus, 51 - lung due to inhalation of mechanical,

- - lung due to inhalation of mechanical, chemical, or otherwise poisonous irritants, 85 ALV

Affections mechanical, (3) AFFECTUS MENTIS, 28 Age, 0ld, 15 Ague, see Intermittent fever, 9 - Brow-, see Neuralgia, 29; Malarial fever, 9 Ague cake, see Induration of spleen, 9, 119 Air-passages, Foreign bodies in, 233 Asphyxia, from plugging of, 215 Albinism, 193 — of choroid, Malformation, (41), 15, 293 ALBINISMUS, 192 TUNICÆ CHOROIDIS, Deformitas ingenita (40). 14, 492 Albugo, vide CORNEA OPACA, 36 ALBUMINURIA, 131 Albuminuria, Acute, see Acute nephritis, 127 - Chronic, see Bright's disease, 127 Albuminuria chronica, sive longa, vide MORBUS BRIGHTH, 126 ALCALIA CAUSTICA, Venena, 200 Alcohol, Poison, 203 Alcoholism, 13 ALCOHOLISMUS, 12 Aleppo button, 197 Alga of the mouth, see Leptothrix buccalis, Parasite, 290 ALKALIES, CAUSTIC, Poisons, 201 Alkaline Salts, Poisons, 201 Alopecia, 193 ALOPECIA AREATA, see Alopecia, 193 Alum, Poison, 201 ALUMEN, Venenum, 200 Alveoli, abnormal development of the, 97 - Caries of, 93 - Dentigerous cyst of, 95 Diseases of, 91, 93, 95 Exanthematous inflammation of, (93), 5 - Exostosis of, Non-malignant New Growth, (95), 15, 309 - Injuries of, (97), 13, 229 -- Mercurial inflammation of, (93), 199 - Necrosis of, 93 - Phosphoric inflammation and necrosis of, (93), 201

321) (

ALV

Alveoli, Rheumatic inflammation of, (93), 15 Scorbutic inflammation of, (93), 13 - Syphilitic inflammation of, (93), 9 ALVEOLORUM MORBI, 90, 92, 94 - EVOLUTIO ABNORMALIS, 96 - INFLAMMATIO ET NECROSIS EX PHOSPHORO, (92), 200 - - EXANTHEMATICA, (92), 4 — — MERCURIALIS, (92), 198 — — РНОЗРНОВІСА, (92), 200 - - RHEUMATICA, (92), 14 - - SCORBUTICA, (92), 12 - - SYPHILITICA, (92), 8 — ET DENTIUM LÆSIONES, (96) 12, 228 ALVUS ADSTRICTA, 108 - SOLUTA, 108 Amaurosis, Note, 51 Amblyopia, 51 AMBUSTA, 214, 216 - IN CUTE, 222 - - EX FRIGORE, 192 AMBUSTIO EX FRICTIONE, 216 - - FRIGORE, 214, 216, 222 - IN LARYNGE, 232 Amenorrhœa and its varieties, 157 AMENTIA, 30 Ametropia, 49 Ammonia, Poison, 201 Gaseous poison, 209 Ammonio-magnesian phosphate calculus, see Triple phosphate calculus, 133 Amphistoma hominis, Parasite, 285 AMPUTATIO DEFORMITATIS CAUSA, Opus chirurgicum, 282 - CIRCULARIS, Opus chirurgicum, 280 - LÆSIONIS CAUSA, 280 - MORBI CAUSA, Opus chirurgicum, 282 - Opus chirurgicum, 280 - OVATA, Opus chirurgicum, 280 - PRIMARIA, Opus chirugicum, 280 - SECUNDARIA, Opus chirurgicum, 280 Amputation of the clitoris, 275 - for deformity, 283 - - disease, 283 - - injury, 281 - Intermediate, for injury, 281 - of the penis, 271 - Primary, for injury, 281 - Secondary, for injury, 281 Amputations, 281 - circular, 281

ANE

Amputations, flap, 281 - oval, 281 AMYGDALÆ AMARÆ OLEUM, Venenum, 202 AMYLI NITRIS, Venenum, 208 Amyloid disease, see Lardaceous degeneration, (3)disease of the liver, see Lardaceous liver, 113 - spleen, see Lardaceous spleen, 119 - kidney, see Lardaceous kidney, 127 Anal fissure, Operation for, 267 ANASARCA RENALIS ACUTA, vide NEPHRITIS ACUTA, 126 Anæmia, 17 - idiopathic, 17 of nervous system, 19 pernicious, (No. 75), 17 ANÆMIA IDIOPATHICA, 16 - NERVORUM APPARATUS, 18 Anæsthæsia, 27 - General, 27 - Hemi-, 27 - Local, 27 - of the larynx, 81 — tongue, (97), 27 ANÆSTHESIA GENERALIS, 26 - LOCALIS, 26 Anæsthetic leprosy, see Leprosy, 17 Ancylostomum duodenale, see Dochmius duodenalis, Parasite, 287 Aneurysm, Note, 73 - by anastomosis, 75 Arterio-venous, 77 - Cirsoid, 75 Diffused, 73 Dissecting, 75 - Fusiform, 73 - of the coronary arteries, 71 - heart, Note, 71 - pulmonary artery (branches of the), 85 - valves of the heart, 69 - Operations on (For their subdivisions see Operations on Aneurysms), 261 - Orbital, 59, 73 Saccular, 73 - Traumatic, 75 - Varicose, 77 - Spontaneous, 77 - Traumatic, 77 ANEURYSMA, 72 - ARTERIAM INTER VENAMQUE, 76

Y

ANE

ANEURYSMA CIRSOIDES, 74 - CORDIS, 70 - DISSECANS, VICE DIRUPTA EX PARTE ARTERIA, 74 - DIFFUSUM, 72 - EX ANASTOMOSI, 74 - - VULNERE, 74 - FUSIFORME, 72 - ORBITÆ, 58, 72 - SACCULATUM, 72 - TRAUMATICUM, 74 --- VALVARUM CORDIS, 68 - VARICOSUM, 76 Aneurysmal varix, 77 - Spontaneous, 77 - Traumatic, 77 ANGEIOMA ARTERIOSUM, 310 - CAVERNOSUM, 310 - MISTUM, 310 - SIMPLEX, 310 - VENOSUM, 310 Angeioma, Tumour, 311 -- cavernous, 311 — — arterial, 311 — — mixed, 311 - venous, 311 - simple, 311 Angina pectoris, 71 ANGINA SPASMODICA, vide LARYNGISMUS STRIDU-LUS, 26 - TRACHEALIS, 76 Angular curvature of the spine, 181 ANI CONDYLOMA, vide TUMORES NON MALIGNI, (110), 14, 310 - RHAGADES, 110 - SPASMUS, 112 - ULCERATIO, 108 - VULNUS, 240 Ani, Division of sphincter, Operation, 265 - Pruritus, 112 - Spasm of sphincter, 113 Anidrosis, 197 ANILINA, Venenum, 202 Aniline, Poison, 203

ANU

Animal matter, Wounds poisoned by dead, 213 - parasites, (11), 284, et seq. - poisons, (11), 207 Animals having infectious disease, Wounds poisoned by, 211 ANIMÆ A SUSPENDIO RESTITUTIO, 282 - DEFECTIO, 28, 70 - IN DEMERSIS RESTITUTIO, 282 Anisometropia, 49 Ankle, Dislocation of the foot at the, 247 Ankyloblepharon, 55 Operation for, 253 Ankylosis of joint, and varieties, 179 - of arytænoid cartilages, 79 Deformity from, 179 - of ossicles of ear, 61 - - spine, 183 ANKYLOSIS ARTICULORUM, 178 - SPINÆ, 182 ANOPHTHALMUS, Deformitas ingenita, (48), 14, 292 Anosmia, see Loss or perversion of smell, 65 Anteflexion of the uterus, 149 Anterior cornual myelitis, see Myelitis, 21 - curvature of the spine, 183 - poliomyelitis, see Myelitis, 21 Anteversion of the uterus, 149 Anthomyia canicularis, Parasite, 287 Anthrax, see Carbuncle, 189, 195 ANTHRAX PALPEBRÆ, (54), 194 Antimony, Poison, 199 ANTIMONIUM, Venenum, 198 ANTRI ABSCESSUS, 90 - PARACENTESIS, Opus chirurgicum, 256 Antrum, Abscess of, 91 Diseases of, 91 - Foreign bodies in, (91), 13, 229 Anus, Abscess of, 109 - Condyloma of, Tumour, (111), 15, 311 - Diseases of, 109 - Fissure of, 111 - Fistula of, 111 - Hæmorrhage of, 109 - Impervious, Malformation, (113), 15, 295

(32	9
ANU	
Anus, Injuries of, (111), 13, 241	A
- Malformations of, (113), 15, 295	A
- Malignant New Growth of, (111), 15	A
- Narrowed, Malformation, (113), 15, 295	AI
- Neuralgia of, 113	A
- Non-malignant New Growth of, (111), 15	A
- Prolapsus of, 111	Aı
- Stricture of, 111	-
- Ulceration of, 109	A
- in unusual situations, Malformation, (113),	Aı
15, 295	A
- Wound of, 241	A
ANUS COARCTATUS AUT IMPERVIUS, Deformitas	A
ingenita, (112), 14, 294	A
- IN SITU INUSITATO, Deformitas ingenita,	
(112), 14, 294	A
Aorta and pulmonary artery, Origins of,	-
transferred, Malformation, 295	-
- Commencement of descending, contracted	A
or obliterated, Malformation, 295	-
AORTA ASCENDENS A VENTRICULO SINISTRO	-
ORSA, DESCENDENS A DEXTRO, PER DUCTUM	-
ARTERIOSUM, Deformitas ingenita, 294	-
AORTÆ DESCENDENTIS CAPUT COARCTATUM AUT	-
OBLITERATUM, Deformitas ingenita, 294	-
- ET ARTERLÆ PULMONALIS CAPITA INTER SE	-
TRANSPOSITA, Deformitas ingenita, 294	-
Aorta, Origin of ascending, from left ven-	-
tricle, and of descending aorta from right	-
ventricle, Malformation, 295 Aortic valve-disease, 67	
Aphakia, 47	
Aphasia, 29	
Aphonia, 81	
Aphthæ, see Thrush, (89)	
Aphthæ parasiticæ, see Parasitic thrush, (89),	
11, 290	
APHTHÆ PARASITICÆ (88), 10, 290	
APOPLEXIA, 24	
- E CALORE, 24	
APPENDIX, 251	A
Application of styptics to blood vessels, 263	-
- forceps, Obstetric operation, 275	_
- lever, Obstetric operation, 275 .	-
- stomach-pump, Operation, 265	-
Apneumatosis, 85	-
A poplexia pulmonalis, vide HEMORRHAGIA P., 82	-
Apoplexy, 25	-
- Heat-, Heat-stroke, (25), 13, 215	-
Anonlary Palmonany see Homorrhage of	

Apoplexy, Pulmonary, see Hæmorrhage of lung, 83

ART

QUA LAUROCERASI, Venenum, 202 rachnida parasitica, 289 rachnoid, Inflammation of, 21 RCUS PALMARIS CONTRACTUS, 184 rcus senilis, 37 rea, see Alopecia areata, 193 rgas Persicus, Parasite 289 Chinche, Parasite, 289 RGENTUM, Venenum, 198 rrows, Poisoned, Wounds by, 213 rsenic, Poison, 199 RSENICUM, Venenum, 198 rseniuretted Hydrogen, Poison 209 RTERIA HYALOIDES PERSISTENS, Deformitas ingenita, (46), 14, 292 RTERLE DIRUPTIO, 74 - OBSTRUCTIO EX IMPACTIS COAGULIS, 74 - PULMONIS ANEURYSMA, 84 RTERIARUM ANEURYSMA, 72 - CEREBRALIUM MORBI, (24), 72 - COARCTATIO ET OBLITERATIO, 72 - CONTUSIO, 218 - CORONARIARUM MORBUS 70 - DEGENERATIO, 72 - DILATATIO, 72 - DIRUPTIO, 218 - - IMPERFECTA, 218 - PERFECTA, 218 - DISTRIBUTIO ABNORMIS, Deformitas ingenita, 294 - ET VENARUM DISTRIBUTIO ABNORMIS, Deformitas ingenita, 294 - HYPERTROPHIA, 72 - LÆSIONES, (74), 12, 218, 220 - MORBI, 72 - OCCLUSIO EX COMPRESSU, 72 - PUNCTIO, 218 - SECTIO ABSOLUTA AUT NON-ABSOLUTA, 220 - TUBERCULOSIS, (72), 14, 314 - VULNUS, 220 Arteries, Aneurysm of, and its varieties, 73 by anastomosis, of, 75 - Atheroma of, 73 - Calcareous degeneration of, primary, 73 - Cerebral, Diseases of the, (25), 73 - Cirsoid aneurysm of, 75 - Complete rupture of, 75, 219 - - from disease of artery, 75 external to Artery, 75 - Contusion of, 219

- Degeneration of, (and subdivisions), 73
- ¥ 2

ART	ATH
Arteries, Dilatation of, 73	Artificial respiration, Operation, 283
- Diseases of, 73	Ascaris lumbricoides, Parasite, 286
- Embolism of, 75	- Mystax, Parasite, 286
- Fatty degeneration of, see Atheroma, 73	Ascites, 117
- Hypertrophy of, (and subdivisions), 73	Asiatic cholera, see Cholera, 7
- Injuries of, (75), 13, 219, 221	Aspergillus, (61), 11
- Ligature of, Operation, 259	Asphyxia, 215
- Malformations of, (75), 15, 295	- from compression of chest, 215
- Narrowing and obliteration of, 73	gaseous poisons, (215), 13, 209
- Occlusion of, by Compression, 73	— — overlying, 215
- Operations on the (For their subdivision,	plugging of air-passages, 215
see Operations on the Arteries), 259	— — strangulation, 215
- Partial rupture of, 75, 219	— — submersion, 215
- Syphilis of, (73), 9, 313	ASPHYXIA DEMERSORUM, 214
- Traumatic aneurysm of, 75	- EX AĒRIBUS VENENOSIS, (214), 12, 208
- Thrombosis of, 75	CORPORE SUPERINCUBANTE, 214
- Tuberculosis of, (73), 15, 315	THORACIS COMPRESSU, 214
- Wound of, 221	- ; SPIRITUS ITINERA EX CORPORIBUS ADVEN-
Arterio-capillary fibrosis; see Degeneration	TITIIS OBTURATA, 214
of arteries, 73	- STRANGULATORUM, 214
Arterio-venous aneurysm, 77	Aspiration of abscess, Operation, 251
Arteritis, 73	- hydatid cyst, Operation, 251
ARTHRITIS DEFORMANS, see OSTEO-ARTHRITIS, 15	joint, Operation, 281
- NODOSA, see OSTEO-ARTHRITIS, 15	- tumours, see Paracentesis of Fluid
- SATURNINA, SIVE EX PLUMBO, 198	Tumours and Note, 251
Arthritis (Gonorrhœal), (179), 11	Asthenopia, 49
Arthritis rheumatica chronica, sive longa, vide	Asthma, Grinders', 85
	- Hay, 77
OSTOARTHRITIS CHRONICA, sive LONGA, 178, 180	- Miners', 85
Arthritis, see Inflammation of Joints, 177	
Articular cartilage, Dislocation of, 181	- Spasmodic, 83
ARTICULI HYDROPS, 176	ASTHMA CULTRARIORUM, 84
- PERFORATI, 180	- EX FŒNISICIO, 76
ARTICULORUM (PRÆTER SPINAM) MORBI, 176	- METALLARIORUM, 84
- Abscessus, 178	- SPASMODICUM, 82
— — PYÆMICUS, (178), 8	Astigmatism, 49
- ANKYLOSIS, 178	ASTIGMATISMUS, 48
- INFLAMMATIO, 176	Astragalus, Dislocation of, 249
- IN MEMBRIS INFERIORIBUS VULNERA, 244	Ataxy, Locomotor, 23
SUPERIORIBUS VULNERA, 242	Atelectasis, 85
- NEURALGIA, (180), 28	ATHEROMA ARTERIARUM, vide DEGENERATIO
ARTICULUS NOTHUS, 176	л., 72
Artificial anus, see Fistula of intestines, 109;	Atheroma of arteries, see Degeneration of, 73
and Operation for imperforate anus, 267	- of the valves of the heart, 67

EXPLANATIONS,—The names for common use are printed in Egyptian type, Latin names proper in ROMAN SMALL CAPITALS, and Synonyms, which are not to be employed in the registration of diseases, in *Italics*. The figures refer to the page where the disease is to be met with; the figures without brackets indicating where the disease should be registered; and the figures within brackets where the disease is entered for the sake of classification only, and not for registration.

.

ATO	
Atony of the uterus during parturition, 161	Atroph
Atresia of uterus, operation for, 275	n
vagina, see Occlusion of, 153	n
Operation for, 275	0
ATRESIA INGENITA URINÆ ITINERIS, (134), 15,	0
296, 298	p
Atrophia, (2)	p
- ACUTA JECORIS, 112	r
- ALVEOLORUM, 92	— — s
- CAPSULARUM SUPRARENALIUM, 124	
- CEREBRI, 18	s
- CORDIS, 68	8
- CORPORIS THYROIDIS, 122	— — s
- CUTIS, 192	8
- DISCI OPTICI AUT PAPILLÆ, 42	
- GINGIVARUM, 92	t
- GLANDULÆ PROSTATÆ, 136	
- GLANDULARUM LYMPHIFERARUM, 120	
— IRIDIS, 38	
- LIENIS, 118	Audito
- LINEARIS CUTIS, 192	Auricie
- LINGUÆ, 96	
- MAMMÆ MULIEBRIS, 170 - MUSCULORUM, 182	
- NERVORUM, 18	
- OSSIUM, 174	
- OVARII, 142	
- RENUM, 126	
- RETINE, 44	15, 3
- SPINÆ, 180	
- SPINALIS, 18	(59),
- TESTICULI, 140	
- TUNICÆ CHOROIDIS, 40	AURIS
- UNGUIUM, 192	- EXT
- UTERI, 146	- EXTI
- VAGINÆ, 150	form
Atrophy, (3)	- HÆM
— of bones, 175	- INFI
— — alveoli, 93	- INTE
— — brain, 19	- INTE
— — breast, female, 171	
choroid, 41	N
— — gums, 93	- LÆS
— — heart, 69	- MED
— — iris, 39	AURIS
— — kidney, 127	AURIS
— — liver, 113	- TUM
Acute yellow, 113	AURICU
lymph-glands, 121	Avulsio
	Bash
- Progressive muscular, 23, under Sclerosis	Back,

BAC

y of the nails, 193 erves, 19 ervous system, 19 ptic disc or papilla, 43 vary, 143 eriosteum of jaws, gums, or alveoli, 93 rostate gland, 137 etina, 45 kin, 193 - Linear, 193 pine, 181 pinal cord, 19 pleen, 119 uprarenal capsules, 125 esticle, 141 hyroid body, 123 ongue, 97 terus, 147 agina, 151 ry vertigo, 29 (No. 118) e of the ear, Abscess of, 59 - Diseases of the, 59 - Gouty deposits in the, (59), 15 - Hæmatoma of the, 59 - Inflammation of, 59 - Injuries of the, (61), 13, 231 - Malformations of the, (61), 15, 293 - Malignant New Growth of the, (59), 807 - Non-malignant New Growth of the, 15, 307 - Syphilis of, (59), 9, 313 ABSCESSUS, 58 ERNÆ MORBI, 58 ERIOR AUT IMPERFECTA AUT NULLA; Deitas ingenita, 14, 292 IATOMA, 58 AMMATIO, 58 RIOR IMPERFECTA, 14, 292 RNÆ MORBI, 62 YPHILIS, (62), 8, 312 ECROSIS, 62 IONES, 230 LÆ MORBI, 69 MORBI, 58 SYPHILIS, (58), 8, 312 OR SEBACEUS, 58 LÆ ET AURIS FORAMINIS MORBI, 58 on of a part, Injury, 219

Back, Contusion of, 237

(326)

Bladder, Extroversion of the posterior wall
of, Malformation, (133), 15, 299
- Foreign bodies in, 241
- Hæmorrhage of, 131
- Hernia of, 131
- Hypertrophy of, 131
- Inflammation of, with its varieties, 131
- Injuries of, (133), 13, 241
- Inversion of, 131
- Irritability of, 133
- Laceration of, from fracture, 241
without wound, 241
- Malformations of, (133), 15, 299
- Malignant New Growth of, (131), 15
- Neuralgia of, (133), 29
- Non-malignant New Growth of, (131), 15
- Paralysis of, (133), 25
- Parasitic disease of, (133), 11
- Rupture of, 131,
from fracture, 241
without wound, 241
- Sacculation of, 131
- Sloughing of, 131
consequent on parturition, 169
— Spasm of, (133), 27
- Suppurative Inflammation of, 131
- Tapping of, Operation, 269
- Ulceration of, 131
- Wound of, 241
Blaps mortisaga, Parasite, 287
Blear-eye, 55
Blennorrhagia see Gonorrhœa, (No. 30), 11
Blennorrhæa, see Gonorrhæa, (No. 30), 11
Blepharitis, 55
Blepharophimosis, 55
Blepharospasm, 57
BLEPHAROSPASMUS, 56
Blood-tumour, see Hæmatoma, Tumour, 307
Blood-vessel tumour, see Angeioma, 311
Blood vessels, Diseases of, 73
— Injuries of, 219
Blue line in gum, from lead, (95), 199
Boil, (189), 195
- Delhi, 197

BON

- Atrophy of, 175

- Diseases of, Note, 175

 Hypertrophy of, 175 - Inflammation of, 175

— Injuries of, (177), 13

- Necrosis of, 175

- Operations on, 279

— Rickets of, (177), 15

- cristatus, Parasite, 285 latus, Parasite, 285

Bony fibroma, Tumour, 309

– — Pyæmic, (21), 9

- absent, Malformation, 293

BOTULI, Venenum, 208

BRACHII FRACTURA, 242

- Atrophy of, 19

- Diseases of, 19

- Dropsy of, 19

- Hæmorrhage of, 19

Hypertrophy of, 19

- Concussion of, 227

- Congestion of, 19 - Cyst of, 23

- tumour, 309

Bow-leg, 181

- fatty degeneration of, 175

- Caries of, 175 - Cyst of, 177

BRO Brain, Non-malignant New Growth of, (23), 15 Bones, Abscess, Chronic, of, 175 - Parasitic disease of, (23), 11 - rudimentary, Malformation, (25), 15, 293 - Sclerosis of, 23 - Degeneration (Fatty) of, 175 - Softening of, 23 - red, 23 - Excision of, Operation, 279 - white, 23 - - yellow, 23 - fracture of, Operation for ununited, 279 — Syphilitic disease of, (23), 9, 313 - fracture of, Spontaneous, 177 - Tuberculosis, (23), 15, 315 Brain-sand tumour, see Psammoma, 309 Bread, Mouldy, Poison, 207 Break-bone fever, 7 (No. 7) Breast, Female, Abscess of, 171 Malformations of, (177), 15 - from parturition, (169), 171 - Malignant New Growth of, (177), 15 Breast, Female, Adenoid tumour of, see Chronic - Non-malignant New Growth of, (177), 15 mammary, Tumour of, (173), 311 Breast, Female, Atrophy of, 171 - Parasitic disease of, (177), 11 - Cyst of, 173 - Refracture of, Operation, 279 - Diseases of, 171 - Removal of sequestra from, Operation, 279 — — Hyperæsthesia of, (173), 29 — — Hyperæmia of, 171 — Syphilitic disease of, (177), 9, 313 — — Hypertrophy of, and its varieties, 171 - Tubercle of, (177), 15, 315 - - Inflammation of, 171 Un-united fracture of, 177 following parturition, (169), 171 Bothriocephalus cordatus, Parasite, 285 - Malignant New Growth of, (173), 15 Breast, Female, Neuralgia of, see Mastodynia, (173), 29 Breast, Female, Non-malignant New Growth of, (173), 15, 311 - Operations on, 279 Parasitic disease of, (173), 11 - Removal of, 279 Brain, Abscess of, in various sites, 21 — Senile involution of, see Atrophy of, 171 - Sinus of, 173 Male, Diseases of, 173 BRIGHTII MORBUS, 126 Bright's disease, 127 Broad ligament of the uterus, Abscess of, 147 - Cyst of, 147 — — Diseases of, 147 - Diseases of the arteries of the, (25), 73 — — Inflammation of, 147 Bromidrosis, see Hyperidrosis, 197 Ectopia of, Malformation, (25), 15, 303 Bromine, Poison, 201 - Gaseous Poison, 209 - Hernia of, Malformation, (25), 15, 303 BROMUM, Venenum, 200, 208 Bronchi, Contraction of, 81 Dilatation of, 81

- Inflammation of, 21
- Laceration of, without fracture of skull, 227
- Malformations of, (25), 15, 293, 303
- Malignant New Growth of, (23), 15
- Foreign bodies in, see Injuries, (83), 13, 233
- Malformations of, (83), 15

- Diseases of, 81

BRO

Bronchi, Malignant New Growth of, (81), 15 - Non-malignant New Growth of, (81), 15 - Parasitic disease of, (81), 11 — Syphilis of, (81), 9, 313 Tubercle of, (81), 15, 315 Ulcer of, 81 Bronchiectasis, see Dilatation of bronchi, 81 BRONCHIORUM DILATATIO, 80 Bronchitis, 81 - Acute, 81 - Catarrhal, 81 - Chronic, 81 - Plastic, 81 BRONCHOCELE, 124 307 — Exophthalmica, (58), (70), 124 - Cystica, 124 - FIBROSA, 124 - GELATINOSA, 124 - PARENCHYMATOSA, 124 - VASCULARIS, 124 Bronchocele, see Goître, 125 - Injection of, Operation, 269 - Removal of, Operation, 269 - Tapping of, Operation, 269 BRONCHOCELES ABLATIO, Opus chirurgicum, 268 - INJECTIO, Opus chirurgicum, 268 - PARACENTESIS, Opus chirurgicum, 268 Bronzed skin, see Addison's disease, 125 Brown induration of the lung, 83 Brucia, Poison, 207, (No. 944) Bruise, 217 - of secreting glands and viscera, 221 — — muscles, 223 - skin, 223 -- with formation of hæmatoma or blood-67 cyst, 217 Brush-burn, see Abrasion, 217 Bubo, see Inflammation of lymph-glands, 121 BUBO SYPHILITICUS, (122), 9, 313 Bulbar paralysis, see Glosso-labio-pharyngeal paralysis, 25 Bullets and shot, Removal of, Operation, 251

CAL

Bunion, (195), 187 Burn and scald of the larynx, 233 Burns and scalds, Note, 215, 217 - — of the skin, 223 - mucous membrane, 225 Bursa patellæ, inflamed, 187 - Injuries of, 243-245 BURSÆ ABSCESSUS, 186 - INFLAMMATIO, 186 - PATELLÆ AMPLIFICATIO, 186 - TUMOR, 186 Bursæ, operations on, 281 - mucosæ, proliferating hygroma of, Tumour, Bursal abscess, 187 — tumour, 187 BURSARUM LÆSIONES, 242, 244 - MUCOSARUM HYDROPS, 306 - HYGROMA PROLIFERANS, 306 - ET TENDINUM THECARUM, MORBI, 186 Bursitis, see Inflamed bursa, 187 CACHEXIA EX PLUMBO, 198

- MALARIALIS, 8 Cachexia, lead, Poisons, 199 Malarial, 9 (No. 23) Cæsarean section, Operation, 277 Calabar bean, Poison, 203 Calcaneo-astragaloid and scapho-astragaloid joints, dislocation at, 249 Calcareous degeneration, (3) - - of the arteries, see Atheroma of, 73 - - - dental pulp, 91 valves of the heart, see Atheroma of, Calcification of the pleura, see Adhesions of, Calculi, biliary, see Gallstones, 117 - Renal, Removal of, Operation, 269 - Urethral, Removal of, Operation, 271 - Vesical, Removal of, Operation, 269 - - by lithotomy, its varieties, 269 - - - lithotrity, its varieties, 271

Calculi, Vesical, Removal of, by extraction of fragments, 271 CALCULI BILIARES, 116 - FELLEI, vide C. BILIARES, 116 CALCULORUM RENALIUM ABLATIO, Opus chirurgieum, 268 - EX VESICA ABLATIO, Opus chirurgicum, 268 - EX URETHRA ABLATIO, Opus chirurgicum, 270 Calculus, see Concretion, (4) - of the bladder, 133 - Ammonio-magnesian-phosphate, Triple phosphate, 133 - - Carbonate of calcium, 133 - - - Cystine, 133 - - - Fibrinous, 133 ____ Fusible, 133 ---- Oxalate of calcium, 133 - - Phosphate of calcium, 133 ---- Triple phosphate, 133 ____ Urates, 133 - - - Uric acid, 133 - - - Uric oxide, see Xanthin, 133 - - - Xanthin, 133 Calculus impacted, of the urethra, 135 - of the kidney, 129 - - pancreas, 117 - - pelvis of the kidney, 129 - prostate gland, 137 - Salivary, 101 - in the ureter, 129 CALCULUS, (4) - GLANDULÆ PROSTATÆ, 136 - INFIXUS ITINERI URINÆ VIRILI, 134 - IN IPSO RENE, 128 - IN PELVE RENUM, 128 - IN URETERE, 128 - PANCREATIS, 116 - PER URETERES DESCENSUS, 128 - RENUM, 128 - SALIVOSUS, 100 - VESICÆ, 132 - - ACIDUM URICUM, 132 - - CALCIS CARBONAS, 132 - - - OXALAS, 132 — — – РНОЗРНАЗ, 132 - - CYSTINA, 132 - - FIBRINOSUS, 132 - - FUSILIS, 132 - - PHOSPHAS TRIPLEX, 132 - - XANTHINA, 132

CALORIS EFFECTUS, 12 - ICTUS, 214 CALVARIA IMPERFECTA, Deformitas ingenita, 296 CALVARLE FISSURE, Deformitas ingenita, 298 - SUPERIORIS FRACTURA, 224 - - E PENETRATIONE, 226 - - E PUNCTIONE, 226 - - EX INCISIONE, 226 - - EXTERNÆ TANTUM LAMELLÆ, 226 - - FORAS PATENS, OSSE DEPRESSO, 226 - - - INTERNÆ TANTUM LAMELLÆ, 226 ---- OSSE DEPRESSO, 224 — VULNUS, 226 Calvities, see Alopecia, 193 CALX, Venenum, 200 Camphor, Poison, 203 CAMPHORA, Venenum, 202 CANALIS UTERI OCCLUSUS, 150 Cancer, see Carcinoma, 313 - Adenoid, see Cylindroid Carcinoma, 313 Cancer, Colloid, 313 - Chimney Sweeper's, see Epithelioma, (Note), (139), 15, 313 - Cylindroid, 313 Epithelioma, 313 - Medullary, 313 - Melanotic, 313 - Scirrhus, 313 Cancrum oris, see Noma, 89 Canities, 193 Cannabis Indica, Poison, 205 Cantharides, Poison, 209 Cantharidin, Poison, 209 CANTHARIDINA, Venenum, 208 CANTHARIS, Venenum, 208 Capsule of the lens, Extraction of the opaque, Operation, 255 - Laceration of the opaque, Operation, 255 CAPITIS PARACENTESIS, Opus chirurgicum. 256 CAPSULE OPACE EXTRACTIO, Opus chirurgicum. 254- - LACERATIO, Opus chirurgicum, 254 CAPSULARUM SUPRARENALIUM ATROPHIA, 124 - - HYPERTROPHIA, 124 - - MORBI, 124

- - MORBUS LARDACEUS, 124

CAP CAPUT AORTÆ DESCENDENTIS COARCTATUM VEL **OBLITERATUM**, Deformitas ingenita, 294 - AUT NULLUM AUT RUDE, Deformitas ingenita, 296 Carbazotic Acid, Poison, 203 Carbolic Acid, Poison, 203 Carbonate of calcium calculus, 133 Carbonic acid gas, Poison, 209 Carbonic oxide, Poison, 209 CARBONIS BISULPHIDUM, Venenum, 208 - VAPOR, Venenum, 208 Carbuncle, (189), 195 – of eyelid, (55), 195 CARBUNCULUS, (188), 194 - PALPEBRÆ, (54), 194 Carcinoma, Tumour, 313 Carcinoma, Adenoid, see Cylindroid, 313 Carcinoma, Colloid, 313 - Cylindroid, 313 - Epithelioma, 313 - Medullary, 313 - Melanotic, 313 - Osteoid, 313 CARCINOMA ADENOIDES, vide C.CYLINDROIDES, 312 - CAMINOS PURGANTIUM, (138), 14, 312 CYLINDROIDES, 312 - MEDULLOSUM, 312 - MELANOTICUM, 312 - OSTEOIDES, 312 Cardiac valves imperfect, Malformation, 295 Caries of the alveoli, 93 - of bone, 175 - dentine and cementum, 93 - - the orbit, 57 - and necrosis of the spine, 181 CARIES OSSIUM, 174 - ET NECROSIS SPINÆ, 180 CARO RANCIDA ET MORBIDA, Venenum, 206 - VENENOSA, Venenum, 208 CARPI LUXATIO, 244 METACARPI, ET PHALANGIUM FRACTURA, 242 Carpus, Dislocation of, 245 Fracture of, 243 Cartilage, Dislocation of articular, 181 - DURA, 44

CAT

Cartilage, Loose, 179 - Ulceration of, 179 Cartilages and ligaments of the spine, Ulceration of the, 181 - of larynx, fracture of, 233 — — necrosis of, 79 - ossification of, 79 - of ribs, ossification of, 177 CARTILAGINIS AURIS AB OSSE DISJUNCTIO, 230 - ET SUMMORUM OSSIUM ARTICULARIUM DE-GENERATIO, 178 - ULCERATIO, 178 Cartilaginous tumour, see Chondroma, 309 CARTILAGO ARTICULARIS LOCO MOTA, 180 LIBERA, 178 Caseation of the lymph-glands, (123); see Scrofula, 15 CASEUS VENENOSUS, 208 Castor-oil seeds, Poison, 203 CASTRATIO, Opus chirurgicum, 272 Castration, Operation, 273 Catalepsy, 29 CATALEPSIS, 28 Cataract, 45 - Calcareous, 47 - Capsular, 47 Cortical, 45 - Diabetic, (47), 17 - Hard or Senile, 45 - Lamellar, 47 - Lenticular or true, 45 - Nuclear, 45 - Morgagnian, 47 Posterior polar, 45 - Shrunken, 47 - Soft, 47 - Traumatic, 47 - Zonular, see Lamellar, 47 CATARACTA, 44 - CALCAREA, 46 - CAPSULARIS, 46 - CORTICALIS, 44 - CONTRACTA, 46

CAT

CATARACTA DIABETICA (46), 16 - LAMELLARIS, 46 - LENTICULARIS, 44 - MOLLIS, 46 - MORGAGNIANA, 46 - NUCLEARIS, 44 - POLARIS ANTERIOR, 44 - POLARIS POSTERIOR, 44 - TRAUMATICA, 46 - ZONULARIS, vide C. LAMELLARIS, 46 Catarrh of the Vagina during pregnancy, (159), 151Catarrhal bronchitis, 81 - conjunctivitis, 33 -- inflammation of fauces, see Sore Throat,99 - laryngitis, 79 - pneumonia, 83 CATARRHUS EPIDEMICUS, (76), 6 - VAGINÆ, 150 - IN GRAVIDIS, (158), 158 Catheter, Passing of, Operation, 271 Catheterisation, Urethral, see Passing of Catheter, Operation, 271 - of cesophagus, Operation, 263 - of larynx, Operation, 263 Catheterism of Eustachian tube, Operation, 255 Cauterisation of vessels, 263 CAUTERIZATIO, Opus chirurgicum, 262 Caustic alkalies, Poisons, 201 CAVA CORDIS, NUMERO DEFICIENTIA, Deformitas ingenita, 292 Cavernous angeioma, Tumour, 311 Cavities of the heart deficient in number, Malformation, 293 - - - one auricle and one ventricle, 293 - - - two auricles and one ventricle, 293 CELLULARUM MASTOIDEARUM MORBI, 60 - PERFORATIO, Opus chirurgicum, 254 Cellulitis, Pelvic, 147 — — consequent on parturition, (169), 147 - of the orbit, and its varieties, 57 - see Inflammation of Connective tissue, Note, 189 Cementum, Abnormal structure of, 95 Cephalhæmatoma, from contusion of the scalp, 225 - - beneath scalp, 225 - - - beneath pericranium, 225 CEPHALHÆMATOMA, INFRA EPICRANIUM, 224 - INFRA PERICRANIUM, 224 Cephalic paracentesis, Operation 257

CER Cerebral arteries, Diseases of, (25), 73 - Hæmorrhage, 19 - nerves, Injuries of, (23), 13 - veins and sinuses, Diseases of, (25), 75 CEREBRI ABSCESSUS, 20 - CONCUSSIO, 226 - CONTUSIO, 226 -- COMPRESSIO, 226 - DEFECTIO, Deformitas ingenita, 14, 292 - ET EJUS MEMBRANARUM INFLAMMATIO, 20 - INFLAMMATIO, 20 - SINE CALVARIÆ FRACTURA, LACERATIO, 226 - VULNUS, 226 Cerebri Hernia or fungus, Injury, 226; Malformation, 15, 303 **CEREBRI FUNGUS**, 226 - HERNIA SIVE ECTOPIA, Deformitas ingenita, 14, 302 - MOLLITIES ALBENS, 22 - - FLAVENS, 22 - -- RUBENS, 22 Cerebro-spinal fever, 7 - - meningitis, Epidemic, see Cerebrospinal fever, 7 (No. 15) - - see Inflammation of the brain and spinal cord, 21 CEREBRUM RUDE VEL MINUS ABSOLUTUM, Deformitas ingenita, 14, 292 CARULEA EX PLUMBO GINGIVA, (94), 198 CERUMEN NIMIUM, 58 CERUMINIS ETCORPORUM ADVENTITIORUM AB AU-RIS FORAMINE ABLATIO, Opus chirurgicum, 254 **CERVICIS FEMORIS FRACTURA**, 244 - -- EXTRA CAPSULAM, 246 - - - INTRA CAPSULAM, 246 - PRÆTER VERTEBRARUM, LÆSIONES, 230 Cervix femoris, Fracture of, 245 CERVIX UTERI PRODUCTA, 146 Cervix uteri, Dilatation of, Obstetric operation, 277 Cancer of, as an obstacle to parturition, 163 - - Ectropium of, 151 — — Elongation of, 147 - connected with pregnancy, 161

 — Hæmorrhage from Thrombus of, during parturition, 165

- - laceration of, 151
- — lacerated, Operation for, 275 [163]
- - Malposition of, obstacle to parturition,
- - Operation for enlarging, 273

)

CER

Cervix uteri, Removal of, Operation, 273 - Sloughing of, consequent on parturition, 169 Cestoda, Parasites, 285 Cevadilla, Poison, 203 Chalazion, 55 Chancre, Hard, 9 Chapped nipple, 173 Chaps, see Fissures, 195 Charbon, see Splenic fever, 11 (No. 34) Charcoal fumes, Poison, 209 Charcot's disease, (179), 23 CHARCOTH MORBUS, (178), 22 Cheese, Poisonous, 209 Cheloid, 195 Chemical agents, Effects of, 13 injuries of the eyelids and eye, 231 - irritants and corrosives, Effects of, 215 CHEMICE IRRITANTIUM ET CORROSIVORUM EF-FECTUS, 214 Chemosis and varieties, see Edema of the conjunctiva, 33 Chest, Contusion of, 233 - Injuries of, 233 - perforating wound of, 235 wound of the parietes of the, 235 Chicken pox, 5 Chigoe, Parasite, see Pulex penetrans, 289 Chilblain, 193 Chimney-sweeper's Cancer, (139), 15, see Epithelioma, Note, 313 Chionyphe Carteri, Parasite, 291 Chironomus plumosus, Parasite, 288 Chloasma, 193 Chloral Hydrate, Poison, 203 CHLORALIS HYDRAS, Venenum, 202 Chlorinated Soda and Lime, Poisons, 201 Chlorine, Poison, 209 Chloroform, Poison, 203 - vapour, Poison, 209 CHLOROFORMI VAPOR, Venenum, 208 CHLOROFORMUM, Venenum, 202 Chlorosis, (159), 17 CHLORUM, Venenum, 208

CHR

CHOLECYSTOTOMIA ADVERSUM CALCULUM IN FIXUM, Opus chirurgicum, 266 Cholecystotomy, operation for impacted gallstone, 267 Cholera, (109), 7 - Asiatic, 7, (No. 19) - infantum, 9, (No. 20) - nostras 9, (No. 20) CHOLERA ASIATICA, vide C. PESTIFERA, 6(No. 19) - EPIDEMICA, vide C. PESTIFERA, 6 - PESTIFERA, 6 - SPORADICA, 8 Cholera, simple, 9, (No. 20) sporadic, 9 Chondroma, Tumour, 309 CHORDÆ, 138 Chordee, 139 Chorea, 29 Choroid, Atrophy of, 41 - Diseases of, 41 - Injuries of (41), 13 Hæmorrhage of, 41 - Malformation of, (41), 15 - Malignant New Growth of, (41), 15 - Non-malignant New Growth of, (41), 15 CHOROIDIS ET PROCESSUUM CILIARIUM FISSURA, Deformitas ingenita, (40), 14, 298 Choroiditis and varieties, 41 Chromate of lead, Poison, see Chromium, 199 Chromatopsia, 51 Chrome yellow, Poison, see Chromium, 199 Chromic acid, Poison, see Chromium, 199 CHROMIDROSIS, 196 Chromium, Poison, 199 Chronic abscess of bone, 175 Chronic albuminuria, see Bright's disease, 127 Chronic Bright's disease, 127 - bronchitis, 81 - cystitis, 131 Chronic enlargement of the prostate gland, see Hypertrophy of, 137 Chronic hydrocephalus, 19 - Acquired, 19 Congenital, 19

EXPLANATIONS.—The names for common use are printed in Egyptian type, Latin names proper in ROMAN SMALL CAPITALS, and Synonyms, which are not to be employed in the registration of diseases, in *Italics*. The figures refer to the page where the disease is to be met with; the figures without brackets indicating where the disease should be registered; and the figures within brackets where the disease is entered for the sake of classification only, and not for registration.

.

(333)

CHR

Chronic inflammation of the female breast, 171 - - thyroid gland, 125 Chronic interstitial inflammation of the lungs, see Cirrhosis of lungs, 83 Chronic laryngitis, 79 - mammary tumour, (173), see Adenoma, 311 Chronic nephritis, see Bright's disease, 127 Chronic ophthalmia, 33 - orchitis, 141 — osteo-arthritis, (179), 15 - of spine, (181), 15 - peritonitis, 117 - pleurisy, 87 pneumonic phthisis, 85 Chronic rheumatic arthritis, see Chronic osteoarthritis, (179), (181), 15 Chronic rheumatism, Note, 15 - synovitis, 177 - Ulcer of the Skin, Operation for, 283 Chyluria, (123), 131 CIBI NIMIETAS (ACRASIA), 12 Cicatrices, 195 - Operations for, 281 Cicatricial adhesions, Division of, Operation, 281 - syphilis, 313 CICATRICUM ADHÆRENTIUM SECTIO, Opus chirurgicum, 280 CICATRIZATIO, (2) Cicatrisation, (3) Cicatrix, or band, of the vagina, 153 - - as an obstacle to parturition, 163 CICATRIX AUT HABENULA IN VAGINA, 152, 162 CICUTA VIROSA, Venenum, 206 Ciliary body, Diseases of, 41 CINGULUM, vide ZONA, 190 Circular amputation, Operation, 281 Circulatory organs, Operation on, 259 CIRCULATORY SYSTEM, DISEASES OF, 67 Circumscribed Periostitis, see Inflammation of Bones, 175 CIRRHOSIS JECORIS, 112 - - HYPERTROPHICA, 112 - PULMONIS, 82 Cirrhosis of the liver, 113 - - lung, 83 CIRSOCELE, 140 Cirsoid aneurysm, 75 Clap, see Gonorrhœa, 11 CLASSIFICATION OF TUMOURS, 307 Clavicle, Dislocation of, 245

COL

Clavicle, Fracture of, 243 CLAVICULÆ FRACTURA, 242 - LUXATIO, 244 CLAVUS, 194 Cleft palate, Malformation, (99), 15, 299 - Operation for, 259 Climacteric insanity, 31 CLIMACTERICA INSANIA, 30 Climate, Effects of, 13 CLITORIDIS AMPUTATIO, Opus chirurgicum, 274 Clitoris, Amputation of, 275 Clot, see Coagulum, (5) Clots in the heart, 69 Club-foot, 187, 305 Club-hand, 187 COAGULA CORDIS, 68 Coagulum, see Concretion, (5) Coal gas, Poison, 209 COARCTATIO LARYNGIS, 78 - TRACHEÆ ET BRONCHIORUM, 80 - VENTRICULI, 102 Cocculus Indicus, Poison, 203 Coccygodynia, (159), see Neuralgia, 29 **Operation** for, 275 Coelognathus morsitans, Parasite, 289 Coëundi impotentia, 142 Colchicum, Poison, 205 Cold, Effects of, 13, 215 Action of, 217 Colectomy, Operation, 265 Coles PUSILLUS, Deformitas ingenita, (138), 14, 296 Coli diverticula, 104 Colic, 109 - Biliary, 117 - Lead (109), 199 COLICA, 108 - BILIARIS, 116 - EX PLUMBO, (108,) 198 - PICTORUM, 198 COLIS MORBI, 136 Colitis, 105 Collapse of lung, 85 Collapsio pulmonis, 84 Colloid carcinoma, Tumour, 313 COLLONEMA, vide MYXOMA, 308 Coloboma of the choroid and ciliary body, Malformation, (41), 15, 299 - - eyelids, (57), 15, 299 — — iris, (41), 15, 299 – retina, 299

COL

Coloboma of the sclerotic, 299 - sheath of optic nerve, (43), 15, 299 COLOBOMA NERVI OPTICI THECÆ, (42), 14, 298 Colocynth, Poison, 205 COLOCYNTHIS, Venenum, 204 Colon, Diverticula of, 105 COLORIS RUBRI CUM VIRIDI CONFUSIO, 48 COLOTOMIA, Opus chirurgicum, 264 Colotomy, Operation, 265 - Inguinal, 265 - Lumbar, 265 Colour-blindness, 49 COLUM, 108 - EX PLUMBO, (108), 198 - PICTORUM, 198 Commencement of the descending aorta, contracted or obliterated, Malformation, 295 COMMISSURÆ PECTINIS FISSURA, Deformitas ingenita, 298 Complete crush of a part, Injury, 219 Compound fracture of the vault of the skull with depression, 227 ---- without depression, 225 COMPRESSIO ARTERLE, Opus chirurgicum, 260 - vide LÆSIONES MECHANICÆ, (2) Compression, (3) - of nerves, 219 - of the brain, 227 — chest, Asphyxia from, 215 - - - spinal cord, without fracture or dislocation, 237 of vessel to arrest hæmorrhage, 261 Concentric hypertrophy of bones, 175 CONCOCTIO APPARATUS DEFORMITATES INGENITÆ, 294 CONCOCTIONIS APPARATUS MORBI, 86 CONCRETA IN INTESTINIS, 108 Concretion, (5) **Concretions Intestinal**, 109 - Salivary, Operation for, 259 CONCRETUM, (4) Concussio cerebri, 226 Concussion of the brain, 227 - - spinal cord, 237 Concussus, 214

CON

CONDITIONUM ET ACTIONUM MOBBIDA-RUM ELENCHUS SIMPLICITER NULLA PARTIS AFFECTÆ RATIONE HABITA, 2 Condyloma, see Papilloma, Tumour, 311 - of the anus, (111), 15, 311 -- - skin, (197), 15, 311 — — — of the penis, (137), 15, 311 - _ _ _ vulva, (155), 15, 311 CONDYLOMA ANI, (110), 14, 310 - CUTIS, (196), 14, 310 - LATUM, vide PAPILLOMA, 14, 310 - PENIS, (136), 14, 310 - VULV.E, (154), 14, 310 Congenital deficiency of pigment, see Albinism, 193 - displacements and unusual positions of parts of the foetus, 303 distortions, 305 - - of cranium, 305 _ __ limbs, 305 - __ __ spine, 305 — — thorax, 305 - hydrocele of the tunica vaginalis, 141 - imbecility, 31 (No. 132) inguinal hernia, 107 CONGENITAL MALFORMATIONS, 293 - phimosis, Malformation, 297 - ptosis, Malformation, 293 - syphilis, 313 Congestio jecoris, vide AMPLIFICATIO J., 112 CONGESTIO LIENIS, 118 - NERVORUM APPARATUS, 18 - OPTICI DISCI, 42 - PASSIVA PULMONIS, 82 Congestion of the kidney; passive in heart and lung disease, 127 _ _ _ liver, 113 ____ lung, (passive), 83 - - - optic disc, 43 — — — nervous system, 19 _ _ spleen, 119 Conia, Poison, 205 Conical cornea, 37 Conium, Poison, 205 Conjunctiva, Chemosis of, 33 Diseases of, 33

335

CON

Conjunctiva, Ecchymosis of, 33 - Emphysema of, 33 - Foreign bodies in, (35), 13, 229 - Hyperæmia of, 33 - Malignant New Growth of, (33), 15 - Metallic stains of, 35 _ _ _ from lead, 35 — — — from nitrate of silver, 35 - Non-malignant New Growth of, (33), 15 - Œdema of, 33 - Parasitic disease of, (35), 11 - Pinguecula of, 33 - Pterygium of, 33 - Wound of, 229 CONJUNCTIVÆ VULNUS, 228 Conjunctivitis and its varieties, 33 CONJUNCTIVITIS CATARRHALIS, 32 - CHRONICA, 32 - DIPHTHERICA, (32), 6 --- GONORRHOÏCA, (32), 10 - GRANULARIS, 32 - MEMBRANOSA, 32 - NEONATORUM, 32 - PHLYCTENULARIS, 32 - PURULENTA, 32 Connective tissue, Abscess of, 189 - - Diseases of, 189 — — Emphysema of, 189 — — Foreign Substances in, (189), 13, 223 - Hæmorrhage of, 189 - - Inflammation of, 189 - Malignant New Growth of, (189), 15 - - Non-malignant New Growth of, (189), 15 - - Operations on, 281 — — Parasitic disease of, (189), 11 - - Slough of, 189 Consecutive insanity, from fevers, &c., 31 CONSTIPATIO, 108 Constipation, 109 Constitutional syphilis, 9, 313 CONSTRICTIO TEMPORARIA ARTERIARUM, Opus chirurgicum, 258 Constriction, temporary, of arteries, Operation, 259 Continued fever, Simple, Definition, 7 Continuity of nerves with nerve centres, incomplete, Malformation, 293 Contracted palmar fascia, 185 Contracting granular kidney, see Granular Kidney, 127 CONTRACTIO, vide LÆSIONES MUCHANICÆ, (2)

CONTRACTIO BULBI, 46 - DUPUYTRENII, 184 - MUSCULORUM, 184 - TRACHEÆ ET BRONCHIORUM, 80 - VENTRICULI, 102 Contraction, see Mechanical affections, (3) Contraction Dupuytren's, see Contracted palmar fasciæ, 185 Contraction of tendons, fasciæ, 185 - of the trachea and bronchi, 81 - stomach, 103 - - vagina, Operation for effecting, 275 Contracture of muscles, 185 Contused wound, see Wound, 217 Contusion, see Bruise, 217 Contusio, 216 - A TERGO, 236 - CUM FORMATO HÆMATOMATE, 216 - IN ABDOMINE, 238 - IN MEMBRIS INFERIORIBUS, 244 - - - SUPERIORIBUS, 242 - IN THORACE, 232 Contusion of the abdomen, 239 — with rupture of muscles, 239 ---- of viscera, 239 - of arteries, 219 - of the back, 237 - - brain, 227 — — chest, 233 - - eye, 229 — — — with dislocation of the lens, 229 ---- hæmorrhage into the globe, 229 — — — rupture of the sclerotic, 229 - - face, 227 - - heart or lung, without wound, 235 — — lower extremity, 245 — — lymph gland, 221 — — mucous membrane, 225 — — nerves, 219 - - organs of generation, 241 - - pelvis, 241 — — pinna, 231 - - scalp, 225 - - skull, 225 - - soft parts of the neck, 231 — — testicle, 243 — upper extremity, 243 CONTUSUM A TERGO, 236 - IN ARTERIIS, 218 - -- FACIE, 226 - - MEMBRIS INFERIORIBUS, 244

CON	COR
CONTUSUM IN MEMBRIS SUPERIORIBUS, 242	CORDIS HERNIA SIVE ECTOPIA, Deformitas in-
	genita, 14, 302
PARTIBUS MOLLIORIBUS CERVICIS, 230	- OSTIA OBSTRUCTA VEL IMPERFECTA, De-
— — PELVI, 240	formitas ingenita, 14, 294
— — тновасе, 232	- PALPITATIO ET TUMULTUS, 70
CONTUSUM IN VENTRE, 238	- SEPTA IMPERFECTA, Deformitas ingenita,
RUPTIS MUSCULIS, 238	14, 292
— — RUPTIS VISCERIBUS, 238	- SUBSTANTLE MUSCULARIS ABSCESSUS, 68
CONTUSUS OCULUS CUM HEMORRHAGIA IN-	— — — ADIPIS NIMIA ABUNDANTIA, 70
TERIORE, 228	— — — атгорніа, 68
LENTE ELISA, 228	DEGENERATIO, 68
RUPTA SCLEROTICA, 228	— — НУРЕВТВОРНІА, 68
CONVULSIO, 26	
Convulsions, Symptomatic, see Eclampsia, 27	— — — моrві, 68
- consequent on parturition, (169), 27	- VALVÆ IMPERFECTÆ, Deformitas ingenita, 294
- during parturition, (167), 27	Corn, 195
- Puerperal, (169), 27	Cornea, Arcus senilis of, 37
Copper, Poison, 199	- Conical, 37
Cord, Spermatic, Abscess of, 139	- Diseases of, 35
— — Diseases of, 139	— Fistula of, 37
- Hæmatocele, diffused, of, 243	- Foreign bodies in, (37), 13, 229
- Hydrocele of, 139	- Inflammation of, see Keratitis, 35, and its
— — — Diffused, 139	varieties,
Encysted, 139	— Injuries of, (37), 13, 231
— — Inflammation of, 139	- Malignant New Growth of, (37), 15
— — Injuries of, (141), 13	- Non-malignant New Growth of, (37), 15
— — Neuralgia of, (141), 29	- Opacity of, 37
Non-malignant New Growth of, (141), 15	- Staphyloma of, 37
	- Wound of, 231
Cord, Spinal, Compression of, without frac-	Ulcer of, and varieties, 35
ture or dislocation, 237	CORNEA CACUMINATA, 36
— — Concussion of, 237	— Ораса, 36
Diseases of, 19; for detail, see under	Corneæ vulnus, 230
Spinal Cord	CORNU, 194
Wound or laceration of, 237	Coronary arteries, Disease of, 71
Cordis aut pulmonis sine vulnere contusio, 234	Corpora adventitia in intestinis, (108), 238 — — — Antro, (90), 12, 228
DIRUPTIO CITRA VULNUS AUT FRAC-	— — — BRONCHIIS, (82), 12, 232
вам, 236	CONJUNCTIVA, (34), 12, 228
- CAVA NUMERO DEFICIENTIA, Deformitas in-	CORNEA, (36), 12, 228
genita, 14, 292	
- COAGULA, 68	
- DEFECTUS, Deformitas ingenita, 14, 292	LARYNGE, (78), 12, 232
- EJUSQUE MEMBRANARUM MORBI, 66	— — — NARIBUS, (64), 12, 226

COR

CORPORA ADVENTITIA IN CEOSPHAGO, (100), 12, 232 - - ORGANIS ABSORBENTIBUS, 220 - - - PARTIBUS MOLLIORIBUS FACIEI, 228 - - PERITONÆO SITA, 238 ---- PHARYNGE, (100), 12, 232 - -- RECTO INTESTINO ET ANO, (110), 12, 240 - - - SPIRITUS ITINERIBUS, 232 - -- TELA CONNEXIVA, (188), 12, 222 -- -- VAGINA, (152), 12, 240 ---- VENTRICULO, (102), 12, 238 — — INTRA OCULUM RECEPTA, 228 - IRRITANTIA, 210 - LIBERA IN TUNICA VAGINALI, 140 CORPORIS THYROIDIS ATROPHIA, 122 — HYPERTROPHIA, 122 - - INFLAMMATIO, 124 - - MORBI, 122 — MORBUS PARASITICUS, (124), 10 - - TUMORES MALIGNI, (124), 14 - UNIVERSI LÆSIONES, 214 - VITREI MORBI, 46 CORPORUM ADVENTITIORUM IN OCULO EXTRACTIO, **Opus chirurgicum**, 254 - - ABLATIO, Opus chirurgicum, 250 - EXTRANEORUM EFFECTUS, 12 CORPUS ADVENTITIUM IN PUNCTO LACRYMALE, 52 - LIBERUM IN ARTICULO, 178 Coryza, see Nasal Catarrh, 63 COSTARUM CARTILAGINES LOCO MOTÆ DE OSSE PECTORALI, 232 - CARTILAGINUM OSSIFICATIO, 176 - FRACTURA CARTILAGINUMQUE IN COSTIS, ILLÆSO PULMONE AUT CORDE, 234 - - - - - - HEMOTHORACE, 234 ____ PNEUMOTHORACE, 234 LÆSIONE, 234 Costal cartilages, Dislocation of, 233 — — — from each other, 233 Cow-pox, (211), 5 COXÆ MALUM SENILE, vide OSTEOARTHRITIS CHRONICA, (178), 14 - MORBUS, (178), 14

CUT

Crab-louse, Parasite, (197), 289 Cramp, see Spasm of Muscle, (185), 27 CRANII DISTORTIONES INGENITE, 304 - CONTUSIO, 224 Craniotomy, Obstetric operation, 277 Cranium defective, Malformation, 297 Congenital distortions of, 305 Cretinism, 15 CRETINISMUS, 14 Croton Oil, Poison, 205 Croup, 77 Croup, Spasmodic, see Laryngismus strid . 27 Croupous pneumonia, 83 CRURIS OSSIS FLEXURA, 246 - SURCULARIA FRACTURA, 246 - UTRIUSQUE OSSIS FRACTURA, 246 Crush, complete, of a part, 219 CRUSTACEA VENENOSA, 208 Crustaceans, poisonous, 209 Cryptococcus cerevisia, see Torula cerevisia, Parasite, 290 CUCURBITULA ADHIBITA, Opus chirurgicum 282 Culex annulatus, Gnat, Parasite, 288 - anxifer, Mosquito, Parasite, 288 pipiens, Gnat, Parasite, 288 pulicans, Gnat, Parasite, 288 CULTRARIORUM ASTHMA, 84 Cupping, Operation, 283 CUPRUM, Venenum, 198 Curara, see Wourali, Poison, 207 Cure of Aneurysms, Operations for, 261 CURVATURA SPINÆ ANGULARIS, 180 - - EX TRANSVERSO, 180 - -- RACHITICA, (182), 14 Curvature of spine, Angular, 181 ____ Anterior, 183 _ _ _ Lateral, 181 — — — Posterior, 183 - Rickety, (183), 15 Cut-throat, see Wound of neck, 233 Cutaneous cyst of ovary, 145 Cuterebra noxialis, Parasite, 287 Cutis ærea, vide MORBUS ADDISONI, (192) 124 CUTIS MORBI, 188 - ET TELÆ HYPODERMICÆ LÆSIONES, 222 -- -- -- AMBUSTA, 222 - - EX FRIGORE, 222

Z

CUT

CUTIS ET TELÆ HYPODERMICÆ CONTUSIO, 222 - - - CORPUS ADVENTITIUM, 222 - IRRITANTIUM AUT CORROSIVORUM EFFECTUS, 222 - - - VULNUS, 222 - INSERTIO, Opus chirurgicum, 282 - MORBI PARASITICI, 196 Cutting off uvula, Operation, 295 Cyanide of potassium, Poison, 203 Cyanogen, Poison, 209 CYANOGENIUM, Venenum, 208 Cyanosis, 71 CYCLOBDELLA LUMBRICOIDES, Parasite, 290 Cyclops, Malformation, (49), 15, 301 Cylindroid carcinoma, Tumour, 313 CYNANCHE GANGRÆNOSA, 98 Cynanche parotidea, 99, No. 427, 428 CYNANCHE PUTRIS, vide C. GANGRÆNOSA, 98 - TONSILLARIS, 98 Cyst, (15) Cyst of the antrum, 91 - - - alveoli, Dentigerous, 95 - of bone, 177 - of the breast, female, 173 - -- broad ligament of the uterus, 147 - Cutaneous, of ovary, 145 - Dentigerous, 95 - - of the ovary, 145 - Dermoid, 311 - - of the ovary, 145 - of the eyelids, see Chalazion, 55 - - - Fallopian tube, 145 - - - female breast, 173 - of the jaws, 91 — — — larynx, 79 ---- liver, 113 — — — male mamilla, 175 - - - mouth, 89 — — — muscle, 185 - - nervous system, 23 - - nose, Sebaceous, 65 - - ovary, 143 ---- Cutaneous, 145

CYS

Cyst of the ovary, Dentigerous, 145 - - - pancreas, 117 Parovarian, (309), 147 - of the prostate gland, 137 - - salivary glands, 99 - Sebaceous, 309 - of the spleen, 119 _ _ _ testicle, 141 - - uterine ligaments, 147 - - - vagina, 153 - vulva, 155 Cystic disease of the kidney, 129 - Goître, see Goître, 125 - tumour of the ovary (simple), 143 - — — — (multiple), 143 ----- (proliferous), 143 — — — with intracystic growths, 143 Cysticercus. (For the species of, see Cysticercus), Parasite, 285 CYSTIUM IN OVARIO, ET CYSTIUM IN LIGAMENTO LATO PARACENTESIS, Opus chirurgicum, 272 CYSTINA, CALCULUS, 132 Cystis dermatodes ovarii, vide C. CUTIGERA SIVE PILOSA OVARII, 142 Cystis, (14) - DENTIGERA, 94 - DERMATOIDES, 310 ---- OVARII, 142 - GLANDULÆ PROSTATÆ, 136 - JECORIS, 112 - LARYNGIS, 78 - LIGAMENTI LATI, 146 - MAMMÆ MULIEBRIS, 172 - MAMMILLE VIRILIS, 174 - MAXILLARUM, 90 - MEIBOMIANA, 54 - MUSCULORUM, 184 - NERVORUM APPARATUS, 22 - OSSIUM, 176 - OVARII, 142 SIMILITUDINEM STRUCTA 144 - - OSSA, DENTES, CORPORA MUSCULOSA AUT

NERVOSA, 144

(3.	39)
CYS	DEF
CYSTIS OVARII CUTIGERA SIVE PILOSA 142	DEFORMITATES EX ABNORMI PARTIUM MAGNI-
INTUS INNASCENTE MATERIA MORBIDA, 142	TUDINE, 302
- PALPEBRARUM, 54	- BINIS INTER SE FOETIBUS COHERENTIBUS,
- PAROVARII, (308), 146	VEL EX UNIUS FOETUS PARTIBUS NUMERO SUPE-
- RENUM, 126	rantibus, 300
- SEBACEA AURICULE, 58	
— — NASI, 64	ORT.E, 292
- TARSALIS, 54	- INGENITÆ, 14, 292
- TUBÆ FALLOPIANÆ, 144	
- VULVÆ, 154	
Cystitis, see Inflammation of the Bladder,	— — AURICULE, (60), 14, 292
131	
Cystocele, see Prolapse of vagina, 153	— — — INTERIORIS, (62), 14, 292
CYSTOSARCOMA OVARII, 142	— — CEREBRI, (24), 14, 292
Cystosarcoma of the ovary, 143	— — CHOROIDIS, (40), 14, 298
Cysts, see Retention Tumours, 307	— — CLITORIDIS, 14, 302
Dacryoadenitis, 51	
Dacryocystitis, 53	 — CORPORIS VITREI, (46), 14 — DUCTUUM JECORIS ET VESICULÆ FELLIS,
DACRYOLITHI, 52	(116), 14, 294
Dacryo-lithiasis, 53	— — DUCTUS NASALIS, (52), 14
Dacryops, 53	- EX COEUNTIBUS QUÆ DEBUERANT IN PER-
Dance, St. Vitus', see Chorea, 29	PETUUM DISSOCIARI PARTIBUS, 300
Darnel, Poison, 205	LATIUS PATENTE DIMIDIARUM A LATE-
Day-blindness, 49	RIBUS PARTIUM COMMISSURA, &C., 300
Deadly nightshade, Poison, 205	PARUM COËUNTIBUS, QUÆ DEBUERANT
Deaf-dumbness, 63	CONJUNGI, PARTIBUS, 298
Deafness, 63	
Death, sudden, after delivery. (For subdi-	PARTE, 298
vision, see "Delivery, sudden death after"),	
171	FORAMINIS AURIS, (60), 14, 292
DEBILITAS, 14	— — GENITALIUM MULIEBRIUM, (296), 14
Debility, 15	— — — VIRILIUM, (296), 14
Decapitation, see Embryotomy, 277	— — GLOBI, (48), 14, 292
Decayed meat, Poison, 207	INTESTINORUM, (108), 14, 294, 302
DEFECTIO ANIMÆ, vide SYNCOPE, 70	— — IRIDIS, (40), 14, 298, 302
- CEREBRI, Deformitas ingenita, (24), 14, 292	— — ITINERIS URINÆ VIRILIS, (134), 14, 299 — — JECORIS, (114), 14, 294
- GENITALIUM MULIEBRIUM, Deformitas in-	LABRORUM, (88), 14, 298
genita, 14, 296	- LARYNGIS, (78), 14, 294
- GENITALIUM VIRILIUM, Deformitas ingenita,	— LENTIS CAPSULÆQUE, (46), 14
14, 296	LIENIS, (120), 14, 302
DEFECTIONES VISUS, 48	LINGUÆ, (96), 14, 302
Defective growth of lower jaw, Malformation,	— — MAMMÆ MULIEBRIS, (172), 14, 302
15, 297	MAXILLARUM, (90), 14, 296
Deficiency of milk, 173	
DEFORMITAS ARTICULORUM EX ANKYLOSI,	ARCUBUS VISCERALIBUS, 298
178	MEDULLÆ IN SPINA, (24), 14, 292, 300
- INGENITA, 4	MEMBRORUM, 302
DEFORMITATES, 292	— — NASI, (64), 14, 292, 302
7.	2

z 2

(03	10)
DEF	DEL
Deformitates ingenitæ nervi optici, (42), 14, 298	DEGENERATIO CARTILAGINIS ET SUMMORUM 08- SIUM ARTICULARIUM, 178 -
NERVORUM APPARATUS, (24), 14, 292, 298,	- COLLOIDES, (2)
300, 302	- FIBROSA, (2)
Gesophagi, (100), 14, 294	— — cordis, 68
	- IN PULPAM MEMBRANÆ SYNOVIALIS, 176
OVARII, (144), 14, 286, 302, 304	- LARDACEA, (2)
PALATI ET FAUCIUM, (98), 14, 298	— мисова, (2)
PALPEBRARUM, (56), 14, 292, 298	Degeneration, (3)
PENIS, (138), 14, 296	- Calcareous, (3)
PERICARDII, (70), 14, 294	of dental pulp, 91
PERITONÆI, (118), 14	- Colloid, (3)
PHARYNGIS ET ŒSOPHAGI, (100), 14, 294	Fatty, (3)
	- Fatty and Calcareous, of arteries, see
RENUM, (128), 14, 296, 300, 302	Atheroma of, 73
RESPIRANDI APPARATUS, 14, 294	of valves of the heart, 67
RETINÆ, (44), 14, 298	- - of the heart, 69
SANGUINIS APPARATUS, 14, 292	of dental pulp, 91
— — scroti, (138), 14, 298	— — of muscles, 183
SENSUUM SINGULARIUM APPARATUS, 14, 292	— of arteries, 73
	cartilage, and of the articular surfaces
TESTICULORUM, (142), 14, 296, 302, 304	of bones, 179
TRACHEÆ ET BRONCHIORUM, (82), 14, 294	— Fibroid, (3)
- TUNICÆ CONJUNCTIVÆ, (34), 14	of the heart, 69
— — URETHRÆ, (134), 14, 298	— — of muscles, 183
URINÆ APPARATUS, 14, 296	— Lardaceous, (3)
UTERI, (150), 14, 296, 300	- Mucous, (3)
VAGINÆ, (152), 14, 296, 300	- Pigmentary, of the heart, 69
	- Pulpy, of the synovial membrane of joints,
	177 Delayed involution of the Thymus and Hyper
	Delayed involution of the Thymus, see Hyper- trophy of Thymus, 123
DEFORMITATIS CAUSA AMPUTATIO, Opus chirurgi-	Delhi boil, 197
cum, 282	
Deformity, Amputation for, Operation, 283	DELIRIUM ALCOHOLICUM, (30), 12 Delirium tremens, (31), 13
— from ankylosis of joint, 179	Delivery, Sudden death after, 171
- of spine, Angular, 181	- — — from embolism, (171), 69
from malformation, 183	- $ -$
DEGENERATIO, (2)	from separation of the placenta, (171), 13
ADIPOSA, (2)	- — — — impaction of coagula in the heart
ET CALCAREA ARTERIARUM, 72	and pulmonary artery, (171), 69, 75
	shock or nervous exhaustion,
	171
- CALCAREA, (2)	thrombosis, (171), 69, 75
- valuaria, (2)	

DEM Dementia, 31 DEMENTIA EX ALIQUA CAUSA PRODIENS, 30 Demodex folliculorum, Parasite, 193, 289 Dengue, 7 DENGUIS, 6 Dental periosteum, Abscess of, 93 - Atrophy of, 93 - - Diseases of, 93 Exanthematous Inflammation of, (93), 5, 7 - - Gangrene of, 93 - - Hypertrophy of, 93 - - Inflammation of, 93 - - Malignant New Growth of, (95), 15 - - Mercurial inflammation of, (93), 199 — Necrosis of, 93 - - Non-malignant New Growth of, (95), 15 — — Phosphoric inflammation of, (93), 201 — — Rheumatic inflammation of, (93), 15 — — Scorbutic inflammation of, (93), 13 — — Syphilis of, (95), 9 — — Suppuration of, 93 — — Syphilitic inflammation of, (93), 9 - - Ulceration of, 93 Dental pulp, Diseases of, 91 - - Degenerations of, and varieties, 91 - Gangrene of, 91 - - Inflammation of, 91 - - Non-malignant New Growth of, (91), 15 - -- Ulceration of, 91 Dental tissues, Diseases of, 95 DENTES AUT NULLI AUT INCHOATI, Deformitas ingenita, 294 — ІМРАСТІ, 94 - IPSI ET ALVEOLI QUOAD FORMAM, NUMERUM, NEXUM, ET EVOLUTIONEM MINUS RECTE ORDI-NATI, 94 - MINUS RECTE POSITI, 94 - SYPHILITICI, (94), 8 Dentigerous cyst of alveolus, 95 - - of the ovary, 145 DENTINÆ ET CÆMENTI MORBI, 92 ---- CARIES, 92 ----- EXTENUATIO, 92 - -- NECROSIS, 92 Dentine, Absorption of, 93 - Caries of, 93 Exostosis of, (93), 15, 309 - Necrosis of, 93 - Non-malignant New Growth of, (93), 15 - Odontoma, (93), 15, 309

DIG

DENTITIO, 90 DENTIUM AUT OMNIUM AUT ALIQUORUM DE-FECTUS, 94 - EXTRACTIO, Opus chirurgicum, 258 - FORMA ABNORMIS, 94 - MORBI, 90 - OBTURATIO, Opus chirurgicum, 258 - PERIOSTEI INFLAMMATIO MERCURIALIS, SIVE EX HYDRARGYRO, (92), 198 - STRUCTURA ABNORMIS, 94 Deposit, Gouty, of the auricle, (59), 15 - — in bones, (177), 15 — in joints, (179), 15 DEPOSITA PODAGRICA IN ARTICULIS, (178), 14 - -- AURICULA, (58), 14 - - - ossibus, (176), 14 Depressed nipple, 173 DEPRESSIO LENTIS, Opus chirurgicum, 254 Depression of the lens, Operation, 255 Deprivation of water, see Privation, 215 Dermatitis exfoliata, see Pityriasis rubra, 191 DERMATAGRA, 190 Dermoid cyst, 311 - - of the ovary, 143 DESCENSUS CALCULI PER URETERES, 128 Detachment of Retina, 45 DEVELOPMENTAL DISEASES, 15 Development, Abnormal, of the alveoli, 97 - - Errors of, (5), 293 DEVORANDI DIFFICULTAS, 100 Diabetes mellitus, (129), 17 - insipidus, 129 Diaphragm, Fissure of, Malformation, 15, 299 Diaphragmatic hernia, 107; Malformation, (109), 15, 303 DIAPHRAGMATIS FISSURA, Deformitas ingenita, 14, 298 Diarrhœa, 109 - Epidemic, 9 DIARRHGEA, 108 - EPIDEMICA, 8 DIDUCTIO EPIPHYSIUM IN MEMBRIS INFERIORI-BUS, 244 - IN MEMBRIS SUPERIORIBUS, 242 DIET, DISEASES PRODUCED BY ERRORS OF, 13 Diffuse fibroma, Tumour, 309 periostitis, see Inflammation of Bone, 175 Diffused aneurysm, Explanation, 73 palmar ganglion, 187 Digestive Organs, Operations on, 263

(342)

DIG DIS DIGESTIVE SYSTEM, DISEASES OF, 87 DIRUPTIO ARTERIÆ EX IPSIUS VITIO, 74 Digitalin, Poison, 205 - -- MORBO EXTRANEO, 74 DIGITALINA, Venenum, 204 - CHOROIDIS, (40), 12 Digitalis, Poison, 205 - CORDIS, 70 DIGITI MANUS AUT PEDIS COHÆRENTES, Defor-- -- AUT PULMONIS CITRA VULNUS AUT FRACmitas ingenita, 14, 300 TURAM, 236 DIGITORUM NODI, vide OSTEOARTHRITIS CHRO-- MUSCULORUM, 222 NICA, (178), 14 - - SPONTANEA, 184 DILATATIO, vide LÆSIONES MECHANÍCÆ, (2) - TENDINUM, 222 - ARTERIARUM, 72 - VENARUM, 220 - BRONCHIORUM, 80 - VENTRICULI SPONTANEA, 102 - CORDIS, 70 - VEL LACERATIO PERINÆI IN PARTURIENTIBUS, - INTESTINORUM, 104 166 - ŒSOPHAGI, 100 - -- UTERI IN PARTURIENTIBUS, 164 - PHARYNGIS, 100 — — VAGINÆ IN PARTURIENTIBUS, 164 - --- VESICÆ IN PARTURIENTIBUS, 164 — SIMPLEX OSTIORUM CORDIS, 68 - TUBÆ FALLOPIANÆ, 146 Discharge, Watery, from the uterus during - VASORUM LYMPHIFERORUM, 122 pregnancy, 159 - VESICULÆ FELLIS, 114 DISCI OPTICI CONGESTIO, 42 - VENTRICULI, 102 - CEDEMA, 42 Dilatation, see Mechanical Affections, (3) Disease, Addison's, (193), 125 - of arteries, 73 - Amputations for, Operation, 283 - bronchi, 81 - Basedow's, (71), 125 - Fallopian tube, 147 - Bright's, 127 - - female urethra, Opus chirurgicum, 271 - - Acute, 127 - - heart, 71 — — Chronic, 127 - - - left side of the, 71 - Charcot's, (179), 23 - right side of the, 71 - of the coronary arteries, 71 — — valvular orifices of the, 69 - Graves's, (71), 125 - - gall bladder, 115 - of the lacrymal gland, Operation for, 253 - - cervix uteri, Obstetric operation, 277 - Lardaceous, see Lardaceous Degeneration, — — intestines, 105 (3)— — lymphatic vessels, 123 - Wool-sorters', 11 (No. 34) - - os uteri, Obstetric operation, 275 Diseased meat, Poison, 207 - pharynx and cosophagus, including DISEASES DEPENDENT ON EXTERNAL diverticula, 101 AGENTS OTHER THAN MORBID - stomach, 103 POISONS, 11 Diphtheria, 7 DISEASES DEPENDENT MORBID ON Diphtheritic paralysis, (25), 7 POISONS, 5 Diplopia, 51 DISEASES DEPENDENT ON PARASITES, 11 Direct inguinal hernia, 107 DISEASES, DEVELOPMENTAL, 15 DIRUPTA EX PARTE ARTERIA, 74 DISEASES, GENERAL, A. 5 DIRUPTIO, vide LÆSIONES MECHANICÆ, (41), 4 DISEASES, GENERAL, B. 11 - ARTERLE, 74 DISEASES, LOCAL, 19

DIS

DISEASES OF THE WHOLE BODY, ETC., 5 Diseases of the Alveoli, 93 - - Anus, 109 — — Antrum, 91 — — Arteries, 73 - - Auricle, 59 - - Bladder, 131 - - Blood Vessels, 73 - - Bones, 175 - Breast, Female, 171 - Bronchi, 81 - Bursæ, 187 - - Cerebral arteries, (25), 73, 75 - - Choroid and ciliary body, 41 DISEASES OF THE CIRCULATORY SYS-**TEM**, 67 Diseases of the Conjunctiva, 33 - - Connective tissue, 189 — — Coronary arteries, 71 - Cord, Spermatic, 139 ---- Spinal, 19 - - Cornea, 35 - - Cutaneous System, see Skin, 189 - - Dental periosteum, 93 - Dental pulp, 91 - Dental tissues, 95 - - Dentine and Cementum, 93 DISEASES OF THE DIGESTIVE SYSTEM, 87 DISEASES OF THE EAR, 59 Diseases of the Ear, External, 59 - <u>— — Internal</u>, 63 _ _ _ Middle, 61 — — Eustachian tube, 61 - - External meatus of the ear, 59 DISEASES OF THE EYE, 33 Diseases of the Eyelids, 55 - - Fallopian tube, 145 - - Fauces, 97 - - Female breast, 171 - - Female Organs of Generation, 143 - Gall bladder, 115 DISEASES OF THE GENERATIVE SYS-**TEM**, 135 Diseases of Generation, Female Organs of, 143 — — — Male Organs of, 135 - - Gums, 91, 93 - - Heart and its membranes, 67 ---- of the Muscular Substance of the, 69 - - - of the Valves of the, 67 - - Hepatic ducts and gall bladder, 115

DIS

Diseases of Hernial sacs, 109 - - Intestines, 105 — — Iris, 39 - - Jaws, 91 - - Joints, 177 - - Kidney and ducts, 127 — Lacrymal apparatus, 51 - - gland, 51 ---- sac, 53 - - Larynx, 79 - - Lens and its Capsule, 45 - - Lips, 87 - - Liver, 113 - Locomotion, of the Organs of, 175 - of the Lung, 83 DISEASES OF LYMPHATHIC SYSTEM, 119 Diseases of the Lymphatics, 121 - - Male Breast, 173 Male Organs of Generation, 135 - — Male urethra, 135 - - Mastoid cells, 61 - Mediastinum. (Note, that the return should be made under the organ or tissue affected) - - Membrana tympani, 63 - - Membranes of the heart, 67 - Mental, 29 - of the Mesenteric glands, see Lymphatics, 121 - - Mouth, 89 - Muscles, 183 - - Nasal duct, 53 - - Nerves, see Nervous System, 19 et seq. DISEASES OF NERVOUS SYSTEM, 19 et seq. DISEASES OF THE NOSE, 63 DISEASES NOT CLASSIFED, 15 Diseases of the Orbit and neighbouring parts, 57 - - Esophagus, 101 - - Optic nerve, 43 DISEASES OF THE ORGANS OF LOCOMO-**TION**, 175 Diseases of the Ossicles of the Ear, 61 - - Ovary, 143 - Palate and Fauces, 97 — — Pancreas, 117 - - Penis, 137 - - Pericardium, see Heart and its Mem. branes, 67

- - Periosteum of the Jaws, 93

(344)

DIS	DIS
Diseases of the Peritonsum, 117	Diseases of the Vulva, 153
Pharynx, 101	whole body, 5
Pleura, 87	Dislocation of articular cartilage, 181
DISEASES PRODUCED BY ERRORS OF	- astragalus, 249
DIET, 13	- at the calcaneo-astragaloid and scapho-
Diseases of the Prostate gland, 137	astragaloid joints, 249
- Rectum and Anus, 109	- of carpus, 245
DISEASES OF THE RESPIRATORY SYS-	clavicle, 245
TEM, 77	— — costal cartilages, 233
Diseases of the Respiratory System, not	— — — — from each other, 233
strictly local, 77	from sternum, 233
— — Retina, 43	femur at the hip, 247
Salivary glands, 99	— — fibula, of the head, 247
Sclerotic, 37	— — foot at the ankle, 247
Scrotum, 139	- $ -$ with fracture of the fibula
Skin, 189	only, 249
— — — Parasitic, 197	with fracture of the tibia
Sheaths of Tendons, 187	and fibula, 247
Spermatic cord, 139	without fracture, 249
— — Spine, 181	- globe of the eye, 231
Spleen, 119	humerus, 245
— — Stomach, 103	hyoid bone, 233
- Suprarenal capsules, 125	knee, 247
- Teeth, Alveoli, and Gums, 91	- lens, 47
- Tendons and Fasciæ, 185	lower jaw, 229
- Testicle, 141	= metacarpus, 245
Thymus, 123	— — metatarsus and phalanges, 249
- Thyroid body, 123	- nasal cartilages, 229
Tongue, 97	- — os calcis, 249
- Trachea and bronchi, 81	patella, 247
— — Tunica vaginalis, 141	- phalanges of thumb, 245
— — Tympani, Membrana, 61	= $=$ $=$ fingers, 245
— — Tympanum, 61	radius, 245
Ossicles of the, 61	and ulna, 245
- Urethra, Male, 135	
DISEASES OF THE URINARY SYSTEM.	spine (from disease), 183
127	partial or complete, Injury, 237
Diseases of the Uterine ligaments and of the	- $-$ with fracture, 237
adjacent peritonæum and cellular tissue,	without fracture, 237
147	- tarsal bones, 249
- Uterus, including the Cervix, 147	ulna, 245
= - Vagina, 151	Dislocations, Reduction of, Operation, 279
— — Veins, 75	Disorders of accommodation of the eye, 49
- Vitreous humour, 47	- function, (5)
rations manout, 17	1

EXPLANATIONS .- The names for common use are printed in Egyptian type, Latin names proper in ROMAN SMALL CAPITALS, and Synonyms, which are not to be employed in the registration of diseases, in Italics. The figures refer to the page where the disease is to be met with; the figures without brackets indicating where the disease should be registered ; and the figures within brackets where the disease is entered for the sake of classification only, and not for registration.

1

Disorders of muscular apparatus of the eye, 51 - Urinary, 129 - of Vision, 49 Displacement, (3) - of articular cartilage, see Dislocation of, 181 — a part or parts, 219 - - Fallopian tube, 147 — — muscles, 223 - - the ovary, 145 - tendon, 223 Displacements and distortions of uterus, 149 - of the uterus during pregnancy, 159 Dissecting Aneurysm, see Aneurysm, 75 Disseminated sclerosis, see Insular Sclerosis, 23 Distended rectum as an obstacle to parturition, 163 Distension of the bladder, 131 - - Fallopian tube with blood, 145 - - frontal sinuses, 57 - - uterus, 151 ---- secretion, 151 - — — pus, 151 DISTENTIO UTERI, 150 - VESICÆ, 130 Distoma crassum, Parasite, 284 - conjunctum, Parasite, 285 - heterophyes, Parasite, 285 - lanceolatum, Parasite, 284 - ophthalmobium, Parasite, 285 - Ringeri, Parasite, 285 - Sinense, Parasite, 285 DISTOMA HEPATICUM, Parasite, (116), vide FASCIOLA HEPATICA, 284 DISTORTIONES INGENITÆ, 304 Distortions, Congenital, 305 — — of cranium, 305 ----- limbs, 305 - - - spine, 305 — — — thorax, 305 - of the Uterus, 149 Diuresis, see Diabetes insipidus, 129 Diverticula of colon, 105 Divided nerve, Reunion of, Operation, 253 DIVISI NERVI CONJUNCTIO, Opus chirurgicum, 252Division of fascise, Operation, 281 frænum of tongue, Operation, 257

DUC

Division of sphincter ani, Operation, 265 — cicatricial adhesions, Operation, 281 DOCHMIUS DUODENALIS, Parasite, 287 DOLOR FAUCIUM, 98 Dolor mammarum, vide Mastodynia, (172), vide Neuralgia, 28 DOLORES ET SPASMI SPURII SIVE NOTHI IN GRA-**VIDIS**, 158 Double foetus, Malformation, (143), 15, 301 harelip, Malformation, (89), 15, 299 - kidney, Malformation, (129), 15, 301 - uterus, Malformation, (151), 15, 301 vagina, Malformation, (153), 15, 301 Dracunculus Medinensis, see Filaria Medinensis, Parasite, 286 Dropsy, (3) Dropsy, Acute renal, see Acute Nephritis, 127 of bursæ mucosæ, see Hygroma, 307 Dropsy of the amnion, 159 — — bursæ mucosæ, Tumour, 307 – — Fallopian tube, 145 — hernial sac, 109 - - joints, 177 - Nervous System, 19 Drowned persons, Resuscitation of, Operation, 283 Drunkenness (Ebriositas), 13, (No. 52) Dry-tetter, see Psoriasis, 191 Duboisia, Poison, 205 Ducts of secreting glands, Impaction of foreign bodies in, 221 DUCTUUM EXCERNENTIUM GLANDULÆ LACRY-MALIS DISTENSIO, 52 Ductus arteriosus pervious, Malformation, 15, 295 prematurely closed, Malformation, 15, 295DUCTUS ARTERIOSUS PERVIUS, Deformitas ingenita, 14, 294 - PRÆMATURE CLAUSUS, Deformitas ingenita, 14, 294 - NASALIS MORBI, 52 - MÜLLERI PERSISTENS, Deformitas ingenita, 14, 296 Stenonis læsio, 226 THORACICI LÆSIO, 232 - THORACIS OBSTRUCTUS, 122 - VITELLINUS PERSISTENS, Deformitas ingenita, 294

DUCTUUM JECORIS ET VESICULÆ FELLIS INFLAM-MATIO, 114

DIS

DUC

DUCTUUM JECORIS ET VESICULÆ FELLIS MORBI, 114 - OBSTRUCTIO, 116 - - - PERFORATIO, 114 - - - ULCERATIO, 114 Dumbness, 29 DUPUYTRENII CONTRACTIO, 184 Dupuytren's contraction, see Contracted palmar fascia, 185 Dura mater, Inflammation of, 21 DYSENTERIA, (108), 8 Dysentery, (109), 9 Dysmenorrhœa, 157 Dyspareunia, 159 Dyspepsia, 105 Dysphagia, 101 215 E CORROSIVIS IN PHARYNGE ET ŒSOPHAGO LÆSIO, 232 EAR, DISEASES OF, 59 Ear, External, absent, Malformation, (61), 15, 293 Diseases of, 59 - Foreign bodies in, (61), 13, 231 13 - Internal, Malignant New Growth of, (63), 15 - - diseases of, 63 — — imperfect, Malformation, (63), 15, 293 — — Malformations of, (63), 15, 293 - Meatus externus, closed, Malformation, (61), 15, 293 Middle, Diseases of, 61 - Operations on, 255 Eccentric hypertrophy of bones, 175 Ecchondrosis, see Chondroma, Tumour, 309 Ecchymosis of the conjunctiva, 33 ECCHYMOSIS TUNICÆ CONJUNCTIVÆ, 32 Echinococcus hominis, Parasite, 286 Echinorhynchus gigas, Parasite, 287 Eclampsia, (169), 27 Ecthyma, 191 Ectopia of brain, Malformation, (25), 15, 303 heart, Malformation, (71), 15, 303 — — intestines, Malformation, (109), 15, 303 - - kidney, Malformation, (129), 15, 308

ELE

Ectopia of lungs, Malformation, (85), 15, 303 - - ovary, Malformation, (145), 15, 305 Ectopic gestation and its varieties, 161 - menstruation, 157 Ectozoa, 284 Ectropion, 55 - Operation for, 253 Ectropium of the cervix uteri, 151 Eczema, 191 - female breast, (173), 191 - vulva, (155), 191 Eczema pustulosum, see Impetigo, 191 ECZEMA LABIORUM, (154), 190 Effects of chemical agents, 13 chemical irritants and corrosives, 13, - climate, 13 — — cold, 13, 215 — — electricity, 13 - - excessive exertion and strain, 13 - - excessive venery, 13 - - heat, 13 EFFECTS OF INJURIES AND CLIMATE. Effects of irritants or corrosives on the mucous membrane, 225 - - - on the skin, 223 - mechanical injuries, 13 EFFECTS OF POISONS, and their subdivisions, 11 Effects of the presence of foreign bodies, 13 Effluvia, Noxious, Poisons, 211 Effusio serosa, (2) - PLASTICA, (2) Effusion (plastic), see Inflammation, (3) (serous), see Inflammation, (3) Elaterium, Poison, 205 Electrical shock, 13, 215 Electricitatis effectus, 12, 214 Electricity, Effects of, 13, 215 Elephantiasis Arabum, see Elephantiasis, (123), (197), 15, 309 Græcorum, see Leprosy, (313), 17 Elephantiasis, (123), (197), 15; Tumours, 309

ELE

347)

Elephantiasis, see Diffuse Fibroma, 309 - of the scrotum, (139), 15, 309 - - vulva, (155), 15, 309 ELEPHANTIASIS SCROTI, (138), 14, 308 - VULV.E. (154), 14, 308 Elongated uvula, 97 Elongation of the cervix of the uterus, 161 - Fallopian tube, 147 Embolism of arteries, 75 - - kidney, 129 - - lung, 85 _ _ spleen, 121 - as a cause of sudden death after delivery, (171), 69, 75 **EMBOLUS ARTERIARUM**, 74 EMBRYOTOMIA, Opus obstetricum, 276 Embryotomy, Obstetric operation, 277 EMPHYSEMA CONJUNCTIVE, 32 - ORBITÆ, 56 - PALPEBRARUM, 54 - PULMONIS, 84 - TELÆ CONNEXIVÆ, 188 Emphysema of the conjunctiva, 33 - - connective tissue, 189 - - eyelids, 55 _ _ lung, 85 - - Interlobular, 85 - - Vesicular, 85 - - orbit, 57 Empyema, 87 Enamel, Abnormal development of, 95 Encephalitis, see Inflammation of the Brain, 21 Encephalocele, (25), 15, 299 Enchondroma osteoides, 308 ENDARTERITIS, 72 Endocarditis, 67 Endocardium, Diseases of, 67 Enlarging os uteri, Operation for, 273 - cervix uteri, Operation for, 273 Entarsus cancriformis, Parasite, 289 Enteric fever, (Note), 7 Enteritis, see Inflammation of the Intestines, 105 ENTEROCELE RECTI, vide PROLAPSUS VAGINÆ, 152 Entophyta, Parasites, 290 Entozoa, Parasites, 284 Entropion, 55 **Operation for**, 253 **ENUMERATION OF LOCAL INJURIES, 217** ENUMERATION OF MORBID STATES AND PROCESSES, 3

ERY

Ephelis, see Freckles, 193 EPICANTHIS, Deformitas ingenita, (56), 14, 292 EPICRANII CONTUSIO, 224 - VULNUS, 224 Epidemic catarrh, 7 (No. 11) - cerebro spinal meningitis, 7 (No. 15) - Cholera, 7 (No. 19) - Diarrhœa, 9 - Rose Rash, 5 Epididymitis, 141 Epigastric hernia, 107 EPIGLOTTIDIS ABLATIO, Opus chirurgicum, 262 Epiglottis, Removal of, Operation, 263 EPILEPSIA, 28 Epilepsy, 29 Epileptic Insanity, 31 EPILEPTICORUM INSANIA, 30 Epiphora, 53 Operation for, 253 EPIPHYSIUM DIDUCTIO IN MEMBRIS SUPERIORIBUS, 242 - INFERIORIBUS, 244 Epiphyses, Separation of, of the lower extremity, 245 upper extremity, 243 Epiphyta, Parasites, 290 Epispadias, Operation for, 271 Epispadic fissure of the urethra, Malformation, 299 Epistaxis, 63 - plugging nares for, Operation, 257 Epithelioma, see Carcinoma, Tumour, 313 Epulis, 309, 313 EQUINIA, (212), (312), 10 - MITIS, 10 Equinia, see Horse-pox, 11 (No. 33) Erectile tumour of muscle, see Non-malignant New Growth of muscle, (185), 15 Ergot of rye, Poison, 207 ERGOTA, Venenum, 206 Erosion of Uterus, see Abrasion, 149 ERRORS OF DIET, DISEASES PRODUCED BY, 13 ERRORS OF FORM, NUMBER, ATTACH-MENT, AND DEVELOPMENT OF THE DENTAL TISSUES AND ALVEOLI, 95 ERYSIPELAS PHLEGMONODES, (188), 8 Erysipelas, 9 Phlegmonous, (189), 9 (No. 26)

- Simple, (189), 9 (No. 26)

Erythema, and its varieties, 189

ESE

Eserine, Poison, 203 ESERINA, Venenum, 202 Essential paralysis, see Myelitis of anterior cornua of the spinal cord, 21 Ether-vapour, Poison, 209 Eustachian tube, Catheterism of, Operation, 255 Inflation of, Operation, 255 - Obstruction of, 61 - Diseases of, 61 Eustrongylus gigas, Parasite, 286 Eversion of puncta lacrymalia, 53 Evisceration, see Embryotomy, Obstetric operation, 277 EVOLUTIO IMPERFECTA, (4) EVULSIO FRAGMENTORUM CALCULORUM EX VESICA, Opus chirurgicum, 270 Exanthems produced by certain drugs, Poisons, 211 Excess of uric acid in the urine, see Lithuria, 131 Excessive exertion and strain, Effects of, 13 - growth of fat on the heart, 71 Excessive menstruation, see Menorrhagia, 157 Excessive venery, Effects of, 13 EXCISIO CAPSULÆ OPACÆ, Opus chirurgicum, 254 - CORPORUM ADVENTITIORUM EX OCULO, Opus chirurgicum, 254 - OCULI, Opus chirurgicum, 254 Excision of bones, Note, Operation, 279 - of the eyeball, Operation, 255 - of Fallopian tube, Operation, 273 joints, partial or complete, Operation, 279 - lower jaw, (partial or complete), Operation, 257 - - part of pharynx, Operation, 263 - - portion of intestine, Operation, 265 - - portion of stomach, Operation, 265 - - spleen, Operation, 267 - upper jaw, (partial or complete), Operation, 257 varices, Operation, 261 EXHALATIONES NOXLE, Venena, 210

- PUTRIDÆ ET MORBIDÆ, Venena, 210

EXT

Exhalations, putrid and morbid, Poisons, 211 Exhaustion, 215 of muscle, 185 Exophthalmic goître, (59), 125 Exostosis, see Osteoma, Tumour, 309 - of Alveoli, see Non-malignant New Growth of, (95), 15, 309 external meatus, see Non-malignant New Growth of (59), 15, 309 EX PARTE HYPERÆSTHESIA, 28 Exploration of intestine per anum, 267 EXSECTIO OVARII, Opus chirurgicum, 272 Extension, forcible, of joints, Operation, 279 External ear, absent or imperfect, Malformation, 15, 293 - female organs of generation absent, Malformation, 15, 297 of infantile type, Malformation, 15, 297 - male organs of generation absent, Malformation, 15, 297 - meatus of ear, Abscess of, 59 - - Accumulation of wax in, 59 - congenitally closed, Malformation, (61), 15, 293 — — Diseases of, 59 - Exostosis of, see Non-malignant New Growth of, (59), 15, 309 Foreign bodies in, (61), 13, 231 -- Inflammation of, 59 - Malformations of, (61), 15, 293 - - Polypus of, see Non-malignant New Growth of, (59), 15, 309 - meatus, Sebaceous cyst of, 59 Extirpation of larynx, Operation, 263 - pharynx, Operation, 263 Extra-uterine gestation, see Ectopic gestation, 161 EXTRA UTERUM GESTATIO, 160 Extraction of foreign bodies from the eye, Operation, 255 fragments of calculi from the urinary bladder, Operation, 271

EXT Extraction of the lens, Operation, 255 - - nasal polypus, Operation, 257 - - opaque capsule, Operation, 255 - - teeth, Operation, 259 Extravasation tumours, 307 - of urine, 135 Extremities, Lower, absent, Malformation, 15, 297 - conjoined (Syreniform foetus), Malformation, 15, 301 — — Contusion of, 245 — — Dislocations of, 247 — — Excision of bones from, 279 — — False joint of, 177 - - Fracture of, ununited, 177 - - Greenstick, 247 — — Fractures of, 245, 247 — — Injuries of, 245 - - Separation of epiphyses of the, 245 - - Sprain of, Note, 245 - - Wound of, 245 - — — of joint of the, 245 Extremities, Upper and lower, absent, Malformation, 15, 297 Extremities, Upper, Contusion of, 243 — — Dislocations of, 245 - - False joint of, 177 - - Fracture of, 243 --- -- Greenstick, of, 245 - - Ununited, of, 177 - Injuries of, 243 — — Separation of epiphyses of the, 243 -- - Sprain of, 243 - - Wound of, 243 — — of joint of the, 243 Extremity, One lower absent, Malform., 15, 297 EXTROVERSIO VESICÆ, Deformitas ingenita, (132), 14, 298 Extroversion of bladder, Operation for, 271 - of the posterior wall of the bladder, Malformation, 15, 299 Exudation Tumours, 307 Eye, Black, see Hæmatoma of eyelid, 55 Eye, Blear, 55 Chemical injuries of the eyelids and, 231 Contusion of, 229 — — — with dislocation of the lens, 229 - - with hæmorrhage into globe, 229 — — — with rupture of the sclerotic, 229 - Diseases of, 33 Foreign bodies in, (35-37), 13, 229

FAL

Eye, Formation of bone in the, 49 - Injuries of, 13, 229 - Malformations of, (35, 41, 43, 45, 47, 49 53, 57), 15, 293, 299, 303 Operations on, 253 Parasitic disease of, (35, 53, 57), 11, 289 - Wounds of, 229 Eye, Globe of the, Dislocation of the, 231 - - Hæmorrhage into, from contusion, 229 Eye, globe of the, Ruptured, see Contusion of the eye, with rupture of the sclerotic, 229 Eyeball, Excision of, Operation, 255 Extraction of foreign bodies from, 255 Operations on, 253, 255 - Shrunken, 47 Eyelid, Wound of, (57), 13, 229 Eyelids absent, Malformation, 15, 293 - Chemical injuries of, and eye, 231 - Diseases of, 55 - incomplete, Malformation, 15, 293 Malformations of, (57), 15, 293 - Operations on, 253 Phthiriasis of, (57), 11, 289 - remaining united, Malformation, 15,293 - restoration of, Operation for, 253 Eyes absent, Malformation, (49), 15, 293 imperfect, Malformation, (49), 15, 293 FABA CALABARICA, Venenum, 202 FABRORUM MOLARIORUM PHTHISIS, 84 Face, Contusion of, 227 - Foreign bodies in soft parts of the, 229 - Fracture of the bones of the, 229 - Hypertrophy of the bones of the, 91 - Injuries of, 227 Operations on, 257 - Wound of, 227 Facial neuralgia, 29 FACIEI FISSURA, Deformitas ingenita, 14, 298 Fæcal fistula, see Fistula of Intestines, 109 Falling sickness, see Epilepsy, 29 Fallopian tube, Adhesion of, 147 - Cyst of, 145 - Dilatation of, 147 - - Diseases of, 145 - Displacement of, 147 - - Distension with blood, 145

- -- Dropsy of, 145
- - Elongation of, 14

(350)

FAL Fallopian tube, Excision of, Operation, 273 FAUCIUM DOLOR, 98 -- Hernia of, 147 - INFLAMMATIO CATARRHALIS, 98 - Malignant New Growth of, (145), 15 - RESOLUTIO, 96 Non-malignant New Growth of, (145),15 - Occlusion of, 147 98 - Stricture of, 147 - - Suppuration of, 145 ness, 49 - Tubercle of, (147), 15, 315 FALSA COLORUM COGNITIO, 48 Favus, 197 FAMES, 12, 214 Famine Fever, 7 (No. 10) Farcy, (213), (313), 11 (No. 32) FARCIMINUM, (212), (312), 10 (No. 32) - ENTERICA, 6 Fascize, Operations on, 281 - FLAVA, 6 Division of, Operation, 281 FASCIARUM SECTIO, Opus chirurgicum, 280 - LACTANTIUM, 166 Fasciola hepatica, Parasite, 284 - MALARIALIS, 8 Fat, Excessive growth of, on the heart, 71 - RECIDIVA, 6 - undue formation of, 189 Fatty liver, 113 - degeneration, (3) - RUBRA, 4 - - of arteries, see Atheroma, 73 — — bones, 175 - _ _ heart, 69 – — muscles, 183 — — — valves of the heart, 67 - infiltration of muscles, 183 - tumour, see Lipoma, 309 241 - of the skin, (197), 15, 309 Fauces, narrowed or impervious, Malformation, 15, 295 - and palate, Diphtheria affecting, (99), 7 167 - Diseases of, 97 - - Malformations of, (99), 15, 299 pregnancy, 159 - Malignant New Growth of, (99), 15 - - Non-malignant New Growth of, (99), 15 — — Paralysis of, (99), 25 155), 15, 297, 301 - Stricture of, 99 — — Syphilitic affection of, (99), 9, 313 Femoral hernia, 107 - Ulceration of, 99 - Extracapsular fracture of, 247 FAUCES COARCTATÆ AUT IMPERVLÆ, Deformitas — — Intracapsular fracture of, 247 ingenita, 14, 294 - ULCERATIO, 98 FEMORIS FRACTURA, 244

- STRICTURA ITEM CACATRICES ET ADHÆRENTIA, Faulty perception of colour, see Colour blind-FAVO SIMILES DENTES, 94 Febricula, 7 (No. 16) FEBRIS CEREBROSPINALIS, 6 - CONTINUA SIMPLEX, 6 - INTERMITTENS, 8 (No. 23) - REMITTENS, 8 (No. 23) - RHEUMATICA, 14 (No. 57) - SPLENICA, 10, (212) - TYPHOIDES, 6 (No. 17) - TYPHOMALARIALIS, 6 (No. 17) Female Breast, Diseases of (for their subdivision, see Breast, Female), 171 - organs of Generation, Internal, Wound of, Affections of, connected with parturition, 161 - consequent on parturition, - Diseases of, 143 - Disorders of, connected with - Functional disorders of the, 157 Malformations of, (145, 151, 153, - perineum and vulva, Wound of, 241 Femoris, Cervix, Fracture of, 245

EXPLANATIONS .- The names for common use are printed in Egyptian type, Latin names proper in ROMAN SMALL CAPITALS, and Synonyms, which are not to be employed in the registration of diseases, in Italics. The figures refer to the page where the disease is to be met with ; the figures without brackets indicating where the disease should be registered ; and the figures within brackets where the disease is entered for the sake of classification only, and not for registration.

FEM

FEM

Femur, Dislocation of, at the hip, 247 - Fracture of, 245 FERRI SCOBS, Venenum, 210 FERRUM, Venenum, 198 Fever, Break-bone, 7 (No. 7) - Cerebro-spinal, 7 - Enteric, 7 - Famine, 7 - Gastric, 7 (No. 17) - Intermittent, 9 (No. 23) - Malarial, 9 - Milk, 167 - Puerperal, Note, 9 - Pythogenic, 7 - Relapsing, 7 - Remittent, 9 (No. 23) - Rheumatic, 15 - Scarlet, 5 - Simple continued, 7 - Splenic, 11 - Typhoid, 7 (No. 17) - Typho-malarial, 7 (No. 17) - Yellow, 7 Fibrinous calculus of bladder, 133 Fibroid degeneration, (3) — of muscles, 183 - - of the heart, 69 - thickening of the valves of the heart, 67 - tumour of the ovary, see Non-Malignant New Growth of, (145), 15, 311 - uterus, see Non-malignant New Growth of (149), 15, 311 FIBROMA, 308 - DIFFUSUM, 308 - PAPILLARE, 308 - POLYPOIDES, 308 - TUBEROSUM, 308 Fibroma, Tumour, and its varieties, 309 - molluscum, see Non-malignant New Growth of Skin, (197), 15 Fibrous polypus, see Polypoid Fibroma, Tumour, 309 tumour, see Fibroma, Tumour, 309 Fibula, Dislocation of the head of the, 247 Fracture of the, 247 Filaria lentis, see Filaria oculi, Parasite, 286 Filaria Medinensis, Parasite, the Varieties are given at page 286

- oculi, Parasite, 286

FIS

Filings, steel, Poison, 211 Fingers or toes conjoined, Malformation, 15, 301 - and toes deficient in number, Malformation, 15, 297 - supernumerary, Malformation, 15, 303 Fish, Poisonous, 209 FISSURA ABDOMINIS, Deformitas ingenita, 14, 298 - CALVARLE, Deformitas ingenita, 14, 298 - CHOROIDIS ET PROCESSUUM CILLARUM, Deformitas ingenita, (40), 14, 298 - COMMISSURÆ PECTINIS, Deformitas ingenita, 14, 298 - EPISPADICA URETHRÆ VEL ITINERIS URINÆ. Deformitas ingenita, 14, 298 - FACIEI, Deformitas ingenita, 14, 298 - HYPOSPADICA URETHRÆ VEL ITINERIS URINÆ, Deformitas ingenita, 14, 298 IRIDIS, Deformitas ingenita, (40), 14, 298 - LABRI, Deformitas ingenita, (88), 14, 298 - MEDULLE IN SPINA, Deformitas ingenita, (24), 14, 300 - MEMBRANÆ PRIORIS VESICÆ, Deformitas ingenita, (132), 14, 298 – NASI, Deformitas ingenita, (64), 14, 298 - OSSIS PECTORALIS, Deformitas ingenita, 14, 298 - PALATI, Deformitas ingenita, (98), 14, 298 - PALPEBRARUM, Deformitas ingenita, (56), 14, 298 SCROTI, Deformitas ingenita, 14, 298 - SEPTI TRANSVERSI, Deformitas ingenita, 14, 298 - VERTEBRARUM IN SPINA (SPINA BIFIDA), Deformitas ingenita, (182), 14, 300 FISSURÆ BRANCHIALES PERSISTENTES, Deformitas ingenita, 14, 298 - CUTIS, 194 Fissures of skin, 195 Fissure of the abdominal walls, Malformation, 15, 299 - - anterior wall of the urinary bladder, (with extroversion of the posterior half), Malformation, (133), 15, 299 - anus, 111 - operation for, 267 - - bladder, (urinary), Malformation, 133,

- 15, 299
- - chest wall, Malformation, 15, 299

FIS	FŒT
Fissure of the choroid and ciliary processes,	Fistula, Recto-vaginal, Operation for, 275
Malformation, (41), 15, 299	- Recto-vesical, (111), 133
diaphragm, Malformation, 15, 299	- Salivary, 99
eyelids, Malformation, (57), 15, 299	Operation for, 259
face, Malformation, 15, 299	- Urinary, 135
iris, Malformation, (41), 15, 299	- Uretero-vaginal, (169), 153
lip, Malformation, (89), 15, 299	- Urethro-vaginal, (169), 153
Double hare-lip, Malformation, (89),	- Utero-intestinal, 151
15, 299	- Utero-vesical, (133), 151
Single hare-lip, Malformation, (89),	Operation for, 275
15, 299	- Vaginal, (169), 153
- nose, Malformation, 15, 299	- Vesico-intestinal, 133
palate, Malformation, (99), 15, 299	- Vesico-vaginal, (133), (169), 153
hard, Malformation, (99), 15, 299	Operation for, 275
soft, Malformation, (99), 15, 299	FISTULA BILIARIS, 114
pericardium, Malformation, 15, 299	- CORNEÆ, 36
- pubic symphysis, Malformation, 15,	- GASTRICA, 102
299	- GLANDULÆ LACRYMALIS, 52
retina, Malformation, 15, 299	- INTESTINORUM, 108
sclerotic, Malformation, 15, 299	- IN VAGINA, (168), 152
scrotum, Malformation, 15, 299	- LYMPHALIS, 122
sheath of optic nerve, Malformation, (43),	MAMMÆ MULIEBRIS, 172
15, 299	- RECTUM INTER ET URETHRAM, (110), 134
skull, Malformation, 15, 299	et vaginam, (110, 168), 152
spinal column (Spina bifida), Malforma-	et vesicam, (110), 132
tion, (183), 15, 301	- SALIVOSA, 98
spinal cord, Malformation, (25), 15, 301	- SINUS LACRYMALIS, 52
sternum, Malformation, 15, 299	- STERCOROSA, vide INTESTINORUM, 108
- urethra, Epispadic, Malformation, 15,	- URETEREM INTER ET VAGINAM, (168), 152
299	- URETHRAM INTER ET VAGINAM, (168), 152
Hypospadic, Malformation, 15, 299	- URINALIS, 134
Fistula, Abdominal, Operation for, 265	- UTERUM INTER ET INTESTINA, 150
- in ano, 111	et vesicam, (132), 150
- Biliary, 115	- VAGINALIS, (168), 152
- Corneal, 37	- VESICAM INTER ET INTESTINA, 132
— Fæcal, see Intestinal fistula, 109	ET VAGINAM, (132, 168), 152
- Gastric, 103	Flap amputation, Operation, 281
- Intestinal, 109	Flat foot, 187
- of lacrymal sac, 53	Fluid tumours, Paracentesis of, Operation,
- Lacrymal, 53	251
Operation for, 253	FEMINARUM PALLOR LUTEUS, 16
- Lymph, 123	Feetal remains, Removal of, in ectopic gesta-
- Recto-urethral, (111), 135	tion, Operation, 273
- Recto-vaginal, (111), (169), 153	— — in testicle, Malformation, 15, 303

EXPLANATIONS .- The names for common use are printed in Egyptian type, Latin names proper in ROMAN SMALL CAPITALS, and Synonyms, which are not to be employed in the registration of diseases, in Italics. The figures refer to the page where the disease is to be met with ; the figures without brackets indicating where the disease should be registered ; and the figures within brackets where the disease is entered for the sake of classification only, and not for registration.

FET

Factid Sweat, see Hyperidrosis, 197 Foetus, more or less perfect, constituting a tumour, covered by integument, Malformation, 15, 301 - - - contained within another foetus, Malformation, 15, 301 - Double, Malformation, 15, 301 - Removal of, in ectopic gestation, Operation, 273 - Syreniform, Malformation, 15, 301 FOETUS PLUS MINUS ABSOLUTUS, ALIO IN FOETU INCLUSUS, Deformita ingenita, 14, 300 - -- -- TUMOREM REPRESENTANS CUTE OB-DUCTUM, Deformitas ingenita, 14, 300 DUPLEX, Deformitas ingenita, 14, 300 - ECTOPICI, SIVE EXTRA UTERUM GESTATI DE-TRACTIO, Opus chirurgicum, 272 - MORTUUS, (166), 160, - RELIQUIÆ IN TESTICULO, Deformitas ingenita, 14, 302 - RELIQUIARUM ABLATIO, Opus chirurgicum, 272 - SYRENIFORMIS, Deformitas ingenita, 14, 300 Follicular tonsillitis, 99 --- inflammation of the pharynx, 101 Fool's parsley, Poison, 205 Foot, Dislocations of, at the ankle, 247 - Flat-, 187 - Fracture of the bones of the, 247 FORAMEN AURIS CLAUSUM, Deformitas ingenita, 14, 292 - OVALE PERSISTENS, Deformitas ingenita, 14, 292 - - PRÆMATURE CLAUSUM, Deformitas ingenita, 14, 294 Foramen ovale, persistent, Malformation, 15, 293 prematurely closed, Malformation, 15, 295 FORCEPS ADHIBITUS, Opus obstetricum, 274 Forceps, Application of, Obstetric operation, 275 Forcible extension or flexion of joints, Operation, 279 Forearm, Fracture of bones of, 243 Foreign bodies, Effects of the presence of, 13 - - in the air passages, 233 - - - antrum, (91), 13, 229 - - bladder, (133), 13, 241 — — — bronchi, (83), 13, 233 - - cavity of the eye, 229 — — — connective tissue, (189), 13, 223 cornea or conjunctiva, (35, 37), 13,

229

FRA

Foreign bodies in the ducts, Impaction of, 13, 221 external meatus of the ear, (61), 13, 231 — — — eye, (35, 37), 13, 229 — — face, soft parts of the, 13, 229 - - intestines, (109), 13, 239 — — — larynx, (79), 13, 233 — — — lung, (85), 13, 237 — — — lymphatic system, 13, 221 — — — mucous membrane, 13, 225 ----- nose, (65), 13, 227 ---- cesophagus, (101), 13, 233 — — — peritoneal cavity, 13, 239 ---- pharynx, (101), 13, 233 — — — punctum lacrymale, 13, 53 - — — rectum, (111), 13, 241 — — — skin and subcutaneous tissue, 223 — — soft parts of nose, (65), 13, 229 — — — stomach, (103), 13, 239 — — — trachea, (83), 13, 233 — — — urethra, (135), 13, 241 — — — vagina, 13, 241 - Removal of, Operation, 251 substances in the connective tissue, (189), 13, 223 FORMATIO CYSTICA, (2) Formation of bone in the eye, 49 Foxglove, Poison, 205 FRACTUM ET LOCO MOTUM OS COXARUM, 242 FRACTURA, vide LÆSIONES MECHANICÆ, (4), 218 - BASIS CALVARLE, 226 - BRACHII, 242 - CALVARLE SUPERIORIS, 224 - CARPI, METACARPI, PHALANGIUM, 242 - CARTILAGINUM LARYNGIS, 232 - CERVICIS FEMORIS, 244 - - - EXTRA CAPSULAM, 246 - - - INTRA CAPSULAM, 246 - COSTARUM, ILLÆSO PULMONE, 234 - - LÆSO PULMONE, 234 - CRURIS, UTRIUSQUE OSSIS, 246 - FEMORIS, 244 — HUMERI, 242 - JUGULI, 242 - MEMBRORUM INFERIORUM SURCULARIA, SIVE OSSIS FLEXURA, 246 - ---- SUPERIORUM SURCULARIA SIVE OSSIS FLEXURA, 244 - METATARSI, 246 - OSSIS HYOIDIS, 230 - - PECTORALIS 234 2 A

FRA	FUN
FRACTURA OSSIS SCAPULARUM, 242	Fracture of the skull, compound, of the
- OSSIUM FACIEI, 228	vault, without depression, 225
PEDIS, 246	compound, with depres-
- PATELLE, 246	sion, 227
- PROCESSUS FEMORIS MAJORIS, 246	incised, 227
- SPONTANEA SPINÆ, 182	of inner table only, 227
— — ossium, 176	of outer table only, 227
- SURÆ, 246	penetrating, 227
- SURCULARIA SIVE OSSIS FLEXURA, 244, 246	punctured, 227
- TARSI, 246	simple, with depression,
- TIBLE, 246	225
Fracture, see Mechanical affections, (3),	simple, without depression,
219	225
- of carpus, metacarpus, and phalanges,	spine, with displacement, 237
243	without displacement, 237
cartilages of the larynx, 233	compound, with injury to cord. 237
— — cervix femoris, 245	with injury to spinal nerves, 237
— — — — Extracapsular, 247	without injury to cord, 237
— — — Intracapsular, 247	simple, with compression of the
— — clavicle, 243	cord, 237
— — facial bones, 229	- (Spontaneous), of bones, 177
— — femur, 245	— of the sternum, 235
— — fibula, 247	— — tarsus, 247
foot, of the bones, 247	— — tibia, 247
forearm, of the bones, 243	— — trochanter major, 247
humerus, 243	— — ulna, 243
- hyoid bone, 231	Fractures of the lower extremity, Greenstick,
— — leg, both bones, 247	247
— — metacarpus, 243	— upper extremity, Greenstick, 245
— — metatarsus, 247 — — patella, 247	Frambæsia, see Yaws, (197), 17 (No. 70)
- pelvis, and dislocation, 243	Frænum of tongue, division of, Operation, 257
phalanges of the fingers, 243	Freckles, 193 Friction-burn, see Abrasion, 217
- $ -$ of toes, 247	FRIGORIS ACTIO, 216
— — ribs (including costal cartilages), with	- EFFECTUS, 12, 214
injury to the lung, 235	Frost-bite, 193, 215, 217, 223
with injury to heart or	FULMINIS ICTUS, 214
pericardium, 235	Functional disorders, (5)
without injury to the	- and symptomatic disorders of the Female
lung, 235	organs of generation, 157
— — radius, 243	Fungi, Parasitic, 290
— — scapula, 243	- Poisonous, 207
skull, of the base, 227	FUNGI VENENOSI, 206
vault, 225	Fungus or Hernia cerebri, 227

EXPLANATIONS.—The names for common use are printed in Egyptian type, Latin names proper in ROMAN SMALL CAPITALS, and Synonyms, which are not to be employed in the registration of diseases, in *Italics*. The figures refer to the page where the disease is to be met with; the figures without brackets indicating where the disease should be registered; and the figures within brackets where the disease is entered for the sake of classification only, and not for registration.

)

FUN FUNGUS TESTICULI, vide TESTICULORUM PRO-CIDENTIA TUBULORUM, 140 Fungus testis, see Protrusion of tubuli, 141 Fungus testis, Operation for, 273 FUNICULI SEMINALIS ABSCESSUS, 138 - - MORBI, 138 - - HÆMATOCELE DIFFUSA, 242 - - INFLAMMATIO, 138 – — NEURALGIA, (140), 28 FURUNCULUS, (188), 194 - DELHINUS, 196 Fusible calculus, 133 Fusiform aneurysm, 73 Gadfly, Larva of the, see Estrus hominis, Parasite, 287 Galactorrhicea, 173 Galeodes araneoides, Parasite, 289 Gall-bladder absent, Malformation, 15, 295 Gall-bladder and hepatic ducts, Dilatation of, 115 - - - Diseases of, 115 – — — Inflammation of, 115 — — — — Injuries of, (117), 13 — — — Malformations of, (117) 15, 295 - -- -- Malignant New Growth of, (115), 15 ---- Non-malignant New Growth of, (115), 15 — — — — Obliteration of, 115 _ _ _ 0bstruction of, 117 ----- Parasitic disease of, (117), 11, 284 — — — Perforation of, 115 _ _ _ _ Stricture of, 115 - - - Ulceration of, 115 Gallstones, 117 Galvano-puncture of aneurysm, 261 — — fluid tumours, 251 - - hydatid cyst, 251 Gamasus, Species of, Parasite, 290 Gamboge, Poison, 205 GAMBOGIA, Venenum, 204 Ganglion, (307), 187 - Diffused palmar, 187 **GANGLION PALMARE DIFFUSUM**, 186 — тимов, (306), 186 GANGRÆNA, (2) - ALVEOLORUM, 92 - COLIS, 136 - CUTIS, 194

GEN GANGRÆNA GINGIVARUM, 92 MEDULLÆ DENTIUM, 90 - MUSCULORUM, 182 - ORIS, 88 - PULMONUM, 82 -- SENILIS, 194 - UTERI, 148 -- VULVÆ, 154 Gangrene, (3) - Hospital, 9 (No. 25) - of the alveoli, 93 - - dental pulp, 91 - - gums, 93 - - lung, 83 — — muscles, 183 - - penis, 137 - Senile, 195 — of the skin, 195 — — uterus, 149 — — vulva, 155 Gangrenous stomatitis, see Noma, 89 Gases, Poisonous, 209 — — Asphyxia from, (215), 209 GASTRENCHYTA ADHIBITA, Opus chirurgicum, 264 Gastric Fever, 7 (No. 17) - fistula, 103 Gastritis, see Inflammation of the stomach, 103 Gastrodynia, 105 GASTROSTOMIA, Opus chirurgicum, 264 Gastrostomy, Operation, 265 GASTROTOMIA, Opus chirurgicum, 264 Gastrotomy, Operation, 265 Gelatinous tumour, see Myxoma, 309 Gelsemium, Poison, 205 General anæsthesia, 27 - hyperæsthesia, 29 **GENERAL INJURIES**, 215 GENERAL DISEASES (A), 5 GENERAL DISEASES (B), 11 General paralysis of the insane, 31 Generation, Female organs of, Affections of, connected with parturition, 161 - - - consequent on parturition, 167 — — — Diseases of, 143 - - Disorders of, connected with pregnancy, 159 - - Functional disorders of the, 157 - - Malformations of, (145, 151, 153, 155), 15, 297

Male organs of, Diseases of, 135

2 A 2

•	,
GEN	GLA
Generation, Male organs of, Malformations	GLANDULE LYMPHATICE IN CASEUM CONVERSE
of, (135, 139, 143), 15, 297	(SCROFULA), (122), 14
Generative Organs, Male, Operations on, 271	
Female, Operations on, 273	- PROSTATÆ ABSCESSUS, 136
GENERATIVE SYSTEM, DISEASES OF, 135	— — AMPLIFICATIO CHRONICA, 136
GENITALIA MUTILATA, 242	— — атворніа, 136
GENITALIUM MORBI, 134	
GENITALIUM MULIEBRIUM ACTIONUM NATURALIUM	— — Cystis, 136
VITIA, ITEM VITIA SYMPTOMATICA, 156	— — нуректворніл, 136
- DEFORMITATES INGENITÆ, (144, 150, 152,	INFLAMMATIO, 136
154), 14, 296	— — — асита, 136
MORBI, 142	CHRONICA SIVE LONGA, 136
- VIRILIUM DEFORMITATES INGENITÆ, (134,	— — могві, 136
138, 142), 14, 296	- SUBMAXILLARIS ABLATIO, Opus chirurgicum,
— — Morbi, 134	258
Genitals, Mutilation of, 243	— тнумі могві, 122
Genu valgum, see Knock-knee, 181	HYPERTROPHIA, 122
Genu varum, see Bow-leg, 181	
GENUA ARCUATA, 180	
- INTRORSUM FLEXA, 180	- VULNUS, 220
German Measles, 5 (No. 5)	Glandular tumour, see Adenoma, 311
Gestation, Extra-uterine, 161	GLANDULARUM LYMPHATICARUM ATROPHIA, 120
GINGIVA CÆRULEA, VIDE PLUMBUM VENENUM, 198	— — НУРЕВТВОРНІА, 120
GINGIVARUM DURITIES, 92	— — MORBI, 120
— моrbi, 90	SUPPURATIO, 120
Gland, Lacrymal, Affections of, 51	- LYMPHATICARUM MORBIDARUM ABLATIO, OPUS
- Prostate, Diseases of (for their subdivision,	chirurgicum, 266
see Prostate Gland), 137	- SALIVOSARUM ABSCESSUS, 98
Glanders, (213), (313), 11	— — cystis, 98
Glands, Lymph-, Atrophy of, 121	— — INFLAMMATIO, 98
Contusion of, 221	— — MORBI, 98
Hypertrophy of, 121	- SECERNENTIUM DUCTUUM VULNUS AUT
Inflammation of, 121	DIRUPTIO, 220
— — Syphilis of, (123), 9, 313	ET VISCERUM LÆSIONES, 220
Suppuration of, 121	contusio, 220
	CORPORA ADVENTITIA IN DUCTIBUS
Glands, Lymph-, Scrofula of, see Caseation of,	INFIXA, 220
(123), 15	DIRUPTIO ET LACERATIO, 220
Glands, Salivary, Diseases of (for their sub-	
division, see Salivary Glands), 99, 101	Glass, Pounded, Poison, 211
- Secreting, and Viscera, Injuries of, (their	Glaucoma, Note, 43
varieties), 221	- Hæmorrhagic, 43
GLANDULÆ LACRYMALIS MORBI, 50	- Inflammatory, and varieties, 43
- LYMPHATICÆ CONTUSIO, 220	- Secondary, 43

EXPLANATIONS.—The names for common use are printed in Egyptian type, Latin names proper in ROMAN SMALL CAPITALS, and Synonyms, which are not to be employed in the registration of diseases, in *Italics*. The figures refer to the page where the disease is to be met with; the figures without brackets indicating where the disease should be registered; and the figures within brackets where the disease is entered for the sake of classification only, and not for registration.

GLA

Glaucoma, Simple, 43 **Gleet**, 135 Glioma, Tumour, 311 Globe of the eye, Affections of, the various, 47, 49 - - Dislocation of, 231 Globe of the eye, Ruptured, see Contusion of the eye, with rupture of the sclerotic, 229 GLOBI (OCULI) CONTRACTIO, 46 --- MORBI, 46 - NEURALGIA, 50 GLOBULORUM PLUMBEORUM ABLATIO, 250 Glomerular nephritis, see Acute nephritis, 127 Glossina morsitans, Parasite, 288 Glossitis, 97 GLOTTIDIS GEDEMA, 78 - SPASMUS, 80 Glottis, Œdema of, 79 Spasm of, 81 Glottis, Spasm of, as a synonym of Laryngismus stridulus, 27 Glycosuria, (128), 17 persistent, 17 (No. 78) Goître, 125 - cystic, 125 — exophthalmic, (59), (71), 125 - fibrous, 125 - gelatinous, 125 - parenchymatous, 125 - vascular, 125 Gonorrhœa, (135, 149, 151, 155), 11 - in the Female, (149, 151, 155), 11 - - Male, (135), 11 — of the uterus (149), 11 - - vagina, (151), 11 — — vulva, (155), 11 GONORRHEA FEMINARUM, (148, 150, 154), 10 - MARIUM, (134), 10 - MUCOSA, 10, 134 - UTERI, (148), 10 - VULVÆ, (154), 10 Gonorrhœal arthritis, (179), 11 - inflammation of vagina, (151), 11 — iritis, (39), 11 – ophthalmia, (33), 11 Gonorrhœal rheumatism, see G. arthritis, (179). 11 Gout, 15 Gouty deposit in the auricle, (59), 15 - — — bones (177), 15 – — joints, (179), 15

GUM

Gouty inflammation of joints, (179), 15 – iritis, (39), 15 Gouty kidney, see Granular Kidney, 15, 127 - synovitis, see Gouty inflammation of joints, (179), 15 Grain, Poisonous, 207 GRANA VENENOSA, 206 Granular inflammation of the uterus, 149 kidney, see Bright's disease, 127 Granulation tumours, 311 Gravedo see Nasal Catarrh, 63 Graves's Disease, see Exophthalmic Goitre, (59, 71), 125 GRAVESII MORBUS, (58, 70), 124 Green sickness, (159), 17 (No. 74) Greenstick fracture of upper extremity, 245 - — — lower extremity, 247 Grey degeneration of the Nervous System, see Sclerosis, 23 Grey matter of the spinal cord, Sclerosis of the anterior cornua of, 23 - lateral columns of, 23 – — posterior columns of, 23 - tubercle, 315 - inflammatory, 315 — retrograde and cicatricial, 315 - simple, 313 — ulcerative and destructive, 315 Grinders' Asthma, 85 Growth, New, Malignant, 15 - Non-malignant, 15 Guinea worm, Parasite, see Filaria Medinensis, 286 Gum-boil (Parulis), see Abscess of Dental Periosteum, etc., 93 Gumma, see Granulation tumour, (313), 9 Gummatous Syphilis, 313 Gums, Atrophy of, 93 — Blue, from lead, (95), 199 — Diseases of, 91, 93 - Hypertrophy of, 93 - Induration of, 93 - Inflammation of, 93 — — exanthematous, (93), 5, 7 --- Mercurial, (93), 199 --- Phosphoric, (93), 201 — — rheumatic, (93), 15 — — scorbutic, (93), 13 — — syphilitic, (93), 9, 313 - Non-malignant New Growth of, (95), 15

Polypus of, (95), 15, 309

(358)

GUM	HAN
Gums, Syphilis of, (95), 9, 313	Hæmorrhage of lung, 83
- Ulceration of, 93	- Nervous System, 19
Gunshot wound, see Wound, 217	- Operations for, 261
GUSTUS PERDITUS AUT DEPRAVATUS, 96	- of orbit, 57
Gutta rosea, 191	— — ovary, 143
	- during parturition, 165
	- pregnancy, 159
Hæmenteria Ghiliana, Parasite, 290	- post partum, 167
- Mexicana, Parasite, 290	- from the rectum, 109
- Officinalis, Parasite, 290	- of retina, 45
Hæmatinuria, Paroxysmal, see Intermittent	- Spinal, 19
hæmaturia, 131	- of stomach, 103
Hæmatocele of tunica vaginalis, 141	uterus, 117 vitreous, 47
- diffused, of cord, 243	
- periuterine or pelvic, 147	— — vulva, 153
H.EMATOCELE EXTRA PERITON.EUM, 146	HÆMORBHAGIA, (2)
- INTRA PERITONÆUM, 146	- CHOROIDIS, 40
Hæmatoma, Tumour, (307)	- CORPORIS VITREI, 46
— of the auricle, (307), 59	- E RECTO INTESTINO, 108
eyelid, (307), 55	- GRAVIDARUM, 158
— — pinna, see Contusion of Pinna, (307), 231	- INTESTINALIS, 104
HÆMATOMA PALPEBRARUM, (306), 54	- IRIDIS, 38
- TUMOR, (306)	- NERVORUM APPARATUS, 18
Hæmatometra, see Distension of uterus with	— оулги, 142
blood, 151	- PARTURIENTIUM, 164
HÆMATOPOTA PLUVIALIS, Parasite, 288	- POST PARTUM, 166
Hæmatosalpinx, 145	PUERPERARUM, 158
Hæmaturia and varieties, 131	- PULMONALIS, 82
HÆMATURIA INTERMITTENS, 130	- RETINÆ, 44
- PAROXYSMALIS, vide HÆMATURIA INTER-	- SPINALIS, 18
MITTENS, 130	- TELÆ CONNEXIVÆ, 188
- RENALIS, 130	- UTERINA, 156
Hæmopericardium, 67	IN PARTURIENTIBUS, 164
Hæmophilia, 17	- VENTRICULI, 102
Hæmopis sanguisuga, Parasite, 290	- VULVÆ, 152
Hæmoptysis, 83	HÆMORRHOÏDES, 110
Hæmorrhage, (3)	Hæmorrhoids, External, see Piles, 111
- of bladder, 131	— Internal, 111
— Cerebral, 19	- Operation for, 267
- of choroid, 41	Hand, Club-, 187
- of the connective tissue, 189	Hands and feet articulated to scapulæ and
- into the globe of the eye, with contusion, 229	pelvis, Malformation, 15, 297
— Intestinal, 105	Hanged persons, Resuscitation of, Operation,
— of iris, 39	283
	the second s

EXPLANATIONS .- The names for common use are printed in Egyptian type, Latin names proper in ROMAN SMALL CAPITALS, and Synonyms, which are not to be employed in the registration of diseases, in Italics. The figures refer to the page where the disease is to be met with ; the figures without brackets indicating where the disease should be registered ; and the figures within brackets where the disease is entered for the sake of classification only, and not for registration.

HAR

Hard Cataract, 45 - Chancre, see Primary Syphilis, 9 Hard palate, Fissure of, see Cleft palate, Malformation, (99), 15, 299 Hare-lip, Malformation, (89), 15, 299 - Operation for, 259 Harvest-bug, Parasite, 290 Hay asthma, 77 - fever, see Hay-asthma, 77 Head, absent or rudimentary, Malformation, 15, 297 - raising depressed bone from, Operation, 257 by trephining, Operation, 257 Head and face, Injuries of, 225 **Operations on**, 257 Heart, Abscess of, 69 absent, Malformation, 15, 293 - and its membranes, Diseases of, 67 - Aneurysm of, 71 - Aortic aperture of, obstructed or imperfect, Malformation, (75), 15, 295 Atrophy of, 69 - Cavities of, deficient in number, Malformation, (71), 15, 293 - Clots in, 69 - Degeneration of, and its varieties, 69 - Dilatation of, 71 - Diseases of muscular structure of, 69 - valves of, 67 - Ectopia of, Malformation, (71), 15, 303 - Excessive growth of fat on, 71 - Fatty degeneration of, 69 Fibroid degeneration of, 69 - Hernia or Ectopia of, Malformation, 15, 303 - Hypertrophy of, 69 - Inflammation of, 69 Injuries of, (71), 13, 235, 237 - Irregularity of the action of the, 71 - Left auriculo-ventricular aperture of, obstructed, Malformation, (295), 15, 69 - Malformations of, (71), 15, 293, 295 - Malignant New Growth of, (69), 15 - Non-malignant New Growth of, (69), 15 Palpitation of, 71 - Parasitic disease of, (71), 11 - Pulmonic aperture of, obstructed, Malformation, (69), 15, 295 - Right auriculo-ventricular aperture of, obstructed, Malformation, (69), 15, 295 - Rupture of, 71

HEP

Heart, Rupture of, from injury without wound or fracture, (71), 237

- Septa of, incomplete, Malformation, (71), 15, 293
- septum, Auricular, incomplete, Malformation, (71), 15, 293
- Ventricular, incomplete, Malformation, (71), 15, 293
- Syphilis of, (69), 9, 313
- Tubercle of, (69), 15, 315
- Valves, disease of, 67
- Valves of, imperfect, Malformation, (69), 15, 295
- — supernumerary, Malformation, (69), 15, 303
- Wound of, 235

Heat-apoplexy, see Heat-stroke, (25), 13, 215

Heat, Effects of, 13

- Heat-stroke, (25), 13, 215
- Hellebore, Black, Poison, 203
- White, Poison, 207
- Helleborus Niger, Venenum, 202
- **HELOPHILUS PENDULUS**, Parasite, 288
- Hemeralopia, see Day-blindness, 49
- Hemianæsthesia, 27
- Hemianopsia, see Hemiopia, 51
- Hemichorea, 29 (No. 123)
- HEMICRANIA, 28
- Hemiopia, 51
- Hemiparaplegia, 25
- Hemiplegia, 25
- Hemlock, Poison, 205
- Hemlock dropwort, Poison, 205
- Hemp, Indian, Poison, 205
- Henbane, Poison, 205
- Hepatic ducts and gall-bladder, Diseases of, 115
- _ -- - Gallstones in, 117
- — — Inflammation of, 115
 - _ _ Injuries of, (117), 13, 239
- — — Malformations of, (117), 15, 295
- — — Malignant New Growth of, (115 15
- — Non-malignant New Growth of, (115), 15
- _ _ Obliteration of, 115
- ____ Obstruction of, 117
- — Parasitic disease of, (117), 11, 284
- - Perforation of, 115
- ____ Stricture of, 115
- - - Ulceration of, 115

HEP	HER
Hepatitis, 113	Hernia, Obturator, 107
Hernia (of intestines), 107	- Omental, (107), 119
Hernia, Abdominal, see H. or ectopia of the	- Operations for, 265
intestine through the abdominal walls,	- (or ectopia) of the ovary, 145; Malforma-
Malformation, (109), 15, 303	tion, (145), 15, 305
Hernia of the bladder, 131	- Perineal, 107
- (or ectopia) of the brain, Malformation,	- Radical cure of, 265
(25), 15, 303	- Reducible, 107
- cerebri (from injury), 227	- of the stomach, 103
- (or ectopia) through the diaphragm, Mal-	- Strangulated, 107
formation, (109), 15, 303	- Operation for, 265
Hernia, Diaphragmatic, 107 :Malformation,	with opening sac, 265
see Hernia or ectopia of the intestines	with opening sac, 265
through the diaphragm, (109), 15, 303	- Testis, see Protrusion of tubuli, 141
- Epigastric, 107	- Umbilical, 107
- of the Fallopian tube, 147	- Umbilical, see Hernia or ectopia of intes-
- Femoral, 107	tines through the umbilicus, Malformation,
- (or ectopia) of the heart, Malformation,	(109), 15, 303
(71), 15 , 303	- of the uterus, 149
- Inflamed, 107	- — — in pregnancy, 159
- Inguinal, 107	- of the vagina, see Prolapse of, 153
- Congenital, 107	- vaginal, 107
— — Direct, 107	- vaginal, 107 - ventral, 107
— — Incomplete, 107	Hernia abdominalis, v. H. INTESTINORUM PER
— — Infantile, 107	ABDOMEN, Deformitas ingenita, (108), 14,
— — Oblique, 107	302
Scrotal, 107	HERNIA DIAPHRAGMATICA, 106; Deformitas
- of the intestines, 107	ingenita, (108), 14, 302
- (or ectopia) of the intestines, Malforma-	EPIGASTRICA, 106
tion, (109), 15, 303	- FEMORALIS, 106
- $ -$ through the abdominal	- IN INTEGRUM RESTITUTIO, Opus chirurgicum,
walls, Malformation, (109), 15, 303	264
	- INFLAMMATA, 106
Malformation, (109), 15, 303	- INGUINALIS, 106
through the umbilicus,	IMPERFECTA, 106
Malformation, (109), 15, 303	- INFANTILIS, 106
- Irreducible, 107	
- Ischiatic, 107	— — INGENITA, 106 — — OBLIQUA, 106
- (or ectopia) of the kidney, Malformation,	— — RECTA, 106
(129), 15, 303	SCROTALIS SIVE LABIALIS, 106
- Lumbar, 107	
- (or ectopia) of the lungs, Malformation,	- ISCHIADICA, 106 - LUMBARIS, 106
(85), 15, 303	- OBSTRUCTA, 106
- Obstructed, 107	- OBJURATORIA, 100
	1

EXPLANATIONS.—The names for common use are printed in Egyptian type, Latin names proper in ROMAN SMALL CAPITALS, and Synonyms, which are not to be employed in the registration of diseases, in *Italics*. The figures refer to the page where the disease is to be met with; the figures without brackets indicating where the disease should be registered; and the figures within brackets where the disease is entered for the sake of classification only, and not for registration.

HER

HERNIA OMENTALIS, (106), 118 - OVARII, 144; Deformitas ingenita, (144), 14, 304 - PERINEALIS, 106 - REPONENDI PATIENS, 106 - - NON PATIENS, 106 - STRANGULATA, 106 Hernia testiculi, vide TESTICULORUM PROCI-DENTIA TUBULORUM, 140 HERNIA TUBÆ FALLOPIANÆ, 146 - UMBILICARIS, 106 Hernia umbilicaris, vide H. INTESTINORUM PER UMBILICUM, Deformitas ingenita, (108), 14, 302 HERNIA UTERI, 148 - UTERI IN GRAVIDIS, 158 - VAGINALIS, 106 - VENTRALIS, 106 - VENTRICULI, 102 - VESICÆ, 130 - SIVE ECTOPIA CEREBRI, Deformitas ingenita, (24), 14, 302 - - CORDIS, Deformitas ingenita (70), 14, 302 - - INTESTINORUM, Deformitas ingenita, (108), 14, 302 - - PER ABDOMEN, Deformitas ingenita, (108), 14, 302 - - PER SEPTUM TRANSVERSUM, Deformitas ingenita, (108), 14, 302 - - - UMBILICUM, Deformitas ingenita, (108), 14, 302 - - PULMONUM, Deformitas ingenita, (84) 14, 302 Hernial sacs, Adhesion of, 109 - Diseases of, 109 - Dropsy of, 109 — — Inflammation of, 109 - - Laceration of, 109 — — Suppuration of, 109 Herpes, 191 - facialis, 191 preputialis, (137), 191 Herpes zoster, see Zona, 191 Hexathyridium pinguicola, Parasite, 285 - venarum, Parasite 285 Hip, Dislocation of femur at, 247 Histrionic Spasm of Muscle, 27 HODGKINH MORBUS, 122 (No. 531) Hodgkins's Disease, see Lymphadenoma, 123

Honeycombed teeth, 95

HYD

Hordeolium, see Stye, 55 HORDEOLUS, 54 Horn, 195 Horse-pox, 11 Horse-shoe Kidney, Malformation, (129), 15, 301 Hospital gangrene, 9 (No. 25) Housemaid's knee, see Inflamed bursa (patellæ), 187 HUMAN PARASITES, 284 HUMERI FRACTURA, 242 - LUXATIO, 244 Humerus, Dislocation of, 245 Fracture of, 243 Hyalitis, 47 Hydatid Cyst of Liver, Operation for, 267 Operation for removal of, 251 Hydatids of the Tænia, see Cysticercus and Echinococcus, Parasites, 285, 286 Hydatids of Uterus. Term no longer used HYDATIS JECORIS, (114), 286 HYDRARGYRUS, Venenum, 198 Hydrocele, Congenital, 15, 141, 297 - Encysted, 141 Infantile, 141 - of the Spermatic cord, 139 ____ Diffused, 139 ____ Encysted, 139 - Tunica vaginalis and its varieties, 141 - Radical cure of, Operation, 273 - Tapping of, Operation, 273 HYDROCELE FUNICULI SEMINALIS, 138 - INGENITA, 14, 140, 296 Hydrocephalus, Acute, see Tubercular meningitis, (21), 15, 315 Hydrocephalus, Chronic, 19 - - Acquired, 19 - - Congenital, 19 HYDROCEPHALUS ACUTUS, vide MENINGITIS TUBERCULOSA, (20), 14, 314 -- CHRONICUS SIVE LONGUS, 18 - ACTIONIS MORBIDÆ EFFECTUS, SIVE ACQUISITUS, 18 - - - INGENITUS, 18 Hydrochloric acid, Poison, 201 - Gaseous poison, 209 Hydrocyanic Acid, Poison, 203 Hydrofluoric Acid, 201 - Gaseous poison, 209

Hydrogen, Arseniuretted, Poison, 209

(

HYD	НУР
Hydrogen, Sulphuretted, Poison, 211	Hyperæsthesia, 29
HYDROGENII ARSENIURETUM, Venenum, 208	- of the female breast, (173), 29
- SULPHURETUM, Venenum, 210	- General, 29
Hydrometra, see Distension of the Uterus	- of the larynx, 81
with secretion, 151	- Local, 29
Hydropericardium, 67	Hyperidrosis, 197
Hydronephrosis, 129	Hypermetropia, 49
	Hyperostosis, see Osteoma, 309
- Operation for, 269	
Hydrophobia, (29, 211), 11 Hydrophthalmon antonion 27	Hypertrophia, (2)
Hydrophthalmos anterior, 37	- ALVEOLORUM, 92
Hydrophthalmus Anterior, 36	- ARTERIARUM, 72
Hydrops articuli, see Dropsy of Joints, 177	- CAPSULARUM SUPRARENALIUM, 124
Hydrops, (2)	- CEREBRI, 18
- AMNII, 158	- CORDIS, 68
- ARTICULORUM, 176	- CORPORIS THYROIDES, 122
- NERVORUM APPARATUS, 18	- GINGIVARUM, 92
- RENUM, 128	- GLANDULE PROSTATE, vide AMPLIFICATIO
- SUBRETINALIS, vide SEPARATIO RETINE, 44	CHRONICA, 136
- TUBÆ FALLOPIANÆ, 144	— — тнумі, 122
- VELAMENTORUM HERNIARUM, 108	- GLANDULARUM LYMPHATICARUM, 120
HYDRORRHACHIS INTERNA, 18	- JECORIS, 112
Hydrorrhœa, in pregnancy, 159	- LIENIS, 118
HYDRORRHGEA UTERI, 158	- LINGUÆ, 96
Hydrosalpinx, see Dropsy of the Fallopian	- MAMMÆ MULIEBRIS, 170
tube, 145	- MAMMILLÆ VIRILIS, 172
Hydrothorax, 87	- MEMBRANÆ MUCOSÆ NASI, 62
Hygroma, Tumour, 307	- MUSCULORUM, 182
- proliferating, of bursæ mucosæ, 307	- NASI, 62
Hymen, Imperforate, Malformation, (153), 15,	- NERVORUM APPARATUS, 18
297	- OSSIUM, 174
- removal of remains of, Operation, 275	— — FACIEI, 90
Hyoid bone, Dislocation of, 233	- OVARII, 142
Fracture of, 231	- RENUM, 126
HYOSCYAMINA, Venenum, 204	- UTERI, 146
Hyoscyamus, Poison, 205	VESIC.E, 130
Hyperæmia, (3)	- VULVÆ, 152
- Active, (3)	Hypertrophy, (3)
- Passive, (3)	- of alveoli of teeth, 93
- of Conjunctiva, 33	arteries, 73
Female breast, 171	bladder, 131
Hyperæmia tunicæ conjunctivæ, 32	bones, 175
Hyperæsthesia generalis, 28	
- LOCALIS, 28	brain, 19
- MAMMÆ MULIEBRIS, (172), 28	— — breast, female, 171
, (1, 2), 20	

EXPLANATIONS .- The names for common use are printed in Egyptian type, Latin names proper in ROMAN SMALL CAPITALS, and Synonyms, which are not to be employed in the registration of diseases, in Italics. The figures refer to the page where the disease is to be met with ; the figures without brackets indicating where the disease should be registered ; and the figures within brackets where the disease is entered for the sake of classification only, and not for registration.

362)

HYP

Hypertrophy of gums, 93 - - heart, 69 - - left side of the, 69 - - right side of, 69 - kidney, 127 — — liver, 113 — lymph-glands, 121 — male breast, 173 - - mucous membrane of the nose, 63 - - muscles, 183 — — Nervous System, 19 - - nose, 63 - - ovary, 143 — periosteum of the jaws, 93 - prostate gland, 137 - - spleen, 119 - - suprarenal capsules, 125 — — thymus, 123 - - thyroid body, 123 - - tongue, 97 — — tonsils, 97 — uterus, 147 - - vulva, 153 Hypochondriasis, 29 Hypopyon, Note, 43 Hypospadias, Operation for, 271 Hypospadic fissure of the urethra, Malformation, (135), 15, 299 Hysteralgia during pregnancy, 159 Hysteria, 29 Hystero-epilepsy, 29 (No. 124)

Ichthyosis, 193 - linguæ, see Leucoplacia, 97 ICTERUS GRAVIS, vide JECORIS ATROPHIA ACUTA, 112 Icterus, see Jaundice, 115 ICTUS ELECTRICUS, 214 Idiopathic anæmia, 17 Idiotcy, 31 ILEUS, vide VOLVULUS, 106 Iliac and pelvic abscesses following parturition, 169 ILIORUM ET PELVIS ABSCESSUS, 168 Imbecility, acquired, 31 (No. 131) – congenital, 31 (No. 132) Immaturity at birth, 15 Impacted calculus in the male urethra, 135 Impaction, see Plugging, Mechanical affections, (3)

INF

Impaction of teeth, 95 foreign bodies in ducts, 221 IMPEDIMENTA CORPOREA PARTUI OESTANTIA, 160 IMPERFECTA EXPLICATIO PULMONIS, vide ATELEC-TASIS, 84 Imperforate anus, Operation for, 267 - hymen, Malformation, (153), 15, 297 Impetigo, 191 Impotence, 143 IN CAPITE LÆSIONES, 224 - FACIE ET IN ORE LÆSIONES, 226 - - CONTUSIO, 226 — — VULNUS, 226 - MEMBRIS INFERIORIBUS LÆSIONES, 244 - - SUPERIORIBUS LÆSIONES, 242 - OCULO LÆSIONES, 228 - ORBITA EMPHYSEMA, 56 - - HÆMORRHAGIA, 56 Inanition. Return under cause, see p. 13, No. 50, etc. Incised wound, see Wound, 217 Incision of joints, Operation, 279 - for stricture of the rectum, Operation, 265 INCOMMODA E CORPORUM IRRITANTIUM AUT MECHANICE AUT CHEMICE AUT ALITER NOXIO-RUM INHALATIONE, 84 Incomplete inguinal hernia, 107 Incontinence of urine, 133 INCONTINENTIA URINÆ, 132 Indian hemp, Poison, 205 - tobacco, Poison, 205 Indigestion, see Dyspepsia, 105 INDIGI SULPHAS, Venenum, 200 Induction of labour, Obstetric operation for, 277 Induration of the gums, 93 - and enlargement of the Spleen from ague, 119 Infantile convulsions, 27 - inguinal hernia, 107 Infantile paralysis, see Myelitis of anterior cornua, 21 - remittent fever, see Enteric fever, Note 7 Infarct, see Embolism, 85, 121, 129 Inflamed bursa, 187 - hernia, 107 INFLAMMATIO, (2) - ALVEOLORUM, 92 - AURICULÆ, 58

- ARTICULORUM, 176

INFLAMMATIO CÆCI INTESTINI, vide Typhlitis, 104

INF

- CELLULARUM MASTOIDEARUM, 60

- CEREBRI, 20

- - ET EJUS MEMBRANARUM, 20
- - ET MEDULLÆ SPINALIS MEMBRANARUM, 20
- - MEMBRANARUM, 20
- COLIS, 136
- CORPORIS THYROIDIS, 124
- DUCTUUM JECORIS ET VESICULÆ FELLIS, 114
- DURÆ MATRIS, 20
- FORAMINIS AURIS, 58
- FUNICULI SEMINALIS, 138
- GINGIVARUM, 92
- GLANDULÆ LACRYMALIS, 50
- - PROSTATÆ, 136
- GLANDULARUM LYMPHATICARUM, 120
- - SALIVOSARUM, 98
- INTESTINORUM, 104
- ITINERIS URINÆ VIRILIS, 134
- JECORIS, 112
- LARYNGIS, 78
- LIGAMENTORUM UTERI, 146
- LINGUÆ, 96
- MAMMÆ MULIEBRIS, 170
- MAMMARUM IN PUERPERIS, (168), 170
- MAMMILLÆ VIRILIS, 172
- MEMBRANÆ TYMPANI, 60
- MUSCULORUM, 182
- NASI, 62
- NERVI OPTICI, 42
- NERVORUM APPARATUS, 20
 OSSICULORUM AUDITUS, 60
- OSSIUM, 174
- OVARII, 142
- PASSIVA CONJUNCTIVÆ, 32
- PERICARDII, 66
- PLE MATRIS ET MEMBRANÆ ARACHNOIDIS, 20
- SUBSTANTIÆ MUSCULARIS CORDIS, 68
- SYNOVIALIS PODAGRICA, (178), 14
- TELÆ CONNEXIVÆ, 188
- TENDINUM, 184
- TESTICULORUM, 140
- TUBÆ EUSTACHIANÆ, 60

INF Inflammatio tubæ Fallopianæ, 144 — tunicæ conjunctivæ, 32 — — scleroticæ, 36 — — vaginalis, 140 — tympani, 60

- UTERI, 148
 CATARRHALIS, 148
- - GRANULOSA, 148
- VAGINÆ, 150
- VASORUM LYMPHIFERORUM, 120
- VELAMENTORUM HERNIARUM, 108
- VENÆ PORTARUM, 114
- VENTRICULI, 102
- VESICÆ, 130
- VULVÆ, 152
- Inflammation, (3)
- of the alveoli, 93
- - arachnoid, 21
- - auricle, 59
- - bladder, 131
- - bones, 175
- hada G. Tarak
- — brain. Syn., Encephalitis, 21
- — and its membranes. Syn., Meningoencephalitis, 21
- - breast, female, 171
- — — conseq. on parturition, (169), 171
 — cerebral membranes. Syn., Menin-
- gitis, 21 — Chronic interstitial, of brain or cord, see
- Sclerosis, 23
- of the connective tissue, 189
- - dental periosteum, 93
- - dental pulp, 91
- dura mater. Syn., Pachymeningitis, 21
- — external meatus of the ear, 59
- gall-bladder, 115
- - glans penis, 137
- Gouty, of joints, (179), 15
- Granular, of the cervix of the uterus, 149
- of the gums, 93
- — heart, 69
- - hepatic ducts, 115

EXPLANATIONS.—The names for common use are printed in Egyptian type, Latin names proper in ROMAN SMALL CAPITALS, and Synonyms, which are not to be employed in the registration of diseases, in *Italics*. The figures refer to the page where the disease is to be met with ; the figures without brackets indicating where the disease should be registered ; and the figures within brackets where the disease is entered for the sake of classification only, and not for registration.

INF Inflammation of hernial sac, 109 — — intestines, and its varieties, 105 - - joints, 177 - - larynx, 79 — ligaments of uterus, 147 – — liver, 113 - - lungs, see Pneumonia, 83 - - - chronic interstitial, see Cirrhosis of lungs, 83 - Iymph-glands, 121 — — — vessels, 121 — — male breast, 173 - - membrana tympani, 61 - membranes of the brain and spinal cord. Syn., Cerebro-spinal Meningitis, 21 - Mercurial, of dental periosteum, (93), 199 - of the muscles, 183 — — nose, 63 - - optic nerve, 43 - - ovary, 143 - penis, 137 - pia mater and arachnoid, 21 - Phosphoric, of the alveoli, (93), 201 - of the prostate gland, 137 - Rheumatic, of the dental periosteum, (93), 15 - of the salivary glands, 99 — — spermatic cord, 139 - - spinal cord and its membranes. Syn., Meningo-myelitis, 21 - - stomach, and its varieties, 103 — — tendons, 185 — — testicle, 141 - - thyroid gland, 125 - - tongue, 97 — — tunica vaginalis, 141 — — tympanum, 61 — — uterine ligaments, 147 — — uterus, 149 - - - Granular, 149 - - vagina, 151 — — vena portæ, 115 - - vulva, Note, 155 Inflammatory and Exudative Syphilis, 313 Inflation of Eustachian tube, Operation, 255 Influenza, 7 Inguinal hernia, 107 Ingrown toe-nail, see Onychia, 195 INJECTIO HYPODERMICA, Opus chirurgicum, 282 - IN VENAS ALII PRÆTER SANGUINEM LIQUORIS, **Opus chirurgicum**, 282

INJ

Injection of bronchocele, Operation, 269 - - other fluid than blood into the veins, **Operation**, 283 fluids into uterus to arrest hæmorrhage, Obstetric operation, 279 - Subcutaneous, Operation, 283 INJECTIONES IN UTERUM AD HÆMORRHAGIAM COHIBENDAM, 278 INJURIES, LIST OF, 215 Injuries of the abdomen, 13, 239 - — alveoli and teeth, (97), 13, 229 - - anus, (111), 13, 241 — — arteries, (75), 13, 219 — — auricle, (61), 13, 231 — — back, 13, 237 — — bladder, (urinary), (133), 13, 241 — — blood-vessels, (75, 77), 13, 219 — — bones, (177), 13, 225, et seq. - brain (23), 13, 227 — — bursæ, 13, 243–245 — — cerebral nerves, (23), 13, 219 - Chemical, of the eyelids and eye, 13, 231 — of the chest, 13, 233 — — choroid, (41), 13, 229 — — conjunctiva, (35), 13, 229 — — cornea, (37), 13, 229 - - ear, (61, 63), 13, 231 INJURIES, EFFECTS OF, 13 Injuries, Effects of mechanical, 13 - of the external ear, (61), 13, 231 — eye, (35, 37, 41, 45), 13, 229 — — eyelids, (57), 13, 229 - face and mouth, 13, 227 - — gall-bladder, (117), 13, 239 - General, 215 - of the head and face, 13, 225 — heart, (71), 13, 235, 237 - - hepatic ducts and gall-bladder, (117), 13, 239 - - iris, (41), 13, 231 — — intestines, (109), 13, 239 — jaws and teeth, (97), 13, 229 - ____ joints, (181), 13, 229, 233, 237, 243, 245, 247, 249 — — kidney, (129), 13, 239 — — lacrymal apparatus, (53), 13, 231 - — — sac and duct, (53), 13, 231 — — larynx, (79), 13, 233 — — liver, (115), 13, 239 - Local, General note, 217

- of the lower extremities, 13, 245

INJ	INT
Injuries, of the lung, (85), 13, 235	Injuries of the veins, (77), 13, 221
lymphatic system, (121, 123, 125), 13, 221	
- membrana tympani, (63), 13, 231	— — — of chest, 13, 235
— — muscles, (185), 13, 223	vulva, (155), 13, 241
mucous membrane and submucous	Injury, Multiple, 13, 215
tissue, 13, 225	INOPIA LACTIS, 172
neck, exclusive of vertebral column, 13,	- RERUM NECESSARIARUM, 214
231	Inorganic poisons, Effects of, 11
nerves, (23), 13, 219	Insane, Paralysis of the, 31
nose, (65), 13, 227, 229	INSANIA, 28
œsophagus (101), 13, 233	- CLIMACTERICA, 30
— organs of generation, (135 to 155), 13, 241	- CUM MANIFESTA CEREBRI DEPRAVATIONE CON-
parts within the orbit, (59), 13, 229	JUNCTA, 30
— — pelvis, 13, 241	- EPILEPTICORUM, 30
— — penis, (137), 13, 241	- EX PLUMBO, 30, 198
pericardium, (69), 13, 235	- FEBRES, VISCERUM INFLAMMATIONES, ETC.,
— peritonæum, (119), 13, 239	SUBSEQUENS 30
pharynx and cesophagus by corrosive	- MERCURIALIS, SIVE EX HYDRARGYRO, 30, 198
substances, (101), 13, 233	- PUERPERARUM, (168), 30
pleura, (87), 13, 235	- PUBESCENTIUM, 30
— — pregnant uterus, 241	- senilis, 30
— rectum, (111), 13, 241	- TOXICA, EX ALCOHOLE, 30, 202
retina, (45), 13, 229	— — — Plumbo, 30, 198
sclerotic, (37), 13, 229	— — — PODAGRA, 14, 30
secreting glands and viscera, 13, 221	- TRAUMATICA, 30
skin and subcutaneous tissue, 13, 223	Insanity, 29
— — spermatic cord, (141), 13, 243	- associated with obvious change in the
— — spinal cord, (23), 13, 237	brain, 31
— — spine, (183), 13 , 237	- Climacteric, 31
— — spleen, (121), 13, 239	- Consecutive, from fevers, &c., 31
of Steno's duct, 13, 227	— Epileptic, 31
— — stomach, (103), 13, 239	- Mercurial, 31, 199
— — teeth, (97), 13, 229	- of puberty, 31
thoracic duct, 13, 233	- Puerperal, (169), 31
— — tendons, (187), 13, 223	- Senile, 31
— — testicle, (143), 13, 243	- Toxic, 31
— — thyroid body, (125), 13, 231	— Traumatic, 31
— — trachea and bronchi, (83), 13, 233	INSANORUM PARALYSIS GENERALIS, 30
— — tympanum, (63), 13, 231	Insecta parasitica, 287
— — upper extremities, 13, 243	Insolatio, see Sunstroke, (25), 215
— — urethra, male, (135), 13, 241	Intermediate amputation, 281
— — uterus, 13, 241	Intermittent fever, see Malarial fever, 9
— — — pregnant, 13, 241	Intermittent hæmaturia, 131
vagina, (153), 13, 241	Internal ear, Diseases of, 63

EXPLANATIONS .- The names for common use are printed in Egyptian type, Latin names proper in ROMAN SMALL CAPITALS, and Synonyms, which are not to be employed in the registration of diseases, in Italics. The figures refer to the page where the disease is to be met with ; the figures without brackets indicating where the disease should be registered ; and the figures within brackets where the disease is entered for the sake of classification only, and not for registration.

INT

Internal ear, imperfect, Malformation, (63), 15, 293

- — Malformations of, (63), 15, 293
- - Malignant New Growth of, (63), 15
- — Necrosis of, 63
- — Syphilis of, (63), 9

Internal Piles, 111

- strangulation, 107
- urethrotomy, Operation, 271

Intertrigo, 191

- INTESTINA IMPERVIA, COARCTATA, IN SACCULOS PARTITA, AUT IN VARIIS PARTIBUS INTERRUPTA, Deformitas ingenita, (108), 14, 294
- Intestines, Abscess in the subperitoneal tissue of the, 105
- Concretions in, 109
- Dilatation of, 105
- Diseases of, 105
- Diverticula of, 105
- Ectopia of, Malformation, (109), 15, 303
- Excision of portion of, Operation, 265
- Exploration of, per anum, 267
- Fistula of, 109
- Foreign bodies in, (109), 239
- Hæmorrhage of, 105
- Hernia of (for subdivision, see Hernia), 107
- Hernia or Ectopia of, Malformation, (109),
- 15, 303
- Impervious, narrowed, sacculated, diverticulate, or interrupted in various regions, Malformation, (109), 15, 295
- Inflammation of, and varieties, 105
- Injuries of, (109), 239
- Internal strangulation of, 107
- Intussusception of, 107
- Lardaceous disease of, 105
- Malformations of, (109), 15, 295, 303
- Malignant New Growth of, (105), 15
- Non-malignant New Growth of, (105), 15
- Obstruction of, 107
- opening abnormally, Malformation, (109), 15, 295
- Paralysis of, 109
- Parasitic disease of, (109), 11
- Perforation of, 109
- strangulation of, Internal, 107
- Stricture of, 107
- Tubercle of, (105), 15, 315
- Tympanites of, 105
- Ulcer of, 105
- Volvulus of, 107

IRI INTESTINORUM ABSCESSUS SUB PERITONÆO ORTUS, 104 - CONCRETA, 108 - DILATATIO, 104 - FISTULA, 108 - HÆMORRHAGIA, 104 - HERNIA SIVE ECTOPIA, Deformitas ingenita, (108), 14, 302 - INFLAMMATIO, 104 - INTUSSUSCEPTIO, 106 - MORBI, 104 - MORBUS LARDACEUS, 104 - OBSTRUCTIO, 106 - OSTIUM ABNORME, Defectio ingenita, (108), 14, 294 - PARALYSIS, 108 - PERFORATIO, 108 - STRANGULATIO INTERNA, 106 - STRICTURA, 106 - ULCUS, 104 - VOLVULUS, 106 Intussusception (of intestine), 107 Invagination of intestines, see Intussussception, 107 Invasion, (Parasitic), (5) Inversion of the bladder, 131 - - uterus during parturition, 167 Inverted uterus, Reduction of, Obstetric operation, 277 Involution, Senile, of female breast, 171 Iodine, Poison, 201 IODUM, Venenum, 200 IRIDECTOMIA, Opus chirurgicum, 254 Iridectomy, Operation, 255 Irideremia, see Malformation of the iris, (41). 15, 293 IRIDIS FISSURA, Deformitas ingenita, (40), 14, 298 - MORBI, 38 - PARALYSIS, 38, (No. 165) - VULNUS, 230 Iridoplegia, 39 Iris, Atrophy of, 39 - Diseases of the, 39 - Fissure of the, Malformation, (41), 15, 299 - Hæmorrhage of, 39 — Injuries of, (41), 13, 231 Malformations of, (41), 15, 293, 299 - Malignant New Growth of, (41), 15 Mydriasis of, and varieties, 39 - Myosis of, and varieties, 39

- Non-malignant New Growth of, (41), 15

IRI	JOI
Iris, Paralysis of, see Iridoplegia, 39	Jaw, Lower, Excision of, (partial or com-
- Synechia of, and varieties, 39	plete), Operation, 257
- Tremulus, 41	Fracture of, (97), 13, 229
- Wound of the, (41), 13, 231	- Upper, Excision of, (partial or complete),
IRIS TREMULA, 40	Operation, 257
Iritis, 39	Jaws, Cyst of, 91
- Gonorrhœal, (39), 11	- Diseases of, 91
- Gouty, (39), 15	- Malformations of, (91), 15, 297
- Rheumatic, (39), 15	- Malignant New Growth of, (91), 15
- Scrofulous, (39), 15	- Non-malignant New Growth of, (91), 15
- Serous, 39	JECORIS ABSCESSUS, 112
- Sympathetic, 39	— атгорніа, 112
- Syphilitic, (39), 9, 313	ACUTA, 112
- Traumatic, 39	- CONGESTIO, 112
- Tubercular, (39), 15	- CYSTIS, 112
Iron, Poison, 199	- DUCTUS IMPERVII, Deformitas ingenita, 14,249
Iron-grey induration of lungs, see Black indu-	OBLITERATIO, 114
ration of lungs, 83	— НУРЕКТКОРНІА, 112
Irreducible hernia, 107	- INFLAMMATIO, 112
Irregularity of the heart's action, see Palpi-	— мовы, 112
tation, 71	- MORBUS AMYLOIDES, 112
Irritability of the bladder, 133	— РУЖМІА, (112), 8
Irritable stump, see Neuralgia, 29	JECUR ADIPOSUM, 112
Irritant drugs, Poisons, 211	- CEREUM, 112
Irritants, Mechanical, Poisons, 211	- CLAVIFORME, vide JECORIS INFLAMMATIO, 112
- or corrosives, Effects of, on the skin, 223	- HYPERTROPHICUM, vide JECORIS INFLAM-
IRRITATIO SYMPATHETICA OCULI, 50	матіо, 112
Irritation by nettles and other stinging	- LARDACEUM, 112
plants, 197	- PRÆTER NATURAM EXIGUUM, (114), 294
Ischins, 28	Joints, Abscess of, 179
Ischiatic hernia, 107	— — Pyæmic, of, (179), 9
Itch, 197	- Ankylosis of, and varieties, 179
Ixodes Carapato, Parasite, 289	- Aspiration of, Operation, 281
- hominis, Parasite, 289	- Charcot's disease of, (179), see Locomotor
- Monbata, Parasite, 289	ataxy, 23
	- Chronic osteo-arthritis of, (179), 15
Jaborandi, Poison, 205	- Deformity of, from ankylosis, 179
Jasmine, Yellow, see Gelsemium, Poison, 205	- Diseases of, 177
Jaundice, 115	- Dropsy of, 177
Jaw, Lower, absent or defective, Malforma-	- Excision of, partial or complete, Opera-
tion, (91), 15, 297 — Defective growth of, Malformation,	tion, 279 — Extension of, forcible, Operation, 279
	- Flexion of, forcible, Operation, 279
(91), 15, 297 — Dislocation of, (97), 13, 229	- Gonorrhœal arthritis of, (179), 11
Distocation of, (57), 10, 220	

EXPLANATIONS.—The names for common use are printed in Egyptian type, Latin names proper in ROMAN SMALL CAPITALS, and Synonyms, which are not to be employed in the registration of diseases, in *Italics*. The figures refer to the page where the disease is to be met with; the figures without brackets indicating where the disease should be registered; and the figures within brackets where the disease is entered for the sake of classification only, and not for registration.

JOI

Joints, Gouty deposit in, (179), 15 inflammation of, (179), 15 - Incision of, Operation, 279 - Inflammation of, and varieties, 177 - Injuries of, (181), 13, 229, 233, 237, 243, 245, 247, 249 - Loose body in, 179 - - cartilage in, see Loose body in, 179 - Removal of, Operation, 281 - Malignant New Growth of, (179), 15 — Neuralgia of, (181), 29 - Non-malignant New Growth of, (179), 15 - Operations on, Note, 279 - Perforation of, 181 -- Rheumatism of, (179), 15 Scrofulous disease of, (179), 15 - Tapping, Operation, 281 JUGULI FRACTURA, 242 Keloid, 195, 309 - of Addison, see Morphœa, 193 Keratitis, 35 - Interstitial, 35 - Superficial, 35 - Suppurative, 35 — Syphilitic, (35), 9 - Traumatic, 35 - Vascular, 35 **KERATITIS CIRCUMSCRIPTA**, 34 - DIFFUSA, 34 - EX VULNERE, 34 - EXTERIOR, 34 - INTERIOR, 34 - SUPPURANS, 34 - VASCULARIS, 34 KERATOCONUS, vide CORNEA CACUMINATA, 36 Kerato-globus, see Hydrophthalmos anterior, 37 Kidney, Abscess of, and varieties, 127 absent, Malformation, (129), 297 acute nephritis of, 127 Kidney, Amyloid disease of, see Lardaceous, 127 Kidney, Atrophy of, 127 - Bright's disease of, and varieties, 127 - Calculus of, 129 - Cirrhosis of, 127 Kidney, Contracting granular, see Granular K., 127 Kidney, Cystic disease of, 129 - Cysts, of, 127 Diseases of, 127

LAC

Kidney, Double, Malformation, (129), 15, 301 Embolism of, 129 - Fibrosis of, 127 Kidney, Gouty, see Granular K., 15, 127 Kidney, Granular, 127 Hernia or Ectopia of, Malformation, (129), 15, 303 - Hypertrophy of, 127 — Injuries of, (129), 13, 239 - Lardaceous, 127 - Large white, 127 Lobulated, Malformation, (129), 15, 297 Malformations of, (129), 15, 297, 301, 303 - Malignant New Growth of, (129), 15 Movable, Malformation, (129), 15, 303 - Non-malignant New Growth of, (129), 15 - Parasitic disease of, (129), 11, 285, et seq. - Passive congestion of, 127 — Syphilis of, (129), 9, 313 - Thrombosis of, 129 Tubercle of, (129), 15, 315 Kidney, Waxy, see Lardaceous K., 127 Kiln-vapours, Poison, 209 Knee-joint, Dislocation of, 247 Knee, Housemaid's, see Chronic Inflamed Bursa, 187 Knee, Knock-, 181 - Out-, see Bow-leg, 181 Knock-knee, 181 Kyphosis, see Posterior curvature of spine, 183 LABRI FISSURA, Deformitas ingenita, (88),14,298 LABRORUM FISSURA, 86 - MORBI, 86 — PARALYSIS, (88), 24 - ULCUS, 86 LABRUM LEPORINUM, Deformitas ingenita, (88), 14, 298 Laburnum, Poison, 205 LAC VENENOSUM, Venenum, 208 Lacerated wound, see Wound, 217 LACERATIO, vide LÆSIONES MECHANICÆ, (4) - CAPSULE OPACE, Opus chirurgicum, 254 - CEREBRI SINE CALVARIÆ FRACTURA, 226 - PERINEI IN PARTURIENTIBUS, 166 - UTERI IN PARTURIENTIBUS, 164 - - CERVICIS, 150 - - IPSIUS, 150 — VAGINÆ, (152), 12, 240 ----- IN PARTURIENTIBUS, 164

- VALVARUM CORDIS, 68
- 2 B

LAC

	1 1
HERNIARUM, 108	LÆSIONES AURIS, 230
02	EXTERNÆ, (60),
s, 164	CELLULARUM MAST
109	CHOROIDIS, (40), 12
arturition, 165	- CORDIS. (70), 12, 2

LÆS

LACERATIO, VELAMENTORUM HERNIARUM, 108	LÆSIONES AURIS, 230
VENTRICULI SPONTANEA, 102	EXTERNE, (60), 12, 230
- VESICÆ IN PARTURIENTIBUS, 164	- CELLULARUM MASTOIDEARUM, (62), 12
Laceration of hernial sac, 109	- CHOROIDIS, (40), 12, 230
the bladder during parturition, 165	- CORDIS, (70), 12, 234, 236
— — — from fracture, 241	- CORPORIS THYROIDIS, (124), 12
without wound, 241	- CUTIS ET TELÆ HYPODERMICÆ, 224
brain, without fracture of skull, 227	- DUCTUS NASALIS, (52), 12, 230
opaque capsule, Operation, 255	- DUCTUUM JECORIS, (116), 12
perineum during parturition, 167	- FUNICULI SEMINALIS, (140), 12, 242
spinal cord, 237	LÆSIONES GENERALES, 214
stomach, Spontaneous, 103	- IN ABDOMINE SIVE VENTRE, 238
	- IN PELVI ET GENITALIBUS, 240
- urinary bladder during parturition, 165	- IN THORACE, 232
- urethra from fracture of pelvis, 241	- INTESTINORUM, (108), 12, 238
uterus during parturition, 165	- IRIDIS, (40), 12, 230
vagina, (153), 13, 241	- JECORIS, (114), 12, 238
during parturition, 165	- LARYNGIS, (78), 12, 232
valves of the heart, 69	- LIENIS, (120), 12, 238
vulva during parturition, 165	LÆSIONES LOCALES, 216
Lacrymal apparatus, Affections of, 51	- MAXILLARUM ET DENTIUM, (96), 12, 228
- Fistula, 53	- MEMBRANÆ MUCOSÆ ET TELÆ SUBMUCOSÆ, 224
- — — Operation for, 253	
- gland, Abscess of, 51	MUSCULORUM, (184), 12, 222
- Affections of, 51	- NASI, (64), 12, 226
Distension of excretory ducts of, 53	- NERVORUM APPARATUS, (22), 12, 218, 226, 236
Fistula of, 53	- GESOPHAGI, (100), 12, 232
- Inflammation of, 51	- ORBITÆ, (58), 12, 230
- obstruction, Operations for, 253	- OSSICULORUM, (62), 12
- sac, Abscess of, 53	- ossium, (176), 12, 224, et seq.
- Affections of, 53	- PALPEBRARUM, (56), 12, 228
	- PERITONÆI, (118), 12, 238
- sac and duct, Injuries of, 231	- PHARYNGIS, (100), 12, 232
tracts, Affections of, 53	- PLEURE, (86), 12, 234
LACRYMARUM APPARATUS MORBI, 50	- PENIS, (136), 12, 240
LACTANTIUM FEBRIS, 166	- PULMONIS, (84), 12, 234
LACTIS INOPIA, 172	- RECTI INTESTINI ET ANI, (110), 12, 240
Lacunar abscess, 135	- RENUM, (128), 12, 238
LACUNARUM ABSCESSUS, 134	- RETINÆ, (44), 12, 228
Læsio multiplex, 214	- spin.æ, (182) 12, 236
LÆSIONES, 214	- TENDINUM ET FASCIARUM, (186), 12, 222
Læsiones a tergo, 236	- TESTICULORUM, (142), 12, 242
- ARTERIARUM, (74), 12, 218	- TYMPANI, (62), 12, 236
- ARTICULORUM, (180), 12, 228, et seq.	- TRACHEÆ ET BRONCHIORUM, (82), 12, 232

EXPLANATIONS .- The names for common use are printed in Egyptian type, Latin names proper in ROMAN SMALL CAPITALS, and Synonyms, which are not to be employed in the registration of diseases, in Italics. The figures refer to the page where the disease is to be met with : the figures without brackets indicating where the disease should be registered ; and the figures within brackets where the disease is entered for the sake of classification only, and not for 3 registration.

(

LÆS

Læsiones tubæ Eustachianæ, (62), 12 - TUNICÆ CHOROIDIS, (40), 12, 228 — — CONJUNCTIVE, (34), 12, 228 --- CORNEÆ, (36), 12, 228 — — SCLEROTICE, (36), 12, 228 - URETHRÆ, (134), 12, 240 - UTERO GRAVIDO ILLATE, 12, 240 - VAGINÆ, (152), 12, 240 -- VESICÆ, (132), 12, 249 VESICULÆ FELLIS, (116), 12, 238 - VASORUM LYMPHIFERORUM, (122), 12, 220 - VENARUM, (76), 12, 220 - VENTRICULI, (102), 12, 238 - VULV.E, (154), 12, 240 LÆSIONIS CAUSA AMPUTATIO, Opus chirurgicum, 280 LÆSIONUM ET AERUM EFFECTUS, 12 LÆSIONUM LOCALIUM ELENCHUS SIM-PLICITER NULLA PARTIS AFFECTA RATIONE HABITA, 216 LÆSIONUM MECHANICARUM EFFECTUS, 12 LAPAROTOMIA, vide ABDOMINIS SECTIO, Opus chirurgicum, 266 Laparotomy, see Abdominal section, Operation, 267 Lardaceous degeneration, (3) - intestines, 105 - kidney, 127 - liver, 113 - spleen, 119 - stomach, 103 -- suprarenal capsules, 125 Larva of the gadfly, Parasite, see Estrus hominis, 287 LARYNGIS ABSCESSUS, 78 - ANÆSTHESIA, 80 - CARTILAGINUM ARYTÆNOIDIUM ANKYLOSIS, 78 - - FRACTURA, 232 - - NECROSIS, 78 - - OSSIFICATIO, 78 - CATHETERISMUS, Opus chirurgicum, 262 - COARCTATIO, 78 - CYSTIS, 78 - EXTIRPATIO, Opus chirurgicum, 262 - HYPERÆSTHESIA, 80 - INFLAMMATIO, 78 — LÆSIONES, (78), 12, 232 - MORBI, 78 - NEURALGIA, 80

LEA

LARYNGIS PARALYSIS, 80 - ULCERATIO, 78 Laryngismus stridulus, 27 Laryngitis, 79 Laryngotomy, Operation, 263 LARYNGOTOMIA, Opus chirurgicum, 262 LARYNGOTRACHEOTOMIA, Opus chirurgicum, 262 Laryngo-tracheotomy, Operation, 263 Larynx, Abscess of, 79 - absent or imperfect, Malformation, (79), 15, 295 - Anæsthesia of, 81 - Burn and scald of, 233 - Catheterisation of, Operation, 263 - Cyst of, 79 - Diseases of, 79 - Extirpation of, Operation, 263 Foreign bodies in, (79), 13, 233 - Fracture of the cartilages of, 233 - Hyperæsthesia of, 81 - Inflammation of, and varieties, 79 Injuries of, (79), 13, 233 --- Malformations, (79), 15, 295 - Malignant New Growth of, (79), 15 - Narrowing of, 79 - Necrosis of the cartilages of, 79 - Non-malignant New Growth of, (79), 15 - Neuralgia of, 81 - Ossification of cartilages of, 79 - Paralysis of, 81 — Syphilitic disease of, (79), 9, 313 Tubercle of, (79), 15, 315 - Ulceration of, 79 LARYNX ET TRACHEA AUT NULLA AUT INCHOATA, Deformitas ingenita, (78), 14, 294 Latent Menstruation, (157) Lateral curvature of the spine, 181 LATERUM VULNUS, 234 — — CUM ARTERLÆ INTERCOSTALIS LÆSIONE, 234 - - MAMMARLE INTERNÆ LÆSIONE, 234 Lathyrus, Poison, 207 Laughing Gas, Poison, see Nitrous oxide, 211 Laurel water, Poison, 203 LAUROCERASI AQUA, Venenum, 202 Lead, Poison, 199 - Blue gum from, 199 - cachexia, 199 — colic, (109), 199 - insanity, 31, 199 - palsy, 27, 199

- Stain of conjunctiva from, 35, 199
- 2 B 2

LEG

Leg, Fracture of (both bones), 247 Lens, Depression of, Operation, 255 -- Diseases of, 45 Dislocation of, 47; from contusion, 229 -- Extraction of, Operation, 255 -- Malformations of, (47), 15, 293 - Solution of, Operation, 255 - Wound of, 231 Lentigo, see Freckles, 193 LENTIS DEPRESSIO, Opus chirurgicum, 254 - EJUSQUE CAPSULÆ MORBI, 44 - EXTRACTIO, Opus chirurgicum, 254 - SOLUTIO, Opus chirurgicum, 254 - VULNUS, 230 Lepra, see Psoriasis, Note, 191 Lepra Arabum, see Granulation tumours, 313 LEPRA, (194), 16 - VERA, 16 Leprosy, (195), 17 - Anæsthetic, 17 - Tubercular, 17 Leptodera intestinalis, Parasite, 287 - stercoralis, Parasite, 287 - teres, Parasite, 287 Leptothrix buccalis, Parasite, 290 Leptus autumnalis, Parasite, 290 LEONTIASIS OSSEA, 90 Leuchæmia, (119), 17 (No. 76) Leucocythæmia, (119), 17 Leucoderma, 193 Leucoma, see Opacity of the Cornea, 37 Leucoplacia, 97 Leucorrhœa, 159, see also Inflammation of vagina, 151 LEUCORRHEA vide VAGINÆ INFLAMMATIO, 150, 158Lever, Application of, Obstetric operation, 275 Lichen, 191 - planus, 191 - tropicus, 191 Lien cereus, vide LIEN LARDACEUS, 118 LIEN LARDACEUS, 118 LIENES DUO AUT PLURES, Deformitas ingenita,

(120), 14, 302

LIP LIENIS ABSCESSUS, 118 - ATROPHIA, 118 - CONGESTIO, 118 - CYSTIS, 118 - DURITIES ET AMPLIFICATIO EX FEBRE INTER-MITTENTE, 118 - EMBOLUS, 120 - EXCISIO, Opus chirurgicum, 266 - HYPERTROPHIA, 118 - MORBI, 118 - MORBUS AMYLOIDES, 118 - PY.EMIA, (118), 8 LIGAMENTORUM ET CARTILAGINUM SPINÆ UL-CERATIO, 180 - RESOLUTIO, 180 Ligaments and cartilages of the spine, Ulceration of, 181 - Relaxation of, 181 LIGATURA ARTERIARUM, Opus chirurgicum, 262 Ligature of arteries, Operation, 259; for cure of aneurysm, Operation, 261 of vessels (to arrest hæmorrhage), Operation, 263 Lightning stroke, 215 LIGUSTRUM VULGARE, Venenum, 206 Limbs as a whole, Operations on, 281 Congenital distortions of, 305 Lime, Poison, 201 Linear atrophy of the skin, 193 LINGUA FRENATA, Deformitas ingenita, (96), 14.302 LINGUÆ ABLATIO PERFECTA AUT IMPERFECTA, Opus chirurgicum, 256 - ABSCESSUS, 96 - ANÆSTHESIA, (96), 26 - ATROPHIA, 96 - INFLAMMATIO, 96 - MORBI, 96 - PARALYSIS, (96), 24 - ULCUS, 96 - VULNUS, 226 Lip, Restoration of, Operation, 259 Lip, Hare-, Malformation, (89), 15, 299

- - Operation for, 259

EXPLANATIONS.—The names for common use are printed in Egyptian type, Latin names proper in ROMAN SMALL CAPITALS, and Synonyms, which are not to be employed in the registration of diseases, in *Italics*. The figures refer to the page where the disease is to be met with; the figures without brackets indicating where the disease should be registered; and the figures within brackets where the disease is entered for the sake of classification only, and not for registration.

LIP Lipoma, Tumour, 209 - (so called) of nose, Removal of, Operation, 257 Lipoma of nose, see Hypertrophy of, Note, 63 Lips, Diseases of, 87 - Fissure of, 87 - Fissure of, Malformation, (89), 15, 299 Malformations of, (89), 299 - Malignant New Growth of, (87), 15 - Non-malignant New Growth of, (87), 15 Paralysis of, (89), 25 - Syphilis of, (89), 9, 313 - Ulcer of, 87 LIPPITUDO, 54 LITHOTOMIA, Opus chirurgicum, 268 Lithotomy, Operation, 269 - Bilateral, 269 — Lateral, 269 - Median, 269 Medio-bilateral, 269 Recto-perineal, 269 - Supra-pubic, 269 - Vaginal, 271 LITHOTRIPSIS, Opus chirurgicum, 270 Lithotrity and varieties, 271 Lithuria, 131 Liver, Abscess of, Note, 113 — — Pyæmic, (113), 9 Acute yellow atrophy of, 113 Liver, Amyloid disease of, see Lardaceous L., 113 Liver, Atrophy of, 113 - Cirrhosis of, see Inflammation of, 113 - Congestion of, 113 - Cyst of, 113 - Diseases of, 113 - Fatty, 113 - Hydatid of, (115), 11, 286 - cyst of, Operation for, 267 - Hypertrophy of, 113 Injuries of, (115), 13, 239 - Lardaceous, 113 Malformations of, (115), 15, 295 - Malignant New Growth of, (115), 15 - Non-malignant New Growth of, (115), 15 - Parasitic disease of, (115), 11, 284 - preternaturally small, Malformation, (115), 15, 295 - Syphilis of, (115), 9, 313 Tubercle of, (115), 15, 315 Liver, Waxy, see Lardaceous L., 113

LUM

Lobar pneumonia, 83 LOBELIA INFLATA, Venenum, 204 Lobular pneumonia, 83 Local anæsthesia, Note, 27 LOCAL DISEASES, Explanation, 19 Local hypersthesia, Note, 29 LOCAL INJURIES, General note, 217 Local paralysis, 25 Lock-jaw, 29 (No. 120) LOCO MOTA PATELLA, 246 - TARSI OSSA, 248 - MOTUM SURÆ CAPUT, 246 - -- FEMUR AD COXAM, 246 - - GENU, 246 - MOTUS ASTRAGALUS, 248 - -- CARPUS, 244 - - HUMERUS, 244 - METATARSUS ET PHALANGES, 248 - - OS CALCIS, 248 - - OCULUS, 230 - - PES CIRCA TALOS, 246 - -- -- CUM TIBLE ET FIBULE FRACTURA, 246 - FIBULÆ SOLIUS FRACTURA, 248 - - - - SINE FRACTURA, 248 - - PES CALCANEUM INTER ASTRAGALUMQUE ET OS SCAPHOIDES INTER ASTRAGALUMQUE, 248 Locomotion, Diseases of the Organs of, 175 Locomotor ataxy, see Sclerosis of the posterior columns of the Spinal Cord, 23 LOLIUM TEMULENTUM, Venenum, 204 Loose bodies in the tunica vaginalis, 141 - body in joint, 179 - Removal of, from joint, Operation, 281 - cartilage in joint, see Loose body in joint, 179 Lordosis, see Anterior Curvature of the Spine. 183 Loss or perversion of the sense of smell, 65 - - - - taste, 97 Lousiness, see Phthiriasis, 197 Lower extremities conjoined, Malformation, 15, 301 - - absent, Malformation, 15, 297 — — Injuries of, 13, 245 Lower extremity absent, Malformation, 15, 297 Lower jaw absent or defective, Malformation, 15, 297 Lucilia hominivora, Parasite, 288 Lumbago. (A vague term to be returned under

cause or condition.)

LUM	MAL
Lumbar abscess, 181	Lymph gland, Wound of, 221
— hernia, 107	- glands, Atrophy of, 121
Lung, Abscess of, 83	
— — Pyæmic , (83), 9	Hypertrophy of, 121
- absent, one or both, Malformation, (85), 15,	Inflammation of, 121
295	Malignant New Growth of, (121), 15
- Affections of, due to noxious inhalations,	Non-malignant New Growth of, (121),
85	15
- Aneurysm (of Pulmonary Artery), 85	- Removal of diseased, Operation, 267
- Atelectasis of, 85	Suppuration of, 121
- Black induration of, 83	
- Brown induration of, 83	
- Cirrhosis of, 83	
Collapse of, 85	- vessels, Dilatation of, 123
- Congestion of, Passive, 83	Inflammation of, 121
- Diseases of, 83	Obliteration of, 123
- Ectopia of, Malformation, (85), 15, 303	Obstruction of, 123
Embolism of, 85	
- Emphysema of, 85	Suppuration of, 121
— — Interlobular, 85	
	Lymphadenoma, 123, 313
- Foreign bodies in, (85), 13, 237	Lymphangiectasis, 122
- Gangrene of, 83	Lymphangitis, 121
- Hæmorrhage of, 83	LYMPHANGITIS PELVICA, 146
- Hernia or Ectopia of, Malformation, (85),	Lymphatic organs, Operations on, 267
15, 303	LYMPHATIC SYSTEM, DISEASES OF THE,
- Inflammation of, see Pneumonia, 83	119
Injuries of, (85), 13, 235, 237	Lymphatic system, Injuries of, 13, 221
 Malformations of, (85), 15, 295, 303 	- tissue tumour, see Lymphoma, 313
- Malignant New Growth of, (85), 15	Lymphoma, Tumour, 313
- Non-malignant New Growth of, (85), 15	Lymphorrhœa, 123
— Œdema of, 83	Lyssa, see Hydrophobia, 11
- Parasitic disease of, (85), 13	
- Passive congestion of, 83	Macroglossa, see Hypertrophy of Tongue, 97
— Pyæmia of, (83), 9	Macropsia, 49
Syphilis of, (85), 9, 313	MACULE METALLICE IN CONJUNCTIVA, 34
- Tubercle of, (85), 15, 315	Madarosis, 55
- Wound, penetrating, of, 235	Maize, poisonous, 207
Lupus, 195; Tumour, 311	MAIZENA VENENOSA, 206
- erythematosus, 195	MALA GENITALIUM GRAVIDIS INCIDENTIA, 158
LUXATIO, (2)	MALA GRAVIDIS INCIDENTIA, 158
- LENTIS, 46	MALA PARTURIENTIBUS INCIDENTIA,
Lymph fistula, 123	160
- gland, Contusion of, 221	MALA PUERPERIS INCIDENTIA, 166

EXFLANATIONS.—The names for common use are printed in Egyptian type, Latin names proper in ROMAN SMALL CAPITALS, and Synonyms, which are not to be employed in the registration of diseases, in *Italics*. The figures refer to the page where the disease is to be met with; the figures without brackets indicating where the disease should be registered; and the figures within brackets where the disease is entered for the sake of classification only, and not for registration.

MAL MALA SYPHILITICA FAUCIUM ET TONSILLARUM, (98), 8, 312 - PHARYNGIS ET ŒSOPHAGI, (98), 8, 312 Malarial cachexia, 9 (No. 23) - fever, 9 Male Breast, Cyst of, 175 - Diseases of, 173 — — Hypertrophy of, 173 — — Inflammation of, 173 - Malignant New Growth of, (175), 15 - - Non-malignant New Growth of, (175), 299 15 Organs of Generation, Diseases of, 135 -- -- -- Malformations of, (135, 139, 143), 15, 297, 299, 305 — — — Operations on, 271 - urethra, Diseases of, 135 Malformations, 15 MALFORMATIONS ASSOCIATED WITH INCOMPLETE COALESCENCE OF PARTS WHICH SHOULD BECOME CONJOINED, 299 MALFORMATIONS, CONGENITAL, 293 MALFORMATIONS CONSISTING IN THE DISPROPORTIONATE GROWTH OF **PARTS**, 303 Malformations of the anus, (113), 15, 295 — — arteries, (75), 15, 295 - - auricle, (61), 15, 293 — — bladder, (133), 15, 299 --- bones, (177), 15, 297, 299, 301 - - brain, (25), 15, 293 — — breast, female, (173), 15, 303 - causing apparent duplication, 301 - of clitoris, 303 - from coalescence of parts which should remain distinct, 301 ---- of two foctuses or from excess in number of the parts of one foetus, 301 - of the digestive system, (89, 91, 97, 99, 101, 109, 113, 115, 117, 119), 15, 295 - from displacements and unusual positions of parts of the foetus, 303 - of the ear, (61, 63), 15, 293 - from extension of a commissure between the lateral halves of parts, 301 - of external meatus, (61), 15, 293 — eye, (35, 41, 43, 45, 47, 49), 15, 293, 299, 303 - - eyelids, (57), 15, 293, 299, 303

- - fauces and palate, (99), 15, 295, 299

MAL Malformations of the Female organs of Generation, (145, 151, 153, 155), 15, 297, 303 — globe of the eye, (49), 15, 293, 299

heart, (69, 71), 15 293, 295, 303
 of the muscular structure, (71), 293, 295, 303

- - - valves, (69), 15, 295, 303

- hepatic ducts and gall-bladder, (117), 15, 295
- from incomplete coalescence of part 299

— — — — dorsal median plane, 299

- - ventral median plane, 299

- from incomplete development, 293
- of the internal ear, (63), 15, 293
- - intestines, (109), 15, 295, 303
- - iris, (41), 15, 299
- -- kidney, (129), 15, 297, 301, 303
- - jaws, (91), 15, 297
- - larynx, (79), 15, 295
- - lens, (47), 15, 293
- ---- limbs, 303, 305
- — lips, (89), 15, 299
- - liver, (115), 15, 295
- - lung, (85), 15, 295, 303
- Male organs of Generation, (135, 139, 143), 15, 297, 299, 303, 305
- - nasal duct, (53), 15, 293, 303
- Nervous System, (25), 15, 293, 299, 301, 303
- - nose, (65), 15, 293, 299, 303
- — œsophagus, (101), 15, 295
- — optic nerve, (43), 15, 299
- — Organs of Special Sense, 293
- - ovary, (145), 15, 297, 303, 305
- — palate and fauces, (99), 15, 295, 299
- - penis, (139), 15, 297, 299
- — pericardium, 15, 299
- peritonæum, (119), 15, 295, 299, 303
- rectum and anus, (113), 15, 295
- Respiratory System, (79, 83, 85), 15, 295, 303
- retina, (45), 15, 293, 299
- — scrotum, (139), 15, 299
- ----- spinal cord, (25), 15, 293, 301
- — spleen, (121), 15, 303
- testicle, (143), 15, 297, 303, 305
- trachea and bronchi, (83), 15, 295
- - urethra, male, (135), 15, 299

M

N - -

iris, (41), 15

- jaws, (91), 15 - joints, (179), 15

- kidney, (129), 15

- larynx, (79), 15

- - lips, (87), 15

- lacrymal apparatus, (53), 15

MAL	MAL
falformations of the Urinary System, (129,	Malignant New Growth of the liver, (115), 15
133), 15, 297, 299, 301, 303	lung, (85), 15
uterus, (151), 15, 297, 301	lymphatics, (121), 15
Vascular System, (69, 71, 75), 15, 293,	male breast, (175), 15
295, 303	membranes of the heart, (69), 15
vagina, (153), 15, 297, 301	mouth, (89), 15
veins, 15, 295	— — — — muscles, (185), 15
— — vitreous, (47), 15, 293	— — — — nervous system, (23), 15
 — vulva (external female parts), (155), 15, 	nose, (65), 15
297	— — — — œsophagus, (101), 15
Malignant New Growth, 15	— — — — optic nerve, (43), 15
— — — of the alveoli, (95), 15	orbit, (57), 15
— — — — antrum, (91), 15	— — — — ovary, (145), 15
— — — — anus, (111), 15	palate, (99), 15
— — — — auricle, (59), 15	— — — — pancreas, (117), 15
— — — bladder, (131), 15	———— penis, (137), 15
— — — bones, (177), 15	pericardium, (69), 15
— — — brain, (23), 15	peritonæum, (119), 15
— — — breast, female, (173), 15	— — — — pharýnx, (101), 15
— — — — bronchi, (81), 15	— — — — pleura, (87), 15
— — — — choroid, (41), 15	prostate gland, (137), 15
conjunctiva, (33), 15	rectum, (111), 15
— — — — connective tissue, (189), 15	— — — — retina, (45), 15
cornea, (37), 15	— — — — salivary glands, (101), 15
— — — dental periosteum, (95), 15	sclerotic, (37), 15
external ear, (59), 15	scrotum, (139), 15
— — — Fallopian tube, (145), 15	spinal cord, (23), 15
	spine, (183), 15
— — — gall bladder, (115), 15 — — — gums, (95), 15	stomach, (103), 15
- $ -$ heart, (71), 15	suprarenal capsules, (125), 15
hepatic ducts and gall bladder,	
(115), 15	- $ -$ the state (141), 15
internal ear, (63), 15	thymus, (125), 15
- $ -$ intestines, (105), 15	tury for body, (125), 15
100/, 10	tonguo, (01), 10

EXPLANATIONS.—The names for common use are printed in Egyptian type, Latin names proper in ROMAN SMALL CAPITALS, and Synonyms, which are not to be employed in the registration of diseases, in *Italics*. The figures refer to the page where the disease is to be met with; the figures without brackets indicating where the disease should be registered; and the figures within brackets where the disease is entered for the sake of classification only, and not for registration.

tonsils, (99), 15 trachea, (81), 15

uterus, (149), 15

vagina, (153), 15

- vulva, (155), 15

- pustule, (195, 213), 11

tympanum, (61), 15

Malposition of the testicle, (143), 15, 305 — teeth, 95 MALUM ALEPPENSE, 196 Mammilla, Male, Diseases of, (for their subdivision, see Male breast), 173 MAMMÆ ABLATIO, Opus chirurgicum, 278 - MULIEBRIS ABSCESSUS, (168), 170 - - ATROPHIA, 170 - - Cystis, 172 — — ECZEMA, (172), 190 - - FISTULA, 172 — — НҮРЕВЛЕМІА, 170 — — HYPERTROPHIA, 170 - -- INFLAMMATIO, (168), 170 - - MORBI, 170 — — PAPILLA DEPRESSA, 172 - -- -- ULCERATA, 172 MAMMARUM AUT PAPILLARUM PLUS JUSTO NUMERUS, Deformitas ingenita, (172), 14, 302 - MINUS JUSTO NUMERUS, Deformitas ingenita, (172), 14 Mammarum dolor, vide MASTODYNIA, (172), 28 neuralgia, vide MASTODYNIA, (172), 28 MAMMARUM TUMOR CHRONICUS, sive LONGUS, (172), 14, 310 Mammary tumour, Chronic, (173), 15, 311 MAMMILLÆ VIRILIS CYSTIS, 174 - - HYPERTROPHIA, 172 - - INFLAMMATIO, 172 - - MORBI, 172 Mania, 31 MANUS CURTA, 186 - PEDESQUE SCAPULARUM ET COXARUM OSSIBUS INSERTI, Deformitas ingenita, 14, 296 MANUUM PEDUMQUE DIGITI NUMERO DEFI-CIENTES, Deformitas ingenita, 14, 296 Marasmus. 'Term no longer used. Mastitis, see Inflammation of the breast, (169), 171Mastodynia, (173), 29 Mastoid cells, Inflammation within, 61 - - Perforation of, Operation, 255 Masturbation, (Manustrupratio), 13, No. 43 MAXILLA LAMBOIDES, Deformitas ingenita, (90) 14, 296 - INFERIOR AUT NULLA AUT IMPERFECTA, Deformitas ingenita, (90), 14, 296 - - LOCO MOTA, 228 MAXILLÆ INFERIORIS EXCISIO, Opus chirurgicum, 256

MEM

MAXILLE LATERA MINUS SYMMETRICA, Deform itas ingenita, (90), 14, 296

- SUPERIORIS EXCISIO, Opus chirurgicum, 256

MAXILLARUM CYSTIS, 90

- MORBI, 90

Measles, 5

- German, 5 (No. 5)

Meat, Decayed, Poison, 207

- Diseased, Poison, 207

- Poisonous, 209

- Meatus, External, closed, Malformation, (61), 15, 293
- Diseases of the (for subdivision see External meatus, Diseases of), 59

- Urinarius, Vascular tumour of, (155),15,311

Mechanical injuries, Effects of, 13

- irritants, Poisons, 211

 obstacles to the expulsion of the foctus, 161 MEDIASTINI PRIORIS VULNUS, 234

- Mediastinum, Affections of (to be returned under diseases of the several contained organs and tissues)
- MEDICAMENTA IRRITANTIA, VENENA, 210

Mediastinum, Wound of the anterior, 235

MEDULLA SINE FRACTURA AUT LUXATIONE COM-PRESSA, 236

- CONCUSSA, 236

- SPINÆ AUT NULLA AUT INCHOATA, Deformitas ingenita, 14, 292

- VULNERATA AUT LACERATA, 236

MEDULLÆ DENTIUM DEGENERATIONES, 90

- - GANGRÆNA, 90

- - INFLAMMATIO, 90

---- MORBI, 90

- - ULCERATIO, 90

- IN SPINA FISSURA, Deformitas ingenita, (24). 14, 300

MOLLITIES ALBENS, 22

Medullary Carcinoma, Tumour, 15, 313

Megrim, 29

Melæna, see Hæmorrhage of the intestines, 105 Melancholia, 31

Melanoderma, see Melasma, 193

Melanoma, Tumour, 15, 311

Melanotic Carcinoma, Tumour, 15, 313

- Sarcoma, Tumour, 15, 313

Melasma, 193

MELASMA ADDISONI, (192), 124

MEMBRA INFERIORA AUT NULLA AUT RUDIA, Deformitas ingenita, 14, 296

MEM MEMBRA INFERIORA COMMISSA, Deformitas ingenita, 14, 300 SUPERIORA ET INFERIORA AUT NULLA AUT RUDIA, Deformitas ingenita, 14, 296 MEMBRANA PUPILLARIS PERSISTENS, Deformitas 28 ingenita, (40), 14 - TYMPANI PERFORATA, 62 - -- VULNERATA, 230 VULVÆ IMPERVIA, Deformitas ingenita, (152) 14, 296 Membrana tympani, Diseases of, 61 — — Injuries of, (63), 13, 231 — — Perforation of, Operation, 255 -- -- from disease, 63 — — Rupture of, (63), 13, 231 - Ulceration of, 61 - - Wound of, (63), 13, 231 MEMBRANÆ MUCOSÆ DUCTUS NASALIS DENSATIO, 52 - - ET TELÆ SUBMUCOSÆ ABRASIO, 224 ---- AMBUSTA, 224 - - - - CONTUSIO, 224 - - - - CORPUS ADVENTITIUM, 224 VORUM EFFECTUS, 224 - - - LESIONES, 224 - PRIORIS VESICÆ FISSURA (DIMIDIO POSTERIORE FORAS EVERSO), Deformitas ingenita, (132), 14, 298 - SYNOVIALIS IN PULPAM DEGENERATIO, 176 - TYMPANI DIRUPTIO, 230 ---- MORBI, 60 — PERFORATIO, Opus chirurgicum, 254 - - ULCERATIO, 60 - VULVÆ RELIQUIARUM ABLATIO, Opus chirurgicum, 274 MEMBRANORUM CORDIS MORBI, 66 MEMBRI STRANGULATIO, 218 MEMBRORUM DISTENTIO, 26 - - INFANTILIS, vide CONVULSIO, 26

— — IN PARTURIENTIBUS, (166), 26
— — PUERPERIS, (168), 26

— DISTORTIONES INGENITÆ, 304

MEN

MEMBRUM INFERIUS ALTERUTRUM AUT NULLUM AUT RUDE, Deformitas ingenita, 296 Ménière's Disease, see Auditory Vertigo, (63), 29 Menierii morbus, vide VERTIGO AUDITORIA, (62), Meninges, Pigment-tumour of, see Melanoma, 15, 311 Meningitis, 21 MENINGITIS CEREBROSPINALIS, 20 Meningitis, Epidemic cerebro-spinal, see Cerebro-spinal fever, 7 MENINGITIS EPIDEMICA CEREBROSPINALIS, 6 (No. 15)Meningitis, Spinal, 21 MENINGITIS SPINALIS, 20 - - SYPHILITICA, (20), 8, 312 Meningitis, Syphilitic, (21), 9, 313 - Tubercular, (21), 15, 315 MENINGITIS SYPHILITICA, (20), 8, 312 - TUBERCULOSA, (20), 14, 314 Meningocele, Malformation, (25), 15, 299 MENINGOENCEPHALITIS, 20 MENINGOMYELITIS, 20 Menorrhagia, 157 Menstrua difficilia, vide DYSMENORRHEA, 156 MENSTRUA E SUPPLEMENTO, 156 — ЕСТОРІСА, 156 - EXILIA, 156 Menstrua immodica, vide MENORRHAGIA, 156 MENSTRUA IN GRAVIDIS, 158 Menstrua non apparentia ex profluvii interclusione, 156 - provenientia, vide AMENORRHEA, 156 MENSTRUA VICARIA, 156 Menstruation, Absent, see Amenorrhœa, 157 Menstruation during pregnancy, 159 Menstruation, Excessive, see Menorrhagia, 157 - Painful, see Dysmenorrhœa, 157 Menstruation, Scanty, 157 Vicarious, see Ectopic Menstruation, 157 Mentagra, see Sycosis, 193 Mental Diseases, 29 MENTIS AFFECTUS, 28 - IMBECILLITAS INGENITA, 30 (No. 132)

EXPLANATIONS.—The names for common use are printed in Egyptian type, Latin names proper in ROMAN SMALL CAPITALS, and Synonyms, which are not to be employed in the registration of diseases, in *Italics*. The figures refer to the page where the disease is to be met with; the figures without brackets indicating where the disease should be registered; and the figures within brackets where the disease is entered for the sake of classification only, and not for registration.

MER Mercurial inflammation of the gums and dental periosteum, (93), 199 - insanity, 31, 199 - tremor, 27, 199 Mercury, Poison, 199 METACARPI LUXATIO, 244 Metacarpus, Dislocation of, 245 - Fracture of the, 243 METALLA ET SALES METALLICI, Venena, 198 METALLARIORUM ASTHMA, 84 METALLIS SIMILIA ET EX EIS COM-POSITA, VENENA, 200 Metallic poisons, 199 Stains of the Conjunctiva, 35, 199 Metatarsus, Fractures of, 247 - and phalanges, Dislocation of, 249 Methyl (Mercuric), Poison. Return under Organic poisons, 203 METHYLENÆ BICHLORIDUM, 208 METRALGIA GRAVIDARUM, 158 Metritis, see Inflammation of the uterus, 149, 159 Metritis consequent on parturition, 169 - during pregnancy, 159 METRITIS PUERPERARUM, 168 METROPERITONITIS, vide PUERPERARUM PERI-TONITIS, 166 Metrorrhagia, 157 MICROPHTHALMUS, Deformitas ingenita, (48), 14, 292 Micropsia, 49 Microsporon furfur, Parasite, 11, 291 - mentagrophytes, Parasite, 11, 291 Migraine, see Megrim, 29 Miliaria, 191 Miliary Tubercle, Nervous System, (23), 15, 315 Milk, Deficiency of, 173 - fever, 167 - Poisonous, 209 Millstone-maker's phthisis, 85 Miner's asthma, 85 Mineral substances, Wound poisoned by, 213 Miscarriage, see Premature labour, 161 Mitral valve, Disease of the, 67 Moist tetter, see Eczema, 191 MOLLITIES (CEREBRI) ALBENS, 22 ---- FLAVENS, 22 - - RUBENS, 22 Mollities ossium, 175 MOLLUSCA VENENOSA, 208 Molluscum contagiosum vel sebaceum, 195,311

MOR

Molluscum fibrosum, Tumour, (197), 15, 309 - sebaceum, see Molluscum contagiosum, 15, 195, 311 Mollusks, Poisonous, 209 Monkshood, Poison, 205 MORBI ALVEOLORUM, 90 - ANI, 108 - ARTERIARUM, 72 ----- CEREBRI, (24), 72 - ARTICULORUM, 176 - AURICULE, 58 MORBI AURIS, 58 MORBI AURIS EXTERNÆ, 58 - - INTERNÆ, 62 ----- MEDLE, 60 - CAPSULARUM SUPRARENALIUM, 124 --- CAUSA AMPUTATIO, Opus chirurgicum, 282 -- CELLULARUM MASTOIDEARUM, 60 - CEREBRI, 18 - CERVICIS UTERI, 146 - colis, 136 MORBI CONCOCTIONIS APPARATUS, 86 MORBI CONJUNCTIVE, 32 — CORDIS EJUSQUE MEMBRANARUM, 66 - CORDIS SUBSTANTIA MUSCULARIS, 68 - CORNEÆ, 34 - CORPORIS THYROIDIS, 122 MORBI CORPORIS UNIVERSI, ETC., 4 MORBI CORPORIS CILIARIS, 40 - CUTIS, 188 - -- PARASITICI, 196 MORBI DIÆTETICI, 12 MORBI DENTINÆ ET CÆMENTI, 92 - DENTIUM ALVEOLORUM ET GINGIVARUM, 90 - DUCTUUM JECORIS ET VESICULÆ FELLIS, 114 - ENDOCARDII, 66 MORBI EX EVOLUTIONE, 14 MORBI FAUCIUM ET PALATI, 96 - FORAMINIS AURIS, 58 - FUNICULI SEMINALIS, 138 MORBI GENERALES, 4 MORBI GENITALIUM, 134 MORBI GENITALIUM MULIEBRIUM, 142 - - VIRILIUM, 134 - GINGIVARUM, 92 - GLANDULE PROSTATE, 136 — — тнумі, 122 - GLANDULARUM LYMPHATICARUM, 120 ----- SALIVOSARUM, 98 - GLOBI OCULI, 46

MOR	MOR
MORBI INTESTINORUM, 104	MORBI QUI E CAUSIS EXTERNIS
- IRIDIS, 38	ORIUNTUR, 10
- ITINERIS URINÆ VIRILIS, 134	MORBI QUI EX VENENIS MORBIDIS
- JECORIS, 112	ORIUNTUR, 4
- LABRORUM, 86	Morbi pulmonis, 82
- LARYNGIS, 78	- RECTI INTESTINI ET ANI, 108
LENTIS EJUSQUE CAPSULE, 44	- RENUM ET DUCTUUM, 126
- LIENIS, 118	- RETINÆ, 44
- LINGUÆ, 96	MORBI SANGUINIS APPARATUS, 66
- LOCALES, 18	Morbi scroti, 138
- MAMMÆ FŒMINEÆ, 170	SPINÆ, 180
MAMMILLE VIRILIS, 172	TUBI EUSTACHIANI, 60
- MAXILLARUM, ITEM ANTRI, 90	- TUNICÆ CHOROIDIS ET CORPORIS CILIARIS, 40
MEDULLÆ DENTIUM, 90	scleroticæ, 36
- MEMBRANÆ TYMPANI, 60	MORBI SPIRITUS ORGANORUM, 76
- MEMBRANARUM CORDIS, 66	MORBI SPIRITUS ORGANORUM AD PARTES SINGU-
- MUSCULORUM, 182	LAS NON RESTRICTI, 76
APPARATUS OCULI, 50	- TENDINUM, 184
MORBI NASI, 62	- TESTICULORUM, 140
MORBI NERVI OPTICI, 42	- TRACHEÆ ET BRONCHIORUM, 80
- NERVORUM APPARATUS, 18	- TUBI EUSTACHIANI, 60
MORBI NON IN CLASSES DISTRIBUTI, 14	
MORBI OCULORUM, 32	- TUNICÆ CHOROIDIS, 40
MORBI ŒSOPHAGI, 100	
- ORBITÆ ET PARTIUM VICINARUM, 56	- TYMPANI, 60
MORBI ORGANORUM CORPUS MOVEN-	- URETHRÆ, 134 MORBI URINÆ APPARATUS, 126
TIUM, 174	MORBI UTERI ET LIGAMENTORUM ET VICINI PERI-
MORBI ORGANORUM LYMPHATICORUM,	TONEI, 146
118 Norma ann 88	- VAGINÆ, 150
MORBI ORIS, 88	- VAUNARUM CORDIS, 66
- OSSICULORUM TYMPANI, 60	- VALUARCA CORDIS, 00 - VASORUM SANGUIFERORUM, 72
- OSSIUM, 174	- VELAMENTORUM HERNIARUM, 108
- OVARII, 142	- VENARUM, 74
- PALATI ET FAUCIUM, 96 - PALPEBRARUM, 54	ET SINUUM CEREBRALIUM, (24), 74
- PANCREATIS, 116	- VENTRICULI, 102
MORBI PARASITICI, 10	- VESICÆ, 130
MORBI PARTIUM SINGULARUM, (18)	- VULVE, 152
MORBI PENIS, 136	Morbid Exhalations, Poison, 211
- PERICARDII, 66	- Secretions, Wound poisoned by, 213
- PERIOSTEI DENTIUM, 92	MORBILLI, 4
- PERITONÆI, 116	MORBUS ADDISONI, 124
- PHARYNGIS ET GESOPHAGI, 100	- ARTERIARUM CORONARIARUM, 70
- PLEURÆ, 86	— Вліднтіі, 126

EXPLANATIONS.—The names for common use are printed in Egyptian type, Latin names proper in ROMAN SMALL CAPITALS, and Synonyms, which are not to be employed in the registration of diseases, in *Italics*. The figures refer to the page where the disease is to be met with; the figures without brackets indicating where the disease should be registered; and the figures within brackets where the disease is entered for the sake of classification only, and not for registration.

(380

MOR

MORBUS BASEDOVII, (58), (70), 124 Morbus caruleus, vide CYANOSIS, 70 Morbus Charcotii, (178), 22 - COLLOIDES, 312 - COX.E., (178), 14 Morbus coxæ, (179), 15 Morbus Gravesii, (58), (70), 124 - HODGKINH, vide LYMPHADENOMA, 122 - LANARIUS, 10 (No. 34) - LIENIS AMYLOIDES, 118 - POTTII, 180 - PARASITICUS, (4) - - ANI, (110), 10 - - AURIS, (60), 10 - - BRONCHIORUM, (80), 10 -- -- CEREBRI, (22), 10 — CORPORIS THYROIDIS, (124), 10 - -- VITREI, (46), 10 — — IN CANALICULO, (52), 10, 290 - - JECORIS, (114), 10 - - LIENIS, (120), 10 — — MAMMÆ MULIEBRIS, (172), 10 - - NERVORUM APPARATUS, (22), 10 - - ORIS, (88), 10 - - OVARII, (144), 10 - - PALPEBRARUM, (56), 10 - - PERITONÆI, (118), 10 - - PULMONIS, (84), 10 — — RECTI INTESTINI, (110), 10 - - RENUM, (128), 10 - - SPINÆ, (182), 10 - - SUBSTANTLE MUSCULARIS CORDIS, (70), 10 - - TRACHEÆ ET BRONCHIORUM, (80), 10 — TUNICÆ CONJUNCTIVÆ, (34), 10 - - VASORUM LYMPHIFERORUM, (122), 10 - - VENARUM, (76), 10 — — VENTRICULI, (102), 10 - SYPHILITICUS ARTERIARUM, (72), 8, 312 - CORDIS SUBSTANTLE MUSCULARIS, (70), 8, 312 - - MUSCULORUM, (184), 8, 312 — — NERVORUM APPARATUS, (22), 8, 312 - -- UTERI, (150), 8, 312 Morphia, Poison, 207

MUS

Morphœa, see Scleroderma, 193 MORS REPENTINA POST PARTUM, 170 MORULA, (196, 312), 16 Mouldy bread, Poison, 207 Mouth, Cyst of, 89 Diphtheria of, (89), 7 - Diseases of, 89 Inflammation of, see Stomatitis, 89 - Malignant New Growth of, (89), 15 -- Non-malignant New Growth of, (89), 15 - Noma of, 89 Parasitic Disease of, (89), 11, 290 — Syphilis of, (89), 9, 313 - Wound of the neck, from the, 233 Movable Kidney, 129; Malformation, 15, 303 Mucocele, see Retention tumours, (309); see Dacryocystitis, 53 MUCOUS MEMBRANE AND SUBMUCOUS TISSUE, INJURIES OF, 225 Mucous membrane Abrasion of, 13, 225 — — Burns and scalds of, 13, 225 ---- Contusion of, 13, 225 Effects of irritants or corrosives on, 13, 225 Foreign bodies in, 13, 225 - polypus, see Adenoma, 15, 311 - tubercle, see Papilloma, 15, 311 Mucous tumour, see Myxoma, 15, 309 MÜLLERI DUCTUS PERSISTENS, Deformitas ingenita, 14, 296 Multiple injury, 215 Mumps, 7 MUSCA CÆSAR, Parasite, 288 - CARNARIA, Parasite, 288 - CIBARIA, Parasite, 288 - DOMESTICA, Parasite, 288 - LARVARUM, Parasite, 288 - NIGRA, Parasite, 288 - STABULANS, Parasite, 288 - VOMITORIA, Parasite, 288 Muscæ volitantes, 51 Muscles, Abscess of, 183 - Atrophy of, 183 Bruise of, 13, 223 Contracture of, 185 — Cramp of, see Spasm, (185), 27 Cyst of, 185

- Diseases of, 183

- Displacement of, 13, 223

- Erectile tumour of, (185), 15

(

MUS

Muscles, Exhaustion of, 185

- Fatty degeneration of, 183
- — infiltration of, 183
- Fibroid degeneration of, 183
- --- Gangrene of, 183
- Hypertrophy of, 183
- Inflammation of, 183
- Injuries of, (185), 13, 223
- Malignant New Growth of, (185), 15
- Non-malignant New Growth of, (185), 15
- Operations on, 281
- Ossification of, 185
- Paralysis of, (185), 25
- Parasitic diseases of, (185), 11, 286
- Progressive atrophy of, see Miliary sclerosis of cord, 23
- Rupture of, from external violence, 13, 223
- — from violent contraction, 13, 223
- Spasm of, (185), 27
- Spontaneous rupture of, 185
- Strain of, 13, 223
- Syphilitic disease of, (185), 9, 313
- Wounds of, 13, 223
- Muscle-tissue tumour, see Myoma, 15, 311
- Muscular atrophy, Progressive, see Sclerosis of the spinal cord, 23
- MUSCULORUM ABSCESSUS, 182
- APPARATUS OCULI MORBI, 50
- ATROPHIA, 182
- CONTRACTIO, 184
- contusio, 222
- CYSTIS, 184
- DEGENERATIO ADIPOSA, 182
- - FIBROSA, 182
- DIRUPTIO, 222
- — EX CONTRACTIONE VIOLENTA, 222
- - EX VI EXTERNA, 222
- - SPONTANEA, 184
- GANGRÆNA, 182 - HYPERTROPHIA, 182
- --- IN CALCEM CONVERSIO, vide MUSCULORUM OSSIFICATIO, 184
- INFILTRATIO ADIPOSA, 182

- INFLAMMATIO, 182

NAR

MUSCULORUM LESIONES, (184), 12, 222 - LOCO MOTUS, 222 - MORBI, 182 - MORBUS SYPHILITICUS, (184), 8, 312 — PARASITICUS, (184), 4, 285 - OSSIFICATIO, 184 — PARALYSIS, (184), 24 - SPASMUS, 26 --- TONICUS, 26 - CLONICUS, 26 - STREMMA, 222 Musculorum tumour spongiosus, vide TUMORES NON MALIGNI, (184), 14 MUSCULORUM TUMORES MALIGNI, (184), 14 - VULNUS, 222 Mutilation of genitals, 13, 243 MUTATIO LOCI ET PARTIUM POSITURA INUSITATA IN FŒTU INGENITA, Deformitas ingenita, 302 MUTITAS, 28 Mydriasis, 39 Myelitis, 21 MYELITIS CORNUUM ANTERIORUM, 20 Myelitis of the anterior cornua, 21 Myeloid sarcoma, Tumour, 15, 313 Myocarditis, 69 Myo-fibroma, see Myoma, 15, 311 MYO-FIBROMA LIGAMENTORUM UTERI(146),14,310 - OVARII, (144), 14, 310 - UTERI, (148), 14, 310 - VAGINÆ, (152), 14, 310 Myoma, Tumour, 15, 311 Myopia, 49 Myosis, 39 MYOTOMIA, Opus chirurgicum, 280 Myotomy, Operation, 281 Myxœdema, 15 Myxoma, Tumour, 15, 309

Nævus, see Non-malignant New Growth of Skin, (197), 15, 77, 311 Nail, Ingrown, see Onychia, 195 Nares, Plugging for Epistaxis, Operation, 257 NARIUM CARTILAGINES LOCO MOTE, 228

EXPLANATIONS .- The names for common use are printed in Egyptian type, Latin names proper in ROMAN SMALL CAPITALS, and Synonyms, which are not to be employed in the registration of diseases, in Italics. The figures refer to the page where the disease is to be met with ; the figures without brackets indicating where the disease should be registered ; and the figures within brackets where the disease is entered for the sake of classification only, and not for registration.

NAR

NARIUM CONTRA EPISTAXIM OBTURATIO, OPUS chirurgicum, 256 Narrowing and obliteration of arteries, 73 - of the larynx, 79 Nasal bones, Fracture of, 229 - cartilages, Dislocation of, 229 - catarrh, 63 - duct, Diseases of, 53 NASI ABSCESSUS, 62 - CARTILAGINUM NECROSIS, 64 - CYSTIS SEBACEA, 64 - ET BUCCARUM FISSURA, Deformites ingenita, 14, 298 FISSURA, Deformitas ingenita, 14, 298 - HYPERTROPHIA, 62 - INFLAMMATIO, 62 NASI MORBI, 62 NASI SEPTUM PERFORATUM, 64 - ULCERATIO, 64 Naso-pharyngeal polypus, (65), 15, 309, 311 NASUS AUT IMPERFECTUS AUT NULLUS, Deformitas ingenita, 14, 292 Nebula, see Cornea, Opacity of, S7 Neck, Contusions of soft parts of, 231 - Injuries of, 231 - Wound of, 233 — — — from the mouth, 233 — — — Opening air-passages, 233 _ _ _ _ cesophagus, 233 - - Superficial, 233 Necrosis of the alveoli, 93 - - bone, 175 _ _ _ Central, 175 — — — Intra-osseous, 175 — — cartilages of the larynx, 79 _ _ _ nose, 65 ____ trachea, 81 — — dentine and cementum, 93 — — internal ear, 63 — — nose, 65 — — orbit, 57 - - ossicles of ear, 61 - - spine, 181 NECROSIS ALVEOLORUM, 92 - AURIS INTERNÆ, 62 - CARTILAGINUM LARYNGIS, 78 ----- NASI, 64 - DENTINÆ ET CÆMENTI, 92 - NASI, 64 - ORBITÆ, 56

NER

NECROSIS OSSICULORUM AUDITUS, 60 - ossium, 174 - - CENTRALIS, 174 - - INTRA OSSA, 174 - SPINE, 180 NEMATODA, Parasites, 286 NEOPLASMA, (2) Nephralgia, 129 NEPHRECTOMIA, Opus chirurgicum, 268 Nephrectomy, Operation, 269 NEPHRITIS ACUTA, 126 - ACUTA DESQUAMANS, vide NEPHRITIS ACUTA, 126 - DIFFUSA, vide NEPHRITIS ACUTA, 126 - INTERSTITIALIS CHRONICA, 126, vide MORBUS BRIGHTII - TUBALIS, vide NEPHRITIS ACUTA, 126 - SUPPURANS DISSEMINATA, vide RENUM ABSCESSUS, 126 Nephritis, Acute, 127 Nephritis, Acute desquamative, see Acute nephritis, 127 — Chronic diffuse, see Chronic nephritis, 127 - parenchymatous, see Chronic nephritis, 127 NEPHROLITHOTOMIA, vide CALCULORUM RENA-LIUM ABLATIO, Opus chirurgicum, 268 Nephro-lithotomy, see Removal of renal calculi, Operation, 269 NEPHROTOMIA, Opus chirurgicum, 268 Nephrotomy, Operation, 269 Nerves, Atrophy of, 19 Compression of, 219 - Continuity of, with nervous centres, incomplete, Malformation, (25), 15, 293 - Contusion of, 219 - Diseases of, 19 - Inflammation of, see Neuritis, 21 - Injuries of, 219 Operations on, 253 Reunion of divided, Operation, 253 - Rupture of, 219 - Sclerosis of, 23 - Section of, Operation, 253 - Strain of, 219 - Stretching of, Operation, 253 - Wound of, 219 Nerve, optic, Diseases of, 43 - - tissue tumour, see Neuroma, 311 NERVI EXTENSIO, Opus chirurgicum, 252 - OPTICI MORBI, 42

NER NERVI OPTICI INVOLUCRI FISSURA, Deformitas ingenita, (42), 14, 298 NERVORUM APPARATUS MORBI, 18 NERVORUM COMPRESSIO, 218 - CONTUSIO, 218 - CUM CENTRIS SUIS COMMISSURA IMPERFECTA. Deformitas ingenita, 14, 292 - DIRUPTIO, 218 - FIBRÆ OPACÆ, vide DEFORMITATES INGENITÆ RETINÆ, (44), 14 - LESIONES, 218 - STREMMA, 218 - VULNUS, 218 Nervous System, Diseases of, 19 - - Anæmia, 19 - - Atrophy, 19 --- Cyst, 23 - - Congestion, 19 - - Dropsy, and varieties, 19 - - Hæmorrhage, 19 - - Hypertrophy, 19 - - Inflammation, 21 — Injuries, (23), 13, 219, 227, 237 (24), 12— Malformations of, (25), 15, 293, 299, 301, 303 - - Malignant New Growth, (23), 15 - - Non-malignant New Growth, (23), 15 — — Parasitic disease, (23), 11 — — Syphilis, (23), 9, 313 — — Tuberculosis, (23), 15, 315 Nettle rash, see Urticaria, 191 Neuralgia, 29 - of the anus, 29, 113 - - bladder, (133), 29 Neuralgia of the breast, female, see Mastodynia, (173), 29 Neuralgia of the eyeball, 29, 51 - Facial, 29 - of the joints, (181), 29 - - larynx, 29, 81 — — rectum, 29, 113 — — spermatic cord, (141), 29 — — testicle, (143), 29 Noma, 89 NEURALGIA ARTICULORUM, (180), 28 - FACIEI, 28

- FUNICULI SEMINALIS, (140), 28

NON

NEURALGIA GLOBI, 28, 50 - ISCHIAS, vide NEURALGIA, 28 - LARYNGIS, 80, 28 Neuralgia mammæ muliebris, vide MASTODYNIA. (172), 28NEURALGIA RECTI INTESTINI ET ANI, 28, 112 - TESTICULORUM, (142), 28 - VESICE, (132), 28 Neuritis, 21 NEURITIS OPTICA, vide NERVI OPTICI INFLAM-MATIO, 42 Neuroglia tumour, see Glioma, 311 Neuroma, Tumour, 311 NEURORETINITIS, 42 NEUROTOMIA, Opus chirurgicum, 252 New blood vessels in vitreous, 47 New Growth, Malignant, 15 - - Non-malignant, 15 NICOTINA, Venenum, 206 Nicotine, Poison, 207 Night-blindness, 49 NIMII CALORIS EFFECTUS, NERVORUM APPARATUS, - NISUS ET INTENTIONIS EFFECTUS, 12 NIPHABLEPSIA, 48 Nipple (of the female breast), Chapped, 173 - - - Deficient number of, Malformation, (173), 15 - - - Depressed, 173 - Excessive number of, Malformation, (173), 15, 303 - - - Ulcerated, 173 Nitric acid, Poison, 201 - vapours, Poison, 209 Nitrite of Amyl, Gaseous poison, 209 Nitro-benzol, Poison, 203 NITROBENZOLEUM, Venenum, 202 Nitro-glycerine, Poison, 203 NITROGLYCERINUM, Venenum, 202 Nitrous oxide, Poison, 211 Node, see Circumscribed periostitis, 175 NODI OSSIUM, vide OSSIUM INFLAMMATIO, 174 Non-malignant New Growth, 15 Non-malignant New Growth of the abdomen, see — — — of the peritoneum, (119), 15

EXFLANATIONS.—The names for common use are printed in Egyptian type, Latin names proper in ROMAN SMALL CAPITALS, and Synonyms, which are not to be employed in the registration of diseases, in *Italics*. The figures refer to the page where the disease is to be met with ; the figures without brackets indicating where the disease should be registered ; and the figures within brackets where the disease is entered for the sake of classification only, and not for registration.

NON Non-malignant New Growth of the alveoli, (95), 15 - — — — antrum, (91), 15 - - - - anus, (111), 15 - - - auricle, (59), 15 - - - bladder, (131), 15 _ _ _ bones, (177), 15 _ _ _ brain, (23), 15 — — — breast, female, (173), 15 _ _ _ bronchi, (81), 15 — — — — choroid, (41), 15 — — — conjunctiva, (33), 15 — — — — connective tissue, (189), 15 - <u>— — — cornea</u>, (37), 15 - - - dental periosteum, (95), 15 ____ pulp, (91), 15 — — — dentine and cementum, (93), 15 — — — eyelids, (55), 15 — — — — Fallopian tube, (145), 15 --- - fauces, (99), 15 — — — — female breast, (173), 15 - - - gall bladder, (115), 15 ____ gums, (95), 15 _ _ _ heart, (71), 15 — — hepatic ducts, (115), 15 - — — — intestines, (105), 15 - - - - iris, (41), 15 - - - jaws, (91), 15 – — — joints, (179), 15 ---- kidney, (129), 15 — — — lacrymal apparatus, (53), 15 ____ lips, (87), 15 _ _ _ liver, (115), 15 _ _ _ lung, (85), 15 — — — lymphatics, (121), 15 - — — male breast, (175), 15 - — — membranes of the heart, (69), 15 -- mouth, (89), 15 - — — muscles, (185), 15 - - - nervous system, (23), 15 _ _ _ nose, (65), 15 - - - - cesophagus, (101), 15 — — — — optic nerve, (43), 15 - - - ovary, (145), 15 - _ _ palate, (99), 15 — — — — pancreas, (117), 15 _ _ _ penis, (137), 15

_ _ _ pericardium, (69), 15 - — — — peritonæum, (119), 15

NOS Non-malignant New Growth of the pharynx, (101), 15 - _ _ pleura, (87), 15 - - - prostate gland, (137), 15 – rectum, (111), 15 - - - retina, (45), 15 — — — sclerotic, (37), 15 — — — scrotum, (139), 15 — — — spermatic cord, (141), 15 — — spinal cord, (23), 15 ----- spine, (183), 15 ----- spleen, (121), 15 — — — stomach, (103), 15 — — — — suprarenal capsules, (125); 15 — — — tendons and fasciæ, (185), 15 — — — testicle, (141), 15 — — — thymus, (123), 15 ---- tongue, (97), 15 ----- tonsils, (99), 15 ____ tympanum, (61), 15 — — — uterine ligaments, (147), 15 — — — uterus, (149), 15 - - - vagina, (153), 15 - _ _ _ vulva, (155), 15 Non-metals and their compounds, Poisons, 201 Nose, Abscess of the, 63 absent or imperfect, Malformation, (65), 15, 293 NOSE, DISEASES OF, 63 Nose, Fissure of, Malformation, (65), 15, 299 - Foreign bodies in, (65), 13, 227 - Hypertrophy of, 63 - - of the mucous membrane of the, 63 skin and sebaceous glands of the, 63 - imperfect, Malformation, (65), 15, 293 Nose, Lipoma of, see Hypertrophy of, 63 Nose, Malformations of, (65), 15, 293, 299 Inflammation of, 63 Injuries of, (65), 13, 227, 229 - Malignant New Growth of, (65), 15 - Non-malignant New Growth of, (65), 15 - Operations on, 257 - Perforation of the septum of the, 65 - Polypus of, see Non-malignant New Growth of, (65), 15, 309, 311 - - Naso-pharyngeal, see Non-malignant New Growth of, (65), 15, 309, 311 - Restoration of, Operation, 257

2 c

(

NOS	ŒSO
Nose, Sebaceous cyst of, 65	Occlusion of arteries by compression, 73
- Syphilis of, (65), 9, 313	Fallopian tube, 147
- Ulceration of, 65	external os of the uteras, 151
- Wart of, see Non-malignant New Growth	internal os of the uterus, 151
of, (65), 15, 311	canal of the uterus, 151
NOTARIORUM SPASMUS, vide MUSCULORUM SPAS-	— — vagina, 153
MUS, 26	
Noxious effluvia, Poison, 211	Oculi contusio, 228
Nutmeg Liver, see Congestion of Liver, 113	- EXCISIO, Opus chirurgicum, 254
Nux vomica, Poison, 207	- IMPERFECTI, Deformitas ingenita, (48), 14, 292
Nyctalopia, see Night-blindness, 49	OCULORUM DEFECTUS, Deformitas ingenita, (48),
Nystagmus, 51	14, 292
	OCULORUM MORBI, 32
	Odontalgia, 96
OBESITAS, 188	Odontalgia, see Tooth-ache, 97
Obesity, 189	Odontoma, see Osteoma, (93), 15, 309
Oblique inguinal hernia, 107	ODORATUS PERDITUS AUT DEPRAVATUS, 64
Obliteration of arteries, 73	Ædema glottidis, 79
hepatic duct, 115	- of the conjunctiva, 33
lymphatic vessels, 123	connective tissue, 189
varices, Operation, 261	— — lungs, 83
	optic disc, 43
Obstetric operations, 275	— — penis, 137
OBSTRUCTIO ARTERIARUM EX IMPACTIS COAGULIS,	— — scrotum, 139
74	— — vulva, 155
- DUCTUUM JECORIS ET VESICULÆ FELLIS, 116	ŒDEMA LABIORUM VULVÆ, 154
- DUCTUS PANCREATIS, 116	- OPTICI DISCI, 42
- INTESTINORUM, 106	- PENIS, 136
- TUBÆ EUSTACHIANÆ, 60	- PULMONUM, 82
- VENARUM, 74	- SCROTI, 138
Obstruction of arteries by clots, 75	- SUB TUNICA CONJUNCTIVA, 32
the hepatic ducts and gall bladder, 117	ŒNANTHE CROCATA, Venenum, 204
— — Eustachian tube, 61	ESOPHAGI CATHETERISMUS, Opus chirurgicum,
— — intestines, 107	262
— — lymphatic vessels, 123	- PERFORATIO, 100
pancreatic duct, 117	- VARIX, 100
thoracic duct, Note, 123	Esophagus, Catheterisation of, Operation, 263
— — vena portæ, 115	- Diseases of, 101
— — veins, 75	- Foreign bodies in, (101), 13, 233
OBTURATIO, vide LÆSIONES MECHANICÆ, (2)	- impervious, Malformation, (101), 15, 295
Obturator hernia, 107	- Injury of, by corrosive substances, (101),
Occlusio tubæ Fallopianæ, 146	13, 233
- UTERI, 150	- Malformations of, (101), 15, 295
- VULVÆ, 154	— Paralysis of, (101), 25

ŒSO

Esophagus, Perforation of, 101 - Stricture of, 101 Ulceration of, 101 - Varix of, 101 **E**SOPHAGUS IMPERVIUS, Deformitas ingenita, (100), 14, 294 ESOPHAGOTOMIA, Opus chirurgicum, 264 Esophagotomy, Operation, 265 Estrus hominis, Parasite, 287 Guildingii, Parasite, 287 Livingstonii, Parasite, 287 Oldium albicans, Parasite, 290 Oil of bitter almonds, Poison, 203 Old age, 15 OLEUM AMYGDALÆ AMARÆ, Venenum, 202 - CROTONIS, Venenum, 204 Omental Hernia, (107), 119 Onychia, see Whitlow, 195 Onyx, see Circumscribed suppurative Keratitis, 35 OÖPHORECTOMIA, Opus chirurgicum, 272 Oophorectomy, 273 Oöphoritis, see Inflammation of the ovary, 143 **OPACITATES CORPORIS VITREI, 46 Opacities of vitreous**, 47 **Opacity** of cornea, 37 Opaque capsule, Extraction of, Operation, 255 - Laceration of, Operation, 255 **Opening of Abscess**, Operation, 251 **OPERA CHIRURGICA**, 250 **OPERA AD LABRUM RESTITUENDUM**, 258 - - PALPEBRAM RESTITUENDAM, 252 — — VAGINAM CONTRAHENDAM, 274 - ADVERSUS ANUM IMPERVIUM, 266 - - CICATRICES, 280, 282 - - COCCYGODYNIAM, 274 - - CONCRETA SALIVOSA, 258 — — CYSTIM HYDATICAM, 250 - - ECTROPION, 252 — — ENTROPION, 252 - - EPIPHORAM, 252 — — EPISPADIAM, 270 — — FISTULAM IN ABDOMINE SIVE VENTRE, 264 ---- ANO, 264 - - - LACRYMALEM, 252 - - - RECTUM INTER ET VAGINAM, 274 ------ SALIVOSAM, 258 - -- UTERUM INTER ET VESICAM, 274 - - VESICAM INTER ET VAGINAM, 274

— — FRACTURAM NON COEUNTEM, 278

— — GLANDULÆ LACRYMALIS MORBUM, 252

OPE

OPERA ADVERSUS HÆMATOCELEM, 272 - --- POST UTERUM ET ABSCESSUM, 274 - - HEMORRHAGIAM, 260 ---; -- OBTURATIO VAGINÆ, 274 - - HÆMORRHOÏDES, 266 - - HERNIAM, 264 - - HYDROCELEM, 272 — — JECORIS CYSTIM HYDATIDICAM, 266 - - LABRUM LEPORINUM, 258 - - LACRYMARUM INTERCLUSIONEM, 252 — MENSTRUA RETENTA, 274 - -- MORBUM GLANDULÆ LACRYMALIS, 252 - -- PALATUM FISSUM, 258 — PARAPHIMOSIM, 270 - - PERINEUM RUPTUM, 274 - - Phimosim, 270 - - PTERYGION, 252 - - RANULAM, 256 - - RECTI INTESTINI STRICTURAM, 264 - - RHAGADAS IN ANO, 266 — — STAPHYLOMA, 254 - - STRABISMUM, 252 - - STRANGULATIONEM (INTESTINI), 264 ----; ILLÆSO VELAMENTO, 264 — — SYMBLEPHARON ET ANKYLOBLEPHARON, 252 — — TESTICULI FUNGUM, 272 - - TRICHIASIM, 252 — — ULCUS VETUSTUM, 282 ----- UNGUEM, 252 - -- UTERI CERVICIS LACERATIONEM AUT FIS-SURAM, 274 — UVATIONEM OCULI, 254 - - VAGINÆ AUT UTERI ATRESIAM, 274 - - VESICÆ EXTROVERSIONEM, 270 CIRCA ANEURYSMATA, 260 - -- ; -- LIGATURAM, 260 - - - ; - CIRCULATIONIS IN MEMBRO CO-HIBITIONEM PERFECTAM, 260 - - - ; - CONTRECTATIONEM, 260 ---; -- FLEXIONEM, 260 - - - ; - SACCI IPSIUS DIRECTAM COMPRES-SIONEM, 260 - SECTIONEM ET LIGATURAM IN-TERNAM, 260 - - - SANGUINIS COAGULATIONEM ARTI-FICIOSAM, 260

2 c 2

OPE	OPE
Opera circa arterias, 258	OPERA NON IN CLASSES DISTRIBUTA, 282
ANEURYSMATA; ACUPRESSURA, 258	- OBSTETRICIA, 274
	AD OVUM TOLLENDUM, 276
	PARTUM INDUCENDUM, 276
ARTICULOS, 278	SECUNDAS ANTE PARTUM EVELLENDAS,
	276
; EXCISIO ARTICULORUM, PERFECTA AUT	TOLLENDAS, 276
IMPERFECTA, 278	- PISTORIA, Venenum, 208
; EXTENSIO AUT FLEXIO VIOLENTA, 278	OPERATIONS, SURGICAL, 251
; LOCO MOTORUM RESTITUTIO, 278	Operations for abdominal fistula, 265
; PARACENTESIS AUT ASPIRATIO, 280	— — anal fissure, 267
	cure of aneurysms, 261
— — AUREM, 254	
	261
CONCOCTIONIS ORGANA, 262	complete (or by partial), arrest
CORPUS THYROIDE, 268	of the circulation in a limb, 261
— — ситем, 282	compression of the artery, 261
— — GENITALIA MULIEBRIA, 272	direct compression of sac, 261
VIRILIA, 270	— — — — flexion, 261
— — маммам, 278	
— — MEMBRA INTEGRA, 280	from within the sac, 261
— — MUSCULOS, 280	— — — — ligature of artery, 261
— — NASUM, 256	manipulation, 261
— — NERVOS, 252	- for ankyloblepharon, 253
OCULUM ET EJUS APPENDICES, 252	— on arteries, 259
Organa corpus moventia, 278	— — — by acupressure, 259
— — ORGANA LYMPHATICA, 266	— — — — ligature, 259
— — OS ET ALIAS CAPITIS ET FACIEI PARTES, 256	— — — — temporary constriction, 259
— — OSSA, 278 *	— on bones, 279
— — —; OSSIUM EXCISIO, 278	— for atresia of vagina, 275
; ex capite. Terebratio, 256	— — — — uterus, 275
— — — ; — ITERATA FRACTURA, 278	— on breast, female, 279
— — Palpebras, 252	— — bursæ, 281
	- Calculi, for removal of (for subdivision,
TENDINES, 280	see Calculi, removal of), 269
SANGUINIS APPARATUM, 258	— for chronic ulcer, 283
— — SPIRITUS ORGANA, 262	— — cicatrices, 281, 283
URINÆ APPARATUS, 268	— on circulatory organs, 259
— — VENAS, 260	- not classified, 283
; OBLITERATIO VARICUM, 260	- for cleft palate, 259
- IN HYDRONEPHROSI, 268	— — coccygodynia, 275
	- on connective tissue, 281
PYONEPHROSI, 268	- for contracting vagina, 275
	— on digestive organs, 263

OPE Operations for disease of the lacrymal gland, 253 - - ectropion, 253 - - enlarging os uteri, 273 — — — cervix uteri, 273 - - entropion, 253 - on the ear, 255 - for epiphora, 253 — — epispadias, 271 - - extraction of tooth, 259 - - extroversion of the bladder, 271 - on the eye and its appendages, 253 — — eyeball, 253 - - eyelids, 253 - - face, 257 - - fasciæ, 281 - for fissured cervix uteri, 275 - - fistula, abdominal, 265 _ _ _ in ano, 265 — — — lacrymalis, 253 - - recto-vaginal, 275 - - utero-vesical, 275 - - vesico-vaginal, 275 - - fracture, ununited, 279 — — fungus testis, 273 - on generative organs, male, 271 ____ female, 273 - for hæmatocele, 273 - hæmorrhage, 261 - - - by plugging the rectum, 267 ____ vagina, 275 - - hæmorrhoids, 267 — — hare-lip, 259 - on head, 257 - for hernia, Note, 265 — — — strangulation of, 265 ----- with opening of the sac, 265 - - - without opening of the sac, 265 - - - radical cure, 265 - - hydatid cyst, 251 ____ of liver, 267 - - hydrocele, 273 — — hypospadias, 271 - - imperforate anus, 267 - on joints, 279 - - - forcible extension or flexion, 279 _ _ _ _ incision, 279 - - - for reduction of dislocations, 279 - - - removal of loose bodies, 281 - for lacerated cervix uteri, 275

OPE

Operations for lacrymal gland, disease of, 253 - - - obstruction, 253 - on limbs as a whole, 281 - - lymphatic organs, 267 - - the mouth, 257 - - muscles, 281 - - nerves, 253 - - the nose, 257 - obstetric, 275 - on the organs of locomotion, 279

- for paraphimosis, 271

- on the penis, 271

- for perineal rupture, 275

- - phimosis, 271

- - plugging rectum for hæmorrhage, 267

- - pterygium, 253

 — removal of diseased lymphatic glands, 267

- - - foetal remains, 273

--- foreign bodies, 251

- - - part of rectum for cancer, 267

- - - - tumours, 251

— — — — uterus (whole), 273

---- above cervix, 273

- on respiratory organs, 263

for restoration of eyelid, 253

— — — of lip, 259

— resuscitation of drowned persons, 283

---- hanged persons, 283

— — recto-vaginal fistula, 275

- - retained menstrual fluid, 275

— — retro-uterine abscess, 275

— — — hæmatocele, 275

— — ruptured perineum, 275

- on the scrotum, 273

 for separation of the placenta before birth of child, 277

- on skin, 283

- for staphyloma, 255

— — strabismus, 253

— — stricture of the rectum, 265

— — — — urethra, 271

— — symblepharon, 253

- on tendons, 281

— — testes, 273
— — thyroid body, 269

- for trichiasis, 253

--- ulcer of the rectum, 267

1	-	E	
	Ľ.	15.	

Operations for an ununited fracture, 279 - on the urinary organs, 269 - varices, for the obliteration of, 261

— — veins, 261 (The other operations will be found scattered through the Index under their appropriate headings.) Ophthalmia, see Conjunctivitis, 33

- Chronic, 33
- Catarrhal, 33
- Diphtheritic, (33), 7
- Follicular, 33
- Gonorrhœal, (33), 11
- Granular, 33
- Herpetic, 33
- Membranous, 33
- Papillary, 33
- Phlyctenular, 33
- Purulent, 33
- of new-born infants, 33
- Pustular, 33
- Scrofulous, 33
- Tarsal, see Blepharitis, 55
- **OPHTHALMIA CHRONICA**, 32
- CATARRHALIS, 32
- FOLLICULARIS, 32
- GONORRHOÏCA, (32), 10
- GRANULARIS, 32
- HERPETICA, 32
- MEMBRANOSA, 32
- MUCOPURULENTA, vide O. CATARRHALIS, 32
- NEONATORUM, 32
- PAPILLARIS, 32
- -- PHLYCTENULARIS, 32
- PURULENTA, 32
- PUSTULARIS, 32
- SCROFULOSA, vide O. PHLYCTENULARIS, 32
- SIMPLEX, 32 - TARSI, 54
- Ophthalmoplegia externa, 25
- Opium, Poison, 207
- Optic Neuritis, see Inflammation of the optic nerve, 43 Orbit, Abscess of, 57
- ferred, Malformation, 15, 295

formation, 15, 295

tricle, through the ductus arteriosus, Mal-

Origins of aorta and pulmonary artery trans-

EXPLANATIONS .- The names for common use are printed in Egyptian type, Latin names proper in ROMAN SMALL CAPITALS, and Synonyms, which are not to be employed in the registration of diseases, in Italics. The figures refer to the page where the disease is to be met with ; the figures without brackets indicating where the disease should be registered ; and the figures within brackets where the disease is entered for the sake of classification only, and not for registration.

ORI Orbit, Caries of, 57 Cellulitis of, 57 - Diseases of, 57 Emphysema of, 57 - Erysipelas of, 57 - Hæmorrhage of, 57 - Injuries of parts within, (59), 231 - Malignant New Growth of, (57), 15 - Necrosis of, 57 - Non-malignant New Growth of, (57), 15 Periostitis of, 57 - Wounds of parts within, (59), 231 ORBITÆ ABSCESSUS, 56 - CARIES, 56 - EMPHYSEMA, 56 - ERYSIPELAS, 56 - ET PARTIUM VICINARUM MORBI, 56 --- HÆMORRHAGIA, 56 - NECROSIS, 56 - PERIOSTITIS, 56 - PHLEGMONE, 56 Orbital aneurysm, 59 Orchitis, 141 - acute, 141 - chronic, 141 Organic stricture of the male urethra, 135 substances, Poisons, 203 ORGANICA VENENA, 202 CORPUS MOVENTIUM ORGANORUM **MORBI**, 174 ORGANORUM LYMPHATICORUM MORBI, 118 ORGANORUM LYMPHATICORUM CORPORA ADVEN-TITIA, (220), 12 - LÆSIONES, (220), 12 Organs of locomotion, Operations on, 279 Orifices of heart obstructed or imperfect, Malformation, 15, 295 Origin of ascending aorta from left ventricle, and of descending aorta from right ven-

(391)

ORI

ORIS CYSTIS, 88 - GANGRÆNA, 88 - MORBI, 88 - MORBUS PARASITICUS, (88), 10, 290 - SYPHILIS, (88), 8, 312 - TUMORES MALIGNI, (88), 14 **Ornithomyia avicularis**, Parasite, 289 Os calcis, Dislocation of, 249 Os hyoïdes loco motum, 232 Os uteri, Operation for enlarging, 273 - Dilatation of, Operation, 277 - - Occlusion of (internal and external), 151 - obstacle to expulsion of fœtus, 161 - Rigidity of, obstacle to expulsion of fœtus, 161 - Stricture of, (internal and external), 151 Osmic Acid, Gaseous poison, 211 Ossicles of the tympanum, Diseases of the, 61 - - - Ankylosis of, 61 - - Necrosis of, 61 **OSSICULORUM ANKYLOSIS**, 60 - MORBI, 60 - NECROSIS, 60 **OSSIFICATIO MUSCULORUM**, 184 **Ossification of muscles**, 185 - - cartilages of larynx, 79 ____ ribs, 177 - trachea and bronchi, 81 OSSIS DEPRESSI ELEVATIO, Opus chirurgicum, 256 - ETHMOÏDIS ET VOMERIS NECROSIS, 64 - HYOÏDIS FRACTURA, 230 - IN OCULO FORMATIO, 48 - PECTORALIS FISSURA, Deformitas ingenita, 14, 298 - - FRACTURA, 234 - PETROSI NECROSIS, 62 - SCAPULARUM FRACTURA, 242 **OSSIUM ABSCESSUS CHRONICUS VEL LONGUS**, 174 — АТКОРНІА, 174 - CARIES, 174 - CYSTIS, 176 - DEGENERATIO ADIPOSA, 174 - EXCISIO, Opus chirurgicum, 278 - FACIEI HYPERTROPHIA, 90 - - FRACTURA, 228

OVA

OSSIUM FRACTURA SPONTANEA, 176 - -- NON COIENS, 176 - HYPERTROPHIA CONCENTRICA, 174 - - ECCENTRICA, 174 - INFLAMMATIO, 174 - ITERATA FRACTURA, Opus chirurgicum, 278 - MOLLITIES, 174 - NASALIUM NECROSIS, 64 - NECROSIS, 174 - NODI, 174 - PEDIS FRACTURA, 246 - (PRÆTER SPINAM) MORBI, 174 Osteitis, see Inflammation of bones, 175 - deformans, see Inflammation of bones, 175 Osteoarthritis, 15 - Chronic, of joints, (179), 15 - - of the spine, (181), 15 OSTEOARTHRITIS, 14 - CHRONICA sive LONGA, (178, 180), 14 Osteoid Carcinoma, Tumour, 313 - Enchondroma, see Chondroma, Tumour, 309 Osteoma, Tumour, 309 Osteo-malacia, see Mollities ossium, 175 Osteomyelitis, see Inflammation of bones, 175 Osteophyte, see Osteoma, Tumour, 309 OSTEOPHYTUM, 308 Osteoporosis, see Eccentric hypertrophy of bones, 175 OSTEOTOMIA, Opus chirurgicum, 278 Osteotomy, Operation, 279 OSTIA CORDIS OBSTRUCTA AUT IMPERFECTA, Deformitas ingenita, (68), 14, 294 OSTIUM AORTICUM OBSTRUCTUM AUT IMPER-FECTUM, Deformitas ingenita, (68), 14, 294 - DEXTRUM CORDIS OBSTRUCTUM, Deformitas ingenita, (68), 14, 294 — PULMONALE OBSTRUCTUM, (68), 14, 294 - SINISTRUM CORDIS OBSTRUCTUM, Deformitas ingenita, (68), 14, 294 Ostitis, see Inflammation of bones, 175 **Oval amputation**, Operation, 281 Ovarian cysts, Paracentesis of, Operation, 273 **OVARII** ABSCESSUS, 142 — АТВОРНІА, 142 - CYSTIS, 142 - EXSECTIO, Opus chirurgicum, 272 - HÆMORRHAGIA, 142 - HERNIA, 142; Deformitas ingenita, 14, 304

- HYPERTROPHIA, 142

OVA

OVARII INFLAMMATIO, 142 - MORBI, 142 OVARIORUM DEFECTUS (ALTERUTRIUS VEL UTRI-USQUE), Deformitas ingenita, (144), 14, 296 Ovariotomy, 273 OVARIUM LOCO MOTUM, 144 - PROLAPSUM, 144 - TRANSLATUM, 144 Ovary, Abscess of, 143 absent, one or both, Malformation, (145), 15 297 - Atrophy of, 143 --- Cyst of, and varieties, 143 - - - containing bones, teeth, etc., 145 — — — tegumentary structures, 145 - with intracystic growths, 143 Cystosarcoma of, see Cyst of, 143 - Dermoid cyst of, see Cyst of, 143 - Diseases of, 143 - Displacement of, 145 Ectopia of, Malformation, (145), 15, 305 - Fibroid tumour of, see Non-malignant New Growth of, (145), 15, 311 - Hæmorrhage of, 143 - Hernia of, 145; Malformation, (145), 15, 305 Hypertrophy of, 143 Inflammation of, 143 Malformations of, (145), 15, 297, 303, 305 - Malignant New Growth of, (145), 15 - Multiple cystic tumour of, see Cyst of, 143 - with intracystic growths, see Cyst of, 143 - Non-malignant New Growth of, (145), 15 - Parasitic disease of, (145), 11 - Prolapse of, see Displacement of, 145 - Proliferous cystic tumour of, see Cyst of, 143 - Simple cystic tumour of, see Cyst of, 143 - Transplantation of, see Displacement of, 145 - Tubercle of, (145), 15, 315 - MORBI, 54 Over-distention of the uterus, 161 Overlying, Asphyxia from, 215

PAL

Ovum, Removal of, Obstetric operation, 277 OXALAS POTASSÆ ACIDA, Venenum, 200 Oxalate of calcium calculus, 133 Oxalic acid, Poison, 201 Oxaluria, 131 OXIDUM CARBONICUM, Venenum, 208 NITROSUM, Venenum, 210 Oxyuris vermicularis, Parasite, 287 Ozæna, 65 Pachymeningitis, see Inflammation of the Dura mater, 21 Painful Menstruation, see Dysmenorrhea, 157 Pains and cramp, Spurious, during pregnancy, 159 Palate, Adhesions of the soft, 99 (No, 426) - Cleft, Malformation, (99), 15, 299 **Operation for**, 259 - Diseases of, 97 Palate, Fissure of, see Cleft P., Malformation, (99), 15, 299 Palate, Malformations of, (99), 15, 299 Malignant New Growth of, (99), 15 - Non-malignant New Growth of, (99), 15 - Paralysis of, (99), 25 PALATI ET FAUCIUM MORBI, 96 - -- PARALYSIS, (98), 24 - FISSURA, Deformitas ingenita, (98), 14, 298 - TUMÓRES MALIGNI, (98), 14 - - NON MALIGNI, (98), 14 PALATUM FISSUM, Deformitas ingenita, (98), 14 298 Palmar ganglion, Diffused, 187 - fascia, Contracted, 185 PALPEBRÆ IMPERFECTÆ, Deformias ingenita, (56), 14, 292 PALPEBRARUM DEFECTUS, Deformitas ingenita, (56), 14, 292 - ET OCULI LÆSIONES CHEMICÆ, 230 - FISSURA, Deformitas ingenita, (56), 14, 298

 PERPETUA CONJUNCTIO, Deformitas ingenita, (56), 14, 292

PAL

PALPEBRARUM VULNUS, 228 PALPITATIO ET TUMULTUS CORDIS, 70 Palpitation and irregularity of the action of the heart, 71 Palsy, see Paralysis, 25 Palsy, Lead, 27, 199 Palsy, Scrivener's, see Writer's cramp, 27 - Shaking, see Paralysis agitans, 27 Pancreas, Abscess of, 117 - Calculus of, 117 - Cyst of, 117 Diseases of, 117 - Malignant New Growth of, (117), 15 -- Non-malignant New Growth of, (117), 15 Obstruction of the duct of the, 117 PANCREATIS ABSCESSUS, 116 - CALCULUS, 116 - CYSTIS, 116 — DUCTUS OBSTRUCTIO, 116 - MORBI, 116 - TUMORES MALIGNI, (116), 14 Pangonia Brucei, Parasite, 288 PANIS MUCIDUS, Venenum, 206 Panophthalmitis, 47 PAPILLA MAMMÆ DEPRESSA, 172 - - SCISSA, 172 - --- ULCERATA, 172 Papillary fibroma, Tumour, 309 PAPILLITIS, vide NEURITIS OPTICA, 42 Papilloma, Tumour, 311 Paracentesis, Operation, 251 - Abdominal, 267 - Cephalic, 257 - of cysts in broad ligament, 273 - - fluid tumours, 251 - - - galvano-puncture, 251 - — — subsequent injections, 251 of hydrocele, 273 - Ovarian, 273 - of ovarian cysts, 273 - Pericardiac, 259 - of pleura, 263 tumours, 251 - Vesical, 269 - - above the pubes, 269 - - through the rectum, 269 PARACENTESIS ABDOMINIS, Opus chirurgicum, 266 - CAPITIS, 256

PAR

PARACENTESIS HYDROCELES, 272 - OVARII, 272 - PERICARDII, 258 - THORACIS, 262 - TUMORUM FLUIDORUM, 250 - VESICÆ, 268 — — PER RECTUM INTESTINUM, 268 - - SUPRA PUBEM, 268 Paralysis, Note, 25 - acute ascending, 25 after acute disease, 25 - agitans, 27 - of the bladder, (133), 25 Paralysis, Bulbar, see Glosso-labio-pharyngeal Paralysis, 25 Paralysis, Diphtheritic, (25), 7 - General, of the insane, 31 - Glosso-labio pharyngeal, Note, 25 Paralysis, Infantile, see Myelitis of the anterior cornua, 21 Paralysis of the intestines, 25, 109 Paralysis of the Iris, see Iridoplegia, 39 Paralysis of the larynx, 25, 81 - lips, 25, 89 - from Lathyrus, (207), 27 - Local, 25 — of muscles, (185), 25 - of the cesophagus, (101), 25 — — palate and fauces, (99), 25 — — pharynx, (101), 25 - - tongue, (97), 25 - Pseudo-hypertrophic, 27 - Toxic, 27 PARALYSIS ASCENDENS ACUTA, 24 - CARPUM DEBILITANS, 26 — DIPHTHERITICA, (24), 6 - EX LATHYRO (206), 26 — — Plumbo, 26, 198 - GLOSSOLABIOPHARYNGIA, 24 - INSANORUM GENERALIS, 30 - INTESTINORUM, 24, 108 Paralysis iridis, vide IRIDOPLEGIA, 38 PARALYSIS LINGUÆ, (96), 24 - LOCALIS, 24 - MUSCULORUM, (184), 24 - ŒSOPHAGI, (100), 24 - PHARYNGIS, (100), 24 - POST MORBUM ACUTUM, 24 - PSEUDOHYPERTROPHICA, 26 - TOXICA, 26

- VESICÆ, (132), 24

(394)

PAR

Parangi, (197), 17 PARANGIA, (196), 16 Paraphimosis, 137 **Operation for**, 271 Paraplegia, 25 PARASITES, DISEASES DEPENDENT ON, 11 Parasites, animal, 11 PARASITES, HUMAN, 284 Parasites, vegetable, 11 Parasitic disease, (5) - - of the bladder, (133), 11 - - bone, (177), 11 — — — the brain, (23), 11 - — breast, female, (173), 11 - - - canaliculus, (53), 11 -- -- connective tissue, (189), 11 - conjunctiva, (35), 11 -- -- external ear, (61), 11 - - eyelids, (57), 11 - gall bladder, (117), 11 - - heart, (71), 11 -- - hepatic ducts, (117), 11 - - - kidney, (129), 11 - - - lacrymal sac, (53), 11 ---- liver, (115), 11 - — — lung, (85), 11 — — lymphatics, (123), 11 - - mouth, (89), 11 — — — muscles, (185), 11 - - - ovary, (145), 11 - — — peritonæum, (119), 11 - - rectum, (111), 11 - - - skin, (197), 11 - - - spine, (183), 11 - — — spleen, (121), **11** — — stomach, (103), 11 — — — trachea and bronchi, (81), 11 - - - thyroid body, (125), 11 - — — uterus, (151), 11 — — veins, (77), 11 - vitreous humour, (47), 11 - invasion, (5)

PAR PARASITI ANIMALES, 10, 284 - VEGETABILES, 10, 290 Parietes (of chest), Wound of, 235 PARONYCHIA, 194 PAROTITIS, (98), 6 Parovarian cyst, (309), 147 PAROVARII CYSTIS, (308), 146 Paroxysmal sick-headache, 29 (No. 119) Paroxysmal Hæmaturia, see Intermittent Hæmaturia, 131 Hæmatinuria, see Intermittent Hæmaturia, 131 - Hæmoglobinuria, see Intermittent Hæmaturia, 131 PARTES EXTERIORES GENITALIUM MULIEBRIUM INFANTILIBUS SIMILES, Deformitas ingenita, (154), 14, 296 PARTIS AUT PARTIUM E LOCO EXPULSIO, 218 - AVULSIO, 218 - COMPRESSIO PERFECTA, 218 - INTESTINORUM EXCISIO, Opus chirurgicum, 264 - MOLLIS DIRUPTIO, 218 - PHARYNGIS EXCISIO, Opus chirurgicum, 262 - RECTI INTESTINI ADVERSUS CARCINOMA ABscissio, Opus chirurgicum, 266 - VENTRICULI EXCISIO, Opus chirurgicum, 264 PARTIUM EXTERIORUM GENITALIUM VIRILIUM DEFECTUS, Deformitas ingenita, (138, 142), 14, 296 - - MULIEBRIUM DEFECTUS, Deformitas ingenita, (154), 14, 296 - - - FŒTALIS CONDITIO PERSISTENS, Deformitas ingenita, 14, 296 - INTRA ORBITAM VULNERA ET LÆSIONES, 230 PARTIUM SINGULARUM LÆSIONES, 216 PARTIUM SINGULARUM MORBI, 18 PARTURITION, AFFECTIONS CONNECTED WITH, 161 Parturition, Atony of the uterus during, 161 - Convulsions during, (167), 27 - Hæmorrhage during, and its varieties, 165 - Over-distention of the uterus during (for details, see Uterus, pregnant, over distention of), 161

PAR	PER
Parturition, Inversion of the uterus during,	Penis, Wound of, 241
167	PENIS ABSCESSUS, 136
- Mechanical obstacle to the expulsion of	- AMPUTATIO, Opus chirurgicum, 270
the fœtus during, 161	- GANGRÆNA, 136
- Retention of the Placenta during, 167	- INFLAMMATIO, 136
- Rupture or laceration of the perineum	— моrbi, 136
during, 167	— седема, 136
— — — — urinary bladder during, 165 — — — — uterus during, 165	PHAGEDÆNA, (136), 8
- $ -$ vagina during, 165	- SIVE COLES, PUSILLUS, Deformitas ingenita,
	(138), 14, 296
- Affections consequent on, 167	- ULCUS, 136
PARTUS INTEMPESTIVUS, (166), 14, 160	Pentastoma constrictum, Parasite, 289
Parulis, vide Abscessus periostei dentium, 92	- denticulatum, Parasite, 289
Passing of catheter, Operation, 271	PER VAGINAM LITHOTOMIA, Opus chirurgicum
Passive congestion of the lung, 83	270
— — — kidney, 127	PERFORATIO, vide LÆSIONES MECHANICÆ, (4)
Patella, Dislocation of, 247	Perforation, see Mechanical affections, (5)
- Fracture of, 247	- of the hepatic ducts and gall bladder, 115
PATELLÆ BURSA AMPLIFICATA, 186	— — intestines, 109
- FRACTURA, 246	joints, Note, 181
Pediculus, Parasite, 289; and its Varieties, 289	— — mastoid cells, Operation, 255
Pellagra, 191 Polyic observe from portunition 169	— — membrana tympani, 63 — — — Operation, 255
Pelvic abscess, from parturition, 169	- masal septum, 65
 — cellulitis, 147 — from parturition, 169 	- — $ -$
- hæmatocele, 147	pharynx, 101
- peritonitis, 147	
PELVIS CONTUSIO, 240	PERIARTERITIS, 72
Pelvis, Contusion of, 241	Pericardiac paracentesis, Operation, 259
- Fracture and dislocation of, Note, 243	PERICARDII ET CORDIS VULNUS, 234
- Injuries of, 241	- FISSURA, Deformitas ingenita, 14, 298
Pemphigus, 191	INFLAMMATIO, 66
— foliaceus, 191	— могві, 66
Penis, Abscess of, 137	- PARACENTESIS, Opus chirurgicum, 258
- Amputation of, 271	Pericarditis, 67
- absent, Malformation, (139), 15, 297	- Pyæmic, (67), 9
- Condyloma of, see Non-malignant New	- Suppurative, 67
Growth of, (137), 15, 311	PERICARDITIS CUM ENDOCARDITIS, 66
- diminutive, Malformation, (139), 15, 297	— РУЖМІСЛ, (66), 8
- Diseases of, 137	- SUPPURANS, 66
- Gangrene of, 137	Pericardium, absent or defective, Malforma-
 Injuries of, (137), 13, 241 Inflammation of, 137 	tion, 15, 295 — adherent, Note, 67
- Malformations of, (139), 15, 297, 299	- Air in, see Pneumopericardium, 67
- Malignant New Growth of, (137), 15	- Diseases of, 67
- Non-malignant New Growth of, (137), 15	- Effusion in, see Hydropericardium, 67
- Edema of, 137	- Hæmorrhage in, see Hæmopericardium, 67
- Operations on, 271	- Injuries of, (69), 13, 235
- Phagedæna of, (137), 9	- Malformations of, (69), 15, 295, 299
- Syphilis affecting, (137), 9, 313	- Wound of, 235
- Ulcer of, 137	PERICARDIUM ADHÆRENS, 66

b.

PER	
PERICARDIUM AUT NULLUM AUT CURTUM, De-	PERITONA
formitas ingenita, 14, 294	- MORBI,
Perichondritis, see Inflammation of Bone, 175	Peritonse
Perihepatitis, see Inflammation of Liver, 113	- Diseas
Perineal hernia, 107	— Injuri
- section, see External Urethrotomy, Opera-	- Malfor
tion, 271	- Malig
PERINEI DIRUPTIO AUT LACERATIO, 166	- Non-n
- MULIEBRIS ET VULVÆ VULNUS, 240	— Parasi
Perinephritic abscess, 127	PERITONI
Perineum, Female, Rupture or laceration of,	- CHRON
during parturition, 167	- PELVIC
Operation for, 275	- PUERP
Sloughing of, consequent on partu-	- SUPPU
rition, 169	- TUBER
Wound of, 241	Peritonit
- Male, Wound of, 241	- Chron
Periorchitis, see Inflammation of the tunica	- Puerp
vaginalis, 141	- Suppu
Periosteal abscess, Acute, see Diffuse perios-	- Tuber
titis, 175	Pernicion
Periostei dentium morbi, 92	PERNIO, 1
— — ABSCESSUS, 92	Persisten
INFLAMMATIO, 92	genita
- GINGIVARUM ET ALVEOLORUM MORBI, 92	(154), 1
— — — ATROPHIA, 92	Persisten
— — — CARIES, 92	15, 299
	Persisten
HYPERTROPHIA, 92	(No. 78
INFLAMMATIO, 92	Persister
	15, 293
suppuratio, 92	- Mülle
	- pupill
PERIOSTEOTOMIA, Opus chirurgicum, 278	PERTUSSI
Periosteotomy, Operation, 279	PES PLAN
Periostitis, see Inflammation of bones, 175	PESTIS, 6
- Circumscribed, 175	Petroleu
- Diffuse, 175	Petrous
- of Orbit, 57	PHAGEDA
Periostitis circumscripta, 174	Phageda
- DIFFUSA, 174	- Sloug
Periphlebitis, 75	- of the
PERIPNEUMONIA, 82	vu

Peritoneal cavity, Foreign bodies in, 239

PHA

EI ADH.ERENTIA, 118 1, 116 eum, Adhesions of, 119 ses of, 117 ies of, (119), 13, 239 ormation of, (119), 15 gnant New Growth of, (119), 15 malignant New Growth of, (119), 15 sitic disease of, (119), 11 ITIS ACUTA, 116 NICA, SIVE LONGA, 116 сл, 146 PERARUM, (166), 116 JRANS, 116 RCULOSA, (116), 14 tis, Acute, 117 nic, 117 peral, (167), 117 urative, 117 rcular, (117), 15 ous anæmia, 17 (No. 75) 192 nce of early foetal state of external al organs of female, Malformation, 15, 297 nt branchial fissures, Malformation, 99 at glycosuria, see Diabetes mellitus, 17 8) nt hyaloid artery, Malformation, (47), er's ducts, Malformation, 15, 297 llary membrane, (41), 15, 293 IS, (76), 6 NUS, 186 im, Poison, 203 bone, Necrosis of, 63 ENA, 8 ena, 9 ghing, 9 e penis, (137), 9 ılva, (155), 9 Phalanges of the fingers, Dislocation of, 245

PHA Phalanges of the fingers, Fracture of, 243 - - thumb, Dislocation of, 245 toes, Dislocation of, 249 — — Fractures of, 247 PHALANGIUM DIGITORUM LUXATIO, 244 - POLLICIS LUXATIO, 244 PHARYNGIS ET ŒSOPHAGI DILATATIO, ITEM DIVERTICULA, 100 — — — MORBI, 100 - - - PARALYSIS, (100), 24 — — — SYPHILIS, (100), 8 - -- TUMORES MALIGNI, (100), 14 ---- NON MALIGNI, (100), 14 - -- -- ULCERATIO, 100 - EXTIRPATIO, Opus chirurgicum, 262 PHARYNGITIS FOLLICULARIS, 100 Pharynx, Dilatation of, 101 - Diphtheria of, (101), 7 - Diseases of, 101 - Excision of part of, Operation, 263 - Extirpation of, Operation, 263 --- Foreign bodies in, (101), 13, 233 - Injury of, by corrosive substances, (101), 13, 233 - Malformations of, (101), 15, 295 - Malignant New Growth of, (101), 15 - Non-malignant New Growth of, (101), 15 - Paralysis of, (101), 25 Perforation of, 101 - Stricture of, 101 - Syphilis of, (101), 9 - Ulceration of, 101 Phimosis, 137 — Congenital, (139), 15, 297 - Operation for, 271 PHIMOSIS INGENITA, Deformitas ingenita, (138), 14, 296 PHLEBITIS PUERPERARUM, (168), 74 Phlebitis, 75 - consequent on parturition, (169), 75 - Plastic, 75 - Suppurative, 75 PHLEBOLITHI, 76 Phleboliths, 77 PHLEBOTOMIA, Opus chirurgicum, 260 Phlebotomy, Operation, 261 Phlegmasia dolens, 75 — consequent on parturition, (169), 75 PHLEGMONE ORBITÆ, 56 - PELVICA, 146, 168

PIT

Phlegmonous Erysipelas, (189), 9 Phosphate of calcium calculus, 133 Phosphoric acid, Poison, 201 - inflammation of the gums and alveoli, (93), 199Phosphorous acid, Poison, 201 Phosphorus, Poison, 201 Phosphuria, 131 Photopsia, 51 Phthiriasis, 11, 197 - of eyelids, (57), 11, 197, 289 Phthirius inguinalis, Parasite, 197, 289 Phthisical necrosis of the cartilage of the trachea, Note, (81), 15 Phthisis, see Tubercle of Lung, (85), 15, 315 Acute pneumonic, 85 - Chronic pneumonic, 85 PHTHISIS FABRORUM MOLARIORUM, 84 Phthisis fibroid, see Cirrhosis of Lung, 83 - fibrosa, vide CIRRHOSIS PULMONIS, 82 - globi, vide CONTRACTIO GLOBI, 46 Phthisis, Millstone-maker's, 85 - PNEUMONICA ACUTA, 84 - - CHRONICA, SIVE LONGA, 84 Physostigma venenosum, see Calabar bean, Poison, 203 Pia mater, Inflammation of the, 21 Picric acid, Poison, see Carbazotic acid, 203 Picrotoxin, Poison, see Cocculus indicus, 203 PICROTOXINA, Venenum, 202 Pies, Poisonous, 209 Pigment-tumour of Meninges, see Melanoma, Tumour, 311 Piles, 111 - external, 111 - internal, 111 PILOCARPINA, Venenum, 204 Pilocarpine, Poison, see Jaborandi, 205 Pinguecula, see Non-malignant New Growth of the conjunctiva, (33), 15 Pinna, Contusion of, 231 Hæmatoma of, 231 Wound of, 231 PINNA CONTUSA, 230 - VULNERATA, 230 PINNÆ HÆMATOMA, 230 PISCES VENENOSI, Venenum, 208 Pityriasis, 191 - rubra, 191 Pityriasis versicolor, see Tinea versicolcr, 197, 291

PLA	POI
Placenta, Hæmorrhage from accidental de-	Pneumonia, Lobular, 83
tachment of, 165	Pneumonic phthisis, Acute, 85
- Removal of, Obstetric operation, 277	Chronic, 85
- Retention of, from atony of the uterus, 167	Pneumopericardium, 67
from irregular, or hour-glass con-	Pneumothorax, 87
traction of the uterus, 167	PODAGRA, 14
from preternatural adhesions, 167	Poisoned arrows, Poisoned Wound by, 213
- Separation of, before birth of child, Ob-	- wound, Injuries, 217
stetric operation, 277	POISONED WOUNDS; Poisons, 211
PLACENTÆ FRAGMENTORUM, MEMBRANÆ, AUT	Poisoned wounds, by animal venom, 217
COAGULI, RETENTIO, 166	decomposing organic matter, 217
Plague, 7	animals having infectious disease, 21
Plastic effusion, (3)	cowpox, (211), 5
Pleura, Adhesions of, 87	dead animal matter, 213
Pleura, Air in the, see Pneumothorax, 87	farcy, (213), 11
Pleura, Diseases of, Note, 87	— — — fish, 211
- Injuries of, (87), 13, 235	
- Malignant New Growth of, (87), 15	— — — hydrophobia, (211), 11
- Non-malignant New Growth of, (87), 15	— — — malignant pustule, (213), 11
- Ossification of, see Adhesions of, 87	— — — mineral substances, 213
- Paracentesis of, Operation, 263	morbid secretions, 213
Pleura, Serous Effusion in, see Hydrothorax, 87	— — — rabies, (211), 11
Pleura, Syphilis of, (87), 9, 313	— — — scorpions, 211
- Thickening of, see Adhesions of, 67	— — — snakes, 211
- Penetrating wound of, 235	— — — splenic fever, (213), 11
- Tubercle of, (87), 15, 315	— — — stinging insects, 211
PLEURÆ AUT PULMONIS VULNUS PENETRANS, 234	— — — subcutaneous injection, 213
— MORBI, 86	vegetable substances, 11, 213
- PARACENTESIS, Opus chirurgicum, 262	— — — venomous animals, 11, 211
Pleurisy, 87	— — — wourali, or curare, (213) 207
- Acute, 87	Poisoning, Treatment of cases of, 283
- Chronic, 87	Poisonous cheese, 209
PLEURITIS, 86	- crustaceans, 209
- ACUTA, 86	— fish, 209
- CHRONICA, SIVE LONGA, 86	- fungi, 207
Plugging, Mechanical affection, (3)	- gases and vapours, 209
- of the air passages, Asphyxia from, 215	- grain, 207
— — nares for Epistaxis, Operation, 257	- maize, 207
- rectum, Operation, 267	- meat, 209
— — vagina, Operation, 275	- milk, 209 mollucks, 209
PLUMBI CHROMAS, Venenum, 198	- mollusks, 209
PLUMBUM, Venenum, 198 Provincio Noto 82	- pies, 209
Pneumonia, Note, 83	- sausages, 209 POISONS, 199
- Lobar, 83	1010010, 100

1

POI

Poisons, Acids and acid salts, 201 - Animal, 11, 207 Caustic alkalies, 201 POISONS, EFFECTS OF, 11 - Poisons, Inorganic, 11, 199 - Mechanical irritant, 211 - Metals and their salts, 199 — Vegetable, 11, 203 POLIOMYELITIS ANTERIOR, vide MYELITIS, 20 Polycoria, Malformation, (41), 15, 303 POLYPI AURIS ABLATIO, Opus chirurgicum, 254 --- NASALIS EXTRACTIO, Opus chirurgicum, 256 --- NASOPHARYNGEALIS ABLATIO, Opus chirurgicum, 256 Polypoid fibroma, Tumour, 309 Polypus of the dental periosteum, (95), 15, 309, 311 - - ear, Removal of, Operation, 255 — — external meatus, (59), 15, 309, 311 - - gums, (95), 15, 309, 311 - nasal, (65), 15, 309, 311 — — Extraction of, Operation, 257 - naso-pharyngeal, (65), 15, 309, 311 - - Removal of, Operation, 257 - of rectum, Removal of, Operation, 267 - of the uterus, (149), 15, 309, 311 - - vagina, (153), 15, 309, 311 POLYPUS FORAMINIS AURIS, (58), 14, 308 - MUCOSUS, 310 - NASI, (64), 14, 308, 310 - UTERI, (148), 14, 308 - VAGINÆ, (152), 14, 308 Polyuria, see Diabetes insipidus, 129 Pompholyx, see Pemphigus, 191 Porrigo decalvans, see Alopecia areata, 193 - lupinosa, see Favus, 197 POSITURA PRAVA TESTICULI, Deformitas ingenita, (142), 14, 304 POSTHEMIPLEGIAM CHOREA, vide MUSCULORUM SPASMUS, 26 POST PHARYNGEM ABSCESSUS, 100 Post-hemiplegic Chorea, see Spasm of Muscle, 27 Post-partum hæmorrhage, 167 Post-pharyngeal abscess, 101 Posterior curvature of the Spine, 183 Potash, Poison, 201 - Bichromate of, Poison, 199 - Bisulphate of, Poison, 201 POTASSA, Venenum, 200

PRO

POTASSÆ BICHROMAS, Venenum, 198 - BISULPHAS, Venenum, 200 - OXALAS ACIDA, Venenum, 200 POTASSII CYANIDUM, Venenum, 202 Potassium, Poison, 199 Cyanide of, Poison, 203 Pott's disease, see Angular Curvature of Spine, 181 POTTII MORBUS, 180 Pounded Glass, Poison, 211 Pox, see Syphilis, 9 PREGNANCY, AFFECTIONS CONNECTED WITH, 159 Premature birth, (167), 15 (No. 53) Premature labour, 161 Presbyopia, 49 Priapism, 139 PRIAPISMUS, 138 Prickly heat, see Lichen tropicus, 191 Primary amputation, 281 — Syphilis, 9 (No. 29), 313 — — of the tongue, (97), 9, 313 Privation, 215 Privet, Poison, 207 PROCESSUS MAJORIS FEMORIS FRACTURA, 246 Procidentia uteri, 149 PROCIDENTIA TUBULORUM TESTICULI, 140 PROFLUVIUM AQUOSUM EX UTERO GRAVIDARUM, 158 - LACTIS, 172 Progressive muscular atrophy, see Sclerosis of spinal cord, 23 PROLAPSIO RECTI INTESTINI, 110 - UTERI IN GRAVIDIS, 158 - VAGINÆ, 152 Prolapse of the vagina, 153 - - - Cystocele, 153 _ _ _ Rectocele, 153 Prolapsus of the rectum, 111 — — uterus, 149 - connected with pregnancy, 159 Proliferating hygroma of bursæ mucosæ, Tumour, 307 Proliferation tumours, 309 Proliferous cystic tumour of ovary, see Cyst of ovary, 143 Proptosis, 57 - Pulsatile, 57 PROPTOSIS PULSATILIS, 56 Prostate gland, Abscess of, 137 — Atrophy of, 137

PRO	PUN
Prostate gland, Calculus of, 137	Puerperal septicæmia, (167), 9
Chronic enlargement of, see Hyper-	PUERPERARUM INSANIA, (168), 30
trophy of, 137	- LYMPHANGITIS, (166), 120
— — Cyst of, 137	PERITONITIS, (166), 116
— — Diseases of, 137	— РУÆМІА, (166), 8
— — Inflammation of, 137	— septicæmia, (166), 8
- Malignant New Growth of, (137), 15	Pulex Irritans, Parasite, 288
Non-malignant New Growth of, (137), 15	- penetrans, Parasite, 289
— — Tubercle of, (137), 15, 315	Pulmonary apoplexy, see Hæmorrhage of
Protrusion of the eyeball, see Proptosis, 57	lungs, 83
— — tubuli of the testicle, 141	- lobes deficient in number, Malformation,
Prurigo, 191	(85), 15, 295
— senilis, 191	Pulmonic valve-disease, 67
Pruritus, ani, 113	PULMONIS ABSCESSUS, 82
— of the scrotum, 139	- CIRRHOSIS, 82
skin, 197	- COLLAPSIO, 84
— — vulva, 159; in pregnancy, (161), 159	- CONGESTIO PASSIVA, 82
PRURITUS ANI, 112	- EMBOLUS, 84
- CUTIS, 196	— ЕМРНУЗЕМА, 84
- SCROTI, 138	Pulmonis explicatio imperfecta, vide ATELEC-
- VULVÆ, 158	TASIS, 84
IN GRAVIDIS, (160), 158	PULMONIS GANGRÆNA, 82
Prussic acid, Poison, 203	- INDURATIO FUSCA, 82
Psammoma, Tumour, 309	— — NIGRA, 82
Pseudo-hypertrophic paralysis, 27	- MORBI, 82
Psoas, lumbar, and other abscesses of the	— седема, 82
spine, 181	— РУ.ЕМІА, (82), 8
Psoriasis, 191	- VOMICA, 82
Pterygium, 33	PULMONUM DEFECTUS (ALTERUTRIUS VEL UTRI-
- Operation for, 253	USQUE), Deformitas ingenita, (84), 14, 294
Ptosis and varieties, 55	- HERNIA, SIVE ECTOPIA, Deformitas ingenita,
PTOSIS INGENITA, Deformitas ingenita, (56), 14,	(84), 14, 302
292	- LESIONES, (84), 12, 234, 236
Ptyalism, see Salivation, 101	- LOBI NUMERO DEFICIENTES, Deformitas in-
PUBESCENTIUM INSANIA, 30	genita, (84), 14, 294
Pubic symphysis, fissure of, Malformation, 15,	Pulpy degeneration of synovial membrane,
299	see Chronic Synovitis, 177
Puerperal convulsions, (167), 27	Pulsating bronchocele, see Goitre, 125
Puerperal fever, Note, 9 (No. 28)	PUNCTORUM ET CANALICULORUM LACRYMALIUM
Puerperal insanity, (169), 31	STRICTURA ET OBLITERATIO, 52
— — connected with parturition, (169), 31	- LACRYMALIUM EVERSIO, 52
- lymphangitis, (167), 121	PUNCTUM DUPLEX, Deformitas ingenita, (52),
— peritonitis, (167), 117	14, 302
pyæmia, (167), 9	Punctured wound, see Wound, 217

EXPLANATIONS.—The names for common use are printed in Egyptian type, Latin names proper in ROMAN SMALL CAPITALS, and Synonyms, which are not to be employed in the registration of diseases, in *Italics*. The figures refer to the page where the disease is to be met with; the figures without brackets indicating where the disease should be registered; and the figures within brackets where the disease is entered for the sake of classification only, and not for registration.

100

PUP

Pupil, Artificial, Operation, 253 PUPILLA FACTITIA, Opus chirurgicum, 252 Purpura, 17 Purulent Ophthalmia, see Conjunctivitis, 33 - of infants, see Conjunctivitis, 33 PUSTULA MALIGNA, (194), 10 (No. 34) Pustular Ophthalmia, see Phlyctenular Conjunctivitis, 33 Pustule, Malignant, 11 (No. 34) Putrid and morbid exhalations, Poisons, 211 Putrid sore throat, see Sloughing sore throat, 99 Pyæmia, 9 Pyæmic abscess of joints, (179), 9 — — lung, (83), 9 — — spleen, (119), 9 — — liver, (113), 9 pericarditis, (67), 9 Pyelitis, 127 Pylephlebitis, see Inflammation of the vena portæ, 115 Pyometra, see Distension of the Uterus with pus, 151 Pyonephrosis, see Abscess of Kidney, 127 - Operation for, 269 Pyrosis, 105 Pythogenic fever, 7, (No. 17) Quinsy, 99 Rabies, see Hydrophobia, (211), 11, (No. 31) RACHITIS, (176), 14 Radical cure of hernia, Operation, 265 RADII FRACTURA, 242 - LUXATIO, 244 - ET ULNÆ FRACTURA, 242 - - - LUXATIO, 244 Radius, Dislocation of, 245 - Fracture of, 243 - and ulna, Dislocation of, 245 Fracture of both, 243 Raising depressed bone, Operation, 257 Ranula, 89 - Operation for, 257 RECTI INTESTINI ADVERSUS HÆMORRHAGIAM **OBTURATIO**, Opus chirurgicum, 266 - - ET ANI ABSCESSUS, 108 - -- -- MORBI, 108 - -- -- PROLAPSIO, 110

REM

RECTI INTESTINI ET ANI ULCERATIO, 108 - - PER ANUM EXPLORATIO, Opus chirurgicum, 266- - VULNUS, 240 Rectocele, see Prolapse of vagina, 153 Recto-urethral fistula, (111), 135 Recto-vaginal fistula, (111), 153 — — — consequent on parturition, (169), 153 - - - Operation for, 275 Recto-vesical fistula, (111), 133 Rectum, Abscess of, 109 Diseases of, 109 - Foreign bodies in, (111), 13, 241 Hæmorrhage from, 109 Injuries of, (111), 13, 239, 241 Malformations of, (113), 15, 295 - Malignant New Growth of, (111), 15 — Neuralgia of, 29, 113 Non-malignant tumours of, (111), 15 Parasitic disease of, (111), 11 - Plugging of, for hæmorrhage, Operation, 267 Prolapsus of, 111 Sloughing of, consequent on parturition, 169 - Stricture of, 111 - Operation for, 265 — Syphilis of, (111), 9, 313 - Ulceration of, 109 — — Operation for, 267 - Wound of, (111), 15, 239, 241 Red softening of the brain, 23 Reducible hernia, 107 Reduction of dislocations, Operation 279 - inverted uterus, Obstetric operation, 277 Reduvius personatus, Parasite, 288: and other species Refracture of bone, Operation, 279 Regurgitation through the valves of the heart, see Valvular disease, 67, 69 Relapsing fever, 7 **Relaxation of ligaments**, 181 Relaxed throat, 97 Remittent fever, 9 Removal of breast, Operation, 279 — — bronchocele, Operation, Note, 269 - - bullets and shots, Operation, 251 - - calculi, biliary, Operation, see Cholecystotomy, 267 - - renal, Operation, 269 - - salivary, Operation, 259 - urethral, Operation, 271 - - vesical, Operation, 269

Removal of cervix uteri, Operation, 273 — — embedded or impacted substances,	RENES MOBILES
Operation, 251 	Respiratory of RESPIRATOR
 — uterus above cervix, Operation, 273 — wax from external meatus of ear, Operation, 255 	Respiration, Respiratory of RESPIRATOR
 — whole uterus, Operation, 273 REN MOBILIS, Deformitas ingenita, (128), 14, 302 Renal calculi, Removal of, Operation, 269 Renal dropsy, Acute, see Acute nephritis, 127 Renes cerei, vide RENES LARDACEI, 126 — granulatim contracti, v. RENES GRANULOSI, 126 RENES GRANULOSI, 126 — IN UNUM CONJUNCTI, Deformitas ingenita, (128), 14, 300 — LARDACEI, 126 	Respiratory s local, 77 RESTITUTIO AN gicum, 282 — — IN DEMH — (HERNLE) D 264 Restoration o — — lip, Opo — — nose, O

RES

s, 128 Deformitas ingenita,(128), 14,296 ci, vide RENES GRANULOSI, 126 A, SIVE ECTOPIA, Deformitas in-8), 14, 302 essus pyœmicus, vide Renum (126), 8 LUS, 128 sis, vide Morbus Brightii, 126 TUS (ALTERUTRIUS VEL UTRIUSQUE), ingenita, (128), 14, 296 128 M ABSCESSUS, 126 OPHIA, 126 JESTIO PASSIVA, 126 1s, 126 ERTROPHIA, 126 ві, 126 BUS CYSTICUS, 128 s, vide Morbus Brightii, 126 US AMYLOIDES, vide RENES LAR-8, 128 CARUM EFFECTUS, 12 ARUM INOPIA, 214 UCIUM, 96 RUM, 180 ARTURIENTIBUS, 160 ison, 203 enenum, 202 RTIFICIOSA, Opus chirurgicum, 282 Artificial, Operation, 283 organs, Operations on, 263 RY SYSTEM, DISEASES OF, 77 system, Diseases of, not strictly NIMÆ A SUSPENDIO, Opus chirur-ERSIS, Opus chirurgicum, 282 IN INTEGRUM, Opus chirurgicum, of eyelid, Operation for, 253 eration for, 259 Operation for, 257

Resuscitation of drowned persons, Operation, 283 - hanged persons, Operation, 283 Retained menstrual fluid, Operation for, 275 **RETENTIO SECUNDARUM IN PARTURIENTIBUS, 166** URINÆ, 132 **RETENTION TUMOURS, 307** Retention of the placenta, 167 - - placental fragments, membrane, or clots, 167 — — urine, 133 Reticular, or Alveolar cancer, Tumour, see Colloid carcinoma, 313 Retina, Diseases of, 45 RETINÆ FISSURA, Deformitas ingenita, (44), 14, 298 ISCHÆMIA, 44 Retinitis, 45 - Albuminuric, (45), 127 - Diabetic, (45), 17 - Hæmorrhagic, 45 - Leucocythæmic, (45), 17 - Pigmentary, 45 — Syphilitic, (45), 9 Retroflexion of the uterus, 149

- - during pregnancy, 159 Retroversion of the uterus, 149 — — — during pregnancy, 159 Retro-uterine abscess, Operation for, 275 - - hæmatocele, Operation for, 275 Reunion of divided nerve, Operation, 253 Rhabditis genitalis, Parasite, 287 Rhabdomyoma, see Myoma, 311 Rhagades, see Fissures, 195 RHAGADES ANI, 110 Rheumatic arthritis, Chronic, see Chronic osteo-arthritis, (179), 15 Rheumatic fever, 15 - inflammation, see Rheumatism, 15 - iritis, (39), 15 Rheumatism, 15 - Acute, see Rheumatic fever, 15 (No. 57) — Chronic, 15 (No. 58),

— Gonorrhœal, (179), 11 — of joints, (179), 15

- Synovial, (179), 15

RHEUMATISMUS, 14

- ACUTUS, 14

- --- ARTICULORUM, (178), 14
- GONORRHOICUS, (178), 10

- LONGUS, 14

RUP

RHEUMATISMUS SYNOVIALIS, (178), 14 Rheumatoid arthritis, see Osteo-arthritis, 15 RHINOLITHI, 64 Rhinoliths, 65 Ribs, Fracture of, with injury to heart or pericardium, 235 - _ _ _ the lung, 235 - --- without injury to lung or heart, 235 RICINI SEMINA, Venenum, 202 Rickets, 15 — of bones, (177) 15 Rickety curvature of the spine, (183), 15 Rimæ, see Fissures, 195 Ringworm, 197 Rodent ulcer, see Epithelioma, 313 Rose rash, see Roseola, 191 Rose rash, Epidemic, 5 Roseola, 191 ROSEOLA EPIDEMICA, vide RUBEOLA NOTHA, 4 Rötheln, 5 (No. 5), see Epidemic rose rash Round-celled sarcoma, Tumour, 313 RUBEOLA NOTHA, 4 Rubeola, see Measles, 5, and Epidemic Rose rash, 5 **Rupia**, 191 Ruptum album oculi, vide Contusus oculus rupta sclerotica, 228 Rupture, see Hernia, 107 Rupture of arteries, from disease, 75 — — — Complete, from injury, (75), 13, 219 – — Partial, from injury, (75), 13, 219 - - abdominal muscles, with contusion, 239 - - bladder, 131 — — from fracture of the pelvis, 241 - - during parturition, 165 - - - without wound, 241 — — ducts of secreting glands, 221 - - heart, Note 71 — — or lung, without wound or fracture, 235 — — membrana tympani, 231 -- - from concussion, 231 — — muscle, Spontaneous, 185 - - from external violence, 223 — — — violent exertion, 223 — — nerve, 219 perineum during parturition, 167 — — — Operation for, 275 — — sclerotic, with contusion of the eye, 229 - - secreting glands, 221

2 D 2

RUP

Rupture of a soft part, 219 - - tendon, 223 - from external violence, 223 - - violent exertion, 223 - - - Spontaneous, 187 — — trachea, 233 — — urethra, 241 - - urinary bladder, 131 - - - during parturition, 165 - from fracture of pelvis, 241 — uterus during parturition, 165 – vagina during parturition, 165 — — vas deferens, 243 — — viscera, 221, 239 - vulva during parturition, 165 Ruptured globe of the eye, see Contusion with rupture of the sclerotic, (No. 1074), 229 Rye, Ergot of, Poison, 207 Sabadilla, Poison, 203 SABINA, Venenum, 206 Saccular aneurysm, 73 Sacculation of the bladder, 131 SACCULI LACRYMALIS ET DUCTUS LÆSIONES, 230 Sago Spleen, see Lardaceous Spleen, 119 Saint Vitus' dance, see Chorea, 29 SAL LIMONIS, Venenum, 200 SALES ALCALINI, Venena, 200 Salivary calculus, 101 Removal of, Operation, 259 - fistula, 99 - Operation for, 259 - glands, Abscess of, 99 - Diseases of, 99 - - Inflammation of, 99 - Malignant New Growth of, (101), 15 - Non-malignant New Growth of, (101), 15 SALIVA FREQUENS, 100 Salivation, 101 Salpingitis, see Inflammation of the Fallopian tube, 145 Salt of Lemon, Poison, 201

SCA

Sanguineous apoplexy, see Apoplexy, 25, and Hæmorrhage, 19 - cyst, see Hæmatoma, 307 - discharge during pregnancy, 159 SANGUINIS APPARATUS DEFORMITAS INGENITA, 14, 292 SANGUINIS APPARATUS MORBI, 66 Sanguisuga interrupta, Parasite, 290 - Javanica, Parasite, 290 - Medicinalis, Parasite, 290 - Officinalis, Parasite, 290 Tagalla, Parasite, 290 Sarcina ventriculi, Parasite, 290 Sarcoma, Tumour, and its varieties, 313 SARCOMA CELLAS HABENS FUSIFORMES, TUMOR, 312 - - ROTUNDAS, Tumor, 312 - MELANOTICUM, Tumor, 312 - MYELOIDES, Tumor, 312 Sarcoptes crustosse, Parasite, 289 scabiei, Parasite, 289 Saturnine arthritis, see Lead, Poison, 199 Satyriasis, a symptom of cerebral or spinal disease; to be returned according to its association Sausages, Poisonous, 209 Savin, Poison, 207 Scabies, see Itch, 197 Scalds, 215, 217 — of the skin, 223 _ _ larynx, 233 - mucous membrane, 225 Scalp-wound, 225 — — bone exposed, 225 - bone not exposed, 225 Scalp, contusion of, 225 Scanty menstruation, 157 Scapula and arm, Amputation of, Operation, see Amputations, 281 Dislocation of, 245 Fracture of, 243 SCAPULE LUXATIO, 244 Scarlatina, 5 (No. 6) Scarlet fever, 5

SCI

Sciatica, see Neuralgia, 29 SCILLA, Venenum, 206 Scirrhus, see Carcinoma, 313 - of the female breast, see Malignant New Growth of, (173), 15, 313 - uterus, see Malignant New Growth of, (149), 15, 313 Scleriasis, see Scleroderma, 193 Scleroderma, 193 Sclerosis, 23 - of the anterior cornua of the grey matter of the spinal cord, 23 - Diffuse, 23 - Disseminated, see Insular, 23 - Insular, 23 - of the lateral columns of spinal cord, 23 - Miliary, 23 - of nerves, 23 — — posterior columns of spinal cord, 23 Sclerosis circumscripta, 22 - COLUMNARUM LATERALIUM, 22 - POSTERIORUM, 22 - CORNUUM ANTERIORUM MATERLÆ CINEREÆ MEDULLA SPINALIS, 22 - DIFFUSA, 22 - MILIARIA, 22 - NERVORUM, 22 Sclerostoma duodenale, see Dochmius duodenalis, Parasite, 287 Sclerotic, Contused wound of the eye, with rupture of the, 229 - Diseases of, 37 - Inflammation of, 37 — Injuries of, (37), 13, 229 - Staphyloma of, 37 — Syphilis of, (37), 9 - Malignant New Growth of, (37), 15 - Non-malignant New Growth of, (37), 15 - Wound of, 229 SCLEROTICÆ UVATIO, vide STAPHYLOMA, 36 - INFLAMMATIO, 36 - LÆSIONES, (36), 12, 228 - MORBI, 36 - syphilis, (36), 8 - TUMORES MALIGNI, (36), 14 - VULNUS, 228 — — FISSURA, Deformitas ingenita, 14, 298 Sclerotitis, 37 SCORBUTUS, 12 Scorpions, Wound poisoned by, 211

Scraping cavity of the uterus, Obstetric operation, 275 Scriveners' palsy, see Spasm of Muscle (Writer's Cramp), 27 Scrofula, 15 Scrofulous disease of joints, (175), 15 – iritis, (39), 15 Scrofulous ophthalmia, see Phlyctenular conjunctivitis, 33 - suppuration of glands, see Caseation of, (123), 15 Scrotal hernia, 107 SCROTI ABSCESSUS, 138 — DEFORMITATES INGENITÆ, (138), 14, 298 - INFLAMMATIO, 138 - MORBI, 138 - CEDEMA, 138 - PRURITUS, 138 - SPHACELUS, 138 - syphilis, (138), 8 - TUMORES MALIGNI, (138), 14, 312 - NON MALIGNI, (138), 14 Scrotum, Chimney-sweeper's Cancer of, (139), 15, see Epithelioma, 313 Diseases of, 139 - Elephantiasis of, see Non-malignant New Growth of, (139), 15 Fissure of, Malformation, (139), 15, 299 Inflammation of, 139 Malformations of, (139), 15, 299 - Malignant New Growth of, (139), 15 - Non-malignant New Growth of, (139), 15 - Œdema of, 139 - Pruritus of, 139 - Sloughing of, 139 — Syphilis of, (139), 9, 313 - Wound of, 241 Scurvy, 13 Sea-sickness, see Vomiting, 105 Sebaceous cyst, see Wen, (309), 195 -- of the nose, 65 - tumour of the external ear, 59 - of the skin, 195 Seborrhæa, see Steatorrhæa, 193 Secondary amputation, Operation, 281 - pneumonia, Note, 83 - syphilis, see Constitutional Syphilis, 313

SEC

— — of the tongue, (97), 9, 313, Secreting glands and viscera, Injuries of, 221 Secretions, Morbid, Wounds poisoned by, 213 SECUNDARUM RETENTIO, 166

SEC	SKU
SECTIO AEDOMINIS, Opus chirurgicum, 266 — CÆSAREA, Opus chirurgicum, 276	Sight, Various defects of, see Disorders of Vision, 49
- SPHINCTERIS ANI, Opus chirurgicum, 264	Silver, Poison, 199
Section of nerve, Operation, 253	- stain, of the conjunctiva, see Metallic de-
- Abdominal, Operation, 267	posit from nitrate of silver, 35
- Cæsarean, Operation, 277	Simple angeioma, Tumour, 311
- Perineal, see External urethrotomy, Opera-	- cholera, see Sporadic Cholera, 9
tion, 271	- continued fever, Definition, 7
SENECTUS, 14	- cyst of the kidney, 127
Senile atrophy of uterus, 147	- granulation tumour, 311
- insanity, 31	- enlargement of the liver, see Hypertrophy
Senilis insania, 30	of, 113
SENSUUM SINGULARIUM APPARATUS DEFORMI-	— erysipelas, 9
TATES INGENITÆ, 14, 292	Simulium reptans, Parasite, 288
SEPARATIO RETINÆ, 44	Sinus of the female breast, 173
Separation of cartilage (of ear) from bone, 231	SINUS LACRYMALIS MORBI, 52
— — the epiphyses of the lower extremity, 245	SINUUM FRONTALIUM DISTENSIO, 56
upper extremity, 243	Sitis, 214
 — placenta, before birth of child, Ob- stetric operation, 275 	Skin, Bronzed, see Addison's Disease, 125 Skin, Diseases of, 189
SEPTA IMPERFECTA CORDIS, Deformitas ingenita,	- grafting, Operation, 283
(70), 14, 292	- Operations on, 283
Septa of heart incomplete, Malformation, (71),	- Parasitic diseases of, 11, 197
15, 293	- and subcutaneous tissue, Abrasion of, 223
SEPTI TRANSVERSI FISSURA, Deformitas ingenita,	— — — — Bruise of, 223
14, 298	Burn and scald of, 223
Septicæmia, 9	
SEPTUM NASI PERFORATUM, 64	on, 223
Septum of the nose, Perforation of the, 65	Foreign body of, 223
Sequestra, Removal of, Operation, 279	Frostbite of, 223
SEQUESTROBUM ABLATIO, Opus chirurgicum, 278	Injuries of, 13, 223
Shaking palsy, see Paralysis agitans, 27	
Shingles, see Zona, 191	Skoliosis, see Lateral curvature of the spine, 181
Shock, 215 Short eight an Marrie 40	Skull, Contusion of, 225
Short sight, see Myopia, 49 Shoulder joint Amountation at Opportion and	- Fissure of, Malformation, 299
Shoulder-joint, Amputation at, Operation, see Amputations, 281	 Fracture of the base of the, 227 — — vault of the, 225
- Dislocation of, see Dislocation of Humerus 245	— — — — compound, with depression, 227 — — — — without depression, 225
Shrunken eyeball, 47	simple, with depression, 225
Sick headache, paroxysmal, 29 (No. 119)	without depression, 225
Sickness, Green, 17 (No. 74)	Incised fracture, 227
Sight, Long, see Hypermetropia, 49	Skull, Fracture of the vualt of the, Pene-
Sight, Short, see Myopia, 49	trating fracture, 227

SKU

Skull, Fracture of the vault of the, Punctured fracture, 227 - - - inner table only, 227 - — outer table only, 227 - Wound of, 227 Slough of the connective tissue, 189 Sloughing of the bladder, 131 - from parturition, 169 — cervix uteri from parturition, 169 — — perineum from parturition, 169 - phagedæna, 9 (No. 25) — — rectum from parturition, 169 — — scrotum, 139 - sore throat, Note, 99 - of the vagina from parturition, 169 Small-pox, 5 Smell, Loss or perversion of the sense of, 65 Snakes, Poisoned wounds by, 211 Snow-blindness, 49 Soda, Poison, 201 SODA ET CALX CHLORATA, Venenum, 200 SODÆ BISULPHAS, Venenum, 200 Soft cataract, 47 chancre, see Ulcer of Penis, 137 Softening of the brain or cord, 23 - Red, of the brain or cord, 23 - White, of the brain or cord, 23 - Yellow, of the brain or cord, 23 - of cartilages of trachea, 81 Solis ictus, (24), 12, 214 Solution of the lens, Operation, 255 SOLUTIO LENTIS, Opus chirurgicum, 254 Somnambulism, 29 Sore throat, Putrid, see Sloughing S. T., 99 Sore throat, Sloughing, Note, 99 Spanish fly, Poison, see Cantharides, 209 Spasm of the bladder, (133), 27 - Clonic, 27 - of glottis, 27, 81 Spasm of the glottis, see Laryngismus stridulus, 27 Spasm, Histrionic, 27 - of muscle, 27 - of the sphincter ani, 27, 113 - Tonic, 27 Spasmodic Asthma, 83 Spasmodic cholera, see Cholera, 7 Spasmodic croup, see Laryngismus stridulus, 27 Spasmus ani, 26, 112 - GLOTTIDIS, 26, 80

SPI

Spasmus glottidis, vide LARYNGISMUS STRIDU-LUS, 26 SPASMUS MUSCULORUM, (184), 26 - - CLONICUS, 26 - - NOTARIORUM, 26 - - TONICUS, 26 - VESICE, (132), 26 Spastic spinal paralysis, see Sclerosis of the lateral columns, 23 Spaying, see Oöphorectomy, Operation, 273 SPECIFIC FEBRILE DISEASES, 5 Spermatic cord, Abscess of, 139 - - diffused hæmatocele of, Injury, 243 - Diseases of, 139 Hydrocele of, 139 - _ _ Diffused, 139 - Encysted, 139 - - Injuries of, (141), 13, 243 — — Neuralgia of, (141), 29 - - Non-malignant New Growth of, (141), 15 Spermatorrhœa, 143 SPHACELUS PERINEI IN PUERPERIS, 168 - RECTI INTESTINI IN PUERPERIS, 168 - SCROTI, 138 - TELÆ CONNEXIVÆ, 188 - UTERI CERVICIS IN PUERPERIS, 168 - VAGINÆ IN PUERPERIS, 168 - VESICÆ, 130 - -- IN PUERPERIS, 168 Sphincter ani, Spasm of, 27, 113 Incision of, Operation, 265 SPHINCTERIS ANI SECTIO, Opus chirurgicum, 264 SPINA FRACTA ET LOCO MOTA, 236 — — NON AUTEM LOCO MOTA, 236 SPINÆ ANKYLOSIS, 182 - ATROPHIA, ITEM EX COMPRESSIONE ABSORPTIO, 180 - CARIES, 180 - CUM MEDUDLA COMPRESSA FRACTURA SIMPLEX, 236 - CURVATURA EX TRANSVERSO, 180 ------ FRONTEM, 182 - - RACHITICA, (182), 14 - DEFORMITAS ANGULARIS, 180 - DISTORTIONES INGENITÆ, (182), 14, 304 - FRACTURA FORAS PATENS, 236 - - SPONTANEA, 182 - LUXATIO sive LOCO MOTUS, 182 — AUT IMPERFECTA AUT PERFECTA, 236

OTT THE
SPI

SPINÆ MORBI, 180 Spine, Curvature of, Angular, 181 — NECROSIS, 180 — — Anterior, 183 Spina bifida, Malformation, (25, 183), 15, 301 — — Lateral, 181	
- NECROSIS, 180 Anterior, 183	
- Paracentesis of, Operation, see Para Posterior, 183	
centesis of fluid tumours, 251 Rickety, (183), 15	
Spinal apoplexy, see Hæmorrhage, 19 — Diseases of, 181	
Spinal column, Fissure of, see Spina bifida, - Dislocation of, from disease, 183	
Malformation, (25, 183), 15, 301 — — — Partial or complete, from injury, 237	
Spinal cord, absent or imperfect, Malformation, with fracture, 237	
(25), 15, 293 — — — without fracture, 237	
- Atrophy of, 19 - Distortion of, from malformation,(183), 15,	
- Compression of, without fracture or 305	
dislocation, 237 — Fracture of, with displacement, 237	
- Concussion of, 237 - without displacement, 237	
Sclerosis of, 23 - Lateral curvature of, 181	
and its membranes, Diseases of, see - Malformations of, (183), 15, 301, 305	
Diseases of Nervous System, 19 et seq Malignant New Growth of, (183), 15	
Fissure of, Malformation, (25), 15, 301 - Necrosis of, 181	
Hæmorrhage of, 19 - Non-malignant New Growth of, (183), 15	
Inflammation of, see Myelitis, 21 - Osteo-arthritis, Chronic, of, (181), 15	
Malformations of, (25), 15, 293, 301 - Psoas, lumbar and other abscesses of, 181	
Malignant New Growth of, (23), 15 - Simple fracture of, with compression of	
Meningitis of, 21 cord, 237	
Non-malignant New Growth of, (23), - Spontaneous fracture of, 183	
15 — Ulceration of ligaments and cartilages	
Spinal meningitis, 21 of, 181	
Syphilitic, (21), 9 SPIRITUS APPARATUS DEFORMITATES INGENITÆ,	
Spindle-celled Sarcoma, Tumour, 313 SPIRITUS ORGANORUM MORBI, 76	
Spine, Abscesses of, 181 Spleen, Abscess of, 119	
- Angular curvature of, 181 Spleen, Amyloid disease of, see Lardaceous S.,	
- Ankylosis of, 183 119	
- Anterior curvature of, 183 Spleen, Atrophy of, 119	
- Atrophy of, 181 - Congestion of, 119	
Caries of, 181 Cyst of, 119	
- Chronic osteo-arthritis of, (181), 15 - Diseases of, 119	
- Compound fracture of, 237 - Embolism of, 121	
with injury to cord, 237 Excision of, Operation, 267	
— — — with injury to spinal nerves, 237	
without injury to cord, 237 Induration of, from Ague, 119	
- Congenital distortion of, Malformation, - Lardaceous, 119	
(183), 15, 305 — Malformations of, (121), 15, 303	

SPL

Spleen, Malignant New Growth of, (121), 15 - Non-malignant New Growth of, (121), 15 -- Parasitic disease of, (121), 11 - Pyzemic inflammation and abscess of, (119), 9 Tubercle of, (121), 15, 315 Spleen, Waxy, see Lardaceous S., 119 Splenic Fever, 11, see Malignant pustule, (195), 11 Splenitis, 119 Spondylolisthesis (Parturition), 163 Spontaneous aneurysmal varix, 77 - fracture of bones, 177 - - of the spine, 183 laceration or rupture of stomach, 103 - rupture of muscles, 185 _____ tendons, 187 varicose aneurysm, 77 Sporadic Cholera, 9 Sprain, (219), - of the back, 237 — — lower extremity, 245 upper extremity, 243 Sprue or Sprew, see Thrush, (89), 11 Spurious pains and cramp during pregnancy, 159 Spurious valgus, see Flat foot, 187 Squill, Poison, 207 Squint and its varieties, 51 Stain, Metallic, of the conjunctiva, 35 – — — from lead, 35 - - - - nitrate of silver, 35 Stammering, see Spasm of muscle, 27 STAPHYLOMA, 36 Staphyloma of the cornea, 37 sclerotic, 37 **Operation for**, 255 Starvation, 13, 215 Steatoma, seeWen, Sebaceous tumour, (309), 195 Steatorrhœa, 193 - Nigricans, 193 - Simplex, 193 Steel filings, Poison, 211 Steno's duct, Injury of, 227 STENONIS DUCTUS LÆSIO, 226 STERILITAS, 158 Sterility, 159 Sternum, Fracture of, 235 - Fissure of, Malformation, 15, 299 Still-birth, (167), 161 Stinging insects, Death caused by, 211

STR

Stinging insects, Irritation caused by, under Parasites, 288, et seq. - Poisoned wounds by, 211 plants, Irritation caused by, 197 Stomach, Chronic ulcer of, 103 - Contraction of, 103 Dilatation of, 103 - Diseases of, 103 - Divided by constrictions, Malformation, 15, 295 - Excision of portion of, Operation, 265 - Fistula of, 103 — Foreign bodies in, (103), 13, 239 - Hæmorrhage of, 103 - Hernia of, 103 Inflammation of, 103 — Injuries of, (103), 13, 239 - Laceration of, Spontaneous, 103 Lardaceous disease of, 103 - Malignant New Growth of, (103), 15 - Non-malignant New Growth of, (103), 15 Parasitic disease of, (103), 11 - Perforation of, 103 Rupture of, Spontaneous, 103 - Stricture of, 103 - Ulceration of, 103 - Ulcer of, Perforating, 103 - Washing out of, Operation, 265 Stomach-ache, see Gastrodynia, 105 Stomach-pump, Application of, Operation, 265 Stomatitis, 89 Stomatitis gangrænosa, vide NOMA, 88 - Gangrenous, see Noma, 89 Stomatitis, Ulcerative, 89 STOMATITIS ULCERANS, 88 Stomatitis, vesicular, 89 STOMATITIS VESICULOSA, 88 Stomoxys calcitrans, Parasite, 288 Stone, see Calculus, (5) Strabismus, see Squint, 51 **Operation for**, 253 Strain, 219 - Effects of excessive, 13 - of muscles, 223 - - nerves, 219 - tendons, 223 Stramonium, Poison, 207 Strangulated hernia, 107 - Operations for, 265 STRANGULATIO INTERNA INTESTINORUM, 106 - MEMBRI, 218

STR Strangulation, Asphyxia from, 215 - Internal, of intestines, 107 - of a part, 219 STRANGULATORUM ASPHYXIA, 214 STREMMA, 218 - A TERGO, 236 - IN MEMBRIS INFERIORIBUS, 244 - - SUPERIORIBUS, 242 Stretching of nerve, Operation, 253 STRICTURA, vide LÆSIONES MECHANICÆ, (2) - CANALIS UTERI, 150 - DUCTUS NASALIS, 52 - FAUCIUM, 98 - INTESTINORUM, 106 ITINERIS URINÆ VIRILIS, 134 - GESOPHAGI, 100 - ORIS UTERI, 150 - RECTI INTESTINI ET ANI, 110 - TUBÆ FALLOPIANÆ, 146 - URETHRÆ, 134 - VENTRICULI, 102 Stricture of the canal of the uterus, 151 — — external os of the uterus, 151 - - Fallopian tube, 147 - - fauces, including cicatrices and adhesions, 99 - - hepatic ducts and gall bladder, 115 - internal os of the uterus, 151 — — intestines, 107 - - nasal duct, 53 — — œsophagus, 101 - - pharynx, 101 — — puncta and canaliculi, 53 - - rectum and anus, 111 - - - Operation for, 265 - - - - by forcible dilatation, 265 - simple dilatation, 265 - incision, 265 — — stomach, 103 - - urethra, male, 135 ----- Organic, 135 — — — Spasmodic, 135 — — — Traumatic, 135 - - Operations for, 271

SUP

Stricture of the urethra, Operations for, by continuous dilatation, 271 - - - external urethrotomy, 271 - - - forcible dilatation, 271 - gradual dilatation, 271 - internal urethrotomy, 271 Striped muscle tumour, see Myoma, 311 Stroke, see Apoplexy, 25 Strongylus bronchialis, Parasite, 287 Strophulus. (Includes several names. Not to be used.) STRUMA, 14 - ARTICULORUM, (178), 14 Strumous ophthalmia, see Scrofulous 0., (33), 15 Stump, Irritable, see Neuralgia, 29 Strychnia, Poison, 207 Stye, 55 STYPTICA ADHIBITA, Opus chirurgicum, 262 Subcutaneous injection, Operation, 283 - Poisoned wound, 213 Submaxillary gland, Removal of, Operation, 259 Submersion, Asphyxia from, 215 Sub-peritoneal tissue, Abscess in, 105 Subretinal Dropsy, see Detachment of Retina, 45 SUCTORIA PARASITICA, 290 Sudamina, see Miliaria, 191 Sudden death after delivery, 171 SUDOR FŒTIDUS, 196 SUFFUSIO, vide CATARACTA, 44 Sulphate of indigo, Poison, 201 Sulphuretted hydrogen, Poison, 211 Sulphuric acid, Poison, 201 Sulphurous acid, Poison, 211 SUMMÆ CAVITATIS NARIUM PUNCTIO, 226 Sun-stroke, see Heat-stroke, 13, 215 SUPERANTES NUMERO ARTUS, ET DIGITI MANUS PEDISQUE, Deformitas ingenita, 14, 302 - - DENTES, Deformitas ingenita, 14, 94, 302 — — MAMMÆ, Deformitas ingenita,(172),14,302 - - PAPILLE, Deformitas ingenita, (172), 14, 302 - - PULMONES, Deformitas ingenita(84), 14, 302 - -- PUPILLE, Deformitas ingenita, (40),14,302 — RENES, Deformitas ingenita, (128), 14, 302

SUP
SUPERANTES NUMERO URETERES, Deformitas
ingenita, (128), 14, 302
CORDIS VALVULE, Deformitas ingenita,
(68), 14, 302
SUPERANTIA NUMERO CORDIS CAVA, Deformitas
ingenita, (70), 14, 302
OVARIA, Deformitas ingenita, (144),14,302
PUNCTA LACRYMALIA, Deformitas ingenita,
(52), 14, 302
Superinvolution of uterus, see Atrophy of
uterus, 147
Supernumerary cavities of the heart, Mal-
formation, (71), 15, 303
- kidney, Malformation, (129), 15, 303
- limbs, fingers and toes, Malformation, 15,
303
- lungs, Malformation, (85), 15, 303
mammæ, Malformation, (173), 15, 303
- nipples, Malformation, (173), 15, 303
- ovaries, Malformation, (145), 15, 303
- puncta lacrymalia, Malformation(53), 15, 303
- pupils, Malformation, (41). 15, 303
- spleen, Malformation, (121), 15, 303
- teeth, Malformation, 15, 95, 303
- ureters, Malformation, (129), 15, 303
 valves of the heart, Malformation(69), 15, 303
Suppression of urine, 129
teeth, total or partial, 95
SUPPURATIO GLANDULARUM LYMPHATICARUM, 120
- VASORUM LYMPHIFERORUM, 120
- VESICÆ, 130
Suppurating bubo, 121
— — Syphilitic, (123), 9
Suppuration of alveoli, 93
- dental periosteum, 93
Fallopian tube, 145
— — bladder, 131
— — gums, 93
— — hernial sac, 109
lymph-glands, 121
lymph-vessels, 121
Suppurative keratitis, 35
- nephritis, disseminated, 127
- pericarditis, 67
- peritonitis, 117
- perityphlitis, 105
- phlebitis, 75 tongillitig and Oningy 99
- tonsillitis, see Quinsy, 99
SUPRA NUMERUM JUSTUM DENTES, 94 Suprarenal capsule, Diseases of, 125
— — Addison's Disease of, (193) 125

SYP

Suprarenal capsule, Atrophy of, 125

- Hypertrophy of, 125 - - Lardaceous Disease of, 125 - Malignant New Growth of, (125), 15 - Non-malignant New Growth of, (125), 15 — — Tubercle of, (125), 15 SURÆ SOLIUS FRACTURA, 246 SURDITAS, 62 SURDORUM MUTITAS, 62 Surfeit, 13 SURGICAL OPERATIONS, 251 Sycosis, 193 Symblepharon, Note, 55; Malformation, (57), 15, 293 - Operation for, 253 Sympathetic irritation of eyeball, 51 Symphysiotomy, Obstetric operation, 277 SYMPHYSIOTOMIA, Opus obstetricum, 276 Symptomatic convulsions, see Eclampsia, 27 Synechia (Iris), 39 Synchysis, 47 Syncope, 71 Synostosis, see Ankylosis of the Spine, 183 Synovial membrane, Pulpy degeneration of, 177 - rheumatism, 15 SYNOVIALIS INFLAMMATIO PODAGRICA, (178), 14 Synovitis, Acute, see Inflammation of Joints, 177 - Chronic, see Inflammation of Joints, 177 - Gouty, (179), 15 Syphilis, 9 — of the alveoli, (95), 9 - - arteries, (73), 9 - bones, (177), 9 - Cicatricial, 9, 313 - Constitutional, 9, 313 - of the dental periosteum, (93), 9 - Eustachian tube, (61), 9 — — external ear, (59), 9 - - internal ear, (63), 9 — — eyelids, (55), 9 - - fauces, (99), 9 — — female breast, (173), 9 - Gummatous, 9, 313 - of the gums, (95), 9 - heart, (71), 9 Syphilis, Hereditary, 9, 313 - manifested at birth, 9, 313 Syphilis, Inflammatory and exudative, 9, 313 - of the kidney, (129), 9

SYP

Syphilis of the larynx, (79), 9 - lips, (89), 9 - liver, (115), 9 - lung, (85), 9 — lymphatic glands, (123), 9 - mastoid cells, (61), 9 - — mouth, (89), 9 - - muscles, (185), 9 — — nose, (65), 9 — — œsophagus, (101), 9 - - palate, (99), 9 — — penis, (137), 9 — — pericardium, (69), 9 — — pharynx, (101), 9 - pleura, (87), 9 — Primary, 9 (No. 29), 313 — of the rectum, (111), 9 — — sclerotic, (37), 9 - scrotum, (139), 9 - Secondary, 9 (No. 29), 313 - of the skin, (197), 9 - - teeth, (95), 9 - Tertiary, Note, 9 (No. 29), 313 — of the testicle, (143), 9 - - tongue, (97), 9 — — trachea, (81), 9 - — tympanum, (61), 9 — — uterus, (149), 9 - - vagina, (153), 9 - Ulcerative and destructive, 9, 313 SYPHILIS, 8 - ALVEOLORUM, (94), 8 - ANI, (110), 8 - ARTERIARUM, (72), 8 - AURIS INTERNÆ, (62), 8 - CELLULARUM MASTOIDEARUM, (60), 8 - colis, (136), 8 - CORDIS, (70), 8 - CUTIS, (196), 8 - DENTIUM, (94), 8 - FAUCIUM ET PALATI, (98), 8 --- GINGIVARUM, (94), 8 GLANDULARUM LYMPHATICARUM, (122), 8 -

SYP SYPHILIS GUMMOSA, 8, 312 - INGENITA, 8, 312 - CUM CICATRICE, 312 - - GUMMOSA, 312 - -- INFLAMMATIONE ET EXUDATIONE, 312 - - ULCERANS ET ERODENS, 312 - JECORIS, (114), 8 - LABRORUM, (88), 8 - LARYNGIS, (78), 8 - LINGUÆ, (96), 8 - MAMMÆ MULIEBRIS, (172), 8 MEMBRANÆ TYMPANI, (60), 8 -- MUSCULORUM, (184), 8 - NASI, (64), 8 - ORIS, (88), 8 - OSSIUM, (176), 8 - PALPEBRARUM, (54), 8 - penis, (136), 8 --- PERICARDII, (68), 8 - PHARYNGIS ET ŒSOPHAGI, (100), 8 - PLEURÆ, (86), 8 - PRIMARIA, 8, 312 - - LINGUÆ, (96), 8 - PULMONIS, (84), 8 RECTI INTESTINI, (110), 8 - RENUM, (128), 8 - scroti, (138), 8 - SECUNDARIA, 8 (No. 29) - - LINGUÆ, (96), 8 - TESTICULORUM, (142), 8 - TRACHEÆ ET BRONCHIORUM, (80), 8 - TUBÆ EUSTACHIANÆ, (60), 8 TUNICÆ SCLEROTICÆ, (36), 8 - TYMPANI, (60), 8 - UTERI, (148), 8 - VAGINÆ, (152), 8 - VULVÆ, (154), 8 Syphilitic affections of the fauces, (99), 9 — pharynx and œsophagus, (101), 9 - bubo, (123), 9 - deposit of the liver, (115), 9

_ _ _ lung, (85), 9

SYP Syphilitic deposit in muscle, (185), 9 - disease, 9 — — of bones, (177), 9 --- brain, (23), 9 - - testicle, (143), 9 - inflammation, 9, 313, — — of glands, (123), 9 - iritis, (39), 9 - laryngitis, (79), 9 - meningitis, (21), 9 - necrosis of the cartilages of the larynx, (79), 9 - trachea, (81), 9 - ulcer of the larynx, Note, (79), 9 _ _ _ lips, (89), 9 Syreniform foetus, Malformation, 15, 301

- TABACUM, Venenum, 206 Tabes dorsalis, see Sclerosis of the posterior columns, 23 - mesenterica, see Tubercle of lymph-glands, (121), 15
- Tænia, Parasite (the varieties are given at p. 285)
- Talipes calcaneus, 187; Malformation, 15, 305
- equino-valgus, 187; Malformation, 15, 305 - - varus, 187; Malformation, 15, 305
- equinus, 187; Malformation, 15, 305
- valgus, 187; Malformation, 15, 305
- varus, 187, Malformation, 15, 305
- Tapping antrum, Operation, 257
- and drainage of hydatid cyst, Operation, 251
- (Aspiration) of hydatid cyst, Operation, 251
- bronchocele, Operation, 269
- joint, Operation, 281
- of urinary bladder, Operation, 269
- ____ above pubes, 269
- - through rectum, 269
- Tarsal bones, Dislocation of, 249
- Tarsal ophthalmia, see Blepharitis, 55
- TARSI OPHTHALMIA, 54
- Tarsus, Fracture of, 247
- Tartaric acid, Poison, 201
- TAXUS BACCATA, Venenum, 206
- Teeth, Abnormal structure of, 95
- Deficient or imperfectly developed, Malformation, 15, 295
- Diseases of, 91

TEN Teeth, Dislocation of, see Injuries of Teeth, (97), 13, 229 - Extraction of, Operation, 259 - Fracture of, see Injuries of Teeth, (97), 13, 229 - Honeycombed, 95 - Impaction of, 95 - Irregularity in form of, see Abnormal form of Teeth, 95 - — number of, 95 (Nos. 405, 406). - - position of, 95 (No. 408) - Mechanical injuries of, (97), 13, 229 - Stopping, Operation, 259 - Supernumerary, 95 - Suppression of, 95 Teething, Note, 91 Telæ connexivæ abscessus, 188 - -- EMPHYSEMA, 188 - - HEMORRHAGIA, 188 - - INFLAMMATIO, 188 - - MORBI, 188 - - SPHACELUS, 188 - - NON MALIGNI, (188), 14 Teleangeiectasis, see Simple Angeioma, 311 TENDINUM DIRUPTIO SPONTANEA, 186 - ET EORUM THECARUM LÆSIONES, 222 - -- -- DIRUPTIO, 222 - -- -- EX MUSCULORUM CONTRACTIONE VIOLENTA, 222 ----- LOCO MOTUS, 222 — — — VULNUS IMPERFECTA, 222 - -- -- PERFECTA, 222 - - FASCIARUM COARCTATIO, 184 ---- MORBI, 184 TENDO ADHÆRENS, 184 Tendons, Adhesion of, 185 - Contraction of, 185 - Diseases of, 185 - Displacement of, 223 - Inflammation of, 185 - Injuries of, (187), 13, 223 - Malignant New Growth of, (185), 15

- Non-malignant New Growth of, (185), 15
- Operations on, 281
- Rupture of, 223
- - from violent muscular exertion, 223
- — external violence, 223

TEN

Tendons and their sheaths, Injuries of, 223 — Spontaneous rupture of, 187 — Strain of, 223 - Wound of, 223 Tenebrio molitor, Parasite, 287 TENONTOTOMIA, Opus chirurgicum, 280 TENOTOMIA, Opus chirurgicum, 280 Tenotomy, Operation, 281 - of tensor tympani, Operation, 255 Tensor tympani, Tenotomy of, Operation, 255 TENSORIS TYMPANI TENONTOTOMIA, Opus chirurgicum, 254 Tephromyelitis, see Myelitis of the anterior cornua, 21 TEREBINTHINA, Venenum, 202 TEREBRATIO, Opus chirurgicum, 256 Tertian ague, under Malarial Fever, 9 Tertiary Syphilis, Definition, 9, 313 Testicle absent, Malformation, (143), 15, 297 - Abscess of, 141 - Atrophy of, 141 - Contusion of, 243 – — — with formation of hæmatocele, 243 -- Cystic disease of, 141 - Diseases of, 141 - Fœtal remains in, Malformation, see Double foetus, 15, 303 - Injuries of, (143), 13, 243 Malformations of, (143), 15, 297, 305 - Malignant New Growth of, (141), 15 Malposition of, (143), 15, 305 — Neuralgia of, (143), 29 - Non-malignant New Growth of, (141), 15 Protrusion of the tubuli of, 141 - Operation for, 273 - retained in the abdomen, Malformation, (143), 15, 305 inguinal canal, Malformation, (143), 15, 305 — Syphilitic disease of, (143), 9 - Tubercle of, (143), 15

- Wound of, (143), 13, 243

TESTICULI CONTUSIO, 242

- FUNGUS, 140

THR

TESTICULI HERNIA, 140 - VULNUS, 242 **TESTICULORUM ABSCESSUS**, 140 — АТКОРНІА, 140 - CYSTIS, 140 - DEFECTUS (ALTERUTRIUS VEL UTRIUSQUE), Deformitas ingenita, (142), 14, 296 - INFLAMMATIO, 140 - MORBI, 140 - TUBULORUM PROCIDENTIA, 140 TESTICULUS IN FORAMINE INGUINALI RETENTUS, Deformitas ingenita, (142), 14, 304 - IN VENTRE RETENTUS, Deformitas ingenita, (142), 14, 304 Testis, Fungus of, see Protrusion of the Tubuli of the Testicle, 141 - Hernia of, see Protrusion of the Tubuli of the Testicle, 141 TETANIA, 28 Tetanus, 29 - consequent on parturition, (169), 29 Tetany, 29 Tetrastoma renale, Parasite, 285 Thecal abscess, 187 THECARUM ABSCESSUS, 186 Thickening of the capsule of Glisson, see Perihepatitis, 113 Thickening of the pleura, see Adhesions of, 87 Thigh, Amputation of, Operation, 281 Thirst, see Privation, 215 Thoracic duct, Obstruction of, Note, 123 - - Injury of, 233 - Wound of, 221 - paracentesis, Operation, 263 THORACIS DISTORTIONES INGENITÆ, 14, 304 -- FISSURA, Deformitas ingenita, 14, 298 - VULNUS PERFORANS, 234 Thorax, Congenital distortion of, 15, 305 Thorn-apple, Poison, 207 Throat, Cut-, see Wound of Neck, 233 Throat, Putrid sore, see Sloughing S. T., 99 Throat, Relaxed, 97

- Sloughing sore, Note, 99

_____ Sore, 99

THR

Throat, Ulcerated (Ulceration of fauces), 99 Thrombosis of arteries, 75 — kidney, 75, 77, 129 - pulmonary artery as a cause of sudden death after delivery, 171 uterine ligaments, 147 — — veins, 77 THROMBOSIS ARTERIARUM, 74 - IN PUERPERIS, (170), 74 - RENUM, (128), 74 - VENARUM, 76 - VENOSA IN PUERPERIS, (168), 76 Thrombus of vulva, (155), 75, 77 THROMBUS VULV.E, (154), 74, 76 Thrush, 89 - fungus, (89), 11, 290 Thumb, Dislocation of, 245 Thymus, Diseases of, 123 - Delayed involution of, see Hypertrophy of, 123 - Hypertrophy of, 123 - Malignant New Growth of, (123), 15 - Non-malignant New Growth of, (123), 15 Thyrectomy, Operation, 269 Thyroid body, Atrophy of, 123 - Cyst of (Cystic Goitre), 125 - Diseases of, 123 - Hypertrophy of, 123 — — Inflammation of, 125 — — Injuries of, (125), 13 — — Malignant New Growth of, (125), 15 - - Operations on, 269 - Parasitic disease of, (125), 11 THYROTOMIA, Opus chirurgicum, 262 Thyrotomy, Operation, 263 Tibia, Fracture of, 247 TIBLE SOLIUS FRACTURA, 246 Tic douloureux, see Facial neuralgia, 29 Tinea circinata, see Ringworm, 197 - favosa, see Favus, 197 - marginata, see Ringworm, 197 - tonsurans, see Ringworm, 197 - versicolor, 197 TINEA TONDENS, 196 Tinnitus, 63 Tobacco, Poison, 207 Toes, Amputation of, 281 - Conjoined, Malformation, 15, 301 - deficient in number, Malformation, 15, 297 Supernumerary, Malformation, 15, 303 Tongue, Abscess of, 97

TRA

Tongue, Anæsthesia of, (97), 27 - Atrophy of, 97 - Diseases of, 97 - Hypertrophy of, 97 - Inflammation of, 97 Malformations of, (97), 15, 303 - Malignant New Growth of, (97), 15 - Non-malignant New Growth of, (97), 15 — Paralysis of, (97), 25 - Removal of, Operation, 257 - Syphilis of, Primary, (97), 9 Secondary, (97), 9 - - tie, Malformation, (97), 15, 303 - Ulcer of, 97 TONSILLARUM ABLATIO, Opus chirurgicum, 258 - HYPERTROPHIA, 96 TONSILLITIS FOLLICULARIS, 98 Tonsillitis, 99 - Follicular, 99 - Suppurative, see Quinsey, 99 Tonsils, Enlarged, 97 - Malignant New Growth of, (99), 15 - Non-malignant New Growth of, (99), 15 - Removal of, Operation, 259 Syphilitic affection of, (99), 9 Toothache, 97 Torticollis, see Wry-neck, 27 TORSIO ARTERIARUM, Opus chirurgicum, 262 Torsion of vessels, 263 Torula cerevisiæ, Parasite, 290 Toxic Insanity, and varieties, 31 - Paralysis, 27 TOXICA INSANIA, 30 - - EX ALCOHOLE, 30 — — — PLUMBO, 30 ----- PODAGRA, 30 Trachea absent or imperfect, Malformation, (83), 15, 295 - Necrosis of the cartilages of, Note, 81 - and bronchi, Contraction of, 81 — — Diseases of, 81 — — — Dilatation of, 81 - - Foreign bodies in, (83), 15, 233 -- - Malformations of, (83); 15, 295 - - Malignant New Growth of, (81), 15 - - Non-malignant New Growth of, (81), 15 – — — Ossification of cartilages of, 81 — — Parasitic disease of, (81), 11 — — — Softening of cartilages of, 81

TRA

Trachea and bronchi, Syphilis of, (81), 9 - - Ulcer of, 81 TRACHEA RUPTA, (82), 12, 232 TRACHEÆ ET BRONCHIORUM COARCTATIO, 80 - -- CARTILAGINUM MOLLITIES, 80 ---- MORBI, 80 ---- NECROSIS, 80 - - - ULCUS, 80 TRACHEOTOMIA, Opus chirurgicum, 262 Tracheotomy, Operation, 263 Trachoma, vide OPHTHALMIA GRANULARIS, 32 TRACTUUM (SIVE VIARUM) LACRYMALIUM MORBI, 52 Transfusion, Operation, 279, 283 TRANSFUSIO, Opus chirurgicum, 278, 282 Transplantation of the ovary, 145 Transposition of viscera, Malformation, 15, 303 Transudation tumours, (307) Traumatic aneurysm, 75 - aneurysmal varix, 77 - cataract, 47 - insanity, 31 - iritis, 39 varicose aneurysm, 77 TRAUMATICA INSANIA, 30 Treatment of cases of poisoning, 283 Trematoda, Parasites, 284 TREMOR MERCURIALIS sive EX HYDRARGYRO, 26, 198 Tremor, Mercurial, 27, 199 TREMULA IRIS, 40 Tremulous iris, 41 Trephining, Operation, 257 Trichiasis, 55 **Operation for**, 253 Trichina spiralis, Parasite, 286 Trichinosis, (185), 11, 286 Trichocephalus dispar, Parasite, 286 Trichophyton tonsurans, Parasite, 291 Tricuspid valve, Disease of, 67 Triple phosphate calculus, 133 Trismus, see Tetanus, 29 Trismus nascentium, see Tetanus, or Tetany, 29 Trochanter major, Fracture of, 247

TUB

Trombidium cinereum, Parasite, 290 True leprosy, 17 TUBÆ EUSTACHIANÆ, CATHETERISMUS, Opus chirurgicum, 254 - - INFLATIO, Opus chirurgicum, 254 - - MORBI, 60 - OBSTRUCTIO, 60 - FALLOPIANÆ ADHÆRENTIA, 146 ---- CYSTIS, 144 ------ DILATATIO, 146 - E SANGUINE DISTENSIO, 144 - - EXCISIO, Opus chirurgicum, 272 — — HYDROPS, 144 - - INFLAMMATIO, 144 - - MORBI, 144 - -- SUPPURATIO, 144 Tubercle, 15, 315 - of bones, (177), 15 - of the brain, Miliary or granular, Note, (23), 15, 315 - - Yellow, (23), 15, 315 - - bronchi, (81), 15 - - bronchial glands, see Lymphatics, (121), 15 - Fallopian tube, (147), 15 — — kidney, (129), 15 - - heart, (71), 15 — intestines, (105), 15 - larynx, (79), 15 — — liver, (115), 15 - lung, (85), 15 — — lymphatics, (121), 15 mesenteric glands, see Lymphatics, (121), 15 - - miliary or granular, of the brain, Note, (23), 15, 315 - - ovary, (145), 15 - - pericardium, (69), 15 ----- pleura, (87), 15 — prostate gland, (137), 15

(417)

TUB Tubercle of the spleen, (121), 15 — — suprarenal capsules, (125), 15 --- testicle, (143), 15 - - trachea and bronchi, (81), 15 — — uterus, (149), 15 - Grey, 15, 315 — — Inflammatory, 315 - - Retrograde, 315 - - Simple, 315 — — Ulcerative and destructive, 315 - Yellow, 15, 315 - - Inflammatory, 315 — — Retrograde, 315 - - Simple, 315 — — Ulcerative and destructive, 315 TUBERCULA, 14 - DEPOSITA IN CEREBRO, (22), 14 - MILIARIA ACUTA PULMONIS, (84), 14 — — NERVORUM APPARATUS, (22), 14 Tubercular degeneration of the supra-renal capsules, (125), 15 - deposit of the brain, (23), 15 - Leprosy, see Leprosy, 17 - meningitis. Syn., Acute Hydrocephalus, (21), 15 — pericarditis, (69), 15 — peritonitis, (117), 15 — pleurisy, (87), 15 TUBERCULOSIS, 2 Tuberculosis, Acute miliary, of lung, (85), 15 - of arteries, (73), 15 — — nervous system, (23), 15 TUBERCULUM, (312), 14, 314 - CAPSULARUM SUPRARENALIUM, (124), 14 - CINEREUM, 314 - - CUM INFLAMMATIONE, 314 - - RETROGRADUM CUM CICATRICE, 314 -- simplex, 314 - --- ULCERANS ET ERODENS, 314 - FLAVUM, 314 - - CUM INFLAMMATIONE, 314 — — NERVORUM APPARATUS, (22), 14 - - RETROGRADUM CUM CICATRICE, 314 - - ULCERANS ET ERODENS, 314 — GLANDULÆ PROSTATÆ, (136), 14 - GLANDULARUM BRONCHIALIUM, (120), 14 — — LYMPHATICARUM, (120), 14 — — MESENTERII, (120), 14 - INTESTINORUM, (104), 14 - JECORIS, (114), 14

TUM

TUBERCULUM LARYNGIS, (78), 14 - LIENIS, (120), 14 - MEMBRANARUM CORDIS, (68), 14 - NERVORUM APPARATUS, (22), 14 - ossium, (176), 14 - OVARII, (144), 14 - PLEURÆ, (86), 14 - PULMONIS, (84), 14 - RENUM, (128), 14 --- TESTICULORUM, (142), 14 - TRACHEÆ ET BRONCHIORUM, (80), 14 - TUBÆ FALLOPIANÆ, (146), 14 - UTERI, (148), 14 Tuberous fibroma, Tumour, 309 Tubuli of the testicle, Protrusion of the, 141 **TUBULORUM TESTICULI PROCIDENTIA**, 140 TUBA FALLOPIANA LOCO MOTUS, 146 Tumor adenoides mammæ muliebris, vide TUMORES NON MALIGNI, (172), 14, 310 TUMOR ADIPOSUS, 308 ------ CUTIS, (196), 14, 310 Tumor alveolaris, glutinosus, collodes ovarii, vide TUMOR CYSTICUS MULTIPLEX 0., 142 TUMOR BURSÆ, 186 - CARTILAGINOSUS, vide CHONDROMA, 308 - CHELOIDES, 194, 308 - CYSTICUS FÆCUNDUS OVARII, 142 - - MULTIPLEX OVARII, 142 - - SIMPLEX OVARII, 142 - FIBROMUSCULARIS UTERI, (148), 14 — FIBROMUSCULARIS VAGINÆ, (152), 14 - FIBROSUS, vide FIBROMA, 308 - - OVARII, (144), 14, 308 - MAMMARUM CHRONICUS SIVE LONGUS, (172), 14, 310 - MUCOSUS, 308 - MYELOIDES, vide SARCOMA MYELOIDES, 312 - OSSEUS, 308 - sebaceus, (308), 194 - SPONGIOSUS MUSCULORUM, (184), 14 - VASCULOSUS, vide ANGEIOMA, 310 - VERRUCOSUS, vide PAPILLOMA, 310 TUMORES EX GRANULATIONE, 310 - - PROLIFERATIONE, 306, 308 - - - IN LOCO FORMATIONIS, (306) - - - IN LOCO DISTANTE, 308

— — SUFFUSIONE sive EXTRAVASATIONE, 306

2 E

TUM	TUM
TUMORES EX TRANSUDATIONE ET EXUDATIONE,	TUMORES MALIGNI ORIS, (88), 14
306	OSSICULORUM AUDITUS, (60), 14
TUMORES IN CLASSES DISTRIBUTIO, 306	
TUMORES MALIGNI, 14	
	PANCREATIS, (116), 14
EXTERNÆ, (58), 14	PENIS, (136), 14
INTERNÆ, (62), 14	
CAPSULARUM SUPRARENALIUM, (124), 14	
- CELLULARUM MASTOIDEARUM, (60), 14	
CEREBRI, (22), 14	RECTI INTESTINI, (110), 14
— — colis, (136), 14	RENUM, (128), 14
CORPORIS THYROIDIS, (124), 14	SCROTI, (138), 14
DUCTUS NASALIS, (52), 14	
— — DUCTUUM JECORIS, (114), 14	
GINGIVARUM ET ALVEOLORUM, (94), 14	TRACHEÆ ET BRONCHIORUM, (80), 14
GLANDULE PROSTATE, (136), 14	TUBÆ EUSTACHIANÆ, (60), 14
— — тнумі, (122), 14	
GLANDULARUM LYMPHATICARUM, (120), 14	TUNICÆ CHOROIDIS, (40), 14
	CONJUNCTIVÆ, (32), 14
INTESTINORUM, (104), 14	
— — IRIDIS, (40), 14	
— — JECORIS, (114), 14	
LARYNGIS, (78), 14	
	— — VESICÆ, (130), 14
LINGUÆ, (96), 14	VESICULÆ FELLIS, (114), 14
— — MAMMÆ MULIEBRIS, (172), 14	
MAMMILLÆ VIRILIS, (174), 14	- NON MALIGNI, 14
MAXILLARUM, ITEM ANTRI, (90), 14	— — ANI, (110), 14
MEDULLÆ SPINALIS, (22), 14	
MEMBRANARUM CORDIS, (68), 14	— — AURIS EXTERNÆ, (58), 14
MEMBRANÆ TYMPANI, (60), 14	
	MEDLE, (60), 14
— — NASI, (64), 14	CAPSULARUM SUPRARENALIUM, (124), 1
	CELLULARUM MASTOIDEARUM, (60), 14
	— — CEREBRI, (22), 14
— — сезорнаст, (100), 14	colis, (136), 14
— — ORBITÆ, (56), 14	cordis, (70), 14

EXPLANATIONS.—The names for common use are printed in Egyptian type, Latin names proper in ROMAN SMALL CAPITALS, and Synonyms, which are not to be employed in the registration of diseases, in *Italics*. The figures refer to the page where the disease is to be met with; the figures without brackets indicating where the disease should be registered; and the figures within brackets where the disease is entered for the sake of classification only, and not for registration.

14

TUM

TUMORES NON MALIGNI CORNEE (36), 14 - - CORPORIS THYROIDIS, (124), 14 — — CUTIS, (196), 14 - - DENTINÆ, (92), 14 - - DUCTUS NASALIS, (52), 14 — DUCTUUM JECORIS, (114), 14 - -- FUNICULI SEMINALIS, (140), 14 - - GINGIVARUM ET ALVEOLORUM, (94), 14 - - GLANDULARUM LYMPHATICARUM, (120), 14 - - GLANDULÆ PROSTATÆ, (136), 14 — — — ТНҮМІ, (122), 14 — — INTESTINORUM, (104), 14 - - IRIDIS, (40), 14 - - JECORIS, (114), 14 - - LABRORUM, (86), 14 - -- LARYNGIS, (78), 14 -- LIENIS, (120), 14 - - LINGUÆ, (96), 14 — — MAMMÆ MULIEBRIS, (172), 14 — — MAXILLARUM, ITEM ANTRI, (90), 14 — — MEDULLÆ DENTIUM, (90), 14 — — — SPINALIS, (22), 14 - MEMBRANARUM CORDIS, (68), 14 — MEMBRANÆ TYMPANI, (60), 14 - - MUSCULORUM, (184), 14 - - NASI, (64), 14 — — NERVI OPTICI, (42), 14 - - NERVORUM APPARATUS, (22), 14 - - GESOPHAGI, (100), 14 — ORBITÆ, (56), 14 - - ORIS, (88), 14 — — OSSICULORUM AUDITUS, (60), 14 - - OVARII, (144), 14 — — PALATI ET FAUCIUM, (98), 14 — — PALPEBRARUM, (54), 14 — — PANCREATIS, (116), 14 - - PENIS, (136), 14 - - PERITONÆI, (118), 14 - - PHARYNGIS, (100), 14 - - PLEURÆ, (86), 14 - - PULMONIS, (84), 14 — — RECTI INTESTINI ET ANI, (110), 14 - - RENUM, (128), 14 - - RETINÆ, (44), 14 - - SCROTI, (138), 14 - - SPINÆ, (182), 14 - - TELÆ CONNEXIVÆ, (188), 14 - - TENDINUM ET FASCIARUM, (184), 14

TUM

TUMORES NON MALIGNI TESTICULORUM, (140), 14 - - TONSILLARUM, (98), 14 - - TRACHEÆ ET BRONCHIORUM, (80), 14 — — TUBÆ EUSTACHIANÆ, (60), 14 ---- FALLOPIANÆ, (144), 14 - - TUNICÆ CHOROIDIS, (40), 14 ---- CONJUNCTIVE, (32), 14 - - TYMPANI, (60), 14 - - UTERI, (148), 14 ----- LIGAMENTORUM, (146, 14 - - VAGINÆ, (152), 14 — — VESICULÆ FELLIS, (114), 14 - -- VULVÆ, (154), 14 TUMORIS ADIPOSI NASI QUEM VOCANT LIPOMA ABLATIO, Opus chirurgicum, 256 TUMORUM A PARTIBUS ABLATIO, Opus chirurgicum, 250 - FLUIDORUM PARACENTESIS, Opus chirurgicum, 250 - - PER DERIVATIONEM, Opus chirurgicum, 250 - - - GALVANOPUNCTIONEM, Opus chirurgicum, 250 - - - sequentes infusiones, 250 Tumour, Adenoid, of the female breast (173), 15, 311 - Bursal, 187 - Cartilaginous, see Chondroma, 15, 309 — Chronic mammary, (173), 15, 311 Fatty, see Lipoma, 15, 309 - Fibrous, see Fibroma, 15, 309 - Fluid, Paracentesis of, Operation, 251 - Gelatinous, see Myxoma, 309 - Molluscous, of the external meatus, see Sebaceous T. of, 59 Mucous, see Myxoma, 309 Tumour, Multiple cystic, of the ovary, 143 - Myeloid Sarcoma, 15, 313 - Osseous, see Osteoma, 15, 309 - of the Eyelids, Operation for, see Removal of tumours, 251 Proliferous cystic, of ovary, 143 - Retention, 307 — — in loco formationis, 307 ----- distante, 309 - Sebaceous, see Wen, (309), 195

- - of the External meatus, (309), 59
- $2 \ge 2$

TUM	ULC
Tumour, Sebaceous, of the skin, (309), 15, 195	TUNICÆ CONJUNCTIVÆ TUMORES NON MALIGNI,
- Simple cystic, of ovary, 143	(32), 14
- Vascular, see Angeioma, 311	- CORNEÆ FISTULA, 36
of the meatus urinarius, (155), 15, see	LÆSIONES, (36), 12, 230
Papilloma, 311	MORBI, 34
- Warty, see Papilloma, 311	
TUMOURS, CLASSIFICATION OF, 307	NON MALIGNI, 36
Tumours Extravasation, (307), 15	
- Fluid, Paracentesis of, Operation, 251	- SCLEROTICÆ INFLAMMATIO, 36
- Malignant. (For their classification and	
local distribution, see Malignant New	MORBI, 36
Growths, 15, 307)	STAPHYLOMA, 36
- Non-malignant. (For their classification	— — SYPHILIS, (36), 8
and local distribution, see Non-malignant	TUMORES MALIGNI, (36), 14
New Growths, 15, 307)	NON MALIGNI, (36), 14
- Proliferation, 309	Turning, see Version, Obstetric operation, 277
- Removal of, 251	Turpentine, Poison, 203
— Retention, (307), 15	Twist of gut, see Volvulus, 107
Transudation and exudation, (307), 15	Tylosis, see Leucoplacia, 97
TUNICA VAGINALIS CORPORA LIBERA, 140	Tympani, Membrana, Diseases of, 61
HÆMATOCELE, 140	— — Inflammation of, 61
— — HYDROCELE, 140	— — Injuries of, (63), 13, 231
— — — CYSTICA, 140	— — Perforation of, 63
INFANTILIS, 140	- Ulceration of, 61
— — — INGENITA, 140	TYMPANI MORBI, 60
— — INFLAMMATIO, 140	Tympanites, 105
— — MORBI, 140	Tympanum, Diseases of, 61
Tunica vaginalis, Diseases of, 141	ossicles of the, 61
— — Hæmatocele of, 141	- Inflammation of, 61
Hydrocele of, 141	- Malignant New Growth of, (61), 15
— — — Infantile, 141	- Non-malignant New Growth of, (61), 15
Congenital, 141	- Syphilis of, (61), 9
Encysted, 141	Typhlitis, 105
	Typhoid fever, 7 (No. 17)
— — Loose bodies in, 141	Typho-malarial fever, 7
TUNICÆ CONJUNCTIVÆ DEFORMITATES INGENITÆ,	Typhus, 7 Typeslymbus Mericounti Densite 299
(34), 14	Tyroglyphus Mericourti, Parasite, 289
— — ECCHYMOSIS, 32	
— — ЕМРНУSЕМА, 32	Illear of the bronchi 81
	Ulcer of the bronchi, 81 — — cornea, 35
	— — hepatic ducts and gall-bladder, 115
MORBI, 32	— — intestines, 105
MORBUS PARASITICUS, (34), 10	= larynx, 79
	miynx, 10

(421)

ILC Ulcer of the larynx, Phthisical, (Tubercle), (79), 15- Syphilitic, (Syphilis), (79), 15 — — lips, 87 — — — Syphilitic, (89), 9 — — penis, 137 - - pharynx, 101 — — rectum, Operation for, 267 - - skin, 193 — — stomach, 103 - - Perforating, 103 Syphilitic, of the lips, (89), 9 - of the tongue, 97 — — trachea, 81 — — urethra, male, 135 - - uterus, 149 - - vulva, 155 Ulcerated nipple, 173 throat, see Ulceration of fauces, 99 ULCERATIO, (2) - CARTILAGINIS, 178 - DUCTUUM JECORIS ET VESICULÆ FELLIS, 114 - INTESTINORUM, 104 - LARYNGIS, 78 - - EX PHTHISI, (78), 14 (under TUBERCLE) - - EX SYPHILIDE, (78), 8 - LIGAMENTORUM ET CARTILAGINUM SPINÆ, 180 - NASI, 64 - GESOPHAGI, 100 - PHARYNGIS, 100 - RECTI INTESTINI ET ANI, 108 - VALVARUM CORDIS, 66 - VESICÆ, 130 Ulceration (Caries), (3) — of the anus, 109 - - bladder, 131 --- -- cartilage, 179 - - dental pulp, 91 - - fauces, 99 - - gall-bladder, 115 — — gums, 93 — — hepatic ducts, 115 — — intestines, 105 - - larynx, 79 - - ligaments and cartilages of the spine, 181 - - membrana tympani, 61 - - nose, 65 - - cesophagus, 101 – — pharynx and œsophagus, 101

_ _ rectum, 109

URE

Ulceration of the stomach, 103 Ulcerative and destructive syphilis, 9, 313 — — — tubercle, 9, 315 stomatitis, 89 ULCUS CORNEZ, 34 - CUTIS, 192 - ERODENS, 312 - EX CUBANDO, 194 - ITINERIS URINÆ VIRILIS, 134 - LABRORUM, 86 - - SYPHILITICUM, (88), 8 - LINGUE, 96 - PERFORANS VENTRICULI, 102 - TRACHEÆ ET BRONCHIORUM, 80 - UTERI, 148 Ulna, Dislocation of, 245 - Fracture of, 243 ULNÆ FRACTURA, 242 - LUXATIO, 244 Umbilical hernia, 107 - Congenital, 303 Undue formation of fat, 189 UNGUIS OCULI, vide PTERYGIUM, 32 Unoculus, Malformation, (49), 15, 301 Un-united fracture of bones, 177 - - - Operation for, 279 Upas antiar, Poison, 207 tieuté, Poison, 207 UPAS ANTIARICUM, Venenum, 206 - TIEUTICUM, Venenum, 206 Upper extremity absent, Malformation, 15, 297 — — Contusion of, 243 — Dislocations of, 245 - - Excision of bones from, Operation, 279 — — Fractures of, 243 - - Greenstick, 245 — — Injuries of, 243 — — Separation of epiphyses, 243 — — Sprain of, 243 of joint of, 243 Urachus persistent, Malformation, 15, 297 URACHUS PERSISTENS, Deformitas ingenita, 14, 296 URALIA, Venenum, 206 Urate of ammonia calculus, see Urates, 133 Urates, Calculus of, 133 Ureter, Calculus in, 129 Ureters absent or impervious, Malformation (129), 15, 297

(

URE	UTE
URETERES AUT NULLI AUT IMPERVII, Deformitas	Urethral calculi, Removal of, 271
ingenita, (128), 14, 296	- caruncle, (155), 15, see Papilloma, 311
Urethra, male, Calculus impacted in, 135	Urethritis, 135
- Diseases of, 135	URETHROTOMIA INTERIOR, Opus chirurgicum, 270
Fissure of, Malformation, (135), 15, 299	Urethrotomy, External, Operation, 271
Epispadic, (135), 15, 299	- Internal, Operation, 271
Hypospadic, (135), 15, 299	Sudden dilatation of stricture, see
Foreign bodies in, (135), 13, 241	Forcible dilatation, 271
	Uric acid calculus, 133
Laceration of, from fracture of pelvis,	Uric oxide calculus, see Xanthin C, 133
241	URINA DEPRAVATA, 128
Lacunar abscess of, 135	URINA SUPPRESSA, 128
Malformations of, (135), 15, 299	Urinary abscess, 135
— — Rupture of, 241	- bladder, Diseases of (for their subdivision,
Stricture of, 135	see Bladder, Urinary), 131
— — — Operation for, 271	— disorders, 129
Organic, 135	— fistula, 135
— — — Spasmodic, 135	- organs, Operations on, 269
Traumatic, 135	URINARY SYSTEM, DISEASES OF THE, 127
Ulcer of, 135	Urinary System, Malformations of the, (129,
- Urinary abscess of, 135	133), 15 , 297, 299
	URINÆ APPARATUS MORBI, 126
— — Wound of, 241	URINÆ APPARATUS DEFORMITATES INGENITÆ,
- Female, Dilatation of, Operation, 271	(128), (132), 14, 296, 298
URETHRÆ ABSCESSUS URINALIS, 134	- EXTRAVASATIO, SIVE SUFFUSIO, 134
- CARUNCULA, (154), 14, 310	- INCONTINENTIA, 132
- DIRUPTIO, 240	- ITINERIS VIRILIS MORBI, 134
- EX PELVIS FRACTURA LACERATIO, 240	- RETENTIO, 132
- FISSURA EPISPADICA, Deformitas ingenita,	Urine, Extravasation of, 135
(134), 14, 298 — — HYPOSPADICA, Deformitas ingenita, (134),	 Incontinence of, 133 Retention of, 133
14, 298	- Suppression of, 129
- FEMINEÆ DILATATIO, Opus chirurgicum,	Urostealith, see Calculus of bladder, Note, 133
270	Urticaria, 191
- LACUNARUM ABSCESSUS, 134	UTERI ABSCESSUS, 148
- MASCULÆ, PERINEI, SCROTI, PENISQUE VULNUS,	
240	— — SENILIS, 146
— мовы, 134	- CERVICIS ABLATIO, Opus chirurgicum, 272
- STRICTURA, 134	ECTROPION, 150
	EXTENSIO, 160
SPASMODICA, 134	- CERVIX PRODUCTA, 146
TRAUMATICA, 134	- DIRUPTIO, 150, 164
- TUMOR VASCULOSUS, (154), 14	- distentio, 150
- ULCUS, 134	— — E PURE, 150

EXPLANATIONS.—The names for common use are printed in Egyptian type, Latin names proper in ROMAN SMALL CAPITALS, and Synonyms, which are not to be employed in the regis tration of diseases, in *Italics*. The figures refer to the page where the disease is to be met with; the figures without brackets indicating where the disease should be registered; and the figures within brackets where the disease is entered for the sake of classification only, and not for registration.

UTE UTERI DISTENSIO E PURE SANGUINE, 150 - FISTULA, 150 - GANGRÆNA, 148 - HYPERPLASIA, vide HYPERTROPHIA, 146 - IMMODICA DISTENSIO IN PARTURIENTIBUS, 160 - EX AMNII LIQUORE IMMODICO, 160 - - - - GESTATIONE MULTIPLICI, 160 - INFLAMMATIO, 148 - - CATARRHALIS, 148 - - GRANULOSA, 148 - INTERNI RASURA, Opus chirurgicum, 274 - ITEM CERVICIS EJUS MORBI, 146 - LACERATIO, 150, 164 - LIGAMENTORUM MORBI, ET VICINI PERITONÆI ET MEMBRANÆ CELLULOSÆ, 146 - - ABSCESSUS, 146 --- CYSTIS, 146 - - HÆMATOCELE, 146 - - - EXTRA PERITONÆUM, 146 - - - INTRA PERITONÆUM, 146 - - INFLAMMATIO, 146 - THROMBOSIS, 146 - MORBI, ITEM CERVICIS EJUS, 146 - OCCLUSIO, 150 - ORIS ET CERVICIS DILATATIO, Opus obstetricum, 276 - PROCIDENTIA, 148 - RESOLUTIO IN PARTURIENTIBUS, 160 - SUBINVOLUTIO, vide U. HYPERTROPHIA, 146 - SUPERINVOLUTIO, vide U. ATROPHIA, 146 - SUPRA CERVICEM ABLATIO, Opus chirurgicum, 272 - TOTIUS ABLATIO, Opus chirurgicum, 272 - - AUT PARTIS DEFECTUS, Deformitas ingenita, (150), 14, 296 - TUMOR FIBROSUS, vide MYOFIBROMA, (148), 14, 310 - ULCUS, 148 Uteri, Cervix, Cancer of, as an obstacle to parturition, 163 - - Elongation of, 161 - - Sloughing of, consequent on parturition, 169 - Os, Occlusion of, as an obstacle to parturition, 161

 — Rigidity of, as an obstacle to parturition, 161 UTE

Uterine hæmorrhage, see Metrorrhagia, 157 ligaments, Diseases of, 147 Utero-vesical fistula, 151 — — — Operation for, 275 Uterus, Abrasion of the cervix of, 149 - Abscess of, 149 - absent, Malformation, (151), 15, 297 - Anteflexion of, 149 - Anteversion of, 149 - - Extreme, as an obstacle to parturition, 165 - Atony of, during parturition, 161 - - causing retention of the placenta, 167 - Atresia of, Operation for, 275 - Atrophy of, 147 - - Senile, 147 - - Superinvolution, 147 — bicornis, Malformation, (151), 15, 301 - Catarrh of, see Inflammation of, 149 - Diminutive, Malformation, (151), 15, 297 - Discharge of watery fluid from the pregnant, 159 - Diseases of, 147 Displacements of, 149 - - of the pregnant, 159 - Distension of, 151 — — — with blood, 151 ____ secretion, 151 _ _ _ pus, 151 Distortions of, 149 — Double, Malformation, (151), 15, 301 - Elongation of the cervix of the, 147, 161 Ectropium of the cervix of, 151 - Erosion of, see Abrasion of, 149 - Fibroid tumour of, see Myo-fibroma, Nonmalignant New Growth, (149), 15, 311 - Fistula of, 151 — — — utero-vesical, 151 _ _ _ _ _ intestinal, 151 Functional diseases of, 157 - Gangrene of, 149 - Gonorrhœa of, (149), 11 - Granular inflammation of cervix of, 149 - Hæmorrhage from the, 147 — — — pregnant, 159 - - - during parturition, 165 ____ post partum, 167 - Hernia of, 149 — — of the pregnant, 159

 Hour-glass contraction of, causing retention of the placenta, 167

1

UTE	UTE
Uterus, Hydrorrhœa of the pregnant, 159	Uterus, Mechanical obstacle to the action of,
- Hypertrophy of, 147	from pelvis being diminutive, 163
- Hysteralgia of the pregnant, 159	distorted or contracted, 163
- Inflammation of, 149	fractured, 163
Catarrhal of, 149	occupied by dislocated lum-
- Granular, of the cervix of, 149	bar vertebræ, 163
- Impervious, Malformation, (151), 15, 297	— — — — plural births, 165
- Injections into, to arrest hæmorrhage,	— — — — polypus, 163
Obstetric operation, 279	prolapsus of the bladder, 163
- Injuries of, 241	rectum, 163
of the pregnant, 241	rectum being distended, 163
- Inversion of, 149	rigidity of the os uteri, 161
during parturition, 167	perineum, 161
- Inverted, Reduction of, Obstetric opera-	vagina, 161
tion, 277	stone in the bladder, 163
- Laceration or rupture of, 151	tumour, 163
the body of, 151	— — — — — of the bladder, 163
— — — cervix of, 151	external parts, 163
— — from parturition, 165	the rectum, 163
Uterus, Leucorrhaa of, see Catarrh of, 149	— — — — — ovarian, 163
Uterus, Mechanical obstacle to the action	pelvic, 163
of, during parturition, 161	— — — — — uterine, 163
from ankylosed coccyx, 163	unusual shortness of funis, 165
cancer of the cervix uteri, 163	
cancer of the vagina, 163	branes, 165
cicatrix or band of the vagina, 163	vagina, cicatrix or band of, 163
death of the foctus, 165	— — — — — narrowness of, 163
	— — — vaginal cyst, 163
fœtuses, 165	- Malformations of, (151), 15, 297, 301
exostosis of the pelvis, 163	- Malignant New Growth of, (149), 15
extreme anteversion of the, 165	- Non-malignant New Growth of, (149)
fœtus, enlargement of the, from	15 Occurring of the same of the 151
disease, 165	 Occlusion of the canal of the, 151 External os of, 151
excessive size of the, 165	Internal os of, 151
- $ -$ malposition of the, 165	 Polypus of, (149), 15, 309, et seq.
from foreign bodies in the vagina,	- pregnant, Discharge of watery fluid from,
165	159
occlusion of the os uteri, 161	Disorders of, 159
malposition of the cervix uteri,	- Displacements of, 159
163	— — Hæmorrhage from, 159
narrowness of the vagina, 163	during parturition, 165
partial retroflexion of the uterus,	from accidental detach-
163	ment of the placenta, 165

EXPLANATIONS.—The names for common use are printed in Egyptian type, Latin names proper in ROMAN SMALL CAPITALS, and Synonyms, which are not to be employed in the registration of diseases, in *Italics*. The figures refer to the page where the disease is to be met with; the figures without brackets indicating where the disease should be registered; and the figures within brackets where the disease is entered for the sake of classification only, and not for registration.

UTE Uterus, pregnant, Hæmorrhage from, during parturition, placenta prævia, 165 - thrombus of the cervix uteri or labium, 165 — — Hernia of, 159 — — Hydrorrhœa of, 159 — — Hysteralgia of, 159 — — Injuries of, 13, 241 — — Menstruation of, 159 — — Over-distension of, 161 ---- from excess of liquor amnii, 161 - - multiple gestation, 161 — — Prolapsus of, 159 — — Retroversion of, 159 - - Spurious pains and cramp of, 159 - Preternatural adhesions of, causing retention of the placenta, 167 - Prolapsus of, 149 - - of the pregnant, 159 - Procidentia of, 149 - Removal of, above cervix, Operation, 273 ---- whole, Operation, 273 - Retroflexion of, 149 - of the pregnant, 159 - Retroversion of, 149 - - of the pregnant, 159 - Rupture or laceration of, 151 - - - - during parturition, 165 - Sloughing of cervix of, consequent on parturition, 169 - Stricture of the canal of the, 151 — — — external os of, 151 — — — internal os of, 151 - Subinvolution of, see Hypertrophy of, 147 - Superinvolution of, see Atrophy of, 147 - Syphilis of, (149), 9 - Tubercle of, (149), 15 - Ulcer of, 149 UTERUS ABRASUS, 148 - BICORNIS, Deformitas ingenita, (150), 14, 300 DUPLEX, Deformitas ingenita, (150), 14, 300 - IMPERVIUS, Deformitas ingenita, (150), 14, 296 - INVERSUS, 148, 166 - LOCO MOTUS ET DISTORTUS, 148, 158 --- PROLAPSUS, 148, 158 - PRONUS, 148, 158 — provolutus, 148, 158 - FUSILLUS, Deformitas ingenita, (150), 14, 296

VAG

UTERUS RESUPINATUS, 148, 158 - RETROFLEXUS, 148, 158 UVA DESCENDENS, 96 UV.E ABSCISSIO, Opus chirurgicum, 258 UVATIO CORNEE, 36 - SCLEROTICE, 36 Uvula elongated, 97 - Cutting off, Operation, 259 Vaccination, see Cowpox, (211), 5 VACCINIA, (210), 4 Vagina, Abscess of, 153 absent, Malformation, (153), 15, 297 Atresia of, Operation for, 275 - Atrophy of, 151 - Catarrh of, 151 — — — during pregnancy, (159), 151 - Cicatrix or band of, 153 - - as an obstacle to parturition, 163 - Contracting the, Operation, 275 - a cul-de-sac, Malformation, (153), 15, 297 Cyst of, 153 - Diseases of, 151 — Double, Malformation, (153), 15, 301 - Fistula of, 153 - - Recto-vaginal, 153 - - Uretero-vaginal, 153 - - Urethro-vaginal, 153 - - Vaginal, Note, 153 - - Vesico-vaginal, 153 Foreign bodies in, (153), 13, 241 - Gonorrhœa of, 9, 151 impervious, Malformation, (153), 15, 297 - Inflammation of, 151 Injuries of, (153), 13, 241 Laceration of, (153), 13, 241 - - - during parturition, 165 Malformations of, (153), 15, 297, 301 - Malignant New Growth of, (153), 15 - Narrowness of, as an obstacle to parturition, 163 - Non-malignant New Growth of, (153), 15 - Occlusion of, 153 - Plugging of, Operation, 275 - Polypus of, (153), 15 - Prolapse of, 153 — — — Cystocele, 153 - Rectocele, 153 - Rigidity of, as an obstacle to parturition,

 Rigidity of, as an obstacle to parturition, 161 Vagina, Rupture of, during parturition, 165 — Sloughing of, consequent on parturition,

- Syphilis of, (153), 9

169

- Wound of, and internal female organs of generation, 241
- VAGINA DUPLEX, Deformitas ingenita, (152), 14, 300
- IMPERVIA, Deformitas ingenita, (152), 14, 296
- INSINUM DESINENS, Deformitas ingenita, (152), 14, 296
- VAGINÆ ABSCESSUS, 152
- ADVERSUS HÆMORRHAGIAM OBTURATIO, Opus chirurgicum, 274
- АТКОРНІА, 150
- CATARRHUS, (158), 150
- CICATRIX AUT HABENULA, 152
- CYSTIS, 152
- DIRUPTIO AUT LACERATIO IN PARTURIENTIBUS, 164
- ET PARTIUM INTERIORUM MULIEBRIUM VUL-NUS, 240
- -- FISTULA, 152
- INFLAMMATIO, 150
- - CATARRHALIS, 150
- - GONORRHOICA, 150
- мокві, 150
- occlusio, 152
- PROLAPSIO, 152
- TOTIUS AUT PARTIS DEFECTUS, Deformitas ingenita, (152), 14, 296
- Vaginal cyst, as an obstacle to parturition, 163
- fistula, 153
- lithotomy, Operation, 271
- prolapse, 153
- Vaginismus, 159
- VALGUS SPURIUS, 186 VALVÆ CORDIS IMPERFECTÆ, Deformitas in-
- genita, (68), 14, 294
- VALVARUM CORDIS MORBI, 66
- Valvular disease of the heart, 67

- - Aortic, 67

— — Mitral, 67

VAR

Valvular disease, Pulmonic, 67 - - Tricuspid, 67 Valves of the Heart, Aneurysm of, 69 - - Atheroma of (Fatty and calcareous degeneration of), 67 - - Calcareous degeneration of the, see Atheroma of, 67 - - Dilatation, Simple, of the orifices of the, 69 - - Fatty degeneration of the, see Atheroma of, 67 — — — Fibroid thickening of the, 67 - Imperfect, Malformation, (69),15, 295 Laceration of the, 69 - Malformations of the, (69), 15, 295, 303 - Aortic aperture obstructed or imperfect, Malformation, (69), 15, 295 - - Left auriculo-ventricular aperture obstructed or imperfect, Malformation, (69), 15, 295 - Pulmonic aperture obstructed or imperfect, Malformation, (69), 15, 295 - Right auriculo - ventricular aperture obstructed or imperfect, Malformation, (69), 15, 295 Valves imperfect, Malformation, (69), 15, 295 supernumerary, Malformation, (69), 15, 303 - Obstructive disease of the, Note, 69 Valves of the heart, Ossification of, see Calcareous degeneration, 67 Valves of the heart, Regurgitant disease of, Note, 69 - - Vegetations of the, 67 VAPOR E LIGNI CARBONE, Venenum, 208 - EX FORNACE, Venenum, 208 VAPORES NITRICI, Venenum, 208 VAPORES VENENOSI, 208

Vapours, Poisonous, 209

- VARICELLA, 4
- Varices, Excision of, Operation, 261

- Obliteration of, Operation, 261

EXPLANATIONS.—The names for common use are printed in Egyptian type, Latin names proper in ROMAN SMALL CAPITALS, and Synonyms, which are not to be employed in the registration of diseases, in *Italics*. The figures refer to the page where the disease is to be met with; the figures without brackets indicating where the disease should be registered; and the figures within brackets where the disease is entered for the sake of classification only, and not for registration.

VAR Varicocele, 141 - - Obliteration of, Operation, 261 Varicose aneurysm, 77 - - Spontaneous, 77 - - Traumatic, 77 - veins, 75 - - Obliteration of, Operation, 261 — — of the labia, (155), 75 - - - vulva, (155), 75 VARIOLA, 4 Various defects of sight (Disorders of Vision), 49 VARIX, 74 - ANEURYSMATICUS, 76 - - EX VULNERE, 76 - - SPONTANEUS, 76 - VULVÆ, (154), 74 Varix, 75 - Aneurysmal, 77 - - Spontaneous, 77 - - Traumatic, 77 -- Obliteration of, Operation, 261 - of the œsophagus, 75, 101 _ _ vulva, (155), 75 — — uterine ligaments, 75, 147 Varix, Arterial, see Cirsoid aneurysm, 75 Vas deferens, Rupture of, 243 VASA LYMPHIFERA DILATA, 122 — — OBLITERATA, 122 - - OBSTRUCTA, 122 - NOVA IN CORPORE VITREO, 46 VASIS DEFERENTIS DIRUPTIO, 242 Vascular System, Malformations of, (69, 71, 75), 15, 293, 295, 299, 303 - tumour, see Angeioma, 311 VASORUM LYMPHIFERORUM DIRUPTIO, 122 - - INFLAMMATIO, 120 - - SUPPURATIO, 120 - SANGUIFERORUM LÆSIONES, (74), (76), 12, 218- - MORBI, 72 VECTIS ADHIBITUS, Opus obstetricum, 274 Vegetable parasites, 11 - poisons, 11, 203 - substances, Wounds poisoned by, 213 Vegetations on the valves of the heart, 67 Veins, Contusion of, 221 - Diseases of, 75

- Tivision of, see Wound of, 221

- Inflammation of, see Phlebitis, 75

VEN Veins, Injuries of, (77), 13, 221 - Obliteration of, 77 - Obstruction of, 75 - Operations on, 261 Parasitic disease of, (77), 11 - Rupture of, 221 - Varicose, see Varix, 75 - Wound of, with entrance of air, (77), 13, 221 - - Division of, partial or complete, 221 - - Punctured, of, 221 VELAMENTORUM HERNIARUM COHÆRENTIA, 108 - - HYDROPS, 108 — — INFLAMMATIO, 108 - - LACERATIO, 108 - - MORBI, 108 - -- SUPPURATIO, 108 Vena porta, Obstruction of, 115 VENÆ OBLITERATÆ, 76 - OBSTRUCTÆ, 74 - PORTÆ INFLAMMATIO, 114 - -- OBSTRUCTIO, 114 VENARUM CONTUSIO, 220 - DIRUPTIO, 220 - - CUM EXTRAVASATIONE HYPODERMICA, 220 DISTRIBUTIO ABNORMIS, Deformitas ingenita, 14, 294 - ET ARTERIARUM DISTRIBUTIO ABNORMIS, Deformitas ingenita, (74), 14, 294 - - SINUUM CEREBRALIUM MORBI, (24), 74 - LÆSIONES, 220 - MORBI, 74 - OBLITERATIO, 76 - OBSTRUCTIO, 74 - PUNCTIO, 220 - SECTIO ABSOLUTA AUT NON ABSOLUTA, 220 - VULNUS, 220 VENENA, 198 VENENA ANIMALIA, 10, 206 VENENA INORGANICA, 10 VENENA ORGANICA, 202 VENENA VEGETABILIA, 10, 202 VENENO AFFECTORUM CURATIO, 282 **VENENORUM EFFECTUS, 10** Venery, Excessive, Effects of, 13 Venomous animals, Wounds poisoned by, 211Venous thrombosis, (169), 77 Ventral hernia, 107 Ventricular septa of the heart incomplete, Malformation, (71), 15, 293

VEN

VENTRICULI COARCTATIO, 102 - DILATATIO, 102 - ELOTIO, Opus chirurgicum, 264 - HÆMORRHAGIA, 102 - HERNIA, 102 - INFLAMMATIO, 102 - MORBI, 102 - MORBUS LARDACEUS, 102 - PERFORATIO, 102 — SPONTANEA LACERATIO AUT DIRUPTIO, 102 - STRICTURA, 102 - ULCERATIO, 102 - ULCUS PERFORANS, 102 Veratria, Poison, 207 VERATRUM ALBUM, Venenum, 206 VERRUCA, Tumor, 14, 310 VERRUCÆ CUTIS, (196), 14, 310 - VAGINÆ, (152), 14, 310 - VULV.E, (154), 14, 310 VERSIO, Opus obstetricum, 276 Version, Obstetric operation, 277 VERTEBRARUM IN SPINA FISSURA, Deformitas ingenita, (24), 14, 300 Vertigo, 29 Auditory, (63), 29 VERTIGO AUDITORIA, (62), 28 VESICA FORAS PATENS, Deformitas ingenita, (132), 14, 298 - IRRITABILIS, 132 VESICÆ DIRUPTIO AUT LACERATIO IN PARTURI-ENTIBUS, 164 -- DISTENTIO, 130 - EX FRACTURA RUPTIO AUT LACERATIO, (132), 12, 240 - HÆMORRHAGIA, 130 - HERNIA, 130 - HYPERTROPHIA, 130 - INFLAMMATIO, 130 - - ACUTA, 130 --- CHRONICA, SIVE LONGA, 130 - - MINUS ACUTA, 130 - - SUPPURANS, 130 - IN SACCULOS PARTITIO, 130

- INVERSIO, 130

VESICÆ LÆSIONES, (132), 12, 240 - MORBI, 130 - NEURALGIA, (132), 28 - PARALYSIS, (132), 24 - RUPTIO, 130 - SINE VULNERE, RUPTIO AUT LACERATIO, (132), 12, 240 -- SPASMUS, (132), 26 - SPHACELUS, 130 - ULCERATIO, 130 - VULNUS, (132), 12, 240 Vesical calculi, Removal of, by various methods of Operation, 269, 271 Vesical hæmorrhage, 131 paracentesis, (tapping), Operation, 269 Vesico-intestinal fistula, 133 Vesico-vaginal fistula, (133), 153 - consequent on parturition, (169), 153 – — — Operation for, 275 VESICULE FELLIS DEFECTUS, Deformitas ingenita, (116), 14, 294 - -- DILATATIO, 114 - -- ULCERATIO, 114 Vesicular stomatitis, 89 Vessels, Injuries of, (75), (77), 13, 219, 221 Vicarious menstruation, 157 VIRIUM DEFECTIO, 184, 214 Viscera, Injuries of, 13, 221 - Transposition of, Malformation, 15, 303 VISCERA INTER SE TRANSPOSITA, Deformitas ingenita, 14, 302 VISCERUM VULNUS SINE ABDOMINIS VULNERE, 238 VISUS BREVIOR, 48 VISUS DEFECTIONES, 48 VISUS LONGIOR, 48 Vision, Disorders of, 49 Vitelline duct persistent, Malformation, 15, 295 Vitiligoidea, see Xanthelasma, 195 Vitreous humour, Diseases of, 47 - Hæmorrhage of, 47 Inflammation of, see Hyalitis, 47 — Malformations of, (47), 15, 293 - - New blood-vessels in, 47

EXPLANATIONS.—The names for common use are printed in Egyptian type, Latin names proper in ROMAN SMALL CAPITALS, and Synonyms, which are not to be employed in the registration of diseases, in *Italics*. The figures refer to the page where the disease is to be met with; the figures without brackets indicating where the disease should be registered; and the figures within brackets where the disease is entered for the sake of classification only, and not for registration.

VIT

VIT VUL Vitreous humour, Opacities of, 47 VULNUS COLIS (PENIS), (136), 12, 240 - - Parasitic disease of, (47), 11 - CONJUNCTIVÆ, (34), 12, 228 VITRUM CONTUSUM, Venenum, 210 - CORNEÆ, (36), 12, 230 Volvulus of intestine, 107 - CUM CORPORIBUS ADVENTITIIS INFIXIS, 216 Vomica of lung, 83 - - TOTA CORPORIS PARTIS DISJUNCTIONE, 216 - EPICRANII, OSSE NON NUDATO, 224 Vomiting, 105 VOMITUS, 104 VULNERA VASORUM LYMPHIFERORUM, 220 - EX CONTUSIONE, 216 VULNERA VENENO INFECTA, 210 - - INCISIONE, 216 VULNERA VENENO INFECTA EX ANIMALIBUS QUÆ - - LACERATIONE, 216 MALE HABENT MORBI CONTAGIOSI, (210), 4, 10 - - PUNCTURA, 216 - - - ANIMALIBUS VENENOSIS, 210 — — TORMENTORUM PILIS, 216 - - - ANIMALIUM MORTUORUM CORPORI-- FACIEI, 226 BUS, 212 - IRIDIS, (40), 12, 230 ---- EQUINIA, 212 - LATERUM THORACIS, 234 ----- FARCIMINO, 212 - LENTIS, 230 - - - HUMORIBUS MORBIDIS, 212 --- LINGUÆ, 226 - — — НУДВОРНОВІА, (210), 10 - MEDIASTINI PRIORIS, 234 - -- INJECTIONE HYPODERMICA, 212 - MEMBRORUM INFERIORUM, 244 - - - INSECTIS ACULEATIS, 210 - - SUPERIORUM, 242 - PALPEBRARUM, 228 - -- -- MATERIA MINERALI, Sive METALLICA, 212 PENETRANS PLEURÆ VEL PULMONIS, (84) (86), ---- vegetabili, 212 12, 234 - -- -- PISCIBUS, 210 - PENIS, (136), 12, 240 - PERFORANS THORACIS, 234 ---- RABIE, (210), 10 — PERICARDII ET CORDIS, (70), 12, 234 - - - - SAGITTIS VENENATIS, 212 - PERINEI MULIEBRIS ET VULVÆ, (154), 12, - - - SCORPIONIBUS, 210 240 - -- MASCULI, 240 ---- URALIA, (212), 206 RECTI INTESTINI, (110), 12, 240 ---- vaccinia, (210), 4 - SCLEROTICÆ, (36), 12, 228 VULNUS, 216 - SCROTI, 240 - VAGINÆ ET PARTIUM INTERIORUM MULIE-- ABDOMINIS, 238 - - CUM VISCERUM ILLÆSORUM PROLAPSIONE BRIUM, (152), 12, 240 238 - VASORUM LYMPHIFERORUM, (122), 12, 220 ----- LÆSORUM, 238 - VENARUM, (76), 12, 220 - --- VULNERE VISCERUM IN SEDE MANEN---- VENENO INFECTUM, 216 TIUM, 238 - VESICÆ, (132), 12, 240 - ANI, (110), 12, 240 — VISCERUM SINE ABDOMINIS VULNERE, 238 Vulva, Abscess of, 155 - ARTICULORUM IN MEMBRIS INFERIORIBUS, — Condyloma of, (155), 15, 311 (180), 12, 244 - - - SUPERIORIBUS, (180), 12, 242 - Cyst of, 155 - ARTERIARUM, (74), 12, 220 - Diseases of, 153 - A TERGO, 236 Eczema of, (155), 191 - CALVARIÆ, 226 - Gangrene of, 155 - Gonorrhœa of, (155), 11 - CEREBRI, (22), 12, 226 - CERVICIS, 232 - Hæmorrhage of, 153 - Hypertrophy of, 153 ----- EX ORE, 232 - - IN SUMMA CARNE, 232 -- Inflammation of, 155 - - CESOPHAGUM PENETRANS, 232 Malformations of, (155), 15, 297 - Malignant New Growth of, (155), 15

Vulva, Non-malignant New Growth of, (155), 15 - Occlusion of, Note, 155 - Œdema of, 155 Phagedæna of, (155), 9 - Pruritus of, 159 - during pregnancy, (161), 159 — Syphilis of, (155), 9 Thrombus of, (155), 75, 77 Varicose veins of, (155), 75 - Wound of, 241 Ulcer of, 155 VULVÆ ABSCESSUS, 154 - CONDYLOMA, (154), 14, 310 - CYSTIS, 154 - DEFORMITATES INGENITÆ, (154), 14, 296 - DIRUPTIO AUT LACERATIO, 164 - GANGRÆNA, 154 - GONORRHEA, (154), 10 - HÆMORRHAGIA, 152 - HYPERTROPHIA, 152 - INFLAMMATIO, 154 — LABIORUM ECZEMA, (154), 190 - - CEDEMA, 154 - MEMBRANA IMPERVIA, Deformitas ingenita, (152), 14, 296 VULVÆ MORBI, 152 VULVÆ OCCLUSIO, 154 - PHAGEDÆNA, (154), 8 - PRURITUS, (160), 158 - SYPHILIS, (154), 8 — THROMBUS, (154), 76 - TUMORES MALIGNI, (154), 14 - - NON MALIGNI, (154), 14 - ULCUS, 154 - VARIX, (154), 74 Wart, see Papilloma, Tumour, 311 - of the nose, (65), 15, 311

Warts, see Non-malignant New Growth of

Warty growth of the larynx, see Non-malig-

nant New Growth of, (79), 15, 311

Skin, (197), 15, 311

wou

Warty tumour, see Papilloma, 311 Washing out Stomach, Operation, 265 Water-brash, see Pyrosis, 105 Water-hemlock, Poison, 207 Watery tumour, see Hygroma, (307) Waxy disease, see Lardaceous Degeneration, (3) - kidney, see Lardaceous K., 127 - liver, see Lardaceous L., 113 - spleen, see Lardaceous S., 119 - supra-renal capsule, 125 Wen, (309), 195 White Hellebore, Poison, 207 softening of the brain or cord, 23 Whitlow, 195 Whooping cough, 7 Wool-sorter's disease, 11, (No. 34) Woorara, see Wourali, Poison, 207 Worms, Intestinal, see Parasitic disease of Intestines, (109), 11 Wound of the abdomen, of the parietes, 13, 239 - - with protrusion of uninjured viscera, 13, 239 - wounded viscera, 13, 239 - with wound of unprotruded viscera, 13, 239 - abdominal viscera, without wound of the parietes, 13, 239 - anterior mediastinum, 13, 235 - anus, (111), 13, 241 arteries, (75), 13, 221 - division, partial or complete, (75), 13, 221 - punctured, (75), 13, 221 - back, 13, 237 - bladder, (131), 13, 241 - - brain, (23), 13, 227 - chest, of the parietes, 13, 235 Perforating, 13, 235 conjunctiva, (35), 13, 229 - Contused, 13, 217 — of the cornea, (37), 13, 231 - - ducts of secreting glands, 13, 221

EXPLANATIONS.—The names for common use are printed in Egyptian type, Latin names proper in ROMAN SMALL CAPITALS, and Synonyms, which are not to be employed in the registration of diseases, in *Italics*. The figures refer to the page where the disease is to be met with ; the figures without brackets indicating where the disease should be registered ; and the figures within brackets where the disease is entered for the ekas of classification only, and not for registration. WOU

Wound of the eyelid, (57), 13, 229 - - face, 13, 227 - - female organs of generation, internal, (153), 13, 241 - Gunshot, 13, 217 — of the heart, (71), 13, 235, 237 - Incised, 13, 217 - of the iris, (41), 13, 231 - Lacerated, 13, 217 - of the lens, 13, 231 - - lower extremity, 13, 245 ______ joints of the, 13, 245 — — lung, Penetrating, (85), 13, 235 — — lymph-gland, (123), 13, 221 — __ lymph-vessels, (123), 13, 221 — — membrana tympani, (63), 13, 231 — — mucous membrane, 13, 225 — — muscles, (185), 13, 223 — — neck, 13, 233 ____ from the mouth, 233 — — — opening air-passages, 233 ____ cesophagus, 233 ____ from within, 233 ____ from without, 233 — — — superficial, 233 — — nerves, (23), 13, 219 — — parietes of chest, 13, 235 — parts within the orbit, (59), 13, 231 — — penis, (137), 13, 241 — pericardium and heart, (69), 13, 235 — — perineum, female, 13, 241 _ _ _ male, 13, 241 — — pinna, 13, 231 — — pleura, Penetrating, (87), 13, 235 - Poisoned, for their subdivision see Poisoned Wounds, 13, 211, 217 Punctured, 13, 217 - - of roof of nasal cavity, 13, 227 — of rectum, (111) 13, 241 — — scalp, bone exposed, 13, 225 — — — bone not exposed, 13, 225 — — sclerotic, (37), 13, 229 — — scrotum, 13, 241 - - secreting glands, 13, 225 ---- skin, 13, 223 - - skull, 13, 227 — — spinal cord, (23), 13, 237 - - spine, (183), 13, 237 - - tendon, 13, 223

ZON

Wound of the testicle, (143), 13, 243 - - thoracic duct, 13, 221 — — tongue, 13, 227 — — upper extremity, 13, 243 – joints of the, 13, 243 — urethra, male, (135), 13, 241 - - vagina, (153), 13, 241 — vein, (77), 13, 221 — — — division, partial or complete, 13, 221 _ _ _ Punctured, 13, 221 — — — with entrance of air, 13, 221 — — viscera, 13, 221 - - vulva, (155), 13, 241 - with complete separation of a part of the body, 13, 217 — lodgment of foreign bodies, 13, 217 Wounds and injuries of parts within the orbit, 13, 231 Wourali, Poison, 207 Wrist and carpus, Dislocation of, 245 Wrist-drop, see Lead palsy, 27 Writer's cramp, see Spasm of Muscle, 27 Wry-neck, see Spasm of Muscle, 27

Xanthelasma, (55), 195 XANTHINA (CALCULUS), 132 Xanthic oxide calculus, 133 Xanthin calculus, 133 *Xanthoma*, see Xanthelasma, 195 Xerophthalmia, 33

Yaws, (197, 313), 17 Yellow fever, 7 — jasmine, Poison, 205 — softening of the brain or cord, 23 — tubercle, (23), 15, 315 — — Inflammatory, 315 — — Nervous system, 23 — — Retrograde and cicatricial, 315 — — Simple, 315 — — Ulcerative and destructive, 315 Yew, Poison, 207

Zinc, Poison, 199 ZINCUM, Venenum, 198 Zona, 191 LONDON:

PRINTED BY HARRISON AND SONS, ST. MARTIN'S LANE, Printers in Ordinary to Her Majesty.

