The nomenclature of diseases : drawn up by a joint committee appointed by the Royal College of Physicians of London.

Contributors

Royal College of Physicians of London. Royal College of Physicians of London

Publication/Creation

London : [Printed for the Royal College of Physicians by Spottiswoode & co.], 1869.

Persistent URL

https://wellcomecollection.org/works/e4st6jce

Provider

Royal College of Physicians

License and attribution

This material has been provided by This material has been provided by Royal College of Physicians, London. The original may be consulted at Royal College of Physicians, London. where the originals may be consulted. This work has been identified as being free of known restrictions under copyright law, including all related and neighbouring rights and is being made available under the Creative Commons, Public Domain Mark.

You can copy, modify, distribute and perform the work, even for commercial purposes, without asking permission.



Wellcome Collection 183 Euston Road London NW1 2BE UK T +44 (0)20 7611 8722 E library@wellcomecollection.org https://wellcomecollection.org [Forwarded by Authority of the Registrar General.]

THE

NOMENCLATURE OF DISEASES

DRAWN UP BY

A JOINT COMMITTEE


APPOINTED BY

THE ROYAT COLLEGE OF PHYSICIANS

LONDON.

OF





LONDON: PRINTED BY SPOTTISWOODE AND CO., NEW-STREET SQUARE AND PARLIAMENT STREET

.

NOMENCLATURE OF DISEASES

DRAWN UP BY

A JOINT COMMITTEE

APPOINTED BY

THE ROYAL COLLEGE OF PHYSICIANS

OF

LONDON

(Subject to Decennial Revision)

LONDON

3 × 4 + 1 + 2 + 2 + 1 + 1

Printed for the Royal College of Physicians

BY

SPOTTISWOODE & CO., NEW-STREET SQUARE, FARRINGDON STREET AND 30 PARLIAMENT STREET, WESTMINSTER.

1869.

the things about which medical observation is exercised, and of forming a steady basis upon which medical experience may be safely built.

Another main use of the statistical registration of diseases on a wide scale, is that it must tend to throw light upon the causes of disease, many of which causes, when duly recognised, may be capable of prevention, removal, or diminution.

When a general and uniform Nomenclature of Disease has once been carefully framed, when we are sure that medical observation is occupying itself everywhere with the selfsame diseases, the value of statistical tables becomes very high, as representing the course of events in disease under various circumstances of time, place, season, climate, manners and customs, age, sex, race, and treatment.

This general, or common, or *standard* nomenclature need not be imposed upon every nation and people as its proper nomenclature. It could not. It would be unintelligible by the people at large, and embarrassing to those by whom the necessary returns must be made. But the nomenclature proper or peculiar to each country, and which may be called its *national* nomenclature, should be readily convertible into the *standard* nomenclature.

The one, or the other, of these standard and national nomenclatures may first be framed by an English (or by any other) Committee, or the two may be framed simultaneously.

The Committee appointed by the Royal College of Physicians of London have prepared a Nomenclature suitable to England, and to all countries where the English language is in common use. For each name they have supplied the corresponding Latin term, which is the language of ancient

science, and probably the fittest language for a nomenclature common to all the world; and also the equivalent term in the three modern languages which are the richest in medical learning and literature, the French, the German, and the Italian languages: and in this way they hope to have laid the foundation for a Nomenclature of Diseases in any language extant on the earth.

In the English list of names, it seemed desirable that as little deviation as possible should be made from those employed by the Registrar-General of England; otherwise his settled plans and his forms of returns, which have been followed for thirty years, would require to be remodelled; the comparison of future with past returns would be made difficult and perplexing, if not impossible; and a damaging break would be caused in evidence which becomes more and more trustworthy and valuable, in proportion as it is prolonged and continuous.

Again, it is desirable that all lists should consist, as much as may be possible, of short names—names comprised in one word, or in the fewest words; also, in the nomenclature proper, or national, that they should be names in common and popular use, especially when these are single, or short, and distinctive, and imply no erroneous or doubtful theories.

Names are not necessarily to be excluded, however, merely because they may seem to express only vague or imperfect knowledge; such names as DROPSY, CONVUL-SIONS, PALSY—disorders which may severally depend upon various and different morbid changes within the body, not always easy of recognition. It has been well observed by Dr. FARR, whose aid has been of great value to the Committee, that the refusal to sanction such terms as these in the registration of diseases, 'would have an obvious tendency to encourage reckless conjecture' in making returns.

Some names (as SMALL-POX) speak for themselves: many (as DIPHTHERIA) require to be defined, for the sole purpose, however, of identification: to others (as BRIGHT'S DISEASE) it is expedient, for the same purpose only, to append synonyms.

When fixed names have been given to diseases, their classification becomes a matter of some importance.

A good classification aids and simplifies the registration of diseases; helps towards a more easy comparison and knowledge of them, and towards the storing of experience respecting them; and facilitates the discovery of general principles from the collected, grouped, and compared phenomena.

But a good classification is a very difficult matter.

Diseases might be classified according to their symptoms; to their causes; to their intimate nature; to the tissues, or to the systems, of the body that are affected; or to the parts of the body as they lie anatomically.

After much consideration, the Committee have resolved ' that the proposed classification of diseases should be based upon anatomical considerations.'

In subservience to this anatomical distribution, diseases may also be grouped as being general or local.

General diseases are such as affect the whole frame rather than any special part of it. Local diseases are such as occupy special parts of the body.

General diseases may be conveniently subdivided into two sections, A and B.

Section A comprehends those disorders which appear to involve a morbid condition of the blood, and which

present for the most part, but not all of them, the following characters. They run a definite course, are attended with fever, and frequently with eruptions on the skin, are more or less readily communicable from person to person, and possess the singular and important property of generally protecting those who suffer them from a second attack. They are apt to occur epidemically. Of these epidemic visitations, Dr. FARR observes, that they distinguish one country from another, one year from another, have formed epochs in chronology, have decimated armies and disabled fleets, have influenced the fate of cities—nay, of empires.

Section B comprises, for the most part, disorders which are apt to invade different parts of the same body simultaneously or in succession. These are sometimes spoken of as constitutional diseases, and they often manifest a tendency to transmission by inheritance.

The construction of this Nomenclature has been so long in hand, that it may be proper and not uninteresting to record the circumstances of its origin and progress.

The idea which led to the formation of a general Nomenclature of Diseases originated in a correspondence between Dr. DUMBRECK, of the Medical Department of the Army, and Dr. SIBSON, respecting the need of such a Nomenclature for use in the Army Medical Service.

But at the *Comitia majora* of the Royal College of Physicians, held on the ninth day of July, 1857, it was resolved, on the motion of Dr. NAIRNE, in consequence of a letter addressed to the College by the Hospitals Committee of the Epidemiological Society, 'That a Committee be appointed to prepare a Nomenclature of Diseases, and

that such Committee have full power to co-operate with other bodies.'

The following Fellows of the College were appointed members of the Committee by the President of the College:—

DR. MAYO-President.	DR. BABINGTON.				
DR. ALDERSON-Treasurer,	DR. ADDISON.				
now President.	DR. NAIRNE.				
DR. HAWKINS-Registrar.	DR. BARKER.				
Dr. JEAFFRESON,	Dr. Budd.				
DR. PITMAN,	DR. GULL.				
DR. BENCE JONES, Censors.	DR. BALY.				
DR. RISDON BENNET,)	DR. BARCLAY.				
DR. MUNK-Librarian.	Dr. Sibson.				
	DR. PARKES.				

At the first meeting of the Committee Dr. SIBSON was appointed Secretary.

The following representative members afterwards consented to co-operate in carrying into effect the objects of the Committee :—

MR. STANLEY, President of the Royal College of Surgeons.

DR. DRUITT, Representative of the Master of the Worshipful Society of Apothecaries.

SIR JOHN LIDDELL, Director-General of the Medical Department of the Navy.

DR. LOGAN, C.B., Director-General of the Medical Department of the Army.

SIR J. RANALD MARTIN, C.B., Physician to the Secretary of State for India in Council.

DR. FARR, Representative of the Registrar-General.

MR. SIMON, Medical Officer of Health, now the Medical Officer of the Privy Council.

MR. HOLMES, Secretary of the Hospitals Committee of the Epidemiological Society.

x

The meetings of the Committee were suspended in 1858, in consequence of the passing of the Medical Act of that year, and of the alterations thereby rendered necessary in the constitution and regulations of the College.

They were resumed in 1863, and the following members were then or subsequently added to the Committee :----

SIR THOMAS WATSON, Bart., President of the Royal College of Physicians.

MR. LUKE, President of the Royal College of Surgeons.

DR. BRYSON, R.N., C.B., Director-General of the Medical Department of the Navy.

DR. BALFOUR, Deputy Inspector-General of Hospitals, and Head of the Statistical Branch at the Army Medical Board.

DR. STARK, Representative of the Registrar-General of Scotland.

DR. N. M. BURKE, Representative of the Registrar-General of Ireland.

DR. MACKAY, R.N., Deputy Inspector-General of Hospitals and Fleets.

MR. MOORE, Surgeon to the Middlesex Hospital.

Dr. C. J. B. WILLIAMS.	DR. QUAIN.
DR. BARLOW.	DR. KIRKES.
DR. ARTHUR FARRE.	DR. WILKS.
DR. BLACK.	DR. BRISTOWE.
DR. FREDERIC WEBER.	DR. HENRY THOMPSON.
DR. CHARLES WEST.	Dr. Hermann Weber.
DR. CHAMBERS.	DR. GUENEAU DE MUSSY.
DR. MONRO.	DR. MCWILLIAM.
DR. GEORGE JOHNSON.	

A classification sub-committee was formed, consisting of

SIR THOMAS WATSON, BART. DR. C. J. B. WILLIAMS. DR. FARR. DR. QUAIN. MR. SIMON. MR. HOLMES. DR. BARCLAY. DR. SIBSON. DR. BALFOUR.

A definition sub-committee was also formed, consisting of—

Dr. BARLOW.	DR. SIBSON.
DR. ARTHUR FARRE.	DR. PARKES.
DR. WEST.	DR. KIRKES.
DR. CHAMBERS.	DR. WILKS.
Dr. Monro.	DR. BRISTOWE.
Dr. George Johnson.	MR. MOORE.
DR. BARCLAY.	MR. HOLMES.
DR. BALFOUR.	1

Mr. GASKILL and Dr. NAIRNE (Commissioners in Lunacy) attended the meetings of the Committee when the subject of INSANITY was under consideration.

Mr. CARTWRIGHT and Mr. TOMES attended the meetings of the Committee when the diseases of the TEETH were under consideration.

The Latin Nomenclature was prepared by Dr. HENRY THOMPSON, and revised by Dr. BLACK.

The French Nomenclature was prepared by Dr. GUENEAU DE MUSSY.

The German Nomenclature was drawn up by Dr. HER-MANN WEBER, and revised by Dr. FREDERIC WEBER.

The Italian Nomenclature was drawn up by Dr. FREDERIC WEBER, and was revised by Professor PACINI of Florence, at the personal request of Dr. Farr, and by Professor Polli of Milan.

The List of Deformities was drawn up by Dr. ARTHUR FARRE.

The Botanical Terms were revised by Dr. HOOKER.

The entire work has been edited by the Secretary, Dr. SIBSON.

Dr. BARCLAY took part with the Secretary in editing the whole of the Nomenclature, but more especially the Medical portion.

The Surgical portions of the Nomenclature were prepared, and, in conjunction with the Secretary, edited by Mr. MOORE and Mr. HOLMES.

Official changes during the period of the existence of the Committee led also to the introduction into it of the following additional members :—

Mr. PARTRIDGE, as President of the Royal College of Surgeons; and

DR. BIRKETT, DR. OWEN REES, DR. HANDFIELD JONES, DR. BASHAM,

DR. HERBERT DAVIES, DR. GUY, DR. PEACOCK, DR. WEGG,

as Censors of the College.

DR. ALDERSON'S first official act, after his election as President of the College, was to appoint SIR THOMAS WATSON Chairman of the Committee.

THOMAS WATSON, Chairman.

Dr. BARGDAY took part with the Sceretary in editing he whole of the Nomenclature, but more especially the Schieal portion.

The Surgical portions of the Nomenclature were preared, and, in conjunction with the Scoretary, colited by fr. Moone and Mr. Horans.

Official changes during the period of the existence of the

Mr. PARTEREDE, as President of the Royal College of Surgeons; and

Da. HERBERT DAM Da. Gur, Da. Pracoca, Da. Wace,

a Censors of the College.

DR. ALDERSON'S first official act, after his clection as resident of the College, was to appoint Sta Thomas Varson Chairman of the Committee.

LHOMAS WATSON, Chairman,

.

CONTENTS.

Distance or the Heatry and tre Manhaised	
STATE TOTAL TOTAL	PAGE 3
GENERAL DISEASES (B)	11
(ARRANGEMENT OF NON-MALIGNANT TUMOURS AND CYSTS)	19
LOCAL DISEASES	29
ARRANGEMENT OF LOCAL DISEASES	29
DISEASES OF THE NERVOUS SYSTEM	33
Deserve and Deserve and Message	00
DISEASES OF THE BRAIN AND ITS MEMBRANES	33
", ", SPINAL CORD AND ITS MEMBRANES	35
",", NERVES.	37
FUNCTIONAL DISEASES OF THE NERVOUS SYSTEM	39
DISORDERS OF THE INTELLECT	41
DISEASES OF THE EVE	10
DISEASES OF THE EYE	43
DISEASES OF THE CONJUNCTIVA	43
", " CORNEA	45
", " Sclerotic	45
,, ,, IRIS	45
" " CHOROID AND RETINA	
", " VITREOUS BODY	
", " LENS AND ITS CAPSULE	47
GENERAL AFFECTIONS OF THE EYE	
VARIOUS DEFECTS OF SIGHT	49
DISEASES OF THE LACHRYMAL APPARATUS	49
", " EYELIDS	49
" WITHIN THE ORBITS	51

C	n	37	m	1.0	32	T	0	
0	U			L		T	-	•

I	PAGE
DISEASES OF THE EAR	51
DISEASES OF THE AURICLE	51
""" EXTERNAL MEATUS	53
,, ,, MEMBRANA TYMPANI	53
", " EUSTACHIAN TUBE	53
", " TYMPANUM	53
" " INTERNAL EAR	55
DISEASES OF THE NOSE	55
DISEASES OF THE CIRCULATORY SYSTEM	57
DISEASES OF THE HEART AND ITS MEMBRANES	57
DISEASES OF THE PERICARDIUM.	57
, , ENDOCARDIUM	57
MUSCULAR STRUCTURE OF THE HEART	59
DISEASES OF THE BLOOD VESSELS	61
DISEASES OF THE ARTERIES	61
", ", VEINS	65
TOOL DISTASS	
DISEASES OF THE ABSORBENT SYSTEM	67
DISEASES OF THE BRONCHIAL GLANDS	69
DISEASES OF DUCTLESS GLANDS	69
DISEASES OF THE THYROID GLAND	69
", " THYMUS GLAND	71
	71
FURCEMENTE DESERTE OF THE WERVOUS SYSTEM	
DISEASES OF THE RESPIRATORY SYSTEM	71
DISEASES OF THE RESPIRATORY SYSTEM, NOT STRICTLY LOCAL	71
	71
	71
	73
	75
	77
	79
	79
AT	
DISEASES OF THE DIGESTIVE SYSTEM	81
DISEASES OF THE LIPS	81
	81 81

.

CONTENTS.

....

					PAGE
	DISEASES, I	MALFO	DRMATIONS, AND INJURIES OF THE TEETH, GUMS	,	
	AND ALV				83
	DISEASES	OF TH	E DENTAL TISSUE		83
		,,	"PULP	١.	83
		,,	" Periosteum		85
		,,	Gums		85
		,,	Alveoli		85
	SPECIFIC	DISE	ASES AFFECTING THE DENTAL PERIOSTEUM, GUMS, C	oR	
	Alveo	LI.	· · · · · · · · · · · · · · · · · · ·		85
	IRREGUL	AR DE	NTITION		87
	DISEASES OF	F THE	Tongue		89
	"	,,	FAUCES AND PALATE		91
	"	,,	PHARYNX		93
	"	,,	SALIVARY GLANDS		95
	"	,,	Œsophagus		95
	"	,,	STOMACH		95
	"	,,	Intestines		97
	"	,,	RECTUM AND ANUS		101
	"	"	LIVER		105
	"	,,	HEPATIC DUCTS AND GALL BLADDER .		107
	"	,,	PANCREAS		107
	"	,,	Spleen		107
	"	"	PERITONEUM		109
	>>	"	Mesenteric Glands		109
DIS	EASES OI	TH TH	E URINARY SYSTEM		111
	DISEASES OF	F THE	KIDNEY	•	111
	"	"	BLADDER	•	113
(DISEASES OF	THE	PROSTATE GLAND	•	117
G	TONORRHEA A	AND IT	'S COMPLICATIONS)		
	DISEASES 0	F THE	MALE URETHRA	•	119
		1			
	-				
DIS	SEASES OF	f TH	E GENERATIVE SYSTEM	•	121
Dre	TO STRUTT		MALE ORGANS OF GENERATION .		101
DIS	SEASES OF	THE	MALE ORGANS OF GENERATION .	•	121
	DISEASES O	F THE	Penis		121
	22	"	Scrotum		121
	"		Cord		
	>>		TUNICA VAGINALIS		123
	"		TESTICLE		123

	PAGE
DISEASES OF THE FEMALE ORGANS OF GENERATION	
IN THE UNIMPREGNATED STATE	125
DISEASES OF THE OVARY	125
The second secon	120
,, ,, FALLOPIAN TUBE	127
", ", UTERUS, INCLUDING THE CERVIX	127
", ", VAGINA	129
", " VULVA	131
FUNCTIONAL DISEASES	133
AFFECTIONS CONNECTED WITH PREGNANCY	133
DISORDERS OF THE NERVOUS SYSTEM	133
", " CIRCULATORY SYSTEM	135
", " RESPIRATORY SYSTEM	135
", " DIGESTIVE SYSTEM	135
", " URINARY SYSTEM	137
", " GENERATIVE SYSTEM	137
AFFECTIONS CONNECTED WITH PARTURITION	139
" CONSEQUENT ON PARTURITION	143
DISEASES OF THE FEMALE BREAST	147 151
DISEASES OF THE ORGANS OF LOCOMOTION	151
Diseases of Bones	151
·/ //	153
	155
<i>n n</i>	157
	157
	159
"""", APPENDAGES OF MUSCULAR SYSTEM	161
DISEASES OF THE CELLULAR TISSUE	161
DISEASES OF THE CUTANEOUS SYSTEM	163
(PARASITIC DISEASES OF THE SKIN)	173
the come of the co	
CONDITIONS NOT NECESSARILY ASSOCIATED	
WITH GENERAL OR LOCAL DISEASES .	177

-

CONTENTS.

	POI	SONS				раде 177
METALS AND THEIR SALTS		-				177
CAUSTIC ALKALIES .						179
METALLOIDS						179
Acids		10 . TA	0.17			179
VEGETABLE POISONS .						179
ANIMAL " .						185
GASEOUS . "					•	185
MECHANICAL IRRITANTS .		Sec. 6 4				187
POISONED WOUNDS .						187
	-	-				

INJURIES.

1

.

.

.

.

.

4

4

a.

.

.

.....

GEN	VERAL	INJUR	RIES								•	189
LOC	AL INJ	URIE	s .							•		191
	INJURIĖS	OF THI	E HEAD	ANI	FACE		:					191
	' A. OI	THE H	EAD									191
	Ъ. "	" FA	CE									193
	INJURIES	OF THI	E EYE							. 1		193
	,,,	,,	NECK									197
		"	CHEST									199
	,,,	"	Васк									201
	"	"	ABDOM	IEN								201
	"	,,	PELVIS	;								203
	"	79	UPPER	Ex	TREMITI	ES						205
	"	"	LOWEI	:	,,							209
	. ,,	,,	ABSOR	BEN	r Syste	M	:	:	:			213
24	"	NOT CI	LASSIFIE	D								213

.

. .

2

.

.

.

.

.

-

÷

.

4

.

xix

CO	NUMBER	177.75	 -
CU	A1	EN	20

			PAGE
APPENDIX			215
SURGICAL OPERATIONS .			
SUBJOAL OFERATIONS .	•	•	215
OPERATIONS ON THE EYE AND ITS APPENDAGES .			215
Operations on the Evelids			215
" " , OTHER APPENDAGES OF THE EYE .			215
", " EYEBALL ,	1.000		215
OPERATIONS ON ARTERIES			217
,, ,, ANEURISMS			217
", VEINS			219
" FOR HÆMORRHAGE	1.1%	1.1	219
" ON JOINTS			219
", " Bones	1.1	14	221
Amputations			221
REMOVAL OF TUMOURS			223
", "Foreign Bodies			223
", ", CALCULI		•	223
Incisions			225
REPARATIVE OPERATIONS		•	227
OPERATIONS NOT CLASSIFIED	• *		229
and the second			
HUMAN PARASITES			232
			202
Entozoa			232
Class A. Cœlelmintha			232
" B. Sterelmintha			233
" C. Accidental Parasites			234
Естоzол	•		234
ENTOPHYTA AND EPIPHYTA	•	•	234
CONGENITAL MALFORMATIONS			237
MALFORMATIONS RESULTING FROM INCOMPLETE DEVELOP	MENT	OR	0.07
GROWTH OF PARTS	•	•	237
OF THE BODY GENERALLY	•	•	237
", " NERVOUS SYSTEM	•	•	$237 \\ 237$
", " Organs of special Sense • • •	•	•	201

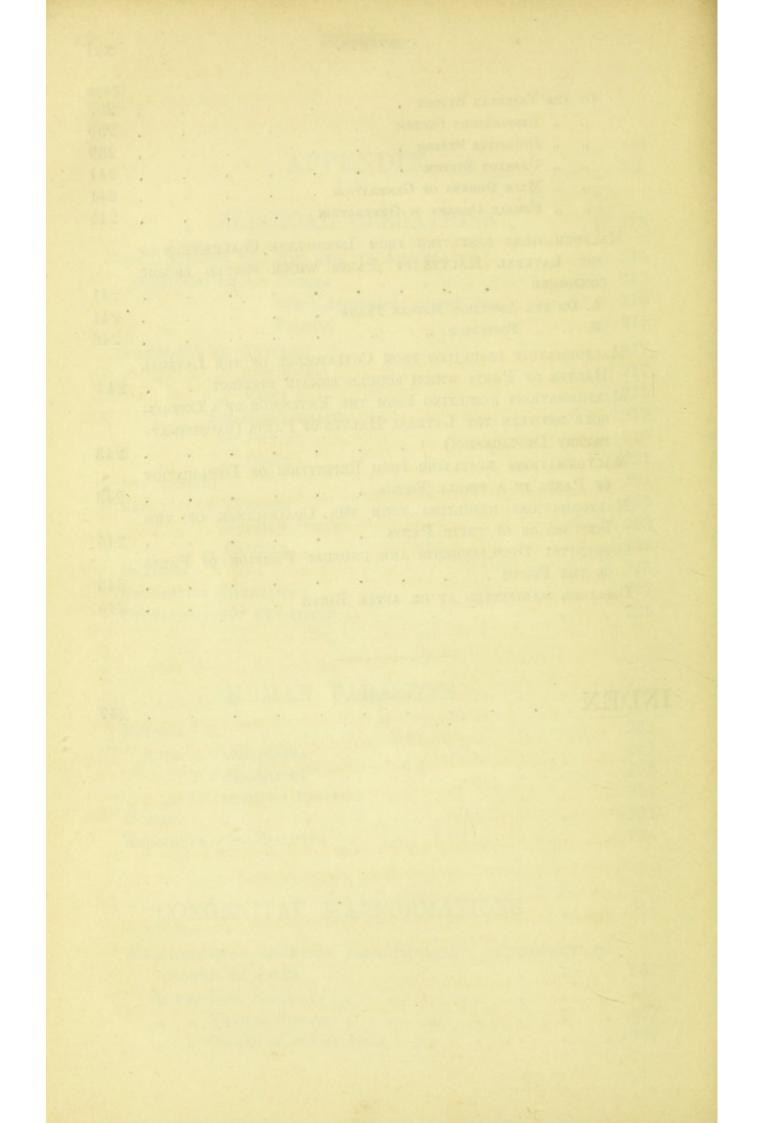
CO	N	T	EN	TS.
00	-		1011	T. 17. 4

			PAGE
OF THE VASCULAR SYSTEM			239
""" RESPIRATORY SYSTEM			239
" " DIGESTIVE SYSTEM			239
", " URINARY SYSTEM			241
" " MALE ORGANS OF GENERATION			241
" " FEMALE ORGANS OF GENERATION			241
MALFORMATIONS RESULTING FROM INCOMPLETE COALI			
THE LATERAL HALVES OF PARTS WHICH SHOUL			1
CONJOINED			241
A. ON THE ANTERIOR MEDIAN PLANE			241
B. " " POSTERIOR " "			243
MALFORMATION RESULTING FROM COALESCENCE OF THI	E LATE	RAL	
HALVES OF PARTS WHICH SHOULD REMAIN DISTINC	т.		243
MALFORMATIONS RESULTING FROM THE EXTENSION OF	A COM	MIS-	
SURE BETWEEN THE LATERAL HALVES OF PARTS (CA	USING	AP-	
PARENT DUPLICATION)			243
MALFORMATIONS RESULTING FROM REPETITION OR DI			
OF PARTS IN A SINGLE FOETUS			243
MALFORMATIONS RESULTING FROM THE COALESCENCE			
FETUSES OR OF THEIR PARTS			245
CONGENITAL DISPLACEMENTS AND UNUSUAL POSITION			
of the Fetus			245
DISEASES, MANIFESTED AT OR AFTER BIRTH			245

INDEX

. 247

xxi



EXPLANATIONS.

THOSE DISEASES only have been defined which seemed to require it; and the definitions have been framed for the purpose of *identification* only, not as explanations of the phenomena of disease.

The words 'tending to' have always been applied to an event which is natural and probable, but not inevitable : 'resulting in' to an event which is inevitable, if the disease runs its natural course.

With a view to facilitate the registration of disease in accordance with this Nomenclature, the following Explanations are offered :----

By turning to the Alphabetical Index, the name of any disease may be readily found.

In the body of the work the name of each disease is preceded by a distinguishing number, and as a rule is printed in Roman letters, but in exceptional cases in *Italics*.

Whenever such exception is observed, the disease thus printed in *Italics* should not be registered among the local or other affections with which it appears, but under the class to which its special number refers it, and, as regards the organ in which it may be seated, in the order particularised at p. 15.

In short, the local manifestations of general diseases are to be returned, not among local, but among general diseases.*

* For example, in the list of diseases of the stomach given at p. 95, Cancer of that organ is included, but it is distinguished by *Italics*. And in making returns it should be placed among other cancerous affections, to which the prefixed number between brackets [44] refers it. If such return should include similar affections of other parts, the position assigned to disorders of the stomach, in relation to other organs, is determined by consulting the list given at p. 15.

EXPLANATIONS.

Where varieties are observable in the forms of disease, such varieties are indicated by their being 'indented,' i.e. printed below and somewhat to the right of the principal heading, each being preceded by a distinguishing letter. Such lists are given by way of example, and are not to be regarded as exhaustive.

Diseases should only be returned under such general names as 'Dropsy,' 'Convulsions,' 'Palsy,' when the morbid conditions upon which they depend are unknown; but when the cause has been ascertained, the case should be registered under the head of the primary disease, the secondary affections being also specified.

Non-malignant Tumours and Cysts have not been numbered, for reasons stated at p. 19.

Surgical Operations, Parasites and Malformations are placed in an Appendix.

Notes in explanation of particular cases are given in various parts of the work.

Headache and analogous affections, being merely symptoms of constitutional or local diseases, are not included in this Nomenclature.

Arrangement of Local Diseases.

The attention of those making use of this Nomenclature is especially called to the 'Arrangement of Local Diseases' given at p. 29. That list, which occupies scarcely two pages, includes nearly all the important forms of disease which affect the various organs, and is therefore a key to the general arrangement of those diseases adopted throughout the work.

Latin Version.

In the Latin Version the translators have kept the following purposes steadily in view. They have endeavoured to avoid as far as possible all barbarous, ill-formed, and unnecessarily coined words; and they have taken for their standard the best writers of the Roman period, especially Celsus. To this must be ascribed the occasional deviations from the usages of modern Latin, and the discrepancies which here and there occur between the Latin version and the corresponding terms in the English Nomenclature.

xxiv

NOMENCLATURE OF DISEASES.

MORBI CORPORIS UNIVERSI.

A

1.

		A		
	LATIN EQ.	FRENCH	German	ITALIAN
1.	Variola	Variole	Blattern. Syn. Menschen- pocken	Vajuolo
	Species A. — Sim- plex	Simple	Aechte oder na- türliche. Syn. Variola	Vero
	<i>Species B</i> , — Modi- ficata	Modifiée	Modificirte. <i>Syn.</i> Variolois	Modificato
0	z. VConfluens	Confluente	Confluirende	Confluente
l	b. VSemiconfluens	Semi-confl	Halb-confluirende ; Syn. Cohaerentes	Semi-confluente
(e. VDiscreta	Discrète	Nicht confluirende ; Syn. Discretae	Discreto. Sin. Se- parato
ć	d. VCurta. Idem valet ^e Varicelliformis	Abortive	Abortive	Abortivo. <i>Sin</i> . Va- ricelloide
e	. VPetechialis	Pétéchiale	Schwarze	Petechiale
J	f. VHæmorrhagica	Hémorrhagique	Haemorrhagische	Emorragico
5	g. VCorymbosa	En Corymbe	Corymböse	Corimboso. Sin. A guisa d'uva
2.	Vaccinia	Vaccine	Kuhpocken	Vaccina
3.	Varicella	Varicelle	Windpocken. Syn. Wasserpocken, Varicellen	Varicella
4.	Morbilli	Rougeole	Masern	Rosolia
5.	Febris rubra	Scarlatine	Scharlachfieber	Febbre scarlattina
	a. VSimplex	Simple	Einfaches; gutarti- ges	Semplice
	b. VAnginosa	Angineuse	Mit vorwaltender	Anginosa

Angina

GENERAL DISEASES.

3

Α.

1. Small-pox.

Group A (unmodified).

Group B (modified). Definition: Pustules cut short in their development by vaccination or previous attack of Small-Pox.

Varieties, applicable to both groups :

- a. Confluent. Definition: Pustules running together over the greater part of the body.
- b. Semi-confluent.
- c. Distinct. Synonym, Discrete. Definition: All the pustules separate.
- d. Abortive. Synonym, Varicelloid. Definition: Comparatively few pustules, the general eruption scarcely passing beyond the stage of vesicle. Subordinate Varieties:
- e. Petechial.
- f. Hæmorrhagic. Definition: Blood effused into the vesicles or pustules, with a tendency to hæmorrhage from the mucous surfaces.
- g. Corymbose. Definition: Some of the pustules assume the form of clusters, like a bunch of grapes (corymbus). This is a rare variety of the disease.
- 2. Cow-pox.
- 3. Chicken-pox.
- 4. Measles.
- 5. Scarlet fever. Synonym, Scarlatina. Varieties :
 - a. Simple. Definition : A scarlet rash, with redness of the throat, but without ulceration.
 - b. Anginose. Definition: A more severe form of the disease with redness and ulceration of the throat, and a tendency to the formation of abscess in the neck.

в 2

4					
LATIN Eq. e. VMaligna	FRENCH Maligue	GERMAN Bösartiges	ITALIAN Maligna		
•					
6. Denguis	Dengue	Dengue	Dengue		
7. Typhus	Typhus .	Exanthematischer Typhus. Syn. Fleckfieber	Tifo		
8. Febris cerebrospi- nalis. <i>Idem</i> <i>valent</i> Febris purpurea pesti- fera. Meningitis epidemica ce- rebrospinalis	Fièvre cérébro- spinale. <i>Syn.</i> Fièvre pour- purée maligne	Epidemische Me- ningitis. Syn. Epidemische Meningitis ce- rebro-spinalis	Febbre cerebro- spinale. Sin. Meningitide ce- rebro-spinale		
Teorospinuno					
9. Febris enterica. <i>Idem valet</i> Febris typhodes	Fièvre typhoïde ou Dothiénen- térie	Abdominal-Ty- phus. <i>Syn</i> . Ileo- typhus	Tifo enterico. <i>Sin.</i> Febbre tifoide		
Febris infantium re- mittens	Fièvre rémittente des enfants	Abdominal-Ty- phus im Kindes- alter	Tifo remittente in- fantile		
10. Febris recidiva	Fièvre à re- chutes	Typhus recurrens	Tifo recidivo		
11. Febris continua simplex	Fièvre continente	Fieber von unbe- stimmtem Cha- racter	Febbre continus semplice		
12. Febricula	Fièvre éphémère	Febricula	Febbricola. Sin. Febbre efemera		

c. Malignant. Definition: The throat tends to slough; the scarlet rash is scarcely, if at all, visible, petechiæ are often seen on the surface, and the fever is of a low form.

> Note.—Scarlet fever occurs occasionally without any rash or sore throat being observed.

- 6. Dengue. *Definition*: An ephemeral continued fever or febricula, characterised by frontal headache, and by severe pains in the limbs and trunk, and sometimes by an eruption, resembling that of measles, over the body; occurring in the West Indies.
- 7. Typhus fever. *Definition*: A continued fever, characterised by great prostration, and a general, dusky, mottled rash, without specific lesion of the bowels.
- 8. Cerebro-spinal fever. Synonyms, Malignant purpuric fever; Epidemic cerebro-spinal meningitis. Definition: A malignant epidemic fever attended by painful contraction of the muscles of the neck, and retraction of the head. In certain epidemics it is frequently accompanied by a profuse purpuric eruption, and, occasionally, by secondary effusions into certain joints. Lesions of the brain and spinal cord and their membranes are found on dissection.
- 9. Enteric fever. Synonym, Typhoid fever. Definition: A continued fever, characterised by the presence of rose-coloured spots, chiefly on the abdomen, and a tendency to diarrhœa, with specific lesion of the bowels.
 - Enteric fever occurring in the child is often named Infantile remittent fever.

Note.—Fevers symptomatic of worms, teething, or other sources of irritation should not be included under this head.

- 10. Relapsing fever. Definition : A continued fever of short duration, characterised by absence of eruption, and an abrupt relapse, occurring after an interval of about a week.
- 11. Simple continued fever. *Definition*: Continued fever having no specific character.
- 12. Febricula. Definition : Simple fever of not more than three or four days' duration.

	6	LINNARA
LATIN EQ.	FRENCH	German Italian
13. Febris flava	Fièvre jaune	Gelbes Fieber Febbre gialla
		Syn. Gelbfieber
	low form.	
ensionally with-		
14. Pestilentia	Peste	Pest Peste
14. restnentia	interest of breingtown	in allowing the second
15. Febris intermittens	Fièvre intermit-	Kaltes Fieber. Febbre intermit-
10. reons internittens	tente	Syn. Intermit- tente
		tens
a. VQuotidiana	Quotidienne et	Quotidiana Quotidiana
. Bowold.	Double quotidi- enne	Monthew Links
b. VTertiana	Tierce	Tertiana Terzana
o, vreruana	Tieles	
Tertiana duplex	Double tierce	Tertiana dupli- Terzana doppia
c. VQuartana	Quarte	cata Quartana Quartana
a profession for the second		handerparticular de la construcción
Quartana duplex	Double quarte	Quartana dupli- Quartana doppia cata
d. VInordinata	Irrégulière	Unregelmässiges Irregolare
Neuralgia frontis	Névralgie susorbi- taire intermit- tente	Supraorbitalneu- ralgie Prosopalgia sopra- orbitale
16. Febris remittens	Fièvre rémittente	Bösartiges ende- Febbre remittente misches Fieber
· bainen mafio a	rring in the child i	
Febres pestiferæ singu-	Fièvres pernicieuses	Bösartiges locales Febbri perniciose
larum regionum		Fieber de' climi caldi
17. Cholera simplex	Choléra simple	Sporadische Cho- Colera sporadico lera
18. Cholera pestifera.	Choléra asiatique	Cholera; Asia- Colera asiatico
Idem valent Cholera serosa,	-And	tische Cholera
Cholera spas-	- antornala pitter	ste ou autveil
tica, Cholera asiatica	and the second of	
a. Diarrhœa cholerica	Cholérine	Choleradiarrhoee Colerina
		THOU DO STORY

GENERAL DISEASES .---- A.

- 13. Yellow fever. *Definition*: A malignant epidemic fever, usually continued, but sometimes assuming a paroxysmal type, characterised by yellowness of the skin, and accompanied, in the severest cases, by hæmorrhage from the stomach (black vomit), nares, and mouth.
- 14. Plague. *Definition*: A specific fever, attended with bubo of the inguinal or other glands, and occasionally with carbuncles.

Ague. Synonym, Intermittent fever.

Varieties : a. Quotidian.

- b. Tertian. Sub-variety : Double tertian.
- c. Quartan. Sub-variety : Double quartan.

d. Irregular.

(101b.) Brow ague.

15.

16. Remittent fever. *Definition*: A malarious fever, characterised by irregular repeated exacerbations, the remissions being less distinct in proportion to the intensity of the fever. It is accompanied by functional disturbance of the liver, and frequently by yellowness of skin.

Note.—The Malignant local fevers of warm climates are usually of this class.

17. Simple cholera.

- Malignant cholera. Synonyms, Serous cholera; Spasmodic cholera; Asiatic cholera. Definition: An epidemic disease, characterised by vomiting and purging, with evacuations like rice-water, accompanied by cramps, and resulting in suppression of urine and collapse.
 - a. Choleraic diarrhœa.

7

LATIN EQ.	FRENCH	German	ITALIAN
19. Diphtheria	Diphthérite	Diphtherische	Difterite
		Entzündung der Rachenschleim-	
		haut. Syn. Diph- theritis	
Paralysis diphtherica	Paralysie diph-	Diphthiritische	Paralisi difterica
20. Pertussis	thérique Coqueluche	Lähmung Keuchhusten.	Tosse convulsa.
20. Tertussis	Coqueruene	Syn. Stick- husten	Sin. T. canina
21. Parotides	Oreillon	Ziegenpeter. Syn. Mumps	Parotitide. Sin. Orecchioni
22. Catarrhus epide- micus	Grippe	Grippe. Syn. In- fluenza	Influenza
23. Equinia	Morve	Rotz	Cimurro
24. Farciminum	Farcin	Wurm	Farcino
25. Equinia mitis	Grease	Equinia mitis.	Fauinia mita
20. Equina mitis	Grease	Syn.Gutartiger	Equinia mite
26 Pustula maliana	Pustula maliana	Wurm; Druse	Deller
26. Pustula maligna	Pustule maligne	Milzbrand. Syn. Pustulamaligna Karbunkel- krankheit	Pustola maligna
27. Phagedæna	Affection phagé- dénique	Phagedaenischer Zustand	Fagedena
28. Phagedæna putris	Gangrène phagé-	Phagedaenischer	Fagedena gangre-
	dénique	Brand	nosa
29. Gangræna nosoco- miorum	Gangrène d'hôpi- tal	Hospitalbrand	Gangrena di spe- dale
30. Erysipelas	Erysipèle	Erysipelas. Syn.	Risipola
		Rothlauf	
a. V.–Simplex. <i>Idem</i> valet In summo	Simple	Einfaches, wahres oder exanthema- thisches	Semplice
b. VPhlegmonodes. Idem valet In sum- mo et infra cutem.	Phlegmoneux	Phlegmone ; Pseu- doerysipelas	Flemmonosa
c. VInflammatio dif- fusa membranæ cel- lulosæ	Phlegmon diffus	Diffuse Zellgewebs- entzündung	Flemmone diffuso

- 19. Diphtheria. Definition: A specific disease, with membranous exudation on a mucous surface (generally of the mouth, fauces, and air-passages), or occasionally on a wound.
 - a. Diphtheritic paralysis.
- 20. Hooping-cough.
- 21. Mumps. Definition : An epidemic and contagious affection of the salivary glands.
- 22. Influenza.
- 23. Glanders. *Definition*: An inflammatory affection of the nasal mucous membrane, produced by the contagion of matter from a glandered horse.
- 24. Farcy. *Definition*: An inflammatory affection of the skin and of the absorbent system, produced by the contagion of matter from a horse having glanders or farcy.
- 25. Equinia mitis. Synonym, Grease. Definition: A pustular eruption, produced by the contagion of matter from a horse affected with the grease.
- 26. Malignant pustule. *Definition*: A spreading gangrenous inflammation, commencing as a vesicle on exposed skin, attended with peculiar hardness and fœtor, and derived from cattle similarly diseased.
- 27. Phagedæna. Definition: A condition of wounds or ulcers in which they spread with a sloughy surface.
- 28. Sloughing phagedæna. *Definition*: A severe form of phagedæna, in which the slough extends deeper than the surface.
- 29. Hospital gangrene. Definition: Sloughing phagedæna, occurring endemically in hospitals.
- 30. Erysipelas. Definition : Inflammation of the integument, tending to spread indefinitely. Varieties :
 - a. Simple. Synonym, Cutaneous.
 - b. Phlegmonous. Synonym, Cellulo-cutaneous.
 - c. Diffuse inflammation (of cellular tissue). Definition: Inflammation of the cellular tissue, tending to spread indefinitely.

	10				
	LATIN EQ.	French	German	ITALIAN	
	* 11250 10 4899514	h, Penece, and ane-pe Report.			
31.	Pyæmia	Pyohémie	Pyaemie	Piemia. <i>Sin</i> . Pie- masia	
32.		Fièvre puerpérale		Febbre puerpe- rale	
			arey. Definition :	24. F	
33.	Ephemera puer- perarum	Ephémère puer- pérale	Puerperale Ephe- mera	Febbre efemera puerperale	
		in e deploitmen: A depute the shough here.	ningling plageden plageten plageten tion the sur	24	
		B.			
34.	Rheumatismus acutus. <i>Idem</i> <i>valet</i> Febris rheumatica	Rhumatisme arti- culaire aigu	Acuter Gelenk- rheumatismus. Syn. Rheuma- tisches Fieber	Reumapira. <i>Sin.</i> Febbre reuma- tica	
	Rheumatismus sub- acutus	Rhumatisme sub- aigu	Subacutes rheu- matisches Fieber	Reumatismo sub- acuto	
25.	Rheumatismus gonorrhoïcus	Rhumatisme blen- norrhagique	Gonorrhoischer Rheumatismus. Syn. Tripper- Rheumatismus	Reumatismo da gonorrea	

GENERAL DISEASES. - A. B.

Note I.-In slighter cases, occurring on the surface of the body, diffuse inflammation is identical with phlegmonous erysipelas.

Note II .- In registering cases of phlegmonous erysipelas and of diffuse inflammation arising from injury, surgical operation, or local disease, the cause should be specified.

Pyæmia. Definition : A febrile affection, resulting in the formation of abscesses in the viscera and other parts.

> Note.-In returning cases of pyzmia, specify the affected organs.

Puerperal fever. Definition : A continued fever, com-32.municable by contagion, occurring in connection with childbirth, and often associated with extensive local lesions, especially of the uterine system.

Note.-In returning cases of puerperal fever, the more important local lesions, such as peritonitis, effusions into serous and synovial cavities, phlebitis, and diffuse suppuration, should be specified.

Puerperal ephemera. 33.

Synonym, Weed. Definition: A fever consisting of one or more paroxysms, occurring a few days after delivery, generally attended by diminution of the milk and lochia, and unaccompanied by local lesions.

Β.

34. Acute rheumatism. Synonym, Rheumatic fever. Definition : A specific febrile disorder, characterised by non-suppurative inflammation of the fibrous tissues surrounding the joints, of which many are affected at the same time, or in succession.

Sub-acute rheumatism.

35. Gonorrhœal rheumatism. Definition : An analogous affection, associated with gonorrhœa.

31.

	12		
LATIN EQ.	FRENCH	German	ITALIAN
36. Rheumatismus synovialis	Hydarthrose rhu- matismale	Synovialer Ge- lenkrheumatis- mus	Reumatismo sino- viale
37. Rheumatismus musculorum	Rhumatisme mus- culaire	Muskelrheuma- tismus	Reumatismo mus- colare
a. VLumbago	Lumbago	Lumbago. Syn. Hexenschuss	Lombaggine
b. VCervix rigida	Torticolis rhuma- tismale	Steifer Hals	Torcicollo
38. Rheumatismus longus	Rhumatisme chro- nique	Chronischer Rheumatismus	Reumatismo cro- nico
39. Podagra acuta	Goutte aiguë	Acute Gicht	Gotta ō podagra acuta
40. Podagra longa	Goutte chronique	Chronische Gicht	Podagra cronica
41. Inflammatio syno- vialis podagrica	Arthritegoutteuse	Gichtische Syno- vialhautentzün- dung	Sinovitide gottosa
Podagra retrocedens	Répercussion gout- teuse. Syn. Goutte supprimée	Zurücktretende Gicht	Gotta retrocessa
42. Ostoarthritis longa. <i>Idem valet</i> Ar- thritis rheuma- tica longa	Arthrite rhuma- tismale chro- nique	Chronische de- formirende Ge- lenkentzün- dung	Osteo-artritide cronica
43. Syphilis Syphilis primigenia	Syphilis Syphilis primitive	Syphilis Primäre Syphilis	Sifilide S. primaria
Ulcus venereum durum Inguen induratum	Chancre induré Bubon induré	Harter Schanker Indurirter Bubo	Ulcera dura Bubone indurato

- 36. Synovial rheumatism. *Definition*: A rheumatic affection, in which an accumulation of non-purulent fluid occurs in the synovial sacs, and especially in those of the knee-joints.
- 37. Muscular rheumatism. *Definition*: Pain in the muscular structures, increased by motion. *Local varieties*:
 - a. Lumbago.
 - b. Stiff neck.
- 38. Chronic rheumatism. *Definition*: Chronic pain, stiffness and swelling of various joints.

Note.—Cases attended with deposit of urate of soda are to be returned as chronic gout, and those in which there is marked distortion as chronic osteo-arthritis.

- 39. Acute gout. Definition: A specific febrile disorder, characterised by non-suppurative inflammation, with considerable redness of certain joints—chiefly of the hands and feet, and, especially in the first attack, of the great toe—and attended with excess of uric acid in the blood.
- 40. Chronic gout. *Definition*: A persistent constitutional affection, characterised by stiffness and swelling of various joints, with deposits of urate of soda.
- 41. Gouty synovitis.

Note.—Retrocedent gout is a term applied to cases of gout in which some internal organ becomes affected on the disappearance of the disease from the joints. It should be referred to acute or chronic gout.

42. Chronic osteo-arthritis. Synonym, Chronic rheumatic arthritis. Definition: An affection characterised by pain, stiffness, and deformity of one or more of the joints, associated with deposition of new bone around them.

43. Syphilis.

A. Primary syphilis. Definition: Syphilis while limited to the part inoculated, and the lymphatic glands connected with it. Varieties:

Hard chancre.

Indurated bubo.

LATIN EQ. Ulcus venereum molle Inguen suppurans

Ulcus phagedænicum

Ulcus putre

Syphilis secundaria

Syphilis inveterata

FRENCH Chancre mou Bubon suppuré

Ulcère phagédénique Ulcère gangréneux

Syphilis secondaire

Syphilis tertiaire

GERMAN Weicher Schanker Vereiternder Bubo

Phagedaenischer Schanker

Gangraenescirendes Geschwür

Secundäre Syphilis. Syn. Constitutionelle Syphilis

Tertiäre Syphilis

ITALIAN Ulcera molle Bubone suppurativo Ulcera fagedenica

Ulcera gangrenosa

S. secondaria

S. terziaria

Syphilis ingenita

Syphilis héréditaire

Hereditäre Syphilis

S. ereditaria

Malattie sifilitiche locali.

goung and

1. Mala syphilitica partium singularum

44. Carcinoma. Idem valet Morbus malignus Affections syphilitiques locales

Cancer

Locale syphilitische Affectionen Krebs. Syn. Cancer

Cancro

. 14

Soft chancre.

Suppurating bubo.

Phagedænic sore.

Sloughing sore.

B. Secondary syphilis. Definition : Syphilis, when it affects parts not directly inoculated.

> Tertiary syphilis is a term sometimes applied to the later symptoms, when separated by an interval of apparent health from the ordinary secondary syphilis.

c. Hereditary syphilis. Definition: Constitutional syphilis of the child, derived during fætal life from one of the parents.

1. *Local syphilitic affections.

44. Cancer. Synonym, Malignant disease. Definition : A deposit or growth that tends to spread indefinitely into the surrounding structures, and in the course of the lymphatics of the part affected, and to reproduce itself in remote parts of the body.

* In returning local syphilitic affections, specify whether the case be one of primary syphilis, secondary syphilis, syphilitic deposit, or syphilitic inflammation.

Local syphilitic affections, local cancer, local colloid, and local scrofulous affections are to be returned in the following order :---

- 1. Brain.
- 2. Spinal cord.
- 3. Nerve.
- 4. Eye.
- 5. Eyelid.
- 6. Orbit.
- 7. Auricle.
- 8. Internal ear.
- 9. Face.
- Nose.
 Pericardium.
- 12. Heart.
- 13. Lymphatics.
- 14. Lymphatic glands.
- 15. Bronchial glands. 16. Thyroid gland.
- 17. Thymus gland.
- 18. Supra-renal capsule.
- 19. Larynx.
- 20. Bronchi.
- 21. Lungs.
- 22. Pleura.
- 23. Mediastinum,

- 24. Lips. 25. Mouth.
- 26. Cheek.
- 27. Jaws.
- 28. Gum.
- 29. Tongue.
- 30. Fauces.
- 31. Tonsils.
- 32. Salivary glands.
- 33. Pharynx.
- 34. Œsophagus.
 35. Stomach.
- 36. Intestines.
- 37. Rectum.
- 38. Anus.
- 39. Liver.
- 40. Hepatic ducts and 61. Spine. gall bladder.

- 43. Peritoneum. 65. Call. 44. Mesenteria 44. Mesenteric glands.

- 45. Kidney.
- 46. Bladder and urethra.
- 47. Prostate gland.
- 48. Penis.
- 49. Serotum.
- 50. Testicle.
 - 51. Ovary.
 - 52. Fallopian tube.
 - 53. Uterus.

 - 54. Vagina.55. Vulva.56. Female breast.
 - 57. Male mammilla. 58. Bone.

 - 59. Skull.
 - 60. Joint.

 - 62. Muscle.
 - 63. Tendon.

 - 65. Cellular tissue.

15

	16		
LATIN EQ.	FRENCH	German	ITALIAN
a. VSeirrhus. Idem valet Carcinoma durum	Squirrhe	Scirrhus. <i>Syn</i> . Faserkrebs	Scirro
b. VCarcinoma me- dullosum. <i>Idem</i> valet Carcinoma molle	Cancer médullaire	Markschwamm. Syn. Medullar- krebs	Cancro midollare
Fungus hæmatodes	Fungus hématode	Blutschwamm	Fungo ematode
Carcinoma encepha- loides durum	Cancer encépha- loïde	Harter Encepha- loidkrebs	Cancro encefaloide
c. VCarcinoma epi- theliosum. <i>Idem</i> valent Morbus can- criformis,Epithelioma	Cancer épithélial	Epithelialkrebs. Syn. Epitheliom	Cancro epiteliale
d. VCarcinoma nig- rum. Idem valet Melanosis	Mélanose	Melanotischer Krebs. Syn. Pig- mentkrebs	Cancro melanotico
e. VCarcinoma os- toides	Cancer ostéide	Knochenkrebs	Cancro osteode
Carcinoma villosum	Cancer villeux	Zottenkrebs	Cancro villoso

Note I.—In returning cases of cancer in more than one organ, specify in which the disease is primary, and in which secondary.

Note II.—State also the kind and duration of the disease in each case, and the nature of all operations, with their dates and results. Varieties:

a. Scirrhus. Synonym, Hard cancer. Definition: Cancer characterised by hardness of the primary tumour, and by a tendency to draw to itself the neighbouring soft structures. When ulcerated, the sore is commonly deep, uneven, and bounded by a thick everted hard edge.

b. Medullary cancer. Synonym, Soft cancer. Definition: Cancer characterised by a smoothlylobed surface, soft irregular consistence, great vascularity, and usually rapid growth and reproduction. When ulcerated, it protrudes in large masses, which bleed copiously.

Fungus hæmatodes is a term applied to some cases of medullary cancer, which are more than usually vascular.

Hard encephaloid is a designation sometimes applied to medullary cancers of unusually firm consistence. These two forms of the disease should be returned under the title of medullary cancer.

- c. Epithelial cancer. Synonyms, Cancroid; Epithelioma. Definition: Cancer characterised by its occurrence chiefly in parts naturally supplied with epithelium, and by the resemblance of its cells to those of the epithelium.
- d. Melanotic cancer. Synonym, Melanosis. Definition: A cancer characterised by the presence of pigment.
- e. Osteoid cancer. *Definition*: A tumour usually commencing in the bones, consisting almost entirely of bone, and followed by similar growths in the glands and viscera.

Note.—Cancer in mucous membranes, when covered by a villous growth, has received the name of Villous cancer.

	. 18		
LATIN EQ. 1. Carcinoma partium singularum	FRENCH Affections cance- reuses locales	GERMAN Locale Krebser- krankungen	ITALIAN Malattie cancerose locali
45. Morbus collodes. <i>Idem valet</i> Carci- noma alveolare	Cancer colloïde	Colloidkrebs. Gallertkrebs	Cancro colloide o gelatinoso
1. Morbus collodes par- tium singularum	Colloïde locale	Locales Colloid	Colloide locale
TUMORES NON MA- LIGNI. CYSTES NON MALIGNÆ	TUMEURS BÉNI- GNES ET KYSTES	GUTARTIGE GE- SCHWÜLSTE UND CYSTEN	TUMORI E CISTIDI NON-MALIGNI
Tumor fibrosus	Tumeur fibreuse	Fibroidge- schwulst. <i>Syn.</i> Fibröse Ge- schwulst	Tumori fibrosi
Tumor fibrocysticus	Tumeur fibrocy- stique	Fibrocystische Ge- schwulst	Fibro-cistico
Tumor fibrocalcareus	Tumeur fibro-cal- caire	Verkalktes Fibroid	Fibro-calcareo
Ostosarcoma	Ostéo-sarcome	Osteosarcom	Osteo-sarcoma
Tumor fibromusculosus	Tumeur fibro- musculaire	Fibro-musculäre Geschwulst	Fibro-muscolare
Tumor fibroadiposus	Tumeur fibro-adi- peuse	Fibrös-fettige Ge- schwulst	Fibro-adiposo
Neuroma, Tumor sub- cutaneus dolens	Névrome. Tumeur sous-cutanée douloureuse	Neurom. Schmerz- hafte subcutane Geschwulst	Neuroma. Tumore sottocutaneo do- loroso
Tumor fibrocellulosus	Tumeur fibro-cel- luleuse	Fibro-celluläre Geschwulst	Tumore fibrocel- lulare
Polypus	Polype	Polyp	Polipo
Tumor fibronucleosus	Tumeur fibro-nu- cléée	Kernfaserge- schwulst	Tumore fibronu- cleato

1.8

1. Local cancer.*

45. Colloid. Synonyms, Colloid cancer; Alveolar cancer. Definition: A new growth, a great part of which is formed of transparent or gelatinous substance.

1. Local colloid.[†]

ARRANGEMENT OF NON-MALIGNANT TUMOURS AND CYSTS.

In order that the malignant and non-malignant growths may appear together, the non-malignant tumours and cysts are inserted here. They should, however, be returned among the local diseases, under 'Non-malignant tumours' and they are not, therefore, numbered at this place.

Fibrous tumour. Definition : A growth, consisting of fibrous tissue, circumscribed, or not invading surrounding structures.

> When the tumour contains cysts, it has received the name of Fibrocystic.

> When it contains earthy matter, it has been named Fibro-calcareous.

When it grows from bone and is partly ossified, it constitutes the non-malignant form of the disease known as Osteo-sarcoma.

When it contains involuntary muscle, as when growing in the uterus, it has received the name of Fibro-muscular.

When it contains fat, it has been named Fibro-fatty.

Other fibrous tumours have been named according to their seat, e.g. Neuroma. Painful subcutaneous tumour.

Fibro-cellular tumour. Definition : A growth consisting of loose fibrous or areolar tissue.

> Note.—When occurring as a pendulous outgrowth from a mucous surface, it constitutes the chief varieties of Polypus.

Fibro-nucleated tumour. Definition: A tumour composed of fibrous tissue, mixed with elongated nuclei.

c 2

^{*} In returning cases of local cancer, specify the variety of cancer, by adding, after '44,' the letter a, b, c, d, or e, according to the nature of the case (see p. 17). They are to be returned in the order specified in the foot-note at page 15.

[†] Cases of local colloid are to be returned in the order specified in the footnote at page 15.

	20		
LATIN EQ.	FRENCH	German	ITALIAN
Tumor fibroplasticus	Tumeur fibro-	Fibroplastische	Tumore fibro-
	plastique	Geschwulst	plastico
	A Presence Mally		NO THE
Tumor fibrosus repe-	Recidive de tumeur fibroïde	Recidivirendes Fi- broid	Tumore fibroide recidivo
tens	noroide	broid	rectaryo
Towns and la los	Musilordo	Multilas	Tumore mieloide
Tumor myelodes	Myéloïde	Myeloidge- schwulst	r amore microrae
		Sournaise	
with family min a			
Tumor adiposus	Lipome	Fettgeschwulst.	Lipoma. Sin.
rumor aurposus		Syn. Lipom	Tumore gras-
			SOSO
Tumor osseus	Tumeur osseuse	Knochenge-	Tumore osseo
		schwulst	
a. Ossis. Idem valet Exostosis	Des os. Syn. Ex- ostose	Der Knochen. Syn. Exostose	Esostosi
	and a series of the series of		
1Eburneus	Éburnée	Elfenbein	Eburneo
2Cancellatus	Tumeur 'cloison- née' osseuse	Gegittert	A cancelli
3Diffusus	Diffuse	Diffus	Diffuso
b. Partium molliorum	Des parties molles	Der Weichtheile	Delle parti molli
Tumor cartilagino-	Enchondrome	Knorpelge-	Tumore cartilagi-
sus. Idem valet	main and Suphisma in	schwulst. Syn.	noso
Enchondroma		Enchondrom	
Tumor fibrocartilagi-	Tumeur fibro-cartila-	Fibro-cartilaginö-	Tumore fibro-car-
nosus Tumon glaudulosus	gineuse Tumeur adenoïde	se Geschwulst	tilaginoso
Tumor glandulosus. <i>Idem valet</i> Adenocele	, uneur adenoide	Drüsengeschwulst	Tumore glandu- lare
auton catoria at notices			Inte
Tumor vasculosus	'Tumeur vascu-	Gefässgeschwulst	Tumore vascolare
	laire		
Nævus	Nævus	Naevus	Neo
	cor anesiar trenge		
Tumor sebaceus	Tumeur sébacée	Talgdrüsenge- schwulst	Tumore sebaceo
and on a line of the	southous successing an		
Cholesteatoma	Choléstéatome	Cholesteatom	Colesteatoma
Molluscum	Molluscum	Molluseum	Mollusco
Tumor verrucosus et verrucæ	Verrue	Warze	Tumore verrucoso e verruche
Condyloma	Condylome	Condylom	Condiloma
Tumor cheloides	Kéloïde	Keloid	Cheloide
Tumor villosus	Tumeur villeuse	Zottengeschwulst	Tumore villoso
	a uniour rinouso	- Sector Bosca in allow	2 411010 111030

Fibro-plastic tumour. Definition : A rapidly growing tumour, composed in great part of fusiform nucleated cells.

> Note.—When the fibro-cellular or fibroplastic tumour, but more especially the latter, slowly involves the adjacent soft structures, and returns after removal, it has received the name of Recurrent fibroid.

Myeloid tumour. *Definition*: A tumour growing generally in the ends of the bones, having a red colour, and containing a large proportion of manynucleated cells.

Fatty tumour. Synonym, Lipoma.

Osseous tumour.

a. Of bone. Synonym, Exostosis. Varieties :

- 1. Ivory.
- 2. Cancellated.

3. Diffused.

b. Of the soft parts.

Cartilaginous tumour. Synonym, Enchondroma.

Fibro-cartilaginous tumour.

Glandular tumour. Synonym, Adenocele. Definition: A tumour growing in or near a gland, and more or less perfectly resembling it in structure. Vascular tumour.

Nævus.

Sebaceous tumour.

Cholesteatoma. Molluscum. Warty tumour and warts.

Condyloma. Cheloid. Villous tumour.

LATIN Eq. Cystes simplices sive infocundæ

- a. Cystis serosa
- b. Cystis synovialis. Idem valet byrsalis
- c. Cystis mucosa
- d. Cystis suppurans
- e. Cystis sanguinea
- f. Cystis hæmorrhagica
- g. Cystis aneurysmica
- h. Cystis oleosa
- i. Cystis collodes sive glutinosa
 j. Cystis seminalis
- . .

Cystes compositæ sive fœcundæ

- a. Tumor cysticus multiplex. *Idem valet* Cystisarcoma
- 1. Intus innascente materia morbida
- b. Cystis cutigera sive pilosa. Idem valet dermatodes
- c. Cystis dentigera

46. Lupus

- a. V.-Lupus longus
- b. V.-Lupus exedens

47. Ulcus erodens

48. Lepræ veræ. Syn. Elephantiasis Græcorum FRENCH Kystes simples

> Séreux Synovial (Hygroma)

Muqueux Suppuré Sanguin Hémorrhagique

Anévrismal

Graisseux

Gélatiniforme

Séminal

Kystes composés ou prolifiques

> Kyste composé. Syn. Cysto-sarcome

> Avec production intra-cystique Kystes dermoïdes

Kystes contenant des dents

Lupus

Lupus chronique

Lupus exedens

Ulcère rongeant

Lèpre vraie. *Syn.* Eléphantiasis des Grecs GERMAN Einfache Cysten

Seröse Synoviale

Schleimcyste Vereiternde

Blutcyste Haemorrhagische

Aneurysmatische Fettcyste

Gallerteyste

Saamencyste

Zusammengesetzte Cystengeschwulst

Zusammengesetzte Cystengeschwulst. Syn. Cystosarcom Mit intra-cystischen Gebilden Haut- oder Haarcyste

Zahncyste

Lupus. Syn. Fressende Flechte

> Chronischer Lupus Lupus exedens

Fressendes Geschwür

Aussatz. Syn.Elephantiasis Græcorum ITALIAN Cisti semplici o sterili Sierose Sinoviali

Mucose Suppuranti Sanguigne

Emorragiche

Aneurismali

Oleose

Colloidi o gelatinose Seminali

Cisti composte o prolifere

> Tumore cistico complesso. Sin.Cistosarcoma

> Con sviluppi intracistici Cutaneo o pilifero

Dentifero

Lupus

Lupus cronico

Lupus exedens

Ulcera rodente

Lepra. Syn. Elefantiasi dei Greci

2

GENERAL DISEASES.-B. CYSTS.

Simple or barren cysts.

a. Serous.

b. Synovial. Synonym, Bursal.

- c. Mucous.
- d. Suppurating.
- e. Sanguineous.
- f. Hæmorrhagic.
- g. Aneurismal.
- h. Oily.
- i. Colloid or gelatinous.
- j. Seminal.

Compound or proliferous cysts.

a. Complex cystic tumour. Synonym, Cysto-sarcoma.

1. With intracystic growths.

b. Cutaneous or piliferous cyst. Synonym, Dermoid.

c. Dentigerous cyst.

- 46. Lupus. *Definition*: A spreading tuberculous inflammation of the skin usually of the face, tending to destructive ulceration.
 - Varieties :
 - a. Chronic lupus.
 - b. Lupus exedens. Definition: This variety is characterised by the rapidity, depth, and extent of the ulceration, and by appearing in rare cases on other parts than the face.
- 47. Rodent ulcer. *Definition*: A destructive ulcer, characterised by the extent and depth to which it spreads in the adjoining structures, and by the absence of preceding hardness, and of constitutional affection.
- 48. True Leprosy. Synonym, Elephantiasis Græcorum.

LATIN EQ.

49. Struma

- a. Struma cum tuberculis
- b. Struma sine tuberculis Habitus strumosus
 - 1. Mala strumosa partium singularum Meningitis tuberculosa
 - Ophthalmia strumosa
 - Pericarditis tuberculosa
 - Morbus strumosus glandularum
 - Phthisis pulmonalis
 - Hæmoptysis Tubercula miliaria acuta
 - Tabes mesenterica
 - Peritonitis tuberculosa

Scrofule avec tubercule Scrofule sans tubercule Scrofule

FRENCH

Scrofule

Affections scrofuleuses locales Méningite tuberculeuse

Ophthalmie scrofuleuse

Péricardite tuberculeuse Maladie scrofuleuse des glandes

Phthisie pulmonaire

Hæmoptysie Tuberculisation miliaire aiguë

Carreau

Rachitisme

Péritonite tuberculeuse

Scrophulose mit Tuberkeln Scrophulose ohne Tuberkeln Scrophulöse Diathese

Locale scrophulöse Affectionen Tuberculöse Meningitis

Scrophulöse Augenentzündung

Tuberculöse Pericarditis Scrophulöse Drü-

senkrankheit Lungenschwind-

sucht

Bluthusten Acute Miliartuber-

culose

Tabes mesenterica Tuberculöse Peri-

tonitis

Rhachitis. Englische Krankheit

Cretinismus

Rachitide

Cretinismo

51. Cretismus

50. Rachitis

Complet

Crétinisme

a. Cretismus perfectus. Idem valet. Cretismus insanabilis

Vollkommener Cretinismus

Cretinismo pleto

com-

Syn.

Emottisia

Tubercolosi acuta miliare

colosa

24

GERMAN Scrophulose

Scrofola

Scrofola con tubercoli Scrofola senza tubercoli Diatesi scrofolosa

ITALIAN

Affezioni scrofolose locali

> Meningitide tubercolosa

Oftalmia scrofolosa

Pericarditide tubercolosa Malattia scrofolosa delle glandule

Tisi polmonale

Tabe mesenterica

Peritonitide tuber-

49. Scrofula. Definition: A constitutional disease, resulting either in the deposit of tubercle, or in specific forms of inflammation or ulceration.

Varieties :

- a. Scrofula with tubercle.
- b. Scrofula without tubercle.

Note.—The constitutional tendency which has received the name of the Scrofulous Diathesis, when unattended by local lesions, is not to be returned as a disease.

1. Local scrofulous affections.

Tubercular meningitis.

Scrofulous ophthalmia.

Tubercular pericarditis.

Scrofulous disease of glands.

Phthisis pulmonalis.

*Hæmoptysis. Acute miliary tuberculosis.

Tabes mesenterica. Tubercular peritonitis.

> Note.—These and all other cases of local scrofulous affection are to be returned in the order specified in the foot-note at page 15.

- 50. Rickets. *Definition*: A constitutional disease of early childhood, manifested by curvature of the shafts of the long bones, and enlargement of their cancellous extremities.
- 51. Cretinism. Definition: A condition of imperfect development and deformity of the whole body, especially of the head, occurring in the valleys of certain mountainous districts, and attended by feebleness or absence of the mental faculties and special senses, and often associated with goître.

Varieties :

a. Complete cretinism. Synonym, Incurable cretinism. Definition: Cretinism, characterised by idiotcy, deaf-dumbness, deficiency of general sensibility, and absence of the reproductive power.

^{*} When the cause of this affection has been ascertained, the case should be returned under the head of the primary disease, the secondary affection being also specified.

LATIN Eq. b. Cretismus imperfectus. Idem valet Cretismus sanabilis FRENCH Incomplet German Unvollkommener Cretinismus ITALIAN Cretinismo incompleto

 52. Diabetes. Idem valet Diabetes mellitus Ergotismus
 53. Purpura

Ergotisme Purpura

Diabète sucré.

Diabète.

Diabetes. Syn. Zuckerharnruhr Ergotismus Purpura Diabete. Sin. Diabete melito

Ergotismo Porpora

a. V.-Simplex b. V.-Hæmorrhagica Simple Hémorrhagique Einfache Haemorrhagische

Emorragica

Semplice

54. Scorbutus

Scorbut

Scorbut

Scorbuto

Anémie 55. Anæmia Anaemie. Anemia Syn. Blutarmuth 56. Chlorosis. Idem va-Chlorose. Syn. Chlorose. Clorosi Syn. Pales couleurs Bleichsucht let Pallor luteus foeminarum Anasarque 57. Anasarca Wassersucht Idropisia generale

58. Beriberia

Béri-Béri

Beri-Beri

Beri-Beri

26

Syn.

- b. Incomplete cretinism. Synonym, Curable cretinism. Definition: A degree of cretinism in which the mental faculties, though limited, are capable of development, the head is moderately well formed and erect, the special senses, the faculty of speech, and the reproductive powers are present.
- 52. Diabetes. Synonym, Diabetes Mellitus.
- (935a.) Ergotism.
 - 53. Purpura. *Definition*: A disease not usually attended by fever, characterised by purple spots of effused blood, which are not effaced by pressure, and are of small size, except where they run together in patches.

Varieties :

a. Simple.

- b. Hæmorrhagic. Definition: The disease when accompanied by hæmorrhage from a mucous surface.
- 54. Scurvy. *Definition*: A chronic disease, characterised by sponginess of the gums, and the occurrence of livid patches under the skin of considerable extent, which are usually harder to the touch than the surrounding tissue.
- 55. *Anæmia. *Definition*: Deficiency of red corpuscles in the blood.
- 56. Chlorosis. Synonym, Green Sickness.
- 57. *General dropsy. *Definition:* An accumulation of serum in the areolar tissue, with or without effusion into the serous cavities.

Note.—Local dropsies, such as ovarian, and effusions into the serous cavities, as hydrothorax or ascites, when not connected with anasarca, should be returned as local diseases.

58. Beri-Beri.

* When the cause of this affection has been ascertained, the case should be returned under the head of the primary disease, the secondary affection being also specified.

MORBI PARTIUM SINGULARUM.

ORDO MORBORUM.

LATIN EQ.		FRENCH
Catarrhus		Catarrhe
Inflammatio		Inflammation
Inflammatio ex cerans	ul-	I. ulcérative
Inflammatio su purans	ıp-	I. suppurative
Inflammatio plas	stica	I. plastique
Inflammatio p mica	yæ•	I. pyohémique
Inflammatio rl matica	heu-	I. rhumatique
Inflammatio po grica	oda-	I. goutteuse
Inflammatio sy litica	phi-	I. syphilitique
Inflammatio st mosa	ru-	I. scrofuleuse
Inflammatio go rhoïca	nor-	I. blennorrhag que
Gangræna		Gangrène
Congestio passiv	va	Congestion j
Suffusio sangu Hæmorrhagi		Extravasation sang

Hydrops Fibrina deposita se agipason de

Hydropisie Dépôt fibrineux

Catarrh Entzündung Geschwürige Entzündung Eiterige Entzündung Plastische Entzündung Pyaemische Entzündung Rheumatische Entzündung Gichtische Entzündung Syphilitische Entzündung Scrophulöse Entzündung Gonorrhoische Entzündung. Tripperartige Entzündung Brand. Syn. Gangrän Passive Congestion Blutextravasation. Hæmorrhagie Wassersucht

GERMAN

Faserstoffablagerung. Syn. Fibrinöse Ablagerung

ITALIAN

Catarro Infiammazione Infiammazione ulcerosa Infiammazione purulenta Infiammazione plastica Infiammazione piemica Infiammazione reumatica Infiammazione gottosa Infiammazione sifilitica Infiammazione scrofolosa Infiammazione blennorragica

Gangrena

Congestione passiva Stravaso di sangue. Emo ragia Idropisia Deposito fibrinoso

LOCAL DISEASES.

ARRANGEMENT OF LOCAL DISEASES.

The diseases printed in italics are to be returned, not among the local diseases, but under the headings referred to by number.

The Local Diseases have been drawn up in accordance with the following arrangement :---

> Catarrh. Inflammation. Ulcerative inflammation.

Suppurative inflammation.

Plastic inflammation.

(31.) Pyæmic inflammation.

Rheumatic inflammation.

Gouty inflammation.

(43¹.) Syphilitic inflammation.

(491.) Scrofulous inflammation.

Gonorrheal Inflammation.

Gangrene.

Passive congestion.

Extravasation of blood. Hæmorrhage.

Dropsy. Fibrinous deposit.

LATIN EQ. Magnitudo mutata

Dilatatio Contractio Hypertrophia Atrophia Degeneratio

> Adiposa et calcarea. Idem valent Atheroma, Conversio in calcem

Fibrosa Morbus lardaceus. *Idem valent* Morbus amylodes, morbus cereus

Morbus syphiliticus

Carcinoma

Morbus collodes Tumores non maligni

Cystis Struma a. Cum tuberculis b. Sine tuberculis Morbus parasiticus

Calculus et concreta

Deformitas ingenita

Injuria Corpus adventitium Vitia naturalium actionum FRENCH Altérations de dimension Dilatation

Contraction Hypertrophie Atrophie Dégénérescence

> Graisseuse et calcaire. Syn. Athérome, Ossification

Fibroïde Lardacée. *Syn.* Maladie amyloïde

Maladie syphilitique Cancer

Colloïde Tumeurs non malignes Kyste Scrofule Avec tubercule Sans tubercule Maladie parasitaire Calcul et concrétion Vice de conformation Blessure Corps étrangers Maladies fonctionnelles

GERMAN Veränderungen der Gestalt und Grösse Erweiterung Zusammenziehung Hypertrophie Atrophie Degeneration. Syn. Entartung Fettige und kalkförmige Entartung. Syn. Atheroma, Verknöcherung Fibroide Speckige oder amyloide oder wachsartige Degeneration Syphilis

Cancer. Syn. Krebs Colloid Gutartige Geschwülste Cyste Scrophulose Mit Tuberkeln Ohne Tuberkeln Parasitische Krankheit Stein und Concretion Missbildung

Verletzung Fremde Körper Functionelle Krankheiten oder Affectionen

ITALIAN Cangiamenti di dimensione

Dilatazione

Contrazione

Ipertrofia

Atrofia

Degenerazione

Grassosa e calcarea. Sin. Ateroma, Ossificazione

Fibroide Lardacea. Malattia

loidea

Sin. ami-

Sifilide

Cancro

Colloide Tumori non-maligni Ciste Scrofola Con tubercoli Senza tubercoli Malattia parasitica Calcolo e concrezione Vizio di conformazione Ferite Corpi stranieri Malattie di funzione

30

Alteration of dimensions.

Dilatation. Contraction. Hypertrophy. Atrophy. Degeneration.

> Fatty and Calcareous. Syn. Atheroma. Ossification.

Fibroid. Lardaceous disease. Syn. Amyloid disease. Waxy disease.

- (431.) Syphilitic disease.
- (44¹.) Cancer.
- (45.1) Colloid. Non-malignant tumours.

Cyst.

(491.)	Scro	fula.
(491a.)	a.	With tubercle.
(491b.)	b.	Without tubercle.
		asitic disease.

Calculus and concretion. Malformation.

(992, &c.) Injury. (1014, &c.) Foreign body. Functional diseases.

The attention of those making use of the Nomenclature is especially called to this 'Arrangement of Local Diseases,' which includes nearly all the important forms of disease that affect the various organs, and is therefore a key to the general arrangement of those diseases adopted throughout the work.

MORBI NERVORUM APPARATUS.

MORBI CEREBRI MEMBRANARUMQUE.

LATIN EQ. 59. Encephalitis FRENCH Encéphalite

Méningite

GERMAN Gehirnentzündung. Syn. Encephalitis ITALIAN Encefalitide

60. Meningitis

1. Inflammatio duræ matris

2. Inflammatio piæ matris et membranæ arachnoidis

3. Meningitis tuberculosa. Idem valet Hydrocephalus acutus

> Febris cerebrospinalis

61. Inflammatio cerebri

- 62. Cerebrum fluidum rubens 63. Cerebrum fluidum
- flavens

64. Abscessus cerebri

65. Apoplexia

a. Ex congestione b. Ex hæmorrhagia

66. Solis ictus
67. Hydrocephalus longus
68. Hypertrophia ce-

rebri

69. Atrophia cerebri

Inflammation de la pie-mère, arachnoïde Méningite tubercu-

leuse

Inflammation de la

dure-mère

Fièvre cérébrospinale Cérébrite

Ramollissement rouge Ramollissement jaune Abcès du cerveau

Apoplexie

Congestion Hémorrhagie cérébrale

Coup de soleil Hydrocéphale chronique Hypertrophie du cerveau Atrophie Gehirnhautentzündung. Syn. Meningitis Entzündung der Dura Mater

Entzündung der Pia Mater und Arachnoidea Tuberculöse Hirnhautentzündung. Syn. Acuter Wasserkopf Epidemische Meningitis Entzündung der Hirnsubstanz

RotheErweichung (des Gehirns) GelbeErweichung (des Gehirns) Abscess (des Gehirns) Apoplexie. Syn.

Congestive Blutige. Syn. Gehirnblutung

Hirnschlag

Sonnenstich Chronischer Hydrocephalus Hypertrophie (des Gehirns) Atrophie (des Gehirns) Meningitide

Infiammazione della dura madre

Infiammazione della pia madre e dell'aracnoide Meningitide tubercolare. Sin. Idrocefalo acuto

Febbre cerebrospinale Infiammazione del cervello

Rammollimento rosso Rammollimento giallo Ascesso

Apoplessia

Congestiva

Sanguinea. Sin. Emorragia cerebrale

Colpo di sole Idrocefalo cronico

Ipertrofia del cervello Atrofia del cervello

DISEASES OF THE NERVOUS SYSTEM.

The diseases printed in *Italics* under this heading, are inserted for the sake of local classification only, and are not to be registered here, but at the place referred to in each instance by number.

DISEASES OF THE BRAIN AND ITS MEMBRANES.

59. Encephalitis. *Definition*: Inflammation of the brain or of its membranes.

Note.—This term is to be used only when the precise seat of the inflammation has not been ascertained by post-mortem examination.

60. Meningitis. Definition : Inflammation of the membranes of the brain.

1. Inflammation of the dura mater.

Note.—This form of inflammation is almost invariably the result of injury or disease of the bones of the skull; in such cases, the injury or disease by which it is caused ought to be specified.

- 2. Infiammation of the pia mater and arachnoid.
- (49¹.) 3. Tubercular meningitis. Synonym, Acute hydrocephalus.

(8.) Cerebro-spinal fever.

- 61. Inflammation of the brain. *Definition*: Inflammation of the brain substance, with or without implication of the membranes, usually partial, and in many cases dependent on local injury, or foreign deposit.
- 62. Red softening (of the brain).
- 63. Yellow softening (of the brain).
- 64. Abscess (of the brain).
- 65. Apoplexy.

Varieties :

- a. Congestive.
- b. Sanguineous. Synonym, Cerebral hæmorrhage.
- 66. Sunstroke.
- 67. Chronic hydrocephalus.
- 68. Hypertrophy (of the brain).
- 69. Atrophy (of the brain). Definition : Diminution of brain substance without induration or softening.

syphili-

IATIN EQ. 70. Cerebrum fluidum albens. *Idem valet* Mollities atrophica FRENCH Ramollissement blanc GERMAN Weisse Gehirnerweichung ITALIAN Rammollimento bianco. Sin. Atrofico

Morbus syphiliticus

Carcinoma

71. Tumor fibrosus

72. Tumor osseus

Tubercula deposita

a. Tubercula miliaria sive granulosa

b. Tubercula flava

73. Morbus parasiticus

73* Deformitates ingenitæ

74. Morbi arteriarum cerebri

> a. Degeneratio adiposa et calcarea. *Idem valent* Atheroma, Conversio in calcem

b. Aneurysma
 c. Coagula impacta

1. Thrombosis

2. Embolus

Cancer Tumeur fibreuse

Maladie

tique

Tumeur osseuse

Dépôt tuberculeux

Miliaire, Granulation tuberculeuse

Tubercule jaune

Maladie parasitaire

Vices de conformation

Maladies des artères cérébrales Dégénérescence graisseuse et calcaire. Syn. Athérome, Össification

Anévrysme Impaction de caillots Thrombose Embolie, Syphilitische Affection Krebs. Syn. Cancer

Fibroidgeschwulst Knochenge-

schwulst Tuberculöse

> Ablagerung Miliär- oder granulärer Tuberkel

Gelber Tuberkel

Parasitische Krankheit

Missbildungen

Krankheiten der Gehirnarterien Fettige und

> kalkförmige Entartung. Syn. Atheroma, Verknöcherung

Aneurysma Verstopfung durch Gerinnsel Thrombose Embolie Malattia sifilitica

Cancro

Tumore fibrose

Tumore osseo

Deposito tubercolare Tubercolo miliare

Tubercolo giallo

Malattia parasitica

Vizi di conformazione

Malattie delle arterie cerebrali

> Degenerazione (grassosa e calcarea). Sin. Ateroma, Ossificazione Aneurisma Coagoli

Trombo Emboli

MORBI MEDULLÆ ET MEMBRANARUM IN SPINA.

75. Inflammatio

Inflammation

Entzündung

Infiammazione

V.—a. Meningitis spinalis Méningite spinale

Entzündung der Häute. Syn. Meningitis spinalis Meningitide spinale 70. White softening (of the brain). Synonym, Atrophic softening.

Note.—This form of disease is the result of imperfect nutrition, owing to deficient supply of blood, and is in most instances dependent upon mechanical obstruction, or degeneration of the cerebral arteries.

(43¹.) Syphilitic disease.

(441.) Cancer.

71. Fibrous tumour.

72. Osseous tumour.

(49¹.) Tubercular deposit.

a. Miliary or granular tubercle.

Note .- To be referred to tubercular meningitis.

b. Yellow tubercle.

73. Parasitic disease.

Return cases of this class according to the list at p. 233. (Nos. 14, 22.)

73*. Malformations.

Return such cases here according to the list at pp. 237, 245.

74. Diseases of the cerebral arteries.

a. Fatty and Calcareous degeneration. Synonyms, Atheroma, Ossification.

b. Aneurism.

- c. Impaction of coagula.
 - 1. Thrombosis (Local coagulation).
 - 2. Embolism (Coagula conveyed from a distance).

DISEASES OF THE SPINAL CORD AND ITS MEMBRANES.

75. Inflammation.

Note.—This term is to be used only when the precise seat of the inflammation has not been ascertained by post-mortem examination.

Varieties :

a. Spinal meningitis. Definition: Inflammation of the membranes of the spinal cord.

35

LATIN EQ.	FRENCH	GERMAN	ITALIAN
V.—b. Myelitis	Myélito	Entzündung des Marks. Syn. Myelitis	Mielitide
76. Hæmorrhagia spi- nalis. <i>Idem va- let</i> Apoplexia spinalis	Hémorrhagie. <i>Syn.</i> Apoplexie de la moelle	Haemorrhagie	Emorragia (spinale)
77. Atrophia spinalis. <i>Idem valet</i> Tabes dorsualis	Atrophie. Syn. Tabes dorsalis	Atrophie. Syn. Tabes dorsalis	Atrofia
78. Medulla fluida albens	Ramollissement blanc	Weisse Erwei- chung	Rammollimento bianco
Carcinoma	Cancer	Krebs. Syn. Cancer	Cancro
79. Tumores non malig- ni	Tumeurs non-ma- lignes	Gutartige Ge- schwulste	Tumori non-ma- ligni
80. Deformitates inge- nitæ	Vices de confor- mation	Missbildungen	Vizi di conforma- zione
a. Spina bifida	Spina bifida	Spina bifida	Spina bifida
ting to the list	Morbi Nei	RVORUM.	
81. Inflammatio	Inflammation	Entzündung	Infiammazione
82. Atrophia	Atrophie	Atrophie	Atrofia
Carcinoma	Cancer	Krebs. Syn. Cancer	Cancro
83. Neuroma	Névrome	Neurom	Neuroma
84. Paralysis	Paralysie	Paralyse. Syn. Lähmung	Paralisi
1. Paralysis insanorum. Idem valet Paralysis ex toto	Paralysie des alié- nés. Syn. Para- lysie générale	Allgemeine Läh- mung der Wahn- sinnigen	Paralisi generale de' pazzi
85. 2. Homiplegia	Hémiplégie	Hemiplegie. Syn. Halbseitige Lähmung	Emiplegia
86. 3. Paraplegia	Paraplégie	Paraplegie	Paraplegia
87. 4. Ataxia motus	Ataxie locomotrice	Ataxie locomotrice	Atassia locomotrice
5. Atrophia musculorum ingravescens	Atrophie musculaire progressive	Progressive Muskel- atrophie	Atrofia muscolare progressiva
88. 6. Paralysis infantilis	Paralysie de l'en- fance	Paralysis infantilis	Paralisi infantile
89. 7. Paralysis ex parte	Paralysie locale	Oertliche Läh- mung	Paralisi locale

36

- b. Myelitis. Definition : Inflammation of the substance of the spinal cord.
- Hæmorrhage (Spinal). Synonym, Spinal apoplexy. 76.
- Atrophy (Spinal). Synonym, Tabes dorsalis. 77.
- White softening (of the Spinal cord). 78.

(441.) Cancer.

- 79. Non-malignant tumours. Return such tumours here according to the list at p. 19. 80.
- Malformations.

Return such cases here according to the list at p. 243.

a. Spina bifida.

DISEASES OF THE NERVES.

- Inflammation. 81.
- 82. Atrophy.

(44¹.) Cancer.

- 83. Neuroma. Definition: A fibrous tumour, of innocent nature, growing on or between the fasciculi of a nerve.
- 84. *Paralysis.
- 1. Paralysis of the insane. (108.)Synonym, General paralysis.
- 2. *Hemiplegia. 85.
- 3. *Paraplegia. 86.
- 87. 4. *Locomotor ataxy.
- 5. Progressive muscular atrophy. (797.)
- 6. *Infantile paralysis. 88.
- 7. *Local paralysis. 89.

* When the cause of this affection has been ascertained, the case should be returned under the head of the primary disease, the secondary affection being also specified.

LATIN EQ.

a. Paralysis faciei

b. Paralysis notariorum

- 8. Paralysis diphtherica
- 9. Paralysis ex plumbo 10. Paralysis ex lathyro
- Crampe des écrivains Paralysie diphthérique Paralysie saturnine

FRENCH

Paralysie de la face

Paralysie causée par le Lathyrus, ou pois carré GERMAN Lähmung des Facialis Schreibekrampf

Diphtheritische Lähmung Bleilähmung Lähmung durch Lathyrus

ITALIAN Paralisi faciale

Crampo degli scrivani Paralisi difteritica

Paralisi litargirosa Paralisi da lathyrus

VITIA NERVORUM APPARATUS NATURALIUM ACTIONUM.

38

90. Tetanus

91. Hydrophobia

- 92. Membrorum distentio infantilis
- 93. Epilepsia
 - a. Vertigo epileptica. Idem valet Malum minus
- 94. Membrorum distentio
- 95. Spasmus musculorum
- °6. Laryngismus stridulus. Idem valent Spasmus glottidis, Angina spastica, Clangor infantium
- 97. Paralysis agitans

Tremor ex hydrargyro 98. Chorea

- a. Aeuta b. Longa 99. Hysteria 100. Catalepsis Defectio animæ 101. Neuralgia
 - a. V.-Neuralgia faciei

Tétanos

Hydrophobie

Convulsions de l'enfance Épilepsie

> Vertigeépileptique. Syn. Petit mal

Convulsions. Eclampsie

Spasme

Spasme delaglotte

Paralysie tremblante *Tremblement mercuriel* Chorée

Aiguë Chronique Hystérie Catalepsie *Syncope* Névralgie

Faciale

Tetanus. Syn. Starrkrampf Hundswuth. Syn. Wasserscheu Kinderkrämpfe

Epilepsie. Syn. FallendeKrankheit Epileptischer Schwindel

Convulsionen

Krampf

Millarsches Asthma. Syn. Krampf der Glottis, Spasmus glottidis

Paralysis agitans

Quecksilberzittern Veitztanz. Syn. Chorea Acuter Chronischer

Hysterie Catalepsie Syncope Neuralgie

Gesichts-

Idrofobia

Tetano

Convulsioni de' bambini Epilessia

Vertigine epilettica

Convulsioni

Spasmo

Spasmo della glottide

Paralisi tremula

Tremito riale Corea

Acuta

Cronica

Isterismo

Sincope

Neuralgia

Faciale

Catalepsia

mercu-

- a. Facial paralysis.
- b. Scrivener's palsy.
- (19^a.) 8. *Diphtheritic paralysis.
- (908^b.) 9. Lead palsy.
- (966^{al}.) 10. Paralysis from Lathyrus.

FUNCTIONAL DISEASES OF THE NERVOUS SYSTEM.

- 90. Tetanus.
- 91. Hydrophobia.
- 92. Infantile convulsions.
- 93. Epilepsy.

a. Epileptic vertigo. Synonym, Petit mal.

94. *Convulsions.

95. Spasm of muscle.

- 96. Laryngismus stridulus. Synonyms, Spasm of the glottis, Spasmodic croup, Child-crowing.
- 97. Shaking palsy.

(907^a.) Mercurial tremor.

98. Chorea. Synonym, St. Vitus's dance.

- a. Acute.b. Chronic.
- 99. Hysteria.
- 100. Catalepsy.
- (243.) Syncope.
- 101. Neuralgia.

Principal Varieties : a. Facial. Synonym, Tic douloureux.

^{*} When the cause of this affection has been ascertained, the case should be returned under the head of the primary disease, the secondary affection being also specified.

LATIN EQ.	FRENCH	GERMAN	ITALIAN
b. V.–Neuralgia frontis. Idem valet Hemicra- nium	Frontale. Syn. Migraine	Supraorbital- Neuralgie, Syn. Halbseitiges Kopfweh	Sopraorbitale
c. VIschias	Sciatique	Ischias	Sciatica
d. Pleurodynia	Pleurodynie	Pleurodynie	Pleurodinia
e. Cicatrix membri trun- cati irritabilis	Moignon irritable	Abnorme Reizbar- keit des Stumpfs	Moncherino irrita- bile
102. Hyperæsthesia	Hyperesthésie	Hyperaesthesie	Iperestesia
103. Anæsthesia	Anesthésie	Anaesthesie	Ancstesia
Delirium alcoholi- cum	Delirium tremens	Delirium tremens. Syn. Säufer- wahnsinn	Delirium tremens
104. Hypochondriasis	Hypochondrie	Hypochondrie	Ipocondriasi

AFFECTUS MENTIS.

105. Mania 2	Manie	Mania. Syn. Tob- sucht	Pazzia
a. Mania acuta	Manie aiguë	Acute	Acuta
b. Mania longa	Manie chronique	Chronische	Cronica
106. Melancholia	Mélancholie	Melancholie	Malinconia

107. Dementia

Démence

Aiguë

Chronique

Verrücktheit

Demenza

Acute Chronische

Allgemeine Lähmung der Wahnsinnigen

Idiotismus (angeborener) Blödsinn (angeborener) Acuta Cronica

Paralisi generale de' pazzi

Idiotismo (innato)

Imbecillità (innata)

IOI. Dementia

a. Dementia acuta b. Dementia longa

108. Paralysis insanorum. *Idem valet* Paralysis ex toto

109. Amentia(ingenita)

110. Insipientia (ingenita) Paralysie des aliénés. Syn. Paralysie géné-

rale Idiotisme

Imbécillité

40

b. Brow ague. Synonym, Hemicrania.

- c. Sciatica.
- d. Pleurodynia.
- e. Irritable Stump.
- 102. *Hyperæsthesia.

103. *Anæsthesia.

(938^a). Delirium tremens.

104. Hypochondriasis.—*Definition*: Some disturbance of the bodily health, attended with exaggerated ideas or depressed feelings, but without actual disorder of the intellect.

DISORDERS OF THE INTELLECT.

- 105. Mania.—Definition: Disorder of the intellect, with excitement.
 - a. Acute Mania.
 - b. Chronic Mania.
- 106. Melancholia.—Definition: Disorder of the intellect, with depression, often with suicidal tendency.

Note.—Cases of so-called monomania are to be classed under chronic mania or melancholia, according to their character.

- Dementia. Definition: Disorder of the intellect characterised by loss or feebleness of the mental faculties.
 - a. Acute dementia.
 - b. Chronic dementia.
- 108. Paralysis of the insane. Syn. General paralysis.
- 109. Idiotcy. (Congenital.)
- 110. Imbecility. (Congenital.)

* When the cause of this affection has been ascertained, the case should be returned under the head of the primary disease, the secondary affection being also specified.

MORBI OCULORUM.

MORBI CONJUNCTIVÆ.

			and the street of the	
	LATIN EQ.	FRENCH	GERMAN	ITALIAN
111.	Inflammatio con-	Conjonctivite	Entzündung der	Congiuntivitide
	junctivæ. Idem		Bindehaut.	CO (100
	valet Ophthal-		Syn. Augenent-	(ABRAY IN
	mia	0.1.1.1.1	zündung	
112.	Ophthalmia cum	Ophthalmie ca-	Catarrhalische	Oftalmia catarrale
	catarrho	tarrhale	Augenentzün- dung	
112	Onhthalmia nus-	Ophthalmie pu-	Pustulöse Augen-	Oftalmianustulos
110.	Ophthalmia pus- tulosa	stuleuse	entzündung	Oftalmiapustulosa
114.	Ophthalmia puru-	Ophthalmie puru-	Purulente Augen-	Oftalmia puru-
	lenta	lente	entzündung	lenta
115.	Ophthalmia infan-	Ophthalmie puru-	Purulente Augen-	Oftalmia puru-
	tium purulenta.	lente des nou-	entzündung	lenta ne' bam-
	Idem valet Oph-	veaux-nés	der Neugebore-	bini
	thalmia recens		nen	
	natorum	0.1.1.1.	0 1 1. 1	00.1.
	Ophthalmia stru-	Ophthalmie scro- fuleuse	Scrophulöse Au-	Oftalmia scrofo- losa
	mosa		genentzündung	
116.	Ophthalmia exan-	Ophthalmie ex-	Exanthematische	Oftalmia esante-
	thematica	anthémateuse	Augenentzün- dung	matica
117	Ophthalmia ma	Ophthalmie blen-	Gonorrhoische	Oftalmia gonor-
117.	Ophthalmia go- norrhoïca	norrhagique	Augenentzün-]	Oftalmia gonor- roica
	normorea		dung	
118.	Lippitudo	Ophthalmie chro-	Chronische Au-	Oftalmia cronica
	Adda 1090.9ml ou	nique	genentzündung	
119.	Ædema sub con-	Ædème sous-con-	Chemosis	Edema del tessuto
	junctiva. Idem	jonctivale. Syn.		subcongiuntivo.
	valet Chemosis	Chemosis	and and the same	Sin. Chemosi
	Pinguecula	Pinguecula	Pinguecula	Pinguecula
121.	Unguis	Ptérygion	Pterygium. Syn. Flügelfell	Terigio
122.	Tumor adiposus	Tumeur grais-	Fettgeschwulst	Tumore grasso
		seuse		and the second second
123.	Morbus parasiticus	Maladie parasi-	Parasitische	Malattia parasi-
		taire	Krankheit	tica
101	M 1	(T) 1. (1.1	35 . 11. 1	Marchine materill
124.	Maculæ metallicæ	Taches métal-	Metallische Flecken	Macchie metalli- che
	in conjunctiva 7. Ex argenti nitrate	liques Nitrate d'argent	Von Höllenstein	Da nitrato d' argen-
	. DA argenti intrate	intrate d'argentj	ton Honenstein	to
ł	5. Ex plumbo	Plomb	Von Blei	Da piombo '

DISEASES OF THE EYE.

Register the diseases printed here in *Italics*, not under this heading, but at the place referred to in each instance by number.

DISEASES OF THE CONJUNCTIVA

- 111. Conjunctivitis. Synonym, Ophthalmia.
- 112. Catarrhal ophthalmia.
- 113. Pustular ophthalmia.
- 114. Purulent ophthalmia.
- 115. Purulent ophthalmia of infants. Synonym, Ophthalmia neonatorum.
- (49¹.) Scrofulous ophthalmia. Synonym, Strumous ophthalmia.
- 116. Exanthematous ophthalmia.
- 117. Gonorrhœal ophthalmia.
- 118. Chronic ophthalmia.
- 119 Edema of the sub-conjunctival tissue. Synonym, Chemosis.
- 120. Pinguecula.
- 121. Pterygium.
- 122. Fatty tumour.
- 123. Parasitic disease.

Return cases of this class according to the list at p. 233. (No. 6.)

- 124. Metallic stains.
 - a. From nitrate of silver.
 - b. From lead.

MORBI CORNEÆ.

LATIN EQ.

125. Keratitis

- 126. Keratitis interior longa
- 127. Keratitis suppurans. Idem valet Onyx
- 128. Ulcus
- 129. Cornea opaca. Idem valet Albugo
- 130. Cornea cacuminata
- 131. Arcus senilis
- 132. Uva
- 133. Morbus parasiticus cavi citerioris

Kératite chronique interstitielle Kératite suppurée

FRENCH

Kératite

Kératite ulcéreuse Opacité de la cornée

Conicité de la cornée Arc-sénile Staphylome Maladie parasitaire de la chambre antérieure

Hornhautentzündung Chronische Hornhautentzündung Hornhautentzündung mit Eiterung Geschwür Trübung. Syn. Leucom

GERMAN

Conische Hornhaut Arcus senilis Staphyloma Parasitische Krankheit in der vorderen Kammer Cheratitide

Cheratitide cronica interstiziale

ITALIAN

Cheratitide con suppurazione

Ulcera Leucoma

Cornea conica

Arco senile Stafiloma Malattia parasitica nella camera anteriore

MORBI SCLEROTICÆ.

134. Sclerotitis 135. Uva Sclérotite Staphylome Sclerotitis Staphylom Sclerotitide Stafiloma

MORBI IRIDIS.

- 136. Iritis137. Iritis ex vulnere
- 138. Iritis rheumatica
- 139. Iritis arthritica Iritis syphilitica

Iritis strumosa 140. Iritis gonorrhoïca

- 141. Consequentia ex iritide
- 142. Deformitates ingenitæ

Iritis Iritis traumatique Iritis rhumatismal Iritis arthritique Iritis syphilitique

Iritis scrofuleux Iritis blennorrhagique Suites d'iritis

Vices de conformation Iritis Traumatische Iritis Rheumatische Iritis Gichtische Iritis Syphilitische Iritis Scrophulöse Iritis Gonorrhoische Iritis Folgen der Iritis Missbildungen Iritide Iritide traumatica

Iritide reumatica

Iritide artritica Iritide sifilitica

Iritide scrofolosa Iritide gonorroica

Conseguenze dell' iritide Vizi di conformazione

DISEASES OF THE EYE.

DISEASES OF THE CORNEA.

- 125. Keratitis.
- 126. Chronic interstitial keratitis.
- 127. Keratitis with suppuration. Synonym, Onyx.
- 128. Ulcer.
- 129. Opacity. Synonym, Leucoma.
- 130. Conical cornea.
- 131. Arcus senilis.
- 132. Staphyloma.
- 133. Parasitic disease in the anterior chamber. Return cases of this class according to the list at p. 232. (Nos. 6, 14.)

DISEASES OF THE SCLEROTIC.

- 134. Sclerotitis.
- 135. Staphyloma.

DISEASES OF THE IRIS.

- 136. Iritis.
- 137. Traumatic iritis.
- 138. Rheumatic iritis.
- 139. Arthritic iritis.
- (43¹.) Syphilitic iritis.
- (49¹.) Scrofulous iritis.140. Gonorrhœal iritis.
- 141. Sequelæ of iritis.
- 142. Malformations.

Return such cases here according to the lists at p. 241.

MORBI CHOROIDIS ET RETINÆ.

German

ITALIAN

FRENCH

LATIN EQ.

143. Choroiditis	Choroïdite	Choroiditis	Coroiditide
144. Inflammatio retinæ	Retinite	Retinitis	Retinitide
145. Apoplexia choroi- dea	Apoplexie cho- roïdeuse	Apoplexie der Choroidea	Apoplessia coroi- dea
146. Amaurosis	Amaurose	Amaurosis. Syn. Schwarzer Staar	Amaurosi
147. Visus deterior	Vue affaiblie	Geschwächtes Sehvermögen. Syn. Amblyo- pie	Vista indebolita
148. Muscæ volitantes	Mouches volantes	Muscae volitantes	Mosche volanti
149. Albitudo	Albinisme	Albinismus	Albinisimo
ber,	Morbi Corport	s Vitrei.	
150. Synchysis	Synchysis	Glaskörperver- flüssigung. Syn. Synchyse	Sinchisi
151. Deposita morbida varia	Dépôts morbides variés	Krankhafte Ab- lagerungen	Depositi morbos vari
	MORBI LENTIS C.	APSULÆQUE.	
152. Suffusio	Cataracte	Staar	Cateratta
a. Dura	Dure	Harter	Dura
b. Mollis	Molle	Weicher	Molle
c. Liquida	Fluide	Flüssiger	Liquida
153. Morbus parasiticus	Maladie parasi- taire	Parasitische Krankheit	Malattia parasi- tica
154. Deformitates in- genitæ	Vices de confor- mation	Missbildungen	Vizi di conforma- zione
a. Suffusio ingenita	Cataracte congéni- tale	Angeborener Staar	Cateratta innata
155. Suffusio ex vulnere	Cataracte trau- matique	Traumatischer Staar	Cateratta trauma- tica
	AFFECTUS OCULI	UNIVERSI.	
156. Glaucoma	Glaucome	Glaucom	Glaucoma
157. Hydrophthalmia	Hydrophthalmie	Augenwasser- sucht	Idroftalmia

DISEASES OF THE EYE.

DISEASES OF THE CHOROID AND RETINA.

- 143. Choroiditis.
- 144. Retinitis.
- 145. Choroidal apoplexy.
- 146. Amaurosis.
- 147. Impaired vision.
- 148. Muscæ volitantes.
- 149. Albinism.

DISEASES OF THE VITREOUS BODY.

- 150. Synchysis.
- 151. Various morbid deposits.

DISEASES OF THE LENS AND ITS CAPSULE.

152. Cataract.

Varieties :

- a. Hard.
- b. Soft.
- c. Fluid.

153. Parasitic disease.

Return cases of this class according to the list at p. 233. (Nos. 6, 26.)

154. Malformations.

Return such cases here according to the list at p. 245.

a. Congenital cataract.

155. Traumatic cataract.

GENERAL AFFECTIONS OF THE EYE.

- 156. Glaucoma.
- 157. Hydrophthalmia.

-invous struint

	48		
LATIN EQ.	FRENCH	German	ITALIAN
Carcinoma	Cancer	Krebs	Cancro
Struma interior	Scrofule du globe de l'æil	Scrophulöse Ab- lagerung im Augapfel	Deposito scrofo- loso all'interno del globo dell' occhio
158. Oculus funditus injuriâ convul- sus	Totale désorgani- sation de l'œil, suite de blessure	Gänzliche Zer- störung des Auges durch Verletzung	Distruzione intera dell'occhio da lesioni
158*. Deformitates ingenitæ	Vices de confor- mation	Missbildungen	Vizi di conforma- zione
	DEFECTIONES VA	RIÆ VISUS.	
159. Visus brevior	Myopie	Kurzsichtigkeit	Miopia
160. Visus longior	Presbytie	Fernsichtigkeit	Presbiopia
161. Falsa colorum cognitio. Idem valet Colores in- discreti	Dyschromatopsie	Farbenblindheit	Capacità man- cante di distin- guere colori
162. Hemeralopia	Héméralopie	Hemeralopie	Emeralopia
163. Nyctalopia	Nyctalopie	Nyctalopie	Nittalopia
164. Astigmatismus	Astigmatisme	Astigmatismus	Astigmatismo
	ORBI LACRYMARU	M APPARATUS.	Virginia terre-
165. Lacrymarum cur- sus interclusus	Tumeur lacrymale	Verstopfung des Thränenkanals	Ostruzione lagri- male
166. Abscessus et fis- tula	Abcès et fistule	Abscess und Fi- stel	Ascesso e fistola
167. Dacryolithi	Dacryolithe	Thränenstein	Dacriolite
168. Morbi glandulæ lacrymarum et ductuum ejus	Maladies de la glande et des voies lacry- males	Krankheiten der Thränendrüse und ihrer Gänge	Malattie della glandula lagri- male e suoi condotti
	Morbi Palpe	BRARUM.	
169. Inflammatio	Inflammation	Entzündung	Infiammazione
170. Hordeolus	Orgéolet	Gerstenkorn	Orzajolo
171. Abscessus glandu- larum Meibomia- narum	Abcès des glandes de Meibomius	Abscess der Mei- bomschen Drüsen	Ascesso nelle glandule Mei- bomiane
172. Epicanthis	Epicanthis	Epicanthis	Epicante

172. Epicanthis 173. Entropion

174. Ectropion

Ectropion

Entropion

Epicanthis Entropium

Ectropium

Epicante Sin. Entropio. Volgo Ectropio. Rivolgo Sin.

- (441.) Cancer.
- (49¹.) Scrofulous deposit within the eyeball.
- 158. Total disorganisation of the eye from injury.
- 158*. Malformations.

Return such cases here according to the list at pp. 237, 243.

VARIOUS DEFECTS OF SIGHT.

- 159. Short sight.
- 160. Long sight.
- 161. Faulty perception of colours. Synonym, Colour blindness.
- 162. Hemeralopia.
- 163. Nyctalopia.
- 164. Astigmatism.

DISEASES OF THE LACHRYMAL APPARATUS.

- 165. Lachrymal obstruction.
- 166. Abscess and fistula.
- 167. Dacryolith.
- 168. Diseases of the lachrymal gland and its ducts.

DISEASES OF THE EYELIDS.

E

- 169. Inflammation.
- 170. Hordeolum.
- 171. Abscess in the Meibomian glands.
- 172. Epicanthis.
- 173. Entropium.
- 174. Ectropium.

	Lawren Fo	FRENCH	German	ITALIAN
175	LATIN Eq. Trichiasis	Trichiasis	Trichiasis	Trichiasi
	Madarosis. Idem	Madarosis	Madarosis. Syn.	Madarosi
110.	valet Defluxio	madual 0515	Verlust der Au-	and the test
	ciliorum		genwimpern	the states and
177.	Ophthalmia tarsi	Inflammation des	Tarsalentzündung der Augenlider	Oftalmia tarsale
178	Blanharosnasmus	cartilages tarses Blépharospasme	Augenlider-	Blefarospasmo
110.	Blepharospasmus	Diepnarospasnie	krampf	Dietarospasmo
	Carcinoma	Cancer	Cancer	Cancro
179.	Cystis palpebra- rum	Kyste des pau- pières	Cyste der Augen- lider	Ciste delle pal- pebre
	Phthiriasis	Phthiriase	Phthiriasis	Ftiriasi
179*	. Deformitates	Vices de confor-	Missbildungen	Vizi di conforma-
	ingenitæ	mation	Green and the store of	zione
			a share guard	A DAY
	Morbi	PARTIUM INTRA	ORBITAS SITARUM.	and the second
180.	Abscessus orbitæ	Abcès	Abscess in der Augenhöhle	Ascesso nell' or- bita
181.	Strabismus	Strabisme	Strabismus.	Strabismo
			Syn. Schielen	163.
182.	Procidentia oculi.	Exophthalmie	Exophthalmus	Prottosi
	Idem valet Pro- ptosis			
	Bronchocele ex-	Goître exophthal-	Klotzaugenkropf	Broncocele eso/-
	ophthalmica	mique		talmica
	Aneurysma orbitæ	Anévrisme	Aneurysma in der	Aneurisma orbi-
	C	0	Augenhöhle	tale Cancro
100	Carcinoma	Cancer	Cancer Cutantino Co	
100.	Tumores non ma- ligni	Tumeurs non ma- lignes	Gutartige Ge- schwülste	Tumori non ma- ligni
	the directs.			
184.	Morbus parasiticus	Maladie parasi-	Parasitische	Malattia parasi-
	orbitæ	taire	Krankheit in	tica nell'orbita
10-	Affectus nervorum	Affection des nerfs	der Augenhöhle Affectionen der	Malattie de' nervi
100.	orbitæ	de l'orbite	Augennerven	dell' orbita
				1005
		A Summariles (in an	a net manage
		MODDI	TIDIS	KI
		MORBI A		
		MORBI AUR		
186.	Deposita ex poda-	Dépôts goutteux	Gichtische und	Depositi artritic

grâ et aliis morbis 187. Hæmatoma auris I'oreille I'or

dell

DISEASES OF THE EYE AND EAR.

- 175. Trichiasis.
- 176. Madarosis. Synonym, Loss of the eyelashes.
- 177. Tarsal ophthalmia.
- 178. Blepharospasmus.
- (441.) Cancer.
- 179. Cyst of the lids.
- (895.) Phthiriasis.
- 179*. Malformations.

Return such cases here according to the list at p. 237.

DISEASES WITHIN THE ORBITS.

- 180. Abscess in the orbit.
- 181. Strabismus.
- 182. Protrusion of the eyeball. Synonym, Proptosis.

(282.) Exophthalmic bronchocele.

(250.) Orbital aneurism.

- (44¹.) Cancer.
- 183. Non-malignant tumours.

Return such tumours here according to the list at p. 19.

184. Parasitic disease.

Return cases of this class according to the list at p. 233. (Nos. 14, 22.)

185. Affections of the orbital nerves.

(Injuries of the Eye are given at p. 193, and Operations on the Eye at p. 215.)

DISEASES OF THE EAR.

Register the diseases printed here in *Italics*, not under this heading, but at the place referred to in each instance by number.

DISEASES OF THE AURICLE.

186. Gouty and other deposits.

187. Hæmatoma auris.

LATIN EQ. Carcinoma

188. Tumores non maligni Affectus cutis

189. Deformitates ingenitæ Injuriæ

190. Inflammatio a. Acuta b. Longa

191. Abscessus 192. Sordium coitus

- 193. Polypus
- 194. Tumor sebaceus. *Idem valet* Tumor molluscus
- 195. Tumor osseus. *Idem valet* Exostosis

195*. Deformitates ingenitæ Corpora adventitia

196. Inflammatio
197. Exulceratio
198. Membrana perforata *Injuriæ*

199. Obstructio

- 200. Morbi membranæ mucosæ
- 201. Morbi ossiculorum
- 202. Morbi cellarum mastoidearum

FRENCH Cancer Tumeurs non malignes Affections cutanées Vices de conformation Blessures

MORBI FORAMINIS AURIS.

Inflammation Aiguë Chronique Abcès Accumulation de cérumen Polype Tumeur sébacée

Tumeur osseuse. Syn. Exostose

Vices de conformation Corps étrangers

Blessures

Obstruction

Entzündung Acute Chronische

GERMAN

Gutartige Ge-

Hautaffectionen

schwülste

Missbildungen

Verletzungen

Cancer

Abscess Wachsansammlung Polyp Talgdrüsengeschwulst

Knochengeschwulst. *Syn.* Exostose Missbildungen

Fremde Körper

MORBI MEMBRANÆ TYMPANI.

Inflammation Entzündung Ulcération Verschwärung Perforation Durchbohrung

Verletzungen

MORBUS TUBI EUSTACHIANI.

Verstopfung

MORBI TYMPANI.

Krankheiten der Malattie della Maladies de la Schleimhaut membrana membrane mumucosa queuse Krankheiten der Malattie deg Maladies des os-Gehörknöchelselets ossetti chen dell Krankheiten der Malattie Maladies des celcellette mastoi Cellulae mastoilules mastoïdeae dee diennes

ITALIAN Cancro Tumori non maligni Malattie cutanee

Vizi di configurazione Lesioni

Infiammazione Acuta Cronica

Ascesso Accumulamento del cerume Polipo Tumore sebace Sin. Moliusco

Tumore osseo. Sin. Esostosi

Vizi di conformazione Corpi stranieri

Inflammazione Ulcerazione Perforamento

Lesioni

Ostruzione

(441)	Cancer.
188.	Non-malignant tumours.
	Return such tumourshere according to list, p.19.
(827, 8	c.) Cutaneous affections.
189.	Malformations.
100.	Return such cases here according to the list at
	p. 237.
(1012.) Injuries.
	DISEASES OF THE EXTERNAL MEATUS.
190.	Inflammation.
	a. Acute.
	b. Chronic.
191.	
192.	Accumulation of wax.
103	Polynus
193. 194.	Polypus. Sebaceous tumour. Suponum, Molluscous tumour.
193. 194.	Polypus. Sebaceous tumour. Synonym, Molluscous tumour.
194.	Sebaceous tumour. Synonym, Molluscous tumour.
194. 195.	Sebaceous tumour. Synonym, Molluscous tumour.
194. 195.	Sebaceous tumour. Synonym, Molluscous tumour. Osseous tumour of bone. Synonym, Exostosis. Malformations. Return such cases here according to the list at
194. 195. 195*.	Sebaceous tumour. Synonym, Molluscous tumour. Osseous tumour of bone. Synonym, Exostosis. Malformations. Return such cases here according to the list at p. 237.
194. 195. 195*.	Sebaceous tumour. Synonym, Molluscous tumour. Osseous tumour of bone. Synonym, Exostosis. Malformations. Return such cases here according to the list at
194. 195. 195*.	Sebaceous tumour. Synonym, Molluscous tumour. Osseous tumour of bone. Synonym, Exostosis. Malformations. Return such cases here according to the list at p. 237.
194. 195. 195*.	Sebaceous tumour. Synonym, Molluscous tumour. Osseous tumour of bone. Synonym, Exostosis. Malformations. Return such cases here according to the list at p. 237. Foreign bodies.
194. 195. 195*. (1014.	Sebaceous tumour. Synonym, Molluscous tumour. Osseous tumour of bone. Synonym, Exostosis. Malformations. Return such cases here according to the list at p. 237. Foreign bodies. DISEASES OF THE MEMBRANA TYMPANI.
194. 195. 195*. (1014. 196.	Sebaceous tumour. Synonym, Molluscous tumour. Osseous tumour of bone. Synonym, Exostosis. Malformations. Return such cases here according to the list at p. 237. Foreign bodies. DISEASES OF THE MEMBRANA TYMPANI. Inflammation.
194. 195. 195*. (1014. 196.	Sebaceous tumour. Synonym, Molluscous tumour. Osseous tumour of bone. Synonym, Exostosis. Malformations. Return such cases here according to the list at p. 237. Foreign bodies. DISEASES OF THE MEMBRANA TYMPANI.

(1012.) Injuries.

DISEASE OF THE EUSTACHIAN TUBE. 199. Obstruction.

DISEASES OF THE TYMPANUM.

200. Disease of the mucous membrane.

201. ", " ossicles.

202. ,, ,, mastoid cells.

205", "Del

MORBI AURIS INTERIORIS.

LATIN EQ.

203. Morbus inhærens

- 204. Ossis petrosi necrosis
- 205. Surditas a. Naturalium actionum sive nervorum vitio b. Ex morbo c. Mutorum

Carcinoma

FRENCH Maladies organiques Nécrose du rocher

Surdité Fonctionnelle 011 nerveuse

Suite de maladie Surdi-mutité Cancer

Vices de confor-

mation

Hypertrophie

GERMAN Organische Krankheiten Necrose des Felsenbeins Taubheit

Functionelle oder nervöse

Von Krankheit Taubstummheit Krebs

Missbildungen

Hypertrophie

Malattie organiche Necrosi dell' osso petroso Sordità Nervosa

ITALIAN

Da malattia Sordo-mutezza Cancro

Vizi di conforma-

Sin.

zione

205*. Deformitates ingenitæ

206. Hypertrophia

MORBI NASI.

207. Verruca Verrue Warze 208. Cystis sebacea Kyste sébacé Carcinoma cutis Cancer de la peau Lupus Lupus Lupus 209. Ozæna Ozène Ozaena 210. Exulceratio mem-Ulcération de la branæ pituitosæ membrane pituitaire 211. Abscessus septi Abcès de la cloison tum 212. Septum perfora-Perforation de la tum cloison 213. Epistaxis Epistaxis

- 214. Hypertrophia membranæ pituitosæ Carcinoma. Idem valet Polypus malignus
- 215. Polypus nasi a. Glutinosus b. Fibrosus

Nasi et pharyngis

Hypertrophie de la membrane pituitaire . Cancer. Syn. Polype malin

Polype Gélatineux Fibreux Polype naso-pharyngien

Talgeyste Hauthrebs Ulceration der Riechhaut. Syn. Membrana pituitaria Abscess des Sep-Perforation des Septum Nasenbluten. Syn. Epistaxis Hypertrophie der Riechhaut

Krebs

Polyp der Nase Gallertartiger Fibröser Nasenschlund-Polyp

Ipertrofia. Lipoma Verruca Ciste sebacea Cancro della cute Lupus Ozena Ulcerazione della membrana pituitaria Ascesso del setto Perforazione del

setto Epistassi

della Ipertrofia membrana pituitaria Cancro. Sin. Polipo maligno

Polipo del naso Gelatinoso Fibroso

> Polipo naso-faringeo

DISEASES OF THE EAR AND NOSE.

DISEASES OF THE INTERNAL EAR.

203. Organic disease.

204. Necrosis of the petrous bone.

205. Deafness.

Varieties.

a. Functional or nervous.

b. From disease.

c. Deaf-dumbness.

(44¹.) Cancer.

Note.—When any of these affections implicate the brain, carotid artery, or lateral sinus, the fact should be stated.

205*. Malformations.

Return such cases according to the list at p. 237.

DISEASES OF THE NOSE.

Register the diseases printed here in *Italics*, not under this heading, but at the place referred to in each instance by number.

206. Hypertrophy. Synonym, Lipoma.

207. Wart.

208. Sebaceous cyst.

(44¹.) Cancer of the skin.

(46.) Lupus.

209. Ozæna.

210. Ulceration of the pituitary membrane.

211. Abscess of the septum.

212. Perforation of the septum.

213. *Epistaxis.

214. Hypertrophy of the pituitary membrane.

(44¹.) Cancer. Synonym, Malignant polypus.

215. Polypus nasi.

Varieties :

a. Gelatinous.

b. Fibrous.

1. Naso-pharyngeal polypus.

* When the cause of this affection has been ascertained, the case should be returned under the head of the primary disease, the secondary affection being also specified.

LATIN Eq. 216. Tumores septi non maligni

217. Rhinolithi

- 217*. Deformitates ingenitæ Corpora adventitia
- 218. Odoratus perditus vel perversus

FRENCH Tumeurs non malignes de la cloison Calculs des fosses nasales Vices de conformation Corps étrangers

Perte ou perversion de l'odorat GERMAN Gutartige Geschwülste des Septum Rhinolithen. Syn. Nasensteine

Missbildungen

Fremde Körper

Verlust oder Abnormität des Geruchsinns

ITALIAN

Tumori non maligni del setto

Rinoliti

Vizi di conformazione *Corpi stranieri*

Perdita o guasto dell'odorato

Pericarditide

Pericarditide

bercolare

Idropericardio

Vizi di conforma-

Pericardio

rente

Cancro

Ferite

zione

suppurativa

Pericarditide tu-

ade-

MORBI SANGUINIS APPARATUS.

MORBI CORDIS ET MEMBRANARUM EJUS.

MORBI PERICARDII.

219. Pericarditis

- 220. Pericarditis suppurans Pericarditis tuberculosa
- 221. Pericardium adhærens

222. Hydrops

Carcinoma 223. Deformitates ingenitæ

Injuriæ

224. Endocarditis

225. Morbi valvarum

1. Aorticarum 2. Mitralium Péricardite suppurée Péricardite tuberculeuse Péricarde adhérente

Péricardite

Hydropéricarde

Cancer Vices de conformation

Blessures

Endocardite

vules

Aortiques

Mitrales

Maladies des val-

des Herzbeutels Eiterige Pericarditis *Tuberculöse Pericarditis* Verwachsung des Pericardiums

Pericarditis. Syn. Entzündung

Herzwassersucht. Syn. Hydropericardium Krebs

Missbildungen

Verletzungen

MORBI ENDOCARDII.

Endocarditis

Klappenkrank-

Der Aortenklappen

Der Mitralklappen

heiten

Endocarditide

Malattie delle valvole Aortiche Mitrali

DISEASES OF NOSE AND OF CIRCULATORY SYSTEM. 57

216. Non-malignant tumours of the septum.

- 217. Rhinoliths.
- 217*. Malformations.

(1015.) Foreign bodies.

218. *Loss or perversion of the sense of smell.

DISEASES OF THE CIRCULATORY SYSTEM.

Register the diseases printed here in *Italics*, not under this heading, but at the place referred to in each instance by number.

DISEASES OF THE HEART AND ITS MEMBRANES.

DISEASES OF THE PERICARDIUM.

- 219. Pericarditis.
- 220. Suppurative pericarditis. *Definition* : An accumulation of pus in the pericardium.
- (49¹.) Tubercular pericarditis.
- 221. Adherent pericardium. (This term includes partial adhesions and calcareous and ossific deposits.)
- 222. Dropsy.
- (441.) Cancer.
- 223. Malformations.

Return such cases here, according to the list at p. 239.

(1056.) Injuries.

DISEASES OF THE ENDOCARDIUM.

224. Endocarditis.

Note.-In returning such cases, state, if possible, the valve or valves affected.

- 225. Valve-disease.
 - 1. Aortic.
 - 2. Mitral.

Return such cases here according to the list at pp. 237-241.

^{*} When the cause of this affection has been ascertained, the case should be returned under the head of the primary disease, the secondary affection being also specified.

58

GERMAN

rie

klappen Vegetationen

Fibröse Ver-

dickung

Fettige und

tung.

Aneurysma

Ruptur

mündung Missbildungen

kalkige Entar-

Atheroma, Ver-

knöcherung

Zerreissung. Syn.

Einfache Erwei-

terung der Ein-

Stenose. Syn.

Verengerung

Syn.

Der

Der Pulmonalarte-

Tricuspidal-

LATIN EQ.

3. Pulmonalium

4. Trieuspidum

- a. V.-Excrescentia
- b. V.-Crassior habitus et fibrosior
- c. V.-Degeneratio adiposa et calcarea. Idem valent Atheroma, Conversio in calcem
- d. V.-Aneurysma

e. V.-Laceratio

- f. V.-Dilatatio simplex ostiorum
- g. V.-Deformitates ingenitæ Iter sanguinis impeditum
 - Iter sanguinis refluum

226. Coagula cordis fibrinosa

Pulmonaires Tricuspides

FRENCH

- Végétations Épaississement fibroïde Dégénérescence graisseuse ou calcaire. Syn. Athérome, Ossification
- Anévrisme Déchirure
- Dilatation simple
- Vices de conformation Obstruction à la circulation

Regurgitation

Concrétions fibrineuses dans les cavités du cœur

Faserstoffcoagula in den Herzhöhlen

Insufficienz

ITALIAN Polmonali

Tricuspidali

Escrescenze

Ingrossamento fibroide

Degenerazione grassosa e calcarea. Sin. Ateroma, Ossificazione

Aneurisma

Lacerazione

Dilatazione semplice dell' orifizio

Vizi di conformazione Impedimento al

libero flusso del sangue. Sin. Stenosi Insufficienza

Grumi fibrinosi del cuore

MORBI MUSCULORUM CORDIS.

227. Myocarditis 228. Abscessus

229. Hypertrophia a. Lateris sinistri

b. Lateris dextri

230. Dilatatio

a. Lateris sinistri

b. Lateris dextri

231. Atrophia 232. Obesitas

Myocardite Abcès

Hypertrophie

Côté gauche

Côté droit

Côté gauche

Excès de graisse

Côté droit

Atrophie

Dilatation

Myocarditis Abscess

Miocarditide Ascesso

Hypertrophie Der linken Seite

Der rechten Seite

Dilatation Der linken Seite

Der rechten Seite

Atrophie Uebermässige Fettablagerung Ipertrofia Del ventricolo sinistro Del ventricolo destro

Dilatazione Del ventricolo sinistro Del ventricolo destro Atrofia Eccesso di grasso

3. Pulmonic.

4. Tricuspid. Varieties :

- a. Vegetations.
- b. Fibroid thickening.
- c. Fatty and Calcareous degeneration. onyms, Atheroma, Ossification.
- d. Aneurism.

e. Laceration.

f. Simple dilatation of orifice.

g. Malformations.

Return such cases here according to the list at pp. 239, 243.

Obstruction to the circulation and

Regurgitation should be specially noted when they accompany the valve disease.

226. Fibrinous concretions in the cavities of the heart.

Note. Cases are to be returned under this head only when the condition has evidently existed during life, and is believed to have been the cause of death.

DISEASES OF THE MUSCULAR STRUCTURE OF THE

- HEART.
- 227. Myocarditis.
- 228. Abscess.

Note.—Abscess dependent on pyzemia should be referred to that disease.

- 229. Hypertrophy. *a*. Of left side.
 - b. Of right side.
- 230. Dilatation.
 - a. Of left side.
 - b. Of right side.
- 231. Atrophy.
- 232. Excess of fat.

Syn

		00		
	LATIN EQ.	FRENCH	German	ITALIAN
233.	Degeneratio adi- posa	Dégénérescence graisseuse	Fettige Entartung	Degenerazione grassosa
234.	Degeneratio fibro- sa	Dégénérescence fibroïde	FibröseEntartung	Degenerazione fibroide
235.	Aneurysma	Anévrisme	Aneurysma	Aneurisma
236.	Aneurysma acu- tum	Anévrisme aigu	Acutes Aneurys- ma	Aneurisma acuto
	100. 800		in Fasty same Cal	
237.	Diruptio	Rupture	Ruptur. Syn. Zer- reissung	Rottura
	Carcinoma	Cancer	Krebs	Cancro
238.	Morbus parasiticus	Maladie parasi- taire	Parasitische Krankheit	Malattia parasi- tica
239.	Morbus arteriarum coronariarum	Maladies des ar- tères coronaires	Krankheiten der Kranzarterien	Malattie delle ar- terie coronarie
240.	Deformitates in- genitæ	Vices de confor- mation	Missbildungen	Vizi di conforma- zione
241.	Cyanosis	Cyanose	Cyanose. Syn. Blausucht	Cianosi
	Injuriæ	Blessures du cœur	Verletzungen des Herzens	Ferite del cuore
242.	Angina pectoris	Angine de poi- trine	Angina pectoris	Angina pectoris
243.	Defectio animæ	Syncope	Syncope. Syn. Ohnmacht	Sincope
244.	Palpitatio et tu- multus cordis	Palpitations et ir- régularité des battemens du cœur	Herzklopfen und Unregelmässig- keit in der Herzthätigkeit	Palpitazione ed ir- regolarità del cuore

MORBI VASORUM SANGUIFERORUM.

MORBI ARTERIARUM.

245. Arteritis Artérite Entzündung der Arteritide Arterien. Syn. Arteritis 246. Degeneratio, adi-Dégénérescence, Fettige und kalk-Degenerazione, posa et calcarea. förmige Entartgrassosa e calgraisseuse et ung. Syn. A-Idem valent Acarea. Sin. calcaire. Syn. theroma, Ver-knöcherung Ateroma, Ossifitheroma, Conver-Atheroma, Ossio in calcem. sification cazione

Fatty degeneration. 233. Fibroid degeneration. 234. Aneurism. 235. This term has been applied to those Acute aneurism. 236.cases in which blood becomes effused into the substance of the heart owing to inflammatory softening and rupture of the endocardium and muscular tissue. 237. Rupture. Note .- In returning cases of aneurism and rupture, the situation ought to be stated. $(44^{1}.)$ Cancer. Parasitic disease. 238. Return cases of this class according to the list at p. 232 (Nos. 4, 14, 22). Disease of the coronary arteries. 239. Malformations. 240. Return such cases here according to the list at pp. 239, 243, 245. 241. Cyanosis. (1056.)Injuries of the heart. (1058.)242. *Angina pectoris. *Syncope. Synonym, Fainting Fit. 243. *Palpitation and irregularity of the action of the 244. heart. DISEASES OF THE BLOOD-VESSELS. Note .- The vessel affected should in all cases be specified. DISEASES OF THE ARTERIES.

245. Arteritis.

246. Fatty and Calcareous degeneration. Synonyms, Atheroma, Ossification.

^{*} When the cause of this affection has been ascertained, the case should be returned under the head of the primary disease, the secondary affection being also specified.

LATIN Eq. 247. Arteriæ coarctatæ et obliteratæ 248. Arteriæ occlusæ

- a. Ex compressu
 - b. Ex impactis coagulis

Thrombosis Embolus

249. Dilatatio

250. Aneurysma

- a. Fusiforme
- b. Sacculatum
- c. Diffusum

251. Diruptio arteriæ

- a. Ex ipsius vitio
- b. Ex morbo extraneo
- 252. Dirupta ex parte arteria. Idem valet Aneurysma dissecans
- 253. Aneurysma ex vulnere

254. Aneurysma arteriam inter venamque

- 255. Varix aneurysmicus
 - a. Ex vulnere

b. Sponte sua ortus

FRENCH. Rétrécissement ou oblitération Occlusion Par compression

Par impaction de caillots Thrombose Embolie

Dilatation

Anévrisme

Fusiforme Sacciforme

Diffus

Rupture

Par maladie de l'artère Par maladie extérieure à l'artère Anévrisme disséqueux

Anévrisme traumatique Anévrisme artérioso-veineux

Varice anévrismale

> Traumatique Spontanée

GERMAN Verengerung und Obliteration Verschliessung Durch Compression

Durch Gerinnsel

Thrombose Embolie

Erweiterung. Syn. Dilatation

Aneurysma. Syn. Schlagadergeschwulst

Fusiforme

Sacciforme. Syn. Sackartiges Aneurysma Diffusum. Syn. Diffuses Aneurysma

Zerreissung. Syn. Ruptur der Arterie Durch Krankheit der Arterie Durch Krankheit ausserhalb der Arterie Unvollständige

Ruptur. Syn. Aneurysma dissecans

Traumatisches Aneurysma

Aneurysma arterio-venosum

Varix aneurysmaticus

> Traumatischer Spontaner

ITALIAN Ristringimento e obliterazione Chiusura Da compressione

Da otturamento

Trombosi Embolismo

Dilatazione

Aneurisma

Fusiforme

Saccato

Diffuso

Rottura dell' arteria

- Da malattia dell' arteria Da malattia al di
- fuori dell' arteria

Rottura parziale dell'arteria

Aneurisma traumatico

Aneurisma arterio-venoso

Varice aneurismatica

Traumatica Spontanea

- 247. Narrowing and obliteration.
- 248. Occlusion.
 - a. From compression.
 - b. From impaction of coagula.
 - 1. Thrombosis (local coagulation).
 - 2. Embolism (coagula conveyed from a distance).
- 249. Dilatation.
- 250. Aneurism.

In returning such cases, state whether the aneurism be-

- a. Fusiform,
- b. Saccular, or
- c. Diffused (sac formed by the surrounding tissues). Note.—When the aneurism has burst, state the part or viscus into or through which the rupture has taken place.
- 251. Rupture of Artery.
 - a. From disease of artery.
 - b. From disease external to artery.
- 252. Partial rupture of artery. Synonym, Dissecting aneurism.
- 253. Traumatic aneurism.
- 254. Arterio-venous aneurism.
- 255. Aneurismal varix.

Varieties :

- a. Traumatic.
- b. Spontaneous

LATIN EQ.	FRENCH	German.	ITALIAN.
256. Aneurysma vari-	Anévrisme vari-	Varicöses Aneu-	Aneurisma vari-
cosum	queux	rysma	COSO
a. Ex vulnere	Traumatique	Traumatisches	Traumatico
b. Sponte sua ortum	Spontané	Spontanes	Spontaneo
257. Aneurysma cirsoi-	Anévrisme cir-	Aneurysma cir-	Aneurisma cirsoi-
des. Idem valet	soïde	soideum. Syn.	de. Sin. Varice
Varix arteriosus		Arterieller Va-	arteriosa
-ail r munt boy	sus (conguin weave	rix	Transferrer 199
258. Aneurysma ex	Anévrisme par	Anastomosirendes	Aneurisma per
anastomosi 259. Deformitates in-	anastomose Vices de confor-	Aneurysma Missbildungen	anastomosi Vizi di conforma-
genitæ	mation	missonaungen	zione
a. Caput aortæ descen-	Constriction ou oc-	Verengerung und	Ristringimento o
dentis coarctatum vel	clusion de l'aorte descendante	Verschliessung des Anfangs der	chiusura al prin- cipio dell'aorta
· occlusum	uescentante	Aortadescendens	descendente
			TO BERRY .
T. S. S. So mutantia	Plaies des artères	Voulatoungen den	Lesioni delle
Injuriæ in arteriis	I tutes des arteres	Verletzungen der Arterien	arterie
·	Contusion	Quetschung	Contusione
Contusum	Déchirure	Zerreissung	Lacerazione
Laceratio		NEISKEN TO THE .	
a. Vasis universi	De toutes les tu- niques	Des ganzen Gefässes	Dell' intero vaso
b. Tunicæ exterioris	De la tunique ex- tcrne	Der äusseren Haut	Della tonaca ester- na
c. Tunicæ interioris	De la tunique in- terne	Der inneren Haut	Della tonaca inter-
	terne		na
Vulnus	Blessure	Wunde	Ferita
	MORBI VEN	ARUM.	Time and
oco Dilibitia	Phlébite	Phlebitis. Syn.	Flebitide
260. Phlebitis	Incone	Venenentzün-	Fleonide
		dung	
a. Plastica	Adhésive	Adhaesive	Adesiva
b. Suppurans	Suppuration	Eiterige	Suppurativa
261. Phlegmasia dolens	Phlegmasia alba dolens	Phlegmasia dolens	Flemmasia do- lente
262. Coagula venarum	Concrétions fibri-	Fibrinöse Concre-	Coaguli fibrinosi
fibrinosa	neuses des	tionen in den	nelle vene
	veines	Venen. Syn.	Service and the service of the servi
		Thromben	and the second sec
263. Venæ obstructæ	Obstruction	Verstopfung	Ostruzione
264. Venæ obliteratæ	Oblitération	Obliteration	Chiusura, tura-
			mento
265. Phlebolithi	Phlébolithes	Venensteine	Fleboliti

256. Varicose aneurism.

Varieties :

a. Traumatic.

b. Spontaneous.

257. Cirsoid aneurism. Synonym, Arterial varix.

- 258. Aneurism by anastomosis.
- 259. Malformations.

Return other cases of this class here according to the list at p. 239.

65

a. Commencement of the descending aorta (contracted or obliterated).

(1009, *Injuries of arteries. &c.)

Contusion. Laceration.

a. Of the whole vessel.

b. Of the outer coat.

c. Of the inner coat.

Wound.

DISEASES OF THE VEINS.

260. Phlebitis.

Varieties :

a. Adhesive.

b. Suppurative.

261. Phlegmasia dolens.

262. Fibrinous concretions in the veins.

- 263. Obstruction.
- 264. Obliteration.

265. Phlebolithes.

^{*} Return these among the Local Injuries under the Injuries of Vessels, and in the order here employed. (See Nos. 1009, 1013, 1043, 1057, 1072, 1087, 1095, 1119.)

LATIN Eq. 266. Varices 267. Nævus vasculosus

268. Morbus parasiticus

Injuriæ in venis

Diruptio, sine vulnere extraneo

Vulnus venæ cum aeris introitu Varices Nævus

Maladie parasitaire

FRENCH

Blessures des veines Rupture, sans blessure externe

Blessure avec entrée de l'air GERMAN Varicöse Venen Naevus vascularis. Syn. Gefässmal

Parasitische Krankheit

Verletzungen der Venen Ruptur ohne äussere Wunde

Vanananada mit

Venenwunde mit Lufteintritt

ITALIAN Vene varicose Neo vascolare

Malattia parasitica

Lesioni delle vene

Rottura, senza ferita esterna

Ferita della vena, con entrata d'aria

MORBI ORGANORUM ABSORBENTIUM.

269. Inflammatio vasorum lymphiferorum

270. Suppuratio vasorum lymphiferorum

- 271. Inflammatio glandularum
- 272. Suppuratio glandularum
- 273. Hypertrophia glandularum

Amplificatio glandularum longa

274. Atrophia glandularum

275. Fistula lymphalis

Corpora adventitia et concreta

- 276. Ductus thoracis obstructus
- 277. Vasa lymphifera obstructa, obliterata, in varices ampliata

Inflammation des lymphatiques (angeioleucite) Suppuration des lymphatiques

Inflammation des glandes Suppuration des

glandes Hypertrophie des glandes Engorgement chro-

nique Atrophie des glandes

Fistule lymphatique

Corps étrangers et concrétions

Obstructions du canal thoracique

Obstruction, oblitération, état variqueux des lymphatiques Entzündung der Lymphgefässe

Vereiterung der Lymphgefässe

Entzündung der Lymphdrüsen Vereiterung der

Lymphdrüsen Anschwellung der Drüsen

> Chronische Anschwellung

Atrophie der Drüsen Lymphfistel

Fremde Körper und Concretionen

Verstopfung des Ductus thoracicus

Obstruction, Obliteration und Varicosität der Lymphgefässe Infiammazione de' linfatici

Suppurazione de' linfatici

Infiammazione delle glandule

Suppurazione delle glandule

Ipertrofia delle glandule Ingrossamento

eronico

Atrofia delle glandule

Fistola linfatica

Corpi stranieri e coaguli

Ostruzione del condotto toracico

Ostruzione, chiusura e varicosità de'vasi linfatici

DISEASES OF THE CIRCULATORY AND ABSORBENT SYSTEMS. 67

266. Varicose veins.

267. Nævus vascularis.

268. Parasitic disease.

Return cases of this class according to the list at p. 232. (Nos. 28, 30.)

(1009, *Injuries of veins. &c.)

Rupture, without external wound.

Wound of vein, with entrance of air.

DISEASES OF THE ABSORBENT SYSTEM.

Register those diseases printed here in *Italics*, not under this heading, but at the place referred to in each instance by number.

269. Inflammation of lymphatics.

270. Suppuration

- 271. Inflammation of glands.
- 272. Suppuration "
- 273. Hypertrophy "

a. Chronic enlargement of glands.

274. Atrophy of glands.

275. Lymphatic fistula.

(1142.) Foreign bodies and concretions.

- 276. Obstruction of the thoracic duct. Note.—The cause of the obstruction should be stated.
- 277. Obstruction, obliteration and varicosity of lymphatics.

^{*} Return these among the Local Injuries, under the Injuries of Vessels, and in the order here employed. (See Nos. 1009, 1013, 1043, 1057, 1072, 1087, 1095, 1119.)

	LATIN EQ.
278.	Vasa lymphifera
	rupta
	Inguen syphiliti-
	cum
	Inflammatio sy-
	philitica glandu-
	larum
	Carcinoma
	Morbus strumosus
	glandularum

Suppuratio Vulnus vasorum lymphiferorum

Inflammatio

Amplificatio

Abscessus

FRENCH Rupture des lymphatiques Bubon syphilitique Inflammation syphilitique des glandes Cancer Maladie scrofuleuse des glandes

Suppuration Blessure des lymphatiques Ruptur der Lymphgefässe Syphilitischer Bubo Syphilitische Entzündung der Drüsen Krebs Scrophulöse Krankheit der Drüsen Vereiterung Wunde der Lymphgefässe

GERMAN

ITALIAN Crepatura de'linfatici Bubone sifilitico

Infiammazione sifilitica delle glandule Cancro Malattia scrofolosa delle glandule Suppurazione Ferita de' linfatici

Infiammazione Ascesso Dilatazione

Carcinoma Tumores non maligni Tubercula Inflammation Abcès Engorgement

Tumeurs non ma-

Cancer

lignes

Tubercule

Entzündung Abscess Vergrösserung. Anschwellung

Ge-

Krebs Gutartige schwülste Tuberkel Cancro Tumori non maligni Tubercoli

MORBI GLANDULARUM CÆCARUM.

MORBI GLANDULARUM BRONCHIALIUM.

MORBI GLANDULÆ THYROIDIS.

279. Inflammatio a. Acuta

b. Longa 280. Bronchocele

281. Cystis 282. Bronchocele exophthalmica

283. Bronchocele pulsans Carcinoma Inflammation Aiguë Chronique Goître

Kyste Goître exophthalmique

Bronchocèle pulsatif Cancer Entzündung Acute Chronische Kropf. *Syn.* Struma

Cyste Klotzaugenkropf. Syn. Basedow'sche Krankheit

Pulsirender Kropf Krebs Infiammazione Acuta Cronica Gozzo

Ciste Broncocele talmico

le esof-

Broncocele pulsante Cancro

DISEASES OF ABSORBENT SYSTEM AND DUCTLESS GLANDS. 69

278. Bursting of lymphatics.

- (43¹.) Syphilitic bubo.
- (43¹.) Syphilitic inflammation of glands.
- (44¹.) Cancer.
- (49¹.) Scrofulous disease of glands.
- (491.) Suppuration.
- (1143.) Wound of lymphatics.

DISEASES OF THE BRONCHIAL GLANDS.

- (340.) Inflammation.
 (341.) Abscess.
 (342.) Enlargement.
- (44¹.) Cancer.(343.) Non-malignant tumours.
- (491.) Tubercle.

DISEASES OF DUCTLESS GLANDS.

Register those diseases printed here in Italics, not under this heading, but at the place referred to in each instance by number.

DISEASES OF THE THYROID GLAND.

- 279. Inflammation.
 - a. Acute.
 - b. Chronic.
- 280. Goître. Definition : Enlargement of the thyroid gland, endemic in certain mountainous districts, but not limited to them.
- 281. Cyst.
- 282. Exophthalmic bronchocele. *Definition*: Enlargement, with vascular turgescence, of the thyroid gland, accompanied by protrusion of the eyeballs, anæmia, and palpitation.
- 283. Pulsating bronchocele.
- (44¹.) Cancer.

MORBI GLANDULÆ THYMI.

LATIN Eq. 284. Hypertrophia Hy *Carcinoma Ca* 285. Tumores non maligni

FRENCH Hypertrophie *Cancer* Tumeurs bénignes GERMAN Hypertrophie *Krebs* Gutartige Geschwülste ITALIAN Ipertrofia *Cancro* Tumori non maligni

MORBI CAPSULARUM SUPRARENALIUM.

Carcinoma Degeneratio tuberculosa

286. Morbus Addisoni. *Idem valent* Cutisærea, Melasma Addisoni Cancer Dégénérescence tuberculeuse Maladie d'Addison. Syn. Melasma Addisoni Krebs Tuberculöse Affection Addison'sche

Krankheit. Syn. Melasma Addisoni

Cancro

Degenerazione tubercolosa

Malattia dell' Addison. Sin. Melasma dell' Addison

MORBI SPIRITUS ORGANORUM.

MORBI SPIRITUS ORGANORUM NON PRIVATIM SINGULORUM.

287. Asthma ex fœni- sicio	Fièvre de foin	Heu-Asthma	Asma dei mie- titori
Catarrhus epide- micus	Grippe	Grippe. Syn. In- fluenza	Influenza
Pertussis	Coqueluche	Keuchhusten	Tosse convulsa
288. Angina trachealis	Croup	Croup. Syn. Häu- tige Bräune	Laringitide mem- branacea
Diphtheria	Diphthérite	Diphtheritis	Difteritide
Asphyxia	Asphyxie	Asphyxie	Asfissia
	Morbus N.	ARIUM.	
289. Gravedo. Idem valet Catarrhus narium	Coryza. <i>Syn</i> . Ca- tarrhe nasal	Schnupfen	Coriza
	MORBI LAR	YNGIS.	
290. Inflammatio epi- glottidis	Inflammation de l'épiglotte	Entzündung der Epiglottis	Infiammazione dell'epiglottide
291. Exulceratio epi- glottidis	Ulcération de l'é- piglotte	Geschwürsbil- dung der Epi- glottis	Ulcerazione dell' epiglottide
292. Catarrhus laryn- gis	Catarrhe laryngé	Catarrh des Kehl- kopfs	Catarro laringeo

DISEASES OF THE THYMUS GLAND.

284. Hypertrophy.

(44¹.) Cancer.

285. Non-malignant tumours.

Return such tumours here according to the list at p. 19.

DISEASES OF THE SUPRA-RENAL CAPSULES.

(44¹.) Cancer.

(49¹.) Tubercular degeneration.

286. Addison's disease. Synonyms, Bronzed skin. Melasma Addisoni. Definition: Disease of the supra-renal capsules, with discoloration of the skin.

DISEASES OF THE RESPIRATORY SYSTEM.

Register those diseases printed here in *Italics*, not under this heading, but at the place referred to in each instance by number.

DISEASES OF THE RESPIRATORY SYSTEM NOT STRICTLY LOCAL.

287. Hay asthma.

(22.) Influenza.

(20.) Hooping cough. 288. Croup.

(19.) Diphtheria.(995.) *Asphyxia.

DISEASE OF THE NOSTRILS.

289. Coryza. Synonym, Nasal catarrh.

DISEASES OF THE LARYNX.

- 290. Inflammation of the epiglottis.
- 291. Ulceration of the epiglottis.

292. Laryngeal catarrh.

+ For the diseases of the nose, see p. 55.

^{*} When the cause of this affection has been ascertained, the case should be returned under the head of the primary disease, the secondary affection being also specified.

	72		
LATIN EQ.	FRENCH	German	ITALIAN
293. Laryngitis	Laryngite	Entzündung des Kehlkopfs	Laringitide
a. Acuta	Aiguë	Acute	Acuta
b. Longa	Chronique	Chronische	Cronica
294. Ulcus	Ulcère	Geschwür	Ulcera
		en a se seil	
Ex syphilide	Syphilitique	Syphilitisches	Sifilitica
Ex phthisi	Tuberculeux	Tuberculöses	Tubercolosa
			-
295. Abscessus	Abcès	Abscess	Ascesso
296. Œdema glottidis	Œdème de la glotte	Oedem der Glottis.	Edema della glot- tide
297. Necrosis cartila- ginum	Nécrose des carti- lages	Necrose des Knor- pels	Necrosi delle car- tilagini
298. Coarctatio	Rétrécissement	Verengerung	Contrazione
Carcinoma epithe- liosum	Cancer épithélial	Epithelialkrebs	Cancro epiteliale
299. Tuber verrucosum	Verrue	Warzige Ge- schwulst	Escrescenza ver rucosa
300. Polypus	Polype	Polyp	Polipo
301. Cystis	Kyste	Cyste	Ciste
301*. Deformitates ingenitæ	Vices de confor- mation	Missbildungen	Vizi di conforma zione
Injuriæ	Blessures	Verletzungen	Lesioni
Corpora adventitia in larynge	Corps étrangers	Fremde Körper im Kehlkopf	Corpi stranieri nella laringe
302. Aphonia	Aphonie	Stimmlosigkeit	Afonia
303. Paralysis glottidis	Paralysie de la glotte	Lähmung der Glottis	Paralisi della glot- tide
304. Spasmus glottidis	Spasme de la glotte	KrampfderGlottis	Spasmo della glottide
Laryngismus stri- dulus	Laryngismus stri- dulus	Laryngismus stri- dulus	Laringismo stri- dulo

79

MORBI TRACHEÆ ET BRONCHIORUM.

305. Catarrhus chiorum

bron- C

que

Catarrhe bronchi- Bronchialcatarrh

Catarro bronchiale 293. Laryngitis.

- a. Acute.
- b. Chronic.

294. Ulcer.

Note.—When chronic laryngitis, ulcer of the larynx, or necrosis of cartilage (see below), is due to phthisis or syphilis, the terms

(43¹.) Syphilitic or

(49¹.) Phthisical

should be prefixed to the designation of the disease, and the case ought to be returned under the head of the primary affection.

- 295. Abscess.
- 296. Œdema of the glottis.

297. Necrosis of cartilage (see the previous Note).

298. Contraction.

(44¹c.) Epithelial cancer.

299. Warty growth.

- 300. Polypus.
- 301. Cyst.
- 301*. Malformations.

Return such cases here according to the list at p. 239.

(992, Injuries.

1039.)

(1044.) Foreign bodies in the larynx.

302. *Aphonia.

303. *Paralysis of the glottis.

304. *Spasm of the glottis.

(96.) Laryngismus stridulus.

DISEASES OF THE TRACHEA AND BRONCHI.

305. Bronchial catarrh.

^{*} When the cause of this affection has been ascertained, the case should be returned under the head of the primary disease, the secondary affection being also specified.

LATIN EQ.	FRENCH	German	ITALIAN
306. Bronchitis	Bronchite	Bronchitis	Bronchitide
a. Acuta	Aiguë	Acute	Acuta
b. Longa	Chronique	Chronische	Cronica
307. Ulcus	Ulcère	Geschwür	Ulcera
308. Plasmata bronchi- orum	Bronchite pseudo- membraneuse	Abdrücke der Bronchialröh- ren	Getti membranosi de' tubi bron- chiali
309. Necrosis cartila- ginum tracheæ	Nécrose des car- tilages de la trachée	Necrose der Knor- pel der Trachea	Necrosi delle car- tilagini della trachea
Necrosis syphilitica	Syphilitique	Syphilitische	Sifilitica
Necrosis phthisica	Tuberculeuse	Tuberculöse	Tubercolosa

310. Dilatatio 311. Coarctatio Carcinoma

- 312. Tumores non maligni Tubercula
- 313. Morbus parasiticus
- 313*. Deformitates ingenitæ

Corpora adventitia in bronchiis

314. Asthma

315. Peripneumonia

a. V.-Lobularis

Lobulaire

Pneumonie

Dilatation

lignes

Tubercule

Maladie

tique

mation

Asthme

Cancer

Rétrécissement

Tumeurs non ma-

Vices de confor-

Corps étrangers

parasi-

MORBI PULMONIS.

Fremde Körper in den Bronchien Asthma

Lungenentzün-

Pneumonie

Syn.

dung.

Lobuläre

Erweiterung

Verengerung

Gutartige Ge-

schwülste

Tuberkel

Parasitische

Krankheit

Missbildungen

Krebs

Tumori non maligni Tubercoli Malattia parasi. tica

Dilatazione

Cancro

Ristringimento

Vizi di conformazione

Corpi stranieri ne' bronchi Asma

Pneumonitide

Lobolare

316. Abscessus Inflammatio pyæmica et abscessus

317. Gangræna

Abcès Inflammation piohémique

Gangrène

Ascess Pyaemische Entzündung und Abscess Brand. Syn. Gangrän

Ascesso Infiammazione piemica

Gangrena

DISEASES OF THE RESPIRATORY SYSTEM.

306.	Bronchitis.
	a. Acute.
	b. Chronic.
307.	Ulcer.
308.	*Casts of the bronchial tubes.
	pulmonalia plante plante
309.	Necrosis of the cartilages of the trachea.
	Note.—When this affection is due to phthisis
(101)	or syphilis, the terms
$(43^{1}.)$	
(491.)	
	should be prefixed to the designation of the dis-
	ease, and the case ought to be returned under the
310.	head of the primary affection. Dilatation.
	Contraction.
	Cancer.
312.	Non-malignant tumours.
	Return such tumours here according to the
(491)	list at p. 19. Tubercle.
	Parasitic disease.
010.	Return cases of this class according to the list
	at p. 232 (No. 7).
313*	Malformations.
010.	Return such cases here according to the list
	at p. 239.
(1044	.)Foreign bodies in the bronchi.
- toit	induna II III III III IIII IIII IIIIII
314.	Asthma.
	The second se
	DISEASES OF THE LUNG.
315.	Pneumonia.
	Variety :
	a. Lobular.
	NoteThe term Secondary has been ap-
	plied to Pneumonia when it occurs as a com-
	plication of some other disease: such cases ought to
1011	be returned under the head of the primary affection.
316.	Abscess.
(31.)	Pyæmic inflammation and abscess.

317. Gangrene.

6

* When the cause of this affection has been ascertained, the case should be returned under the head of the primary disease, the secondary affection being also specified.

	76		
LATIN EQ.	FRENCH	German	Italian
318. Congestio passiva	Congestion pas-	Passive Con-	Congestione pas-
	sive	gestion	siva
a. Hæmoptysis	Hæmoptysie	Bluthusten	Emottisia
319. Hæmorrhagia pul- monalis. Idem	Apoplexie pulmo-	Blutaustritt in die	Stravaso polmo-
valet Apoplexia	naire. <i>Syn.</i> Pneumo-hémor-	Lunge. Syn. Apoplexie der	nale. Sin. Apo- plessia polmo-
pulmonalis	rhagie	Lunge	nale
a. Hæmoptysis	Hæmoptysie	Bluthusten	Emottisia
320. Œdema	Œdème	Oedem	Edema
321. Cirrhosis	Cirrhose	Cirrhose	Cirrosi
322. Emphysema	Emphyseme	Emphysem	Emfisema
a. Vesiculare	Vésiculaire	Vesiculäres	Vesiculare
b. Interlobulare	Interlobulaire	Interlobuläres	Interlobulare
323. Imperfecta expli- catio	Atélectasie	Atelectase	Atelettasia
324. Collapsio	Collapsus	Collaps	Collasso
ozii compilo	Comupsus	Conaps	Conasso
Deposita ex syphi-	Dépôt syphilitique	Syphilitische Ab-	Deposito sifilitico
lide	There are an an and an and an	lagerung	
Carcinoma	Cancéreux	Krebs	Cancro
Phthisis	Tuberculeux	Phthisis. Syn. Schwindsucht	Tise cronica pol- monale
Tubercula milia- ria acuta	Granulation mi- liaire	Acute Miliartu- berculöse	Tubercolosi acuta miliare
325. Phthisis peripneu-	Phthisie pneumo-	Acute pneumo-	Tise acuta pneu-
monica acuta	nique aiguë	nische Phthisis	monitica
326. Phthisis peripneu-	Phthisie pneu-		Tise cronica pneu-
monica longa	monique chro-	monische	monitica
	nique	Phthisis	
327. Morbus parasiticus	Maladie parasi-	Parasitische Krankheit	Malattie parasi- tiche
327*. Deformitates	tique Vices de confor-	Missbildungen	Vizi di conforma-
ingenitæ	mation	Missondungen	zione
Injuriæ	Blessures	Verletzungen	Lesioni
Corpora adventitia	Corps étrangers	Fremde Körper	Corpi stranieri
	DI 1111 1	Schwindsucht der	Tise degli scal-
328. Phthisis fabrum molariorum	Phthisie des tra- vailleurs à la	Mühlsteinar-	pellini
molariorum	pierre de grès	beiter	1
329. Asthma cultrario-	Phthisie des aigui-	Asthma der	Asma degli arro-
rum	seurs	Schleifer	tini
330. Asthma metalla-	Asthme des mi-	Asthma der Berg- leute	Asma de' mina- tori
riorum	neurs		ton
	Morbi Pl	EURÆ.	
331. Pleuritis	Pleurésie	Pleuritis. Syn.	Pleuritide
		Rippenfellent-	
		zündung	

- 318. *Passive congestion. a. *Hæmoptysis.
- 319. *Pulmonary extravasation. Synonym, Pulmonary apoplexy.

a. *Hæmoptysis.

- 320. *Œdema.
- 321. Cirrhosis.
- 322. Emphysema.
 - a. Vesicular.
 - *b. Interlobular.
- 323. Atelectasis. *Definition*: Imperfect expansion of the lung, in a new-born child.
- 324. *Collapse.
- (43¹.) Syphilitic deposit.
- (44¹.) Cancer.

(49¹.) Phthisis.

- (49¹.) Acute miliary tuberculosis.
- 325. Acute pneumonic phthisis.
- 326. Chronic pneumonic phthisis.
- 327. Parasitic disease.

Return cases of this class according to the list at p. 233 (Nos. 14, 22).

327*. Malformations.

Return such cases here according to the list at pp. 239, 245.

(1054, Injuries.

1058.)

- (1044.) Foreign bodies.
- 328. Millstone makers' phthisis.
- 329. Grinders' asthma.
- 330. Miners' asthma.

DISEASES OF THE PLEURA.

331. Pleurisy.

* When the cause of this affection has been ascertained, the case should be returned under the head of the primary disease, the secondary affection being also specified.

	LATIN EQ.	FRENCH	German	ITALIAN
332.	Pleuritis longa	Pleurésie chroni- que	Chronische Pleu- ritis	Pleuritide cronica
333.	Empyema	Empyème	Empyem	Empiema
334.	Adhærentia	Adhérences	Adhaesionen. Syn. Verwachsungen	Aderenze
335.	Hydrothorax	Hydrothorax	Hydrothorax. Syn. Brustwas- sersuch	Idrotorace
336.	Pneumothorax	Pneumothorax	Pneumothorax	Pneumotorace
	Carcinoma	Cancer	Krebs	Cancro
337.	Tumores non ma- ligni	Tumeurs non ma- lignes	Gutartige Ge- schwülste	Tumori non ma- ligni
	Pleuritis tubercu- losa	Pleurésie tuber- culeuse	Tuberculöse Pleuritis	Pleuritide tuber- colosa
	Injuriæ	Blessures	Verletzungen	Lesioni
			Collapse.	

78

MORBI MEDIASTINI.

338.	Abscessus	Abcès	Abscess	Ascesso
	Carcinoma	Cancer	Krebs	Cancro
339.	Tumores non ma ligni	- Tumeurs non ma- lignes	Gutartige Ge- schwülste	Tumori non ma- ligni
	Morbi glandula thymi	e Maladies du thy- mus	Krankheiten der Thymus	Malattie della glandula timo

MORBI GLANDULARUM BRONCHIALIUM.

	Inflammatio	Inflammation	Entzündung	Infiammazione
	Abscessus	Abcès	Abscess	Ascesso
	Amplificatio	Engorgement	Vergrösserung Anschwellung	Aumento di vo- lume
343.	Carcinoma	Cancer	<i>Krebs</i>	<i>Cancro</i>
	Tumores non ma-	Tumeurs non ma-	Gutartige Ge-	Tumori non
	ligni	lignes	schwülste	maligni
	Tubercula	Tubercule	Tuberkel	Tubercolo

- 332. Chronic pleurisy.
- 333. Empyema.
- 334. Adhesions, including thickening and ossification.

335. *Hydrothorax. Definition : Passive dropsy of the pleura.

- 336. Pneumothorax.
- (441.) Cancer.
- 337. Non-malignant tumours.

Return such tumours here according to the list at p. 19.

(49¹.) Tubercular pleurisy.
(1053 Injuries -54.)

DISEASES OF THE MEDIASTINUM.

- 338. Abscess.
- (44¹.) Cancer.
- 339. Non-malignant tumours. Return such tumours here according to the list at p. 19.
- (284 Diseases of the thymus gland.
 -5.)

DISEASES OF THE BRONCHIAL GLANDS.

- 340. Inflammation.
- 341. Abscess.
- 342. Enlargement.
- (44¹.) Cancer.
- 343. Non-malignant tumours.

Return such tumours here according to the list at p. 19.

(49¹.) Tubercle.

^{*} When the cause of this affection has been ascertained, the case should be returned under the head of the primary disease, the secondary affection being also specified.

MORBI CONCOCTIONIS APPARATUS.

MORBI LABRORUM.

LATIN EQ.

344. Ulcus Ulcus syphiliticum

345. Fissuræ

Carcinoma Hypertrophia strumosa

346. Cystis

347. Deformitates ingenitæ a. Labrum leporinum FRENCH Ulcère Ulcère syphilitique Fissures

Cancer Hypertrophie scrofuleuse Kyste Vices de conformation Bec de lièvre GERMAN Geschwür Syphilitisches Geschwür Risse. Syn. Fissuren Krebs Scrophulöse Hypertrophie Cyste Missbildungen

Hasenscharte

ITALIAN Ulcera *Ulcera sifilitica*

Fissure

Cancro Ipertrofia scrofolosa Ciste Vizi di conformazione Labbro leporino

MORBI ORIS.

348. Stomatitis	Stomatite	Stomatitis. Syn. Entzündung der Mund- schleimhaut	Stomatitide
349. Stomatitis exul- cerans	Stomatite ulcé- reuse	Ulcerative Stoma- titis	Stomatitide ulce- rosa
350. Aphthæ. Idem valet Stomatitis vesiculosa	Aphtheuse	Soor. Syn. Schwämmchen, Aphthen	Afte
352. Abscessus bucca- rum	Abcès de la joue	Abscess der Wange	Ascesso della guancia
353. Gangræna oris. <i>I-</i> <i>dem valet</i> Stoma- titis gangrænosa	Gangrène de la bouche	Noma. Syn. Wasserkrebs	Cancro della bocca
354. Cystis buccarum	Kyste de la joue	Cyste der Wange	Ciste della guan- cia
355. Ranula	Grenouillette	Ranula	Ranula
Carcinoma	Cancer	Krebs	Cancro
356. Morbus parasiticus	Maladie parasi- taire	Parasitische Krankheit	Malattia parasi- tica
a. Aphthæ parasiticæ	Muguet parasitaire	Parasitischer Soor	Afte parasitiche

DISEASES OF THE DIGESTIVE SYSTEM.

Register the diseases printed here in *Italics*, not under this heading, but at the place referred to in each instance by number.

DISEASES OF THE LIPS.

The affected lip ought to be specified.

- 344. Ulcer.
- (43¹.) Syphilitic ulcer.
- 345. Fissures.
- (441.) Cancer.
- (491.) Scrofulous hypertrophy.
- 346. Cyst.
- 347. Malformations.

Return such cases here according to the list at p. 241.

a. Hare-lip.

DISEASES OF THE MOUTH.

Note.—Whenever any of the affections of the mouth, throat, or parts connected therewith depend on syphilis, scurvy, local irritants, or any other specific cause, the fact should be stated.

348. Stomatitis.

349. Ulcerative stomatitis.

350. Thrush. Synonyms, Aphtha, Vesicular stomatitis.

*352. Abscess of the cheek.

353. Cancrum oris. Synonym, Gangrenous stomatitis.

- 354. Cyst of the cheek.
- 355. Ranula.
- (44¹.) Cancer.

356. Parasitic disease.

a. Parasitic thrush. Synonym, Parasitic aphthæ. The name of the Thrush parasite is given at p. 234, No. 45. Return cases of this class according to the list at p. 234. (Nos. 44, 45.)

* 351 has been accidentally omitted.

MORBI MAXILLARUM ANTRIQUE.

	LATIN EQ.	FRENCH	German	ITALIAN	
357.	Maxillarum cohæ- rentia ex cica- trice	Adhérences par cicatrice	Verwachsung der Kiefer durch Narbenbildung	Aderenze delle mascelle da ci- catrice	
358.	Abscessus antri	Abcès dit maxil- laire	Abscess der Kie- ferhöhle	Ascesso dell'antro	
	Carcinoma	Cancer	Krebs	Cancro	
359.	Tumor fibrosus	Tumeur fibreuse	Fibröse Ge- schwulst	Tumore fibroso	
360.	Tumor myelodes	Tumeur myéloïde	Myeloide Ge- schwulst	Tumore mieloide	
361.	Tumor osseus	Tumeur osseuse	Knochenge- schwulst	Tumore osseo	
	a. Hypertrophia ossium faciei	Hypertrophie des os de la face	Hypertrophie der Gesichtsknochen	Ipertrofia delle cssa della faccia	
362.	Tumor cartilagi- nosus	Tumeur cartila- gineuse	Knorpelige Ge- schwulst	Tumore cartilagi- noso	
363.	Tumor vasculosus	Tumeur vascu- laire	Gefässgeschwulst	Tumore vascolare	
364.	Cystis Corpora adventitia in antro	Kyste Corps étrangers de l'antre d'Highmore	Cyste Fremde Körper in der Highmors- höhle	Ciste Corpi stranieri nell'antro High- moriano	
MORBI, DEFORMITATES, INJURIÆ QUIBUS DENTES ET GINGIVÆ ET ALVEOLI OPPORTUNI.					
365.	Dentitio	Dentition	Zahnen	Dentizione	
		MORBI DENTIUM	IPSORUM.		
366	Caries	Carie	Caries	Carie	
	Necrosis	Nécrose	Necrose	Necrosi	
	Exostosis	Exostose	Exostose	Esostosi	
1000	Extenuatio	Absorption	Absorption	A trofia	
		MORBI MEDULLÆ	DENTIUM.		
370.	Irritatio	Irritation	Irritation	Irritazione	
	Inflammatio	Inflammation	Entzündung	Infiammazione	
	Exulceratio	Ulcération	Verschwärung oder Ge- schwürsbildung	Ulcerazione	
373.	Gangræna	Gangrène	Gangrän. Syn. Brand	Gangrena	

DISEASES OF THE DIGESTIVE SYSTEM.

83

DISEASES OF THE JAWS, INCLUDING THE ANTRUM.

The affections of the alveoli are to be returned with those of the teeth. (See p. 85.)

357. Adhesion of the jaws by cicatrix.

- 358. Abscess of the antrum.
- (44¹.) Cancer.
- 359. Fibrous tumour.
- 360. Myeloid tumour.
- 361. Osseous tumour.

a. Hypertrophy of the bones of the face.

- 362. Cartilaginous tumour.
- 363. Vascular tumour.
- 364. Cyst.
- (1016.) Foreign bodies in the antrum.

DISEASES, MALFORMATIONS, AND INJURIES OF THE TEETH, GUMS, AND ALVEOLI.

365. Teething.

Note.—Any affection, such as convulsions and paralysis, induced by this condition should be specified.

DISEASES OF THE DENTAL TISSUE.

- 366. Caries.
- 367. Necrosis.
- 368. Exostosis.
- 369. Absorption.

DISEASES OF THE DENTAL PULP.

- 370. Irritation.
- 371. Inflammation.
- 372. Ulceration.
- 373. Gangrene.

G 2

MORBI PERIOSTEI DENTIUM.

LATIN EQ.

374. Carunculæ sive polypus 375. Membrana in calcem conversa 376. Inflammatio 377. Abscessus alveo-

- laris 378. Diu aucta crassi-
- tudo 379. Inflammatio rheumatica

380. Inflammatio

- 381. Exulceratio
- 382. Hypertrophia
- 383. Atrophia
- 384. Durities (infantilis)

Carcinoma

- 385. Tumores non maligni
 - a. Polypus
 - b. Tumor cartilaginosus
 - e. Tumor vasculosus

386. Epulis

- 387. Inflammatio 388. Necrosis 389. Caries 390. Exostosis 391. Cystis dentigera

392. Extenuatio

MORBI SINGULARES DENTIUM PERIOSTEI, GINGIVARUM, ALVEOLORUM.

393. Inflammatio ex hydrargyro

FRENCH Granulation ou polype Transformation calcaire Inflammation Abcès

Epaississement chronique Inflammation rhumatismale

GERMAN Wucherung oder Polyp Verkalkung

Entzündung Parulis

Entzündung

Verschwärung

Hypertrophie

Atrophie

Krebs

Polyp

Epulis

Verhärtung

Gutartige Ge-

schwülste

Knorpelige Ge-

Gefässgeschwulst

schwulst

Chronische Verdickung Rheumatische Entzündung

MORBI GINGIVARUM.

Inflammation Ulcération Hypertrophie Atrophie Induration

Cancer

Tumeurs non malignes Polype Tumeur cartilagineuse Tumeur vasculaire

Epulis

Nécrose

Exostose

sieurs

Absorption

Inflammation

mercurielle

Carie

Inflammation

Kyste renfermant

une dent ou plu-

MORBI ALVEOLORUM.

Entzündung Necrose Caries Exostose Zahnführende Cyste

Absorption

Mercurielle Ent-

zündung

Infiammazione Necrosi

Carie Esostosi Ciste dentigera

Atrofia alveolare

Infiammazione

mercuriale

Ulcerazione Ipertrofia Atrofia Induramento (nell' infanzia) Cancro Tumori non maligni

Polipo Tumore cartilaginoso Tumore vascolare

Epulide

reumatica Infiammazione

polipo Calcificazione

Infiammazione Ascesso della gengiva Ingrossamento cronico Infiammazione

ITALIAN Granulazione o DISEASES OF THE DENTAL PERIOSTEUM.

- 374. Granulation or polypus.
- 375. Calcification.
- 376. Inflammation.
- 377. Gum-boil.
- 378. Chronic thickening.
- 379. Rheumatic inflammation.

DISEASES OF THE GUMS.

- 380. Inflammation.
- 381. Ulceration.
- 382. Hypertrophy.
- 383. Atrophy.
- 384. Induration (in infancy).
- (44¹.) Cancer.
- 385. Non-malignant tumours.

Return such tumours here according to the list at p. 19.

a. Polypus.

b. Cartilaginous tumour.

- c. Vascular tumour.
- 386. Epulis.

DISEASES OF THE ALVEOLI.

- 387. Inflammation.
- 388. Necrosis.
- 389. Caries.
- 390. Exostosis.
- 391. Dentigerous cyst.

392. Absorption.

SPECIFIC DISEASES AFFECTING THE DENTAL PERIOSTEUM, GUMS, OR ALVEOLI.

393. Mercurial inflammation.

85

		86		
LATIN EQ	. 1	FRENCH ·	German	ITALIAN
394. Inflammati crosis e phoro	x phos- néci	imation et rose causées le phosphore	zündung und	Infiammazione fosforica e ne- crosi
Cærulea ex gingiva	plumbo Liséré nin	bleu satur-	Blauer Rand durch Blei	Gengiva plumbea
Scorbutus	Scorb	ut	Scorbut	Scorbuto
	DE	NTITIO IN	ORDINATA.	
395. Eruptionis pora inu dentium	sitata l'ép priorum l'ap	ularité dans oque de parition des its tempo- res	e keit in der Z des Durchtrit	eit to al tempo tts della messa de
393. Eruptioni pora inu dentium rum	isitata l'ép novo- l'ap der	ularité dans poque de oparition des nts perma- ntes	e keit in der Z s des Durchtri	eit to al tempo della itts messa de' dent
397. Positurain dentium		*	s keit in der St	el- to alla posizion
398. Positura nata di novoru	entium pos m der	ularité de sition des nts perma ntes	s keit in der St	el- to alla posizion na- de' denti perma
399. Numerusi dentium	nusitatus Irrég priorum non	ularité de mbre de nts tempo	e Unregelmässig s keit in der Z	- Irregolarità quan ahl to al numero de
400. Numerus tatus d novoru	entium not m dei	ularité d mbre de nts perma- ntes	0 0	ahl to al numero de
401. Forma i dentiun	n priorum for	ularité d me des dent nporaires		Ge- to alla forma d
402. Forma in dentiu rum	m novo- for	ularité d me des dent rmanentes		Ge- to alla forma d - denti perma
403. Dentes i ordine	m evoluti an	eloppement ormal d su dentaire	Unregelmässig u Entwickelun der Zahns stanz	ng male del tessut

DISEASES OF THE DIGESTIVE SYSTEM.

394. Phosphoric inflammation and necrosis.

- (908°.) Blue gum from lead.
- (54.) Scurvy.

IRREGULAR DENTITION.

395. Irregularity in the time of eruption of the temporary teeth.

396. ", permanent teeth.

397. Irregularity in the position of the temporary teeth.

398. " " permanent teeth.

399. Irregularity of the number of the temporary teeth.

400. " permanent teeth.

401. Irregularity in the form of the temporary teeth.

402. ", permanent teeth.

403. Abnormal development of the dental tissue.

404. Cortex dentium extra ordinem evolutus

LATIN EQ.

- 405. Materia propria dentium extra ordinem evoluta
- 406. Cæmentum dentium extra ordinem evolutum
- 407. Maxillarum circa alveolos extra ordinem evoluta magnitudo
- 408. Forma maxillarum circa alveolos extra ordinem evoluta
- 409. Maxilla inferior curta
- 410. Læsi extrinsecus alveoli dentiumque periosteum
 - a. Hæmorrhagia
 - b Fractura
- 411. Læsi extrinsecus dentes
 - a. Fractura
 - b. Dilaceratio
 - c. Loco moti dentes
 - d. Attritus

- FRENCH Développement anormal de l'émail dentaire
- Développement anormal de la dentine
- Développement anormal du cément dentaire
- Développement anormal de la portion alvéolaire des gencives en volume
- Développement anormal de la portion alvéolaire des gencives en forme
- Développement incomplet de la mâchoire inférieure
- Blessures des alvéoles et du périoste dentaire
 - Hémorrhagie Fracture
- Blessures des dents
 - Fracture Dilacération. Syn. Déchirure Luxation Usure

Unregelmässige Entwickelung des Zahnschmelzes

GERMAN

- Unregelmässige Entwickelung der Elfenbeinsubstanz
- Unregelmässige Entwickelung des Cements
- Unregelmässige Entwickelung des Alveolarfortsatzes der Kiefer inGrösse

Unregelmässige Entwickelung des Alveolarfortsatzes der Kiefer in Gestalt

Mangelhaftes Wachsthum des Unterkiefers

- Mechanische Verletzungen der Alveolen und des Zahnperiosts Haemorrhagie Fractur Mechanische Verletzungen der
- Zähne Fractur Zerspaltung

Dislocation Friction

ITALIAN

Sviluppo anormale dello smalto

- Sviluppo anormale della dentina
- Sviluppo anormale del cemento
- Sviluppo anormale della parte alveolare delle mascelle quanto alla grandezza
- Sviluppo anormale della parte alveolare delle mascelle quanto alla forma
- Sviluppo difettoso della mascella inferiore
- Lesioni mecaniche degli alveoli e del periostio de' denti
- Emorragia Frattura Lesioni mecaniche dei denti

Frattura Dilacerazione

Slogamento Usura

MORBI LINGUÆ.

412. Glossitis

Glossite

Zungenentzündung

Glossitide

DISEASES OF THE DIGESTIVE SYSTEM.

404. Abnormal development of the enamel.

405. ", ", ", dentine.

406. ", ", ", cementum.

407. Abnormal development of the alveolar portions of the jaws, in size.

408. ", " " , in form.

- 409. Defective growth of lower jaw.
- 410. Mechanical injuries of the alveoli and dental periosteum.
 - a. Hæmorrhage.
 - b. Fracture.

411. Mechanical injuries of the teeth.

- a. Fracture.
- b. Dilaceration.
- c. Dislocation.
- d. Friction.

DISEASES OF THE TONGUE.

412. Glossitis.

	LATIN EQ.	French	German	ITALIAN
413.	Ulcus	Ulcère	Geschwür	Ulcera
414.	Ulcus apthodes	Apthe	Aphthöses Ge- schwür	Ulcera aftosa
415.	Abscessus	Abcès	Abscess	Ascesso
416.	Hypertrophia	Hypertrophie	Hypertrophie	Ipertrofia
	Syphilis primige- nia	Syphilis primitive	Primäre Syphilis	Sifilide primaria
	Syphilis secunda- ria	Syphilis secon- daire	Secundäre Syphi- lis	Sifilide seconda- ria
	Carcinoma epithe- liosum	Cancer épithélial	Epithelialkrebs	Cancro epiteliale
417.	Tumor vasculosus	Tumeur vascu- laire	Gefässgeschwulst	Tumore vascoloso
418.	Lingua frenata	Filet	Anwachsung der Zunge	Brevità del fre- nulo
	Paralysis	Paralysie	Lähmung	Paralisi
		Morbi Faucium	ET PALATI.	
419.	Dolor faucium	Mal de gorge	Halsweh	Angina delle fauci
420.	Resolutio faucium	Relâchement	Erschlaffung der Fauces	Rilassatezza delle fauci
421.	Fauces ulcerosæ	Ulcérations	Geschwürige Halsentzün- dung	Angina ulcerosa
422.	Cynanche tonsil- laris	Esquinancie	Angina tonsillaris. Syn. Parenchy- matöse und phlegmonöse Entzündung des Rachens	Angina tonsillare
423.	Inflammatio ton- sillarum	Amygdalite	Entzündung der Mandeln	Tonsillitide
424.	Angina putris. <i>Idem valet</i> Cy- nanche maligna	Angine gangré- neuse. Syn. — maligne	Angina maligna oder gangrae- nosa	Angina maligna
	Diphtheria	Diphthérite	Diphtheritis	Difterite
425.	Tonsillæ intumes- centes	Hypertrophie des amygdales	Hypertrophie der Tonsillen	
	Carcinoma tonsil- larum	Cancer des amyg- dales	Krebs der Ton- sillen	Cancro delle tonsille

M.

•	DISEASES OF THE	DIGESTIVE SYSTE	M.
413. 414.	Ulcer. Aphthous ulcer.	alinesse	
415. 416. $(43^{1}A.)$	Abscess. Hypertrophy. Primary syphilis.	Elongation de la buste Ferdúntion du pálais	
(431в.)	Secondary syphilis.	Editedesement dit	
	<i>Cancer</i> . Vascular tumour.		
	Fongue-tie.		
(89.)	*Paralysis. Diseases of the	FAUCES AND PAL	ATE.

- Sore throat. 419.
- Relaxed throat. 420.
- 421. Ulcerated throat.

Quinsy. Synonym, Cynanche tonsillaris. 422.

Tonsillitis, 423.

Sloughing sore throat. Synonyms, Putrid sore throat. 424. Cynanche maligna.

Note .- This affection must be distinguished from malignant scarlet fever.

- Diphtheria. (19.)
- Enlarged tonsils. 425.

(44¹.) Cancer of the tonsils.

^{*} When the cause of this affection has been ascertained, the case should be returned under the head of the primary disease, the secondary affection being also specified.

LATIN EQ. Morbus strumosus tonsillarum

426. Uva descendens

427. Palatum perforatum 428. Strictura faucium

> Mala syphilitica faucium et tonsillarum

Carcinoma 429. Tumores non maligni

a. Tumor fibrocellulosus b. Tumor fibrocysticus 430. Deformitates ingenitæ a. Palatum fissum

FRENCH Scrofule

Elongation de la luette Perforation du palais Rétrécissement du gosier

Affections syphilitiques du gosier et des amygdales Cancer Tumeurs non malignes

Fibro-cellulaire Fibro-cystique Vices de conformation Division du palais

GERMAN Scrophulöse Krankheit der Tonsillen Verlängerung des Zäpfchens Perforation des Gaumens Strictur oder Verengerung der Fauces Syphilitische Affection der Fauces und Tonsillen Krebs Gutartige Geschwülste

Fibröse Fibrocystische Missbildungen

Wolfsrachen

Malattia scrofolosa delle tonsille

ITALIAN

Ugola allungata

Perforazione del palato Ristringimento delle fauci

Malattia sifilitica delle fauci e delle tonsille

Cancro

Tumori non maligni

Fibrocelluloso Fibrocistico Vizi di conformazione Palato fesso

MORBI PHARYNGIS.

431. Pharyngitis Pharyngite Schlundentzündung 432. Ulcus Ulcera Ulcère Geschwür a. In summo Oberflächliches Ulcère superficiel b. Perforans Perforirendes Ulcère perforant ... 433. Abscessus Abcès Abscess Ascesso 434. Sphacelus Gangrena Escharre Gangrän 435. Palatum molle ad-Adhérence du Verwachsung des hærens weichen Gaupalais mens 436. Dilatatio Dilatation Erweiterung Vitia syphilitica Syphilitische Af-Affection syphifection litique Carcinoma Cancro Krebs Cancer Injuriæ exedentium Lésions par sub-Verletzung

Corpora adventitia Paralysis

stances corrosives Corps étrangers Paralytique

durch älzende Substanzen Fremde Körper Lähmung

Faringitide

Ulcera superficiale perforante Aderenza del palato molle

Dilatazione Malattie sifilitiche

Lesioni prodotte da sostanze corrosive Corpi stranieri Paralisi

(49¹.) Scrofulous disease of the tonsils.

- 426. Elongated uvula.
- 427. Perforation of the palate.
- 428. Stricture of the fauces.

(43¹.) Syphilitic affection of the fauces and tonsils.

- (44¹.) Cancer.
- 429. Non-malignant tumours.

Return such tumours here according to the list at p. 19.

- a. Fibro-cellular tumour.
- b. Fibro-cystic tumour.

430. Malformations.

Return such cases here according to the list at p. 241.

a. Cleft palate.

DISEASES OF THE PHARYNX.

431. Pharyngitis.

432. Ulcer.

a. Superficial ulcer.

- b. Perforating ulcer.
- 433. Abscess.
- 434. Sloughing.
- 435. Adhesion of the soft palate.
- 436. *Dilatation.
- (43¹.) Syphilitic affection.

(44¹.) Cancer.

(1047.) Injury by corrosive substances.

(1045.)Foreign bodies.(89.) *Paralysis.

* When the cause of this affection has been ascertained, the case should be returned under the head of the primary disease, the secondary affection being also specified.

MORBI GLANDULARUM SALIVOSARUM.

LATIN EQ.	FRENCH	GERMAN	
437. Inflammatio	Inflammation	Entzündung	Infi
438. Saliva frequens. <i>Idem valet</i> Pty- alismus	Salivation	Speichelfluss	Sia v
439. Abscessus	Abcès	Abscess	Asc
440. Fistula salivosa	Fistule salivaire	Speichelfistel	Fist
Parotides	Oreillons	Mumps. Syn. Ziegenneter	Par

441. Tumores non ma-

442. Calculus salivosus

Carcinoma

ligni

Cancer Tumeurs non malignes

Calcul salivaire

Krebs Gutartige Geschwülste

Speichelstein

ITALIAN ammazione lismo o Saliazione

esso ola salivale otitide o Orechioni Cancro Tumori non maligni

Calcolo salivale

MORBI ŒSOPHAGI.

443. Œsophagitis	Esophagite	Entzündung der Speiseröhre	Esofagitide
444. Exulceratio	Ulcération	Verschwärung	Ulcerazione
445. Œsophagus perfo- ratus	Perforation .	Perforation	Perforazione
446. Strictura	Rétrécissement	Strictur	Ristringimento
Carcinoma	Cancer	Krebs	Cancro
Corpora adventitia	Corps étrangers	Fremde Körper	Corpi stranieri
447. Deformitates inge- nitæ	Vices de confor- mation	Missbildungen	Vizi di conforma zione
Injuria exeden- tium	Lésion par sub- stances corro- sives	Verletzung durch ätzende Sub- stanzen	Lesioni prodote da sostanze con rosive
Paralysis	Paralysie	Lähmung	Paralisi
448. Devorandi diffi- cultas	Dysphagie	Dysphagie. Syn. Schlingbe- schwerde	Disfagia

MORBI VENTRICULI.

a. Ex venenis irritantibus

449. Inflammatio

Par empoisonnement

Gastrite

Magenentzündung. Von irritirenden Giften

te

Gastritide

Da veleni irritanti

DISEASES OF THE SALIVARY GLANDS.

- 437. Inflammation.
 438. *Salivation. Synonym, Ptyalism.
- 439. Abscess.
- 440. Salivary fistula.
- (21.) Mumps.
- (44¹.) Cancer.
- 441. Non-malignant tumours. Return such tumours here according to the list at p. 19.
 442. Salivary calculus.

DISEASES OF THE ESOPHAGUS.

- 443. Œsophagitis.
- 444. Ulceration.
- 445. *Perforation.
- 446. *Stricture.
- (44¹.) Cancer.
- (1046.) Foreign bodies.
- 447. Malformations.

Return such cases here according to the list

at p. 239.

- (1047.) Injury by corrosive substances.
- (89.) *Paralysis.
- 448. Dysphagia.

DISEASES OF THE STOMACH.

449. Gastritis.

(906, &c.) a. From irritant poisons. For the list of poisons, see p. 177.

^{*} When the cause of this affection has been ascertained, the case should be returned under the head of the primary disease, the secondary affection being also specified.

	LATIN EQ.	FRENCH	German	ITALIAN
450.	Ulcus longum	Ulcère chronique	Chronisches Ge- schwür	Ulcera cronica
451.	Hæmatemesis	Hématémèse	Bluterbrechen	Ematemesi
452.	Ventriculus perfo- ratus	Perforation	Perforation	Perforazione

- 453. Dilatatio 454. Strictura 455. Fistula 456. Hernia Carcinoma Morbus collodes 457. Tumores non ma-
- ligni
- 458. Morbus parasiticus

Injuriæ

Corpora adventitia 459. Laceratio 460. Dyspepsia 461. Gastrodynia

462. Pyrosis 463. Vomitus Dilatation Rétrécissement Fistule gastrique Hernie Cancer Colloïde Tumeurs non malignes

Maladie parasitaire Blessures

Corps étrangers Déchirure Dyspepsie Gastrodynie

Pyrosis Vomissement

MORBI INTESTINORUM.

464. Enteritis Entérite Enteritis Enteritide 465. Inflammatio cæci Typhlite Blinddarment-Tiflitide intestini zündung 466. Dysenteria Dysenterie Ruhr. Syn. Dy-Dissenteria senterie 467. Exulceratio Ulcération Verschwärung Ulcerazione 468. Intestina perforata Perforation Perforation Perforazione 469. Abscessus sub pe-Abcès sous-péri-Abscessim Subperitonæo ortus tonéal ritonealgewebe toneale 470. Abscessus sterco-Abcès stercoral Kothabscess. Syn. Ascesso fecale rosus

Cardialgie Sodbrennen Erbrechen

Fæcalabscess

Ascesso nel tessuto sotto-peri-

Dilatazione

Ernia

Cancro

Colloide

maligni

tiche

Lesioni

Malattie parasi-

Corpi stranieri

Lacerazione

Gastrodinia

Dispepsia

Pirosi

Vomito

Tumor

Ristringimento

Fistola gastrica

non

Erweiterung Strictur Magenfistel Bruch Krebs Colloid Gutartige Geschwülste

Parasitische Krankheit Verletzungen

Fremde Körper Zerreissung Dyspepsie Gastrodynie. Syn.

- 450. Chronic ulcer.
- 451. *Hæmatemesis.
- 452. Perforation.

Note.—The cause of the perforation, when ascertained, should be stated.

97

- 453. *Dilatation.
- 454. *Stricture.
- 455. Gastric fistula.
- 456. Hernia.
- (44¹.) Cancer.
- (451.) Colloid.
- 457. Non-malignant tumours.

Return such tumours here according to the list at p. 19.

458. Parasitic disease.

Return cases of this class according to the list at p. 232. (Nos. 46, 47.)

(1066 Injuries.

-71.)

- (1074.) Foreign bodies.
- 459. Spontaneous laceration.
- 460. Dyspepsia.
- 461. Gastrodynia.
- 462. Pyrosis.
- 463. *Vomiting.

DISEASES OF THE INTESTINES.

- 464. Enteritis.
- 465. Typhlitis.
- 466. Dysentery.
- 467. Ulceration.
- 468. Perforation.
- 469. Abscess in the sub-peritoneal tissue.

470. Fæcal abscess.

^{*} When the cause of this affection has been ascertained, the case should be returned under the head of the primary disease, the secondary affection being also specified.

LATIN EQ. 471. Fistula Fistula stercorosa. Idem valet Anus nothus Fistula vesicam inter et intestina 472. Hæmorrhagia 473. Melæna 474. Dilatatio 475. Tympanites 476. Obstructio 477. Strictura 478. Intestina in se suscepta 479. Strangulatio interna a. Mesenterii b. Mesocoli 480. Hernia a. Reponendi patiens b. Reponendi non patiens c. Obstructa d. Inflammata e. Strangulata 1. Diaphragmatica 2. Epigastrica 3. Ventralis 4. Umbilicaris 5. Lumbaris 6. Inguinalis a. Obliqua b. Recta c. Imperfecta d. Scrotalis

- e. Ingenita
- f. Infantilis

FRENCH Fistule Anus contre nature. Syn. Anus artificiel Fistule vesico-intestinale

Hémorragie

Melæna Dilatation Tympanite

Obstruction Rétrécissement Intussusception. Syn. Invagination Étranglement interne Mésentérique Mésocolique

Hernie Réductible Irréductible

> Engouée Enflammée Étranglée Diaphragmatique Épigastrique

Ventrale Ombilicale Lombaire Inguinale Oblique

Directe

Incomplète Scrotale

Congénitale De l'enfance German Fistel Kothfistel

Blasendarm-Fistel

Blutung. Syn. Haemorrhagie Melaena Erweiterung Tympanites. Syn. Meteorismus Verstopfung Strictur Intussusception. Einstül-Syn. pung Innere Einschnürung. Mesenterische Mesocolische Bruch Reducirbarer Nichtreducirbarer

> Obstruirter Entzündeter Eingeklemmter Zwerchfellbruch

Epigastrischer

Bruch Bauchbruch

Nabelbruch

Lendenbruch

Leistenbruch

Aeusserer Leistenbruch Innerer Leistenbruch Unvollständiger Leistenbruch Hodensackbruch Angeborener Der Kinder ITALIAN Fistola Ano artificiale

Fistola vescico-intestinale Emorragia

Melena Dilatazione Timpanite

Ostruzione Ristringimento Invaginamento

Strozzamento interno Mesenterico Mesocolico Ernia Reducibile Irreducibile

> Intasata Infiammata Strozzata Diaframmatica Epigastrica

Ventrale Ombelicale Lombare Inguinale Obliqua

Diretta

Incompleta

Scrotale Congenitale Infantile

DISEASES OF THE DIGESTIVE SYSTEM.

471. Fistula.

a. Fæcal fistula. Synonym, Artificial anus.

(561.) Vesico-intestinal fistula.

472. Hæmorrhage.

- 473. Melæna.
- 474. *Dilatation.
- 475. *Tympanites.
- 476. *Obstruction.
- 477. Stricture.
- 478. Intussusception.
- 479. Internal strangulation. a. Mesenteric.
 - b. Mesocolic.
- 480. Hernia,
 - nernia,
 - a. Reducible. b. Irreducible.
 - . Ifrequeible.
 - c. Obstructed.
 - d. Inflamed.
 - e. Strangulated.
 - 1. Diaphragmatic.
 - 2. Epigastric.
 - 3. Ventral.
 - 4. Umbilical.
 - 5. Lumbar.
 - 6. Inguinal.
 - a. Oblique.
 - b. Direct.
 - c. Incomplete.
 - d. Scrotal.
 - e. Congenital.
 - f. Infantile.

^{*} When the cause of this affection has been ascertained, the case should be returned under the head of the primary disease, the secondary affection being also specified.

LATIN EQ.

7. Femoralis

8. Obturatoria

9. Perinealis 10. Pudendalis

11. Vaginalis

12. Ischiadica

- 481. Morbi velamentorum herniarum
 - a. Inflammatio

b. Interclusa hernia fibrinæ profluvio

- c. Suppuratio d. Hydrops
- e. Corpora mobilia
- f. Laceratio

Carcinoma Morbus collodes

482. Tumores non maligni

a. Polypus 483. Morbus parasiticus

Concreta 483*. Deformitates ingenitæ Corpora adventitia Injuriæ 484. Alvus soluta

Cholera simplex

a. Diarrhœa cholerica

485. Paralysis
486. Colum *Colum ex plumbo*487. Alvus adstricta

488. Exulceratio

FRENCH Fémorale Obturatrice

Périnéale Des grandes lèvres

Vaginale Ischiatique

Maladies des sacs herniaires Inflammation Épanchement séreux

Suppuration Hydropisie Corps étrangers Déchirure

Cancer Colloïde Tumeurs non malignes

Polype Maladie parasitaire

Concrétions Vices de conformation Corps étrangers

Blessures Diarrhée

Choléra simple

Choléra asiatique Cholérine

Paralysie Colique *Colique de plomb* Constipation

MORBI RECTI INTESTINI ET ANI. Ulcération Geschwürsbildurg

GERMAN Schenkelbruch Bruch der eirunden Löcher Mittelfleischbruch Bruch der äusseren Schamlippe Scheidenbruch Hüftbeinbruch

Krankheiten der Bruchsäcke Entzündung

> Faserstoffiger Erguss mit Verschliessung

Vereiterung Wassersucht Bewegliche Körper Zerreissung

Krebs Colloid Gutartige Geschwülste

Polyp Parasitische

Krankheit

Concretionen Missbildungen

Fremde Körper

Verletzungen Durchfall. Syn. Diarrhöe Sporadische Cholera Asiatische Cholera Choleraartige Diarrhöe

Lähmung Kolik *Blei-Kolik* Verstopfung ITALIAN Femorale Otturatoria

Perineale Pudendale

Vaginale Ischiatica

Malattie dei sacchi erniarii Infiammazione Stravaso fibrinoso

> Suppurazione Idropisia Corpi mobili Lacerazione

Cancro Colloide Tumori non maligni

Polipo

Malattia parasitica

Concrezioni Vizi de conformazione Corpi stranieri

Lesioni Diarrea

Colera semplice

Colera maligno Colerina

Paralisi Colica Colica litargirosa Costipazione

Ulcerazione

- 7. Femoral.
- 8. Obturator.
- 9. Perineal.
- 10. Pudendal.
- 11. Vaginal.
- 12. Ischiatic.

481. Diseases of hernial sacs.

- a. Inflammation.
- b. Fibrinous effusion with closure.
- c. Suppuration.
- d. Dropsy.
- e. Movable bodies.
- f. Laceration.
- (44¹.) Cancer.
- (45¹.) Colloid.
- 482. Non-malignant tumours.

Return such tumours here according to the list at p. 19.

- a. Polypus.
- 483. Parasitic disease.

Return cases of this class according to the list at p. 232. (Nos. 1-3, 8-13, 15-20, 24, 25, 27, 32, 34, 35.)

- (1075.) Concretions.
- 483*. Malformations.

With the exception of hernia, which will appear under 480, return such cases here according to the list at pages 239, 245.

- (1075.) Foreign bodies.
- (1066 Injuries.

-71.)

- 484. Diarrhea.
- (17.) Simple cholera.
- (18.) Malignant cholera.
 - a. Choleraic diarrhæa.
- 485. *Paralysis.

486. Colic.

(908^a.) Lead colic.

487. Constipation.

DISEASES OF THE RECTUM AND ANUS.

488. Ulceration.

* When the cause of this affection has been ascertained, the case should be returned under the head of the primary disease, the secondary affection being also specified.

LATIN Eq. 489. Abscessus 490. Fistula in ano

> Fistula rectum inter et vesicam

Fistula rectum inter et iter urinæ

Fistula rectum inter et vaginam

491. Hæmorrhoïdes *a.* Interiores *b.* Exteriores
492. Hæmorrhagia e

recto intestino 493. Rhagades ani

494. Prolapsio

495. Strictura Syphilis recti intestini

496. Condyloma ani

Carcinoma recti intestini Carcinoma ani

497. Tumores non maligni recti intestini

497*. Morbus parasiticus

497[†]. Deformitates ingenitæ

Injuriæ

Corpora adventitia 498. Neuralgia 499. Spasmus ani

500. Pruritus ani

French Abcès Fistule à l'anus

Fistule recto-vésicale

Fistule recto-uréthrale

Fistule recto-vaginale

Hémorroïdes Interne Externe Hémorragie rectale Fissure à l'anus

Prolapsus

Rétrécissement Syphilis du rectum Condyloma de l'anus Cancer du rectum Cancer de l'anus Tumeurs non malignes du rectum

Maladie parasitaire Vices de conformation

Blessures

Corps étrangers Névralgie Spasme du sphincter Prurit

GERMAN Abscess Afterfistel. Syn. Fistula ani Fistula recto-vesicalis. Syn. Mastdarmblasenfistel Fistula recto-urethralis. Syn. Mastdarmharnröhrenfistel Fistularecto-vaginalis. Syn. Mastdarmscheidenfistel Haemorrhoiden Innere Acussere Blutung vom Mastdarm Fissura ani. Syn. Fissur des Afters Vorfall. Syn. Prolaps Strictur Syphilis des Mastdarms Condylom des Afters Krebs des Mastdarms Krebs des Afters Ge-Gutartige schwülste am Mastdarm Parasitische Krankheit Missbildungen

Cholernic di

Verletzungen

Fremde Körper Neuralgia Krampf des Sphincter Ani Pruritus Ani ITALIAN Ascesso Fistola dell' ano

Fistola retto-vescicale

Fistola retto-uretrale

Fistola retto-vaginale

Emorroidi Interne

Esterne

Emorragia dall' intestino retto Fissure dell' ano

Procidenza

Ristringimento Sifilide dell' intestino retto Condiloma dell' ano Cancro dell' intestino retto Cancro dell'ano Tumori non maligni dell' intestino retto Malattia parasitica Vizi di conformazione

Lesioni

Corpi stranieri Nevralgia Spasmo dello sfintere dell' ano Prurito all' ano 489. Abscess.

490. Fistula in ano.

(562.) Recto-vesical fistula.

(600.) Recto-urethral fistula.

(676.) Recto-vaginal fistula.

491.	Hæmorrhoids.	
	a. Internal.	
	b. External.	
492.	Hæmorrhage from the rectum.	
100	Cimbosa Cimbosa	
493.	Fissure of the anus.	
494.	Prolapsus.	
	Dépôt fibroide Fibróze Ablige-	
	*Stricture.	
$(43^{1}.)$	Syphilis of the rectum.	
496.	Condyloma of the anus.	
(44 ¹ .)	Cancer of the rectum.	
(441.)	Cancer of the anus.	
497.	Non-malignant tumours of the rectum. Return such tumours here ad	cording to the
	list at p. 19.	-am non sorior
497*.	Parasitic disease.	
	Return cases of this class her	re according to
1051	the list at p. 233. (See No. 10.)	
4977.	Malformations.	Provention of the Prove
	Return such cases here accor at p. 239.	ding to the hst
(1081	Injuries.	
-82		
(1089.)Foreign bodies in the rectum.	
498.		
499.	Spasm of the sphincter ani.	

500. Pruritus ani.

* When the cause of this affection has been ascertained, the case should be returned under the head of the primary disease, the secondary affection being also specified.

	MORBI JECINORIS.			
	LATIN EQ.	FRENCH	German	ITALIAN
501.	Hepatitis	Hépatite	Leberentzündung. Syn. Hepatitis	Epatitide
502.	Abscessus	Abcès	Abscess	Ascesso
	Inflammatio pyæ- mica et abscessus	Inflammation et abcès pyohémi- ques	Pyaemische Ent- zündung und Abscess	Infiammazione piemica ed as- cesso
503.	Atrophia acuta	Atrophie aiguë	Acute Atrophie	Atrofia acuta
504.	Amplificatio sim- plex. <i>Idem va-</i> <i>let</i> Congestio je- cinoris	Congestion	Einfache Vergrös- serung. Syn. Congestion der Leber	Aumento di vo- lume semplice. Sin. Conges- tione del fegato
505.	Crassitudo vela- menti aucta	Epaississement de la capsule de Glisson	Verdickung der Kapsel	Ingrossamento della capsula
506.	Cirrhosis	Cirrhose	Cirrhosis	Cirrosi
507.	Jecur adiposum	Foie gras	Fettleber. Syn. Fettige Entar- tung der Leber	Fegato grassoso
508.	Deposita fibrosa	Dépôt fibroïde	Fibröse Ablage- rung	Deposito fibroide
509.	Jeeur lardaceum. <i>Idem valent</i> Mor- bus jecinoris amylodes, Jecur cereum	Foie lardacé. <i>Syn.</i> Maladie amy- loïde du foie	Speckleber. Syn. Speckige oder amyloide Ent- artung der Le- ber	Fegato lardaceo. <i>Sin.</i> Malattia amiloidea del fegato
	Deposita ex sy- philide	Syphilitique	Syphilitische Ab- lagerung	Deposito sifilitico
	Carcinoma	Cancer	Krebs	Cancro
	Morbus collodes	Colloïde	Colloid	Colloide
510.	Tumores non ma- ligni	Tumeurs non ma- lignes	Gutartige Ge- schwülste	Tumori non ma- ligni
511.	Cystis	Cyste	Cyste	Cistide]
100	Tubercula	Tubercule	Tuberkel	Tubercolo
512.	Morbus parasiticus	Maladie parasi- taire	Parasitische Krankheit	Malattia parasi- tica
512	*. Deformitates in- genitæ	Vices de confor- mation	Missbildungen	Vizi di conforma- zione
	Injuriæ	Blessures	Verletzungen	Lesioni
513.	Morbus regius	Jaunisse	Gelbsucht. Syn. Icterus	Itterizia
514.	Vena portarum in- terclusa	Obstruction de la veine porte	Verstopfung der Pfortader	Ostruzione della vena porta

DISEASES OF THE LIVER.

- 501. Hepatitis.
- 502. Abscess. *Note.*—When abscess of the liver is associated with dysentery, injury, or any other condition, the fact should be stated.
- (31.) Pyæmic inflammation and abscess.
- 503. Acute atrophy.
- 504. Simple enlargement. Synonym, Congestion of the liver.
- 505. Thickening of the capsule.
- 506. Cirrhosis.
- 507. Fatty liver.
- 508. Fibroid deposit.
- 509. Lardaceous liver. Synonyms, Amyloid disease of the liver. Waxy liver.

Note.—Such cases have been described under the name of Scrofulous disease of the liver.

(431.) Syphilitic deposit.

- (44¹.) Cancer.
- (45¹.) Colloid.
- 510. Non-malignant tumours.

Return such tumours here according to the list at p. 19.

511. Cyst.

(491.) Tubercle.

512. Parasitic disease.

Return cases of this class according to the list at p. 233. (Nos. 14, 21-23, 25, 28, 34, 35.) 512*. Malformation.

Return such cases here according to the list at p. 239.

(1066 Injuries.

-71.)

513. Jaundice. Synonym, Icterus.

514. Obstruction of the vena portæ.

MORBI DUCTUUM JECINORIS ET VESICULÆ FELLIS.

	LATIN EQ.	FRENCH	German	Italian
515.	Inflammatio	Inflammation	Entzündung	Infiammazione
516.	Ulcus	Ulcère	Geschwür	Ulcera
517.	Membranæ per-	Perforation	Perforation	Perforazione
	foratæ	hen absees of the h	H-Abra	
	Fistula biliosa	Fistule biliaire	Gallenfistel	Fistola biliare
518.	Obstructio	Obstruction	Verstopfung	Ostruzione
	Carcinoma	Cancer	Krebs	Cancro
519.	Morbus parasiticus	Maladie parasi-	Parasitische Krankheit	Malattie parasi-
		taire	Krankhen	tiche
		1. Synonym, Com	mananagada a ofiquità	105
1000	Calculi fellei	Calculs biliaires	Gallensteine	Calcoli biliari
	a. Transitus per ductus calculorum felleorum	Coliques hépa- tiques	Abgang von Gal- lensteinen durch den Gallengang	Passagio di calcoli attraverso il con- dotto
520*.	. Deformitates in- genitæ	Vices de confor- mation	Missbildungen	Vizi di conforma- zione
	Injuriæ	Blessures	Verletzungen	Lesioni
			Tatis inves	
		MORBI PANC	REATIS.	
521.	Abscessus	Abcès	Abscess	Ascesso
522.	Obstructio ductus	Obstruction du	Verstopfung des	Ostruzione del
		canal pancréa- tique	Ductus	condotto
	Carcinoma	Cancer	Krebs	Cancro
	Morbus collodes	Colloïde	Colloid	Colloide
523.	Calculi	Calculs	Steine	Calcoli
	L'anni annes.	Morbi Lii	INTE	
			Cancer, Junitor	
	Splenitis	Splénite	Milzentzündung	Splenitide
	Abscessus	Abcès	Abscess	Ascesso
	Inflammatio pyæ- mica et abscessus	Inflammation et abces pyohé-	Pyaemische Ent- zündung und	Infiammazione piemica ed as-
	a	mique	Abscess	cesso
526.	Congestio	Congestion	Anschwellung. Syn. Milztumor	Congestione
527.	Deposita fibrinosa	Dépôt fibrineux	Fibrinöse Ablage- rung	Deposito fibri- noso
	Hypertrophia	Hypertrophie	Hypertrophie	Ipertrofia
	a. Leucocythæmia	Leucocythémie	Leukaemie. Syn. Leucocythaemie	Leucocitemia
529.	Lien lardaceus.	Dégénérescence	Speckige Entar-	Milza lardacea.

Maladie

loïde

lardacée. Syn.

amy-

tung.

artung

Amyloide Ent-

Syn.

Sin. Malattia

amiloide

lardaceus. 529. Lien valent, Idem Morbus amylodes, Lien cereus

DISEASES OF THE DIGESTIVE SYSTEM.

107

DISEASES OF THE HEPATIC DUCTS AND GALL BLADDER.

- 515. Inflammation.
- 516. Ulcer.
- 517. Perforation.

a. Biliary fistula.

- 518. Obstruction.
- (44¹.) Cancer.
- 519. Parasitic disease.

Return cases of this class according to the list at p. 233. (No. 25.)

520. Gallstones.

a. Passage of gallstones through the duct.

520*. Malformations.

Return such cases here according to the list at pp. 239, 241.

(1066 Injuries.

-71.)

DISEASES OF THE PANCREAS.

- 521. Abscess.
- 522. Obstruction of the duct.
- (441.) Cancer.
- (45¹.) Colloid.
- 523. Calculi.

DISEASES OF THE SPLEEN.

- 524. Splenitis.
- 525. Abscess.
- (31.) Pyæmic inflammation and abscess.
- 526. Congestion. Synonym, Ague cake.
- 527. Fibrinous deposit.
- 528. Hypertrophy.

a. Leucocythæmia.

529. Lardaceous spleen. Synonyms, Amyloid disease. Waxy spleen.

	108		
LATIN EQ.	FRENCH	GERMAN	ITALIAN
Carcinoma	Cancer	Krebs	Cancro
Morbus collodes	Colloïde	Colloid	Colloide
Tubercula	Tubercule	Tuberkel	Tubercolo
530. Morbus parasiticus	Maladie parasi- taire	Parasitische Krankheit	Malattia parasiti- ca
Diruptio	Rupture	Ruptur. Syn. Zer- reissung	Rottura
	Morbi Periz	TONÆI.	in with
531. Peritonitis	Péritonite	Bauchfellent- zündung	Peritonitide
a. Metroperitonitis. Idem valet Peritonitis puerperarum	Métropéritonite puerpérale	Metroperitonitis. Syn. Puerperale peritonitis	Metroperitonitide. Sin. Peritonitide puerperale
b. Peritonitis longa	Chronique	Chronische Perito- nitis	Cronica
c. Peritonitis suppurans d. Peritonitis tubercu- losa	Suppurative Tuberculeuse	Eiterige Peritonitis <i>Tuberkulöse</i>	Suppurativa Tubercolosa
e. Peritonæum adhærens	Adhérences du péritoine	Verwachsungen des Bauchfells	Aderenze del peri- toneo
532. Ascites	Ascite	Ascites. Syn. Bauchwasser- sucht	Ascite
532*.Tumores non ma- ligni	Tumeurs non ma- lignes	Gutartige Ge- schwülste	Tumori non ma- ligni
Carcinoma	Cancer	Krebs	Cancro
Morbus collodes	Colloïde	Colloid	Colloide
533. Morbus parasiticus	Maladie parasi- taire	Parasitische Krankheit	Malattia parasiti- ca
Injuriæ	Blessures	Verletzungen	Lesioni
Me	ORBI GLANDULARU	M MESENTERII.	A MART
534. Inflammatio	Inflammation	Entzündung	Infiammazione
535. Abscessus	Abcès	Abscess	Ascesso
536. Amplificatie	Engorgement	Anschwellung	Ingrossamento
Carcinoma	Cancer	Krebs	Cancro
537. Tumores non ma- ligni	Tumeurs non ma- lignes	Gutartige Ge- schwülste	Tumori non ma ligni
Tubercula	Tubercule	Tuberkel	Tubercolo
Tabes mesenterica	Carreau	Mesenterial- tuberkulöse	Tabe mesenteric.

- (44¹.) Cancer.
- $(45^1.)$ Colloid.
- (49¹.) Tubercle.
- 530. Parasitic diseases.

Return cases of this class according to the list at p. 233. (No. 22.)

(1066.)*Rupture*.

DISEASES OF THE PERITONEUM.

- 531. Peritonitis.
- (719) a. Metro-peritonitis. Syn. Puerperal peritonitis.
 - b. Chronic peritonitis.
 - c. Suppurative peritonitis.
- (49¹.) d. Tubercular peritonitis.
 - e. Adhesions of the peritoneum.

532. *Ascites.

532*. Non-malignant tumours.+

Return such tumours here according to the list at p. 19.

- (44¹.) Cancer.
- (451.) Colloid.
- 533. Parasitic disease

Return cases of this class according to the list at p. 233. (Nos. 4, 14, 22.)

(1067 Injuries.

-70.)

DISEASES OF THE MESENTERIC GLANDS.

- 534. Inflammation.
- 535. Abscess.
- 536. Enlargement.
- (44¹.) Cancer.
- 537. Non-malignant tumours.

Return such tumours here according to the list at p. 19.

(49¹.) Tubercle.

(49¹.) Tabes mesenterica.

* When the cause of this affection has been ascertained, the case should be returned under the head of the primary disease, the secondary affection being also specified.

† Non-malignant tumours in the abdomen of uncertain seat must be returned under this heading.

MORBI URINÆ APPARATUS.

MORBI RENUM.

LATIN Eq. 538. Morbus Brightii. *Idem valet* Albuminuria

FRENCH Maladie de Bright. Syn. Albuminurie

GERMAN Bright'sche Krankheit.*Syn.* Albuminurie ITALIAN Malattia di Bright. Albuminuria

- 1. Morbus Brightii acutus. Idem valent Albuminuria acuta, Nephritis desquamans acuta, Anasarca renalis acuta
- 2. Morbus Brightii longus. Idem valet Albuminuria longa
- a. V.-Renes granulosi. *Idem valent* Renes granulatim contracti, Nephritis desquamans longa, Renes podagrici
- b. V.-Renes adiposi
- c. V.-Renes lardacei. *Idem valent* Morbus amylodes, Renes cerei
- 539. Nephritis suppurans
- 540. Abscessus
- 541. Pyelitis
- 542. Deposita fibrinosa

543. Hydrops renum

Maladie de Bright aiguë. Syn. Albuminurie aiguë, Néphrite desquamative, Anasarque aiguë d'origine rénale

Maladie de Bright chronique. Syn. Albuminurie chronique

Rein granuleux Syn. Reins goutteux, Reins contractés, Néphrite desquamative chronique Rein gras

Rein lardacé. Syn. Maladie amyloïde

Néphrite suppurée

Abcès Pyélite Dépôt fibrineux

Kystes

Acute Bright'sche Krankheit. Syn. Acute parenchymatöse Nephritis

Chronische Bright'sche Krankheit

Chronische parenchymatöse Nephritis, Gichtische Nierenentartung, Stadium der Atrophie Fettige Entartung der Niere Amyloide Entartung der Niere

Interstitielle Nephritis Abscess Pyelitis Fibrinöse Ablagerung Hydronephrose Malattia di Bright acuta. Sin. Albuminuria acuta, Nefritide desquamativa acuta, Idropisia renale acuta Malattia di

Bright cronica

Rene granulare. Sin. Rene granulare contratto, Nefritide desquamativa cronica, Rene artritico

Rene grassoso

Rene lardaceo. Sin. Malattia amiloide, Rene ceroso

Nefritide suppurativa Ascesso Pielitide

Deposito fibrinoso

Idronefrosi

DISEASES OF THE URINARY SYSTEM.

Register the diseases printed here in *Italics*, not under this heading, but at the place referred to in each instance by number.

DISEASES OF THE KIDNEY.

- 538. Bright's disease. Synonym, Albuminuria. Definition: A generic term including several forms of acute and chronic disease of the kidney, usually associated with albumen in the urine, and frequently with dropsy, and with various secondary diseases resulting from deterioration of the blood.
 - 1. Acute Bright's disease. Synonyms, Acute albuminuria, Acute desquamative nephritis, Acute renal dropsy.
 - 2. Chronic Bright's disease. Synonym, Chronic albuminuria.

Sub-divisions :

a. Granular kidney. Synonyms, Contracted granular kidney, Chronic desquamative nephritis, Gouty kidney.

b. Fatty kidney.

- c. Lardaceous kidney. Synonyms, Amyloid disease, Waxy kidney.
- 539. Suppurative nephritis. *Definition*: Inflammation with suppuration of the substance of the kidney.
- 540. Abscess.
- 541. Pyelitis.
- 542. Fibrinous deposit.
- 543. Hydronephrosis. *Definition*: A dilatation of the pelvis and glandular substance of the kidney into one or more cysts by retained secretion.

LATIN EQ.	FRENCH	German	ITALIAN
544. Hypertrophia	Hypertrophie	Hypertrophie	Ipertrofia
545. Atrophia	Atrophie	Atrophie	Atrofia
Carcinoma	Cancer	Krebs	Cancro
546. Tumores non ma-	Tumeurs non ma-	Gutartige Ge-	Tumori non ma-
ligni	lignes	schwülste	ligni
547. Cystis simplex	Kyste	Einfache Cyste	Ciste semplice
548. Cystis urinalis (ex	Kyste urinaire	Urincyste (von	Ciste urinaria (da
injuriâ)	1	Verletzung)	lesioni)
Tubercula	Tubercule	Tuberkel	Tubercolo
549. Morbus parasiticus	Maladie parasi-	Parasitische	Malattia parasi-
	taire	Krankheit	tica
550. Calculus	Calcul	Stein	Calcolo
551. Descensus calculi	Colique néphri-	Abgang eines	Passaggio d' un
per ureteres	tique. Syn. Pas-	Steins durch	calcolo lungo
adapted when	sage de calcul	den Ureter	l' uretere
A second s	dans l'uretère	dinan menoria	
552. Deformitates in-	Vices de confor	Missbildungen	Vizi di conforma-
genitæ	mation		zione
Injuriæ	Blessures	Verletzungen	Lesioni
ingaria	Dicosarco	, cricisanyen	Lesioni
553. Hæmaturia renalis	Hématurie	Blutharnen. Syn.	Ematuria renale
		Nierenblutung	
554. Urina suppressa.	Suppression d'u-	Harnverhaltung	Soppressione dell'
Idem valet Is-	rine		orina. Sin.
churia renalis	D: 1.		Iscuria renale
Diabetes. Idem valet Diabetes	Diabèle. Syn. Diabète sucré,	Diabetes. Syn. Zuckerharn-	Diabete. Sin. Diabete melito
mellitus	Glycosurie	ruhr	Diabete metito
555. Urina frequens	Diurèse	Vermehrter	Diuresi
		Harnabgang	Diarcor
556. Renes mobiles	Rein mobile	Abnorme Beweg-	Rene mobile
		lichkeit der	
		Niere	
	Morbi Vi	ESICÆ.	
557. Cystitis. Idem	Cystite. Syn. Ca-	Blasenentzün-	Cistitide. Sin.
valet Catarrhus	tarrhe de la ves-	dung	Catarro della
vesica	sie	The state of the s	vescica
a. Acuta	Aiguë	Acute. Syn. Acuter	Acuta
b. Longa.	Chronique	Blasencatarrh Chronische. Syn.	Cronica
or nonger	omonique	Chronischer Bla-	Cronica
	All the need of the second	sencatarrh	
558. Exulceratio	Ulcération	Geschwürsbil- dung	Ulcerazione

- 544. Hypertrophy.
- 545. Atrophy.
- (44¹.) Cancer.
- 546. Non-malignant tumours.

Return such tumours here according to the list at p. 19.

113

- 547. Simple cyst.
- 548. Urinary cyst (from injury).
- (49¹.) Tubercle.
- 549. Parasitic disease.

Return cases of this class according to the list at pp. 232. (Nos. 8, 14, 22, 29.)

- 550. Calculus.
- 551. Calculus in the ureter.

552. Malformations. Return cases of this class according to the list at p. 241, 243.
(1066 Injuries. -71.)

- 553. *Hæmaturia renalis.
- 554. *Suppression of urine. Synonym, Ischuria renalis.
- (52.) Diabetes. Syn. Diabetes mellitus.
- 555. *Diuresis.
- 556. Movable kidney.

DISEASES OF THE BLADDER.

557. Cystitis. Synonym, Catarrh of the bladder.

a. Acute.

*b. Chronic.

558. Ulceration.

^{*} When the cause of this affection has been ascertained, the case should be returned under the head of the primary disease, the secondary affection being also specified.

mation

Blessures

	LATIN EQ.	FRENCH
559.	Suppuratio	Suppuration
	Sphacelus	Gangrène
	Fistula vesicam	Fistule vésico-in-
	inter et intestina	testinale
562.	Fistula rectum	Fistule recto-vési-
	inter et vesicam	cale
		Constant in
	Fistula uterum	Fistule utéro-vési-
	inter et vesicam	cale
	Fistula vesicam	Fistule vésico-va-
	inter et vaginam	ginale
	Hypertrophia	Hypertrophie
564.	Distentio	Distension
	a. Vesica in sacculos	Verrie à peaber
	partita	Vessie à poches
	b. Vesica rupta	Rupture
565.	Vesica inversa	Inversion
566.	Vesica foras patens	Extroversion
	Hernia	Hernie
	Carcinoma	Cancer
568.	Tumor fibrosus	Tumeur fibreuse
569.	Tumor villosus	Tumeur villeuse
570.	Calculus	Calcul
	a. Acidum uricum	Acide urique
	b. Ammoniæ uras	Urate d'ammonia
	c. Oxidum uricum. Idem valet Oxidum	Oxide xanthique
	xanthicum	
	d. Calcis oxalas	Oxalate de chaux '
	e. Oxidum cysticum	Oxide cystique
	f. Calcis phosphas	Phosphate de chaux
	g. Phosphas triplex	Triple phosphate
	h. Calculus fusilis	Fusible
	i. Calcis carbonas k. Calculus fibrinosus	Carbonate de chaux Fibrineux
	<i>l</i> . Urosteatoma	Urostealithe
	m. Calculus sanguineus	Sang
	Corpora adventitia	Corps étrangers
5/1	. Hæmaturia (ex vesicâ)	Hématurie
571	*. Deformitates in-	Vices de confor-

genitæ

Injuriæ

5

GERMAN Eiterung Brand Blasendarmfistel Fistula recto-vesicalis. Syn. Mastdarmblasenfistel Gebärmutter-Blasenfistel Blasen-Scheidenfistel Hypertrophie Abnorme Ausdehnung Divertikel der Blase Zerreissung Inversion Extroversion Hernia Krebs Fibröse Geschwulst Zottengeschwulst Stein Harnsäure Harnsaures Am-

> Oxalsaurer Kalk Cystin Phosphorsaurer Kalk

moniak

Xanthoxyd

Trippelphosphat Schmelzbarer Kohlensaurer Kalk Fibrinöser Stein Urostealith Blutsteine

Fremde Körper Blutharnen (Blasenblutung) Missbildungen

Verletzungen

ITALIAN Suppurazione Gangrena Fistola vescico-intestinale Fistola rettovescicale

Fistola uterovescicale vescico-Fistola vaginale Ipertrofia Dilatazione

Vescica a diverticoli Rottura Inversione Estrofia Ernia Cancro Tumore fibroso

Tumore villoso Calcolo Acido urico Urato d'ammoniaca

> Ossido urico. Sin. Ossido xantico

Ossalato di calce Ossido cistico Fosfato di calce

Fosfato triplice Fusibile Carbonato di calce Fibrinoso Urostealite Calcoli di sangue

Corpi stranier Ematuria

Vizi di conformazione Lesioni

DISEASES OF THE URINARY SYSTEM.

115

- 559. Suppuration.
- 560. Sloughing.
- 561. Vesico-intestinal fistula.
- 562. Recto-vesical fistula.

(660.) Utero-vesical fistula.

(675.) Vesico-vaginal fistula.

- 563. Hypertrophy.
- 564. *Distension. *a.* Sacculated bladder.

b. Rupture.

- 565. Inversion.
- 566. Extroversion.
- 567. Hernia.
- (44¹.) Cancer.
- 568. Fibrous tumour.
- 569. Villous tumour.
- 570. Calculus.
 - a. Uric acid.
 - b. Urate of ammonia.
 - c. Uric oxide. Synonym, Xanthic oxide.
 - d. Oxalate of lime.
 - e. Cystic oxide.
 - f. Phosphate of lime.
 - g. Triple phosphate.
 - h. Fusible.
 - i. Carbonate of lime.
 - k. Fibrinous.
 - 1. Urostealith.
 - m. Blood calculus.
 - Foreign bodies.
- 571. *Hæmaturia (Vesical).
- 571*. Malformations.

Return such cases according to the list at pp. 243, 245.

(1083, Injuries.

1091.)

* When the cause of this affection has been ascertained, the case should be returned under the head of the primary disease, the secondary affectionbeing also specified.

LATIN EQ.	FRENCH	German	ITALIAN	
572. Paralysis	Paralysie	Lähmung	Paralisi	
573. Vesica irritabilis	Irritabilité	Reizbarkeit	Irritabilità	
574. Spasmus	Spasme	Krampf	Spasmo	
575. Neuralgia	Névralgie	Neuralgie	Nevralgia	
576. Incontinentia urinæ	Incontinence d'u- rine	Incontinentia urinae	Enuresi	
577. Retentio urinæ	Rétention d'urine	Harnverhaltung	Ritenzione d'orina	
Morbi Glandulæ Prostatæ.				
578. Inflammatio	Inflammation	Entzündung	Infiammazione	
a. Acuta	Aiguë	Acute	Acuta	
5. Longa	Chronique	Chronische	Cronica	
579. Exulceratio	Ulcération	Geschwürsbil- dung	Ulcerazione	
580. Abscessus	Abcès	Abscess	Ascesso	
581. Atrophia	Atrophie	Atrophie	Atrofia	
Carcinoma	Cancer	Krebs	Cancro	
582. Tumores non malig- ni. <i>Idem valet</i> Lobus prostatæ amplificatus	Tumeurs non ma- lignes. Syn. Engorgement de la prostate	Gutartige Ge- schwülste. Syn. Hypertrophie der Prostata	Tumori non ma- ligni.	
582*. Amplificatio longa	Congestion chro- nique	Chronische Ver- grösserung	Aumento di vo- lume cronico	
583. Cystis	Kyste	Cyste	Ciste	
Tubercula	Tubercule	Tuberkel	Tubercolo	
584. Calculi	Calculs	Steine	Calcoli	

GONORRHEA ET ADDITAMENTA GONORRHEE.

Gonorrhœa	Gonorrhée	Tripper. Syn. Go- norrhöe	Gonorrea
a. Marium	Chez l'homme	Bei Männern	. Nel maschio
b. Fæminarum	Chez la femme	Bei Frauen	Nella femmina
Balanitis	Balanite	Eicheltripper. Syn. Balanitis	Balanitide
Herpes præputii	Herpes prepu- tialis	Herpes praepu- tialis	Erpete prepuziale
Phimosis	Phymosis	Phimosis	Fimosi
Paraphimosis	Paraphymosis	Paraphimosis	Parafimosi
Inguen	Bubon	Bubo	Bubone
Abscessus lacu- narum	Abcès des la- cunes	Abscess der La- cunae	Ascesso lacunare
	 b. Fœminarum Balanitis Herpes præputii Phimosis Paraphimosis Inguen Abscessus lacu- 	a. Marium Chez Ihomme b. Fœminarum Chez la femme Balanitis Balanite <i>Herpes præputii Herpes prepu- tialis</i> Phimosis Phymosis Paraphimosis Paraphymosis Inguen Bubon Abscessus lacu- Abcès des la-	a. MariumChez IhommeBei Männernb. FæminarumChez la femmeBei FrauenBalanitisBalaniteEicheltripper. Syn. BalanitisHerpes præputiiHerpes prepu- tialisHerpes praepu- tialisPhimosisPhymosisPhimosisParaphimosisParaphymosisParaphimosisInguenBubonBuboAbscessuslacu-Abcès des la-Abscess der La-

Abscessus prostatæ Abcès prostatique Abscess der Pro- Ascesso prostatico stata

DISEASES OF URINARY SYSTEM AND PROSTATE. GONORRHEA. 117

- 572. *Paralysis.
- 573. *Irritability.
- 574. *Spasm.
- 575. *Neuralgia.
- 576. *Incontinence of urine.
- 577. *Retention of urine.

DISEASES OF THE PROSTATE GLAND. +

- 578. Inflammation.
 - a. Acute.
 - b. Chronic.
- 579. Ulceration.
- 580. Abscess.
- 581. Atrophy.
- (44¹.) Cancer.
- 582. Non-malignant tumours. Synonym, Enlarged lobe of the prostate.
- 582*. Chronic enlargement.
- 583. Cyst.
- (49¹.) Tubercle.
- 584. Calculi.

GONORRHOLA AND ITS COMPLICATIONS.

- 585. Gonorrhœa.
 - a. In the male.
 - b. In the female.

586. Balanitis.

(841.) Herpes preputialis.

- 587. Phimosis.
- 588. Paraphimosis.
- 589. Bubo.
- 590. Lacunar abscess.

(580.) Prostatic Abscess.

* When the cause of this affection has been ascertained, the case should be returned under the head of the primary disease, the secondary affection being also specified.

† These diseases, which rank properly under the diseases of the Generative System, are inserted here on anatomical grounds.

LATIN EQ.	FRENCH	German
591. Epididymitis. Idem	Epididymite. Syn.	Hodenentzün-
valet Orchitis	Orchite blenor-	dung. Syn. Or-
gonorrhoïca	rhagique Abcès	chitis
a. Abscessus		Abscess
592. Abscessus funi-	Abcès du cordon	Abscess des Sa-
culi seminalis	spermatique	menstrangs
593. Condyloma	Condylome	Condylom. Syn. Feigwarze
a. Marium	Chez l'homme	Bei Männern
b. Fœminarum	Chez la femme	Bei Frauen
594. Gonorrhœamucosa	Goutte militaire	Nachtripper
Inflammatio ovarii	Ovarite	Eierstockentzün- dung
595. Abscessus vulvæ	Abcès de la vulve	Abscess der Vulva
Ophthalmia go-	Ophthalmie blen.	Gonorrhoische
norrhoïca	norrhagique	Augenblen- norrhöe
Iritis gonorrhoïca	Iritis blennorrha-	Gonorrhoische
	gique	Iritis
Rheumatismus	Rhumatisme blen-	Tripperrheuma-
gonorrhoïcus	norrhagique	tismus
N	IORBI ITINERIS U	RINÆ VIRILIS.
595*. Inflammatio	Uréthrite	Entzündung der
050 . Innanimatio		Harnröhre
596. Strictura	Rétrécissement	Strictur
a. Ex morbo inhæ- renti	Organique	Organische
b. Ex vulnere	Traumatique	Traumatische
c. E spasmo	Spasmodique	Krampfhafte
d. Ex inflammatione	Inflammatoire	Entzündliche
597. Ulcus	Ulcère	Geschwür
598. Abscessus urinalis	Abcès urineux	Urinabscess
599. Fistula urinalis	Fistule urinaire	Urinfistel
600. Fistula rectum in-	Fistule recto-uré-	Fistula recto-ure-
ter et iter urinæ	thrale	thralis. Syn. Mastdarmharn- röhrenfistel
601. Suffusio urinæ	Infiltration de l'u- rine	Infiltration des Urins
601*. Calculus inhærens	Calcul	Eingekeilter
	0 1	Stein
a. Corpora adventitia	Corps étrangers	Fremde Körper Misshildungen
601 [†] . Deformitates in- genitæ	Vices de confor- mation	Missbildungen
	le ssures	Verletzungen

Injuriæ

Epididimitide. Sin. Orchitide gonorroica Ascesso

ITALIAN

Ascesso del cordone spermatico Condiloma

Nel maschio

Nella femmina Scolo eronico Ovaritide

Ascesso della vulva Oftalmia gonor. roica

Iritide gonorroica

Reumatismo gonorroico

Uretritide

Ristringimento

Organico

Traumatico Spasmodico Infiammatorio Ulcera

Ascesso orinario Fistola orinaria Fistola rettouretrale

Stravaso d' orina

Calcolo incastonato Corpi stranieri Vizi di conformazione Lesioni

Verletzungen

DISEASES OF THE URINARY SYSTEM. GONORRHEA. 119

591. Epididymitis. Synonym, Gonorrhœal orchitis.

a. Abscess.

592. Abscess of the spermatic cord.

593. Condyloma.

a. In the male.

b. In the female.

594. Gleet.

(631.) Inflammation of ovary.

595. Abscess of the vulva.

(117.) Gonorrhæal ophthalmia.

(140.) Gonorrhæal iritis.

(35.) Gonorrhæal rheumatism.

DISEASES OF THE MALE URETHRA.

595*. Urethritis.

596. Stricture.

Note.—When the cause of the stricture is known, it should be stated.

a. Organic.

b. Traumatic.

c. Spasmodic.

d. Inflammatory.

597. Ulcer.

598. Urinary abscess.

- 599. Urinary fistula.
- 600. Recto-urethral fistula.
- 601. Extravasation of urine.

601*. Impacted calculus.

a. Foreign bodies.

601[†]. Malformations.

Return such cases according to the list at pp.

243, 245.

(1078, Injuries. 1091.)

MORBI GENITALIUM.

MORBI GENITALIUM VIRILIUM.

MORBI COLIS.

LATIN Eq. 602. Inflammatio 603. Abscessus Gonorrhæa Condyloma 604. Gangræna 605. Priapismus Syphilis Carcinoma a. Præputii b. Corporis 606. Tumores non ma-

ligni Injuriæ

607. Deformitates ingenitæ

a. Phimosis-ingenita

608. Sphacelus
609. Œdema
610. Elephantiasis *Prurigo Syphilis Carcinoma Carcinoma* epitheliosum. Idem valet *Carcinoma caminos*

611. Tumores non maligni

purgantium

611*. Deformitates ingenitæ

FRENCH Inflammation Abcès Gonorrhée Condylome Gangrène Priapisme Syphilis Cancer Du prépuce Du corps Tumeurs bénignes

Blessures Vices de confor-

mation

Phimosis congenital GERMAN Entzündung Abscess Tripper Condylom Brand Priapismus Syphilis Krebs

Der Vorhaut

Des Körpers Gutartige Geschwulste

Verletzungen Missbildungen

Brand

Oedem

Prurigo

Syphilis

Krebs

Elephantiasis

Phimosis - angeborene

MORBI SCROTI.

Gangrène Œdème Éléphantiasis Prurigo Syphilis Cancer Cancer épithélial. Syn. Cancer des ramoneurs

Tumeurs non malignes Vices de conformation

Gutartige Geschwülste Missbildungen

Epithelialkrebs

MORBI FUNICULI SEMINALIS.

612. Hydrocele

Hydrocèle

Hydrocele. Syn. Wasserbruch

Idrocele

ITALIAN Infiammazione Ascesso Gonorrea Condiloma Gangrena Priapismo Sifilide Cancro Del prepuzio

Della verga Tumori non maligni

Lesioni Vizi di conformazione

Fimosi congenita

Gangrena Edema Elefantiasi Prurigine Sifilide Cancro

> Cancro epiteliale. Sin, Cancro de spazzacammini

Tumori non maligni Vizi di conformazione

DISEASES OF THE GENERATIVE SYSTEM.

Register the diseases printed here in *Italics*, not under this heading, but at the place referred to in each instance by number.

DISEASES OF THE MALE ORGANS OF GENERATION.

It has been found convenient, on anatomical grounds, to place the Diseases of the Prostate, and Gonorrheea, which rank properly under Diseases of the Generative System, at p. 117, between the Diseases of the Bladder and those of the Urethra.

DISEASES OF THE PENIS.

- 602. Inflammation.
- 603. Abscess.
- (585^a.) Gonorrhæa.
- (593ª.) Condyloma.
- 604. Gangrene.
- 605. *Priapism.
- (43¹.) Syphilis.
- (44¹.) Cancer.
 - a. Of the prepuce.
 - b. Of the body.
- 606. Non-malignant tumours.

Return such tumours here according to the list

at p. 19.

- (1078.) Injuries.
- 607. Malformations.

Return such cases according to the list at p. 241.

a. Phimosis-congenital.

DISEASES OF THE SCROTUM.

- 608. Sloughing.
- 609. Œdema.
- 610. Elephantiasis.
- (834.) Prurigo.
- (431.) Syphilis.
- (441.) Cancer.
- (44^{1c}.) Epithelial cancer. Synonym, Chimney-sweeper's cancer.
- 611. Non-malignant tumours.

Return such tumours here according to the list at p. 19.

611*. Malformations.

Return such cases here according to the list at p. 243.

DISEASES OF THE CORD.

612. Hydrocele.

* When the cause of this affection has been ascertained, the case should be returned under the head of the primary disease, the secondary affection being also specified.

LATIN EQ. FRENCH GERMAN Enkysté Cystische Diffus Infiltrirte Cirsocèle Varicocele. Syn. Krampfaderbruch

614. Tumores non maligni

a. Cystica

b. Diffusa

613. Cirsocele

615. Neuralgia

616. Inflammatio 617. Hydrocele

a. Ingenita b. Infantilis c. Cystica 618. Hæmatocele

619. Corpora libera

620. Orchitis

a. Acuta b. Longa 620*. Epididymitis 621. Abscessus 622. Procidentia tubu-Idem lorum. valent Hernia testiculi, Fungus testiculi 623. Atrophia

- Morbus syphiliticus Carcinoma
- 624. Tumores non maligni
- 625. Morbus cysticus Tubercula Injuriæ G26. Deformitates ingenitæ

a. Residua ex partu in testiculis

b, Positura prava

Névralgie

lignes

MORBI TUNICÆ VAGINALIS. Inflammation Hydrocèle

Tumeurs non ma-

Congénital Des enfants Enkysté Hæmatocèle **Corps** libres

Orchite

Atrophie

Maladie

Cancer

Kystes

litique

lignes

Tubercule

mation

Blessures

Tumeurs non ma-

Vices de confor-

Vice de position

Débris de fœtus

dans le testicule

MORBI TESTICULI.

syphi-

Aiguë Chronique Epididymite Abcès Testicule fungueux

Hodenentzündung Acute Chronische Hodenentzündung Abscess Fungus testis

Atrophie

fection

Tuberkel

Krebs

Syphilitische Af-

Gutartige Ge-

Cystenkrankheit

schwülste

Verletzungen

Missbildungen

Hoden Abnormität der

Lage

Foetale Ueber-

bleibsel im

Gutartige Ge-

schwülste

Neuralgie

Entzündung

Hydrocele.

Angeborene

Bei Kindern

Cystische

Haematocele

Freie Körper

Wasserbruch

Syn.

Varicocele

Cistica

Diffusa

Tumori non maligni

ITALIAN

Nevralgia

Infiammazione Idrocele

> Congenita Infantile Cistica

Ematocele Corpi liberi

Orchitide

Acuta Cronica Epididimitide Ascesso Ernia del testicolo

Atrofia Malattia sifilitica

Cancro Tumori non maligni

Malattia cistica Tubercolo Lesioni Vizi di conformazione Residui del feto nel testicolo

Vizi di posizione

122

Varieties :

- a. Encysted.
- b. Diffused.
- 613. Varicocele.
- 614. Non-malignant tumours.

Return such tumours here according to the list at p. 19.

615. Neuralgia.

DISEASES OF THE TUNICA VAGINALIS.

- 616. Inflammation.
- 617. Hydrocele.

Varieties :

- a. Congenital.
- b. Infantile.
- c. Encysted.
- 618. Hæmatocele.
- 619. Loose bodies.

DISEASES OF THE TESTICLE.

- 620. Orchitis.
 - a. Acute.
 - b. Chronic.
- 620*. Epididymitis.
- 621. Abscess.
- 622. Protrusion of tubuli. Synonyms, Hernia testis. Fungus testis.
- 623. Atrophy.
- (43¹.) Syphilitic disease.
- (44¹.) Cancer.
- 624. Non-malignant tumours.

Return such tumours here according to the list at p. 19.

- 625. Cystic disease.
- (49¹.) Tubercle.
- (1078.) Injuries.

626. Malformations.

Return such cases according to the list at pp. 241, 245.

- a. Fostal remains in the testicle.
- b. Malposition.

124

LATIN Eq. 627. Spermatorrhœa

628. Inopia virilitatis 629. Neuralgia French Spermatorrhée

Impuissance

Névralgie

German

Samenfluss. Syn. Spermatorrhöe Impotenz Neuralgie ITALIAN Spermatorrea

Impotenza Nevralgia

MORBI LOCORUM VIRGINALIUM.

OVARII.

	630. Inflammatio	Inflammation	Entzündung	Infiammazione
	631. Abscessus	Abcès	Abscess	Ascesso
	632. Hæmorrhagia	Hémorrhagie	Haemorrhagie	Emorragia
	633. Atrophia	Atrophie	Atrophie	Atrofia
	634. Hypertrophia	Hypertrophie	Hypertrophie	Ipertrofia
	Carcinoma	Cancer	Krebs	Cancro
	635. Tumor fibrosus	Tumeur fibreuse	Fibröse Ge- schwulst	Tumore fibroso
	636. Hydrops cysticus	Hydropisie en- kysté	Eierstockswas- sersucht	Idropisia saccata
	637. Tumor cysticus multiplex. <i>Idem</i> <i>valent</i> Tumor al- veolaris, gluti- nosus, collodes; Cystisarcoma	Kyste composé. Syn. Tumeur alvéolaire, géla- tineuse, col- loïde; Cysto- sarcome	Zusammenge- setzte Cysten- geschwulst. Syn. Alveolare Colloidge- schwulst; Cys- tosarcom	Tumore cistico complesso. Sin. Tumore alveo- lare, gelatinoso e colloide; Cisto-sarcoma
	a. Intus innascente materia morbida	Avec production intra-cystique	Mit intracystischen Gebilden	Con sviluppi intra- cistici
「「「「」」」」」」」」」」」」」」」」」」」」」」」」」」」」」」」」」	638. Cystis tegumento- rum ad similitu- dinem structa	Kyste contenant des débris der- moïdes	Cyste, mit Ein- schluss von hautartigen Ge- bilden	Ciste contenente capelli, denti e ossa
	a. Cystis cutigera sive pilosa. Idem va- let dermatodes	Kyste dermoïde	Haut- oder Haar- cyste	Ciste cutanea o pili- fera
	b. Cystis dentigera	Kyste contenant des dents	Zahncyste	Ciste dentifera
	Tubercula	Tubercule	Tuberkel	Tubercolo
	639. Morbus parasiticus	Maladie parasi- taire	Parasitische Krankheit	Malattia parasi- tica
	640. Ovarium loco mo-	Luxation	Dislocation	Dislocatura
	tum a. Translatum	Transplantation	Transplantation	Traspiantamento
	641. Hernia	Hernie	Hernia	Ernia
	642. Deformitates in- genitæ	Vices de confor- mation	Missbildungen	Vizi di conforma- zione

DISEASES OF THE FEMALE ORGANS OF GENERATION. 125

627. Spermatorrhœa.

628. Impotence. 629. Neuralgia.

DISEASES OF THE FEMALE ORGANS OF GENERA-TION IN THE UNIMPREGNATED STATE.

DISEASES OF THE OVARY.

- 630. Inflammation.
- 631. Abscess.
- 632. Hæmorrhage.
- 633. Atrophy.
- 634. Hypertrophy.
- (44¹.) Cancer.
- 635. Fibrous tumour.
- 636. Encysted dropsy.
- 637. Complex cystic tumour. Synonyms, Alveolar, gelatinous, and colloid tumour; Cystosarcoma.
 - a. With intracystic growths.

638. Cyst, containing tegumentary structures.

- a. Cutaneous or piliferous cyst. Synonym, Dermoid cyst.
- b. Dentigerous cyst.

(49¹.) Tubercle.

639. Parasitic disease.

Return cases of this class according to the list at p. 233. (Nos. 22, 31.)

- 640. Dislocation.
 - a. Transplantation.
- 641. Hernia.
- 642. Malformations.

Return such cases according to the list at p. 241.

MORBI TUBI FALLOPIANI.

GERMAN FRENCH LATIN 643. Abscessus Abcès Abscess Ascesso Wassersucht Idropisia 644. Hydrops Hydropisie Strictur Rétrécissement 645. Strictura Occlusione occlu-Occlusion Verschliessung 646. Foramen sum Cancer Cancro Krebs Carcinoma Kyste Cyste Ciste 647. Cystis Tubercule Tuberkel Tubercolo Tubercula Luxation Dislocation Deviazione 648. Tubus loco motus Hernia Hernie Ernia 649. Hernia

MORBI LIGAMENTI LATI.

Inflammation Entzündung 650. Inflammatio Péritonite Peritonitis pelvica pela. Peritonitis pelvica vienne vica Phlegmon pelvien Cellulitis pelvica b. Phlegmone pelvica Abcès Abscess Ascesso 651. Abscessus Kyste Cyste Cistide 652. Cystis Hématocèle péri-Haematocele peri-653. Hæmatocele cirutérine ou peluterina vel pelcumuterina sive vienne vica pelvica

MORBI UTERI CERVICISQUE.

Idem 654. Catarrhus. Leucorvalet rhœa a. Hydrorrhœa 655. Inflammatio 656. Inflammatio granulosa 657. Uterus abrasus 658. Ulcus 658*. Ulcus erodens 659. Abscessus uterum 660. Fistula inter et vesicam

661. Strictura oris

Catarrhe. Syn. Leucorrhée

Hydrorrhée Inflammation Inflammation granuleuse Abrasion

Ulcère Ulcère rongeant

Abcès Fistule utéro-vésicale Rétrécissement de l'orifice

Catarrh. Syn. Weisser Fluss

Hydrorrhöe Entzündung Granulöse Entzündung Oberflächliche Abrasion Geschwür Fressendes Geschwür Abscess Gebärmutter-Blasenfistel Stenose des äusseren Muttermundes

ITALIAN Ristringimento

Infiammazione Peritonitide pel-Cellulite pelvica Ematocele pelvica o periuterina

Catarro. Sin. Leucorrea

Idrorrea Infiammazione Infiammazione granulosa Abrasione

Ulcera Ulcera rodente

Ascesso Fistola uterovescicale Ristringimento dell' orificio

DISEASES OF THE FALLOPIAN TUBE.

643. Abscess.644. Dropsy.645. Stricture.646. Occlusion.

(44¹.)*Cancer.* 647. Cyst. (49¹.)*Tubercle.* 648. Dislocation. 649. Hernia.

DISEASES OF THE BROAD LIGAMENT.

650. Inflammation.

a. Pelvic peritonitis.

- b. Pelvic cellulitis.
- 651. Abscess.
- 652. Cyst.
- 653. Periuterine or pelvic hæmatocele.

DISEASES OF THE UTERUS, INCLUDING THE CERVIX.

654. Catarrh. Synonym, Leucorrhœa.

a. Hydrorrhœa.

- 655. Inflammation.
- 656. Granular inflammation.
- 657. Abrasion.

658. Ulcer.

658*. Rodent ulcer.

659. Abscess.

660. Utero-vesical fistula.

661. Stricture of the orifice.

LATIN Eq. 662. Strictura canalis

663. Os occlusum

664. Canalis occlusus

665. Hypertrophia a. Cervix producta

666. Atrophia Carcinoma a. Scirrhus b. Carcinoma medul-

> losum c. Carcinoma (pitheliosum

667. Tumores non maligni

a. Tumor fibrosusb. Polypus

FRENCH Rétrécissement du canal Occlusion de l'orifice

Occlusion du canal Hypertrophie Élongation du col

Atrophie Cancer Squirrhe Médullaire. Syn. Encéphaloïde Épithélial

Tumeurs non malignes Tumeur fibreuse Polype Stenose des Canals Verschluss des äusseren Muttermundes

GERMAN

Verschluss des Canals Hypertrophie Verlängerung des Cervix

Atrophie Krebs Scirrhus Medullarkrebs

Epithelialkrebs

Tuberkel

Lageverände-

Anteversion

Retroversion

Anteflexion

Retroflexion

Procidenz

Missbildungen

Inversion

Vorfall

Hernia

rungen und Verdrehungen

Gutartige Geschwülste FibröseGeschwulst Polyp Ristringimento del canale Occlusione dell' orificio

ITALIAN

Occlusione del canale Ipertrofia Allungamento del collo dell'utero

Atrofia Cancro Scirro Cancro midollare

Cancro epiteliale

Tumori non maligni Tumore fibroso Polipo

Tubercolo Deviazioni e flessioni

Anteversione Retroversione Anteflessione Retroflessione Introversione

Prolasso Procidenza Ernia

Vizi di conformazione

Catarro. Sin. Leucorrea Infiammazione Ascesso

Tubercula 668. Uterus loco motus et distortus

a. Uterus pronus
b. Uterus resupinatus
c. Uterus provolutus
d. Uterus retroflexus
e. Uterus inversus
f. Uterus prolapsus
1. Procidentia
g. Hernia
669. Deformitates in-

genitæ

Tubercule Déplacements et flexion

Anteversion Rétroversion Anteflexion Rétroflexion Renversement

Prolapsus Chute Hernie Vices de conformation

MORBI VAGIN.E.

670. Catarrhus. Id.valet Leucorrhœa
671. Inflammatio
672. Abscessus Catarrhe. Syn. Leucorrhée Inflammation Abcès Catarrh. Syn. Weisser Fluss Entzündung Abscess

128

DISEASES OF THE FEMALE ORGANS OF GENERATION. 129

- 662. Stricture of the canal.
- 663. Occlusion of the orifice.
- 664. ,, of the canal.
- 665. Hypertrophy. a. Elongation of the cervix.
- 666. Atrophy.
- (44¹.) Cancer.
 - a. Scirrhus.
 - b. Medullary cancer.
 - c. Epithelial cancer.
- 667. Non-malignant tumour.
 - *a. Fibrous tumour.
 - *b. Polypus.

Note.—Under this head should be returned all pedunculated tumours growing from the cavity or neck of the uterus, whether mucous, cellular, or fibrous.

- (49¹.) Tubercle.
- 668. Displacements and distortions.
 - a. Ante-version.
 - b. Retro-version.
 - c. Ante-flexion.
 - d. Retro-flexion.
 - e. Inversion.
 - f. Prolapsus.

1. Procidentia.

- g. Hernia.
- 669. Malformations.

Return such cases according to the list at pp. 241, 243.

DISEASES OF THE VAGINA.

- 670. Catarrh. Synonym, Leucorrhœa.
- 671. Inflammation.
- 672. Abscess.

^{*} Letters have been here substituted for the omitted numbers.

Gonorrhæa Gonorrhée Tripper Gonor	TALIAN rea ice o briglis
673. Cicatrix vel habe- Cicatrice ou bande Narbe oder Band Cicatri	
	ce o briglis
674. Fistula in vagina Fistule vaginale Scheidenfistel Fistola	vaginale
675. Fistula vesicam Fistule vésico-va- Blasen - Scheiden - Fistola inter et vaginam ginale fistel vagi	vescico- nale
676. Fistula rectum Fistule recto-va- Mastdarm - Schei- Fistola inter et vaginam ginale denfistel gina	retto-va- le
677. Hernia Hernie Hernia Ernia	
a. Cysticele Cystocèle Blasenbruch. Syn. Cistoc Cystocele	eele
b. Enterocele recti Rectocèle Mastdarmbruch. Retto Syn.Rectocele	cele
Carcinoma Cancer Krebs Cancro	>
678. Tumores non ma- ligni lignes non ma- schwülste ligni	i non ma-
a. Polypus Polype Polyp Polipe	
679. Laceratio Déchirure Zerreissung Laceration	zione
679*. Deformitates in- Vices de confor- Missbildungen Vizi di	conforma-
genitæ mation zione	е
Morbi Vulvæ.	
680. Inflammatio la- Inflammation des Entzündung der Inflamm biorum grandes lèvres grossen Scham- delle lippen	nazione labbra
681. Pruritus Prurit Pruritus Prurito	
Eczema labiorum Eczema des Eczem der grossen Eczema grandes lèvres Schamlippen labbr	
682. Ædema labiorum Ædème des Oedem der grossen Edema grandes lèvres Schamlippen labbr	
683. Abscessus Abcès Abscess Ascesso)
684. Gangræna Gangrène Brand Gangre	na
685. Hypertrophia Hypertrophie Hypertrophie Ipertrophie	
686. Foramen occlusum Occlusion Verschluss. Syn. Occlusi Atresie	
687. Membrana vulvæ Imperforation de Undurchbohrtes Imene impervia l'hymen Hymen rato	imperfo-
Varices Varices Varicöse Venen Vene ve	aricose
Syphilis Syphilis Syphilis Sifilide	
Carcinoma Cancer Krebs Cancro	
688. Tumor vasculosus Tumeur vasculaire Erectile Ge- Tumore	e vascolare meato ori-
Harnröhre nario	
689. Cystis mucosa Kyste muqueux Schleimcyste Ciste m	ucosa
Condyloma Condylome Condylom Condilo	oma
	conforma-

DISEASES OF THE FEMALE ORGANS OF GENERATION. 131

- (585^b.) Gonorrhæa.
- 673. Cicatrix or band.
- 674. Vaginal fistula.

675. Vesico-vaginal fistula.

- 676. Recto-vaginal fistula.
- 677. Hernia. a. Cystocele.
 - b. Rectocele.
- (44¹.) Cancer.
- 678. Non-malignant tumours. a. Polypus.
- 679. Laceration.
- 679*. Malformations.

Return such cases here according to the list at pp. 241, 243.

DISEASES OF THE VULVA.

- 680. Inflammation of the labia.
- 681. Pruritus.
- (843.) Eczema of the labia.
- 682. Œdema of the labia.
- 683. Abscess.
- 684. Gangrene.
- 685. Hypertrophy. Note.-Specify the part.
- 686. Occlusion.
- 687. Imperforate hymen.
- (266.) Varicose veins.
- (43¹.) Syphilis.
- (44¹.) Cancer.
- 688. Vascular tumour of the meatus urinarius.
- 689. Mucous cyst.
- (593b.) Condyloma.
- 689*. Malformations.

Return such cases here according to the list at p. 241.

132

LATIN EQ.	FRENCH	German	ITALIAN
690. Amenorrhœa. <i>Idem valet</i> Men- strua non prove- nientia	Amenorrhée	Amenorrhöe	Amenorrea
a. VEx defectione partium ingenit&	Par vice de confor- mation	Von ursprüngli- chem Bildungs- fehler	Da conformazione difettosa primi- tiva
b. VEx incrementi inopiâ sub pu- berem ætatem	Par arrêt de déve- loppement	Von mangelhafter Entwickelung zur Zeit der Pu- bertät	Da sviluppo man- cante al tempo della pubertà
c. VEx interclu- sione profluvii	Par obstruction mé- canique	Von mechanischer Verstopfung	Da impedimento meccanico
d. VE suppressis in tempus men- struis	Par suppression temporaire	Von temporärerUn- terdrückung	Da soppressione temporaria
691. Menstrua exilia	Menstruation in- suffisante	Spärliche Men- struation	Mestruazione in- sufficiente
692. Menstrua vicaria	Menstruation sup- plémentaire	Vicariirende Men- struation	Mestruazione vi- caria
693. Menstrua difficilia	Dysmenorrhée	Dysmenorrhöe	Dismenorrea
694. Menstrua immo- dica	Ménorrhagie	Menorrhagie	Menorragia
694*. Hæmorrhagia	Hémorrhagie	Haemorrhagie	Emorragia
Chlorosis. Idem valet Pallor lu- teus fæminarum	Chlorose. Syn. Pâles couleurs	Chlorose. Syn. Bleichsucht	Clorosi

MALA GRAVIDIS INCIDENTIA.

MALA NERVORUM APPARATUS.

Neuralgia

- a. V.-Dolor dentium
- b. V.-Dolor capitis
- c. V.-Dolor mammarum

Chorea

Odontalgie Céphalalgie Mastodynie Chorée

Névralgie

Zahnweh Kopfweh Mastodynie

Neuralgie

Chorea

Nevralgia

Odontalgia Cefalalgia Mastodinia

Corea

DISEASES OF THE FEMALE ORGANS OF GENERATION. 133

FUNCTIONAL DISEASES OF THE FEMALE ORGANS OF GENERATION.

690. Amenorrhœa. Synonym, Absent menstruation.

Varieties :

- a. From original defective formation.
- b. From want of development at the time of puberty.

c. From mechanical obstruction.

d. From temporary suppression.

691. Scanty menstruation. Synonym, Deficient menstruation.

692. Vicarious menstruation.

- 693. Dysmenorrhœa. Synonym, Painful menstruation.
- 694. Menorrhagia. Synonym, Excessive menstruation.

694*.Hæmorrhage.

(56.) Chlorosis. Synonym, Green sickness.

AFFECTIONS CONNECTED WITH PREGNANCY.

* DISORDERS OF THE NERVOUS SYSTEM.

Neuralgia.

Varieties :

- a. Odontalgia.
- b. Cephalalgia.
- c. Mastodynia.

Chorea.

* These affections are secondary, and are therefore not numbered.

134						
LATIN EQ.	FRENCH	German	ITALIAN			
Membrorum dis- tentio	Convulsions	Convulsionen	Convulsioni			
Hypochondriasis Mania	Hypochondrie Manie	Hypochondrie Manie	Ipocondriasi Mania			
	MALA SANGUINIS	Apparatus.				
Varices— a. Membrorum in- feriorum b. Labiorum	Varices— Des extrémités in- férieures Des grandes lèvres	Varicöse Venen — Der unteren Glied- maassen Der Schamlippen	Vene varicose— Delle estremità in- feriori Delle labbra			
c. Recti intestini. Hæmorrhoides	Du rectum. Hæmorrhoïdes	Des Mastdarms. Syn. Haemor- rhoiden	Dell' intestino retto. Emorroidi			
Profusio seri	Exsudations sé- reuses	Seröse Aus- schwitzungen	Stravaso sieroso			
a. VAscites b. VŒdema labio- rum	Ascite Œdème des lèvres	Ascites Oedem der Scham- lippen	Ascite Edema delle labbra			
c. VŒdema mem- brorum inferio- rum	Œdème des ex- trémités inféri- eures	Oedem der unteren Gliedmaassen	Edema delle estre- mità inferiori			
Defectio animæ	Syncope	Ohnmacht	Sincope			
Palpitatio cordis	Palpitation	Herzklopfen	Palpitazioni			
	MALA SPIRITUS	Apparatus.				
Dyspnœa	Dyspnée	Dyspnöe	Dispnea			
Orthopnœa	Orthopnée	Orthopnöe	Ortopnea			
Tussis	Toux	Husten	Tosse			
MALA CONCOCTIONIS APPARATUS.						
Saliva frequens	Salivation	Speichelfluss	Salivazione			
Cupiditas cibi prava et incon- stans	Appétit capricieux et dépravé	Eigenthümliche Gelüste	Appetito depra- vato e capric- cioso			
Nausea et vomitus	Nausée et vomis- sement	Uebelkeit und Er- brechen	Nausea e vomito			
Cardialgia sive ardor ventriculi	Cardialgie	Cardialgie und Sodbrennen	Cardialgia			
Pyrosis	Pyrosis	Pyrosis. Syn. Wasserkolk	Pirosi			

Tormina—colici dolores Alvus adstricta

Colique

Constipation

Kolik

Verstopfung

Colica

Costipazione

Convulsions.

Hypochondriasis. Mania.

*DISORDERS OF THE CIRCULATORY SYSTEM.

Varicose veins-

a. of the lower extremities.

b. of the labia.

c. of the rectum. Hæmorrhoids.

Serous exudation.

Varieties :

a. Ascites.

b. Œdema of the labia.

c. Œdema of the lower extremities.

Syncope. Palpitation.

*DISORDERS OF THE RESPIRATORY SYSTEM.

Dyspnœa. Orthopnœa. Cough.

*DISORDERS OF THE DIGESTIVE SYSTEM.

Salivation. Depraved and capricious appetite.

Nausea and vomiting.

Cardialgia or Heartburn.

Pyrosis.

Intestinal cramp-colic.

Constipation.

* These affections are secondary, and are therefore not numbered.

135

136					
LATIN EQ.	FRENCH	German	ITALIAN		
Alvus soluta	Diarrhée	Durchfall	Diarrea		
Morbus regius	Jaunisse	Gelbsucht	Itterizia		
	MALA URINÆ APPARATUS.				
Albuminuria	Albuminurie	Albuminurie	Albuminuria		
Difficultas urinæ	Dysurie	Dysurie	Disuria		
Incontinentia urinæ	Incontinence d'u- rine	Incontinentia uri- nae	Enuresi		
Retentio urinæ	Rétention d'urine	Harnverhaltung	Ritenzione d' u- rina		
	Mala Genitaliu	M APPARATUS.			
695. Metritis.	Hystérite. Mé- trite	Hysteritis. Syn. Metritis	Metritide		
696. Profluvium aquo- sum ex utero- Hydrorrhœa	Hydrorrhée	Hydrorrhöe	Idrorrea		
697. Rheumatismus uteri	Rhumatisme de l'utérus	Rheumatismus der Gebärmutter	Reumatismo dell' utero		
698. Metralgia	Hystéralgie	Neuralgie der Ge- bärmutter	Isteralgia		
699. Dolores et spasmi nothi	Crampes	Falsche Wehen und Krämpfe	Dolori spurii e crampi		
Catarrhus vaginæ. Idem valet Leu- corrhæa	Catarrhe du va- gin. Syn. Leu. corrhée	Catarrh. Syn. Weisser Fluss. Leucorrhöe	Catarro della va- gina. Sin. Leucorrea		
700. Profluvium san- guineum. <i>Idem</i> valet Menstrua	Menstruation	Blutabgang	Mestrui		
701. Hæmorrhagia	Hámornhagia	Haemorrhagie	Emorragia		
702. Uterus loco motus	Hémorrhagie Déplacements de	Lageveränderun-	Dislogamenti dell'		
	l'utérus	gen	utero		
a. VProlapsio	Prolapsus	Prolapsus. Syn. Vorfall	Prolasso		
b. VHernia	Hernie	Hernia	Ernia		
c. Uterus resupinatus	Retroversion	Retroversion. Syn. Rückwärtsbie- gung	Retroversione		
Pruritus vulvæ	Prurit de la vulve	Pruritus der äus- seren Scham	Prurito della vul- va		
703. Abortus	Avortement	Abortus. Syn. Fehlgeburt	Aborto		

Diarrhœa. Jaundice.

* DISORDERS OF THE URINARY SYSTEM. Albuminuria. Dysuria. Incontinence of urine.

Retention of urine.

DISORDERS OF THE GENERATIVE SYSTEM.

- 695. Metritis. Synonym, Hysteritis.
- 696. Discharge of watery fluid from the uterus. Hydrorrhœa.
- 697. Rheumatism of the uterus.
- 698. Hysteralgia.
- 699. Spurious pains and cramp.
- (670.) Catarrh of the Vagina. Synonym, Leucorrhæa.
- 700. Sanguineous discharge. Synonym, Menstruation.
- 701. Hæmorrhage.
- 702. Displacements of the uterus.

Varieties:

- a. Prolapsus.
- b. Hernia.
- c. Retroversion.
- (681.) Pruvitus of the vulva.
- 703. Abortion.

* These affections are secondary, and are therefore not numbered.

LATIN EQ FRENCH			German	ITALIAN		
704.	Partus intempes- tivus	Accouchement prématuré	Frühgeburt	Travaglio prema- turo		
705.	Fœtus extra ute- rum gestatus	Gestation extra- utérine	Extrauterin- Schwanger- schaft	Gestazione extra uterina		
				Antikasina		
	MALA	PARTURIENTI	BUS INCIDENTIA	• ADDITION (1)		
706.	Resolutio uteri	Atonie de l'utérus	Atonie der Gebär- mutter	Atonia dell' utero		
707. Uterus supra mo- dum distentus		Distension éxagé- rée de l'utérus	Uebermässige Ausdehnung der Gebärmut- ter	Troppa disten- sione dell'utero		
	a. Ex immodico liquore amnii	Par excès du fluide de l'amnios	Durch zu grosse Menge des Fruchtwassers	Dasovrabbondanza delle acque dell' amnios		
	b. Ex geminis, trige- minis, etc.	Par gestation mul- tiple	Durch Zwillinge, Drillinge u. s. w.	Da gemelli, trige- melli, ecc.		
708.	Impedimenta cor- porea partui ob- stantia	Obstacle méca- nique à l'action de l'utérus	Mechanisches Hinderniss in der · Thätigkeit der Gebärmut- ter	Impedimenti me- canici alla fun- zione dell'utero		
	a. Os uteri occlusum	Par occlusion de l'orifice	Durch Verschluss des Mutter- mundes	Da chiusura della bocca dell'utero		
	d. Os uteri rigidum	Par rigidité de l'orifice	Durch Unbiegsam- keit des Mutter- mundes	Da rigidità della bocca dell'utero		
	Vagina rigida	Par rigidité du vagin	Durch Unbiegsam- keit der Scheide	Da rigidità della vagina		
	Perineum rigidum	Par rigidité du périnée	Durch Unbiegsam- keit des Damms	Da rigidità del pe- rineo		
	e. Carcinoma cervicis uteri	Par cancer du col	Durch Krebs des Mutterhalses	Da cancro del collo dell' utero		
	d. Vagina coarctata	Par étroitesse du vagin	Durch Enge der Scheide	Da strettezza della vagina		
	e. Cicatrix vel habe- nula in vaginå	Par cicatrice du vagin	Durch Vernarbung oder Bandbild- ung in der Scheide	Da cicatrice o bri- glia nella vagina		
	f. Cystis vaginalis	Par kyste du va- gin	Durch Vaginalcysto	Da ciste vaginale		
	g. Vesica prolapsa	Par prolapsus de la vessie	Durch Vorfall der Blase	Da prolasso della vescica		
	λ. Calculus vesicæ	Par calcul dans la vessie	Durch Stein in der Blase	Da calcolo nella vescica		
	i. Distentio recti in- testini	Par distension du rectum	Durch Ausdehnung des Mastdarms	Da distensione del retto		
	k. Rectum prolapsum	Par prolapsus du rectum	Durch Vorfall des Mastdarms	Da prolasso del in- testino retto		

- 704. Premature labour.
- 705. Extra-uterine gestation.

AFFECTIONS CONNECTED WITH PARTURITION.

- 706. Atony of the uterus.
- 707. Over-distension of the uterus.
 - a. From excess of liquor amnii.
 - b. ", twins, triplets, &c.

708. Mechanical obstacle to the action of the uterus

a. From occlusion of the os uteri.

- b. " rigidity (1) of the os uteri.
 - (2) ", " vagina.

(3) " " perineum.

- c. From cancer of the cervix uteri.
- d. ,, narrowness of the vagina.
- e. ", cicatrix or band in the vagina.
- f. " vaginal cyst.
 g. " prolapsus of the bladder.
 h. " stone in the bladder.
 i. " distended rectum.
 k. " prolapsus of the rectum.

- l. Tumor
 - 1. V.-Uteri

2. V.-Ovarii

- 3. V.-Pelvis
- 4. V.-Partium exteriorum

m. Polypus

n. Fractura ossis coxarum

o. Exostosis

p. Distortum vel constrictum os coxarum

- q. Loco motæ in pelvim lumborum vertebræ. Idem valet Spondylolisthesis
- r. Ankylosis coccygis
- s. Pelvis angusta

t. Uterus penitus in pronum versus pendente abdomine

- u. Fœtus prægrandis
- v. Fœtus male collocatus
- w. Deformitas fœtus
- x. Fœtus morbo adauctus
- y. Crassitudo inusitata membranarum fœtus
- z. Brevitas inusitata funis

709. Hæmorrhagia

FRENCH Par tumeur

- utérine
- ovarique

pelvienne

des parties externes

Par polype

Par fracture du bassin

Par exostose

Par rétrécissement ou difformité du bassin

Luxation des vertèbres lombaires sur le bassin. Syn. Spondylolisthesis Par ankylose du coccyx

Par étroitesse du bassin

Extrême antéversion de l'utérus, avec relâchement des parois abdominaux

Par volume exagéré du fœtus

Par position vicieuse du fœtus

Par formation vicieuse du fœtus

Par volume excessif du fœtus par suite de maladie

Par épaisseur anormale des membranes

Par brièveté anormale du cordon

Hémorrhagie

GERMAN Durch Geschwulst

der Gebärmutter des Eierstocks des Beckens

Der äusseren Theile

Durch Polyp Durch Fractur des Beckens

Durch Exostose

Durch Verkrümmung oder Verengerung des Beckens

Verrenkung der Leudenwirbel in das Becken. Syn. Spondylolisthesis

Durch Anchylose des Steissbeins

Durch abnorme Kleinheit des Beckens

Hochgradige Anteversion des uterus (mit Hängebauch)

Durch abnorme Grösse des Foetus

Durch abnorme Lage des Foetus

Durch Missbildung des Foetus

Durch Vergrösserung des Foetus in Folge von Krankheit

Durch abnorme Dicke der Eihäute

Durch abnorme Kürze des Nabelstrangs

Haemorrhagie

ITALIAN Da Tumore

uterino

delle ovaja pelvico

delle parti esterne Da polipo

Da pelvi fratturata

Da esostosi

Da pelvi distorta o ristretta

Vertebre lombari slogate nella pelvi. Sin. Spondylolisthesis

Da coccige anchilotico Da pelvi angusta

Antiversione estrema dell' utero

Da grandezza smoderata del feto

Da cattiva posizione del feto

Da vizio di formazione del feto

Da aumento' del feto per malattia

Da grossezza insolita delle membrane

Da cortezza insolita del funicolo

Emorragia

140

AFFECTIONS CONNECTED WITH PARTURITION. 141

1. F	rom	tumour.
		Varieties : 1. Uterine. 2. Ovarian.
		3. Pelvic.
		4. of external parts,
т. п.	" "	polypus. fractured pelvis.
о. р.	,, ,,	exostosis. distorted or contracted pelvis.
q.	,,	dislocated lumbar vertebræ into pelvis. Synonym, Spondylolisthesis.
r.	"	ankylosed coccyx.
<i>s</i> .	,,	diminutive pelvis.
t.	"	extreme anteversion of the uterus (with pendulous abdomen).
и.	"	excessive size of the fœtus.
v.	,,	malposition of the foctus.
w.	".	malformation of the fœtus.
x.	,,	enlargement of the foctus from disease.
y.	,,	unusual thickness of the fœtal membranes.

z. " unusual shortness of the funis.

709. Hæmorrhage.

LATIN EQ.

- a. E secundis præviis. Idem valet Hæmorrhagia inevitabilis
- b. Esecundis casu separatis. Idem valet Hæmorrhagia fortuita
- c. Ex thrombosi cervicis uteri vel labii
- 710. Diruptio vel laceratio uteri
- 711. Diruptio vel laceratio vaginæ
- 712. Diruptio vel laceratio vesicæ
- 713. Diruptio vel laceratio perinei
- 714. Retentio secundarum
 - a. Ex resolutione uteri
 - b. Ex contracto sine ordine vel ad similitudinem horologii utero
 - c. Præter naturam adhærentium
- 716. Membrorum distentio

715. Uterus inversus

FRENCH

142

Suite de placenta prævia

- Suite du détachement accidentel du placenta
- Par thrombus du col ou des grandes lèvres
- Rupture ou déchirure de l'utérus
- Rupture ou déchirure du vagin
- Rupture ou déchirure de la vessie
- Rupture ou déchirure du périnée
- Rétention du placenta Par atonie de l'utérus
 - Par contraction irrégulière
- Par adhérences anormales Renversement de l'utérus Convulsions. Éclampsie

GERMAN Durch Placenta praevia

- Durch zufällige Ablösung der Placenta
- Durch Thrombose des Cervix uteri oder des Labium
- Ruptur oder Zerreissungder Gebärmutter
- Ruptur oder Zerreissung der Scheide
- Ruptur oder Zerreissung der Harnblase
- Ruptur oder Zerreissung des Damms
- Retention der Placenta Durch Atonie der Gebärmutter Durch unregelmässige oder
 - Sanduhr Zusammenziehung Durch abnorme Ad-
- haesionen Inversion der Gebärmutter Convulsionen

Da distacco accidentale della placenta

- Da trombo nel collo dell'utero o nelle grandi labbra
- Rottura e lacerazione dell' utero
- Rottura e lacerazione della vagina
- Rottura e lacerazione della vescica urinaria
- Rottura e lacerazione del perineo
- Ritenzione della placenta
 - Da atonia dell' utero
 - Da contrazioni irregolari o a guisa d'oriuolo a polvere
- Da aderenze straordinarie
- Inversione dell^{*} utero Convulsioni

MALA PUERPERIS INCIDENTIA.

717. Hæmorrhagia post partum

> Ephemera puerperarum

718. Febris lactantium Febris puerperarum Hémorrhagie après l'accouchement Éphémère puerpérale Fièvre de lait Fièvre puerpérale

Haemorrhagie nach der Geburt Puerperale Ephemera Milchfieber Puerperal fieber Syn. Kindbettfieber Emorragia dopo il parto

Efemera puerperale Febbre del latte Febbre puerperale

ITALIAN

Da placenta previa

AFFECTIONS CONNECTED WITH PARTURITION. 143
a. From placenta prævia. Synonym, Unavoidable hæmorrhage.
b. " accidental detachment of the placenta. Synonym, Accidental hæmorrhage.
c. ,, thrombus of the cervix uteri or labium.
710. Rupture or laceration of the uterus.
711. ", ", vagina.
712. ", " urinary bladder.
713, " perineum.
714. Retention of the placenta.
a. From atony of the uterus.
b. ", irregular or hour-glass contraction.
c. " preternatural adhesions.
715. Inversion of the uterus.
716. Convulsions.

AFFECTIONS CONSEQUENT ON PARTURITION.

717. Post-partum hæmorrhage.

(33.) Puerperal ephemera.

- 718. Milk fever.
- (32.) Puerperal fever.

	144		
LATIN EQ.	FRENCH	German	ITALIAN
719. Metroperitonitis. <i>Idem valet</i> Peri- tonitis puerpera- rum	Métro-péritonite. Syn. Péritonite puerpérale	Bauchfellentzün- dung. Metro- peritonitis	Metro-peritoni- tide. <i>Sin</i> . Puer- perale
a. Metritis	Metrite	Gebärmutterent- zündung. Me- tritis	Metrite
b. Peritonitis	Péritonite	Peritonitis	Peritonitide
Phlebitis	Phlébite	Phlebitis	Flebitide
Phlegmasia dolens	Phlegmasia alba dolens	Phlegmasia alba dolens	Flemmasia- dolente
Phlegmone pelvica	Phlegmon pelvien	Zellgewebsent- zündung des Beckens	Cellulitide pelvica
720. Abscessus iliorum et pelvis	Abcès des fosses iliaques, et de la région pel- vienne	Hüft- und Scham- beingegend- Abscess	Ascesso iliaco e pelvico
721. Sphacelus cervicis uteri	Sphacèle du col utérin	Gangränescenz des Mutter- halses	Sfacelo del collo dell'utero
722. Sphacelus vaginæ	Sphacèle du vagin	Gangränescenz der Scheide	Sfacelo della va- gina
723. Sphacelus perinei	Sphacèle du péri- née	Gangränescenz des Damms	Sfacelo del peri- neo
724. Sphacelus vesicæ	Sphacèle de la vessie	Gangränescenz der Blase	Sfacelo della ve- scica
725. Sphacelus recti in- testini	Sphacèle du rec- tum	Gangränescenz des Mastdarms	Sfacelo dell' inte- stino retto
Fistula uterum in- ter et vesicam	Fistule utéro-vé- sicale	Gebärmutter- Blasenfistel	Fistola utero-ve- scicale
Fistula vesicam in- ter et vaginam	Fistule vésico-va- ginale	Blasen- Scheiden- fistel	Fistola vescico- vaginale
Fistula rectum in- ter et vaginam	Fistule recto-va- ginale	Mastdarm-Schei- denfistel	Fistola retto-vagi- nale
Inflammatio mam- mæ fæmineæ	Inflammation du sein	Entzündung der Brustdrüse	Infiammazione delle mammelle
Abscessus mammæ fæmineæ	Abcès du sein	Abscess der Brustdrüse	Ascesso dellemam- melle
726. Mania puerpera- rum	Manie puerpérale	Mania puerperalis	Mania puerperale
a. A partu	Associée à l'ac- couchement	In Verbindung mit dem Geburtsact	Riferibile al parto
b. Lactantium	Associée à la lacta- tion	In Verbindung mit dem Stillen	Riferibile all' alla- tamento
727. Membrorum dis-	Convulsions puer-	Puerperal-Con-	Convulsioni puer-
tentio in puer- peris. <i>Idem valet</i> Eclampsia	pérales. <i>Syn.</i> Éclampsie	vulsionen. <i>Syn.</i> Eclampsia	perali. Sin. Eclampsia

AFFECTIONS CONSEQUENT ON PARTURITION. 145

- 719. Metro-peritonitis. Syn. Puerperal Peritonitis.a. Metritis.
- (531.) b. Peritonitis.
- (260.) Phlebitis.
- (261.) Phlegmasia dolens.
- (650^b.)Pelvic cellulitis.
- 720. Iliac and pelvic abscesses.
- 721. Sloughing of the cervix uteri.

722.	"	,,	vagina.
723.	"	,,	perineum.
724.	"	,,,	bladder.
725.	.,	,,	rectum.

(660.) Utero-vesical fistula.

(675.) Vesico-vaginal fistula.

(676.) Recto-vaginal fistula.

(729.) Inflammation of the female breast.

(730.) Abscess of the female breast.

726. Puerperal mania.

a. Connected with parturition.

b. ", " lactation.

727. Puerperal convulsions. Synonym, Eclampsia.

LATIN Eq. 728. Mors repentina post partum

- a. Ex concussu vel nervorum vi exinanita
- b. Ex impactione coagulorum in corde arteriaque pulmonali
 - 1. Thrombosis
 - 2. Embolus
- c. Ex introitu aëris in venas separatis secundis

Partus emortuus Partus intempestivus

FRENCH. Mort subite après l'accouchement

- Par secousse ou épuisement du système nerveux
- Parimpaction fibrineuse dans le cœur et l'artère pulmonaire

Thrombose

Embolie Par entrée de l'air dans les veines consécutive à la séparation du placenta

Enfant mort-né Né avant terme GERMAN. Plötzlicher Tod nach Entbindung Durch Collaps oder Erschütterung das Norwensus

des Nervensystems

Durch Gerinnsel im Herzen und in der Lungenarterie

Thrombose

Embolie Durch Eintritt von Luft in die Venen durch die Ablösung der Placenta

Todtgeboren Frühgeburt

ITALIAN.

Morte repentina dopo il parto

> Da colpo o forza nervosa esausta

> Da impacciamento di fibrina nel cuore e nell'arteria pulmonale

Trombosi

Embolismo Da entrata d'aria nelle vene

Nato morto Parto prematuro

MORBI MAMMÆ FŒMINEÆ.

729. Inflammatio a. Acuta

- b. Longa
- 730. Abscessus
 731. Fistula
 732. Profluvium lactis
 733. Inopia lactis
 734. Hypertrophia
 735. Atrophia
 736. Papilla depressa
- 737. Papilla scissa

738. Papilla exulcerata

Carcinoma

- a. Scirrhus
- b. Carcinoma medullosum

Inflammation Aiguë Chronique Abcès Trajets fistuleux Galactorrhée Absence de lait Hypertrophie Atrophie Rétraction du mamelon Gerçures du mamelon

Ulcération du mamelon *Cancer*

Squirrhe Médullaire. Syn. Encéphaloïde Entzündung Acute Chronische Abscess Fistel Galactorrhöe Agalactie Hypertrophie Atrophie Tiefliegende Brustwarzen Excoriation der Warzen. Syn. Wundewarzen Geschwüre der Warzen Krebs Scirrhus

Medullarkrebs

Infiammazione Acuta Cronica

Ascesso Seno Galattorrea Deficienza di latte Ipertrofia Atrofia Capezzolo depresso

Capezzolo ulcerato

Capezzolo fesso

Cancro

Scirro Cancro midollare

AFFECTIONS CONSEQUENT ON PARTURITION, ETC. 147

728. Sudden death after delivery.

- a. From shock or nervous exhaustion.
- b. From impaction of coaguli in the heart and pulmonary artery.
 - 1. Thrombosis.
 - 2. Embolism.
- c. From entrance of air into veins (from separation of the placenta).

(902.) Still-born. 903.) Premature birth.

DISEASES OF THE FEMALE BREAST.

and the other

729. Inflammation.

- a. Acute.
- b. Chronic.
- 730. Abscess.
- 731. Sinus.
- 732. Galactorrhœa.
- 733. Deficiency of milk.
- 734. Hypertrophy.
- 735. Atrophy.
- 736. Depressed nipple.
- 737. Chapped nipple.

738. Ulcerated nipple.

(44.1) Cancer.

- a. Scirrhus.
- b. Medullary cancer.

LATIN EQ.

c. Carcinoma epitheliosum

Morbus collodes

739. Tumores non maligni

- a. Tumor fibrosus. *Idem valet* Tumor subcutaneus dolens
- b. Tumor fibroplasticus

c. Tumor adiposus

d. Tumor osseus

- e. Tumor cartilaginosus. Idem valet Enchondroma
- f. Tumor mammarum longus. Idem valet Tumor adenoïdes

g. Tumor vasculosus

746. Cystis

- 747. Tumor cysticus multiplex. *Idem valet* Cystisarcoma
- 748. Morbus parasiticus
- 749. Hyperæsthesia
- 750. Dolor mammarum. Idem valet Neuralgia

French Épithélial

Colloïde

- Tumeurs non malignes Tumeur fibreuse. Syn. Tumeur sous-cutanée douloureuse
 - Tumeur fibroplastique Tumeur graisseuse Tumeur osseuse

Tumeur cartilagineuse

Tumeur adenoïde. Syn. Hypertrophie du sein

Tumeur vasculaire

Kyste Kyste composé. Syn. Cystosarcome

Maladie parasitaire

Hyperesthésie Mastodynie

German Epithelialkrebs

Colloid

Gutartige Geschwülste Fibröse Geschwulst. Syn.

Schmerzhafte subcutane Geschwulst Fibroplastische

Geschwulst Fettgeschwulst

Knochengeschwulst

Knorpelgeschwulst

Chronische Drüsengeschwulst. Syn. Adenocele

Gefässgeschwulst Cyste

ZusammengesetzteCystengeschwulst. Syn. Cystosarcom

Parasitische Krankheit

Hyperaesthesie Mastodynie. Syn. Neuralgie ITALIAN Cancro epiteliale

Colloide

Tumori non maligni

Tumore fibroso. Sin. Tumore Sotto-cutaneo doloroso

Tumore fibroplastico Tumore grassoso Tumore osseo

Tumore cartilaginoso. Sin. Encondroma

Tumore delle mammelle cronico. Sin. Tumore adenoide Tumore vascolare

Ciste

Tumore cistico complesso. Sin. Cisto-sarcoma

Malattia parasitica

Iperestesia Mastodinia

c. Epithelial cancer.

(451.) Colloid.

*739. Non-malignant tumours.

- a. Fibrous tumour. Synonym, Painful sub-cutaneous tumour.
- b. Fibro-plastic tumour.
- c. Fatty tumour.
- d. Osseous tumour.
- e. Cartilaginous tumour. Synonym, Enchondroma
- f. Chronic mammary tumour. Synonym, Adenoid tumour.
- g. Vascular tumour.
- 746. Cyst.
- 747. Complex cystic tumour. Synonym, Cysto-sarcoma.

748. Parasitic disease. Return cases of this class according to the list at p. 232. (Nos. 14, 22.)
749. Hyperæsthesia.
750. Mastodynia. Synonym, Neuralgia.

* Letters have been here substituted for the omitted numbers.

MORBI MAMMILLÆ VIRILIS.

LATIN EQ. 751. Inflammatio 752. Hypertrophia Carcinoma 753. Tumores non ma-

ligni 754. Cystis

FRENCH Inflammation Hypertrophie Cancer Tumeurs non malignes Kyste

GERMAN Entzündung Hypertrophie Krebs Gutartige Geschwülste Cyste

ITALIAN Infiammazione Ipertrofia Cancro Tumori non maligni Ciste

MORBI ORGANORUM CORPUS MOVENTIUM.

MORBI OSSIUM.

755. Ostitis Ostéite a. Periostitis Périostite 1. Nodi ossium Nodosité 756, Periostitis diffusa. Idem valet Abscessus periostei du périoste acutus a. Neerosis acuta 757. Ostomyelitis 758. Abscessus longus 759. Caries Carie 760. Necrosis Nécrose 761. Mollities ossium 762. Hypertrophia 763. Atrophia Atrophie 764. Fractura sponte orta née

Périostite diffuse. Syn. Abcès aigu

Nécrose aiguë Ostéo-myélite Abcès chronique

Ostéo-malacie

Hypertrophie Fracture spontaKnochenentzündung Knochenhautentzündung Nodi

Diffuse Periostitis

Acute Nekrose Osteomyelitis Chronischer Abcess Knochenfrass Nekrose Osteomalacie

Hypertrophie Atrophie Spontane Fractur

Osteitide

Periostitide

Nodi Periostitide diffusa. Sin. Asperio-CESSO steale acuto Necrosi acuta

Osteo-mielitide Ascesso cronico

Carie Necrosi Rammollimento delle ossa Ipertrofia Atrofia Frattura spontanea

DISEASES OF THE MALE MAMMILLA.

Register the disease printed here in *Italics*, not under this heading, but at the place referred to in each instance by number.

- 751. Inflammation.
- 752. Hypertrophy.
- (44¹.) Cancer.
- 753. Non-malignant tumours.

Return such cases according to the list at p. 19.

754. Cyst.

DISEASES OF THE ORGANS OF LOCOMOTION.

Register the diseases printed here in *Italics*, not under this heading, but at the place referred to in each instance by number.

DISEASES OF BONES.

Note .- In all cases the bone affected must be specified.

755. Ostitis.

a. Periostitis.

1. Nodes.

756. Diffuse periostitis. Synonym, Acute periosteal abscess.

- a. Acute necrosis.
- 757. Osteo-myelitis.
- 758. Chronic abscess.
- 759. Caries.
- 760. Necrosis.
- 761. Mollities ossium.
- 762. Hypertrophy.
- 763. Atrophy.
- 764. Spontaneous fracture. (The cause, if known, should be stated.)

LATIN EQ.
Morbus syphili-
ticus
Carcinoma
65. Tumores non ma-
ligni
a. Tumorfibrosus et fibro- cysticus
b. Tumor myelodes
c. Tumor cartilaginosus. Idem valet Enchon- droma
d. Tumor osseus. Idem valet Exostosis
1. Eburneus 2. Cancellatus
3. Diffusus
66. Cystis
Rachitis
Struma
67. Morbus parasiticus
767*. Deformitates in- genitæ

768. Inflammatio synovialis acuta

769. Inflammatio synovialis longa

> a. Degeneratio in pulpam membranæ synovialis

b. Struma articularis

1. Morbus coxæ

- 770. Exulceratio cartilaginis
- 771. Abscessus a. Abscessus pyæmicus

772. Ankylosis *a.* Deformitas ex ankylosi

773. Hydrops articulorum Rheumatismus gonorrhoïcus FRENCH Maladies syphilitiques Cancer Tumeurs non malignes Fibreuses et fibrocystiques Myéloïdes

Cartilagineuses

Tumeur osseuse. Syn. Exostose Éburnée Tumeur 'cloisonnée' osseuse Diffuse

Kyste Rachitis Maladie scrofuleuse Maladie parasitaire

Vices de conformation

MORBI ARTICULORUM.

Synovite aiguë

Synovite chronique Arthrite fougueuse

Arthrite scrofuleuse

Coxalgie

Ulcération des cartilages Abcès Abcès pyohémique

Ankylose Difformité suite d'ankylose Hydarthrose

Rhumatisme blennorrhagique GERMAN Syphilitische Affection Krebs Gutartige Geschwülste Fibröse und fibrocystische Myeloide

Knorpelgeschwulst. Syn. Enchondrom Knochengeschwulst. Syn. Exostose

Elfenbein Gegittert

Diffus

Cyste Rhachitis Scrophulöse Affection Parasitische Krankheit

Missbildungen

Acute Synovitis

Chronische Syno-

Pulpöse Entartung

der Synovial-

Scrophulöse Affec-

tion der Knochen

Morbus coxae

des

Ab-

membran

vitis

Ulceration

Abscess

Knorpels

Pyaemischer

Deformität durch

Anchylose

Gelenkwasser-

Tripper-Rheu-

matismus

SCC88

Anchylose

sucht

ITALIAN Malattia sifilitica Cancro Tumori non maligni Fibroso e fibrocistico Mieloide

Cartilaginoso

Tumore osseo. Sin. Esostosi Avorio A cancelli

Diffuso

Ciste Rachitide Malattia scrofolosa Malattia parasitica

Vizi di conformazione

Sinovitide acuta

Sinovitide cronica

Degenerazione polposa della membrana sinoviale Malattia scrofolosa degli articoli Coxalgia

Ulcerazione della cartilagine

Ascesso Ascesso piemico

Anchilosi Deformità da anchilosi Idropisia delle articolazioni Reumatismo gonorroico

152

(43¹.) Syphilitic disease.

(44¹.) Cancer.

765. Non-malignant tumours.

a. Fibrous and fibro-cystic.

b. Myeloid.

- c. Cartilaginous. Synonym, Enchondroma.
- d. Osseous tumour. Synonym, Exostosis. Varieties :
 - 1. Ivory.
 - 2. Cancellated.
 - 3. Diffused.
- 766. Cyst.
- (50.) Rickets.
- (49.) Scrofulous disease.
- 767. Parasitic disease.

Return cases of this class according to the list at p. 232. (Nos. 14, 22, 48.)

767*. Malformations.

Return such cases here according to the list at pp. 237, 243.

DISEASES OF JOINTS.

Note .- In all cases the joint affected is to be specified.

768. Acute synovitis.

769. Chronic synovitis.

a. Pulpy degeneration of synovial membrane.

- (49¹.) b. Scrofulous disease of the joints.
- (49¹.) 1. Morbus coxæ.
- 770. Ulceration of cartilage.
- 771. Abscess.
- (31.) a. Pyæmic abscess.
- 772. Ankylosis.a. Deformity from ankylosis.
- 773. Dropsy of joints.
- (35.) Gonorrhæal rheumatism.

	154				
LATIN EQ.	FRENCH	German	ITALIAN		
Rheumatismus sy-Rhumatisme sy- novialis novial		Synovial-Rheu- matismus	Reumatismo sino- viale		
Inflammatio syno- Rhumatisme gout- (vialis podagrica teux		Gichtische Syno- vitis	Sinovitide gottosa		
Ostoarthritis longa. Idem valet Arthritis rheumatica longa	Arthrite rhuma- tismale chro- nique	Deformirende Ge- lenkentzün- dung. Syn. Chronischer Gelenkrheu- matismus	Osteo-artritide cronica		
774. Degeneratio carti- laginis et sum- morum ossium articularium	Dégénérescence des cartilages	Entartung des Knorpels und der Gelenk- flächen der Knochen	Degenerazione della cartilagine e delle estre- mità articolari delle ossa		
775. Articuli perforati	Perforation des articulations	Perforation der Gelenke	Perforazione delle articolazioni		
776. Cartilago libera. <i>Idem valet</i> Cor- pus liberum	Cartilages libres. Syn. Corps libres	Frei bewegliche Knorpel	Corpi cartilagi- nosi liberi		
777. Resolutio ligamen- torum	Relâchement des ligaments	Erschlaffung der Bänder	Rilassamento de' ligamenti		
778. Cartilago articu- laris loco mota	Déplacement du cartilage intro- articulaire	Dislocation des Gelenkknorpels	Dislogamento del- la cartilagine articolare		
779. Genua introrsum flexa	Genou cagneux	Nach innen ge- krümmte Beine	Gambe storte all' interno		
780. Genua arcuata	Genou convexe en dehors, arqué	Säbelbein	Gambe storte all' esterno		
Carcinoma	Cancer	Krebs	Cancro		
781. Tumores non ma- ligni	Tumeurs non malignes	Gutartige Ge- schwülste	Tumori non ma- ligni		
782. Neuralgia articu- lorum	Névralgie	Neuralgie der Ge- lenke	Nevralgia artico- lare		
Morbi Spinæ.					
783. Exulceratio liga- mentorum et car- tilaginum	Ulcération des ligaments et cartilages	Ulceration der Bänder und Knorpel	Ulcerazione de' li- gamenti e delle cartilagini		
784. Caries et necrosis	Carie et nécrose	Caries und Ne- krose	Carie e necrosi		

a. Fractura sponte orta . processus odontoï-dis

Fracture spontanée de l'apophyse odontoïde

Spontane Fractur des Processus odontoideus

Frattura spontanea dell'apofisi odon-toidea

DISEASES OF THE ORGANS OF LOCOMOTION. 155

- (36.) Synovial rheumatism.
- (41.) Gouty synovitis.
- (42.) Chronic osteo-arthritis. Synonym, Chronic rheumatic arthritis.
- 774. Degeneration of cartilage, and of the articular surfaces of bones.
- 775. Perforation of joints. *Note.*—This refers to perforation by disease, and in returning it the original affection should be stated.
- 776. Loose cartilage. Synonym, Loose body.
- 777. Relaxation of ligaments.

778. Displacement of articular cartilage.

- 779. Knock-knee.
- 780. Bow-leg, or out-knee.
- (44¹.) Cancer.

781. Non-malignant tumours. Return such cases here according to the list at p. 19.

782. Neuralgia of joints.

DISEASES OF THE SPINE.

- 783. Ulceration of ligaments and cartilages.
- 784. Caries and necrosis.
 - a. Spontaneous fracture of the odontoid process.

	156		
LATIN EQ.	FRENCH	German	ITALIAN
785. Abscessus pso- adici, lumbares aliique	Abcès du psoas et autres	Psoas-, Lumbar- und andere Ab- scesse	Ascesso del psoas, lumbare ed altri
786. Deformitas angu- laris. <i>Idem valet</i> Kyphosis	Courbure angu- laire. Syn. Ky- phose	Kyphose	Cifosi
787. Curvatura extrans- verso. Idem va- let Skoliosis	Courbure latérale. <i>Syn</i> . Skoliosis	Skoliose	Scoliosi
788. Curvatura in fron- tem. <i>Idem valet</i> Lordosis	Courbure anté- rieure. Syn. Lordose	Lordose	Lordosi
Curvatura rachi- tica	Courbure rachiti- que	Rhachitische Ver- biegung	Curvatura rachi- tica
789. Ankylosis	Ankylose	Anchylose	Anchilosi
Ostoarthritis longa	Arthrite rhuma- tismale chro- nique	Chronische osteo- arthritis	Osteo-artritide cronica
790. Tumores non ma- ligni	Tumeurs non malignes	Gutartige Ge- schwülste	Tumori non-ma- ligni
Carcinoma	Cancer	Krebs	Cancro
791. Morbus parasiticus	Maladie para- sitaire	Parasitische Krankheit	Malattia para- sitica
792. Deformitates in- genitæ	Difformité résul- tant de vice de conformation	Deformität von Missbildung	Deformità da vi- zio di conforma- zione
Spina bifida	Spina bifida	Spina bifida	Spina bifida

1 -0

MORBI MUSCULORUM APPARATUS.

MORBI MUSCULORUM.

793. Inflammatio	Inflammation	Entzündung	Infiammazione	
794. Abscessus	Abcès	Abscess	Ascesso	
795. Gangræna	Gangrène	Brand	Gangrena	
796. Atrophia	Atrophie	Atrophie	Atrofia	
797. Atrophia ingra- vescens	Atrophic progres- sive	Progressive Atro- phie	Atrofia progres- siva	
798. Degeneratio adi- posa	Dégénérescence graisseuse	Fettige Entartung	Degenerazione grassosa	
799. Conversio in cal- cem	Ossification	Verknöcherung	Ossificazione	
Deposita ex syphi- lide	Tumeur gom- meuse	Syphilitische Ab- lagerung	Deposito sifilitico	
Carcinoma	Cancer	Krebs	Cancro	

- 785. Psoas, lumbar, and other abscesses.
- 786. Angular deformity. Synonym, Kyphosis.
- 787. Lateral curvature. Synonym, Skoliosis.
- 788. Anterior curvature. Synonym, Lordosis.
- (50.) Rickety curvature.
- 789. Ankylosis.
- (42.) Chronic osteo-arthritis.
- 790. Non-malignant tumours. Return such cases here according to the list at p. 19.
 - p. 15.
- (44¹.) Cancer.
- 791. Parasitic disease.

Return cases of this class according to the list at p. 232. (No. 14.)

 792. Malformation. Return such cases here according to the list at p. 243. a. Deformity from malformation.

(80^a.) b. Spina bifida.

DISEASES OF THE MUSCULAR SYSTEM.

Note .- In all cases the affected muscle or muscles should be stated.

DISEASES OF THE MUSCLES.

- 793. Inflammation.
- 794. Abscess.
- 795. Gangrene.
- 796. Atrophy.
- 797. Progressive muscular atrophy.

798. Fatty degeneration.

799. Ossification.

(43¹.) Syphilitic deposit.

(441.) Cancer.

158

LATIN Eq. Morbus collodes 800. Tumores non maligni a. Tumor spongiosus 801. Cystis Diruptio

Paralysis infantilis

802. Morbus parasiticus

a. Trichinosis

Spasmus 803. Exinanitio virium Paralysis notariorum

> Paralysis diphtherica

804. Inflammatio Abscessus thecarum

805. Tendo adhærens

Carcinoma

806. Tumores non maligni

807. Coarctatio tendinum, fasciarum, musculorum

808. Talipes *a.* Talipes varus *b.* ,, valgus

- c. ,, equinus
- d. ,, calcaneus e. ,, calcaneovarus

f. " equinovalgus. Idem valet Pes planus

809. Manus curta 810. Arcus palmaris contractus

811. Caput obstipum Diruptio FRENCH Colloïde Tumeurs non malignes Tumeur érectile Kyste Rupture Paralysie de l'enfance Maladie parasitaire

Trichinose

Spasme Épuisement Crampe des écrivains Paralysie diphthéritique

MORBI TENDINUM.

Inflammation Abcès de la gaine

Adhérence des tendons *Cancer* Tumeurs non malignes Rétraction des tendons, des aponévroses, des muscles

Pied-bot Varus Valgus Pied équin Calcaneus Calcaneo-varus

Equino-valgus. Syn. Pied-plat

Main-bot Rétraction de l'aponévrose palmaire Torticolis *Rupture* GERMAN Colloid Gutartige Geschwülste ErectileGeschwulst Cyste Zerreissung Paralysis infantilis

Parasitische Krankheit

> Trichinenkrankheit

Krampf Erschöpfung Schreibekrampf

Diphtheritische Lähmung

Entzündung Abscess der Sehnenscheide Adhaesion der Sehnen Krebs Gutartige Geschwülste Contraction der Sehnen, Fascien oder Muskeln

Klumpfuss

Talipes varus ,, valgus ,, equinus ,, calcaneus ,, calcaneovarus ,, equinovalgus. *Syn.* Plattfuss

Klumphand Contraction des Handtellers

Torticollis Zerreissung ITALIAN Colloide Tumori non maligni Tumore erettile Ciste Rottura Paralisi infantile

Malattia parasitica

Trichinosi

Spasmo Esaurimento Crampo degli scrivani Paralisi difteritica

Infiammazione Ascesso della teca

Aderenze de'tendini *Cancro*

Tumori non maligni

Retrazione de' tendini, fascie o muscoli

Piede torto

- Talipes varo
 - ,, valgo
 - " equino
 - " calcaneo
 - " calcaneo-
 - varo
 - equino-valgo

Mano torta Retrazione dell' aponevro:i

Toreicollo Rottura

DISEASES OF THE ORGANS OF LOCOMOTION. 159

(45¹.) Colloid.

800. Non-malignant tumour.

a. Erectile tumour.

801. Cyst.

(1144.)*Rupture*.

(88.) Infantile Paralysis.

- 802. Parasitic disease. Return such cases here according to the list at p. 232. (No. 4.) a. Trichinosis.
- (95.) Spasm.
- 803. *Exhaustion.
- (89^b.) Scrivener's palsy.
- (19ª.) Diphtheritic paralysis.

DISEASES OF TENDONS.

- 804. Inflammation.
- (865^a.) Thecal abscess.
- 805. Adhesion of tendons.
- (44¹.) Cancer.
- 806. Non-malignant tumours.

807. Contraction of tendons, fasciæ, or muscles.

- 808. Club-foot. a. Talipes varus. valgus. b. 99 c. equinus. ... d. calcaneus. 22 calcaneo-varus. e. 29 equino-valgus. Synonym, Flat-foot. f. 99
- 809. Club-hand.
- 810. Contracted palmar fascia.

811. Wry-neck. (1145.) Rupture.

* When the cause of this affection has been ascertained, the case should be returned under the head of the primary disease, the secondary affection being also specified.

	M	ORBI APPENDICUM	MUSCULORUM.	
	LATIN EQ.	FRENCH	German	ITALIAN
812	. Byrsa patellæ am- plificata	Hygroma du ge- nou	Hygrom der Bursa patellae. Syn. Erguss in die Bursa pa-	Igroma del ginoc- chio
			tellae	
813	. Byrsarum aliarum amplificatio	Hygroma d'autres bourses mu- queuses	Hygrom anderer Bursae	Igroma di altre borse
814	. Tumor byrsæ	Tumeur des bourses mu- queuses	Geschwulst der Bursa	Tumore delle borse
815.	Abscessus byrsæ	Abcès des bourses muqueuses	Abscess der Bursa	Ascesso delle borse
816.	Bunion	Oignon	Schwiele	Bunione
817.	Ganglion		Ganglion	
a.	. Ganglion palmare dif- fusum	Ganglion palmaire diffus	Diffuses Ganglion palmare	Ganglio palmare diffuso
		2200231 40	PREALER CO.	
	MOR	BI MEMBRANA	E CELLULOSÆ	
818.	Inflammatio	Inflammation	Entzündung	Infiammazione
819.	Abscessus	Abcès	Abscess	Ascesso
820.	Durities ex inflam- matione in re- cens natis		Verhärtung des Zellgewebes der Neugeborenen	matorio de' neo-
821.	Sphacelus	Sphacèle	Brand	
	Erysipelas phleg- monodes	Érysipèle phleg- moneux	Phlegmone. Syn. Pseudoerysipe- las	Risipola flemmo- nosa
	Carbunculus	Anthrax	Carbunkel. Syn. Anthrax	Antrace
822.	Obesitas	Obésité	Fettsucht	Grassezza
823.	Hæmorrhagia a. Hæmatocele pelvica	Hémorragie Hématocèle pel- vienne	Haemorrhagie Haematocele des Beckens	Emorragia Ematocele pelvica
824.	Tumores non ma- ligni	Tumeurs non malignes	Gutartige Ge- schwülste	Tumori non ma- ligni
	Carcinoma		Krebs	Cancro
825.	Morbus parasiticus	Maladie parasi- taire	Parasitische Krankheit	Malattia parasi- tica
	Corpora adventitia	Substances étran- gères	Fremde Substan- zen	Corpi stranieri
826.	Emphysema	Emphysème	Emphysem	Emfisema

161

DISEASES OF THE APPENDAGES OF THE MUSCULAR SYSTEM.

812. Enlarged bursa patellæ. Synonym, Housemaid's knee.

813. Enlargement of other bursæ (specify which).

- 814. Bursal tumour. Definition : A solid tumour, the result of old enlargement of a bursa.
- 815. Bursal abscess.
- 816. Bunion.
- 817. Ganglion.
 - a. Diffused palmar ganglion.

DISEASES OF THE CELLULAR TISSUE.

Register the diseases printed here in *Italics*, not under this heading, but at the place referred to in each instance by number.

- 818. Inflammation.
- 819. Abscess.

820. Inflammatory induration in the newly born.

821. Slough.

(30^b.) Phlegmonous erysipelas.

(862.) Carbuncle. Syn. Anthrax.

822. Obesity.

823. *Hæmorrhage.

(653.) a. Pelvic hamatocele.

824. Non-malignant tumours.

Return such cases according to the list at p. 19.

(44¹.) Cancer.

825. Parasitic disease.

Return cases of this class according to list at p. 232. (Nos. 4, 5, 14, 21, 22, 43, 48.)

(1146.) Foreign substances.

826. *Emphysema.

* When the cause of this affection has been ascertained, the case should be returned under the head of the primary disease, the secondary affection being also specified.

MORBI CUTIS APPARATUS.

		randir to tupunodian	
LATIN EQ.	FRENCH	German	ITALIAN
Erysipelas	Erysipèle	Erysipelas	Risipola
827. Erythema (sub hoc	Érythème	Erythema	· Eritema
nomine compre-	mant of a building	ungraine ble lo	
henduntur			
1. Erythema læve	Erythema læve	Erythema laeve	Eritema lieve
2. "fugax	" fugax	", fugax	" fugace
3. ,, margi- natum	" margi- natum	" margi- natum	" marginato
4. " papulatum	" papula- tum	" papula- tum	" papulato
5. "tubercula-	" tubercu-	" tubercu-	,, tuberco-
tum 1881	latum	latum	lato
6. "nodosum)	", nodosum	" nodo-	" nodoso
900 Intenting	Intertrigo	Intenting	Testantulaina
828. Intertrigo	Roséolé	Intertrigo	Intertrigine
829. Roseola (sub hoc	Roseole	Roseola	Rosalia
nomine compre- henduntur			
1. Roseola æstiva	Roseola æstiva	Roseola aestiva	Rosalia estiva
2. " autumnalis	" autumnalis	", autum-	outurnale
	,,	nalis	" autunnale
3. " sympto-	" sympto-	" sympto-	" sintoma-
matica	matica	matica	tica
4. " annulata)	,, annulata	" annulata	" annulata
830. Urticaria	Urticaire	Nesselausschlag	Orticaria
a. Urticaria acuta	Urticaire aiguë	Urticaria acuta	" acuta
b. ,, longa	" chronique	" chronica	" cronica
(sub horum nominum alterutro compre-			
henduntur			
1. Urticaria febrilis	Urticaria febrilis	Urticaria febrilis	Orticaria febrile
2. " evanida	" evanida	,, evanida	,, evanes- cente
3. " perstans	" perstans	" perstans	" persis- tente
4. " conferta	,, conferta	" conferta	" conferta
5. ", subcutanea	", subeu-	" subcuta-	,, sotto-cu-
	tanea	nea	tanea
6. ,, tubercu- lata	,, tubercu- lata	,, tubercu- lata	" tuberco- lata

DISEASES OF THE CUTANEOUS SYSTEM.

Register the diseases printed here in *Italics*, not under this heading, but at the place referred to in each instance by number.

Note .- Where the disease is local, its situation should be specified.

(30.)	Erysipelas.		
827.	Erythema.	(This term includes	

1.	Erythema	læve.
2.	,,	fugax. Synonym,
		E. volaticum.
3.	>>	marginatum.
4.	33	papulatum.
5.	33	tuberculatum.
6.	>>	nodosum.)

828. Intertrigo.

829. Roseola. This term includes

1.	Roseola	æstiva.
2.	"	autumnalis.
3.	"	symptomatica.
4.	"	annulata.)

830. Urticaria. Synonym, Nettle rash.

a. Urticaria acuta.

b. ,, chronica.

(Under one or other of these heads are included

Urticaria	febrilis.
>>	evanida.
"	perstans.
"	conferta.
"	subcutanea.
.,	tuberculata.)
	>> >> >> >>

м 2

	164			
LATIN EQ.	FRENCH	German	ITALIAN	
831. Dermatagra	Pellagre	Pellagra	Pellagra	
832. Acrodynia	Acrodynie	Acrodynia	Acrodinia	
833. Rosa Asturica	Rose des Asturies	Asturische Som-	Rosa delle Asturie	
		merseuche.		
		Syn. Pellagra asturica		
834. Prurigo	Prurigo	Prurigo	Prurigine	
835. Lichen (sub hoc	Lichen	Lichen	Lichene	
nomine compre-			II Milda	
henduntur	All and the second second	Bruderika		
1. Lichen simplex	Lichen simplex	Lichen simplex	Lichene semplice	
2. ,, pilaris 3. ,, circumscriptus	,, pilaris ., circum-	,, pilaris ., circum-	,, pilare ,, circoscritto	
3. " circumscriptus	" circum- scriptus	" circum- scriptus	,, elreoscritto	
4. ,, ferox	" agrius	" agrius	" agrio	
5. " tropicus)	" tropicus	" tropicus	" tropico	
(Lichen lividus quem	(Le soi-disant	(Lichen lividus ist	(Il così detto Li-	
appellant in genus	Lichen lividus	unter Purpura	chene livido è una	
Purpuræ cadit)	est une forme de Purpura)	aufgeführt)	specie di Porpora)	
836. Strophulus (sub	Strophulus	Strophulus	Strophulus	
hoc nomine com- prehenduntur				
1. Strophulus interstinc-	Strophulus inter-	Strophulus inter-	Strophulus inter-	
tus	tinctus	tinctus	tinctus	
2. " confertus	,, confer- tus	" confer- tus	Strophulus confer- tus	
3. " candidus)	" candi-	" candi-	Strophulus candi-	
	dus	dus (Etaas balus albidus	dus (Steenbulus albidus	
(Strophulus albidus ad Acnen refertur,	(Strophulus albidus se rapporte à	(Strophulus albidus gehört zu Acne,	(Strophulus albidus appartiene all'	
	l' Acné,	Strophylus vola-	Acne Strophulus volati-	
ad Erythema)	Strophulus vola- ticus à l'Éry-	Strophulus vola- ticus zu Erythe-	cus all' Eritema)	
a la la participación de la composición	thème)	ma)		
837. Pityriasis (sub	Pityriasis	Pityriasis	Pitiriasi	
hoc nomine com-	. Urticaria febrilis			
prehenditur Pi-				
tyriasis capitis)	(Dituniania monti	(Pityriasis versico-	(Pitiriasi versico-	
(Pityriasis versicolor ad parasiticos af-	(Pityriasis versi- color se rapporte	lor unter den pa-	lore appartiene	
fectus refertur, tan-	aux affections pa- rasitaires comme	rasitischen Af- fectionen als	alle affezioni pa- rasitiche, ed è	
quam idem valens quod Tinea versi-	synonyme de	Tinea versicolor)	sinonimo colla Ti-	
color)	Tinea versicolor)	Daoniasia	gna versicolore) Psoriasi (vi si	
838. Psoriasis (sub	Psoriasis	Psoriasis (Dieser Ausdruck	comprende la	
hoc nomine com- prehenduntur		schliesst Lepra	Lebbra)	
			Leooraj	
Lepræ)		ein)	Leooraj	

831. Pellagra.

832. Acrodynia.

- 833. Asturian rose.
- 834. Prurigo.
- 835. Lichen. (This term includes

1.	Lichen	simplex.
2.	,,	pilaris.
3.	"	circumscriptus.
4.	,,	agrius.
5.	"	tropicus. Synonym, Prickly heat.)
The so-	-called]	Lichen lividus is reall

(The so-called Lichen lividus is really a form of Purpura.)

836. Strophulus. Synonyms, Red gum. Tooth rash. (This term includes

1. Strophulus intertinctus.

,, confertus.
 ,, candidus.)
 (Strophulus albidus is referred to Acne.

,, volaticus to Erythema.)

837. Pityriasis. (This term includes Pityriasis capitis. Synonym, Dandriff.)

> (Pityriasis versicolor is referred to Parasitic affections as a Synonym of Tinea versicolor.)

838. Psoriasis. (This term includes Lepra.)

			166				
	LATIN EQ.	FREN	сн	GER	MAN	ITA	LIAN
<i>a</i> .]	Psoriasis vulgaris. Idem	Psoriasis	vulgaris		vulgaris.	Psoriasi	volgare
	valet Lepræ vulgares			Syn. garis	Lepra vul-		
ь.	". guttata	"	guttata		guttata	"	guttata
с.	" diffusa	"	diffusa	3) 13	diffusa	,,	diffusa
đ.	" gyrata	,,	gyrata	,,	gyrata	,,	girata
е.	" inveterata	,,	invete-		invete-	,,,	inveterata
			rata		rata		
	Miliaria	Miliaria		Miliaria		Miliare	
α.	Sudamina	Sudamin	a andrial	Sudamin	18.	Sudami	na
841.	Herpes	Herpes		Herpes		Erpete	
		Surras.					
α.	Herpes phlyctenodes	Herpes	phlycte-	Herpes	phlyctae-	Erpete	flittenoso
	insue (insu	- Lapar	nodes ou Zona	nodes			
ь.	" circinatus	33	circinatus	Herpes	circinatus	"	circinato
	1		(any and	on a 10- 10.	201		
с.	" iris	"	iris	Herpes		33	iridato
d.	" zoster. Idem va- let Cingulum	"	zoster		oster. <i>Syn.</i> lausschlag	"	cingolo. Fuoco di S.
	The Section of Section						Antonio
842.	Pompholyx	Pemphig	us	Pemphig	us. Syn.	Penfigo.	Sin. Pon-
	ofertue	00		Pompl		folice	
а.	Pompholyx acuta	Pemphig	gus acutus	· Pemphi	gus acutus	Penfigo	acuto
ь.	" longa	,,	longus	Pemphi		.,,	cronico
	o solitaria		solita-	Domahi	gus soli-		solitario
с.	, sontaria	1001100.0	rius	Pemphi tarius		"	Sontario
049	Eczema	Eczema		Forom	Syn. Näs-	Eczema	
340.	Eczema	Liczema			Flechte	Licacint	
	Eczema simplex	Eczema	simplex	Eczoma	simplex	Eczema	a semplice
и. Ъ.	", rubrum		rubrum		rubrum	,,,,,,,,,,,,,,,,,,,,,,,,,,,,,,,,,,,,,,,	rosso
с.	" impetiginosum		impetigi-		impetigi-		impetigi- noide
			nodes	nodes			
d.	" longum	,,	chronicum	Eczema	chronicum	"	cronico
844.	. Impetigo	Impetigo		Impetigo)	Impetig	ine
	Impetigo sparsa	Impetigo			o sparsa	Impeti	gine diffusa
<i>b</i> .	" confluens	"	confluens	Impetig	o confluens	"	con- fluente
	1. Impetigo figurata	Impetigo	o figurata	Impetig	o figurata	Impeti	gine figurat
	2. " larvalis		larvalis	"	larvalis		larvale

DISEASES OF THE CUTANEOUS SYSTEM.

a. Psoriasis vulgaris. Synonym, Lepra vulgaris.

b.	,,	guttata.
с.	"	diffusa.
d.	,,	gyrata.
е	,,	inveterata.

*840. Miliaria.

a. Sudamina.

(This affection is almost invariably symptomatic.)

841. Herpes. (All the varieties which have been named from their locality only are to be included under the term herpes.)

a. Herpes phlyctenodes.

ь.	"	circinatus.
с. d.	"	iris. zoster. <i>Synonym</i> , Shingles.

842. Pemphigus. Synonym, Pompholyx.

a. Pemphigus acutus.

b. " chronicus.

c. " solitarius.

843. Eczema.

a.	Eczema	simplex.
ь.	,,	rubrum.
с.	"	impetiginodes.
d.	sumeraid	chronicum.

844. Impetigo.

a. Impetigo sparsa.b. ,, confluens.

1. figurata.

2. larvalis. Synonym, Porrigo larvalis.

* No. 839 has been accidentally omitted.

	LATIN EQ.	FRENCH	German	ITALIAN
845.	Rupia	Rupia	Rupia	Rupia
	a. Rupia simplex	Rupia simplex	Rupia simplex	Rupia semplice
	b. " prominens	" prominens	" prominens	" prominente
	c. " escharotica. <i>Idem valet</i> Pom- pholyx gangræ- nosa	,, escharotica	,, escharotica	,, escarotica. <i>Sin</i> . Penfigo gangrenoso
846.	Eethyma	Eethyma *	Ecthyma	Ectima
	Acne	Acne	Acne. Syn. Fin- nenausschlag	Acne
	a. Acne punctata	Acne punctata	Acne punctata	Acne puntata
	b. " indurata	" indurata	" indurata	" indurata
	c. " rosacea	" rosacea	" rosacea	,, rosacea
	d. " strophulosa Idem valet Strophu- lus albidus	,, strophulosa Syn. Strophulus al- bidus	,, strophulosa Syn. Strophulus albidus	,, strofulosa Sin. Strophulus al- bidus
848.	Sycosis. Idem va- let Mentagra	Sycosis. Syn. Mentagra	Sycosis. Syn. Mentagra	Sicosi. Sin. Men- tagra
849.	Steatorrhœa	Stearrhœa	Stearrhoea. Syn. Seborrhoea	Stearrea
	a. Steatorrhœa sim-	Stearrhœa simplex	Stearrhœa simplex	Stearrea semplice
	plex b. ,, nigricans	" nigri- cans	" nigri- cans	" nigricanto
850.	Ichthyosis	Ichthyosis	Ichthyosis	Ittiosi
	a. Ichthyosis vera	Ichthyosis vera	Ichthyosis vera	Ittiosi vera
	b. " cornea	" cornea	" cornea	" cornea
851.	Xeroderma. <i>Idem</i> <i>valent</i> Scleroder- ma, Scleriasis	Xeroderma. Syn. Sclérème	Xeroderma. Syn. Scleroma	Xeroderma. Sin Scleroderma, Sclerasi
852.	Leucoderma (sub hoc nomine com- prehenditur Viti- ligo)	Leucoderma (Vi- tiligo)	Leucoderma (Schliesst Vitiligo ein)	Leucoderma (Vitiligine)
853.	Albitudo	Albinismus	Albinismus	Albinismo
854.	Canities	Canities	Canities	Canizie
855.	Melasma	Melasma	Melasma	Melasma
	Melasma Addisoni	Melasma Addi- soni	Melasma Addi- soni	Melasma dell'Ad dison

856. Lentigo et Ephelis

Lentigo et Ephe-· lis

Lentigound Ephelis. Syn. Sommersprossen

nigricante

Sin. ma. derma, si rma

no a dell'Ad-

Lentigine ed Efelidi

DISEASES OF THE CUTANEOUS SYSTEM.

845. Rupia.

a. Rupia simplex.

- b. " prominens.
- c. ,, escharotica. Synonym, Pemphigus gangrænosus.
- 846. Ecthyma.
- 847. Acne.
 - a. Acne punctata.

Note.—When the Demodex folliculorum is discovered, its presence should be stated.

- b. " indurata.
- c. " rosacea.
- d. " strophulosa. Synonym, Strophulus albidus.
- 848. Sycosis. Synonym, Mentagra. Note.—When the Microsporon mentagrophytes or the Demodex folliculorum is discovered, its presence should be stated.

849. Stearrhœa.

- a. Stearrhœa simplex.
- b. " nigricans.
- 850. Ichthyosis.

b.

- a. Ichthyosis vera.
 - ,, cornea.
- 851. Xeroderma. Synonyms, Scleroderma, Scleriasis.
- 852. Leucoderma. (This term includes Vitiligo.)
- 853. Albinismus.
- 854. Canities.
- 855. Melasma.
- (286.) Melasma Addisoni. English name, Addison's disease. Synonym, Bronzed skin.

856. Lentigo and Ephelis. Synonym, Freckles.

LATIN Eq. 857. Pernio 858. Ambusta ex frigore

859. Ulcus 860. Fissuræ. Rhagades

Gangræna oris

Furunculus
 Carbunculus
 Pustula maligna

863. Onychia 864. Onychia maligna

865. Paronychia a. Abscessus thecarum

866. Gangræna

867. Hypertrophia 868. Clavus

Bunion

869. Elephantiasis Arabum. *Idem valent* Crus Barbadicum; Elephas

> Lepræveræ. Idem valet Elephantiasis Græcorum

870. Atrophia a. Atrophia linearis

b. Alopecia

c. Atrophia unguium

Carcinoma 871. Tumor fibrocellulosus 872. Tumor adiposus

Nævus vasculosus 873. Nævus 874. Nævus pilaris FRENCH Engelure Congélation

Ulcère Fissures

Gangrène de la bouche

Clou ou furoncle Anthrax *Pustule maligne*

Onyxis Onyxis malin

Tourniole Abcès des gaines tendineuses Gangrène Hypertrophie Cor Oignon Elephantiasis des Arabes. Syn. Jambe des Barbades; Jambe Eléphantique Lèpre vraie. Syn. Elephantiasis des Grecs

Atrophie Atrophie lineaire Alopécie

Atrophie des ongles

Cancer Tumeur fibrocelluleuse Tumeur graisseuse Nævus vascularis Nævus Nævus pilaris GERMAN Frostbeule Erfrierung. Syn. Dermatitis congelationis bullosa et escharotica Geschwür Fissuren. Syn.

Rhagades Noma. Syn. Wasserkrebs

Furunkel Carbunkel *Milzbrand*. Syn. *Pustula maligna* Onychia Onychia maligna

Paronychia Sehnenscheide abscess Brand Hypertrophie Hühnerauge Schwiele ElephantiasisArabum. Syn. Pachyderma

Aussatz. Syn. Elephantiasis Graecorum

Atrophie Lineare Atrophie Alopecia. Syn. Kahlheit Atrophie der Nägel

Krebs Fibro-celluläre Geschwulst Fettgeschwulst

Naevus vascularis Naevus Muttermal ITALIAN Geloni Assiderazione

Ulcera Ragadi

Cancro della bocca

Foruncolo Antrace Pustola maligna

Onice ,, maligna

Patereccio Ascesso delle vagine dei tendini Gangrena Ipertrofia Callo *Bunione* Elefantiasi degli Arabi. *Sin.* Gamba di Barbadoes

Elefantiasi de' Greci

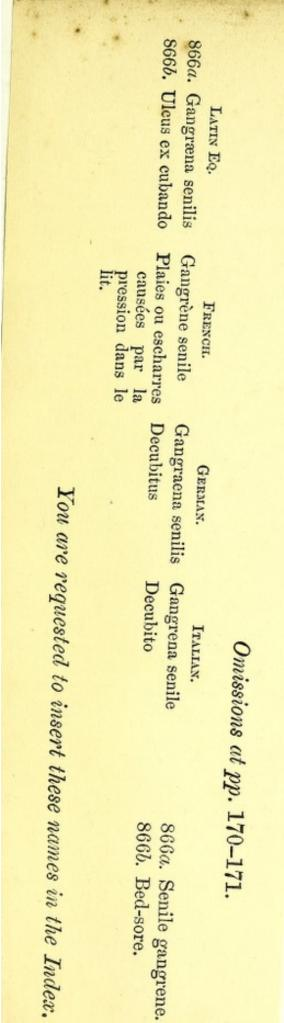
Atrofia Atrofia lineare Alopecia


Atrofia delle unghie

Cancro

Tumore fibrocellulare Tumore adiposo

Neo vascolare Neo Neo pilifero





DISEASES OF THE CUTANEOUS SYSTEM. 171

857.	Chilblain.
858.	Frostbite.

- 859. Ulcer. 860. Fissures.
- (353.) Cancrum oris.
- 861. Boil.

862. Carbuncle. Synonym, Anthrax.

- (26.) Malignant pustule.
- 863. Onychia. Definition: Inflammation of the matrix of the nail.
- 864. Onychia maligna.
- 865. Whitlow.
 - a. Thecal abscess.
- 866. Gangrene.
- 867. Hypertrophy.
- 868. Corn.
- (816.) Bunion.
- 869. Elephantiasis Arabum. Synonyms, Barbadoes leg, Elephas.
- (48.) True Leprosy. Synonym, Elephantiasis Græcorum.
- 870. Atrophy.
 - a. Linear atrophy.
 - b. Alopecia.
 - c. Atrophy of nails.
- (44¹.) Cancer.
- 871. Fibro-cellular tumour.
- 872. Fatty tumour.
- (267.) Nævus vascularis.
- 873. Nævus. Synonym, Port-wine stain.
- 874. Nævus pilaris. Synonym, Mole.

172

FRENCH

Tumeur sébacée

Stéatome

Cornée

Verrues

Condylome

Mollusque

Frambœsia

Chéloïde

LATIN EQ. 875. Tumor sebaceus

a. Steatoma 876. Cornua

877. Verrucæ 878. Condyloma 879. Molluscum 880. Tumor cheloides 881. Morula 882. Furunculus Delhinus

883. Malum Aleppense

Lupus Struma

884. Unguis involutus

Macula argentea

Ambusta

884*.Cicatrices

Hyperæsthesia 885. Pruritus Anæsthesia 886. Ephidrosis

887. Anidrosis

888. Tinea tondens. Parasitus, Achorion Lebertii. Idem valet Trichophyton tondens

889. Tinea decalvans. Idem valet Area. Parasitus, Microsporon Audouini

890. Tinea favosa. Idem valet Favus. Parasitus, Achorion Scheenleinii; Puccinia favi

Bouton d'Alep Lupus

Bouton de Delhi

Maladie scrofuleuse Ongle incarné

Coloration anormale par l'argent Brûlure

Cicatrices

Hyperesthésie Pruritus Anesthésie Ephidrosis

Anidrosis

MORBI CUTIS PARASITICI.

Teigne tonsurante. Parasite, Achorion Lebertii. Tricho-Syn. phyton tonsurans

Teigne pelade. Parasite, Microsporum Audouini

Teigne faveuse. Parasites, Achorion Scheenleinii; Puccinia favi

Talgdrüsengeschwulst Steatom Hörner

GERMAN

Warzen Condylom Molluscum Keloid Framboesia Beule von Delhi

Beule von Aleppo

Lupus Scrophulöse Affection Eingewachsener Nagel Silberfärbung

Verbrennungen und Verbrühungen Narben

Hyperaesthesie Pruritus Anaesthesie Ephidrosis. Syn. Hyperidrosis Anidrosis

Tinea tonsurans. Syn. Ringwurm. Parasit, Achorion Lebertii. Syn. Trichophyton tonsurans

Tinea decalvans. Syn. Alopecia areata. Parasit, Microsporon Audouini

Tinea favosa. Syn. Favus. Parasiten, Achorion Schoenleinii ; Puccinia favi

ITALIAN Tumore sebaceo

Steatoma Escrescenze cornee Verruche Condiloma Mollusco Cheloide Framboësia Gavocciolo di Delhi Gavocciolo d' Aleppo Lupus Malattia scrofolosa Unghia incarnita

Cute scolorata da nitrato d'argento Bruciature e scottature

Cicatrici

Iperestesia Prurito Anestesia Efidrosi

Anidrosi

Tigna tonsurante

Tigna decalvante

Tigna favosa

DISEASES OF THE CUTANEOUS SYSTEM.

173

875. Sebaceous tumour.

a. Steatoma.

- 876. Cornua.
- 877. Warts.
- 878. Condyloma.
- 879. Molluscum.
- 880. Cheloid.
- 881. Frambœsia. Synonym, Yaws.
- 882. Delhi Boil.
- 883. Aleppo Evil.
- (46.) Lupus.
- (49.) Scrofulous disease.
- 884. Ingrown nail.
- (912^a.) Silver stain.
- (992.) Burns and scalds.
- 884*. Cicatrices (State the cause).

Note.-Under this heading are only to be returned cases presenting a definite morbid character.

- (102.) Hyperæsthesia.
- 885. Pruritus.
- (103.) Anæsthesia.
- 886. Ephidrosis.
- 887. Anidrosis.

PARASITIC DISEASES OF THE SKIN.*

- 888. Tinea tonsurans. Synonym, Ringworm. Parasite, Achorion Lebertii. Synonym, Trichophyton tonsurans.
- 889. Tinea decalvans. Synonyms, Alopecia areata, Porrigo decalvans. Parasite, Microsporon Audouini.

890. Tinea favosa. Synonyms, Favus, Porrigo favosa. Parasites, Achorion Schænleinii; Puccinia Favi.

^{*} For a list of the parasites found in the parasitic diseases of the skin, all of which are to be returned here, see pp. 232-5. (Nos. 5, 36-43, 45, 48-55.)

LATIN EQ.

- 891. Tinea versicolor. Idem valet Ptyriasis versicolor. Parasitus, Microsporon furfur
- 892. Tinea polonica. Idem valet Plica polonica. Parasitus, Trichophyton sporuloides
- 893. Mycetoma. Idem valet Pes Maduranus. Parasitus, Chionyphe Carteri
- 894. Scabies. Idem Psora. valet Parasitus, Sarcoptes scabiei

895. Phthiriasis

896. Irritatio orta

- a. Ex pediculo capitis
- b. Ex pediculo palpebrarum
- c. Ex pediculo vestimenti
- d. Ex pediculo tabescentium
- 897. Ex pulice penetranti

Ex pulice irritanti

- Ex cimice 898.
- 899. Ex leptotrice autumnali
- 900. Ex crabronibus apibus, aliisque insectis aculeatis
- Ex urticis, aliisque 901. plantis aculeatis

FRENCH Tinea versicolor. Parasite, Micro-

sporon furfur

Plique. Parasite, Trichophyton sporuloides

Mycetoma. Parasite, Chionyphe Carteri

Gale. Parasite, Acarus scabiei

Phthiriase

Irritation causée par Pou de tête

Pou des paupières

Pou des vêtements

Pou de corps

Chique

Puce proprement dite

Punaise

Leptothryx autumnalis

Guêpes, abeilles et autres insectes piquants

Orties et autres plantes piquantes stechende Pflanzen

Tinea versicolor. Syn. Pityriasis versicolor. Pa-Microrasit. sporon furfur

GERMAN

Tinea polonica. Syn. Plica polonica. Parasit. Trichophyton sporuloides

Mycetoma. Syn. Madurafuss. Parasit, Chionyphe Carteri

Scabies. Syn. Krätze. Parasit, Sarcoptes scabiei Phthiriasis

Irritation erzeugt durch Pediculus capitis Pediculus palpebrarum Pediculus vestimenti Pediculus tabescentium Pulex penetrans

Pulex irritans. Syn. Der gewöhnliche Floh Cimex. Syn. Die Wanze

Leptothrix autumnalis

Wespen, Bienen und andere stechende Insecten

Nesseln und andere

ITALJAN Tigna versicolore

Plica polonica

Micetoma

Rogna

Ftiriasi

Irritazione prodotta da Pidocchio della testa Pidocchio delle palpebre Pidocchio de' vestiti

Pidocchio de' tisici

Pulce penetrante

Pulce irritante

Cimice

Bruco

Vespe, api ed altri insetti pungenti

L' ortica ed altre piante pungenti

- Synonym, Pityriasis versicolor. Tinea versicolor. 891. Parasite, Microsporon furfur.
- Tinea Polonica. Synonym, Plica polonica. Parasite, 892. Trichophyton sporuloides.
- Synonym, Madura foot. Parasite, Chio-893. Mycetoma. nyphe Carteri.
- Scabies. Synonym, Itch. Parasite, Sarcoptes scabiei. 894.
- Phthiriasis. 895.

896. Irritation	a caused by
-----------------	-------------

a. Pediculus capitis.

- ь. palpebrarum. ...
- vestimenti. c. ,,
- tabescentium. d. ...

e. Phthirius inguinalis.

Pulex penetrans. English Synonym, Chigoe. 897. 99 irritans. ...

Cimex. 898. ...

22

Leptothrix autumnalis. English Synonym, 899. •• Harvest-bug. Wasps, bees, and other stinging insects. 900. 99

- Cases of irritation from stinging insects should (985^{a3}) be entered here, and those of death from that cause under poisoned wounds.
- Nettles and other stinging plants. 901. ••

CONDITIONES NON EX NECESSITATE CUM MORBIS CONJUNCTÆ SIVE CORPORIS UNI-VERSI SIVE PARTIUM SINGULARUM.

LATIN EQ.

902. Partus emortuus
903. Partus intempestivus
904. Senectus FRENCH Enfant mort-né Né avant terme German Todtgeboren Frühgeburt ITALIAN Nato-morto Parto prematuro

Marasme sénile

Hohes Alter

Vecchiaja

905. Imbecillitas

Débilité

Entkräftung

Debolezza

VENENA.

METALLA ET SALES METALLICI.

906. Arsenicum 907. Hydrargyrus

a. Tremor ex hydrargyro

b. Inflammatio ex hydrargyro dentium periostei

908. Plumbum

- a. Colum ex plumbo. Idem valet Colum pictorum
- b. Paralysis ex plumbo
- c. Gingiva cærulea
- d. Decolorata plumbo conjunctiva

909. Cuprum910. Antimonium911. Zincum

Arsenic Mercure

Tremblement mercurial Inflammation mer-

curielle du périoste dentaire

Plomb Colique de plomb

Paralysie saturnine

Liséré bleu saturnin des gencives

Tache saturnine de la conjonctive

Cuivre Antimoine Zinc Arsenik Quecksilber. Syn. Mercur Quecksilberzittern

MercurielleEntzündung des Zahnperiosts

Blei Bleicolik. Syn. Colica saturnina

Bleilähmung

Blauer Rand des Zahnfleisches

Flecken der Conjunctiva von Blei

Kupfer Antimon Zink

Arsenico Mercurio

Tremito mercuriale

Infiammazione mercuriale del periosteo de' denti

Piombo Colica de' pittori

Paralisi litargirosa

Orlo della gengiva azzurro

Macchia della congiuntiva da piombo

Rame Antimonio Zinco

CONDITIONS NOT NECESSARILY ASSOCIATED WITH GENERAL OR LOCAL DISEASES.

902. Still-born.

903. Premature birth.

904. Old age.

Note.—This mode of return is only to be employed when the cause of death is not traceable to definite disease.

905. *Debility. *Definition*: Uniform exhaustion of all the organs of the body without specific disease.

POISONS.

In returning cases of poisoning, the precise agent should be stated.

METALS AND THEIR SALTS.

906. Arsenic.

907. Mercury.

a. Mercurial tremor.

(393.) b. Mercurial inflammation of the dental periosteum.

908. Lead.

a. Lead colic. Synonym, Painters' colic.

- b. Lead palsy.
- c. Blue gum.

(124.^b) d. Stain of the conjunctiva from lead.

909. Copper.

910. Antimony.

911. Zinc.

^{*} When the cause of this affection has been ascertained, the case should be returned under the head of the primary disease, the secondary affection being also specified.

LATIN EQ.	FRENCH	German	ITALIAN
912. Argentum	Argent	Silber	Argento
a. Macula argentea	Coloration anor- male par l'argent	Silber Entfärbung	Cute scolarata da argento
b. Decolorata argento con- junctiva	Tache de la conjonc- tive par le nitrate d'argent	Flecken der Con- junctiva von Höllenstein	Macchia della con- giuntiva da ni- trato d'argento
913. Ferrum	Fer	Eisen	Ferro
914. Bismuthum	Bismuth	Wismuth	Bismuto
915. Chromium	Chrome	Chrom	Cromio
a. Potassæ bichromas	Bichromate de po- tasse	Doppeltchrom- saures Kali	Bicromato di po- tassa
	ALCALIA CA	USTICA.	
916. Potassa	Potasse	Kali	Potassa
917. Soda	Soude	Natron. Syn. Soda	Soda
918. Ammonia	Ammoniaque	Ammoniak	Ammoniaca
919. Sales alcalini	Sels alcalins	Alkalische Salze	Sali alcalini
	METALLIS S	IMILIA.	
920. Phosphorus	Phosphore	Phosphor	Fosforo
a. Inflammatio et necrosis alveolorum ex phos- phoro	Inflammation et nécrose des alvé- oles causées par le phosphore	Phosphor-Entzün- dung und Necrose der Alveolen	Infiammazione fos- forica e necrosi degli alveoli
921. Iodum	Iode	Jod	Iodio
	ACIDA	feroury.	
922. Acidum sulphuri-	Acide sulfurique	Schwefelsäure	Acido solforico
cum			a theory was a set
923. Acidum nitricum	Acide nitrique	Salpetersäure	" nitrico
924. Acidum hydrochlo- ricum	Acide hydrochlo- rique	Salzsäure	" idroclorico
925. Acidum phospho- rosum	Acide phospho- reux	Phosphorige Säure	" fosforoso
926. Acidum oxalicum	Acide oxalique	Oxalsäure	" ossalico
927. Acidum tartari- cum	Acide tartarique	Weinsteinsäure	" tartarico
	VENENA VEG	ETABILIA.	
928. Sabina	Sabine	Sabina (Sade- baum)	Sabina
929. Oleum crotonis	Huile de croton	Krotonöl	Olio di croton
930. Elaterium "	Elaterium	Elaterium (Springgurken- Extract)	Elaterio
931. Colchicum	Colchique	Colchicum (Herbstzeitlose)	Colchico

POISONS

912. Silver.

- a. Silver stain.
- (124.^a) b. Stain of the conjunctiva from nitrale of silver.
- 913. Iron.
- 914. Bismuth.
- 915. Chromium.

a. Bichromate of potash.

CAUSTIC ALKALIES

- 916. Potash.
- 917. Soda.
- 918. Ammonia.
- 919. Alkaline salts.

METALLOIDS.

- 920. Phosphorus.
- (394.) a. Phosphoric inflammation and necrosis of the alveoli.
- 921. Iodine.

ACIDS.

- 922. Sulphuric acid.
- 923. Nitric acid.
- 924. Hydrochloric acid.
- 925. Phosphorous acid.
- 926. Oxalic acid.
- 927. Tartaric acid.

VEGETABLE POISONS.

- 928. Savin.
 - (JUNIPERUS SABINA.—Linnæus.)
- 929. Croton oil.
 - (CROTON TIGLIUM.-Linnæus.)
- 930. Elaterium.
 - (ECBALIUM OFFICINARUM.-Rich.)
- 931. Colchicum.

(COLCHICUM AUTUMNALE, — Linnæus.) N 2 00/1

LATIN EQ. FRENCH GERMAN 932. Helleborus niger Hellébore noir Helleborus niger El	ITALIAN
Ber Henebore non Heneborus inger El	I change mane
(schwarze Nieswurz)	lleboro nero
099 Wanthan 11 TT 11/1 11	lleboro bianco
a. Veratria Vératrine Veratria V	Veratrina
934. Scilla Scilla (Meer- Scilla zwiebel)	cilla
935. Ergota Ergot de seigle Secale (Mutter- Se korn)	egala cornuta
a Engotianus	Ergotismo
	and
936. Opium Opium Op	917.0
936. Opium Opium Opium Op	ppio
937. Cannabis Indica Haschish Cannabis indica Can	anapa Indica
938. Alcohol Alcohol (Spiritus) Alc	lcoole
The second (optimus)	lirium tremens
Syn.Säuferwahn-	920
020 Tetheric	pore d' etere
940. Chloroformi vapor Vapeur de chloro- Chloroformdampf Va	apore di cloro- formio
041 11	usquiamo
040 10 11 1	lladonna
a. Atropia Atropine Atropia A	Atropina
943. Stramonium Pomme épineuse Strammonium Stra (Stechapfel)	ramonio
944. Acidum hydrocy- Acide cyanhy- Blausäure Aci anicum drique	ido idrocianico
	olio di mandorle amare
ser	lequa di lauro-ce- raso
	anuro di po- assio
946. Nitrobenzoleum Nitro-benzole Nitrobenzol Nitr	ro-benzina
947. Uralia. Curara Curare Woorara. Curara Cura	raro
948. Conium Ciguë Conium (Fleck- Cicu schierling)	uta
	onito

180

POISONS.

- 932. Black hellebore. (HELLEBORUS NIGER.—Linnæus.)
- 933. White hellebore. (VERATRUM ALBUM.—Linnæus.)

a. Veratria.

- 934. Squill. (SCILLA MARITIMA.—Linnæus.) 935. Ergot of rye. (SPHÆRIA PURPUREA.—Fries.)
 - a. Ergotism.
- 936. Opium.
- (PAPAVER SOMNIFERUM.—Linnæus.) 937. Indian hemp. Cannabis Indica. (CANNABIS SATIVA.—Linnæus.)
- 938. Alcohol. a. Delirium tremens.
- 939. Ether vapour.
- 940. Chloroform vapour.
- 941. Henbane. Hyoscyamus. (HYOSCYAMUS NIGER.—Linnæus.)
- 942. Deadly nightshade. Belladonna. (ATROPA BELLADONNA.—Linnæus.) a. Atropia.
- 943. Thorn apple. Stramonium. (DATURA STRAMONIUM.—Linnæus.)
- 944. Prussic acid.
 - a. Oil of bitter almonds.
 - b. Laurel water.
- 945. Cyanide of potassium.
- 946. Nitro-benzole.
- 947. Wourali. Curara. Woorara. (STRYCHNOS TOXIFERA.—Schomburgk.)
- 948. Hemlock. Conium. (CONIUM MACULATUM.—Linnæus.)
- 949. Monkshood. Aconite. (ACONITUM NAPELLUS.—Linnæus.)

	-			
	LATIN EQ.	FRENCH	German	ITALIAN
	a. Aconitia	Aconitine	Aconitin	Aconitina
950.	Digitalis	Digitale	Digitalis	Digitale
			(Fingerhut)	
	a. Digitalinum	Digitaline	Digitalin	Digitalina
951.	Tabacum	Tabac	Tabak	Tabacco
	a. Nicotia	Nicotine	Nicotin	Nicotina
952.	Œnanthe crocata	Œnanthe safranée	Oenanthe crocata	Œnanthe crocata
			(Rebendolde)	
953.	Nux vomica	Noix vomique	Nux vomica (Brechnuss)	Noce vomica
	a. Strychnia	Strychnine	Strychnin	Strichnina
	b. Brucia	Brucine	Bruein	Brueina
954	Upas tieuticum	Upas tieuté	Upas tieute	Upas tieute
	o pas nouncum	Opas neuro	(Strychnos	O pas neure
			tieute)	
055	TT- in anti-	TT	TI-conten	TT
	Upas antiaricum	Upas antiar	Upas antir	Upas antiar
990.	Faba Calabarica. Idem valet Phy-	Fève de Calabar	Calabarbohne (Physostigma	Physostigma ve-
	sostigmatis faba		venenosum)	nenosum. Fava
	0		hloroiern vapour.	di Calabar
957.	Æthusa cynapium	Persil des fous	Æthusa cynapi-	Æthusa cynapium
			um (Hundspe-	
			tersilie ; kleiner	
050	C'ante atmos	C" " '	Schierling)	Cianta alman
958.	Cicuta virosa	Ciguë vireuse	Cicuta virosa (Wasserschier-	Cicuta virosa
			ling)	
			0,	
959.	Camphora	Camphre	Campher	Canfora
		almonde	india lo liO	~
960.	Cocculus Indicus	Cocculus Indicus	Cocculus Indicus	Cocco indiano
061	Lolium temulen-	Ivraie	(Kockelskörner) Lolium temulen-	Lolium temulen-
901.	tum	Ivraie	tum (Lolch)	tum
			· · · · · · · · · · · · · · · · · · ·	
962.	Lobelia inflata	Lobelie à fruits	Lobelie (Lobelia	Lobelia inflata
	- Come	gonflée	inflata)	
963.	Laburnum	Laburnum	Laburnum	Laburnum
064	Taxua basata	If	Taxus baccata	Taxus baccata
904.	Taxus baccata	TI MARINALMOTIO	(Eibenbaum)	Taxus Daccata
			(

POISONS.

	a. Aconitia.
950.	d (inmisioners ver
	(DIGITALIS PURPUREA.—Linnæus.)
	a. Digitalin.
951.	Tobacco.
	(NICOTIANA TABACUM.—Linnæus.)
	a. Nicotia.
	Lathyras ' Lathyras
952.	I I I I I I I I I I I I I I I I I I I
	(GENANTHE CROCATALinnæus.)
953.	
	(STRYCHNOS NUX VOMICA.—Linnæus.)
	a. Strychnia.
	b. Brucia.
954.	
	(STRYCHNOS TIEUTE.—Leschenhault.)
955.	Upas antiar.
	(ANTIARIS TOXICARIA.—Leschenhault.)
956.	Calabar bean.
at sin	(PHYSOSTIGMA VENENOSUM.—Balfour.)
957.	Fool's parsley.
	(ÆTHUSA CYNAPIUM.—Linnæus.)
	A MARTINE A MARTINE
050	Western Level and
958.	Water hemlock.
	(CICUTA VIROSA.—Linnæus.)
959.	Camphor.
	(CINNAMOMUM CAMPHORA, -F. Nees and Obermaier.)
960.	Cocculus Indicus.
	(ANAMIRTA COCCULUS Wight and Arnott.)
961.	Darnel.
	(LOLIUM TEMULENTUMLinnæus.
962.	Indian tobacco. Lobelia.
	(LOBELIA INFLATA.—Linnæus.)
963.	Laburnum.
0.0.1	(LABURNUM VULGARE Griesbach.)
964.	Yew.

(TAXUS BACCATA.-Linnæus.)

 0		
~	21	
 \sim	-	
\sim	1.0	

LATIN EQ 965. Fungi venenati

a. Panis mucidus 966. Grana venenata

a. Lathyrus

Paralysis ex Lathyro

FRENCH Champignons vénéneux Pain moisi Graine vénéneuse Lathyrus, Poiscarré Paralysie causée par

Lathyrus

Giftige Pilze Schimmeliges Brot Giftige Samenkörner Lathyrus

GERMAN

Lähmung durch Lathyrus

VENENA ANIMALIA.

967.	Cantharis	Cantharides	Canthariden (Spanische Flie- gen)	Cantaridi
968.	Caro rancida et morbida	Viande avancée et gâtée	Verfaulendes und erkranktes Fleisch	Carne guasta eo infetta
969.	Caro venenata	Viande empoison- née	Giftiges Fleisch	Carne avvelenata
	a. Botuli	Saucisses	Würste	Salsiccie
970.	Caseus venenatus	Fromage empoi- sonné	Giftiger Käse	Formaggio avve lenato
971.	Lac venenatum	Lait empoisonné	Giftige Milch	Latte avvelenato
972.	Pisces venenati	Poisson empoison- né	Giftiger Fisch	Pesce avvelenato
a	. Musculi	Moules	Muscheln	Nicchi

VENENA AËRIA.

973. Ammonia	Ammoniaque
974. Acidi nitrosi va-	Acide nitreux
975. Chlorum	Chlore
976. Acidum carboni- cum	Acide carbonique
977. Oxidum carboni- cum	Oxide de carbone
978. Carbonis vapor	Vapeur de carbone
979. Cyanogenium	Cyanogène
980. Hydrogenii sul- phuretum	Hydrogène sul- phuré
Ætheris vapor	Vapeur d'éther
Chloroformi vapor	Vapeur de chloro- forme
981. Exhalationes pu- tridæ et pesti- lentes	Exhalations pu- trides et mor- bides
982. Aliæ exhalationes noxiæ	Autres émana- tions nuisibles

Ammonium Dampf von salpetriger Säure Chlor Kohlensäure

Kohlenoxydgas

Kohlengas

Cyanogen Schwefelwasserstoff Aetherdampf Chloroformdampf

Faulige und krankhafte Ausdünstungen Andereschädliche Ausdünstungen

Ammoniaca Vapori d' acido nitroso Cloro Acido carbonico

ITALIAN

Funghi velenosi

Pane muffato

Lathyrus

rus

Grani avvelenati

Paralisi da Lathy-

Ossido carbonico

Gas del carbon fossile Cianogeno Idrogeno solforato

Vapore d' etere Vapore di cloroformio Esalazioni putride e morbose

Altri effluvi nocivi

965. Poisonous fungi

a. Mouldy bread.

966. Poisonous grain. a. Lathyrus. (LATHYRUS SATIVUS.) ¹ Paralysis from Lathyrus.

ANIMAL POISONS.

967. Spanish fly. Cantharides.

- 968. Decayed and diseased meat.
- 969. Poisonous meat.

a. Sausages.

- 970. Poisonous cheese.
- 971. Poisonous milk.
- 972. Poisonous fish.

a. Mussels.

GASEOUS POISONS.

- 973. Ammonia.
- 974. Nitrous acid vapour.
- 975. Chlorine.
- 976. Carbonic acid.
- 977. Carbonic oxide.
- 978. Coal gas.

979. Cyanogen.

- 980. Sulphuretted hydrogen.
- (939.) Ether Vapour.
- (940.) Chloroform Vapour.
- 981. Putrid and morbid exhalations.
- 982. Other noxious effluvia.

CORPORA IRRITANTIA.

LATIN Eq. 983. Vitrum contusum 984. Ferri scobs FRENCH Verre pilé Limaille de fer GERMAN Zerstossenes Glas Eisenfeilspäne ITALIAN Vetro pestato Limatura di ferro

VULNERA VENENO INFECTA.

985. a. Ex animalibus venenatis

- 1. Serpentibus
- 2. Scorpionibus
- 3. Insectis aculeatis

Animaux vénimeux Serpents Scorpions Insectes à aiguillon Von giftigen Thieren Schlangen Scorpionen Stechende Insecten Da animali velenosi Serpebiscie Scorpioni Insetti pungenti

b. Ex animalibus quæ male habent morbi contagiosi Equinia Farciminum Equinia mitis Pustula maligna

> Rabies, Hydrophobia Vaccinia

986. c. Ex corporibus animalium mortuorum

- 987. d. Ex humoribus morbidis
- 988. e. Ex materia vegetabili
- 989. 1. Ex sagittis venenatis Ex Uralia
- 990. 2. Ex infusione hypodermica
- 991. f. Ex materia metallica

Animaux affectés de maladies infectueuses Morve Farcin Grease Pustule maligne

Hydrophobie

Vaccine Matière animale morte

Sécrétions morbides Substances végétales Flèches empoissonnées Curara

Injections souscutanées

Par substances minérales Von Thieren mit Infections-Krankheiten Rotz Wurm Equinia mitis Milzbrand. Syn. Pustula maligna Hundswuth. Syn. Wasserscheu Kuhpocken Von abgestorbener thier-

ischer Materie Von krankhaften

Absonderungen Von Pflanzenstoffen Vergiftete Pfeile

Woorara

Subcutane Einspritzungen

Von mineralischen Substanzen Da animali infetti da malattie contagiose Cimurro Farcino Equinia mite Pustola maligna

Idrofobia

Vaccina Da materia animale corrotta

Da secrezioni morbose

Da sostanze vegetabili Freccie avveleante

> Wourali. Sin. Curaro Injezioni sottocutanee

Da sostanze minerali

POISONS.

MECHANICAL IRRITANTS.

983. Pounded glass. 984. Steel filings.

POISONED WOUNDS.

Definition: Wounds inoculated with foreign matter, producing general symptoms, or propagating inflammation to other parts of the body.

Varieties :

985.

1. Snakes.

2. Scorpions.

985*.

3. Stinging insects.

a. By venomous animals.

(900.)

Cases of death from stinging insects should be entered here, and those of irritation only from that cause at No. 900.

b. By animals having infectious disease.

(23.)	Glanders.
(24.)	Farcy.
(25.)	Equinia mitis.
(26.)	Malignant pustule.
(91.)	Hydrophobia, Rabies
(2.)	Cowpox.

986. c. By dead animal matter.

- 987. d. By morbid secretions.
- 988. e. By vegetable substances.
- 989. 1. Poisoned arrows.
- (947.) Wourali.
- 990. 2. Subcutaneous injection.

Note.-In returning such cases, specify the agent employed.

991. f. By mineral substances.

INJURIÆ.

INJURIÆ IN CORPORE UNIVERSO.

LATIN EQ. 992. Ambusta FRENCH Brûlures

993. Fulminis ictus 994. Injuria multiplex

995. Asphyxia

- a. Demersorum
- b. Ex suspendio
- c. Strangulatorum
- d. Ex obturatis spiritus itineribus
- e. Ex corpore superincubante
- f. Ex compressu g. Ex vaporibus pestiferis

996. Fames

- 997. Frigus
- 998. Infantium expositio
- 999. Incuria

Coup de foudre Lésions multiples

Asphyxie

Des noyés Par suspension Strangulation Obstruction des voies aériennes

Étouffement causé par la pression du corps

Poisons gaseux

Détresse et privation Exposition au froid Exposition de l'enfant Négligence GERMAN Verbrennungen und Verbrühungen Blitzschlag Vielfache Verletzung Asphyxie

Ertrinken Erhängen Erdrosseln Verstopfung der Luftwege

Erdrücken

Gasartige Gifte

Hunger

Kälte

Aussetzung von Kindern Vernachlässigung ITALIAN Bruciature e scottature

Colpo di fulmine Lesioni moltiplici

Asfissia, per

Annegamento Impiccatura Strangolazione Otturamento delle vie respiratorie

Soffocazione da essere stato giaciuto sopra Schiacciare Vapori deleterij

Inedia

Assiderazione

Esposizione dei fanciulli Trascuraggine

INJURIES.

GENERAL INJURIES.

992. Burns and Scalds.*

Note.—When limited to one part of the body the part is to be specified; e.g. Scald of the larynx.

- 993. Lightning stroke.
- 994. Multiple injury. (The cause and extent to be stated.)
- 995. Asphyxia. Synonym, Apnœa.
 - a. From Drowning.
 - b. " Hanging.
 - c. " Strangling.
 - d. " Plugging of air passages. e.g. With bread; with blood.
 - e. " Overlying.
 - f. ,, Crushing.
 - g. " Gaseous poisons. See the list at p. 185.
- 996. Privation.† Synonym, Starvation.
- 997. Exposure to cold.[†]
- 998. Infant exposure.†
- 999. Neglect.†

[†] Any affection that may have been induced by this cause ought to be stated.

^{*} Including explosions.

INJURIÆ SINGULARES.

INJURIÆ IN CAPITE ET FACIE.

A.—IN CAPITE.					
	LATIN EQ.	FRENCH	German	ITALIAN	
1000.	Contusum	Contusion	Contusion. Syn. Quetschung	Contusione	
	a. Cephalæmatoma	Plaie du cuir che- velu	Hæmatom des Kopfs	Cefalematoma	
1001.	Vulnus cutis, osse non nudato	Plaie des tégu- ments sans dé- nudation de l'os	Wunde der Kopf- haut : Ohne Bloslegung des Knochens	Ferita del peri- cranio : l'osso non denudato	
1002.	Vulnus cutis, osse nudato	Plaie des tégu- ments, avec dé- nudation de l'os	Wunde der Kopf- haut: Mit Bloslegung des Knochens	Ferita del peri- cranio : l'osso denudato	
1003.	Concussio cerebri	Commotion céré- brale	Erschütterung des Gehirns. Syn. Concussion	Concussione del cervello	
1004.	Fractura calvariæ	Fracture de la	Fractur der Schä-	Frattura della	
	superioris	voûte du crâne	deldecke	volta del cranio	
	a. Simplex, osse non depresso	Fracture simple, sans enfonce- ment	Einfache, ohne De- pression	Semplice, senza de- pressione	
	b. Simplex, osse de- presso	Fracture simple, avec enfonce- ment	Einfache, mit De- pression	Semplice, con de- pressione	
	c. Foras patens, osse non de- presso	Fracture compli- quée, avec enfon- cement	Complicite, ohne Depression	Composta, senza de- pressione	
•	d. Foras patens, osse depresso	Fracture compli- quée, sans enfon- cement	Complicirte, mit Depression	Composta, con de- pressione	
1005.	Hernia cerebri	Hernie du cerveau	Hernia cerebri. Syn.Hirnbruch	Ernia del cervello	
1006.	Fractura basis calvariæ	Fracture de la base du crâne	Fractur der Basis des Schädel	Frattura della base del cranio	
1007.	Vulnus calvariæ	Blessure du crâne	Wunde des Schä- dels	Ferita del cranio	

General Note.-In all cases of injury, specify whether accidental, judicial, homicidal, self-inflicted, or in battle.

INJURIES OF THE HEAD AND FACE.

A .--- OF THE HEAD.

1000. Contusion.

a. Cephalhæmatoma.

1001. Scalp-wound: bone not exposed.

1002. Scalp-wound : bone exposed.

1003. Concussion of the brain.

1004. Fracture of the vault of the skull.*

a. Simple, without depression.

b " with depression.

c. Compound, without depression.

d. " with depression.

1005. Hernia cerebri.

1006. Fracture of the base of the skull.

1007. Wound of the skull. Note.—If from gun-shot, to be so stated.

* In such cases, state the main features in the fewest words possible.

	192		
· LATIN EQ.	FRENCH	GERMAN	ITALIAN
1008. Laceratio cerebri sine fractura	veau, sans frac-	Zerreissung des Gehirns, ohne Fractur	cervello, senza
1009. Injuriæ vasis il- latæ	Plaies des vais- seaux	Verletzungen der Gefässe	Lesioni de' vasi
1010. Injuriæ nervis ce- rebri illatæ	Blessure des nerfs cérébraux	Verletzungen der Gehirnnerven	
	b.—In F	ACIE.	
1011. Contusum	Contusion	Contusion	Contusione
1012. Vulnus	Blessure	Wunde	Ferita
1013. Injuriæ vasis illatæ	Plaies des vais- seaux	Verletzungen der Gefässe	Lesioni de' vasi
1014. Corpora adventi- tia in aure sita	Corps étrangers de l'oreille	Fremde Körper im Ohre	Corpi stranieri nell' orecchio
1015. Corpora adventi- tia in naribus	Corps étrangers des fosses na- sales	Fremde Körper in der Nase	Corpi stranieri nel naso
1016. Corpora adventi- tia in antro	Corps étrangers de l'antre d'Highmore	Fremde Körper in der Highmors- höhle	Corpi stranieri nell'antroHigh- moriano
1017. Corpora adventi- tia in partibus mollioribus		Fremde Körper in den Weichthei- len	Corpi stranieri nelle parti molli
1018. Fractura ossium faciei		Fractur der Ge- sichtsknochen	
1019. Fractura maxillæ inferioris	Fracture de la mâ- choire inféri- eure	Fractur des Un- terkiefers	Frattura della mascella infe- riore
1020. Maxilla loco mota	Luxation de la mâchoire	Verrenkung des Kiefers	Lussazione della mascella

INJURIÆ IN OCULO.

1021. Contusum

Contusion

1022. Contusus oculus, ruptâ scleroticâ. *Idem valet* Ruptum album oculi Contusion, avec rupture de la sclérotique Contusion. Syn. Quetschung Quetschung, mit Ruptur der Sclerotica. Syn. Ruptur des Augapfels Contusione

Contusione con rottura della sclerotica

193

1008.	Laceration of the brain, without fracture.
1009.	Injuries of vessels.*†‡ (Specify which.)
1010.	Injuries of the cerebral nerves.
Porpi	BOF THE FACE.
1011. 1012.	Contusion. Wound.*
1012.	Injuries of vessels.*†‡ (Specify which.)
1014.	Foreign bodies in the ear.
1015.	,, ,, nose.
1016.	,, ,, antrum.
1017.	,, ,, soft parts.
1018.	Fracture of the facial bones.
1010.	
1019.	,, lower jaw.
(410, 4	11.) Note.—Injuries of the alveoli and teeth are to be returned with the other affections of those
1020.	parts. Dislocation of the jaw.
	jurie intra orbi- des parties in Lanungen des
102	tan acceptio in transformer
	INJURIES OF THE EYE.
1021.	Contusion.
1022.	Contusion, with rupture of the sclerotic. Synonym,

Ruptured globe.

^{*} In such cases, state the main features in the fewest words possible.

[†] Specify when from gun-shot.

[‡] Return such cases in the order given at pages 65, 67.

LATIN EQ.	French	German	Italian
1023. Contusus oculus lente elisâ	Contusion, avec luxation du crystallin	Quetschung, mit Dislocation der Linse	Contusione con lussazione della lente
1024. Contusus oculus cum hæmorrha- gia interiore	Contusion, avec hémorrhagie intra-orbitaire	Quetschung mit Bluterguss in den Augapfel	Contusione con emorragia nell' interno del glo- bo
1025. Corpora adven- titia in corneam vel conjunctivam recepta	Corps étrangers de la cornée ou dela conjonctive	Fremde Körper in der Hornhaut und Bindehaut	Corpi stranieri nella cornea o congiuntiva
1026. Corpora adven- titia intra oculum recepta	Corps étrangers dans la cavité de l'œil	Fremde Körper im Inneren des Augapfels	nella cavità del-
1027. Vulnus palpe- brarum	Plaie des pau- pières	Wunde der Au- genlider	Ferita delle pal- pebre
1028. Vulnus conjunc- tivæ	Plaie de la con- jonctive	Wunde der Binde- haut	Ferita della con- giuntiva
1029. Vulnus scleroticæ	Plaie de la sclé- rotique	Wunde der Scle- rotica	Ferita della scle- rotica
1030. Vulnus corneæ	Plaie de la cornée	Wunde der Hornhaut	Ferita della cornea
1031. Vulnus lentis	Plaie du cry- stallin	Wunde der Linse	Ferita della lente
1032. Vulnus iridis	Plaie de l'iris	Wunde der Iris	Ferita dell' iride
1033. Loco motus oculus	Luxation du globe de l'œil	Dislocation des Augapfels	Lussazione del globo dell'oc- chio
(158.) Oculus funditus injuriâ con- vulsus	Totale désorgani- sation de l'œil, suite de blessure	Gänzliche Zer- störung des Auges durch Verletzung	Distruzione intera dell'occhio da lesione
1034. Vulnera vel in- juriæ intra orbi- tam acceptæ	Plaies et blessures des parties in- tra-orbitaires	Wunden und Ver- letzungen des Inhalts der Au- genhöhle	Ferite e lesioni delle parti en- tro l'orbita
1035. Injuriæ chemicæ palpebris et oculo illatæ	Blessures par agents chimi- ques	Chemische Ver- letzungen der Augenlider und des Auges	Lesioni chimiche delle palpebre e dell' occhio
1036. Ambusta	Brûlures	Verbrennungen, Brandwunden	Abbruciamento

LOC	AL	INJ	URI	ES.

1023.	Contusion, with dislocation of the len	ns.
	INJURIA IN CRAVICE.	
1024.	Contusion, with hæmorrhage into the	e globe
Contusione parti moll	Contusion des pur-Contusion der ties molles Walchthollo	1037. Contusum in par- tibus mollioribus
1025.	Foreign bodies in the cornea or conju	inctiva.
Fruttura-doll flagini	Fracture des carti- Fractur der Keble lages du larynx kopfshnorpel	1039. Fractura cartila _{re} ginum laryagis
1026.	Foreign bodies in the cavity of the e	ye.*
trachen	chée chen	
1027.	Wound of the eyelid.	1041. Ga hyoïdes loco motum
1028.	", obur Conjunctiva. successia	1042, Vulnus a. In summa came
1029.	,, total sclerotic.	à Peifesso jugalo
1030.	,, cornea.	c. Ex tortaciderani pills c. Ex ore
1031.	lens.	1048. Injurite vasis
1032.	has been inis. A sharehard	
1033.	Dislocation of the globe.	a Guña
		a second second

(158.) Total disorganisation of the eye from injury.

1034. Wounds and injuries of the parts within the orbit.

1035. Chemical injuries of the eyelids and eye.

1036. Burns and scalds.

e cau lella

* State when from gun-shot.

INJURIÆ IN CERVICE.

LATIN EQ.

- 1037. Contusum in partibus mollioribus
- 1038. Fractura ossis hyoïdis
- 1039. Fractura cartilaginum laryngis
- 1040. Trachea rupta
- 1041. Os hyoïdes loco motum
- 1042. Vulnus a. In summa carne
 - b. Perfosso jugulo
 - c. Ex tormentorum pilis
 - d. Ex ore
- 1043. Injuriæ vasis illatæ Ambusta in larynge
- 1044. Corpora adventitia in spiritus itineribus
- 1045. Corpora adventitia in pharynge
- 1046. Corpora adventitia in œsophago
- 1047. Injuria exedentium in pharynge et œsophago

FRENCH Contusion des parties molles Fracture de l'os hyoïde Fracture des cartilages du larynx

Rupture de la trachée Luxation de l'os hyoïde Blessure Superficielle Gorge coupée Par arme à feu

Par la bouche Plaies des vaisseaux Brûlure du larynx

Corps étrangers dans les voies aériennes

Corps étrangers dans le pharynx Corps étrangers dans l'œsophage Lésion du pharynx et de l'œsophage par substances corrosives GERMAN Contusion der Weichtheile Fractur des Zungenbeins Fractur der Kehlkopfsknorpel

Ruptur der Trachea Verrenkung des Zungenbeins Wunde Oberflächliche Halsabschneidung Schusswunde

Vom Munde aus Verletzungen der Gefässe Verbrennung und Verbrühung des Kehlkopfs Fremde Körper in den Luftwegen Fremde Körper im Schlunde Fremde Körper in der Speiseröhre Verletzung des Schlundes und der Speiseröhre durch ätzende

Substanzen

ITALIAN Contusione delle parti molli Frattura dell' osso ioide Frattura delle cartilagini della laringe Rottura della trachea Lussazione dell' osso ioide Ferita Superficiale Scannare Palla di schioppo

Dalla bocca Lesioni de' vasi

Bruciatura e scottatura della laringe

Corpi stranieri nelle vie della respirazione

Corpi stranieri nella faringe

Corpi stranieri nell' esofago

Lesione della faringe e dell'esofago prodotte da sostanze corrosive

INJURIES OF THE NECK.

- 1037. Contusion of the soft parts.
- 1038. Fracture of the hyoid bone.
- 1039. ,, cartilages of the larynx.
- 1040. Rupture of the trachea.
- 1041. Dislocation of the hyoid bone.
- 1042. Wound.
 - a. Superficial.
 - b. Cut throat,*
 - c. Gun-shot.*
 - d. From the mouth.

1043. Injuries of vessels.*[†][‡] (Specify which.)

(992.) Burn and scald of the larynx.

1044. Foreign bodies in the air-passages.

- 1045. ", ", pharynx.
- 1046. ,, ,, œsophagus.
- 1047. Injury of the pharynx and œsophagus by corrosive substances.

* In such cases, state the main features in the fewest words possible.

‡ Return such cases in the order given at pp. 65, 67.

⁺ Specify when from gun-shot.

INJURIÆ IN THORACE.

1				
1	LATIN EQ.	FRENCH	GERMAN	ITALIAN
	1048. Contusum	Contusion	Contusion	Contusione
	1049. Fractura costa- rum cartilagi- numque in costis, illæso pulmone	Fracture des côtes avec lésion du poumon	Fractur der Rip- pen (mit Ein- schluss der Rip- penknorpel) ohne Verletzung der Lunge	Frattura delle coste e sue car- tilagini senza danno del pol- mone
	1050. Fractura costa- rum cartilagi- numque in costis, læso pulmone	Fracture des côtes sans lésion du poumon	Fractur der Rip- pen (mit Ein- schluss der Rip- penknorpel) mit Verletzung der Lunge	Frattura delle coste e sue car- tilagini con danno del pol- mone
	1051. Fractura ossis pectoralis	Fracture du ster- num	Fractur des Brust- beins	Frattura dello sterno
	1052. Vulnus laterum	Blessure des parois	Wunde der Brust- wandungen	Ferita delle pareti
	1053. Vulnus perforans thoracis	Plaie pénétrante	Perforirende Wunde der Brust	Ferita penetrante del torace
	1054. Vulnus penetrans pleuræ vel pul- monis	Plaie des poumons ou des plèvres	Penetrirende Wunde der Pleura und Lunge	Ferita penetrante la pleura ed il polmone
	1055. Vulnus mediasti- ni prioris	Plaie du médiastin antérieur	Wunde des vor- deren Media- stinum	Ferita del media- stino anteriore
	1056. Vulnus pericardii et cordis	Plaie du péricarde et du cœur	Wunde des Peri- cardiums und Herzens	Ferita del peri- cardio e del cuore
	1057. Injuriæ vasis illatæ	Plaies des vaisseaux	Verletzungen der Gefässe	Lesioni de' vasi
	1058. Diruptio cordis vel pulmoniscitra vulnus aut frac- turam	Rupture du cœur ou du poumon sans blessure ou fracture	Ruptur des Her- zens oder der Lunge ohne Wunde oder Fractur	Rottura del cuore o de' polmoni senza ferita o frattura
			ing along this state for	

INJURIES OF THE CHEST.*

- 1048. Contusion.
- 1049. Fracture of the ribs (including costal cartilages) without injury to lung.
- 1050. Fracture of the ribs (including costal cartilages) with injury to lung.
- 1051. Fracture of the sternum.
- 1052. Wound of the parietes.
- 1053. Perforating wound of the chest.*†
- 1054. Penetrating wound of the pleura or lung.*†
 - 1055. Wound of the anterior mediastinum.**
 - 1056. Wound of the pericardium and heart.**
 - 1057. Injuries of vessels.*[†][‡] (Specify which.)
 - 1058. Rupture of the heart or lung without wound or fracture.*

- * Specify when from gun-shot.
 - ‡ Return such cases in the order given at pp. 65, 67.

^{*} In such cases, state the main features in the fewest words possible.

INJURIÆ A TERGO.

LATIN EQ.	FRENCH	German	ITALIAN
1059. Contusum	Contusion	Contusion	Contusione
1060. Stremma	Effort	Verstauchung	Torsione
1061. Vulnus	Blessure	Wunde	Ferita
1062. Spina fracta et loco mota	Fracture et luxa- tion de l'épine	Fractur und Ver- renkung des Rückgrats	Frattura e lussa- zione della spina dorsale
1063. Injuria in medulla spinæ sine cog- nita fractura	Lésion de la moelle sans fracture re- connue	Verletzung des Rückenmarks, ohne bekannte Fractur	Lesione della mi- dolla, senza frattura appa- rente
	Injuriæ in 7	VENTRE.	L 1001
1064. Contusum	Contusion	Contusion	Contusione
1065. Contusum ruptis musculis	Contusion avec rupture des muscles	Contusion mit Ruptur der Muskeln	Contusione con rottura di mus- coli
1066. Contusum ruptis visceribus	Contusion avec rupture des vis- cères	Contusion mit Ruptur der Ein- geweide	Contusione con rottura delle viscere
1067. Vulnusabdominis	Plaie des parois de l'abdomen	Wunde der Bauch- decken	Ferita delle pareti
1068. Vulnus abdominis cum prolap- sione viscerum illæsorum	Plaie des parois avec sortie des viscères non blessés	Wunde der Bauch- decken mit Vor- fall der unver- letzten Einge- weide	Ferita delle pareti con protrusione delle viscere non offese
1069. Vulnus abdomi- nis cum prolap- sione viscerum læsorum	Plaie des parois avec sortie des viscères blessés	Wunde der Bauch- decken mit Vor- fall der ver- wundeten Ein- geweide	Ferita delle pareti con protrusione delle viscere ferite
1070. Vulnus abdominis cum vulnere viscerum in sede manen- tium	Plaie des parois avec blessure mais sans sortie des viscères	Wunde der Bauch- decken mit Ver- wundung der nicht vorgefal- lenen Einge- weide	Ferita delle pareti con ferita del- le viscere non- protruse

INJURIES OF THE BACK.

(Including the whole spinal region.)

- 1059. Contusion.
- 1060. Sprain.
- 1061. Wound.*†
- 1062. Fracture and dislocation of the spine.

Note.—The seat of the injury and the existence and extent of paralysis to be stated.

1063. Injury of the cord, without known fracture.

INJURIES OF THE ABDOMEN.

- 1064. Contusion. 1065. , with rupture of muscles.*
- 1066. " with rupture of viscera.
- 1067. Wound of the parietes.[†]
- 1068. ", ", with protrusion of uninjured viscera.
- 1069. " with protrusion of wounded viscera.
- 1070. " with wound of unprotruded viscera.

* In such cases state the main features in the fewest words possible.

+ Specify when from gun-shot.

LATIN EQ.

- 1071. Vulnus viscerum sine abdominis vulnere
- 1072. Injuriæ vasis illatæ
- 1073. Corpora adventitia in peritonæo sita
- 1074. Corpora adventitia in ventriculo
- 1075. Corpora adventitia et concreta in intestinis
- 1076. Fistula ex injuria, anusque nothus

Blessure des viscères sans blessure des parois

FRENCH

- Plaies des vaisseaux
- Corps étrangers dans la cavité péritonéale
- Corps étrangers dans l'estomac
- Corps étrangers et concrétionsdans les intestins
- Fistule, suite de plaie et anus artificiel

GERMAN

Wunde der Eingeweide ohne Wunde der Bauchdecken

Verletzungen der Gefässe

Fremde Körper in der Bauchhöhle

Fremde Körper im Magen

Fremde Körper und Concretionen im Darmkanal Fistel durch Ver-

und

letzung

After

künstlicher

ITALIAN

Ferita delle viscere senza ferita delle pareti

Lesioni de' vasi

Corpi stranieri nella cavità del peritoneo

Corpi stranieri nello stomaco

Corpi stranieri e concrezioni intestinali

Fistola traumatica e ano artificiale

INJURIÆ IN PELVI.

1077.	Contusum	Contusion	Contusion	Contusione
1078.	Vulnus perinei masculi, scro- ti, colisque	Blessure du péri- née, du scrotum et du pénis	Wunde des männ- lichen Damms, Hodensacksund Glieds	Ferita del perineo nel maschio, dello scroto e del pene
1079.	Vulnus perinei fæminei et vul- væ	Blessure du pé- rinée, et du scrotum	Wunde des weib- lichen Damms und der äusse- ren Scham	Ferita del peri- neo e della vul- va nella fem- mina
1080.	Vulnus vaginæ et partium interi- orum in fæminis		WundederScheide und der inneren weiblichen Or- gane	gina e degli or-
1081.	Vulnus recti in- testini	Blessure du rec- tum	Wunde des Mast- darms	Ferita dell' inte- stino retto
1082.	Vulnus ani	Blessure de l'anus	Wunde des Afters	Ferita dell' ano
1083.	Vulnus vesicæ	Blessure de la vessie	Wunde der Blase	Ferita della ve- scica
1084.	Rupta sine vul- nere vesica	Rupture de la vessie, sans plaie	Ruptur der Blase ohne Wunde	Rottura della ve- scica senza ferita

1071. Wound of viscera without wound of parietes.*

- 1072. Injuries of vessels.*†‡ (Specify which.)
- 1073. Foreign bodies in the peritoneal cavity.
- 1074. ", " stomach.
- 1075. Foreign bodies and concretions in the intestine.
- 1076. Fistula from injury, and artificial anus.

INJURIES OF THE PELVIS.

10		0						
10	77		0	m	tu	91	01	1
10			U		υu	22	U.	

- 1078. Wound of the male perineum, scrotum, and penis.*
- 1079.

female perineum and vulva.

1080. "

vagina and internal female organs.†

- 1081. ,, rectum.†
- 1082. ,, anus. 1083. ,, bladder.
- incom- . Recome des lines and

1084 Rupture of the bladder without wound.

^{*} Specify when from gun-shot.

⁺ In such cases state the main features in the fewest words possible.

[‡] Return such cases in the order given at pages 65, 67.

LATIN EQ.	FRENCH	German	ITALIAN
1085. Rupta ex frac- tura vesica	Rupture de la ves- sie avec frac- ture	Ruptur der Blase durch Fractur	Rottura della ve- scica da frat- tura
1086. Injuriæ utero gra- vido illatæ	Lésions de l'utérus à l'état de ges- tation	Verletzungen der schwangeren Gebärmutter	Lesioni dell'utero gravido
1087. Injuriæ vasis il- latæ	Plaies des vais- seaux	Verletzungen der Gefässe	Lesioni de' vasi
1088. Corpora adven- titia in vagina	Corps étrangers du vagin	Fremde Körper in der Scheide	Corpi stranieri nella vagina
1089. Corpora adven- titia in recto in- testino	Corps étrangers du rectum	Fremde Körper im Mastdarm	Corpi stranieri nell'intestino retto
Corpora adventitia in vesica et uri- næ itinere	Corps étrangers dans la vessie et dans l'urèthre	Fremde Körper in der Blase und der Harnröhre	Corpi stranieri nella vescica e nell'uretra
1090. Fractum et loco motum os coxa- rum	Fracture et luxa- tion du bassin	Fractur und Ver- renkung des Beckens	Frattura e lussa- zione della pelvi
1091. <i>Idem</i> , rupta vesica vel urinæ iti- nere	Fracture, avec rupture de la vessie ou de l'urèthre	Fractur und Ver- renkung des Beckens mit Ruptur der Blase oder Harnröhre	Frattura e lussa- zione della pelvi con rottura della vescica o dell' uretra

INJURIÆ IN MEMBRIS SUPERIORIBUS.

1092.	Contusum	Contusion	Contusion	Contusione
1093.	Stremma	Entorse	Verstauchung	Distorsione
1094.	Vulnus	Plaie	Wunde	Ferita
1095.	Vulnera articulo- rum	Plaie d'articula- tion	Wunde des Ge- lenks	Ferita dell' arti- colazione
1096.	Injuriæ vasis illatæ	Plaies des vaisseaux	Verletzungen der Gefässe	Lesioni de' vasi
1097.	Corpora adven- titia inhærentia	Corps étrangers	Einlagerung fremder Körper	Corpi stranieri in fossati
1098.	Diductio epiphy- sium	Séparation des épiphyses	Trennung der Epi- physen	Distacco delle epifisi
1099.	Fractura surcula- ria, sive flexu- ra ossis	Fracture incom- plète	Biegung der Knochen	Frattura incom pleta dell' osso
1100.	Fractura	Fracture	Fractur	Frattura

204

1085.	Rupture of the bladder from fracture. Note.—Rupture of the bladder from accumu- lation of urine is usually from stricture, and must be returned under the appropriate heading (592).
1086.	Injuries of the pregnant uterus.
	Practice bradili Fracture de Pa- Bratter des Vur-
1087.	Injuries of vessels.* † (Specify which.)
1088.	Foreign bodies in the vagina.
1089.	", rectum.
	solo cantsura esenti no sinu -nu ova ansion
(570,	" bladder and urethra.
601*.)	Note.—Return such cases with calculus in
Shellin	the bladder and urethra.
1090.	Fracture and dislocation of the pelvis.
	exuedbol-12000 in the number of street of
1091.	" " with rupture of the bladder or urethra.

INJURIES OF THE UPPER EXTREMITIES.

1092. Contusion.	
------------------	--

- Sprain. (Specify which joint.) 1093.
- Wound.*† 1094.
- of joint. 1095. ,,
- Injuries of vessels.*[†][‡] (Specify which.) 1096.
- Foreign bodies embedded.§ 1097.
- Separation of epiphyses. 1098.
- Greenstick fracture, or bending of bone. 1099. (Specify which bone.)

1100. Fracture. (State whether simple or compound.)

^{*} Return such cases in the order given at pp. 65, 67.

⁺ In such cases, state the main features in the fewest words possible.

Specify when from gun-shot. § In such cases, state the main features of the case in the fewest words possible.

eura e	200		
LATIN EQ.	FRENCH	German	ITALIAN
1101. Fractura juguli	Fracture de la clavicule	Fractur des Schlüsselbeins	Frattura della clavicola
1102. Fractura ossis scapularum	Fracture de l'é- paule	Fractur des Schul- terblatts	Frattura della scapola
1103. Fractura humeri	Fracture de l'hu- mérus	Fractur des Ober- armknochens	Frattura dell' omero
1104. Fractura brachii	Fracture de l'a- vant-bras	Fractur des Vor- derarms	Frattura dell' avanbraccio
1105. Fractura carpi, metacarpi, pha- langium	Fracture du carpe, métacarpe et des phalanges	Fractur der Hand- wurzel, Mittel- hand und Fin- gerknochen	Frattura del car- po, metacarpo delle falangi
1106. Fractura non coiens, sive arti- culus nothus	Fracture non ré- unie, ou fausse articulation	Unvereinigte Fractur oder falsches Gelenk	Frattura non unita, o falsa articolazione
1107. Loco mota ossa	Luxation	Verrenkung	Lussazione
1108. Loco motum jugu- lum a parte ossis pectoris	Luxation de l'ar- ticulation sterno- claviculaire	Verrenkung des Sterno-Clavi- cular-Gelenks	Lussazione dell' articolazione sterno-clavico- lare
1109. Loco motum jugu- lum a parte sca- pularum	Luxation de l'ar- ticulation acro- mio-claviculaire	Verrenkung des Acromio-Clavi- cular-Gelenks	Lussazione dell' articolazione acromio-clavi- colare
1110. Loco motus hume- rus	Luxation de l'ar- ticulation de l'épaule	Verrenkung der Schulter	Lussazione della spalla
1111. Loco motus cubi- tus	Luxation de l'ar- ticulation du coude	Verrenkung des Ellbogens	Lussazione del gomito
1112. Loco motus car- pus primaque pars palmæ	Luxation de l'ar- ticulation du poignet et du carpe	Verrenkung des Handgelenks und der Hand- wurzel	Lussazione del carpo
1113. Loco motus pollex	Luxation de l'ar- ticulation du pouce	Verrenkung des Daumens	Lussazione del pollice
1114. Loco motæ pha- langes	Luxation de l'ar- ticulation des phalanges	Verrenkung der Phalangealge- lenke	Lussazione dell' articolazione delle falangi

1101.	Fracture of the	clavicle.	URLAS IN	Ixu		
1102.	Danse see	scapula.			LATIN LA	
1103.	antusion .	humerus.				
1104.	unita	forearm.				
1105.	undo des Ore-	annua mot		nd phole	Valoena a	
110 5 .	rletzungen" der Gefässe	carpus, met	acarpus, a	nu phan	inges.	
1100	-mort gaussignin	ili eroyan	Corps éti	-novha	Corpora	1120.
1106.	Ununited fra- bone.)	il in the second	se joint.	(Spech		1121,
1107.	Dislocation.					
1108.	Dislocation of	the sterno-cl	lavicular j	oint.	Fractura 1	1122.
1109.	des Goerschen-		vicular join	at.		
1110.	actuit, des Tro-		. Fracture			1125.
1111.	actured or Kaie-					ODEE
alutor	scholbe		Frature rotale			
1112.	anto des Coter-	wrist and ca	rpus.		Fractura. utriusque	
	der Knochen actur des			tibies		128.
1113.	Schlenbeins al-					
	Tibia . netur des Wa-					
1114.	aniolin mi, danh	phalangeal j	joints,			

INJURIÆ IN MEMBRIS INFERIORIBUS.

LATIN EQ.	FRENCH	German	ITALIAN
1115. Contusum	Contusion	Contusion	Contusione
1116. Stremma	Entorse	Verstauchung	Distorsione
1117. Vulnus	Plaie	Wunde	Ferita
1118. Vulnera articulo- rum	Plaies des articu- lations	Wunde des Ge- lenks	Ferite dell' arti- colazione
1119. Injuriæ vasis illatæ	Plaies des vais- seaux	Verletzungen der Gefässe	Lesioni de' vasi
1120. Corpora adven- titia inhærentia	Corps étrangers	Einlagerung frem- der Körper	Corpi stranieri in- fossati
1121. Diductio epiphy- sium	Séparation d'épi- physes	Trennung der Epiphysen	Distacco delle epifisi
1121*. Fractura	Fracture	Fractur	Frattura
1122. Fractura femoris	Fracture du fémur	Fractur des Ober- schenkelkno- chens	Frattura del fe- more
1123. Fractura cervicis femoris	Fracture du col du fémur	Fractur des Halses des Oberschen- kelknochens	Frattura del collo del femore
1124. Eadem intra cap- sulam	Fracture intracap- sulaire	Intracapsuläre	Frattura del collo intracapsulare
1125. Fractura processus majoris	Fracture du grand trochanter	Fractur des Tro- chanter major	Frattura del tro- cantere mag- giore
1126. Fractura patellæ	Fracture de la rotule	Fractur der Knie- scheibe	Frattura della rotula
1127. Fractura cruris, utriusque ossis	Fracture de la jambe, des deux os	Fractur des Unter- schenkels, bei- der Knochen	Frattura della gamba, d'ambe- due le ossa
1128. Fractura tibiæ solius	Fracture du tibia	Fractur des Schienbeins al- lein. Syn. der Tibia	Frattura della ti- bia
1129. Fractura suræ solius	Fracture du pé- roné	Fractur des Wa- denbeins allein. Syn. der Fibula	Frattura della fi- bula
1130. Fractura ossium pedis	Fracture des os du pied	Fractur der Fuss- knochen	Frattura delle ossa del piede
1131. Fractura non coi- ens, sive articu- lus nothus	Fracture non ré- unie, ou fausse articulation	Unvereinigte Fractur oder falsches Gelenk	Frattura non ri- unita, o falsa ar- ticolazione

INJURIES OF THE LOWER EXTREMITIES.

1115. 1116. 1117. 1118.	Wound.*	(Specif	'y which joint.) t.
1119.	Injuries of	of vess	els.*†‡ (Specify which.)
1120.	Foreign	bodies	embedded.*
1121.	Separatio	on of e	piphyses.
1121*. 1122.	Fracture.		n compound, to be so stated.) e femur.
1123.	"	"	cervix femoris.
1124.	"	"	,, Intracapsular.
1125.	"	,,	trochanter major.
1126.	,,	"	patella.
1127.	"	"	leg, both bones.
1128.	"	"	tibia alone.
1129.	"	"	fibula alone.
1130.	"	,,	bones of the foot.
1131.	Ununited bone		ture, or false joint. (Specify which

* In such cases, state the main features in the fewest words possible.

+ Specify when from gun-shot.

‡ Return such cases in the order given at pages 65, 67.

F

LATIN EQ.	FRENCH	German	ITALIAN
1132. Loco mota ossa	Luxation	Verrenkung	Lussazione
1133. Loco motum femur	Luxation de la hanche	Verrenkung der Hüfte	Lussazione dell' anca
1134. Loco mota patella	Luxation de la rotule	Verrenkung der Kniescheibe	Lussazione della rotula
1135. Loco motum genu	Luxation dugenou	Verrenkung des Knies	Lussazione del ginocchio
1136. Loco motum caput suræ	Luxation de la tête du péroné	Verrenkung des Kopfs des Wa- denbeins	Lussazione del capo del perone
1137. Loco motus pes circa talos	Luxation du cou- de-pied	Verrenkung des Fusses, am Knöchel	Lussazione del piede, alla ca- viglia o nodo
1138. Loco motus pes calcaneum inter astragalumque, et os scaphoides inter astraga- lumque	Luxation des ar- ticulations cal- canéo-astra- galiennes et sca- pho-astraga- liennes	Verrenkung des Fusses in der Articulatiotalo- calcanea und in der Articulatio talo-navicularis	Lussazione delle articolazioni calcaneo-astra- galoide e scafo- astragaloide
1139. Loco motus astra- galus	Luxation de l'as- tragale	Verrenkung des Sprungbeins. Syn. Talus oder ^j Astragalus	Lussazione dell' astragalo
140. Loco motum os calcis	Luxation du cal- caneum	Verrenkung des Fersenbeins. Syn. Calcaneus	Lussazione del calcagno
1141. Loco mota cætera tarsi ossa	Luxation des autres os du tarse	Verrenkung an- derer Fusswur- zelknochen	Lussazione delle altre ossa del tarso
i 142. Loco motus meta- tarsus et pha- langes	Luxation des mé- tatarsiens et des phalanges	Verrenkung der Mittelfuss- und Zehenknochen	Lussazione del metatarso, e delle falangi

bones of the fied.

is in each cases, state the main destrive in the fewest words possible.

1132.	Dislocation.	(W	hen compound, to be so stated.)
1133.	" of	the	hip.
1134.		"	patella.
1135.	"	,,	knee.
1136.	"	,,	head of fibula.
1137.		"	foot, at the ankle.
1138.	,,	,,	" at calcaneo-astragaloid, and
			scapho-astragaloid joints.
			tiain piembrana gères du tissa
1139.	"	"	" astragalus.
1140.	**	,,	" os calcis.
1141.	22	"	,, other tarsal bones.
1142.	"	,,	,, metatarsus, and phalanges.

INJURIÆ IN ORGANIS ABSORBENTIBUS.

	LATIN EQ.	FRENCH	GERMAN	ITALIAN
1142.	. Corpora adven- titia et concreta	Corps étrangers et concrétions	Fremde Körper und Concre- tionen	Corpi stranieri e concrezioni
1143.	. Vulnus vasorum lymphiferorum	Blessure des lymphatiques	Wunde der Lymphgefässe	Ferita de' linfatici
		and the second second second	de a la la la la la	
	Inju	RIÆ NON IN CLAS	SES DISTRIBUTÆ.	
1144.	Diruptio muscu- lorum	Rupture de muscle	Zerreissung von Muskeln	Rottura del mus- colo
1145.	Diruptio ten- dinum	Rupture de tendon	Zerreissung der Sehne	Rottura del tendine
1146.	Corpora adven- titia in membrana	Substances étran- gères du tissu	Fremde Substan- zen im Zellge-	Corpi stranieri nel tessuto cel-

INJURIES OF THE ABSORBENT SYSTEM.

1142. Foreign bodies and concretions.

1143. Wound of lymphatics.

INJURIES NOT CLASSIFIED.

OPERA IN ITSO OCULO

- 1144. Rupture of muscle.
- 1145. Rupture of tendon.

"statio he plant

Bel Symblepha-

1146. Foreign substances in the cellular tissue.

APPENDIX.

OPERA CHIRURGICA.

tor ly mobil

OPERA CHIRURGICA CIRCA OCULUM APPENDICESQUE OCULI.

OPERA CIRCA PALPEBRAS.

LATIN EQ.	FRENCH	GERMAN	ITALIAN
Adversus entro-	Pour entropion	Bei Entropium	Per entropio
pion Adversus ectro- pion	Pour ectropion	Bei Ectropium	Per ectropio
Adversus symble- pharon et anky- loblepharon	Pour Symblépha- ron	Bei Symblepha- ron und An- chyloblepharon	Per sinblefaro ed anchiloblefaro
Adversus trichia- sim	Pour trichiasis	Bei Trichiasis	Per trichiasi
Adversus tumor	Pour tumeur	Bei Geschwulst	Per tumore

OPERA CIRCA CÆTERAS OCULI APPENDICES.

Adversus strabis- mum	Pour strabisme	Bei Schielen. Syn. Strabismus	Per strabismo
Adversus unguem	Pour ptérygion	Bei Pterygium	Per terigio
Adversus fis- tulam lacryma- lem et lacryma- rum interclu- sionem	Pour fistule et tu- meur lacrymales	Bei Thränenfistel und Verstopf- ung des Thrä- nenkanals	Per fistola lagri- male ed ostru- zione de' con- dotti lagrimali
Adversus morbum glandulæ lacry- marum	Pourmaladie de la glande lacry- male	Bei Krankheiten der Thränen- drüse	Per malattia del- la glandula la- grimale
	•OPERA IN IPS	O OCULO.	
Pupilla factitia	Pupille artificielle	Künstliche Pupil- lenbildung	Pupilla artificiale
Iridectomia	Iridectomie	Iridectomie	Iridectomia
Solutio lentis	Dissolution du crystallin	Auflösung der Linse	Soluzione della- lente

APPENDIX.

SURGICAL OPERATIONS.

OPERATIONS ON THE EYE AND ITS APPENDAGES. OPERATIONS ON THE EYELIDS.

For entropium.

- " ectropium.
- " symblepharon and ankyloblepharon.
- " trichiasis.
- " tumour.

OPERATIONS ON THE OTHER APPENDAGES OF THE EYE. For strabismus.

- " pterygium.
- ", fistula lachrymalis and lachrymal obstruction.
- ,, disease of the lachrymal gland.

OPERATIONS ON THE EYEBALL. Artificial pupil.

Iridectomy. Solution of the lens.

Det	pre	ssic	len	tis

LATIN EO.

Detractio lentis

Excisio capsulæ opacæ

Excisio corporum adventitiorum Laceratio capsulæ opacæ

Punctio oculi

Adversus uvam

Excisio oculi

- a. Ex parte
- b. Ex toto
- c. Cum reliquis partibus intra orbitam sitis
 - Detractio tumorum oculo circumjacentium

FRENCH Abaissement du crystallin Extraction du crystallin Extraction de la capsule

Extraction des corps étrangers Lacération de la capsule

Ponction du globe de l'œil Staphylome

Excision du globe de l'œil Partiale Totale Et de toutes les parties contenues dans l'orbite

Extirpation de tumeurs dans le voisinage de l'œil GERMAN Depression der Linse Extraction der Linse Extraction der Kapsel

Extraction fremder Körper Zerreissung der Kapsel

Punction des Augapfels Staphylom

Exstirpation des Augapfels Partielle Totale Mit dem ganzen Inhalt der Augenhöhle Entfernung von

Geschwülsten in der Nachbarschaft des Auges ITALIAN Depressione della lente Estrazione della lente Estrazione della capsula opacata

Estrazione di corpi stranieri Lacerazione della

capsula opacata

Puntura del globo

Stafiloma

Estirpazione del globo Parziale Totale Col rimanente de' contenuti dell' orbita

Togliere tumori dalla vicinanza dell'occhio

QPERA CIRCA ARTERIAS.

Ligatura	Ligature	Ligatur. Syn. Unterbindung	Legatura
Constrictio tempo- raria	Constriction tem- poraire	Temporäre Zu- sammenschnü- rung	Costringimento temporario
Acupressura	Acupressure	Acupressur	Acupressione

OPERA CIRCA ANEURYSMATA.

Compressio teriæ Sectio sacci ar-

Par compression de l'artère Par incision du sac Durch Compression der Arterie Durch Incision des Sacks Compressione dell'arteria Incisione del sacco Depression of the lens. Extraction of the lens. Extraction of opaque capsule.

Extraction of foreign bodies. Laceration of opaque capsule.

Puncture of the globe.

Staphyloma.

Excision of the eyeball.

- a. Partial.
- b. Total.
- c. With the rest of the contents of the orbit.

Removal of tumours from the neighbourhood of the eye.

OPERATIONS ON ARTERIES.

Ligature.

Temporary constriction.

Acupressure.

OPERATIONS ON ANEURISMS.

By compression of the artery.

" incision of the sac.

	succession of the second second	ALL ALLANDING ALLA	
LATIN EQ.	FRENCH	German	ITALIAN
Coagulatio sangui- nis artificiosa	Par coagulation artificielle	Durch künstliche Coagulation des Bluts	Coagulo artificiale del sangue
Contrectatio	Par manipulation	Durch Manipula- tion	Manipolazione
	OPERA CIRCA	VENAS.	
Obliteratio vari- cum	Oblitération de veines varicoses	Obliteration von varicösen Ve-	Ostruzione delle vene varicose

Obliteratio cirsoceles

Oblitération de varicocèle

nen Obliteration von Varicocele

Ostruzione del varicocele

OPERA ADVERSUS HÆMORRHAGIAM.

Obturatio narium	Tamponnement	Tamponirung der	Tapponaggio delle
	des narines	Nasenhöhlen	narici
Obturatio vaginæ	Tamponnement	Tamponirung der	Tapponaggio della
	du vagin	Scheide	vagina
Obturatio recti	Tamponnement	Tamponirung des	Tapponaggio del
intestini	du rectum	Mastdarms	retto

OPERA CIRCA ARTICULOS.

Restitutio loco mo-Réduction des Einrenkung von Riduzione delle luxations lussazioni Verrenkungen torum Extension forcée Streckung von Estensione forzata rigi-Extensio steifen und condorum et defordes articulations delle articolaarticutrahirtenGelenlazioni anchilomium ken tiche e deformi lorum Incision des ar-Incision von Ge-Sectio articulorum Incisione delle articulations lenken ticolazioni Excision des ar-Resection von Ge-Resezione delle Excisio articuticulations lorum lenken articolazioni Detractio cor-Extraction Entfernung von de Estrazione di corpi porum liberorum corps libres freien Körpern. liberi Syn. Gelenk-

mäusen

By artificial coagulation of blood.

" manipulation.

OPERATIONS ON VEINS.

Obliteration of varicose veins.

Obliteration of varicocele.

OPERATIONS FOR HÆMORRHAGE.

Plugging of the nostrils.

.,

,,

vagina. rectum.

OPERATIONS ON JOINTS.

The joints must be specified. Reduction of dislocations. Extension of stiff and deformed joints.

Incision of joints. Excision of joints. Removal of loose bodies. and subsections of the

OPERA CIRCA OSSA.

LATIN EQ. Excisio ossium

Ex capite

Terebratio

Ex trunco

Ex membris superioribus Ex membris inferi-

oribus Adversus fracturam non coeuntem

Refractura ossium

FRENCH Excisions des os

De la tête

Trépan

Knochen Vom Kopfe

Trepanation

Resection von

GERMAN

Vom Rumpfe

Knochen

Primäre

Trapanazione Dal corpo Dalle estremità superiori

ITALIAN

delle

Resezione

OSSA

Dal cranio

inferiori

per fratture non unite

riprodotta

Expedita Ossis scapularum et humeri Capitis humeri

Ipsius humeri

Brachii

Manus A carpi articulo Partium manus singularum Digitorum Ad sinum coxæ

Femoris Ossium genu Cruris

Articuli talaris Pedis transversi

Ossium metatarsi Digitorum pedis

Primaire De l'épaule et du bras De l'articulation de l'épaule De l'avant-bras

> De la main Au poignet Parties de la main Doigts De la hanche De la cuisse Du genou De la jambe Du coude-pied En travers du pied Du métatarse Des orteils

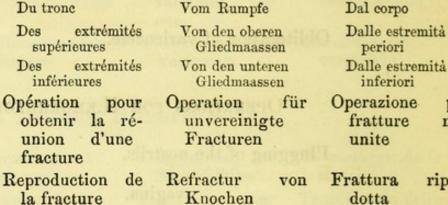
Des Schulterblatts und Arms Des Schultergelenks Des Oberarms Des Vorderarms Der Hand Am Handgelenk Von Theilen der Hand Der Finger Des Hüftgelenkes Des Oberschenkels Des Kniegelenkes DesUnterschenkels Des Fussgelenkes Quer über den Fuss Des Metatarsus Der Zehen

Primaria Della scapola e del braccio

Della spalla

Del braccio Dell' avanbraccio Della mano Al carpo Parti della mano

Dita Dell' anca Della coscia Del ginocchio Della gamba Del collo del piede Attraverso il piede Ossa del metatarso Dita del piede



A MPUTATIO.

OPERATIONS ON BONES.

Excision of bones. State whether for necrosis, injury, or disease, and whether total or partial. From the head. Trephining. trunk. ,, upper extremities. 99 lower extremities. 39

Operation for ununited fracture.

Refracture of bone.

AMPUTATIONS.

Primary.

Of the scapula and arm.

- shoulder joint. "
- arm. "
- fore-arm. ,,
- hand. 22 At the wrist joint. Of parts of the hand.

At the fingers. Of the hip joint. thigh.

- 22
- knee joint. ,,
- leg. 22

ankle joint. ,,

Across the foot.

Of the metatarsal bones.

toes. "

LATIN EQ.	FRENCH	German	ITALIAN
Amputatio proro- gata (Ex eodem ordine in singulis operibus)	Amputations se- condaires	Secundäre Am- putationen, mit ähnlichen Ein- theilungen der Amputationen	Amputazioni se- condarie
Amputatio morbi causa	Amputations pour maladie	Amputationen we- gen Krankheit, mit ähnlichen Eintheilungen der Amputa- tionen	Amputazioni per malattie
Amputatio defor- mitatis causa	Amputations pour difformité	Amputationen wegen Defor- mität mit ähn- lichen Einthei- lungen der Am- putationen	Amputazioni per diformità

DETRACTIO TUMORUM.

DETRACTIO CORPORUM ADVENTITIORUM.

Cartilaginum libe- rarum	Cartilages libres	Freie Knorpel. Syn. Gelenk- mäuse	Cartilagini sciolte
Glandium plumbe- arum	Balles	Kugeln	Palle
Aliarum rerum pe- nitus conditarum vel inhærentium	Autres substances logées dans les tissus DETRACTIO CAN	Andere eingela- gerte oder ein- gekeilte Sub- stanzen LCULORUM.	Altri corpi pene- tranti
Salivosorum	Salivaires	Speichelsteine	Salivali
Felleorum	Biliaires	Gallensteine	Biliari

Secondary amputations

Amputations for disease

22

with similar divisions of amputations.

deformity

REMOVAL OF TUMOURS.

State whether by knife, ligature, écraseur, caustic, or galvanic cautery; and specify the main features of the case.

Arrange according to the list of tumours.

REMOVAL OF FOREIGN BODIES. Loose cartilages.

and the second second

Balls.

Other embedded or impacted substances.

REMOVAL OF CALCULI.

Salivary. Biliary.

LATIN EQ.

Ex vesica Lithotomia *a*. Supra pubem

- b. Ab alterutro latere
- c. Ab utroque latere
- d. A media parte

e. A parte perinei et recti intestini Lithotripsis

Dilatatio urinæ itineris fæminei

Evulsio fragmentorum Vesicals Lithotomie Sus-pubienne

FRENCH

Laterale

Bilaterale

Mediane

Recto-perineale

Lithotritie

Par dilatation de l'urèthre chez la femme

Extraction des fragments Blasensteine Lithotomie Bauchblasenschnitt Seitensteinschnitt

GERMAN

Doppeltseitensteinschnitt Medianstein-

schnitt Rectoperinealschnitt

Lithotritie. Syn. Steinzertrümmerung

Durch Erweiterung der weiblichen Harnröhre

Extraction von Fragmenten

ITALIAN

Vescicali

Litotomia Soprapubica

Laterale

Bilaterale

Mediana

Retto-perineale

Litotrizia

Per mezzo della dilatazione dell' uretra nella donna

Estrazione di frammenti

SECTIONES.

Neurotomia Laryngotomia Tracheotomia

Evulsio ex gutture corporum adventitiorum Œsophagotomia

Gastrotomia

Sectio abdominis (exploratorium opus ad intestina scrutanda) Colotomia A parte inguinis A parte lumborum Adversus herniam

Adversus strangulationem Nevrotom Laryngotomie Trachéotomie

Extraction de corps étrangers des voies aériennes Œsophagotomie Gastrotomie

Section de l'abdomen

Colotomie Inguinale Lombaire Opération de la hernie

Pour hernie étranglée Neurotomie Laryngotomie Tracheotomie

> Entfernung fremder Körper aus der Luftröhre

Oesophagotomie

Gastrotomie (Eröffnung des Magens)

Abdominalschnitt (Operation zur Untersuchung der Gedärme)

Colotomie Inguinal-

Lumbar-

Bruchoperation. Syn. Herniotomie Bei Einklemmung Nevrotomia Laringotomia Tracheotomia

Estrazione di corpi stranieri dalla trachea

Esofagotomia Gastrotomia

Sezione addominale(operazione esploratrice)

Colotomia Inguinale Lombare Per ernia

Strozzata

APPENDIX. SURGICAL OPERATIONS.

REMOVAL OF CALCULI—continued. Vesical. By lithotomy.

a. Supra pubic.

b. Lateral.

c. Bilateral.

d. Median.

e. Recto-perineal.

By lithotrity.

" dilatation of female urethra.

" extraction of fragments.

INCISIONS.

(If subcutaneous, to be so stated.) Neurotomy. Laryngotomy. Tracheotomy. Removal of foreign bodies from the windpipe.

Esophagotomy. Gastrotomy (opening the stomach).

Abdominal section (exploratory operation on the intestines).

Colotomy. Inguinal. Lumbar. For hernia. Note.—The nature of the hernia to be stated.

Q

For strangulation.

226

LATIN EQ. Adversus strangulationem aperiendo velamento Adversus strangulationem illæso velamento

Restitutio in integrum

Adversus stricturam rectiintestini Sectio sphincteris ani Adversus fistulam in ano Adversus rhagadas in ano Adversus ulcus recti intestini Sectio perinei

Urethrotomia interior Dilatatio prompta stricturæ

Exsectio ovarii

Sectio Cæsarea

Detractio reliquiarum fœtus Tenontotomia Myotomia

FRENCH En ouvrant le sac

Sans ouvrir le sac

Cure radicale

Rétrécissement du rectum Sphincter de l'anus Fistule à l'anus

Fissure

Ulcère du rectum

Section du périnée

Uréthrotomie interne Dilatation brusque de l'uréthre

Ovariotomie

Opération césarienne Extraction des débris du fétus Ténotomie Myotomie

GERMAN Bei Einklemmung Eröffnung mit des Sacks Bei Einklemmung ohne Eröffnung des Sacks Radical-Operation

Strictur des Mastdarms Sphincter ani

Mastdarmfistel

Fissur des Afters

Geschwür des Mastdarms Perinealschnitt. Syn. Dammschnitt

Innere Urethrotomie Plötzliche Erweiterung von Stricturen

Ovariotomie

Kaiserschnitt

Entfernung der Reste des Fœtus

Tenotomie

Strozzata con apertura del sacco

ITALIAN

Strozzata senza apertura del sacco

Cura radicale

Ristringimento del retto Sfintere dell' ano Fistola nell'ano

Fessure anali

Ulcera del retto

Sezione perineale

Uretrotomia interna Dilatazione forzata del restringimento

Ovariotomia

Taglio cesareo

Estrazione delle parti del feto

Tenotomia Miotomia

OPERA REFICIENTIA.

Adversus ulcus vetustum Adversus fistulam in ventre Adversuscicatrices Nasi Palpebrarum Labrorum Cervicis Membrorum Adversus fistulam rectum inter et iter urinæ

Fistule abdominale Cicatrice Nez Paupières Lèvres Col Membres Fistule recto-uréthrale

Ulcère chronique

Chronisches Geschwür Abdominalfistel

Narben Nase Augenlider Lippen Nacken Glieder Mastdarm - Harnröhrenfistel

Ulcera cronica

addomi-Fistola nale Cicatrici Naso Palpebra Labbra Collo Membri Fistola retto uretrale

Myotomie

APPENDIX. SURGICAL OPERATIONS.

For strangulation, with opening sac.

without opening sac.

227

Radical cure.

...

29

Note.—The mode of operation to be stated. For stricture of the rectum. Of the sphincter ani.

For fistula in ano.

For anal fissure.

For ulcer of the rectum

Perineal section.

Internal urethrotomy.

Sudden dilatation of stricture. Note.—The mode of operation to be stated.

Ovariotomy.

Cæsarean section.

Removal of fœtal remains.

Tenotomy. Myotomy.

REPARATIVE OPERATIONS.

For chronic ulcer.

For abdominal fistula.

For cicatrices.

"	"	of the	e nose.
"	"	"	eyelid.
"	"	,,	lips.
"	"	,,	neck.
"	"	"	limbs.
For 1	ecto-u	rethral f	fistula.

Q 2

228

LATIN EQ.	FRENCH
Adversus fistulam	Fistule recto-va-
rectum inter et	ginale
vaginam	
Adversus fistulam	Fistule vésico-
vesicam inter et	utérine
uterum	
Adversus fistulam	Fistule vésico-va-
vesicam inter et	ginale
vaginam	
Adversus perine-	Pour rupture du
um ruptum	périnée
Adversus fungum	Pour fungus du
testiculi	testicule
Adversus deformi-	Pour difformités
tates	
Adversus labrum le-	Bec de lièvre
porinum	
Adversus palatum fissum	Division du voile du palais
	Phimosis
Adversus phimosim	1 Dimosio

GERMAN Mastdarm-Scheidenfistel

Blasen - Gebärmutterfistel

Blasenscheidenfistel

re du Für Dammriss

Für Fungus des Hodens

Für Deformitäten

Hasenscharte

Wolfsrachen

Phimose

Mastdarm

ITALIAN Fistola retto-vaginale

Fistola vescicouterina

Fistola vescicovaginale

Per lacerazione del perineo Per fungo del

testicolo Per deformit

Labbro leporino

Palato fesso

Fimosi

OPERA NON IN CLASSES DISTRIBUTA.

Paracentesis	Paracentèse	Paracentese. Syn. Punction	Paracentesi
Paracentesis	Paracentèse de la tête	Paracentese des	Paracentesi cefa-
capitis		Kopfs	lica
Paracentesis spinæ bifidæ	Paracentèse du canal vertébral (Spina bifida)	Paracentese der Spina bifida	Paracentesi per spina bifida
Paracentesis tho-	Paracentèse du thorax	Paracentese des	Paracentesi tora-
racis		Thorax	cica
Paracentesis peri-	Paracentèse du péricarde	Paracentese des	Paracentesi del
cardii		Pericardiums	pericardio
Paracentesis ab-	Paracentèse de	Paracentese des	Paracentesi addo-
dominis	l'abdomen	Unterleibs	minale
Paracentesis ovarii	Paracentèse de	Paracentese des	Paracentesi ova-
	l'ovaire	Eierstocks	rica
Paracentesis ve-	Paracentèse de	Paracentese der	Paracentesi vesci-
	la vessie	Blase	cale
Supra pubem	Sus-pubienne	Ueber der Sym- physe	Soprapubica
Per rectum intesti- num	Par le rectum	Paracentese der Blase durch den	Rettale

For recto-vaginal fistula.

For utero-vesical fistula.

For vesico-vaginal fistula.

For perineal rupture.

For protrusion of the tubuli or fungus testis.

For deformities.

Harelip.

Cleft palate.

Phimosis.

(For other deformities, see the list at page 237.)

OPERATIONS NOT CLASSIFIED.

Paracentesis.

- " Cephalic.
- " of spina bifida.
- " Thoracic.
- " Pericardiac.
- " Abdominal.
- ,, Ovarian.
- " Vesical.

above the pubes.

through the rectum.

230

LATIN Eq. Paracentesis hydroceles Paracentesis tumorum fluidorum

Transfusio Respiratio artificiosa Restitutio animæ in demersis

Restitutio animæ a suspendio FRENCH Paracentèse d'hydrocèle Paracentèse de tumeurs fluides

Transfusion Respiration artificielle Rappel à la vie des personnes noyées Rappel à la vie des personnes pendues

anutor add dona

GERMAN Paracentese der Hydrocele Paracentese flüssiger Geschwülste Transfusion Künstliche Respiration Wiederbelebung von Ertrunkenen Wiederbelebung von Erhängten

ITALIAN Paracentesi per idrocele Paracentesi per tumori contenenti liquidi Trasfusione Respirazione artificiale Resuscitazione degli annegati Resuscitazione

Resuscitazione degli impiccati

APPENDIX. SURGICAL OPERATIONS.

231

Paracentesis of hydrocele.

,, of fluid tumours.

Transfusion. Artificial respiration.

.,

- beabhtin

Resuscitation of drowned persons.

hanged persons.

Aredinanais

HUMAN PARASITES.

The Parasites are to be returned under Local Diseases.

SUBDIVISIONS.

- 1. ENTOZOA.
- 2. Естогол.
- 3. ENTOPHYTA AND EPIPHYTA.

ENTOZOA.

CLASSES.

- A. Cœlelmintha. English synonym, Hollow worms. Definition: Worms with an abdominal cavity.
- E. STERELMINTHA. English synonym, Solid worms.
- C. ACCIDENTAL PARASITES. Definition: Internal parasites, having the habits, but not referable to the class, of entozoa.

CLASS A. CŒLELMINTHA.

- 1. Ascaris lumbricoides. (Linnæus.) Habitat : Intestines.
- 2. Ascaris mystax. (Rudolphi.) Habitat: Intestines.
- 3. Trichocephalus dispar. (Rudolphi.) Habitat: Intestines.
- 4. Trichina spiralis. (Owen.) Habitat : Muscles.
- 5. Filaria Medinensis. (Gmelin.) Syn. Dracunculus Medinensis. English synonym, Guinea-worm. Habitat: Skin and subcutaneous tissues.
- 6. Filaria oculi. (Nordmann.) Synonym, Filaria lentis. (Diesing.) Habitat: Eye.
- 7. Strongylus bronchialis. (Cobbold.) Habitat : Bronchial tubes.
- 8. Eustrongylus gigas. (Diesing.) Habitat: Kidney; intestines.

APPENDIX. HUMAN PARASITES.

9. Sclerostoma duodenale. (Cobbold.) Syn. Anchylostomum duodenale. Habitat: Duodenum.

10. Oxyuris vermicularis. (Bremser.) English synonym, Thread-worm. Habitat: Rectum.

CLASS B. STERELMINTHA.

- 11. Bothriocephalus latus. (Bremser.) Habitat: Intestines.
- 12. Bothriocephalus cordatus. (Leuckart.) Habitat: Intestines.
- 13. Tænia solium. (Linnæus.) Habitat : Intestines.
- 14. Cysticercus of the Tænia solium. Synonym, Cysticercus telæ cellulosæ.
- 15. Tænia mediocanellata. (Küchenmeister.) Habitat: Intestines.
- 16. Tænia acanthotrias. (Weinland.) Habitat : Intestines.
- 17. Tænia flavopuncta. (Weinland.) Habitat: Intestines.
- 18. Tænia nana. (Siebold.) Habitat : Intestines.
- 19. Tænia lophosoma. (Cobbold.) Habitat : Intestines.
- 20. Tænia elliptica. (Batsch.) Habitat : Intestines.
- 21. Cysticercus of the Tænia marginata. Synonym, Cysticercus tenuicollis.
- 22. Echinococcus hominis, or Hydatid of the Tænia echinococcus. (Siebold.)
- 23. Fasciola hepatica. (Linnæus.) Habitat : Liver.
- 24. Distoma crassum. (Busk.) Habitat : Duodenum.
- 25. Distoma lanceolatum. (Mehlis.) Habitat: Hepatic duct; intestines.
- 26. Distoma ophthalmobium. (Diesing.) Habitat: Eye.
- 27. Distoma heterophyes. (Siebold.) Habitat: Small intestines.
- 28. Bilharzia hæmatobia. (Cobbold.) Habitat : Portal and venous blood.
- 29. Tetrastoma renale. (Della Chiaje.) Habitat: Tubes of the kidney.
- 30. Hexathyridium venarum. (Treutler.) Habitat: Venous blood.
- 31. Hexathyridium pinguicola. (Treutler.) Habitat: Ovary.

233

CLASS C. ACCIDENTAL PARASITES.

- 32. Pentastoma denticulatum. (Siebold.) Habitat : Liver; small intestines.
- 33. Pentastoma constrictum. Habitat: Liver.
- 34. Œstrus hominis. (Say.) English synonym, Larva of the gad-fly. Habitat : Intestines.
- 35. Anthomyia canicularis. (A. Farre.) Habitat: Intestines.

ECTOZOA.

- 36. Phthirius inguinalis. (Leach.) English synonym, Crab-louse.
- 37. Pediculus capitis. (Nitzsch.)
- 38. Pediculus palpebrarum. (Le Jeune in Guillemeau.)
- 39. Pediculus vestimenti. (Nitzsch.) English synonym, Body-louse.
- 40. Pediculus tabescentium. (Burmeister.)
- 41. Sarcoptes scabiei. (Latreille.) Synonym, Acarus. English synonym, Itch-insect.

Note.—The disease Scabies to be returned amongst the parasitic diseases of the skin.

- 42. Demodex folliculorum. (Owen.)
- 43. Pulex penetrans. (Gmelin.) English synonym, Chigoe. Habitat: skin and cellular tissue.

ENTOPHYTA AND EPIPHYTA.

- 44. Leptothrix buccalis. (Wedl. Robin.) English synonym, Alga of the mouth.
- 45. Oidium albicans. (Link.) English synonym, Thrush fungus. Habitat: Mouth in cases of thrush, and certain mucous and cutaneous surfaces.
- 46. Sarcina ventriculi. (Goodsir.) Habitat: Stomach.
- 47. Torula cerevisiæ. (Turpin.) Synonym, Cryptococcus cerevisiæ. (Kützing.) English synonym, Yeast-plant. Habitat: Stomach; bladder, &c.
 48. Chionyphe Carteri. Definition: A cotton fungus occurring in the disease called Mycetoma. Habitat: Deep tissues, and bones of the hands and feet.

- 49. Achorion Schönleinii. (Remak.) *Habitat*: Tinea favosa. Note.—To be returned amongst the parasitic diseases of the skin.
- 50. Puccinia favi. (Ardsten.) Habitat: Tinea favosa. Note.—To be returned amongst the parasitic

diseases of the skin.

51. Achorion Lebertii. (Robin.) Synonym, Trichophyton tonsurans. (Malmsten.) Habitat: Tinea tonsurans.

Note.—To be returned amongst the parasitic diseases of the skin.

52. Microsporon Audouini. (Gruby.) Habitat: Tinea decalvans.

Note.--- To be returned amongst the parasitic diseases of the skin.

53. Trichophyton sporuloides. (Von Walther.) Habitat: Tinea Polonica.

Note.—To be returned amongst the parasitic diseases of the skin.

54. Microsporon furfur. (Eichstädt.) Habitat: Tinea versicolor.

Note.-To be returned amongst the parasitic diseases of the skin.

55. Microsporon mentagrophytes. (Gruby.) Habitat: Follicles of hair in Sycosis or Mentagra.

Note.—To be returned amongst the parasitic diseases of the skin.

The foregoing list might be extended by the addition of various parasitic vegetations, which have been reported under the names of Algæ, Fungi, Mycoderms, Leptomiti, &c., but the characters or the existence of which are still the subject of enquiry.

235

DEFORMITATES INGENITÆ.

DEFORMITATES INGENITÆ EX RUDI EVOLUTIONE VEL INCREMENTO PARTIUM EXORTÆ.

CORPORIS UNIVERSI.

Caput aut nullum aut rude.

Calvaria curta.

Maxilla inferior aut nulla aut curta.

Defectio partium extremarum superiorum et inferiorum.

Defectio membrorum inferiorum.

Defectio membri inferioris alterutrius.

Manus pedesque scapularum et coxarum ossibus in serti.

Manuum pedumque digiti numero deficientes.

NERVORUM APPARATUS.

Defectio cerebri. Cerebrum rude vel minus absolutum. Medulla spinæ aut nulla aut inchoata. Nervorum cum centris suis imperfecta commissura.

SENSUUM SINGULARIUM APPARATUS.

Defectio oculorum. Oculi curti.

Palpebræ imperfectæ. Palpebrarum perpetua conjunctio (Symblepharon).

Defectio auris exterioris. Auricula adhærens. Foramen auris clausum.

r oranici auris ciausum

Auris interior curta.

Defectio nasi.

CONGENITAL MALFORMATIONS.

MALFORMATIONS RESULTING FROM INCOMPLETE DEVELOP MENT OR GROWTH OF PARTS.

OF THE BODY GENERALLY.

Head absent, or rudimentary. Cranium defective. Lower jaw absent or defective. Upper and lower extremities absent.

Lower extremities absent. One lower extremity absent. Hands and feet articulated to scapulæ and pelvis.

Fingers and toes deficient in number.

OF THE NERVOUS SYSTEM.

Brain absent. Brain rudimentary or incompletely developed. Spinal cord absent or imperfect. Continuity of nerves with nerve-centres incomplete.

OF THE ORGANS OF SPECIAL SENSE.

Eyes absent. Eyes imperfect. Eyelids incomplete. Eyelids remaining united. (Symblepharon.) External ear absent. Pinna adhexent. Meatus externus closed. Internal ear imperfect. Nose absent. Nasus curtus. Nasus proboscidi similior.

SANGUINIS APPARATUS.

Defectio cordis.

Cava cordis numero deficientia.

- a. Singulæ auriculæ cum singulis ventriculis,
- b. Binæ auriculæ cum singulis ventriculis.

Septa imperfecta.

a. Septum auricularum.

b. Septum ventriculorum.

Ostia obstructa vel imperfecta.

- a. Ostium dextrum auriculam inter ventriculumque.
- b. Ostium pulmonale.
- c. Ostium sinistrum auriculam inter ventriculumque.
- d. Ostium aorticum.

Foramen ovale præmature clausum.

Ductus arteriosus præmature clausus. Capita aortæ et arteriæ pulmonalis inter se transposita.

Aorta ascendens a sinistro ventriculo orsa, descendens a dextro per ductum arteriosum.

Caput aortæ descendentis coarctatum vel obliteratum. Foramen ovale a partu patens.

Ductus arteriosus a partu pervius.

Valvæ cordis imperfectæ.

Defectio pericardii.

RESPIRANDI APPARATUS.

Defectio pulmonum (alterutrius vel utriusque). Pulmonum lobi numero deficientes. Larynx et trachea aut nulla aut inchoata.

CONCOCTIONIS APPARATUS.

Œsophagus impervius. Intestina impervia vel deficientia in variis partibus. Anus impervius. Anus in alieno situ. Jecur præter naturam exiguum. Defectio vesiculæ fellis. Nose imperfect.

Nose resembling a proboscis.

OF THE VASCULAR SYSTEM.

Heart absent.

Cavities of heart deficient in number.

a. One auricle and one ventricle.

b. Two auricles and one ventricle. Septa incomplete.

a. Auricular.

b. Ventricular.

Orifices obstructed or imperfect.

a. Right auriculo-ventricular aperture.

b. Pulmonic aperture.

c. Left auriculo-ventricular aperture.

d. Aortic aperture.

Foramen ovale prematurely closed.

Ductus arteriosus prematurely closed.

Origins of aorta and pulmonary artery transferred.

Origin of ascending aorta from left ventricle and of

descending aorta from right ventricle, through the ductus arteriosus.

Commencement of descending aorta, contracted or obliterated.

Foramen ovale persistent.

Ductus arteriosus pervious.

Cardiac valves imperfect.

Pericardium absent.

OF THE RESPIRATORY SYSTEM.

Lung (one or both) absent. Pulmonary lobes deficient in number. Larynx and trachea absent or imperfect.

OF THE DIGESTIVE SYSTEM.

Œsophagus impervious.
Intestine impervious, or deficient in various regions.
Anus impervious.
Anus in unusual situations.
Liver preternaturally small.
Gall bladder absent.

239

Ductus jecinoris impervii. Urachus patens. Ductus Vitellinus patens.

URINÆ APPARATUS.

Defectio renum (alterutrius vel utriusque). Renes multifidi. Ureteres aut nulli aut impervii. Urachus perstans.

GENITALIUM VIRILIUM.

Coles pusillus, clitoridi similior. Præputium justo brevius—justo longius. Defectio testiculorum (alterutrius vel utriusque). Defectio partium exteriorum.

GENITALIUM MULIEBRIUM.

Defectio ovariorum (alterutrius vel utriusque). Defectio uteri. Defectio vaginæ. Vagina impervia. Vagina in sinum desinens. Defectio partium exteriorum.

DEFORMITATES INGENITÆ EX PARUM COËUNTIBUS AB UTROQUE LATERE PARTIBUS DIMIDIIS, QUÆ DEBUERANT CONJUNGI.

MEDIARUM REGIONUM A PRIORI PARTE.

Fissura faciei. Fissura iridis. Coloboma. Fissura labri.

a. Labrum leporinum simplex.

b. Labrum leporinum duplex.

Fissura palati

a. Palati duri.

b. Palati mollis.

Fissura nasi. Fissura nasi et buccarum. Fissura ossis pectoralis. Fissura septi transversi. Biliary ducts impervious. Urachus patent. Vitelline duct patent.

OF THE URINARY SYSTEM.

Kidney (one or both) absent. Kidney lobulated. Ureters absent or impervious. Urachus persistent.

OF THE MALE ORGANS OF GENERATION.

Penis diminutive, resembling clitoris. Prepuce abbreviated—elongated. Testicle (one or both) absent. External organs absent.

OF THE FEMALE ORGANS OF GENERATION.

Ovary (one or both) absent. Uterus absent. Vagina absent. Vagina impervious. Vagina a cul-de-sac. External organs absent.

MALFORMATIONS RESULTING FROM INCOMPLETE COALES-CENCE OF THE LATERAL HALVES OF PARTS WHICH SHOULD BECOME CONJOINED.

A .- ON THE ANTERIOR MEDIAN PLANE.

Fissure of the face.

,,	"	iris. Coloboma.
.,	"	lip.
		a. Single harelip.
		b. Double harelip.
;,	,,	palate.
		a. Hard palate.
		b. Soft palate.
,,	,,	nose. Naso-buccal fissure.
,,	,,	sternum.
,,	,,	diaphragm.
		R

Fissura abdominis.
Fissura commissuræ pectinis.
Fissura membranæ prioris vesicæ (posteriore dimidio foras everso).
Fissura epispadica itineris urinæ.
Fissura hypospadica itineris urinæ.
Fissura scroti.

MEDIARUM REGIONUM A TERGO.

Fissura calvariæ. Fissura vertebrarum in spina. Spina bifida.

a. Ex toto.

b. Ex parte.

1. Cervicis.

2. Lumborum.

3. Sacri.

Fissura medullæ in spina.

DEFORMITATES INGENITÆ EX COËUNTIBUS AB UTROQUE LATERE DIMIDIIS PARTIBUS, QUÆ DEBUERANT IN PERPETUUM DISSOCIARI.

Membra inferiora commissa. Fœtus syreniformis. Digiti cohærentes. Unoculus. Cyclops. Renes in unum conjuncti.

DEFORMITATES INGENITÆ EX LATIUS PATENTE COMMIS-SURA DIMIDIARUM A LATERIBUS PARTIUM (DUPLICATA OMNIA REPRÆSENTANTES).

Uterus duplex. Vagina duplex.

> DEFORMITATES INGENITÆ EX REPETITIS IN DUPLUM PARTIBUS SINGULORUM FŒTUUM.

Superantes numero digiti. Superantia numero cava cordis. Superantes numero valvæ cordis. Fissure of the abdominal walls.

" pubic symphysis.

", ", anterior wall of the urinary bladder (with extroversion of the posterior half).

Epispadic fissure of the urethra. Hypospadic fissure of the urethra. Fissure of the scrotum.

B .- ON THE POSTERIOR MEDIAN PLANE.

Fissure of the skull.

...

", ", spinal column. Spina bifida.

a. Complete.

b. Partial.

1. Cervical region.

2. Lumbar "

3. Sacral .,

Fissure of the Spinal cord.

MALFORMATION RESULTING FROM COALESCENCE OF THE LATERAL HALVES OF PARTS WHICH SHOULD REMAIN DISTINCT.

> Lower extremities conjoined. Syreniform Fœtus. Fingers or toes conjoined. Monoculus. Cyclops. Double kidney.

MALFORMATIONS RESULTING FROM THE EXTENSION OF A COMMISSURE BETWEEN THE LATERAL HALVES OF PARTS (CAUSING APPARENT DUPLICATION).

> Double uterus. Double vagina.

MALFORMATIONS RESULTING FROM REPETITION OR DU-PLICATION OF PARTS IN A SINGLE FOETUS.

Supernumerary fingers and toes.

,,	cavities of the heart.
"	valves of the heart.

DEFORMITATES EX COHÆRENTIBUS INTER SE BINIS FŒTI-BUS, SIVE EX TOTO SIVE EX PARTE.

Fœtus, plus minus absolutus, alio in fœtu inclusus.

Fœtus, plus minus absolutus, tumorem repræsentans cute obductum.

Fœtus duplex.

- a. Altera pars integra. Altera appendix tantummodob. Utraque pars plus minus integra.
 - 1. Partes mediæ continentes. Superiora et inferiora discreta.
 - 2. Superiora continentia. Inferiora discreta.
 - 3. Inferiora continentia. Superiora discreta.

MUTATIO LOCI ET POSITURA INUSITATA IN FŒTU INGENITA.

Viscera inter se transposita. Hernia sive ectopia cerebri. Hernia sive ectopia cordis. Hernia sive ectopia pulmonum. Hernia sive ectopia intestinorum.

Varietates:

Per septum transversum. *Idem valet* Hernia diaphragmatica. Per abdomen. *Idem valet* Hernia abdominalis.

Per umbilicum. *Idem valet* Hernia umbilicaris.

Membrana vesicæ posterior foras extrusa. Testiculus in ventre retentus.

" in foramine inguinali.

MOREI A PARTU IPSO VEL POST PARTUM APPARENTES.

Partus intempestivus. Partus intus emortuus—Asphyxia. Pulmonis imperfecta explicatio. Morbus regius. Amentia. Infantia linguæ vel mutorum surditas. Suffusio ingenita. Cephalæmatoma. Syphilis. MALFORMATIONS RESULTING FROM THE COALESCENCE OF TWO FŒTUSES, OR OF THEIR PARTS.

- Fœtus, more or less perfect, contained within another foetus.
- Fœtus, more or less perfect, constituting a tumour covered by integument.

Double fœtus.

- a. One perfect. The other an appendage.
- b. Both more or less perfect.
 - 1. The middle parts united. The upper and lower distinct.
 - 2. The upper parts united. The lower distinct.
 - 3. The lower parts united. The upper distinct.

CONGENITAL DISPLACEMENTS AND UNUSUAL POSITIONS OF PARTS OF THE FEETUS.

Transposition of viscera.

Hernia or ectopia of the brain.

heart. ., ,, lungs. ,, intestines. ,, 22

Varieties :

,,

Through the diaphragm. Synonym, Diaphragmatic hernia.

Through the abdominal walls. Synonym, Abdominal hernia.

Through the umbilicus. Synonym, Umbilical hernia.

Extroversion of the posterior wall of the bladder.

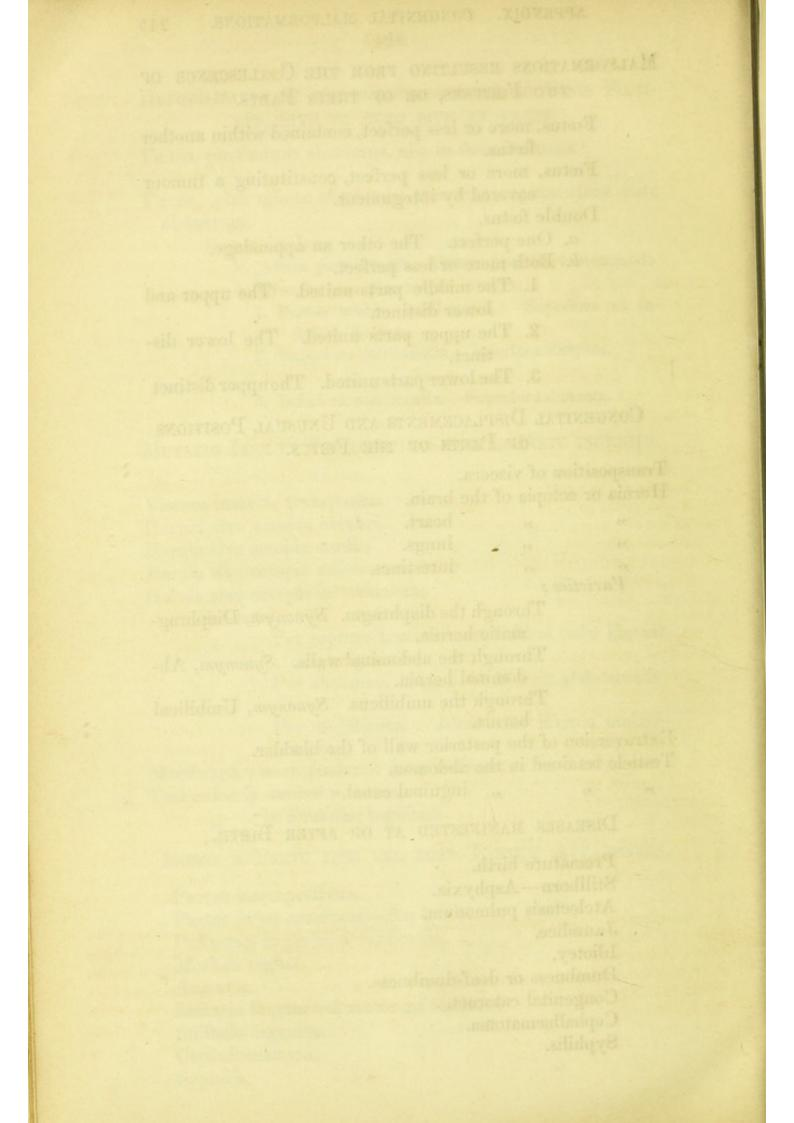
Testicle retained in the abdomen.

" inguinal canal. ,,

DISEASES MANIFESTED AT OR AFTER BIRTH.

Premature birth. Stillborn-Asphyxia. Atelectasis pulmonum. Jaundice. Idiotcy. Dumbness or deaf-dumbness. Congenital cataract. Cephalhæmatoma. Syphilis.

245



INDEX.

ABD	ABS
Abdomen, Contusion of, 201	Abscess of the bones, Chronic, 151
with rupture of muscles, 201	— — brain, 33
of viscera, 201	- breast, female, 147
- Wound of, with protrusion of uninjured	broad ligament, 127
viscera, 201	bronchial glands, (69) 79
of wounded viscera, 201	- Bursal, 161
with wound of unprotruded vis-	- of the cellular tissue, 161
cera, 201	cheek, 81
- Non-malignant tumours of, see	— — epididymis, 119
of the peritoneum, Note, 109.	- Fæcal, 97
- Injuries of the, 201	- of the female breast, (145), 147
- Injuries of the vessels of the, 203	— — Fallopian tube, 127
- Wound of the parietes of the, 201	heart, muscular structure, of, Note, 59
- Wound of viscera without wound of the	- Iliac and pelvic, following parturition,
parietes of the, 203	145
Abdominal fistula from injury, and artificial	- of the intestine, in the subperitoneal
anus, 203	tissue, 97
Abdominal Hernia, see Hernia or Ectopia	— — joints, 153
through abdominal walls, Malformation,	— — kidney, 111
(245), 99, 101	— — lacrymal apparatus, 49
Abdominal paracentesis, operation, 229	— — larynx, 73
- section, Exploratory operation, 225	liver, 105
- walls, Fissure of, Malformation, 243	- Lacunar, 117
Abnormal development of the alveoli, 89	— Lumbar, 157
— — — cementum, 89	- of the lung, 75
— — — dental tissue, 87	— — external meatus, 53
— — — dentine, 89	— — mediastinum, 79
— — — enamel, 89	- in the Meibomian glands, 49
Abortion, 137	- of the mesenteric glands, 109
Abortus, 136	— of muscles, 157
Abrasion of the (cervix of the) uterus, 127	- in the orbit, 51
Abscess of the anus, 103	- of the ovary, 125
— — antrum, 83	— — pancreas, 107

EXPLANATIONS .- The names for common use are printed in Egyptian type, Latin names proper in ROMAN SMALL CAPITALS, and Synonyms, which are not to be employed in the registration of diseases, in Italics. The figures refer to the page where the disease is to be met with; the figures without brackets indicating where the disease should be registered; and the figures within brackets where the disease is entered for the sake of classification only, and not for registration.

ABS Abscess of the penis, 121 Abscess, Periosteal, Acute, see Diffuse periostitis, 151 Abscess of the pharynx, 93 - - prostate gland, 117 - Psoas, 157 - of the rectum, 103 ------ salivary glands, 95 --- septum of the nose, 55 --- spermatic cord, 119 ---- spine, 157 ----- spleen, 107 - Thecal, (159), 171 - of the tongue, 91 - Urinary, of the male urethra, 119 - of the uterus, 127 — — vagina, 129 — — vulva, 131 — — — from gonorrhœa, 119 — Pyæmic, of the heart, (59), 11 — — of joints, (153), 11 - and inflammation of the liver, (105), 11 ____ of the lung, (75), 11 ____ of the spleen, (107) 11 Abscessus Antri, 82 - ARTICULORUM, 152 - BUCCARUM, 80 - BYRSÆ, 160 - CEREBRI, 32 - COLIS, 120 - EPIDIDYMIDIS, 118 - FORAMINIS AURIS, 52 - FUNICULI SEMINALIS, 118 - GLANDULÆ PROSTATÆ, 116 - GLANDULARUM BRONCHIALIUM, (68), 78 - - MEIBOMIANARUM, 48 ----- MESENTERII, 108 - - SALIVOSARUM, 94 - ILIORUM ET PELVIS POST PARTUM, 144 - INTESTINI RECTI ET ANI, 102 - INTESTINORUM STERCOROSUS, 96 - INTESTINORUM SUB PERITONÆO ORTUS, 96

ACI Abscessus jecinoris, 104 - LACRYMARUM APPARATUS, 48 - LACUNARUM, 116 - LARYNGIS, 72 - LIENIS, 106 - LIGAMENTI LATI, 126 - LINGUÆ, 90 - MAMMÆ FŒMINEÆ, (144), 146 - MEDIASTINI, 78 - MEMBRANÆ CELLULOSÆ, 160 - MUSCULORUM, 156 - MUSCULORUM CORDIS, 58 - ORBITÆ, 50 - OSSIUM LONGUS, 150 --- OVARII, 124 Abscessus periostei acutus, vide PERIOSTITIS DIFFUSA, 150 Abscessus pancreatis, 106 - PHARYNGIS, 92 - PSOADICI LUMBARES ALIIQUE, 156 - PULMONIS, 74 - PYÆMICUS ARTICULORUM, (152), 10 --- RENUM, 110 - SEPTI NASI, 54 - TESTICULI, 122 - THECARUM, (158), 170 - TUBI FALLOPIANI, 126 - URINALIS, 118 - UTERI, 126 - VAGINÆ, 128 - VULVÆ, 130 - VULVÆ, GONORRHOICUS, 118 Absent menstruation, see Amenorrhœa, 133 Absorbent system, Cancer of, (69), 19 - Diseases of, 67 — — Foreign bodies and concretions of, (67), 213 Achorion Lebertii, Parasite (235), 173

Achorion Schönleinii, Parasite (235), 173 Acid, Carbonic, Poison, 185

- Hydrochloric, Poison, 179

- Nitric, Poison, 179
- Nitrous, vapour, Poison, 185
- Oxalic, Poison, 179

EXPLANATIONS.—The names for common use are printed in Egyptian type, Latin names proper in ROMAN SMALL CAPITALS, and Synonyms, which are not to be employed in the registration of diseases, in *Italics*. The figures refer to the page where the disease is to be met with; the figures without brackets indicating where the disease should be registered; and the figures within brackets where the disease is entered for the sake of classification only, and not for registration.

ACI Acid, Phosphorous, Poison, 179 - Prussic, Poison, 181 - Sulphuric, Poison, 179 - Tartaric, Poison, 179 ACIDA, Venena, 178 Acids, Poisons, 179 ACIDI NITROSI VAPOR, Venenum, 184 ACIDUM CARBONICUM, Venenum, 184 - HYDROCHLORICUM, Venenum, 178 - HYDROCYANICUM, Venenum, 180 - NITRICUM, Venenum, 178 - OXALICUM, Venenum, 178 - PHOSPHOROSUM, Venenum, 178 - SULPHURICUM, Venenum, 178 - TARTARICUM, Venenum, 178 Acne, 169 Aconite, Poison, 181 Aconitia, Poison, 183 Acrodynia, 165 ACUPRESSURA, Opus Chirurgicum, 216 Acupressure, Operation, 217 Acute albuminuria, see Acute Bright's disease, 111 Acute atrophy of liver, 105 Acute Bright's disease, 111 - bronchitis, 75 - chorea, 39 - cystitis, 113 - dementia, 41 Acute desquamative nephritis, see Acute Bright's disease, 111 Acute gout, 13 Acute hydrocephalus, see Tubercular meningitis, (33), 25 Acute inflammation of the female breast, 147 ---- prostate gland, 117 - - - thyroid gland, 69 - laryngitis, 73 - mania, 41 - miliary tuberculosis of lung, (77), 25 - necrosis, 151 - orchitis, 123 Acute periosteal abscess, see Diffuse periostitis, 151 Acute pneumonic phthisis, 77 Acute renal dropsy, see Acute Bright's disease, 111 Acute Rheumatism, 11 - synovitis, 153 Addison's disease, (169), 71 Adenocele, see Glandular tumour, (21)

ALV

Adenoid tumour of breast, see Chronic mammary tumour of, 149 ADHÆRENTIA IN PLEURA, 78 Adherent pericardium, 57 Adhesion of the jaws by cicatrix, 83 Adhesions of the peritoneum, 109 - pleura, 79 - - soft palate, 93 _____ tendons, 159 ÆTHERIS VAPOR, Venenum, (184), 180 ÆTHUSA CYNAPIUM, Venenum, 182 Affections connected with parturition, 189 - - pregnancy, 133 - consequent on parturition, 143 - General, of the eye, 47 AFFECTUS MENTIS, 40 - NERVORUM ORBITÆ, 50 - OCULI UNIVERSI, 46 Age, 01d, Note, 177 Ague, 7 - Brow, (7), 41 Ague cake, see Congestion of spleen, 107 Ague, Double quartan, 7 - Double tertian, 7 - Irregular, 7 - Quartan, 7 - Quotidian, 7 - Tertian, 7 Air-passages, Foreign bodies in, 197 - - Asphyxia from plugging of, 189 Albinism of choroid and retina, 47 Albinismus, 169 ALBITUDO, 168 ALBITUDO CHOROIDIS ET RETINÆ, 46 Albugo, vide CORNEA OPACA, 44 Albuminuria, see Bright's disease, 111 Albuminuria, Acute, see Acute Bright's disease, 111 Albuminuria, Chronic, see Chronic Bright's disease, 111 Albuminuria from pregnancy, 137 ALCALIA CAUSTICA, Venena, 178 Alcohol, Poison, 181 Aleppo Evil, 173 Algæ, Parasites, 235 Algæ of the mouth, Parasites, (235), 81 Alkalies, Caustic, Poisons, 179 Alkaline Salts, Poisons, 179 Alopecia arcata, see Tinea decalvans, 173 Alteration of dimension, (31) Alveolar cancer, see Colloid, 19

ALV Alveolar, gelatinous and colloid tumour of ovary, see Complex cystic tumour of, 125 Alveolar portions of the jaw, abnormal development of the, 89 Alveoli, Absorption of, 85 - Caries of, 85 - Dentigerous cyst of, 85 - Diseases of, 85 - Exostosis of, 85 - Fracture of, 89 - Hæmorrhage from injury of the, 89 - Mechanical injuries of, 89 - Mercurial inflammation of, (177), 85 - Necrosis of, 85 Phosphoric inflammation and necrosis of, (179), 87ALVUS ADSTRICTA, 100 - SOLUTA, 100 Amaurosis, 47 AMBUSTA, 188 - IN CUTE, (172), 188 - - EX FRIGORE, 170 - IN LARYNGE, (196), 188 - - OCULO, 194 Amenorrhœa and its varieties, 133 AMENTIA (INGENITA), (244), 40 Ammonia, Poison, 179 - Gaseous poison, 185 AMPLIFICATIO GLANDULARUM LONGA, 65 ------ BRONCHIALIUM, (68), 78 - SIMPLEX JECINORIS, 104 AMPUTATIO DEFORMITATIS CAUSA, 222 - EXPEDITA, 220 - -- AD SINUM COXÆ, 220 - - ARTICULI TALARIS, 220 ----- BRACHII, 220 - - CAPITIS HUMERI, 220 ---- CRURIS, 220 - - DIGITORUM MANUS, 220 - - DIGITORUM PEDIS, 220 - - FEMORIS, 220 - - MANUS, 220

ANE

AMPUTATIO EXPEDITA MANUS A CARPI AETICULO, 220 ------ DIGITORUM, 220 - - - PARTIUM SINGULARUM, 220 - - OSSIS SCAPULARUM ET HUMERI, 220 - - OSSIUM METATARSI, 220 - - PEDIS TRANSVERSI, 220 - MORBI CAUSA, 222 - PROROGATA, 222 Amputation for deformity, 223 ----- disease, 223 - Primary, 221 ---- of the ankle joint, 221 ----- arm, 221 - - across the foot, 221 - - of the fingers, 221 ----- forearm, 221 - - of parts of the hand, 221 - - of the hand at the wrist joint, 221 ------ knee joint, 221 ----- leg, 221 ---- metatarsal bones, 221 - - scapula and arm, 221 ----- shoulder joint, 221 _____ thigh, 221 ----- toes, 221 Amputation, Secondary, 223 Amputations, 221 AMYGDALE AMARE OLEUM, Venenum, 180 Amyloid disease, see Lardaceous disease, (31) - - of the kidney, see Lardaceous kidney, 111 ---- liver, see Lardaceous liver, 105 ------ spleen, see Lardaceous spleen, 107 Anæmia, 27 Anæsthæsia, 41 ANASARCA, 26 Anchylostomum duodenale, see Sclerostoma duodenale, Parasite, (233), 101 Aneurism, Note, 63 - by anastomosis, 65 - Arterio-venous, 63

EXPLANATIONS.—The names for common use are printed in Egyptian type, Latin names proper in ROMAN SMALL CAPITALS, and Synonyms, which are not to be employed in the registration of diseases, in *Italics*. The figures refer to the page where the disease is to be met with; the figures without brackets indicating where the disease should be registered; and the figures within brackets where the disease is entered for the sake of classification only, and not for registration.

ANE Aneurism of the cerebral arteries, 35 - Cirsoid, 65 - Diffused, Explanation, 63 Ancurism, Dissecting, see Arteries, Partial rupture of, 63 Aneurism, Fusiform, 63 - of the heart, 61 ---- Acute, 61 - Operations on (For their sub-division see Operations on Aneurisms), 217 - Orbital, (51), 63 - Saccular, 63 - Traumatic, 63 - of the valves of the heart, 59 - Varicose, 65 - - Spontaneous, 65 ----- Traumatic, 65 Aneurismal cyst, (23) - varix, 63 - - Spontaneous, 63 - - Traumatic, 63 ANEURYSMA, 62 - ACUTUM CORDIS, 60 - ARTERIAM INTER VENAMQUE, 62 - ARTERIARUM CEREBRI, 34 - CIRSOIDES, 64 - CORDIS, 60 ----- ACUTUM, 60 - DIFFUSUM, 62 Aneurysma dissecans vide DIRUFTA EX PARTE ARTERIA, 62 ANEURYSMA EX ANASTOMOSI, 64 - EX VULNERE, 62 - FUSIFORME, 62 - ORBITÆ, (50), 62 - SACCULATUM, 62 - VALVARUM CORDIS, 58 - VARICOSUM, 62 Angina pectoris, 61 ANGINA PUTRIS, 90 - TRACHEALIS, 70 Angular deformity of the spine, 157 Ankle joint, Amputation at, 221 Ankle, Dislocation of the foot at the, 211 Ankyloblepharon, Operation for, 215 Ankylosis, 153 - Deformity from, 153 - of spine, 157 ANKYLOSIS SPINÆ, 156 Ani, Pruritus, 103

APH

Ani, Spasm of sphincter, 103 - Incision of sphincter, Operation, 227 Anidrosis, 173 Animals having infectious disease, Wounds poisoned by, 187 Animal matter, Wounds poisoned by dead, 187 Animal poisons, 185 Anterior chamber of the eye, Parasitic disease in the, 45 Anterior curvature of the spine, 157 Anthomyia canicularis, (234), 101 Anthrax, see Carbuncle, (161), 171 Anteflexion of the uterus, 129 Anteversion of the uterus, 129 Antimony, 177 ANTIMONIUM, 176 Antrum, Abscess of, 83 - Diseases of, 83 - Foreign bodies in, (83), 193 Anus, Abscess of, 103 Anus, Artificial, see Fæcal fistula, 99 Anus, Cancer of, (103), 19 - Condyloma of, 103 - Diseases of, 101 - Fissure of, 103 - impervious, Malformation, (239), 103 - in unusual position, Malform., (239), 103 - Injuries of, (103), 203 - Malformations of, (239), 103 --- Neuralgia of, 103 - Prolapsus of, 103 - Stricture of, 103 - Ulceration of, 101 - Wound of, 203 ANUS IMPERVIUS, (238), 102 - IN ALIENO SITU, (238), 102 AORTA ASCENDENS A SINISTRO VENTRICULO, DESCENDENS A DEXTRO ORSA, (238), 60 Aorta, Commencement of descending, contracted or obliterated, Malform., (239), 65 Aorta and pulmonary artery, Origins of, transferred, Malformation, (239), 61 Aorta, Origin of ascending, from left ventricle, and of descending aorta from right ventricle, Malformation, (239), 61 AORTÆ DESCENDENTIS CAPUT COARCTATUM VEL OCCLUSUM, (238), 64 Aortic valve-disease, 57 Aphonia, 73 Aphtha, see Thrush, 81

APH Aphthæ, Parasitic, see Parasitic thrush, 81 APHTHÆ PARASITICÆ, 80 Apnæa, see Asphyxia, (71), 189 APOPLEXIA, 32 - CHOROIDEA, 46 - EX CONGESTIONE, 32 - - HEMORRHAGIA, 32 Apoplexia pulmonalis, vide HEMORRHAGIA P., 76 - spinalis, vide H.EMORRHAGIA S., 36 Apoplexy, 33 - Choroidal, 47 - Congestive, 33 - Hæmorrhagic, 33 Apoplexy, Pulmonary, see Pulmonary extravasation, 77 Apoplexy, Spinal, see Spinal hæmorrhage, 37 Appetite, Depraved, during pregnancy, 135 Arachnoid, Inflammation of, 33 ARCUS PALMARIS CONTRACTUS, 158 Arcus senilis, 45 ARGENTUM, Venenum, 178 Arm, Amputation of, Operation, 221 Arrangement of Local Diseases, Notes, 29 Arrows, Poisoned, 187 Arsenic, Poison, 177 ARSENICUM, Venenum, 176 ARTERIÆ COARCTATÆ ET OBLITERATÆ, 62 - OCCLUSE, 62 - - EX COMPRESSU, 62 - - - IMPACTIS COAGULIS, 62 Arterial varix, see Cirsoid aneurism, 65 Arteries, Aneurism of, 63 _ Atheroma of, see Fatty degeneration of, 61 - Calcareous disease of, 61 - Cerebral, Diseases of the, 35 - Constriction, Temporary, of, Operation, 217 - Contusion of, (65), 193-209 - Dilatation of, 63 - Diseases of, 61 - Embolism of, 63 - Fatty degeneration of, 61 - Injuries of, (65), 193-209

- Laceration of, (65), 193-209

ASP

Arteries, Laceration of the inner coat of, (65), 193-209 ---- outer coat of, (65), 193-209 - Ligature of, Operation, 217 - Malformations of, (239), 65 - Narrowing and obliteration of, 63 - Occlusion of, 63 - Operations on the (For their sub-division, see Operations on the Arteries), 217 Arteries, Ossification of, see Calcareous disease of, 61 Arteries, Partial rupture of, 63 - Rupture of, 63 - - from disease of artery, 63 - - - external to artery, 63 - Thrombosis of, 63 - Wound of, (65), 193-209 Arterio-venous aneurism, 63 Arteritis, 61 Arthritic iritis, 45 Arthritis rheumatica longa, vide OSTOARTHRITIS LONGA, 12 ARTICULI PERFORATI, 154 Artificial anus, see Fæcal fistula, 99 Artificial anus from injury, 203 - pupil, Operation, 215 - respiration, Operation, 231 Ascaris, Parasite, (232), 101 Ascites, 109 - from pregnancy, 135 Asiatic cholera, see Malignant cholera, 7 Asphyxia, (71, 245), 189 - from crushing, 189 ---- drowning, 189 ----- gaseous poisons, (189), 185 ----- hanging, 189 - - overlying, 189 - - plugging of air-passages, 189 - - strangling, 189 ASPHYXIA DEMERSORUM, 188 - EX COMPRESSU, 188 - -- CORPORE SUPERINCUBANTE, 188 - -- OBTURATIS SPIRITUS ITINERIBUS, 188

EXPLANATIONS.—The names for common use are printed in Egyptian type, Latin names proper in ROMAN SMALL CAPITALS, and Synonyms, which are not to be employed in the registration of diseases, in *Italics*. The figures refer to the page where the disease is to be met with; the figures without brackets indicating where the disease should be registered; and the figures within brackets where the disease is entered for the sake of classification only, and not for registration. (253)

ASP

ASPHYXIA EX SUSPENDIO, 188 — — VAPORIBUS PESTIFERIS, 188 - STRANGULATORUM, 188 Asthma, 75 - Grinders', 77 - Hay, 71 - Miners', 77 ASTHMA CULTRARIORUM, 76 - EX FENISICIO, 70 - METALLARIORUM, 76 Astigmatism, 49 ASTIGMATISMUS, 48 Astragalus, Dislocation of, 211 Asturian rose, 165 ATAXIA MOTUS, 36 Ataxy, Locomotor, 37 Atelectasis, 77 Atheroma, see Fatty and calcareous degeneration, (31) Atheroma arteriarum, vide DEGENERATIO ADI-FOSA A., 60 Atheroma arteriarum cerebri, vide DEGENERATIO ADIPOSA A. C., 34 Atheroma of arteries, see Fatty degeneration of, 61 Atheroma of the cerebral arteries, see Fatty degeneration of, 35 Atheroma of the valves of the heart, see Fatty degeneration of, 59 Atony of the uterus during parturition, 139 ATROPHIA, (30) - ACUTA JECINORIS, 104 - CEREBRI, 32 - CORDIS, 58 - CUTIS, 170 - GLANDULÆ PROSTATÆ, 116 - GLANDULARUM, 66 - INGRAVESCENS MUSCULORUM, (36), 156 - LINEARIS CUTIS, 170 - MAMMÆ FŒMINEÆ, 146 - MUSCULORUM, 156 --- NERVORUM, 36 - OSSIUM, 150 - OVARII, 124 - RENUM, 112 - SPINALIS, 36 - TESTICULI, 122 --- UNGUIUM, 170 - UTERI, 128 Atrophic softening of the brain, ses White softening of, 35

BLA Atrophy, (31) - of bones, 151 — — brain, 33 - breast, female, 147 - - glands, 67 ---- gums, 85 ----- heart, 59 - - kidney, 113 - - liver, Acute, 105 - - muscles, 157 Progressive muscular, (37), 157 - of the nails, 171 - - nerves, 37 --- ovary, 125 - - prostate gland, 117 - - spinal cord, 37 ---- skin, 171 ------ Linear, 171 ---- testicle, 123 - - uterus, 129 Auricle of the ear, Cancers of the, (53), 19 ---- Cutaneous affections of the, (53) ---- Diseases of the, 51 - - Gouty deposits in the, 51 ---- Injuries of the, (53), 193 ----- Malformations of the, (237), 53 ----- Non-malignant tumours of the, 53

AURIS INTERIOR CURTA, 236

Back, Contusion of, 201 - Sprain of, 201 - Wound of, 201 Balanitis, 117 Balls, Removal of, Operation, 223 Barbadoes leg, see Elephantiasis Arabum, 171 Belladonna, Poison, 181 Beri Beri, 27 Beriberia, 26 Bilharzia hæmatobia, Parasite, (233), 67, 105 Biliary ducts, impervious, 241 Biliary fistula, 107 Birth, Premature, (147, 245), 177 Bismuth, Poison, 179 BISMUTHUM, Venenum, 178 Bitter Almonds, oil of, Poison, 181 Black Hellebore, Poison, 181 Bladder, Blood calculus of, 115 - Calculus of, 115 - Cancer of, (115), 19 Bladder, Catarrh of, see Cystitis, 113

BLA

Bladder, diseases of, 113 - Distention of, 115 - Extroversion of the posterior wall of, Malformation, (245), 115 - Fibrous tumour of, 115 - Foreign bodies in, (205), 115 - Hæmaturia of, (Vesical), 115 - Hernia of, 115 - Hypertrophy of, 115 153 - Injuries of, 203 - Inversion of, 115 - Irritability of, 117 - Malformations of, (243, 245), 115 - Neuralgia of, 117 - Paralysis of, 117 - Parasitic disease of, 115 - Rupture of, from distention, 115 221 - Rupture of, from injury, without wound, 203 - Rupture of, from injury, with fracture, Note, 205 - Sacculated, 115 - Sloughing of, 115 - - consequent on parturition, 145 - Spasm of, 117 - Suppuration of, 115 - Ulceration of, 113 - Wound of, 203 Villous tumour of, 115 Blepharospasmus, 51 Blood calculus of the bladder, 115 Blood, Extravasation of, (29) Blood vessels, Diseases of, Note, 61 - Injuries of, Note, 193-209 Blue gum, from lead, (87), 177 Boil, 171 Boil, Delhi, 173 Bone, Abscess, Chronic, of, 151 - Atrophy of, 151 -- Cancer of, (153), 19 - Caries of, 151 - Cartilaginous tumour of, 153 - Cyst of, 153 Degeneration of articular surfaces of, 155

BRA

Bone, Diseases of, Note, 151 - Excision of, Note, 221 - - from the head, 221 ---- by trephining, 221 - - lower Extremity, 221 ---- upper Extremity, 221 Bone, Exostosis of, see Osseous tumour of, (21), - - Diffused, see Diffused osseous tumour of, (21), 153 Bone, Fibro cystic tumour of, 153 - Fibrous tumour of, 153 - Fractures of, 191-211 - fracture of, Spontaneous, Note, 151 - fracture of, Operation for ununited, - Hypertrophy of, 151 — Ivory tumour of, (21), 153 Malformations of, (237, 243), 153 - Myeloid tumour of, 153 - Necrosis of, 151 - - Acute, 151 - Non-malignant tumours of, 153 - Operations on, 221 - Osseous tumour of, (21), 153 ---- Cancellated, (21), 153 ---- Diffused, (21), 153 ---- Ivory, (21), 153 - Parasitic disease of, 153 - Refracture of, Operation, 221 - Rickets of, (153), 25 - Scrofulous disease of, (153), 25 - Syphilitic disease of, (153), 15 Bothriocephalus, (233), 101 BOTULI, Venenum, 184 Bow-leg, 155 Brain, Abscess of, 33 - absent, Malformation, (237), 35 - Aneurism of the arteries of the, 35 - Atrophy of, Definition, 33 - Cancer of, (35), 19 - Concussion of, 191 - Diseases of, 33

EXPLANATIONS .- The names for common use are printed in Egyptian type, Latin names proper in ROMAN SMALL CAPITALS, and Synonyms, which are not to be employed in the registration of diseases, in *Italics*. The figures refer to the page where the disease is to be met with; the figures without brackets indicating where the disease should be registered; and the figures within brackets where the disease is entered for the sake of classification only, and not for registration.

BRA

Brain, Diseases of the arteries of the, 35 - Ectopia of, Malformation, (245), 35 - Embolism of the arteries of the, S5 - Fibrous tumour of, 35 - Hernia of, Malformation, (245), 35 -Hypertrophy of, 33 - Impaction of coagula in the arteries of the, 35 - Inflammation of, Definition, 33 - Laceration of, without fracture, 193 — Malformations of, (237, 245), 35 - Osseous tumour of, 35 - Parasitic disease of, 35 - rudimentary, Malformation, (237), 35 Brain, Softening of, Atrophic, see White S. of, 35 Brain, softening of, red, 33 ----- white, Note, 35 ---- yellow, 33 - Syphilitic disease of, (35), 15 - Thrombosis of the arteries of the, 35 - Tubercular deposit in, (35), 25 Bread, Mouldy, Poison, 185 Breast, Female, Abscess of, 147 ----- from parturition, (145), 147 Breast, Female, Adenoid tumour of, see Chronic mammary tumour of, 149 Breast, Female, Atrophy of, 147 - - Cartilaginous tumour of, 149 - - Cancer of, (147), 19 --- Colloid of, (149), 19 --- Complex cystic tumour of, 149 ---- Cyst of, 149 Breast, Female, Cysto-sarcoma of, see Complex cystic tumour of, 149 Breast, Female, Diseases of, 147 Breast, Female, Enchondroma of, see Cartilaginous tumour of, 149 Breast, Female, Epithelial cancer of, (149), 19 -- - Fatty tumour of, 149 - - Fibro-plastic tumour of, 149 — — Fibrous tumour of, 149 - - Hyperæsthesia of, 149 - Hypertrophy of, 147 ----- Inflammation of, 147 --- -- following parturition (145), 147 — — Medullary cancer of, (147), 19 Ereast, Female, Neuralgia of, see Mastodynia, 149 Breast, Female, Non-malignant tumours, 149 - - Osseous tumour of, 149

BUR

Breast, Female, Painful subcutaneous tumour of. see Fibrous tumour of, 149 Breast, Female, Parasitic disease of, 149 --- Scirrhus of, (147), 19 — — Sinus of, 147 - - Vascular tumour of, 149 Bright's disease, Definition, 111 - - Acute, 111 ---- Chronic, 111 Broad ligament of the uterus, Abscess of, 127 ---- Cyst of, 127 ---- Diseases of, 127 — — — Inflammation of, 127 Bronchi, Cancer of, (75), 19 - Contraction of, 75 - Dilatation of, 75 - Diseases of, 73 - Foreign bodies in, (75), 197 - Malformations of, (239), 75 - Non-malignant tumours of, 75 - Parasitic disease of, 75 - Tubercle of, (75), 25 - Ulcer of, 75 Bronchial catarrh, 73 Bronchial gland, Abscess of, (69), 79 --- Cancer of, (69, 79), 19 ---- Diseases of, (69), 79 — — Enlargement of, (69), 79 - - Inflammation of, (69), 79 - - Non-malignant tumours of, (69), 79 — — Tubercle of, (69, 79), 25 Bronchial tubes, Casts of, 75 Bronchitis, 75 - Acute, 75 - Chronic, 75 BRONCHOCELE, 68 Bronchocele, Exophthalmic, Definition (51), 69 BRONCHOCELE EXOPHTHALMICA, (50), 68 - PULSANS, 68 Bronchocele, Pulsating, 69 Bronzed Skin, see Addison's disease, (169), 71 Brow ague, (7), 41 Brucia, Poison, 183 Bubo, Gonorrheal, 117 - Indurated syphilitic, (69), 13 - Suppurating syphilitic, (69), 15 Bunion, (171), 161 Burn and scald of the larynx, (197). 189 Burns and scalds, Note, (173), 189 - - of the eye, 195

BUR

Bursa patellæ, enlarged, 161 Bursæ enlarged, 161 **Bursal abscess**, 161 Bursal cyst, see Synovial cyst, (23) Bursal tumour, Definition, 161 Bursting of lymphatics, 69 BYRSÆ PATELLÆ AMPLIFICATIO, 160 BYRSARUM ALIARUM AMPLIFICATIO, 160 Cæsarean section, 227 - - for the removal of fætal remains, 227 Calabar bean, Poison, 183 Calcareous degeneration, (31) - - of the arteries, 61 - - - cerebral arteries, 35 - - valves of the heart, 59 Calcification of the dental periosteum, 85 Calculi of the pancreas, 107 - - prostate gland, 117 - Removal of, 223 — — biliary, 223 - - salivary, 223 - - by lithotomy, 225 ____ lithotrity, 225 ---- extraction of fragments, 225 --- -- dilatation of the female urethra, 225 CALCULI FELLEI, 106 - GLANDULÆ PROSTATÆ, 116 - PANCREATIS, 106 Calculus and concretions, 31 Calculus of the bladder, 115 - - Blood, 115 — — Carbonate of lime, 115 - - Cystic oxide, 115 - - Fibrinous, 115 - - Oxalate of lime, 115 - - Phosphate of lime, 115 - - Triple phosphate, 115 - Urate of Ammonia, 115 - - Uric acid, 115 - - Uric oxide, 115 ----- Urostealith, 115

CAN

Calculus of the bladder, Xanthic oxide, see Uric oxide, C. of, 115 Calculus impacted, of the urethra, 119 - of the kidney, 113 - Salivary, 95 - in the ureter, 113 CALCULUS ET CONCRETA, (30) CALCULUS INHÆRENS ITINERI URINÆ VIRILI, 118 - RENUM, 112 - SALIVOSUS, 94 - VESICÆ, 114 - - ACIDUM URICUM, 114 - - AMMONIÆ URAS, 114 - - CALCIS CARBONAS, 114 — — — PHOSPHAS, 114 - - FIBROSUS, 114 - - FUSILIS, 114 - - OXIDUM CYSTICUM, 114 Calculus vesica, Oxidum xanthicum, vide C.v. O. CYSTICUM, 114 CALCULUS VESICÆ, PHOSPHAS TRIPLEX, 114 - - SANGUINEUS, 114 CALVARIA CURTA, Deformitas ingenita, 236 Camphor, Poison, 183 CAMPHORA, Venenum, 182 CANALIS UTERI OCCLUSUS, 128 Cancellated osseous tumour, (21) Cancer, Definition, Notes, (31), 15-19 - of the Absorbent System, (69), 19 ----- antrum, (83), 19 - - anus, (103), 19 - - auricle, (53), 19 ------ bladder, (115), 19 - - bone, (153), 19 - - brain, (35), 19 - - breast, female, (147), 19 ----- bronchi, (75), 19 ----- bronchial glands, (69, 79), 19 - - cellular tissue, (161), 19

---- ear, internal, (55), 19

EXPLANATIONS.—The names for common use are printed in Egyptian type, Latin names proper in ROMAN SMALL CAPITALS, and Synonyms, which are not to be employed in the registration of diseases, in *Italics*. The figures refer to the page where the disease is to be met with; the figures without brackets indicating where the disease should be registered; and the figures within brackets where the disease is entered for the sake of classification only, and not for registration. (257)

CAN Cancer, of the eye, (49), 19 ---- eyelids, (51), 19 — — Fallopian tube, (127), 19 - - fauces, (93), 19 — gall bladder, (107), 19 — glands, (69), 19 - gums, (85), 19 ----- heart, (61), 19 - - hepatic ducts, (107), 19 — — intestines, (101), 19 - - jaws, (83), 19 - - joints, (155), 19 - - kidney, (113), 19 - - lips, (81), 19 - - liver, (105), 19 - - lung, (77), 19- - male mamilla, (151), 19 - - mesenteric glands, (109), 19 - mediastinum, (79), 19 — mouth, (81), 19 - - muscles, (157), 19 - - nerves, (37), 19 - - nose, (55), 19 — — — skin of the, (55), 19 --- cesophagus, (95), 19 - within the orbit, (51), 19 - of the ovary, (125), 19 - - palate, (93), 19 - pancreas, (107), 19 - penis, (121), 19 ---- pericardium, (57), 19 - - peritoneum, (109), 19 - - pharynx, (93), 19 ----- pleura, (79), 19 - - prepuce, (121), 19 ---- prostate gland, (117), 19 — — rectum, (103), 19 --- scrotum, (121), 19 - - skin, (171), 19 ---- spinal cord, (37), 19 - - spine, (157), 19 - - spleen, (107), 19 — — stomach, (97), 19 - supra-renal capsules, (71), 19 — — testicle, (123), 19 - - thymus gland, (71), 19 - - thyroid gland, (69), 19 - tongue, (91), 19 - - tonsils, (91), 19

CAR

Cancer, of the trachea, (75), 19 - - vagina, (131), 19 Cancer, Alveolar, see Colloid, 19 Cancer, Chimneysweeper's, see Epithelial cancer of the scrotum, (121), 19 Cancer, Colloid, see Colloid, 19 Cancer, Epithelial, Definition, 17 ----- of the breast, female, (149), 19 — — — larynx, (73), 19 ---- scrotum, (121), 19 — — — uterus, (129), 19 Cancer, Hard, see Scirrhus, 17 Cancer, Local, Note, 19 - Medullary, Definition, 17 - - of the breast, female, (147), 19 -- Melanotic, Definition, 17 - Osteoid, Definition, 17 Cancer, Soft, see Medullary, 17 Cancer, Villous, Note, 17 Cancroid, see Epithelial cancer, 17 Cancrum oris, (171), 81 Canities, 169 Cannabis Indica, Poison, 181 Cantharides, Poison, 185 CANTHARIS, Venenum, 184 Capsule of Glisson, Thickening of the, 105 - of the lens, Extraction of the, Operation, 217 - -- Laceration of the, Operation, 217 CAPUT AORTÆ DESCENDENTIS COARCTATUM VEL OBLITERATUM, Deformitas ingenita, (238),.64 CAPUT AUT NULLUM AUT RUDE, Deformitas ingenita, 236 CAPUT OBSTIPUM, 158 Carbonate of lime calculus, 115 Carbonic acid, Poison, 185 Carbonic oxide, Poison, 185 CARBONIS VAPOR, Venenum, 184 Carbuncle, (161), 171 CARBUNCULUS, (160), 170 CARCINOMA, (30), 14-18 - ANI, (102), 18 - ARTICULORUM, (154), 18 - AURICULÆ, (52), 18 - AURIS INTERIORIS, (54), 18 - CAPSULARUM SUPRARENALIUM, (70), 18 - CEREBRI, (34), 18 — COLIS, (120), 18

s

(258)

CAR

CARCINOMA CORDIS, (60), 18 — CUTIS, (170), 18 - CUTIS NASI, (54), 18 - DUCTUUM JECINORIS, (106), 18 - FAUCIUM ET PALATI, (92), 18 - GINGIVARUM, (84), 18 - GLANDULÆ PROSTATÆ, (116), 18 — — тнумі, (70), 18 - - THYROIDIS, (68), 18 - GLANDULARUM, (68), 18 — — BRONCHIALIUM, (68, 78), 18 ----- MESENTERII, (108), 18 — — SALIVOSARUM, (94), 18 - INTESTINORUM, (100), 18 - JECINORIS, (104), 18 --- LABRORUM, (80), 18 - LIENIS, (106), 18 - LINGUÆ, (90), 18 - MAMMÆ FŒMINEÆ, (146), 18 - MAMMILLÆ VIRILIS, (150), 18 - MAXILLARUM, (82), 18 -- MEDIASTINI, (78), 18 - MEDULLÆ IN SPINA, (36), 18 - MEMBRANÆ CELLULOSÆ, (160), 18 - MUSCULORUM, (156), 18 - NASI, (54), 18 - NERVORUM, (36), 18 - OCULI, (48), 18 - ŒSOPHAGI, (94), 18 - ORGANORUM ABSORBENTIUM, (68), 18 -- ORIS, (80), 18 - OSSIUM, (152), 18 - OVARII, (124), 18 - PALPEBRARUM, (50), 18 — PANCREATIS, (106), 18 - PARTIUM INTRA ORBITAS SITARUM, (50), 18 - - SINGULARUM, 18 - PERICARDII, (56), 18 --- PERITONÆI, (108), 18 — PHARYNGIS, (92), 18 - PLEURÆ, (78), 18 — ряжрити, (120), 18 - PULMONIS, (76), 18 - RECTI INTESTINI, (102), 18

CAR

CARCINOMA RENUM, (112), 18 - SCROTI, (120), 18 --- SPINÆ, (156), 18 - TENDINUM, (158), 18 - TESTICULI, (122), 18 - TONSILLARUM, (90), 18 - TRACHEÆ ET BRONCHIORUM, (74), 18 - TUBI FALLOPIANI, (126), 18 - UTERI, (128), 18 - vaginæ, (130), 18 — VENTRICULI, (96), 18 - VESICE, (114), 18 - VESICULÆ FELLIS, (106), 18 - VULVÆ, (130), 18 Carcinoma alveolare, vide MORBUS COLLODES, 18 Carcinoma caminos purgantium, vide CARCI-NOMA EPITHELIOSUM SCROTI, (120), 18 Carcinoma durum, vide SCIRRHUS, 16 CARCINOMA ENCEPHALOIDES DURUM, 16 - EPITHELIOSUM, 16 - --- LARYNGIS, (72), 18 ----- MAMMÆ FŒMINEÆ, (148), 18 — — scroti, (120), 18 — — UTERI, (128), 18 - MEDULLOSUM, 16 — — маммæ fœмineæ, (146), 18 -- UTERI, (128), 18 Carcinoma molle, vide C. MEDULLOSUM, 16 - NIGRUM, 16 - OSTOIDES, 16 - VILLOSUM, 16 Cardiac valves imperfect, Malform., (239), 59 Cardialgia from pregnancy, 135 Caries of the alveoli, 85 - of bone, 151 - - of the dental tissue, 83 Caries and necrosis of the spine, 155 CARIES ET NECROSIS OSSIUM, 150 CARO RANCIDA ET MORBIDA, Venenum, 184 CARO VENENATA, Venenum, 184 Carpus, Dislocation of, 207 - Fracture of, 207 Cartilage, Displacement of articular 155

EXPLANATIONS.--The names for common use are printed in Egyptian type, Latin names proper in ROMAN SMALL CAPITALS, and Synonyms, which are not to be employed in the registration of diseases, in *Italics*. The figures refer to the page where the disease is to be met with; the figures without brackets indicating where the disease should be registered; and the figures within brackets where the disease is entered for the sake of classification only, and not for registration. CAR

Cartilage, Loose, 155 - Removal of, Operation, 223 - Ulceration of, 153 Cartilages and ligaments of the spine, Ulceration of the, 155 Cartilaginous tumour, (21) - - of the antrum, 83 ---- of bone, 153 - - of the female breast, 149 ----- gums, 85 ----- jaws, 83 CARTILAGO ARTICULARIS LOCO MOTA, 154 - LIBERA, 154 CASEUS VENENATUS, 184 Casts of the bronchial tubes, 75 Catalepsy, 39 CATALEPSIS, 38 Cataract, 47 - Congenital, 47 - Fluid, 47 - Hard, 47 - Soft, 47 - Traumatic, 47 - Operations for, 215-217 Catarrh, (29) Catarrh of the bladder, see Cystitis, 113 Catarrh, Bronchial, 73 - Laryngeal, 71 Catarrh, Nasal, see Coryza, 71 Catarrh of the Uterus, 127 Catarrhal ophthalmia, 43 CATARRHUS, (28) - BRONCHIORUM, 72 - EPIDEMICUS, 8 - LARYNGIS, 70 Catarrhus Narium, vide GRAVEDO, 70 CATARRHUS UTERI, 126 - VAGINÆ, 128 Catarrhus vesica, vide Cystitis, 112 Caustic alkalies, Poisons, 179 CAVA CORDIS, NUMERO DEFICIENTIA, Deformitas ingenita, (238), 60 Cavities of the heart deficient in number, Malformation, (239), 61 (239), 61 Cellular tissue, Abscess of, 161

CER

Cellular tissue, Cancer of, (161), 19 - - Diseases of, 161 - - Emphysema of, 161 — — Foreign substances in, (161), 213 - - Hæmorrhage of, 161 - - Inflammation of, 161 - - Inflammatory induration of, in the newly born, 161 ---- Non-malignant tumour of, 161 - - Parasitic disease of, 161 - - Slough of, 161 Cellulitis, Pelvic, 127 - - consequent on parturition, (145), 127 Cementum, Abnormal development of, 89 Cephalhæmatoma, from contusion of the head, 191 Cephalhæmatoma, Malformation, 245 Cephalic paracentesis, Operation, 229 Cerebral arteries, Aneurism of, 35 Cerebral arteries, Atheroma of, see Fatty degeneration of, 35 Cerebral arteries, Calcareous degeneration of, 35 - Diseases of, 35 - - Embolism of, 35 - - Fatty and calcareous degeneration of, 35 - Impaction of coagula in, 35 Cerebral arteries, Ossification of, see Calcareous degeneration, 35 Cerebral arteries, Thrombosis of, 35 Cerebral Hæmorrhage, see Sanguineous apoplexy, 33 Cerebral nerves, Injuries of, 193 Cerebri, Hernia, 191 Cerebro-spinal fever, Definition, (33), 5 Cerebro-spinal Meningitis, Epidemic, see Cerebro-spinal fever, (33), 5 **CEREBRUM FLUIDUM ALBENS, 34** - - FLAVENS, 32 - - RUBENS, 32 CEREBRUM RUDE VEL MINUS ABSOLUTUM, Deformitas ingenita, (236), 34 Cervix femoris, Fracture of, 209 Cervix uteri, Elongation of, 129 - - Cancer of, as an obstacle to parturition, 139 - Hæmorrhage from Thrombus of, during parturition, 143 - - Sloughing of, consequent on parturition, 145

8 2

(260)

CER

CERVIX RIGIDA, 12 CERVIX UTERI PRODUCTA, 128 Chancre, Hard, 13 - Soft, 15 Chapped nipple, 147 Cheek, Abscess of, 81 - Cyst of, 81 Cheese, Poisonous, 185 Cheloid, (21), 173 Chemical injuries of the eyelids and eye, 195 Chemosis, see Edema of the subconjunctival tissue, 43 Chest, Contusion of, 199 - Injuries of, 199 - - of the vessels of the. 199 - perforating wound of, 199 - wound of the parietes of the, 199 Chicken pox, 3 Chigoe, Parasite, (234), 161, 175 Chilblain, 171 Child crowing, see Laryngismus Stridulus, 39 Chimneysweeper's Cancer, see Epithelial cancer of the scrotum, (121), 19 Chionyphe Carteri, Parasite, (234), 175 Chlorine, Poison, 185 Chloroform vapour, Poison, (185), 181 CHLOROFORMI VAPOR, Venenum, (184), 180 Chlorosis, (133), 27 CHLORUM, Venenum, 184 Cholera, Asiatic, see Malignant, 7 Cholera, Malignant, Definition, (101), 7 Cholera, Serous, see Malignant, 7 Cholera, Simple, (101), 7 Cholera, Spasmodic, see Malignant, 7 Cholera Asiatica, vide C. PESTIFERA, 6 CHOLERA PESTIFERA, (100), 6 Cholera Sorosa, vide C. PESTIFERA, 6 CHOLERA SIMPLEX, (100), 6 Cholera Spastica, vide C. PESTIFERA, 6 Choleraic diarrhœa, (100), 7 Cholesteotoma, (21) Chorea, 39 - during pregnancy, 133 Choroid, Diseases of, 47

CIC

Choroidal apoplexy, 47 Choroiditis, 47 Chromium, Poison, 179 Chronic abscess of bone, 151 Chronic albuminuria, see Chronic Bright's disease, 111 Chronic Bright's disease, 111 - bronchitis, 75 - chorea, 39 - cystitis, 113 - dementia, 41 Chronic desquamative nephritis, see Chronic Bright's disease, 111 Chronic enlargement of glands, 67 - - of the prostate gland, 117 - gout, Definition, 13 - hydrocephalus, 33 - inflammation of the female breast, 147 - - - thyroid gland, 69 — interstitial keratitis, 45 - laryngitis, 73 - lupus, 23 - mammary tumour, 149 --- mania, 41 - ophthalmia, 43 - orchitis, 123 - osteo-arthritis, Definition, (155), 13 _____ of spine, 157 - peritonitis, 109 - pleurisy, 79 - pneumonic phthisis, 77 Chronic rheumatic arthritis, see Chronic osteoarthritis, (155), 13 Chronic rheumatism, Definition, 13 — synovitis, 153 - thickening of the dental periosteum, 85 - ulcer of the stomach, 97 Cicatrices, 173 - Operations for (For their subdivision see 'Operations for Cicatrices'), 227 Cicatrix, or band of the vagina, 131 - - as an obstacle to parturition, 139 CICATRIX VEL HABENULA VAGINÆ, 130 CICUTA VIROSA, Venenum, 182

EXPLANATIONS.—The names for common use are printed in Egyptian type, Latin names proper in ROMAN SMALL CAPITALS, and Synonyms, which are not to be employed in the registration of diseases, in *Italics*. The figures refer to the page where the disease is to be met with; the figures without brackets indicating where the disease should be registered; and the figures within brackets where the disease is entered for the sake of classification only, and not for registration.

СІЛ

Cimex, Irritation caused by, 175 Circulatory System, Diseases of, 57 - Disorders of, from pregnancy, 135 Cirrhosis of the liver, 105 - - lung, 77 CIRRHOSIS JECINORIS, 104 - PULMONIS, 76 CIRSOCELE, 122 Cirsoid aneurism, 65 Clavicle, Dislocation of, 205 -- Fracture of, 207 CLAVUS, 170 Cleft palate, Malformation, (241), 93 Club-foot, 159 Club-hand, 159 COAGULA CORDIS FIBRINOSA, 58 - IMPACTA IN ARTERIAS CEREBRI, 34 - VENARUM FIBRINOSA, 64 Coal gas, Poison, 185 COARCTATIO LARYNGIS, 72 - TRACHEÆ ET BRONCHIORUM, 74 - TENDINUM, FASCIARUM, MUSCULORUM, 158 Cocculus Indicus, Poison, 183 Cœlelmintha, Parasites, 232 Colchicum, Poison, 179 Cold, exposure to, 189 COLES PUSILLUS, CLITORIDI SIMILIOR, Deformitas ingenita, (240), 121 Colic, 101 - during pregnancy, 135 - Lead, (101), 177 Colic, Painter's, see Lead colic, (101), 177 Collapse of lung, 77 COLLAPSIO PULMONIS, 76 Colloid, Definition, (31), 19 Colloid Cancer, see Colloid, 19 Colloid, local, 19 - of the female breast, (149), 19 — — intestines, (101), 19 - - liver, (105), 19 - muscles, (159), 19 — — pancreas, (107), 19 - - peritoneum, (109), 19 - - spleen, (109), 19 Colloid or gelatinous cyst, (23) Coloboma, Malformation, (241), 45 COLOTOMIA, Opus chirurgicum, 224 Colotomy, Operation, 225 -- Inguinal, 225 - Lumbar, 225

CON

Colour blindness, see Faulty perception of colours, 49 COLUM, 100 - EX PLUMBO, (100), 176 Colours, Faulty perception of, 49 Commencement of the descending aorta contracted or obliterated, Malform., (239), 65 Complete cretinism, 25 Complex cystic tumour, (23) - - - of the female breast, 149 ---- of the ovary, 125 Compound cysts, (23) Compound fracture of the vault of the skull with depression, 191 - - - without depression, 191 COMPRESSIO ARTERLE, Opus chirurgicum, 216 CONCRETA IN INTESTINIS, 100 Concretion, (31) Concretions in the absorbent system, (67), 213 - Intestinal, (101), 203 Concussio cerebri, 190 Concussion of the brain, 191 Condyloma, (21), 173 - of the anus, 103 - - skin, (21), 173 - from gonorrhœa, 119 - - - in the male, (121), 119 ----- of the penis, (121), 119 ----- of the vulva, (131), 119 CONDYLOMA ANI, 102 - COLIS, (120), 118 - CUTIS, 172 - GONORRHOÏCUM, 118 - - FEMINARUM, (130), 118 ----- MARIUM, (120), 118 - VULVÆ GONORRHOÏCUM, (130), 118 Confluent Small-pox, Definition, 3 Congenital cataract, (245), 47 - displacements and unusual positions of parts of the foetus, 245 - hydrocele of the tunica vaginalis, 123 — inguinal hernia, (245), 99 CONGENITAL MALFORMATIONS, 237 - syphilis, (245), 15 - umbilical hernia, (245), 99 Congestio jecinoris, vide AMPLIFICATIO J., 104 Congestio lienis, 106 - PASSIVA, (28) - - PULMONIS, 76 Congestion of the liver, 105

CON Congestion of the spleen, 107 - Passive, (29) - - of the lung, 77 Congestive apoplexy, 33 Conical cornea, 45 Conium, Poison, 181 Conjunctiva, Diseases of, 43 - Fatty tumour of, 43 - Foreign bodies in, 195 - Metallic stains of, 43 ----- from lead, (177), 43 — — from nitrate of silver, (179), 43 - Parasitic disease of, 43 - Wound of, 195 Conjunctival ophthalmia, 43 Conjunctivitis, 43 **CONSEQUENTIA EX IRITIDE, 44** Constipation, 101 - during pregnancy, 135 CONSTRICTIO TEMPORARIA ARTERIARUM, Opus chirurgicum, 216 Constriction, temporary, of arteries, Operation, 217 Continued fever, Simple, Definition, 5 Continuity of nerves with nerve centres, incomplete, Malformation, 237 Contracted granular kidney, see Granular K.,111 Contracted palmar fascia, 159 CONTRACTIO, (30) Contraction, (31) - of the larynx, 73 - of tendons, fasciæ, or muscles, 159 - of the trachea and bronchi, 75 Contusion of the abdomen, 201 - - - with rupture of muscles, 201 _____ of viscera, 201 - of arteries, (65), 193-209 - of the back, 201 — — chest, 199 - - eye, 193 - - with dislocation of the lens, 195 ----- hæmorrhage into the globe, 195 - - - rupture of the sclerotic, 193 - - face, 193

COR Contusion of the head, 191 — — neck, 197 - - lower extremity, 209 - - pelvis, 203 — upper extremity, 205 CONTUSUS OCULUS CUM HÆMORRHAGIA IN-TERIORE, 194 - -- LENTE ELISA, 194 — RUPTA SCLEROTICA, 192 CONTUSUM A TERGO, 200 — IN ARTERIIS, (64), 192–208 ----- CAPITE, 190 - - MEMBRIS INFERIORIBUS, 208 — — MEMBRIS SUPERIORIBUS, 204 -- OCULO, 192 - - PARTIBUS MOLLIORIBUS CERVICIS, 196 ---- PELVI, 202 - - - RUPTIS MUSCULIS, 200 - - - RUPTIS VISCERIBUS, 200 Conversio in Calcem, vide DEGENERATIO CAL-CAREA, (30) CONVERSIO IN CALCEM MUSCULORUM, 156 Convulsions. 39 - from pregnancy, 135 - during parturition, 143 - Infantile, 39 - Puerperal, 145 Copper, Poison, 177 Cord, Spermatic, Diseases of, 121 - Hydrocele of, 121 ----- Diffused, 123 ----- Encysted, 123 - - Neuralgia of, 123 - - Non-malignant tumour of, 123 Cord, Spinal, Diseases of (For their subdivision, see Spinal Cord), 35 Cord, Spinal, Injury of, 201 Corn, 171

Cornea, Conical, 45

Cornea, Diseases of, 45

- Foreign bodies in, 195

EXPLANATIONS.—The names for common use are printed in Egyptian type, Latin names proper in ROMAN SMALL CAPITALS, and Synonyms, which are not to be employed in the registration of diseases, in *Italics*. The figures refer to the page where the disease is to be met with; the figures without brackets indicating where the disease should be registered; and the figures within brackets where the disease is entered for the sake of classification only, and not for registration.

COR

Cornea, Opacity of, 45 - Ulcer of, 45 - Wound of, 195 CORNEA CACUMINATA, 44 — Ораса, 44 Cornua, 173 Coronary arteries, Disease of, 61 CORPORA ADVENTITIA, 192-208 - - ET CONCRETA IN ORGANIS ABSORBENTIBUS, (66), 212- - ET CONCRETA IN INTESTINIS, (100), 202 - - IN AURE SITA, 192 - - - CORNEAM VEL CONJUNCTIVAM RECEPTA, 194 208- - INHÆRENTIA IN MEMBRIS SUPERIORIBUS, 204- - IN ITINERE URINÆ VIRILE, (204), 118 ----- LARYNGE, (72), 196 ------ MEMBRANA CELLULOSA, (160), 212 -- --- NARIBUS, (56), 192 <u>— — — сезорнадо, (94), 196</u> - - ORGANIS ABSORBENTIBUS, (66), 212 ----- PARTIBUS MOLLIORIBUS FACIEI, 192 - - PERITONÆO SITA, 202 — — — SPIRITUS ITINERIBUS, (72-76), 196 - - INTRA OCULUM RECEPTA, 194 CORPORA LIBERA IN TUNICA VAGINALI, 122 CORPUS ADVENTITIUM, (30) Corpus liberum, vide CARTILAGO LIBERA, 154 Corymbose Small-pox, Definition, 3 Coryza, 71 Cough during pregnancy, 135 Cow-pox, (187), 3 Crab-louse, Irritation caused by, 175 Cranium defective, 237 CRASSITUDO AUCTA VELAMENTI JECINORIS, 104 Cretinism, Definition, 25 - Complete, Definition, 25 - Incomplete, Definition, 27 CRETISMUS, 24

CYS

Croton oil, Poison, 179 Croup, 71 Croup, Spasmodic, see Laryngismus stridulus, (73), 39Crus Barbadicum, vide ELEPHANTIASIS ARABUM, 170 Crushing, Asphyxia from, 189 Cryptococcus cerevisiæ, see Torula cerevisiæ, Parasite, (234), 97, 115 CUPRUM, Venenum, 176 Curable cretinism, see Incomplete cretinism, 27 Curara, see Wourali, Poison, (187), 181 CURVATURA SPINÆ EX TRANSVERSO, 156 Curvature of spine, Anterior, 157 ----- Lateral, 157 - Rickety, (25), 157 Cutaneous affections of the auricle, (53) - or piliferous cyst, (23) _____ of the ovary, 125 - System, Diseases of, 163 Cutis area, vide MORBUS ADDISONI, 70 Cut-throat, 197 Cyanogen, Poison, 185 CYANOGENIUM, Venenum, 184 Cyanide of potassium, Poison, 181 Cyanosis, 61 Cyclops, Malformation, 243 Cynanche tonsillaris, see Quinsy, 91 Cynanche maligna, see Sloughing sore throat, 91 Cyst, (23, 31) - of the antrum, 83 - of the alveoli, Dentigerous, 85 - Aneurismal, (23) - of bone, 153 - of the breast, female, 149 Cyst, Bursal, see Synovial, C. (23) Cyst of the broad ligament, 127 ----- cheek, 81 - Colloid or gelatinous, (23) - Cutaneous or piliferous, (23) _____ of the ovary, 125 - Dentigerous, (23) ---- of the ovary, 125 Cyst, Dermoid, see Cutaneous, or piliferous, (23)- - of the ovary, see cutaneous or piliferous cyst of, 125 Cyst of the eyelids, 51

(264)

CYS Cyst of the Fallopian tube, 127 - of the female breast, 149 -Hæmorrhagic, (23) - of the kidney, simple, 113 - - Urinary, from injury, 113 - of the jaws, 83 — — larynx, 73 --- lips, 81 - - liver, 105 — — male mamilla, 151 - Mucous, (23) - of muscle, 159 - of the nose, Sebaceous, 55 - Oily, (23) - of the ovary, containing tegumentary structures, 125 - - Cutaneous or pilifercus, 125 - - Dentigerous, 125 - Piliferous, or cutaneous, (23) - of the prostate gland, 117 - Sanguineous, (23) - Seminal, (23) - Serous, (23) - Suppurating, (23) - Synovial, (23) - of the thyroid gland, 69 - of the vulva, mucous, 131 CYSTES, COMPOSITÆ SIVE FECUNDÆ, (22) - NON MALIGNÆ, (18) - SIMPLICES SIVE INFECUNDE, (22) Cystic disease of the testicle, 123 - tumour, Complex, (23) - - of the female breast, 149 ____ ovary, 125 - - with intracystic growths, (23) ____ of the ovary, 125 Cysticercus, (233), 35, 45, 51, 61, 77, 105, 149, (For the species of, see Cysticercus), 161. p. 233 Cystis, (22, 30) CYSTIS ANEURYSMICA, (22) - BUCCARUM, 80 Cystis byrsalis, vide C. SYNOVIALIS, (22) CYSTIS, CUTIGERA SIVE PILOSA, (22)

DAC

CYSTIS, CUTIGERA SIVE PILOSA OVARII, 124 - COLLODES SIVE GLUTINOSA, (22) - DENTIGERA, (22) Cystis dermatodes, vide CUTIGERA SIVE PILOSA, (22)CYSTIS GLANDULÆ THYROIDIS, 68 - - PROSTATÆ, 116 - HÆMORRHAGICA, (22) - JECINORIS, 104 - LABRORUM, 80 - LARYNGIS, 72 - LIGAMENTI LATI, 126 - MAMMÆ FŒMINEÆ, 148 - MAMMILLÆ VIRILIS, 150 - MAXILLARUM, 82 - MUCOSA, (22) - MUSCULORUM, 158 - OLEOSA, (22) - ossium, 152 - OVARII TEGUMENTORUM AD SIMILITUDINEM, 124 — PALPEBRARUM, 50 - RENUM SIMPLEX, 112 - -- URINALIS (EX INJURIA), 112 - SANGUINEA, (22) - SEBACEA NASI, 54 - SEMINALIS, (22) - SEROSA, (22) - SUPPURANS, (22) - SYNOVIALIS, (22) - TUBI FALLOPIANI, 126 Cystitis, 113 Cystocele, 131 Cysts, Compound or proliferous, (23) - Non-malignant, (19) - Simple, or barren, (23) Cystosarcoma, see Complex cystic tumour, (23) - of the female breast, see Complex cystic tumour of, 149 - - ovary, see Complex cystic tumour of, 125 Dacryolith, 49

DACRYOLITHI, 48

EXPLANATIONS.—The names for common use are printed in Egyptian type, Latin names proper in ROMAN SMALL CAPITALS, and Synonyms, which are not to be employed in the registration of diseases, in Italics. The figures refer to the page where the disease is to be met with ; the figures without brackets indicating where the disease should be registered; and the figures within brackets where the disease is entered for the sake of classification only, and not for registration.

DAN Dance, St. Vitus', see Chorea, 39 Dandriff, see Pityriasis, 165 Darnel, Poison, 183 Death, sudden, after delivery. (For subdivision see "Delivery, sudden death after,") 147 Deadly nightshade, Poison, 181 Deaf-dumbness, (245), 55 Deafness, 55 - from disease, 55 - Functional or nervous, 55 DECOLORATA PLUMBO CONJUNCTIVA, (176), 42 Debility, Definition, 177 Decayed meat, Poison, 185 DEFECTIO ANIMÆ, 60 - - IN GRAVIDIS, 134 - AURIS EXTERIORIS. AURICULA ADHÆRENS, Deformitas ingenita, (236), 52 - CEREBRI, Deformitas ingenita, (236), 34 - CORDIS, Deformitas ingenita, (236), 60 - GENITALIUM MULIEBRIUM EXTERIORUM, Deformitas ingenita, (240), 130 - GENITALIUM VIRILIUM EXTERIORUM, Deformitas ingenita, (240), 120, 122 - MEMBRI INFERIORIS ALTERUTRIUS, Deformitas ingenita, 236 - MEMBRORUM INFERIORUM, Deformitas ingenita, 236 - NASI, Deformitas ingenita, (236), 56 - OCULORUM, Deformitas ingenita, (236), 48 - OVARIORUM, Deformitas ingenita, (240), 124 - PARTIUM EXTREMARUM SUPERIORUM ET IN-FERIORUM, Deformitas ingenita, 236 - PERICARDII, Deformitas ingenita, (238), 56 - PULMONUM, Deformitas ingenita, (238), 76 - RENUM, Deformitas ingenita, (240), 112 - TESTICULORUM, Deformitas ingenita, (240), 122 - UTERI, Deformitas ingenita, (240), 128 - VAGINÆ, Deformitas ingenita, (240), 130 - VESICULÆ FELLIS, Deformitas ingenita, (238), 106 DEFECTIONES VARIÆ VISUS, 48 Defective growth of lower jaw, 89 Defects of sight, various, 49 Deficiency of milk, (147) Deficient Menstruation, see Scanty M., 133 Defluxio ciliorum, vide MADAROSIS, 50 DEFORMITAS ANGULARIS SPINÆ, 156 - ARTICULORUM EX ANKYLOSI, 152 Deformitas ingenita, (30)

DEFORMITATES INGENITÆ, 236 Deformitates ingenitæ ani, (238), 102 - - ARTERIARUM, (238), 64 - - AURICULÆ, (236), 52 - - AURIS INTERIORIS, (236), 54 ----- CEREBRI, (236, 244), 34 - - Colis, (240), 120 - - CONCOCTIONIS APPARATUS, (238), 86, 94, 100, 102 -- - CORDIS, (238, 242, 244), 58, 60 - - CORPORIS UNIVERSI, 236 - DUCTUUM JECINORIS ET VESICULÆ FELLIS, (238, 240), 106 - - EX COEUNTIBUS AB UTROQUE LATERE DIMI-DHS PARTIBUS, &c., 242 ------ COHÆRENTIBUS INTER SE BINIS FŒTIBUS, 244 ------ LATIUS PATENTE COMMISSURA DIMIDI-ARUM A LATERIBUS PARTIUM, &c., 242 - - PARUM COËUNTIBUS AB UTROQUE LATERE PARTIBUS DIMIDIIS, &c., 240 - -- -- MEDIARUM REGIONUM A PRIORI PARTE, 240 ---- A TERGO, 242 - - - REPETITIS IN DUPLUM PARTIBUS SINGU-LORUM FOETUUM, 242 - - - RUDI EVOLUTIONE PARTIUM, 236 — — FORAMINIS AURIS, (236), 52 — — GENITALIUM MULIEBRIUM, (240, 242), 124, 128, 130 - - IRIDIS, (240), 44 - - ITINERIS URINÆ VIRILIS, (242, 244), 118 - - JECINORIS (238), 104 ----- LABRORUM, (240), 80 - - LARYNGIS, (238), 72 - - LENTIS CAPSULÆQUE, (244), 46 ----- NERVORUM APPARATUS, (236, 242, 244), 34, 36 - - oculi, (236, 242, 244), 44-50 --- CESOPHAGI, (238), 94

---- RENUM, (240, 212), 112

DEF DEFORMITATES INGENITÆ RESPIRANDI APPARAтиз, (238, 244), 72-76 - - SANGUINIS APPARATUS, (238, 242, 244), 56-60, 64 --- scroti, (242), 120 - - SENSUUM SINGULARIUM APPARATUS, (236), 44 - 56- - SPINÆ, (242), 156 - - TESTICULI, (240, 244), 122 - TRACHEÆ ET BRONCHIORUM, (238), 74 - - URINÆ APPARATUS, (240-244), 112, 114, 118 - - UTERI (240, 242), 128 Deformities, Reparative operations for, 229 Deformity, Amputation for, Operation, 223 - from ankylosis of joint, 153 - of spine, Angular, 157 - of spine, from malformation, 157 Degeneratio, (30) - ADIPOSA ET CALCAREA, idem valent, Atheroma, Conversio in calcem, (30) - ADIPOSA ET CALCAREA ARTERIARUM, 60 - - - ARTERIARUM CEREBRI, 34 - - VALVARUM CORDIS, 58 - ADIPOSA CORDIS, 60 - - MUSCULORUM, 156 - CALCAREA, (30) - CARTILAGINIS ET SUMMORUM OSSIUM ARTICU-LARIUM, 154 - FIBROSA, (30) ---- CORDIS, 60 - IN PULPAM MEMBRANÆ SYNOVIALIS, 152 - TUBERCULOSA CAPSULARUM SUPRARENALIUM, (70), 24Degeneration, (31) - of cartilage, and of the articular surfaces of bones, 155 - Fatty and Calcareous, (31) Degeneration, Fatty and Calcareous, of arteries, 61

DEN

Degeneration, Fatty and Calcareous, of the cerebral arteries, 35 ---- valves of the heart, 59 - Fatty, of the heart, 61 — — of muscles, 157 - Fibroid, (31) ----- of the heart, 61 - Pulpy, of the synovial membrane, 153 - Tubercular, of the suprarenal capsules, (71), 15 DELIRIUM ALCOHOLICUM, (40), 180 Delirium tremens, (41), 181 Delivery, Sudden death after, 147 - - - from embolism, 147 ---- entrance of air into the veins from separation of the placenta, 147 ----- impaction of coaguli in the heart and pulmonary artery, 147 ---- shock or nervous exhaustion, 147 ____ thrombosis, 147 ---- embolism, 147 Demodex folliculorum, Parasite, (234), 169 Dementia, Definition, 41 - Acute, 41 - Chronic, 41 Dengue, Definition, 5 DENGUIS, 4 Dental periosteum, Calcification of, 85 - - Chronic thickening of, 85 - Diseases of, 85 - - and alveoli, Fracture of, 89 - - Granulation or polypus of, 85 - - Hæmorrhage from, 89 - - Inflammation of, 85 - - Mechanical injuries of, 89 - - Mercurial inflammation of, (177), 85 - - Phosphoric inflammation of, (179), 87 - Polypus of, 85 — — Rheumatic inflammation of, 85 Dental pulp, Diseases of, 83 - - Gangrene of, 83 - - Inflammation of, 83 - - Irritation of, 83 - Ulceration of, 83

EXPLANATIONS.—The names for common use are printed in Egyptian type, Latin names proper in ROMAN SMALL CAPITALS, and Synonyms, which are not to be employed in the registration of diseases, in *Italics*. The figures refer to the page where the disease is to be met with; the figures without brackets indicating where the disease should be registered; and the figures within brackets where the disease is entered for the sake of classification only, and not for registration.

267)

DEN Dental tissue, Abnormal development of, 87 - - Absorption of, 83 ---- Caries of, 83 - Diseases of, 83 - Exostosis of, 83 - - Necrosis of, 83 Dentigerous cyst, (23) - - of the ovary, 125 Dentine, Abnormal development of the, 87 DENTITIO, 82 - INORDINATA, 86 Dentition, Irregular, 87 Deposit, Fibrinous, (29) - - of the kidney, 111 ____ spleen, 107 - Fibroid, of the liver, 105 - Gouty, and other deposits of the auricle, 51 - Scrofulous, within the eyeball, (49), 25 - Syphilitic, of the liver, (105), 15 — — of muscles, (157), 15 - - of the lung, (77), 15 Deposits, Various morbid, of the vitreous body, 47 DEPOSITA EX PODAGRA ET ALIIS MORBIS IN AURICULA, 50 - - SYPHILIDE IN JECINORE, (104), 14 ---- MUSCULIS, (156), 14 - FIBROSA IN JECINORE, 104 - FIBRINOSA, (28) - MORBIDA VARIA IN CORPORE VITREO, 46 Depressed nipple, 147 DEPRESSIO LENTIS, Opus chirurgicum, 216 Depression of the lens, Operation, 217 DERMATAGRA, 164 Dermoid cyst, see Cutaneous or piliferous C., (23) - - of the ovary, see Cutaneous C. of, 125 DESCENSUS CALCULI PER URETERES, 112 DETRACTIO CALCULORUM, Opus Chir., 222 ---- DILATATIO URINÆ ITINERIS FŒ-MINEI, 224 - - FELLEORUM, 222 - - SALIVOSORUM, 222 - CARTILAGINUM LIBERARUM, 222 - CORPORUM ADVENTITIORUM, 222 - GLANDIUM PLUMBEARUM, 222

DETRACTIO LENTIS, Opus chirurgicum, 216 - RELIQUIARUM FŒTUS, 226 - RERUM PENITUS CONDITARUM VEL INHÆREN-TIUM, 222 - TUMORUM, 222 - - OCULO CIRCUMJACIENTIUM, 216 Development, Abnormal, of the alveoli, 89 ------ cementum, 89 - - dental tissue, 89 ____ dentine, 89 ____ enamel, 89 DEVORANDI DIFFICULTAS, 94 Diabetes, (113), 27 Diabetes mellitus, see Diabetes, (113), 27 Diaphragm, Fissure of, Malformation, 241 Diaphragmatic hernia, Malformation, (245), 99 Diarrhœa, 101 - from pregnancy, 137 - Choleraic, (101), 7 DIARRHOEA CHOLERICA, (100), 6 DIDUCTIO EPIPHYSIUM IN MEMBRIS INFERIORI-BUS, 208 - - IN MEMBRIS SUPERIORIBUS, 204 Diffuse inflammation (of cellular tissue), Definition, Notes, 9 - periostitis, 151 Diffused aneurism, Explanation, 63 Diffused exostosis, see Diffused osseous tumour of bone, (21), 153 Diffused osseous tumour of bone, (21), 153 - palmar ganglion, 161 Digestive System, Diseases of, 81 - - Disorders of, from pregnancy, 135 Digitalin, Poison, 183 DIGITALINUM, Venenum, 182 Digitalis, Poison, 183 DIGITI COHÆRENTES, Deformitas ingenita, 242 Dilaceration of teeth, 89 DILATATIO, (30) - ARTERIARUM, 62 - CORDIS, 58 - INTESTINORUM, 98 - PHARYNGIS, 92 - PROMPTA STRICTURÆ, Opus chirurgicum, 226 - SIMPLEX OSTIORUM CORDIS, 58 - TRACHEÆ ET BRONCHIORUM, 74 - VENTRICULI, 96 Dilatation, (31) - of arteries, 63 - of the bronchi, 75

DIL Dilatation of the heart, 59 - - of the left side of the, 59 - - - right side of the, 59 ----- valvular orifices of the, 59 - - intestines, 99 - - pharynx, 93 ----- stomach, 97 - trachea and bronchi, 75 Dimensions, Alteration of, (31) Diphtheria, Definition, (71, 91), 9 Diphtheritic paralysis, (39, 159), 9 Direct inguinal hernia, 99 DIRUPTA EX PARTE ARTERIA, 62 DIRUPTIO ARTERIÆ, 62 ----- EX IPSIUS VITIO, 62 - CORDIS, 60 -- CORDIS VEL PULMONIS CITRA VULNUS AUT FRACTURAM, 198 --- LIENIS, (108), 200 --- MUSCULORUM, (158), 212 - TENDINUM, (158), 212 --- VENARUM, (67), 192-208 - VEL LACERATIO PERINÆI IN PARTURIENTIBUS, 142 - - - UTERI IN PARTURIENTIBUS, 142 - - VAGINÆ IN PARTURIENTIBUS, 142 - -- VESICÆ IN PARTURIENTIBUS, 142 Discharge, Watery, from the uterus during pregnancy, 137 Discrete Small-pox, see Distinct Small-pox, 3 Disease, Addison's, 71 - Amputation for, Operation, 223 Disease, Amyloid, see Lardaceous D., (31) Disease, Bright's, Definition, 111 - - Acute, 111 ---- Chronic, 111 - of the coronary arteries, 60 - - lachrymal gland, Operation for, 215 - Lardaceous (for subdivision, see Lardaceous D.), (31) - of the mastoid cells, 53 - mucous membrane of tympanum, 53 - - ossicles of the tympanum, 53

DIS

Disease, Organic, of the ear, 55 Disease, Waxy, see Lardaceous D., (31) Diseased meat, Poison, 185 DISEASES, GENERAL, A. 3 DISEASES, GENERAL, B. 11 DISEASES, LOCAL, 29 Diseases of the Absorbent System, 67 - Alveoli, 85 - - Anus, 101 ---- Antrum, 83 - Arteries, 61 - Auricle, 51 - - Bladder, 113 - Blood Vessels, Note, 61 ---- Bones, 151 - - Brain and its membranes, 33 - Breast, Female, 147 - Broad ligament, 127 - Bronchi, 73 - Bronchial Glands, (69), 79 — — Cellular tissue, 161 - - cerebral arteries, 35 - - Choroid, 47 - - Circulatory System, 57 — — Conjunctiva, 43 - - coronary arteries, 61 - Cord, Spermatic, 121 ____ Spinal, 35 ---- Cornea, 45 - - Cutaneous System, 163 - - Dental periosteum, 85 - - Dental pulp, 83 - Dental tissue, 83 - - Digestive System, 81 - - Ductless Glands, 69 — — Ear, 51 - - Ear, Internal, Note, 55 - - Endocardium, 57 - - Eustachian tube, 53 ---- Eye, 43 - - Eyelids, 49 - - External meatus, 53 - - Fallopian tube, 127 ----- Fauces, 91

EXPLANATIONS .- The names for common use are printed in Egyptian type, Latin names proper in ROMAN SMALL CAPITALS, and Synonyms, which are not to be employed in the registration of diseases, in *Italics*. The figures refer to the page where the disease is to be met with; the figures without brackets indicating where the disease should be registered; and the figures within brackets where the disease is entered for the sake of classification only, and not for registration.

(269)

DIS Diseases of the Female breast, 147 - - Female Organs of Generation, 125 - - Gall bladder, 107 - Generative System, 121 - Generation, Female Organs of, 125 - - Male Organs of, 121 - - Gums, 83, 85 - - Heart, 57 - - Heart, of the Muscular Structure, 59 - - of the valves, 57 - - Hepatic ducts, 107 - Hernial sac, 101 - Intestines, 97 _ _ Iris, 45 - - Jaws, 83 --- Joints, 153 - - Kidney, 111 - - Lacrymal apparatus, 49 ____ glands, 49 - Lens and its Capsule, 47 - _ Lips, 81 - - Liver, 105 --- Locomotion, of the Organs of, 151 - of the Lung, 75 - Male Mamilla, 151 - - Male Organs of Generation, 121 - Male urethra, 119 — — Mediastinum, 79 - - Membrana tympani, 53 - - Mesenteric glands, 109 - - Mouth, 81 - - Muscles, 157 - Muscular System, 157 ---- Nerves, 37 - - Nervous System, 33 --- Nose, 55 - - Nostrils, 71 - within the Orbits, 51 - of the Esophagus, 95 - - Organs of Locomotion, 151 - - Ovary, 125 - - Palate, 91 - Pancreas, 107 - - Penis, 121 - - Pericardium, 57 - Peritoneum, 109 - Pharynx, 93 _ _ Pleura, 77 - Prostate gland, 117

DIS

Diseases of the Rectum and Anus, 10 --- Respiratory System, 71 - - - not strictly local, 71 - - Salivary glands, 95 - - Sclerotic, 45 ----- Scrotum, 121 - - Spleen, 107 - - Spermatic cord, 121 — — Spinal cord and its Membranes, 35 - - Spine, 155 - - Suprarenal capsules, 71 ---- Skin, 163 ----- Parasitic, 173 - Teeth, Gums, and Alveoli, 83 - - Thyroid gland, 69 ----- Tongue, 89 - - Trachea and bronchi, 73 — — Tunica vaginalis, 123 — — Tympanum, 53 - - Ossicles of the, 53 - - Tympani, Membrana, 53 - Urethra, Male, 119 - Urinary System, 111 ----- Vagina, 129 ----- Veins, 65 - -- Vitreous body, 47 — — Vulva, 131 Diseases, Functional, (31) - - of Female Organs of Generation, 133-- - of the Nervous System, 39 - Specific, of the dental periosteum, gums, or alveoli, 85 Dislocation of acromio-clavicular joint, 207 - astragalus, 211 - - clavicle, 207 --- elbow, 207 — — Fallopian tube, 127 - - fibula, of the head, 211 - - foot, 211 - globe of the eye, 195 - - hip, 211 - - hyoid bone, 197 - - jaw, 193 - - knee, 211 - - lens, with contusion of the eyc, 195

DIS

Dislocation of the lower extremity, Note, 211 - metatarsus and phalanges, 211 - - os calcis, 211 - - ovary, 125 — — patella, 211 - - phalangeal joints of the hand, 207 - - shoulder, 207 - - spine, Note, 201 - - sternoclavicular joint, 207 - - tarsal bones, 211 ---- teeth. 89 - upper extremity, Note, 207 - wrist and carpus, 207 Dislocations, Reduction of, Operation, 219 Disorders of the Circulatory System from pregnancy, 135 - - Digestive System from pregnancy, 135 - Generative System from pregnancy, 135 - Intellect, 41 ----- Nervous System from pregnancy, 133 - - Respiratory System from pregnancy, 135 - Urinary System from pregnancy, 137 Disorganization, total, of the eye, from injury, (195), 45 Displacement of articular cartilage, 155 Displacements and distortions of uterus, 129 - of the uterus during pregnancy, 137 Dissecting Aneurism, see Partial rupture of artery, 63 Distended rectum as an obstacle to parturition, 139 Distention of the bladder, 115 DISTENTIO VESICÆ, 114 Distinct Small-pox, 3 Distoma crassum, Parasite, (233), 101 - heterophyes, Parasite, (233), 101 - lanceolatum, Parasite, (233), 107, 101 — ophthalmobium, Parasite, (233), 47 Distortions of the Uterus, 129 Diuresis, 113 DOLOR FAUCIUM, 90

DYS

DOLOR MAMMARUM, 148 DOLORES ET SPASMI NOTHI IN GRAVIDIS, 136 Double foetus, Malformation, 245 - harelip, (241), 81 - kidney, Malformation, (243), 113 - quartan ague, 7 - tertian ague, 7 - uterus, Malformation, (243), 129 - vagina, Malformation, (243), 131 Dracunculus Medinensis, see Filaria Medinensis, Parasite, (232), 161, 173 Dropsy, (29) Dropsy, Acute renal, see Acute Bright's disease, 111 Dropsy of the Fallopian tube, 127 - General, Definition, 27 - of hernial sac, 101 - of joints, 153 - of the ovary, Encysted, 125 - of the pericardium, 57 Drowned persons, Resuscitation of, Operation, 231 Drowning, Asphyxia from, 189 Ductless Glands, Diseases of, 69 Ductus arteriosus pervious, Malformation. (239), 65Ductus arteriosus prematurely closed, Malformation, (239), 65 DUCTUS ARTERIOSUS A PARTU PERVIUS, Deformitas ingenita, (238), 64 - - PRÆMATURE CLAUSUS, Deformitas ingenita, (238), 64 - JECINORIS IMPERVII, Deformitas ingenita, (240), 106 - THORACIS OBSTRUCTUS, 66 - VITELLINUS PATENS, Deformitas ingenita, 240 Dumbness, or deaf-dumbness, (245), 55 Dura Mater, Inflammation of, Note, 33 DURITIES EX INFLAMMATIONE IN RECENS NATIS, 160 DYSENTERIA, 96 Dysentery, 97 Dysmenorrhœa, 133 Dyspepsia, 97

EXPLANATIONS.—The names for common use are printed in Egyptian type, Latin names proper in ROMAN SMALL CAPITALS, and Synonyms, which are not to be employed in the registration of diseases, in *Italics*. The figures refer to the page where the disease is to be met with; the figures without brackets indicating where the disease should be registered; and the figures within brackets where the disease is entered for the sake of classification only, and not for registration.

DYS

Dysphagia, 95 Dyspnœa from pregnancy, 135 Dysuria from pregnancy, 137

Ear, Diseases of, 51 - External, absent, pinna adherent, Malformation, (237), 53 - Foreign bodies in, 193 - Internal, Cancer of, 55 - - imperfect, Malformation, (237), 55 - - Malformations of, (237), 55 - - Organic disease of, 55 - Meatus externus, closed, Malformation, (237), 53 Echinococcus hominis, Parasite, (233), 35, 51, 77, 105, 109, 113, 125, 149, 153, 161 Eclampsia, see Puerperal convulsions, 145 Ecthyma, 169 Ectopia of brain, Malformation, (245), 35 --- heart, Malformation, (245), 61 — — lungs, Malformation, (245), 77 Ectozoa, 234 Ectropium, 49 - Operation for, 215 Eczema, 167 - of the labia, (131), 167 ECZEMA LABIORUM, (130), 166 Effluvia, Noxious, Poisons, 185 Elaterium, Poison, 179 Elbow, Dislocations of, 207 Elephantiasis Arabum, 171 Elephantiasis Gracorum, see True leprosy, (171), 23Elephantiasis of the scrotum, 121 **ELEPHANTIASIS SCROTI**, 120 Elephas, see Elephantiasis Arabum, 171 Elongated uvula, 93 Elongation of the cervix of the uterus, 129 Embolism of arteries, 63 - - cerebral arteries, 35 - as a cause of sudden death after delivery, 147 EMBOLUS ARTERIARUM, 62 - ARTERIARUM CEREBRI, 34 Emphysema of the cellular tissue, 161 Emphysema (of the lung), 77 — — Interlobular, 77 - Vesicular, 77 EMPHYSEMA MEMBRANÆ CELLULOSÆ, 160

EPI

Enamel, Abnormal development of, 89 Encephaloid, Hard, see Medullary cancer, 17 Encephalitis, Definition, Note, 33 Enchondroma, see Cartilaginous tumour, (21) - of bone, see Cartilaginous tumour of, 153 - of the female breast, see Cartilaginous tumour of, 149 Encysted dropsy of the ovary, 125 Endocarditis, Note, 57 Endocardium, Diseases of, 57 Enlarged bursa patellæ and enlargement of other bursæ, 161 Enlarged lobe of the prostate gland, see Nonmalignant tumour of, 117 Enlarged tonsils, 91 Enlargement, Simple, of the liver, 105 - of the bronchial glands, (69), 79 - - mesenteric glands, 109 ENTEROCELE RECTI, 130 Enteric fever, Definition, Note, 5 Enteritis, 95 Entophyta, Parasites, 234 Entozoa, Parasites, 234 Entropium, 49 - Operation for, 215 Ephelis, 169 Ephemera, Puerperal, Definition, (143), 11 EPHEMERA PUERPERARUM, (142), 10 Ephidrosis, 173 Epicanthis, 49 Epidemic cerebro-spinal meningitis, see Cerebrospinal fever, (33), 5 Epididymis, Abscess of, Gonorrhœal, 119 Epididymitis, 123 - Gonorrhœal, 119 Epigastric hernia, 99 Epiglottis, Inflammation of, 71 --- Ulceration of, 71 EPILEPSIA, 38 Epilepsy, 39 Epileptic vertigo, 39 Epiphyses, Separation of, of the lower extremity, 209 - - - upper extremity, 207 Epiphyta, Parasites, 234 Epispadic fissure of the urethra, Malformation, (243), 119 Epistaxis, 55 Epithelial Cancer, Definition (for local subdivision, see Cancer, Epithelial), 17 Epithelioma, see Epithelial cancer, 17

(272)

EQU

EQUINIA, (186), 8 Equinia mitis, Definition, (187), 9 Erectile tumour of muscle, 159 Ergot of rye, Poison, 181 ERGOTA, Venenum, 180 Ergotism, (27), 181 ERGOTISMUS, (26), 180 Erysipelas, Definition, (163), 9 Erysipelas, Cellulo-cutancous, see Phlegmonous erysipelas, 9 Erysipelas, Cutaneous, see Simple E., 9 Erysipelas, Phlegmonous, (161), 9 Erysipelas, Simple, (163), 9 Erythema, 163 Ether-vapour, Poison, (185), 181 Eustachian tube, Obstruction of, 53 Eustrongylus gigas, Parasite, (234), 101, 113 EVULSIO FRAGMENTORUM CALCULORUM EX VESICA, Opus chirurgicum, 224 Exanthematous ophthalmia, 43 Excess of fat on the heart, 59 Excessive menstruation, see Menorrhagia, 133 EXCISIO CAPSULÆ OPACÆ, Opus chirurgicum, 216 - CORPORUM ADVENTITIORUM EX OCULO, Opus chirurgicum, 216 - oculi, Opus chirurgicum, 216 Excision of bones, Note, Operation, 221 _____ from the head, 221 - - from the lower extremities, 221 — — from the trunk, 221 - - from the upper extremities, 221 - of the eyeball, 217 - - joints, 219 EXHALATIONES NOXLE, VENENA, 184 - PUTRIDÆ ET PESTILENTES, VENENA, 184 Exhalations, Noxious, Poisons, 185 Exhaustion of muscle, 159 EXINANITIO VIRIUM, 158 Exophthalmic bronchocele, Definition, (51), 69 Exostosis, see Osseous tumour of bone, (21), 153 Exostosis of alveoli, 85 - of dental tissue, 83

EXT

Exostosis of external meatus, see Osseous tumour of, 53 Exostosis diffusa, vide TUMOR OSSEUS DIFFUSUS, (20), 152Exostosis diffused, see Diffused osseous tumour, (21), 153 Exposure to cold, 189 - Infant, 189 EXSECTIO OVARII, Opus chirurgicum, 226 Extension of stiff and deformed joints, Operation, 219 External meatus, Abscess of, 53 — — Accumulation of wax in, 53 - - congenitally closed, Malform., (237), 53 — — Diseases of, 53 External meatus, Exostosis of, see Osseous tumour of, 53 External meatus, Foreign bodies in, (53), 193 - - Inflammation of, 53 ---- Malformations of, (237), 53 External meatus, Molluscous tumour of, see Sebaceous tumour of, 53 External meatus, Osseous tumour of, 53 - Polypus of, 53 - - Sebaceous tumour of, 53 Extra-uterine gestation, 139 Extraction of foreign bodies from the eye, Operation, 217 - - fragments of calculi, Operation, 225 - of the lens, Operation, 217 - - opaque capsule, Operation, 217 Extravasation of blood, (29) - Pulmonary, 77 - of urine, 119 Extremities, Lower, absent, Malformation. 237 - - conjoined (Syreniform foetus), Malformation, 243 - Contusion of, 209 - Dislocations of, Note, 211 — — Excision of bones from, 221 - - False joint of, 211 - - Foreign bodies embedded in, 209 - - Fractures of, 209

EXPLANATIONS.—The names for common use are printed in Egyptian type, Latin names proper in ROMAN SMALL CAPITALS, and Synonyms, which are not to be employed in the registration of diseases, in *Italics*. The figures refer to the page where the disease is to be met with; the figures without brackets indicating where the disease should be registered; and the figures within brackets where the disease is entered for the sake of classification only, and not for registration.

EXT . Extremities, Lower, Fractures of, ununited, Note, 211 - - Injuries of, 209 _ _ _ of the vessels of the, 209 - - Separation of epiphyses of the, 209 - - Sprain of, Note, 209 ---- Wound of, 209 _____ of joint of the, 209 Extremities, Upper and lower, absent, Malformation, 237 Extremities, Upper, Contusion of, 205 - - Dislocations of, Note, 205 — — Excision of bones from, 221 - - False joint of, 207 - - Foreign bodies embedded in, 205 - - Fracture of, 205 - - Greenstick, of, 205 ____ Ununited, of, Note, 207 - Injuries of, 205 - - of the vessels of the, 205 - - Separation of epiphyses of the, 205 - - Sprain of, Note, 205 ---- Wound of, 205 _____ of joint of the, 205 Extremity, One lower, absent, Malform., 237 Extroversion of the posterior wall of the bladder, Malformation, (245), 115 EXULCERATIO CARTILAGINIS, 152 - EPIGLOTTIDIS, 70 - GLANDULÆ PROSTATÆ, 116 - INFESTINORUM, 96 - LIGAMENTORUM ET CARTILAGINUM SPINÆ, 154 - MEMBRANÆ PITUITOSÆ, 54 - CESOPHAGI, 94 - RECTI INTESTINI ET ANI, 100 - VESICE, 112 Eye, Burns and scalds of, 195 - Cancer of, (49), 19 - Chemical injuries of the eyelids and, 195 - Contusion of, 193 ----- with dislocation of the lens, 195 ---- with hæmorrhage into globe, 195 ----- with rupture of the sclerotic, 193 - Diseases of, 43 - Foreign bodies in, 195 - General affections of, 47 - Injuries of, 193 Malformations of, (237, 243), 49 - Operations on, 215 — Parasitic disease of, 43, 45, 47, 51

Eve. Removal of tumours near, 217 - Total disorganisation of, from injury, (195), 49- Wounds of, 195 Eyeball, Excision of, Operation, 217 - Extraction of foreign bodies from, 217 - Operations on, 215 - Protrusion of, 51 - Scrofulous deposit within, (49), 25 Eye-lashes, Loss of, see Madarosis, 51 Eye-lids, Cancer of, (51), 19 - Chemical injuries of, and eye, 195 - cicatrices of, Operation for, 227 - Cyst of, 51 - Diseases of, 49 - incomplete, Malformation, (237), 51 - Inflammation of, 49 - Malformations of, (237), 51 - Operations on, 215 - Phthiriasis of, (51), 175 - remaining united, Malformation, (237), 51 - Wounds of, 195 Eye, globe of the, Dislocation of the, 195 - - Puncture of, Operation, 217 Eye, globe of the, Ruptured, see Contusion of the eye, with rupture of the sclerotic, 193 Eyesabsent or imperfect, Malformation, (237), 49 FABA CALABARICA, Venenum, 182 Face, Contusion of, 193 - Foreign bodies in soft parts of the, 193 - Fracture of the bones of the, 193 - Hypertrophy of the bones of the, 83 - Injuries of, 193 - Injuries of the vessels of the, 193 - Wounds of, 193 Facial neuralgia, 39 - paralysis, 39 Fæcal abscess, 97 — fistula, 99 Fainting fit, see Syncope, (39), 61 Fallopian tube, Abscess of, 127 — — Cancer of, (127), 19 ---- Cyst of, 127 - Diseases of, 127

- - Dislocation of, 125
- — Dropsy of, 127
- — Hernia of, 127

т

FAL

Fallopian tube, Occlusion of, 127 - - Stricture of, 127 — — Tubercle of, (127), 25 FALSA COLORUM COGNITIO, 48 **FAMES**, 188 Farcy, Definition, (187), 9 FARCIMINUM, 8 Fasciola hepatica, Parasite, (233), 105 Fat, Excess of, on the heart, 59 Fatty kidney, 111 - liver, 105 - degeneration, (31) - - of arteries, 61 - - - cerebral arteries, 35 ----- heart, 61 - - valves of the heart, 59 Fatty tumour, Definition, (21) - - of the breast, 149 - - - conjunctiva, 43 Fauces and palate, Cancer of, (93), 19 --- Diphtheria affecting, (91), 8 - - Diseases of, 91 - - - Fibro-cellular tumour of, 93 - - Fibro-cystic tumour of, 93 - - Non-malignant tumours of, 93 - - Stricture of, 93 - - Syphilitic affection of, (93), 15 ---- Malformations of, (241), 93 FAUCES ULCEROSÆ, 90 Faulty perception of colour, 49 Favus, see Tinea favosa, 173 Febres pestiferæ singularum regionum, vide F. RECIDIVA, 6 Febricula, Definition, 5 FEBRIS CEREBROSPINALIS, (32), 4 - CONTINUA SIMPLEX, 4 - ENTERICA, 4 - FLAVA, 6 Febris infantium remittens, vide F. ENTERICA, 4 **FEBRIS INTERMITTENS, 6** - LACTANTIUM, 142 - PUERPERARUM, (142), 10

FEV

Febris purpurea pestifera, vide F. CEREBRO-SPINALIS, (32), 4 FEBRIS RECIDIVA, 4 - REMITTENS, 6 Febris rheumatica, v. RHEUMATISMUS ACUTUS, 10 FEBRIS RUBRA, 2 Febris Typhodes, vide F. ENTERICA, 4 Female Breast, Diseases of (for their subdivision, see Breast, Female), 147 Female organs of Generation, Affections of, connected with parturition, 139 ---- consequent on parturition, 143 ---- Diseases of, in the unimpregnated state, 125 ---- Disorders of, connected with pregnancy, 137 ---- Functional diseases of the, 133 Female organs, Internal, Wound of, 203 - perineum and vulva, Wound of, 203 Femoral hernia, 101 Femoris, Cervix, Fracture of, 209 — — Intracapsular fracture of, 209 Femur, Fracture of, 209 FERRI SCOBS, Venenum, 186 FERRUM, Venenum, 178 Fever, Cerebro-spinal, Definition, (33), 5 - Enteric, Definition, 5 Fever, Infantile remittent, see Enteric F., Definition, 5 - Intermittent, see Ague, 7 - Malignant purpuric, see Cerebro-spinal F., (33), 5Fever, Milk, 143 - Puerperal, Definition, (143), 11 - Relapsing, Definition, 5 - Remittent, Definition, 7 Fever, Rheumatic, see Acute rheumatism, 11 Fever, Scarlet, Note, 3 - - Anginose, Definition, 3 - - Malignant, Definition, 5 - - Simple, Definition, 3 - Simple continued, Definition, 5 - Typhus, Definition, 5

EXPLANATIONS .- The names for common use are printed in Egyptian type, Latin names proper in ROMAN SMALL CAPITALS, and Synonyms, which are not to be employed in the registration of diseases, in Italics. The figures refer to the page where the disease is to be met with ; the figures without brackets indicating where the disease should be registered; and the figures within brackets where the disease is entered for the sake of classification only, and not for registration.

275

FEV

Fever, Typhoid, see Enteric F., 5 Fever, Yellow, Definition, 7 Fevers, Malignant local, see Remittent F., Note, 7 FIBRINA DEPOSITA, (28) Fibrinous calculus of bladder, 115 - concretions in the cavities of the heart, Note, 59 -- in the veins, 65 - deposit, (29) - - of the kidney, 111 ____ spleen, 107 Fibro-calcareous tumour, Definition, (19) Fibro-cartilaginous tumour, (21) Fibro-cellular tumour, (19) - - of the fauces, 93 ----- palate, 93 _____ skin, 171 Fibro-cystic tumour, Definition, (19) - - of bones, 153 _____ fauces, 93 ------ palate, 93 Fibro-fatty tumour, Definition, (19) Fibro-muscular tumour, Definition, (19) Fibro-nucleated tumour, Definition, (19) Fibro-plastic tumour, Definition, (21) - - of the breast, female, 149 Fibroid degeneration, (31) - - of the heart, 61 - deposit of the liver, 105 - thickening of the valves of the heart, 59 Fibrous tumour, Definition, (19) - - of the antrum, 83 ----- brain, 35 ------- breast, female, 149 ---- ovary, 125 — — — uterus, 129 Fibula, Dislocation of the head of the, 211 - Fracture of the, 209 Filaria lentis, see Filaria oculi, Parasite, (232), 45, 47 Filaria Medinensis, Parasite, (232), 161, 173 Filaria oculi, Parasite, (232), 45, 47 Fingers, Amputation of, Operation, 221 Fingers or toes conjoined, Malformation, 243 Fingers and toes deficient in number, Malformation, 237 Fingers and toes supernumerary, Malformation, 243

FIS

Fish, Poisonous, 185 Fissures, 171 FISSURA ABDOMINIS, Deformitas ingenita, 242 - CALVARIÆ, 242 — COMMISSURÆ PECTINIS, 242 - EPISPADICA ITINERIS URINÆ, (242), 118 - FACIEI, 240 - HYPOSPADICA ITINERIS URINÆ, (242), 118 - IRIDIS, (240), 44 - LABRI, (240), 80 - MEDULLÆ IN SPINA, (242), 36 - MEMBRANÆ PRIORIS VESICÆ, (242), 114 - NASI, (240), 56 - OSSIS PECTORALIS, 240 - PALATI, (240), 92 - scroti, (242), 120 - SEPTI TRANSVERSI, 240 - VERTEBRARUM IN SPINA (SPINA BIFIDA), (242), 37FISSURÆ, 170 - LABRORUM, 80 Fissure of the abdominal walls, Malformation, 243 ---- anus, 103 ----- operation for, 227 - - bladder, Malformation, (243), 115 - - diaphragm, Malformation, 241 - face, Malformation, 241 — — iris, Malformation, (241), 45 — — lip, Malformation, (241), 81 - - Single hare-lip, Malformation, (241), 81 - - Double hare-lip, Malformation, (241), 81 - - nose, Malformation, (241), 57 - - palate, Malformation, (241), 93 ------ hard, Malformation, (241), 93 - - soft, Malformation, (241), 93 - - pubic symphisis, Malformation, 243 ---- scrotum, Malformation, (243), 121 - - skull, Malformation, 243 - - spinal column (Spina bifida), Malformation, (243, 157), 37 - - spinal cord, Malformation, (243), 37 - - sternum, Malformation, 241 - urethra, Epispadic, Malform., (243), 119 - - Hypospadic, Malformation, (243), 119 Fistula, Abdominal, from injury, and artificial anus, 203 - - Operation for, 227 - in ano, 103

FIS

Fistula, Abdominal, Operation for, 227 - Biliary, 107 245 - Fæcal, 99 - Gastric, 97 - of intestines, 99 - Lacrymal, 49 - - Operation for, 215 - Lymphatic, 67 — Recto-urethral, (103), 119 - - Operation for, 227 - Recto-vaginal, (103, 145), 131 - - Operation for, 229 — Recto-vesical, (103), 115 - Salivary, 95 - Urinary, 119 - Vaginal, 131 - Utero-vesical, (115, 145), 127 - - Operation for, 229 - Vesico-intestinal, (99), 115 — Vesico-vaginal, (115, 145), 131 - - Operation for, 229 FISTULA, BILIOSA, 106 - INTESTINORUM, 98 - IN VAGINA, 130 - IN VENTRE EX INJURIA ANUSQUE NOTHUS, 202 - LYMPHALIS, 66 - MAMMÆ FŒMINEÆ, 146 - RECTUM INTER ET ITER URINÆ, (102), 118 (239), 61 - SALIVOSA, 94 --- STERCOROSA, 98 - URINALIS, 118 - UTERUM INTER ET VESICAM, (114, 144), 126 - VENTRICULI, 96 - VESICAM INTER ET INTESTINA, (98), 114 - - ET VAGINAM, (114, 144), 130 Flat-foot, see Talipes equino-valgus, 159 Fluid cataract, 47 Fluid tumours, Paracentesis of, Operation, 231 Fœtal remains in the testicle, Malformation, (245), 123Fœtal remains, Removal of, Operation, 227

FOR

Fœtus, constituting a tumour, Malformation. - contained within another foctus, Malformation, 245 - Double, Malformation, 245 Fœtus, Syreniform, Malformation, 243 FOTUS ALIO IN FOTU INCLUSUS, Deformitas ingenita, 244 FORTUS DUPLEX, Deformitas ingenita, 244 FOTUS EXTRA UTERUM GESTATUS, Deformitas ingenita, 136 FŒTUS SYRENIFORMIS, Deformitas ingenita, 242 - TUMOREM REPRESENTANS, Deformitas ingenita, 244 Fool's parsley, Poison, 183 Foot, Amputation across, Operation, 221 - Dislocations of, 211 Foot, Flat-, see Talipes equino-valgus, 159 Foot, Fracture of the bones of the, 209 FORAMEN AURIS CLAUSUM, Deformitas ingenita. (236), 52 - OCCLUSUM TUBI FALLOPIANI, 126 FORAMEN OVALE A PARTU PATENS, Deformitas ingenita, (238), 60 - -- PRÆMATURE CLAUSUM, Deformitas ingenita, (238), 60 Foramen ovale, persistent, Malformation, - - prematurely closed, Malformation. (239), 61Forearm, Amputation of, 221 - Fracture of, 207 Foreign body, (31) Foreign bodies, of the absorbent system, and concretions, (67), 213 — in the air passages, (73, 75, 77), 197 _ _ _ antrum, (83), 193 ----- bronchi, (75), 197 ---- cellular tissue, (161), 213 - - - cornea or conjunctiva, 195 _ _ _ ear, 193 - - upper extremity, embedded, 205

EXPLANATIONS .- The names for common use are printed in Egyptian type, Latin names proper in ROMAN SMALL CAPITALS, and Synonyms, which are not to be employed in the registration of diseases, in Italics. The figures refer to the page where the disease is to be met with; the figures without brackets indicating where the disease should be registered; and the figures within brackets where the disease is entered for the sake of classification only, and not for registration.

SOUNDER SON

FOR Foreign bodies in external meatus, (53), 193 ---- eye, 195 - - face, soft parts of the, 193 - - intestines, and concretions, (101), 203 ----- larynx, (73), 197 - - - lower extremity, embedded, 209 ------ lung, (77), 197 — — — œsophagus, (95), 197 - - peritoneal cavity, 203 ----- pharynx, (93), 197 ---- rectum, (103), 205 - - upper extremity, embedded, 205 ____ urethra, (205), 118 Foreign bodies, Removal of, by operation, 223 Foreign substances in the cellular tissue, (161), 213 FRACTUM ET LOCO MOTUM OS COXARUM, 204 - -- -- RUPTA VESICA VEL URINÆ ITINERE, 204 FRACTURA BASIS CALVARIÆ, 190 - BRACHII, 206 - CARPI, METACARPI, PHALANGIUM, 206 - CALVARLÆ SUPERIORIS, 190 - CARTILAGINUM LARYNGIS, 196 - CERVICIS FEMORIS, 208 - COSTARUM, ILLÆSO PULMONE, 198 - - LÆSO PULMONE, 198 - CRURIS, UTRIUSQUE OSSIS, 208 - FEMORIS, 208 - HUMERI, 206 - JUGULI, 206 - MAXILLÆ INFERIORIS, 192 - MEMBRORUM INFERIORUM, 208 - - - NON COIENS, SIVE ARTICULUS NOTHUS, 208 - - SUPERIORUM, 204 - - - NON COIENS, SIVE ARTICULUS NOTHUS, 204 - - - SURCULARIA, SIVE FLEXURA OSSIS, 204 - OSSIS HYOIDIS, 196 - - PECTORALIS, 198 - - SCAPULARUM, 206 - OSSIUM FACIEI, 192 ----- PEDIS, 208 --- PATELLÆ, 208 - PROCESSUS FEMORIS MAJORIS, 208

FRA

FRACTURA SPONTE ORTA PROCESSUS ODONTOIDIS, 154 - SURÆ, 208 - TIBLE, 208 Fracture of the alveoli, 89 --- carpus, metacarpus, and phalanges, 207 - - cartilages of the larynx, 197 --- cervix femoris, 209 ---- Intracapsular, 209 - - clavicle, 207 - - facial bones, 193 ----- femur, 209 ---- fibula, 209 - foot, of the bones, 209 - - forearm, 207 - hyoid bone, 197 - leg, both bones, 209 ----- lower jaw, 193 - metacarpus, 207 ----- patella, 209 - - pelvis, and dislocation, 205 ----- with rupture of the bladder and urethra, 205 - of the phalanges of the hand, 207 - - ribs and costal cartilages, with injury to the lungs, 199 ---- without injury to the lungs, 199 — — scapula, 207 - - skull, of the base, 191 ---- Compound, with depression, 191 ---- without depression, 191 ---- Simple, with depression, 191 ----- without depression, 191 - - skull, of the vault, 191 ---- spine, Note, 201 - Spontaneous, 151 - - of the odontoid process, 155 - of the sternum, 199 ---- teeth, 89 - - trochanter major, 209 Fractures of the lower extremity, 209 ---- ununited (false joint), 209 - - upper extremity, 205 ---- Greenstick, 205 ---- ununited (false joint), 207 Frambæsia, 173

FRE Freckles, see Lentigo and Ephelis, 169 Friction of teeth, 89 FRIGUS, 188 Frost-bite, 171 FULMINIS ICTUS, 188 Functional deafness, 55 Functional diseases, (31) - - of the Female organs of generation, 133 - - nervous system, 39 Fungus hæmatodes, see Medullary cancer, Definition, 17 Fungus testis, see Protrusion of tubuli, 123 - - Operation for, 229 Fungi, Parasitic, 235 — Poisonous, 185 **FUNGI VENENATI**, 184 FURUNCULUS, 170 **FURUNCULUS DELHINUS**, 172 Fusible calculus, 115 Fusiform aneurism, 63 Gadfly, Larva of the, (234), 101 Galactorrhœa, 147 Gall-bladder absent, Malformation, (239), 107 Gall-bladder and hepatic ducts, Cancer of, (107), 19 — — — Diseases of, 107 - - - Inflammation of, 107 ____ Malformations of, (239, 241), 107 ____ 0bstruction of, 107 ----- Parasitic disease of, 107 ____ Perforation of, 107 ____ Ulcer of, 107 Gallstones, 107 - Passage of, through the duct, 107 Ganglion, 161 - Diffused palmar, 161 GANGLION PALMARE DIFFUSUM, 160 GANGRÆNA, (28)

- COLIS, 120 - CUTIS, 170

- MUSCULORUM, 156
- NOSOCOMIORUM, 8

GEN GANGRÆNA ORIS, (170), 80 - PULMONUM, 74 - VULVÆ, 130 Gangrene, (29) - of the dental pulp, 83 - Hospital, 9 - of the lung, 75 - - penis, 121 — — skin, 171 — — vulva, 131 Gangrenous stomatitis, see Cancrum oris, 171, 81 Gaseous poisons, 185 — — Asphyxia from, (189), 185 Gastric fistula, 97 Gastritis, 95 - from irritant poison (to be returned under the heading of the poison causing the attack), (95), 177-181 Gastrodynia, 97 GASTROTOMIA, Opus chirurgicum, 224 Gastrotomy, Operation, 225 Gelatinous cyst, (23) — polypus of the nose, 55 GENERAL DISEASES (A), 3 GENERAL DISEASES (B), 11 General dropsy, Definition, 27 - Injuries, 189 General paralysis, see Paralysis of the insane, (37), 41Generation, Female organs of, Affectious of, connected with parturition, 139 - - - consequent on parturition, 143 - - Diseases of, in the unimpregnated state, 125 - - Disorders of, connected with pregnancy, 137 - - Functional diseases of the, 133 ____ Malformations of, (241), 125, 129, 131 - Male organs of, Diseases of, 121 ____ Malformations of, (241), 121, 123 Generative System, Diseases of, 121

EXPLANATIONS .- The names for common use are printed in Egyptian type, Latin names proper in ROMAN SMALL CAPITALS, and Synonyms, which are not to be employed in the registration of diseases, in Italics. The figures refer to the page where the disease is to be met with the figures without brackets indicating where the disease should be registered; and the figures within brackets where the disease is entered for the sake of classification only, and not for registration.

GEN

GENUA ARCUATA, 154 - INTRORSUM FLEXA, 154 Gestation, Extra-uterine, 139 GINGIVA COERULEA, (86), 176 Gland, Prostate, Diseases of (for their subdivision, see Prostate gland), 117 - Thymus, Diseases of (for their subdivision, see Thymus Gland), 71 - Thyroid, Diseases of (for their subdivision, see Thyroid Gland), 69 Glanders, Definition, (187), 9 Glands, Atrophy of, 67 - Cancer of, (69), 19 - Chronic enlargement of, 67 - Hypertrophy of, 67 - Inflammation of, 67 - Scrofulous diseases of, (69), 25 - Suppuration of, 67 - Syphilitic inflammation of, (69), 15 Glands, Bronchial, Abscess of, (69), 79 --- Cancer of, (69, 79), 19 - - Diseases of, (69), 79 ---- Enlargement of, (69), 79 — — Inflammation of, (69), 79 - - Non-malignant tumours of, (69), 79 Glands, Ductless, Diseases of, 69 Glands, Mesenteric, Abscess of, 109 - - Cancer of, (109), 19 - Diseases of, 109 - - Enlargement of, 109 - - Inflammation of, 109 - - Non-malignant tumours of, 109 - - Tubercle of, (109), 25 Glands, Salivary, Diseases of, 95 Glandular tumour, (21) Glass, Pounded, Poison, 187 Glaucoma, 47 **Gleet**, 119 Globe of the eye, Dislocation of, 195 - - Hæmorrhage into, from contusion. 195 - - Puncture of, Operation, 217 Globe of the eye, Ruptured, see Contusion of the eye, with rupture of the sclerotic, 193 Glossitis, 89 Glottis, Edema of, 73 - Paralysis of, 73 - Spasm of, 73 Glottis, Spasm of, as a synonym of Laryngismus stridulus, (73), 39

GUM

Goître, Definition, 69 Gonorrhœa and its complications, 117 - in the Female, (131), 117 - - Male, (121), 117 - of the penis, (121), 117 - - vagina, (131), 117 GONORRHEA FEMINARUM, (130), 116 - MARIUM, (120), 116 - MUCOSA, 118 Gonorrhœal bubo, 117 - inflammation, (29) - iritis, (119), 45 - ophthalmia, (119), 43 Gonorrhaal orchitis, see Epididimytis, 119 Gonorrhœal rheumatism, Defin., (119, 153), 11 Gout, Acute, Definition, 13 - Chronic, Definition, 13 Gout, Retrocedent, see Gout, Acute and Chronic, Note, 13 Gouty and other deposits in the auricle, 51 - inflammation, (29) Gouty kidney, see Granular Kidney, 111 Gouty synovitis, Note, (155), 13 Grain, Poisonous, 185 GRANA VENENATA, 184 Granular inflammation of the uterus, 127 - kidney, 111 - tubercle of the brain, (35), 25 Granulation of the dental periosteum, 85 GRAVEDO, 70 Grease, see Equinia mitis, (187), 9 Green sickness, see Chlorosis, (133), 27 Greenstick fracture of upper extremity, 205 Grinders' asthma, 77 Guinea worm, Parasite, (232), 161, 173 Gum-boil, 85 Gums, Atrophy of, 85 - Blue, from lead, (87), 177 - Cancer of, (85), 19 - Diseases of, 85 - Hypertrophy of, 85 - Induration of (in infancy), 85 - Inflammation of, 85 - - Mercurial, (177), 85 - - Phosphoric, (179), 87 - Non-malignant tumours of, 85 - Polypus of, 85 - Scurvy of, (87), 27 - Specific diseases affecting, 85 - Tumour, Cartilaginous, of, 85 --- Vascular, of, 85

(280)

GUM

Gums, Ulceration of, 85 Gunshot wound of the neck, 197 — wounds, 191-209

HABITUS STRUMOSUS, 24 Hæmatemesis, 97 Hæmatocele, 123 - periuterine or pelvic, (161), 127 HÆMATOCELE CIRCUMUTERINA SIVE PELVICA, (160), 126Hæmatoma auris, 51 Hæmaturia renalis, 113 - vesicalis, 115 Hæmoptysis, 25, 77 Hæmorrhage, (29) - into the cellular tissue, 161 Hæmorrhage, Cerebral, see Apoplexy, 33 Hæmorrhage, into the globe of the eye, with contusion, 195 - Intestinal, 99 - Operations for, 219 - into the ovary, 125 - during parturition, 141 - post partum, 143 - during pregnancy, 137 - from the rectum, 103 - - uterus, 133 - Spinal, 37 Hæmorrhagia, (28) HÆMORRHAGIA E RECTO INTESTINO, 102 - GRAVIDARUM, 136 - INTESTINALIS, 98 - MEMBRANÆ CELLULOSÆ, 160 - OVARII, 124 -- PARTURIENTIUM, 140 - PUERPERARUM, 142 - PULMONALIS, 76 - SPINALIS, 36 Hæmorrhagic Cyst, (23) - Small pox, 3 HÆMORRHOIDES, 102 Hæmorrhoids, External, 103 - Internal, 103

- from pregnancy, 135

HEA

Hand, Amputation of the, Operation, 221 - - of parts of the, 221 - - of the, at the wrist joint, 221 - Club-, 159 Hands and feet articulated to scapulæ and pelvis, Malformation, 237 Hanging, Asphyzia from, 189 Hard Cancer, see Scirrhus, 17 Hard Cataract, 47 - Chancre, 13 Hard Encephaloid, see Medullary Cancer, 17 Hard palate, Fissure of, see Cleft palate, (241), 91 Hare-lip, (241), 81 - Operation for, 229 Harvest-bug, Irritation caused by, 175 Hay asthma, 71 Head, absent or rudimentary, Malformation, 237 - Excision of bone from, Operation, 221 ---- by trephining, 221 Heart, Abscess of, Note, 59 ---- Pyæmic, Note, (59), 11 - absent, Malformation, (239), 61 - Aortic aperture of, obstructed or imperfect, Malformation, (239), 59 - Aneurism of, 61 ---- Acute, Note, 61 - Atrophy of, 59 - Cancer of, (61), 19 - Cavities of, deficient in number, Malformation, (239), 61 ----- Supernumerary, Malformation, (243), 61 - Dilatation of, 59 - Diseases of, 57 - - muscular structure of the, 59 - Ectopia of, Malformation, (245), 61 - Excess of fat on, 59 - Fatty degeneration of, 61 - Fibrinous concretions in the cavities of the, Note, 59

- Fibroid degeneration of, 61

EXPLANATIONS.—The names for common use are printed in Egyptian type, Latin names proper in ROMAN SMALL CAPITALS, and Synonyms, which are not to be employed in the registration of diseases, in *Italics*. The figures refer to the page where the disease is to be met with; the figures without brackets indicating where the disease should be registered; and the figures within brackets where the disease is entered for the sake of classification only, and not for registration.

 (245), 61 Hypertrophy of, 59 Injuries of, (61), 199 Irregularity of the action of the, 61 Left auriculo-ventricular aperture of, obstructed, Malformation, (239), 59 Malformations of, (239, 243, 245), 59, 61 Palpitation of, 61 Parasitic disease of, 61 Pulmonic aperture of, obstructed, Malformation, (239), 59 Right auriculo-ventricular aperture of, obstructed, Malformation, (239), 59 Rupture of, Note, 61 Rupture of, from injury without wound or fracture, (61), 199 Septa of, incomplete, Malformation, (239), 61 Valve-disease of, 57 Valves of, imperfect, Malformation, (239), 59 Malformations of the, (239, 243), 59 Septum, Auricular, incomplete, (239), 61 Valve-disease of, 57 Valves of, imperfect, Malformation, (239), 59 Septum, Andiformations of the, (239, 243), 59 Walve of, 199 Heartburn from pregnancy, 135 Hellebore, Black, Poison, 181 White, Poison, 181 White, Poison, 181 Hemiock dropwort, Poison, 183 Water-, Poison, 181 Hemp, Indian, Poison, 181 Henbane, Poison, 181 	HEA	
 Hypertrophy of, 59 Injuries of, (61), 199 Irregularity of the action of the, 61 Left auriculo-ventricular aperture of, obstructed, Malformation, (239), 59 Malformations of, (239, 243, 245), 59, 61 Palpitation of, 61 Parasitic disease of, 61 Pulmonic aperture of, obstructed, Malformation, (239), 59 Right auriculo-ventricular aperture of, obstructed, Malformation, (239), 59 Rupture of, Note, 61 Rupture of, Note, 61 Rupture of, from injury without wound or fracture, (61), 199 Septa of, incomplete, Malformation, (239), 61 ventricular, incomplete, (239), 61 Valve-disease of, 57 Valves of, imperfect, Malformation, (239), 59 Septum, Auricular, incomplete, (239, 61 Valve-disease of, 57 Valves of, imperfect, Malformation, (239), 59 Septum, Auricular, Nalformation, (243), 59 walve-disease of, 57 Wound of, 199 Heartburn from pregnancy, 135 Hellebore, Black, Poison, 181 White, Poison, 181 Hemicrania, see Brow Ague, (7), 41 Hemilock, Poison, 181 Hemilock, Poison, 183 Water-, Poison, 183 Water-, Poison, 183 Hemilock drogwort, Poison, 183 Hemilock drogwort, Poison, 183 Hemilock drogwort, Poison, 183 Hemilock drogwort, Poison, 184 Hepatic ducts and gall-bladder, Cancer of, (107), 19 Cancer of, 107 Haffarmation of, 107 Haffarmation of, 107 Haffarmation of, 107 Haffarmation of, 107 Parasitic disease of, 107 Parasitic disease of, 107 Parasitic disease of, 107 Parasitic disease of, 107 Water of, 107 Water of, 107 	Heart, Hernia or Ectopia of, Malformation,	H
 Injuries of, (61), 199 Irregularity of the action of the, 61 Left auriculo-ventricular aperture of, obstructed, Malformation, (239), 59 Malformations of, (239, 243, 245), 59, 61 Palpitation of, 61 Palmonic aperture of, obstructed, Malfor- mation, (239), 59 Right auriculo-ventricular aperture of, obstructed, Malformation, (239), 59 Rupture of, Note, 61 Rupture of, from injury without wound or fracture, (61), 199 Septa of, incomplete, Malformation, (239), 61 septum, Auricular, incomplete, (239), 61 Valve-disease of, 57 Valves of, imperfect, Malformation, (239), 59 Wound of, 199 Heartburn from pregnancy, 135 Hellebore, Black, Poison, 181 White, Poison, 181 Hemiccania, see Brow Ague, (7), 41 Hemiplegia, 37 Hemlock, Poison, 181 Hendick, Poison, 181 Water., Poison, 183 Water., Poison, 181 Hendick, Poison, 181 Hendick dropwort, Poison, 183 Water., Poison, 181 Hendick dropwort, 197 Malformations of, (239, 241), 107 Walformation of, 107 Walfor	(245), 61	H
 Irregularity of the action of the, 61 Left auriculo-ventricular aperture of, obstructed, Malformation, (239), 59 Malformations of, (239, 243, 245), 59, 61 Palpitation of, 61 Parasitic disease of, 61 Pulmonic aperture of, obstructed, Malfor- mation, (239), 59 Right auriculo-ventricular aperture of, obstructed, Malformation, (239), 59 Rupture of, Note, 61 Rupture of, from injury without wound or fracture, (61), 199 Septa of, incomplete, Malformation, (239), 61 septum, Auricular, incomplete, (239), 61 Valve-disease of, 57 Valves of, imperfect, Malformation, (239), 59 Wound of, 199 Heartburn from pregnancy, 135 Hellebore, Black, Poison, 181 White, Poison, 181 Hemiccania, see Brow Ague, (7), 41 Hemiplegia, 37 Hemiock, Poison, 181 Hendick, Poison, 181 Hendick ducts and gall-bladder, Cancer of, (107), 19 Malformations of, (239, 241), 107 Parasitic disease of, 107 Parasitic disease of,	- Hypertrophy of, 59	
 Left auriculo-ventricular aperture of, obstructed, Malformation, (239), 59 Malformations of, (239, 243, 245), 59, 61 Palpitation of, 61 Parasitic disease of, 61 Pulmonic aperture of, obstructed, Malformation, (239), 59 Right auriculo-ventricular aperture of, obstructed, Malformation, (239), 59 Rupture of, Note, 61 Rupture of, from injury without wound or fracture, (61), 199 Septa of, incomplete, Malformation, (239), 61 septum, Auricular, incomplete, (239), 61 Valve-disease of, 57 Valve-disease of, 57 Valves of, imperfect, Malformation, (239), 59 Septon of, 199 Heartburn from pregnancy, 135 Hellebore, Black, Poison, 181 White, Poison, 181 Hemicania, see Brow Ague, (7), 41 Hemick, Poison, 183 Water-, Poison, 183 Hempick, Poison, 181 Henlock, Poison, 181 Henlock drogwort, Poison, 183 Water-, Poison, 181 Henpatic ducts and gall-bladder, Cancer of, (107), 19 Diseases of, 107 Injuries of, (107), 203 Malformation of, 107 Parasitic disease of, 107 Parasitic disease of, 107 Paratic ducts of, 107 	- Injuries of, (61), 199	
 obstructed, Malformation, (239), 59 Malformations of, (239, 243, 245), 59, 61 Palpitation of, 61 Parasitic disease of, 61 Pulmonic aperture of, obstructed, Malformation, (239), 59 Right auriculo-ventricular aperture of, obstructed, Malformation, (239), 59 Rupture of, Note, 61 Rupture of, from injury without wound or fracture, (61), 199 Septa of, incomplete, Malformation, (239), 61 septum, Auricular, incomplete, (239), 61 Valve-disease of, 57 Walformations of the, (239, 243), 59 S9 Wound of, 199 Heartburn from pregnancy, 135 Hellebore, Black, Poison, 181 White, Poison, 181 HELLEBORUS NIGER, Venenum, 180 Heemeralopia, 49 Hemicrania, see Brow Ague, (7), 41 Hemiock, Poison, 183 Water-, Poison, 183 Henpatic ducts and gall-bladder, Cancer of, (107), 19 Diseases of, 107 Injuries of, (107), 203 Malformations of, 107 Parasitic disease of, 107 Paratic ducts of, 107 Paratic disease of, 107 Paratic ducts of, 107 Paratic ducts of, 107 Paratic disease of, 107 Paratic ducts of, 107 Paratic ducts of, 107 Paratic disease of, 107 Paratic disease of, 107 Paratic disease of, 107 Parasitic disease of, 107 Parasitic disease of, 107 Parasitic disease of, 107 	- Irregularity of the action of the, 61	H
 Malformations of, (239, 243, 245), 59, 61 Palpitation of, 61 Parasitic disease of, 61 Pulmonic aperture of, obstructed, Malformation, (239), 59 Right auriculo-ventricular aperture of, obstructed, Malformation, (239), 59 Rupture of, Note, 61 Rupture of, from injury without wound or fracture, (61), 199 Septa of, incomplete, Malformation, (239), 61 Septa of, incomplete, Malformation, (239), 61 Valve-disease of, 57 Valve-disease of, 57 Valves of, imperfect, Malformation, (239), 59 Supernumerary, Malformation, (239), 59 Wound of, 199 Heartburn from pregnancy, 135 Hellebore, Black, Poison, 181 White, Poison, 181 Hemicania, see Brow Ague, (7), 41 Hemiplegia, 37 Hemlock, Poison, 183 Water-, Poison, 183 Water-, Poison, 183 Hemp, Indian, Poison, 181 Hepatic ducts and gall-bladder, Cancer of, (107), 19 Jiseases of, 107 Jinjuries of, (107), 203 Malformations of, 107 Parasitic disease of, 107 	Left auriculo-ventricular aperture of,	-
 Palpitation of, 61 Parasitic disease of, 61 Pulmonic aperture of, obstructed, Malformation, (239), 59 Right auriculo-ventricular aperture of, obstructed, Malformation, (239), 59 Rupture of, Note, 61 Rupture of, from injury without wound or fracture, (61), 199 Septa of, incomplete, Malformation, (239), 61 septum, Auricular, incomplete, (239), 61 Valve-disease of, 57 Valves of, imperfect, Malformation, (239), 59 Septum, Auricular, incomplete, (239, 61 Valve-disease of, 57 Valves of, imperfect, Malformation, (239), 59 Supernumerary, Malformation, (243), 59 Supernumerary, Malformation, (243), 59 Wound of, 199 Heartburn from pregnancy, 135 Hellebore, Black, Poison, 181 White, Poison, 181 HELLEBORUS NIGER, Venenum, 180 Heemicrania, see Brow Ague, (7), 41 Hemilock dropwort, Poison, 183 Water., Poison, 181 Henbane, Poison, 181 Hepatic ducts and gall-bladder, Cancer of, (107), 19 Malformations of, (239, 241), 107 Malformations of, (239, 241), 107 Parasitic disease of, 107 	obstructed, Malformation, (239), 59	-
 Palpitation of, 61 Parasitic disease of, 61 Pulmonic aperture of, obstructed, Malformation, (239), 59 Right auriculo-ventricular aperture of, obstructed, Malformation, (239), 59 Rupture of, Note, 61 Rupture of, from injury without wound or fracture, (61), 199 Septa of, incomplete, Malformation, (239), 61 septum, Auricular, incomplete, (239), 61 Valve-disease of, 57 Valves of, imperfect, Malformation, (239), 59 Septum, Auricular, incomplete, (239, 61 Valve-disease of, 57 Valves of, imperfect, Malformation, (239), 59 Supernumerary, Malformation, (243), 59 Supernumerary, Malformation, (243), 59 Wound of, 199 Heartburn from pregnancy, 135 Hellebore, Black, Poison, 181 White, Poison, 181 HELLEBORUS NIGER, Venenum, 180 Heemicrania, see Brow Ague, (7), 41 Hemilock dropwort, Poison, 183 Water., Poison, 181 Henbane, Poison, 181 Hepatic ducts and gall-bladder, Cancer of, (107), 19 Malformations of, (239, 241), 107 Malformations of, (239, 241), 107 Parasitic disease of, 107 	- Malformations of, (239, 243, 245), 59, 61	H
 Parasitic disease of, 61 Pulmonic aperture of, obstructed, Malformation, (239), 59 Right auriculo-ventricular aperture of, obstructed, Malformation, (239), 59 Rupture of, Note, 61 Rupture of, from injury without wound or fracture, (61), 199 Septa of, incomplete, Malformation, (239), 61 Septum, Auricular, incomplete, (239), 61 Valve-disease of, 57 Valve-disease of, 57 Valve-disease of, 57 Valve-disease of, 57 Walves of, imperfect, Malformation, (239), 59 Septum from pregnancy, 135 Hellebore, Black, Poison, 181 White, Poison, 181 Hemicrania, see Brow Ague, (7), 41 Hemilock, Poison, 183 Water-, Poison, 183 Water-, Poison, 183 Water-, Poison, 181 Henbane, Poison, 181 Henban	- Palpitation of, 61	
 mation, (239), 59 Right auriculo-ventricular aperture of, obstructed, Malformation, (239), 59 Rupture of, Note, 61 Rupture of, from injury without wound or fracture, (61), 199 Septa of, incomplete, Malformation, (239), 61 Septum, Auricular, incomplete, (239), 61 Valve-disease of, 57 Valves of, imperfect, Malformation, (239), 59 Malformations of the, (239, 243), 59 Supernumerary, Malformation, (243), 59 Wound of, 199 Heartburn from pregnancy, 135 Hellebore, Black, Poison, 181 White, Poison, 181 Hemicrania, see Brow Ague, (7), 41 Hemilock dropwort, Poison, 183 Water-, Poison, 181 Henlock dropwort, Poison, 183 Water, Poison, 181 Henp, Indian, Poison, 181 Hepatic ducts and gall-bladder, Cancer of, (107), 19 Malformations of, (239, 241), 107 Malformations of, 107 Parasitic disease of, 107 		
 Right auriculo-ventricular aperture of, obstructed, Malformation, (239), 59 Rupture of, Note, 61 Rupture of, from injury without wound or fracture, (61), 199 Septa of, incomplete, Malformation, (239), 61 septum, Auricular, incomplete, (239), 61 Valve-disease of, 57 Valves of, imperfect, Malformation, (239), 59 Waltormations of the, (239, 243), 59 Supernumerary, Malformation, (243), 59 Wound of, 199 Heartburn from pregnancy, 135 Hellebore, Black, Poison, 181 White, Poison, 181 Hemicrania, see Brow Ague, (7), 41 Hemilock dropwort, Poison, 183 Water-, Poison, 183 Henp, Indian, Poison, 181 Henpatic ducts and gall-bladder, Cancer of, (107), 19 Diseases of, 107 Inflammation of, 107 Inflammation of, 107 Parasitic disease of, 107 	Pulmonic aperture of, obstructed, Malfor-	H
 obstructed, Malformation, (239), 59 Rupture of, Note, 61 Rupture of, from injury without wound or fracture, (61), 199 Septa of, incomplete, Malformation, (239), 61 septum, Auricular, incomplete, (239), 61 Valve-disease of, 57 Valves of, imperfect, Malformation, (239), 59 Supernumerary, Malformation, (239), 59 Supernumerary, Malformation, (243), 59 Wound of, 199 Heartburn from pregnancy, 135 Hellebore, Black, Poison, 181 White, Poison, 181 Hemicrania, see Brow Ague, (7), 41 Hemiplegia, 37 Hemiock dropwort, Poison, 183 Water-, Poison, 183 Hemp, Indian, Poison, 181 Hepatic ducts and gall-bladder, Cancer of, (107), 19 Diseases of, 107 Inflammation of, 107 Inflammation of, 107 Parasitic disease of, 107 	mation, (239), 59	-
 obstructed, Malformation, (239), 59 Rupture of, Note, 61 Rupture of, from injury without wound or fracture, (61), 199 Septa of, incomplete, Malformation, (239), 61 septum, Auricular, incomplete, (239), 61 Valve-disease of, 57 Valves of, imperfect, Malformation, (239), 59 Supernumerary, Malformation, (239), 59 Supernumerary, Malformation, (243), 59 Wound of, 199 Heartburn from pregnancy, 135 Hellebore, Black, Poison, 181 White, Poison, 181 Hemicrania, see Brow Ague, (7), 41 Hemiplegia, 37 Hemiock dropwort, Poison, 183 Water-, Poison, 183 Hemp, Indian, Poison, 181 Hepatic ducts and gall-bladder, Cancer of, (107), 19 Diseases of, 107 Inflammation of, 107 Inflammation of, 107 Parasitic disease of, 107 		-
 Rupture of, Note, 61 Rupture of, from injury without wound or fracture, (61), 199 Septa of, incomplete, Malformation, (239), 61 septum, Auricular, incomplete, (239), 61 Valve-disease of, 57 Valves of, imperfect, Malformation, (239), 59 — Malformations of the, (239, 243), 59 — Supernumerary, Malformation, (243), 59 — Supernumerary, Malformation, (243), 59 — Wound of, 199 Heartburn from pregnancy, 135 Hellebore, Black, Poison, 181 White, Poison, 181 HELLEBORUS NIGER, Venenum, 180 Heemeralopia, 49 Hemiock dropwort, Poison, 183 Water-, Poison, 183 Water-, Poison, 181 Henbane, Poison, 183 — Water-, Poison, 183 — Water- Diseases of, 107 — Inflammation of, 107 — Parasitic disease of, 107 — Parasitic disease of, 107 — Perforation of, 107 — Perforation of, 107 — Water of, 107 		-
 Rupture of, from injury without wound or fracture, (61), 199 Septa of, incomplete, Malformation, (239), 61 septum, Auricular, incomplete, (239), 61 Valve-disease of, 57 Valves of, imperfect, Malformation, (239), 59 — Malformations of the, (239, 243), 59 — Multermations of the, (239, 243), 59 — Supernumerary, Malformation, (243), 59 — Supernumerary, Malformation, (243), 59 — Wound of, 199 Heartburn from pregnancy, 135 Hellebore, Black, Poison, 181 White, Poison, 181 HELLEBORUS NIGER, Venenum, 180 Hemeralopia, 49 Hemiorania, see Brow Ague, (7), 41 Hemiplegia, 37 Hemlock dropwort, Poison, 183 — Water-, Poison, 183 — Water-, Poison, 181 Henbane, Poison, 181 Herpatic ducts and gall-bladder, Cancer of, (107), 19 — Diseases of, 107 — Inflammation of, 107 — Malformations of, (239, 241), 107 — Parasitic disease of, 107 — Perforation of, 107 — Perforation of, 107 — Perforation of, 107 — Perforation of, 107 — Huter of, 107 		-
or fracture, (61), 199 - Septa of, incomplete, Malformation, (239), 61 - septum, Auricular, incomplete, (239), 61 - Valve-disease of, 57 - Valves of, imperfect, Malformation, (239), 59 Malformations of the, (239, 243), 59 Malformations of the, (239, 243), 59 Malformations of the, (239, 243), 59 Supernumerary, Malformation, (243), 59 - Wound of, 199 Heartburn from pregnancy, 135 Hellebore, Black, Poison, 181 - White, Poison, 181 HELLEBORUS NIGER, Venenum, 180 Hemeralopia, 49 Hemicrania, see Brow Ague, (7), 41 Hemiplegia, 37 Hemlock, Poison, 181 Hemlock dropwort, Poison, 183 - Water-, Poison, 181 Henbane, Poison, 181 Henpatic ducts and gall-bladder, Cancer of, (107), 19 Diseases of, 107 Inflammation of, 107 Malformations of, (239, 241), 107 Parasitic disease of, 107 Parasitic disease of, 107 Parasitic disease of, 107 Perforation of, 107 		
 Septa of, incomplete, Malformation, (239), 61 septum, Auricular, incomplete, (239), 61 Valve-disease of, 57 Valves of, imperfect, Malformation, (239), 59 Malformations of the, (239, 243), 59 supernumerary, Malformation, (243), 59 Wound of, 199 Heartburn from pregnancy, 135 Hellebore, Black, Poison, 181 White, Poison, 181 Hemeralopia, 49 Hemicrania, see Brow Ague, (7), 41 Hemiplegia, 37 Hemlock, Poison, 181 Henlock dropwort, Poison, 183 Water-, Poison, 181 Henp, Indian, Poison, 181 Hepatic ducts and gall-bladder, Cancer of, (107), 19 Diseases of, 107 Malformations of, (239, 241), 107 Parasitic disease of, 107 		-
61 		_
 Ventricular, incomplete, (239), 61 Valve-disease of, 57 Valves of, imperfect, Malformation, (239), 59 — Malformations of the, (239, 243), 59 — Supernumerary, Malformation, (243), 59 — Wound of, 199 Heartburn from pregnancy, 135 Hellebore, Black, Poison, 181 White, Poison, 181 White, Poison, 181 HELLEBORUS NIGER, Venenum, 180 Hemeralopia, 49 Hemicrania, see Brow Ague, (7), 41 Hemilock, Poison, 181 Hemlock, Poison, 183 Water-, Poison, 183 Water-, Poison, 183 Water-, Poison, 181 Hepatic ducts and gall-bladder, Cancer of, (107), 19 — Diseases of, 107 — Inflammation of, 107 — Malformations of (239, 241), 107 — Perforation of, 107 — Perforation of, 107 — Perforation of, 107 		_
 Ventricular, incomplete, (239), 61 Valve-disease of, 57 Valves of, imperfect, Malformation, (239), 59 — Malformations of the, (239, 243), 59 — Supernumerary, Malformation, (243), 59 — Wound of, 199 Heartburn from pregnancy, 135 Hellebore, Black, Poison, 181 White, Poison, 181 White, Poison, 181 HELLEBORUS NIGER, Venenum, 180 Hemeralopia, 49 Hemicrania, see Brow Ague, (7), 41 Hemilock, Poison, 181 Hemlock, Poison, 183 Water-, Poison, 183 Water-, Poison, 183 Water-, Poison, 181 Hepatic ducts and gall-bladder, Cancer of, (107), 19 — Diseases of, 107 — Inflammation of, 107 — Malformations of (239, 241), 107 — Perforation of, 107 — Perforation of, 107 — Perforation of, 107 	- septum, Auricular, incomplete, (239), 61	_
 Valve-disease of, 57 Valves of, imperfect, Malformation, (239), 59 Supernumerary, Malformation, (243), 59 Supernumerary, Malformation, (243), 59 Wound of, 199 Heartburn from pregnancy, 135 Hellebore, Black, Poison, 181 White, Poison, 181 White, Poison, 181 Heneralopia, 49 Hemicrania, see Brow Ague, (7), 41 Hemiplegia, 37 Hemlock, Poison, 181 Henlock dropwort, Poison, 183 Water-, Poison, 183 Water-, Poison, 183 Henp, Indian, Poison, 181 Hepatic ducts and gall-bladder, Cancer of, (107), 19 Diseases of, 107 Inflammation of, 107 Malformations of, (239, 241), 107 Perforation of, 107 Perforation of, 107 Perforation of, 107 Witer of, 107 		-
 Valves of, imperfect, Malformation, (239), 59 Supernumerary, Malformation, (243), 59 Supernumerary, Malformation, (243), 59 Wound of, 199 Heartburn from pregnancy, 135 Hellebore, Black, Poison, 181 White, Poison, 181 HELLEBORUS NIGER, Venenum, 180 Hemeralopia, 49 Hemicrania, see Brow Ague, (7), 41 Hemiplegia, 37 Hemlock, Poison, 181 Hemlock dropwort, Poison, 183 Water-, Poison, 183 Hemp, Indian, Poison, 181 Hepatic ducts and gall-bladder, Cancer of, (107), 19 Inflammation of, 107 Inflammation of, 107 Malformations of, (239, 241), 107 Perforation of, 107 Perforation of, 107 Perforation of, 107 Perforation of, 107 Witer of, 107 		_
59 - - Malformations of the, (239, 243), 59 - - - supernumerary, Malformation, (243), 59 - - Wound of, 199 Heartburn from pregnancy, 135 - Hellebore, Black, Poison, 181 - - White, Poison, 181 HELLEBORUS NIGER, Venenum, 180 - Hemeralopia, 49 - Hemicrania, see Brow Ague, (7), 41 - Hemilock, Poison, 181 - Hemlock, Poison, 181 - Hemlock dropwort, Poison, 183 - - Water-, Poison, 183 - Hemp, Indian, Poison, 181 - Hepatic ducts and gall-bladder, Cancer of, (107), 19 - - - Inflammation of, 107 - - - - - - - - - - - - - - - - Hemilock dropwort, Poison, 183 - - Henp, Indian, Poison, 181 - - Hepatic ducts and gall		_
 — Malformations of the, (239, 243), 59 — supernumerary, Malformation, (243), 59 — Wound of, 199 Heartburn from pregnancy, 135 Hellebore, Black, Poison, 181 — White, Poison, 181 — White, Poison, 181 — White, Poison, 181 — White, Poison, 181 — Hemicrania, see Brow Ague, (7), 41 Hemilock, Poison, 181 — Water-, Poison, 183 — Water-, Poison, 183 — Water-, Poison, 183 — Water-, Poison, 181 Hemp, Indian, Poison, 181 Hepatic ducts and gall-bladder, Cancer of, (107), 19 — — Diseases of, 107 — Inflammation of, 107 — Malformations of, (239, 241), 107 — Parasitic disease of, 107 — Perforation of, 107 — Perforation of, 107 		-
 — — supernumerary, Malformation, (243), 59 — Wound of, 199 Heartburn from pregnancy, 135 Hellebore, Black, Poison, 181 — White, Poison, 181 — White, Poison, 181 — White, Poison, 181 Hemeralopia, 49 Hemicrania, see Brow Ague, (7), 41 Hemiplegia, 37 Hemlock, Poison, 181 — Water-, Poison, 183 — Water-, Poison, 183 — Water-, Poison, 183 — Water-, Poison, 183 — Indian, Poison, 181 Henbane, Poison, 181 Hepatic ducts and gall-bladder, Cancer of, (107), 19 — — — Inflammation of, 107 — — — Malformations of, (239, 241), 107 — — — Parasitic disease of, 107 — — — — Parasitic disease of, 107 — — — Ulcer of, 107 		_
59 - Wound of, 199 Heartburn from pregnancy, 135 Hellebore, Black, Poison, 181 - White, Poison, 181 - HELLEBORUS NIGER, Venenum, 180 - Hemeralopia, 49 - Hemicrania, see Brow Ague, (7), 41 - Hemiplegia, 37 - Hemlock, Poison, 181 - Hemlock, Poison, 181 - Hemlock dropwort, Poison, 183 - - Water-, Poison, 183 - Henbane, Poison, 181 - Hepatic ducts and gall-bladder, Cancer of, (107), 19 - - — Diseases of, 107 - - — Inflammation of, 107 - - — Malformations of, (239, 241), 107 - - — Parasitic disease of, 107 - - — Perforation of, 107 - - — Wither of, 107 -		
 Wound of, 199 Heartburn from pregnancy, 135 Hellebore, Black, Poison, 181 White, Poison, 181 White, Poison, 181 HELLEBORUS NIGER, Venenum, 180 Hemeralopia, 49 Hemicrania, see Brow Ague, (7), 41 Hemiplegia, 37 Hemlock, Poison, 181 Hemlock dropwort, Poison, 183 Water-, Poison, 183 Water-, Poison, 181 Henbane, Poison, 181 Hepatic ducts and gall-bladder, Cancer of, (107), 19 — Diseases of, 107 — Inflammation of, 107 — Malformations of, (239, 241), 107 — Parasitic disease of, 107 — Perforation of, 107 		_
Heartburn from pregnancy, 135 - Hellebore, Black, Poison, 181 - - White, Poison, 181 - HELLEBORUS NIGER, Venenum, 180 - Hemeralopia, 49 - Hemicrania, see Brow Ague, (7), 41 - Hemilock, Poison, 181 - Hemlock, Poison, 181 - Hemlock dropwort, Poison, 183 - - Water-, Poison, 183 - Water-, Poison, 181 - Henbane, Poison, 181 - Hepatic ducts and gall-bladder, Cancer of, (107), 19 - Diseases of, 107 - Inflammation of, 107 - Malformations of, (239, 241), 107 -		
Hellebore, Black, Poison, 181 White, Poison, 181 HELLEBORUS NIGER, Venenum, 180 Hemeralopia, 49 Hemicrania, see Brow Ague, (7), 41 Hemiplegia, 37 Hemlock, Poison, 181 Hemlock, Poison, 181 Hemp, Indian, Poison, 183 Water-, Poison, 183 Henbane, Poison, 181 Hepatic ducts and gall-bladder, Cancer of, (107), 19 Inflammation of, 107 Injuries of, (107), 203 Parasitic disease of, 107		_
 White, Poison, 181 HELLEBORUS NIGER, Venenum, 180 Hemeralopia, 49 Hemicrania, see Brow Ague, (7), 41 Hemiplegia, 37 Hemlock, Poison, 181 Hemlock dropwort, Poison, 183 Water-, Poison, 183 Water-, Poison, 181 Henbane, Poison, 181 Hepatic ducts and gall-bladder, Cancer of, (107), 19 — Diseases of, 107 — Inflammation of, 107 — Malformations of, (239, 241), 107 — Parasitic disease of, 107 — Perforation of, 107 — Perforation of, 107 		
HELLEBORUS NIGER, Venenum, 180 Hemeralopia, 49 Hemicrania, see Brow Ague, (7), 41 Hemiplegia, 37 Hemlock, Poison, 181 Hemlock dropwort, Poison, 183 - Water-, Poison, 183 Henp, Indian, Poison, 181 Henbane, Poison, 181 Hepatic ducts and gall-bladder, Cancer of, (107), 19 - — Diseases of, 107 - — Inflammation of, 107 - — Malformations of, (239, 241), 107 - — Parasitic disease of, 107 - — Perforation of, 107 - — Ulcer of, 107		_
Hemeralopia, 49 - Hemicrania, see Brow Ague, (7), 41 - Hemiplegia, 37 - Hemlock, Poison, 181 - Hemlock dropwort, Poison, 183 - - Water-, Poison, 183 - - Water-, Poison, 183 - Hemp, Indian, Poison, 181 - Hepatic ducts and gall-bladder, Cancer of, (107), 19 - - — Diseases of, 107 - - — Inflammation of, 107 - - — Malformations of, (239, 241), 107 - - — Parasitic disease of, 107 - - — Perforation of, 107 - - — Ulcer of, 107 -		
Hemicrania, see Brow Ague, (7), 41 - Hemiplegia, 37 - Hemlock, Poison, 181 - Hemlock dropwort, Poison, 183 - - Water-, Poison, 183 - Hemp, Indian, Poison, 181 - Henbane, Poison, 181 - Hepatic ducts and gall-bladder, Cancer of, (107), 19 - - — Diseases of, 107 - - — Inflammation of, 107 - - — Malformations of, (239, 241), 107 - - — Parasitic disease of, 107 - - — Perforation of, 107 - - — Ulcer of, 107 -		
Hemiplegia, 37 - Hemlock, Poison, 181 - Hemlock dropwort, Poison, 183 - - Water-, Poison, 183 - Hemp, Indian, Poison, 181 - Henbane, Poison, 181 - Hepatic ducts and gall-bladder, Cancer of, (107), 19 - - — Diseases of, 107 - - — Inflammation of, 107 - - — Malformations of, (239, 241), 107 - - — Parasitic disease of, 107 - - — Perforation of, 107 - - — Ulcer of, 107 -		_
Hemlock, Poison, 181 - Hemlock dropwort, Poison, 183 - - Water-, Poison, 183 - Hemp, Indian, Poison, 181 - Henbane, Poison, 181 - Hepatic ducts and gall-bladder, Cancer of, (107), 19 - - — Diseases of, 107 - - — Inflammation of, 107 - - — Inflammations of, (239, 241), 107 - - — Obstruction of, 107 - - — Parasitic disease of, 107 - - — Perforation of, 107 - - — Ulcer of, 107 -		
Hemlock dropwort, Poison, 183 - - Water-, Poison, 183 - Hemp, Indian, Poison, 181 - Henbane, Poison, 181 - Hepatic ducts and gall-bladder, Cancer of, (107), 19 - Diseases of, 107 - Inflammation of, 107 - Malformations of, (239, 241), 107 - Parasitic disease of, 107 - Perforation of, 107 -		_
 Water-, Poison, 183 Hemp, Indian, Poison, 181 Henbane, Poison, 181 Hepatic ducts and gall-bladder, Cancer of, (107), 19 ————————————————————————————————————		-
Hemp, Indian, Poison, 181 - Henbane, Poison, 181 - Hepatic ducts and gall-bladder, Cancer of, - (107), 19 - - - Diseases of, 107 - - - Inflammation of, 107 - - - Injuries of, (107), 203 - - - Malformations of, (239, 241), 107 - - - - Parasitic disease of, 107 - - - Perforation of, 107 - - - - - - - - - - - - - - - - - - - - - - - - - - - - - - - - - - - - - - - - - - - - -		
Henbane, Poison, 181 - Hepatic ducts and gall-bladder, Cancer of, - (107), 19 - - - Inflammation of, 107 - - - Injuries of, (107), 203 - - - Malformations of, (239, 241), 107 - - - Parasitic disease of, 107 - - - Perforation of, 107 - - Perforation of, 107		_
Hepatic ducts and gall-bladder, Cancer of, (107), 19 - Diseases of, 107 - Inflammation of, 107 - Inflammation of, 107 - Malformations of, (239, 241), 107 - Obstruction of, 107 - Parasitic disease of, 107 - Ulcer of, 107 -		_
(107), 19		-
		_
		-
		_
— — — Malformations of, (239, 241), 107 — — — — Obstruction of, 107 — — — — Parasitic disease of, 107 — — — — Perforation of, 107 —		-
		_
Parasitic disease of, 107 Perforation of, 107 Ulcer of, 107		
— — — Perforation of, 107 — — — Ulcer of, 107 _		
Ulcer of, 107		
		1
		1

HER

Iereditary Syphilis, Definition, 15 lernia, Abdominal, see H. or ectopia of the intestine through the abdominal walls, Malformation, (245), 99, 101 Iernia of the bladder, 115 - (or ectopia) of brain, Malformation, (245), 35 - cerebri (from injury), 191 lernia, Diaphragmatic, see Hernia or ectopia of the intestines through the diaphragm, Malformation, (245), 99 Iernia, Epigastric, 99 - of the Fallopian tube, 127 - Femoral, 101 - (or ectopia) of the heart, (245), 61 - Incisions for (for their subdivision, see, Incisions for Hernia), 225 - Inflamed, 99 - Inguinal, 99 - - Congenital, (245), 99 - - Direct, 99 - -- Incomplete, 99 - — Oblique, 99 - - Scrotal, 99 - of the intestines, 99 - (or ectopia) of the intestines, Malformation, (245), 99, 101 - - - - - through the diaphragm, Malformation, (245), 99 - - - - - through the abdominal walls, Malformation, (245), 99 - - - - through the umbilicus, Malformation, (245), 99 - Irreducible, 99 - Ischiatic, 101 - (or ectopia) of lungs, Malform., (245), 77. - Lumbar, 99 - Obstructed, 99 - Obturator, 101 - Operations for, 225 - of the ovary, 125 - Perineal, 101 - Pudendal, 101 - Reducible, 99 - of the stomach, 97 - Strangulated, 99 - Umbilical, 99 - Umbilical, see Hernia or ectopia of intestines through the umbilicus, Malformation, (245), 99- of the uterus, 129 - vaginal, 101

HER

Hernia of the vagina, 131 - - Cystocele, 131 ----- Rectocele, 131 - Ventral, 99 Hernia Abdominalis, v. H. INTESTINORUM PER ABDOMEN, Deformitas ingenita, (244), 98 HERNIA DIAPHRAGMATICA, Deformitas ingenita, (244), 98- EPIGASTRICA, 98 - FEMORALIS, 100 - INFLAMMATA, 98 - INGUINALIS, 98 - - IMPERFECTA, 98 - - INGENITA, (244), 98 — — RECTA, 98 - - SCROTALIS, 98 - INTESTINORUM, 98 - ISCHIADICA, 100 - LUMBARIS, 98 - OBSTRUCTA, 98 - OBTURATORIA, 100 - OVARII, 124 - PERINEALIS, 100 - PUDENDALIS, 100 - REPONENDI PATIENS, 98 - - NON PATIENS, 98 - STRANGULATA, 98 - TUBI FALLOPIANI, 126 - UMBILICARIS, 98 Hernia umbilicaris, vide H. INTESTINORUM PER UMBILICUM, Deformitas ingenita, (244), 98 HERNIA UTERI, 128 - UTERI IN GRAVIDIS, 136 - VAGINÆ, 130 - VAGINALIS, 100 - VENTRICULI, 96 - VENTRALIS, 98 - VESICÆ, 114 HERNIA SIVE ECTOPIA CEREBRI, Deformitas ingenita, (244), 34 --- cordis, (244), 61

----- PER ABDOMEN, (244), 98

HYD

HERNIA SIVE ECTOPIA INTESTINORUM PER SEP-TUM TRANSVERSUM, (244), 98 - - - UMBILICUM, (244), 98 - -- PULMONUM, (244), 76 Hernial sac, Closure of, with fibrinous effusion, 101 - Diseases of, 101 — — Dropsy of, 101 - - Inflammation of, 101 - - Laceration of, 101 - - Moveable bodies in, 101 - - Suppuration of, 101 Herpes, Note, 167 Herpes preputialis, (117), 167 HERPES PRÆPUTH, (116), 166 Hexathyridium venarum, Parasite, (233), 67 - pinguicola, Parasite, (233), 125 Hip, Amputation of, Operation, 221 - Dislocation of, 211 Hooping cough, (71), 9 Hordeolum, 49 Hospital gangrene, 9 Housemaid's knee, see Enlarged bursa patellæ, 161 Humerus, fracture of, 207 Hydatids of the Tænia, see Cysticercus and Echinococcus, Parasites, (233) HYDRARGYRUS, Venenum, 176 Hydrocele, 123 - Congenital, 123 - Encysted, 123 - Infantile, 123 - of the cord, 121 - - Diffused, 123 ----- Encysted, 123 - Paracentesis of, Operation, 231 HYDROCELE FUNICULI SEMINALIS, 120 Hydrocephalus, Acute, see Tubercular meningitis, (33), 25 Hydrocephalus, Chronic, 33 HYDROCEPHALUS LONGUS, 32 Hydrochloric acid, Poison, 179 Hydrogen, Sulphuretted, Poison, 185 HYDROGENII SULPHURETUM, Venenum, 184

EXPLANATIONS.—The names for common use are printed in Egyptian type, Latin names proper in ROMAN SMALL CAPITALS, and Synonyms, which are not to be employed in the registration of diseases, in *Italics*. The figures refer to the page where the disease is to be met with; the figures without brackets indicating where the disease should be registered; and the figures within brackets where the disease is entered for the sake of classification only, and not for registration. HYD

Hydronephrosis, Definition, 111 Hydrophobia, (187), 39 Hydrophthalmia, 47 HYDROPS, (28) - ARTICULORUM, 152 - CYSTICUS OVARII, 124 - PERICARDII, 56 - RENUM, 110 - TUBI FALLOPIANI, 126 - VELAMENTORUM HERNIARUM, 100 Hydrorrhœa of the uterus, 127 - - - from pregnancy, 137 HYDRORRHŒA UTERI, 126 Hydrothorax, Definition, 79 Hymen, Imperforate, 131 Hyoid bone, Dislocation of, 197 - - Fracture of, 197 Hyoscyamus, Poison, 181 Hyperæsthæsia, (173), 41 - of the female breast, 149 HYPERÆSTHÆSIA MAMMÆ FŒMINEÆ, 148 HYPERTROPHIA, (30) HYPERTROPHIA CEREBRI, 32 - CORDIS, 58 - CUTIS, 170 - GLANDULARUM, 66 - GLANDULÆ THYMI, 70 - LABRORUM STRUMOSA, (80), 24 - LIENIS, 106 - LINGUE, 90 - MAMMÆ FŒMINEÆ, 146 - MAMMILLÆ VIRILIS, 150 - MEMBRANÆ PITUITOSÆ, 54 - NASI, 54 - OSSIUM, 150 - OVARII, 124 - RENUM, 112 - UTERI, 128 - VESICÆ, 114 - VULVÆ, 130 Hypertrophy, (31) Hypertrophy of bones, 151 --- bones of the face, 83 - - bladder, 115 — — brain, 33 - - breast, female, 147 -- - glands, 67 - - gums, 85 --- heart, 59 - - - left side of the, 59

INC Hypertrophy of the, heart, right side of, 59

- - kidney, 113 — — lips, scrofulous, (81), 25 — — male mamilla, 151 — — nose, 55 --- ovary, 125 - - pituitary membrane, 55 ---- skin, 171 - - spleen, 107 - - thymus gland, 71 ----- tongue, 91 — — vulva, 131 Hypochondriasis, Definition, 41 - from pregnancy, 135 Hypospadic fissure of the urethra, Malformation, (243), 115 Hysteralgia during pregnancy, 137 Hysteria, 39 Hysteritis during pregnancy, see Metritis, 137 Humerus, Fracture of, 207 Icterus, see Jaundice, 105 Ichthyosis, 169 Idiotcy, (245), 41 Iliac and pelvic abscesses following parturition, 145 IMBECILLITAS, 176 Imbecility, 41 Impacted calculus in the male urethra, 119 Impaired vision, 47 Imperforate hymen, 131 Impetigo, 167 Impotence, 125 IMPEDIMENTA CORPOREA PARTUI OBSTANTIA, 138 IMPERFECTA EXPLICATIO PULMONIS, 76 Incision for anal fissure, Operation, 227 - for fistula in ano, Operation, 227 - - hernia, Operation, 225 - - for radical cure, 227 - - - strangulation, 225 ____ with opening sac, 227 - - - without opening sac, 227 - of joints, Operation, 219 - - sphincter ani, Operation, 227 - for stricture of the rectum, Operation, 227 - - ulcer of the rectum, Operation, 227 Incisions, Operations, 225 Incomplete inguinal hernia, 99

Incontinence of urine, 117

(284)

INC

INCONTINENTIA URINÆ, 116 Indian hemp, Poison, 181 - tobacco, Poison, 183 Indurated bubo, Syphilitic, 13 Induration of the gums in infancy, 85 Infant exposure, 189 INFANTIA LINGUÆ VEL MUTORUM SURDITAS, Deformitas ingenita, (244), 54 Infantile convulsions, 39 - inguinal hernia, 99 - paralysis, (159), 37 Infantile remittent fever, see Enteric fever, 5 INFANTIUM EXPOSITIO, 188 Inflamed hernia, 99 INFLAMMATIO, (28) INFLAMMATIO CÆCI INTESTINI, 96 - CEREBRI, 32 - COLIS, 120 — CONJUNCTIVÆ, 42 -- DIFFUSA MEMBRANÆ CELLULOSÆ, 8 - DUCTUUM JECINORIS ET VESICULÆ FELLIS, 106 - DURÆ MATRIS, 32 - EPIGLOTTIDIS, 70 - EXULCERANS, (28) - FORAMINIS AURIS, 52 - GLANDULÆ PROSTATÆ, 116 - - THYROIDIS, 68 - GLANDULARUM, 66 ------ BRONCHIALIUM, (68), 78 - - MESENTERII, 108 - - SALIVOSARUM, 94 - GONORRHOÏCA, (28) - ITINERIS URINÆ VIRILIS, 118 - LABIORUM, 130 - LIGAMENTI LATI, 126 - MAMMÆ FŒMINEÆ, 146 - MAMMARUM IN PUERPERIS, (144), 146 - MAMMILLÆ VIRILIS, 150 - MEDULLÆ IN SPINA, 34 - MEMBRANÆ CELLULOSÆ, 160 -- MUSCULORUM, 156 --- NERVORUM, 36 - OVARII, (118), 124

INF INFLAMMATIO PALPEBRARUM, 48 - PLÆ MATRIS, 32 - PLASTICA, (28) - PODAGRICA, (28) — РУЛЕМІСА, (28) — — ET ABSCESSUS JECINORIS, 104 - RETINÆ, 46 - RHEUMATICA, (28) - STRUMOSA, (28), 25 - SUPPURANS, (28) - SYPHILITICA, (28), 14 - TENDINUM, 158 - TONSILLARUM, 90 - TUNICÆ VAGINALIS, 122 - UTERI, 126 ----- GRANULOSA, 126 - VAGINÆ, 128 - VASORUM LYMPHIFERORUM, 66 - VELAMENTORUM HERNIARUM, 100 - VENTRICULI, 94 - - EX VENENIS IRRITANTIBUS, (94), 176-186 Inflammation, Arrangement of the varieties of, (29) - of the alveoli, 85 --- arachnoid, 33 - - brain, Note, 33 - - breast, female, 147 ----- conseq. on parturition, (145), 147 - - broad ligament, 127 - - bronchial glands, (69), 79 — — cellular tissue, 161 - - dental periosteum, 85 ----- Rheumatic, 85 - - dental pulp, 83 - Diffuse (of the cellular tissue), 9 - of the dura mater, Note, 33 - - epiglottis, 71 — — external meatus, 53 ---- eyelids, 49 - gall-bladder, 107 - glands, 67

EXPLANATIONS.—The names for common use are printed in Egyptian type, Latin names proper in ROMAN SMALL CAPITALS, and Synonyms, which are not to be employed in the registration of diseases, in Italics. The figures refer to the page where the disease is to be met with; the figures without brackets indicating where the disease should be registered ; and the figures within brackets where the disease is entered for the sake of classification only, and not for registration.

INF

Inflammation of glands, Syphilitic, (69), 15 - Gonorrhœal, (29) - Gouty, (29) - Granular, of the cervix of the uterus, 127 - of the gums, 85 - - hepatic ducts, 107 - hernial sac, 101 — — labia, 131 - liver, Pyæmic, 105 - - lungs, Pyæmic, 75 - - lymphatics, 67 - male mammilla, 151 — — membrana tympani, 53 - Mercurial, of dental periosteum, (177), 85 - of the mesenteric glands, 109 ----- muscles, 157 --- nerves, 37 — — ovary, (119), 125 - - penis, 121 - pia mater and arachnoid, 33 - Phosphoric, and necrosis of the alveoli, (179), 87- Plastic, (29) - of the prostate gland, 117 - Pyæmic, (29), 11 ---- of the liver, (105), 11 ------ lungs, (75), 11 - Rheumatic, (29) - - of the dental periosteum, 85 - of the salivary glands, 95 - Scrofulous, (29), 25 - of the spinal cord, Note, 35 - Suppurative, (29) - Syphilitic, (29), 13 - - of the glands, (69), 15 - of the tendons, 159 - - thyroid gland, 69 - - tunica vaginalis, 123 - Ulcerative, (29) - of the uterus, 127 - - Granular, of the cervix, 127 Inflammatory inducation in the newly born, 161 Influenza, (71), 9 INGUEN GONORRHOICUM, 116 - SYPHILITICUM INDURATUM, (68), 12 - - SUPPURANS, (68), 14 Inguinal hernia, 99

INJ Ingrown toe-nail, 173 Injection, Subcutaneous, Poison, 187 INJURIA, (30) - MULTIPLEX, 188 INJURIÆ, 188 INJURIÆ A TERGO, 200 - CHEMICÆ PALPEBRIS ET OCULO ILLATÆ, 194 - EXEDENTIUM IN PHARYNGE ET ŒSOPHAGO, 196 - IN ARTERIIS, (64), 192-208 ----- CAPITE, 190 ----- CERVICE, 196 ---- CORDE, (60), 198 - - CORPORE UNIVERSO, 188 - - DUCTIBUS JECINORIS ET VESICULA FELLIS, (106), 200- - INTESTINIS, (100), 200 - - JECINORE, (104), 200 ----- LARYNGE, (72), 188, 196 - MEDULLA SPINÆ SINE COGNITA FRACTURA, 200- - MEMBRIS INFERIORIBUS, 208 - - - SUPERIORIBUS, 204 - NERVIS CEREBRI ILLATÆ, 192 - IN OCULO, 192 - - ORGANIS ABSORBENTIBUS, 212 - - PERITONÆO, (108), 200 - - PLEURA, (78), 198 — — RECTO INTESTINO ET ANO, (102), 202 — — TESTICULO, (122), 202 - NON IN CLASSES DISTRIBUTÆ, 212 - SINGULARES, 190 - IN UTERO, 202 - UTERO GRAVIDO ILLATÆ, 204 - VASIS ILLATÆ IN CAPITE, 192 - -- -- CERVICE, 196

INJ

INJURIÆ VASIS ILLATÆ IN FACIE, 192 - - - MEMBRIS SUPERIORIBUS, 204 - VASIS LYMPHIFERIS ILLATÆ, (68), 212 INJURIES, 189 Injuries of the abdomen, 201 - - absorbent system, 213 - - anus, (103), 203 - - arteries, (65), 193-209 - - alveoli, Mechanical, (Note, 192), 89 — — auricle, (53), 193 - - back, 201 — — bladder, (115), 203 - - cerebral nerves, 193 - Chemical, of the eyelids and eye, 195 - of the chest, 199 ----- dental periosteum, Mechanical, 89 ---- ear, (53), 193 - - eye, 193 ---- face, 193 - gall-bladder, (107), 201 - - head, 191 ----- heart, (61), 199 - General, 189 — of the intestines, (101), 201 - - kidney, (113), 201 - - larynx, (73), 189, 197 - - liver, (105), 201 - Local, General note, 191 - of the lower extremities, 209 - - lung, (77), 199 - - lymphatics, (69), 213 - neck, 197 - not classified, 213 - of the parts within the orbit, 195 - - pelvis, 203 - - penis, (121), 203 — — pericardium, (57), 199 - - peritoneum, (109), 201

INT

Injuries of the pharynx and œsophagus by corrosive substances, (93, 95), 197 - - pleura, (79), 199 - - pregnant uterus, 205 — — rectum, (103), 203 - - spinal cord, 201 — — stomach, (97), 201 — — testicle, (123), 203 — upper extremities, 205 — — urethra, male, (119), 203, 205 ----- pregnant, 205 ------ veins, (67), 193-209 ------ of the abdomen, 203 ----- chest, 199 — — — — face, 193 — — — head, 193 - - - lower extremity, 209 — — — — neck, 197 — — — — pelvis, 205 - - - upper extremity, 205 Injury, (31) - Multiple, 189 - Total disorganisation of the eye from, (195), 49 INOPIA LACTIS, 146 - VIRILITATIS, 124 Insane, Paralysis of the, (37), 41 Insanity, see Disorders of the intellect, 41 INSIPIENTIA (INGENITA), 40 Intellect, Disorders of the, 41 Intermittent fever, see Ague, 7 Internal ear, Cancer of (55), 19 - Diseases of, 55 - - imperfect, Malformation, (237), 55 - - Malformations of, (237), 55 - - Organic disease of, 55 Internal strangulation, 99 - urethrotomy, Operation, 227 Intertrigo, 163 INTESTINA IMPERVIA VEL DEFICIENTIA, Deformitas ingenita, (238), 100

EXPLANATIONS .- The names for common use are printed in Egyptian type, Latin names proper in ROMAN SMALL CAPITALS, and Synonyms, which are not to be employed in the registration of diseases, in Italics. The figures refer to the page where the disease is to be met with ; the figures without brackets indicating where the disease should be registered; and the figures within brackets where the disease is entered for the sake of classification only, and not for registration.

INT

INTESTINA PERFORATA, 96 - IN SE SUSCEPTA, 98 Intestinal cramp, from pregnancy, 135 Intestinal worms, see Parasitic disease of intestines, (232-3), 99 Intestines, Abscess in the subperitoneal tissue of the, 97 - Cancer of, (101), 25 - Colloid of, (101), 25 — Concretions in, (101), 203 - Dilatation of, 99 - Diseases of, 97 - Ectopia of, Malformation, (245), 99, 101 - Fistula of, 99 — Foreign bodies in, (101), 203 - Hæmorrhage of, 99 - Hernia of (for subdivision, see Hernia), 99 - Hernia or Ectopia of, Malformation, (245), 99, 101 - Internal strangulation of, 99 - mesenteric, 99 - mesocolic, 99 - Intussusception of, 99 - Injuries of, (101), 201 - impervious, Malformation, (239), 101 - Malformations of, (239, 245), 99, 101 - Non-malignant tumours of, 101 - Obstruction of, 99 - Paralysis of, 101 -- Parasitic disease of, 101 - Perforation of, 97 - Polypus of, 101 - strangulation of, Internal, 99 - Stricture of, 99 - Ulceration of, 97 Intussusception (of intestine), 99 Inversion of the bladder, 115 - - uterus, 129 Iodine, Poison, 179 IODIUM, Venenum, 178 IRIDECTOMIA, Opus chirurgicum, 214 Iridectomy, Operation, 215 Iris, Diseases of the, 45 - Fissure of the, Malformation, (241), 45 - Malformations of, (241), 45 - Wounds of the, 195 Iritis, 45 Iritis, Arthritic, 45 - Gonorrhœal, 45 - Rheumatic, 45 - Scrofulous, (45), 25

JAW Iritis, Sequelæ of, 45 - Syphilitic, (45), 15 - Traumatic, 45 Iron, Poison, 179 Irreducible hernia, 99 Irregular ague, 7 - dentition, 87 Irregularity of the heart's action, 61 - - in position, 87 - - - in time of eruption, 87 Irritability of the bladder, 117 Irritable stump, 41 Irritant poisons, Gastritis from, Note, (95). 177-187 Irritants, Mechanical, Poison, 187 IRRITATIO ORTA EX CIMICE, 174 - - CRABRONIBUS ET APIBUS, 174 - - LEPTOTRICE AUTUMNALI, 174 - - PEDICULO, 174 - - PULICE, 174 - - URTICIS, ALHSQUE PLANTIS ACULEATIS, 174 Irritation caused by bees, 175 _ _ _ chigoe, 175 ---- cimex, 175 — — — leptothrix autumnalis, 175 ---- nettles, 175 ----- pediculus, 175 ____ pulex, 175 — — — stinging insects, 175 ____ plants, 175 — — — wasps, 175 ISCHIAS, 40 Ischiatic hernia, 101 Ischuria renalis, see Suppression of urine, 113 Itch, see Scabies, 175 Ivory tumour, (21) Jaundice, 105 - manifested at birth, (245), 105 - during pregnancy, 135 Jaw, Lower, absent or defective, Malformation, 237 - Defective growth of, (237), 89 - - Dislocation of, 193 - - Fracture of, 193

Jaws, Adhesion of, by cicatrix, 83

- Cancer of, (83), 19

JAW

Jaws, Cartilaginous tumour of, 83 - Cyst of, 83 - Diseases of, 83 - Fibrous tumour of, 83 - Myeloid tumour of, 83 - Osseous tumour of, 83 - Vascular tumour of, 83 **JECUR ADIPOSUM**, 104 - LARDACEUM, 104 - PRÆTER NATURAM EXIGUUM, (104), 238 Joints, Abscess of, 153 — Pyæmic, of, (153), 11 - Ankylosis of, 153 - Cancer of, (155), 19 - Deformity of, from ankylosis, 153 - Diseases of, Note, 153 - Dropsy of, 153 - Excision of, Operation, 219 - Extension of stiff and deformed, Operation, 219 - Incision of, Operation, 219 Joints, Loose body in, see Loose cartilage in, 155 Joints, Loose cartilage in, 155 - - Removal of, from, Operation, 219 - Neuralgia of, 155 - Non-malignant tumours of, 155 - Operations on, Note, 219 - Perforation of, Note, 155 - Scrofulous disease of, (153), 25

Keratitis, 45 - Chronic interstitial, 45 - with suppuration, 45 KERATITIS INTERIOR LONGA, 44 - SUPPURANS, 44 Kidney, Abscess of, 111 - absent, Malformation, (241), 111 Kidney, Amyloid disease of, see Lardaceous, 111 Kidney, Atrophy of, 113 --- Bright's disease of, 111 - Calculus of, 113

--- Cancer of, (113), 19

LAC Kidney, Contracted granular, see Granular K., 111 Kidney, Cyst, Simple, of, 113 - Urinary, of, (from injury), 113 - Diseases of, 111 - Double, Malformation, (243), 113 - Fatty, 111 Fibrinous deposit in, 111 Kidney, Gouty, see Granular K., 111 Kidney, Granular, 111 - Hypertrophy of, 113 - Injuries of, (113), 201 - Lardaceous, 111 - Lobulated, Malformation, (241), 113 - Malformations of, (241, 243), 113 - Moveable, 113 - Non-malignant tumours of, 113 - Parasitic disease of, 113 - Tubercle of, (113), 25 Kidney, Waxy, see Lardaceous K., 111 Knee-joint, Amputation at, 221 - Dislocation of, 211 Knee, Housemaid's, see Enlarged bursa patellæ, 161 Knee, Knock-, 155 Knee, Out-, see Bow-leg, 155 Knock-knee, 155 Kyphosis, see Angular deformity of spine, 157 Labia, Eczema of, (131), 167 - Inflammation of, 131 - Œdema of, 131 Labour, Premature, 139 LABRUM LEPORINUM, Deformatis ingenita, (240), 80 Laburnum, Poison, 183 LAC VENENATUM, Venenum, 184 LACERATIO ARTERIARUM, (64), 192-208 - CAPSULÆ OPACÆ, Opus chirurgicum, 216 - CEREBRI SINE FRACTURA, 192 - PERINEI IN PARTURIENTIBUS, 142 - UTERI IN PARTURIENTIBUS, 142

- VAGINÆ, 130

EXPLANATIONS .- The names for common use are printed in Egyptian type, Latin names proper in ROMAN SMALL CAPITALS, and Synonyms, which are not to be employed in the registration of diseases, in Italics. The figures refer to the page where the disease is to be met with; the figures without brackets indicating where the disease should be registered; and the figures within brackets where the disease is entered for the sake of classification only, and not for registration.

LAC

LACERATIO VAGINÆ IN PARTURIENTIBUS, 142 --- VALVARUM CORDIS, 58 --- VELAMENTORUM HERNIARUM, 100 - VENTRICULI, 96 - VESICÆ IN PARTURIENTIBUS, 142 Laceration of arteries, (65), 193-209 - - hernial sac. 101 - - bladder during parturition, 143 ----- brain, without fracture, 193 - - opaque capsule, Operation, 217 ---- perineum during parturition, 143 - - stomach, Spontaneous, 97 — — uterus during parturition, 143 ---- during parturition, 143 Lachrymal apparatus, Abscess of, 49 - Diseases of, 49 - Fistula of, 49 ---- Operation for, 215 -gland, Diseases of, 49 - obstruction, 49 --- Operation for, 215 LACHRYMARUM CURSUS INTERCLUSUS, 48 Lacunar abscess, 117 Lardaceous disease, (31) - kidney, 111 - liver, Note, 105 - spleen, 107 Larva of the gadfly, Parasite, (234), 101 Laryngeal catarrh, 71 Laryngismus stridulus, (73), 39 Laryngitis, 73 Laryngotomy, Operation, 225 LARYNGOTOMIA, Opus chirurgicum, 224 Larynx, Abscess of, 73 - absent or imperfect, Malformation, (239), 73 - Burns and scalds of, (197), 189 - Cancer, Epithelial, of, (73), 19 - Contraction of, 73 - Cyst of, 73 - Diseases of, 71 --- Foreign bodies in, (73), 197 - Fracture of the cartilages of, 197 - Injuries of, (73), 189, 197 - Malformations, (239), 73 - Non-malignant tumours of, 73 - Necrosis of the cartilages of, 73 - Phthisical disease of, Note, (73), 25 - Polypus of, 73

LIN

Larynx, Syphilitic disease of, Note, (73), 15 - Ulcer of, Note, 73 - Warty growth of, 73 LARYNX ET TRACHEA AUT NULLA AUT INCHOA-TA, Deformitas ingenita, (238), 72 Lateral curvature of the spine, 157 Lathyrus, Poison, 185 — Paralysis from, (39), 185 Laurel water, Poison, 181 Lead, Poison, 177 — Blue gum from, (87), 177 - colic, (101), 177 - palsy, (39), 177 - Stain of conjunctiva from, (177), 43 Leg, Amputation of, Operation, 221 - Fracture of (both bones), 209 Lens, Depression of, Operation, 217 - Diseases of, 47 -- Dislocation of, from contusion, 195 - Extraction of, Operation, 215 - Malformations of, (245), 47 - Congenital cataract of, (245), 47 - Parasitic disease of, 47 - Solution of, Operation, 215 - Wounds of, 195 Lentigo, 169 Lepra, see Psoriasis, 165 LEPRÆ VERÆ, (170), 22 Leprosy, True, Definition, (171), 23 Leptomiti, Parasites, 235 Leptothrix autumnalis, Irritation caused by, 175 Leptothrix buccalis, Parasite, (234), 81 Leucocythæmia, 107 Leucoderma, 169 Leucoma, see Opacity of the Cornea, 45 Leucorrhæa, see Catarrh of the Vagina, 129 - - - during pregnancy, 137 - of the Uterus, see Catarrh of, 127 Lichen, Note, 165 Lichen lividus, see Purpura, Note, (165), 27 LIEN LARDACEUS, 106 Lien cereus, vide LIEN LARDACEUS, 106 Ligaments, Relaxation of, 155 LIGATURA ARTERIARUM, Opus chirurgicum, 216Ligature on arteries, Operation, 217 Lightning stroke, 189 Limbs, Operation for cicatrices of, 227 Linear atrophy of the skin, 171 LINGUA FRENATA, 90

U

LIP Lip, Hare-. (For subdivision, see Hare-lip, (241), 81)- Operation for, 229 Lipoma, see Fatty tumour, (21) Lips, Cancer of, (81), 19 - Cyst of, 81 - Diseases of, 81 - Fissure of, Malformation, (241), 81 -- Malformations of, (241), 81 - Operation for cicatrices of, 227 - Scrofulous hypertrophy of, (81), 25 - Syphilitic ulcer of, (81), 15 - Ulcer of, 81 LIPPITUDO, 42 **LITHOTOMIA**, 224 Lithotomy, 225 - Bilateral, 225 - Lateral, 225 - Median, 225 - Recto-perineal, 225 - Supra-pubic, 225 LITHOTRIPSIS, 224 Lithotrity, 225 Liver, Abscess of, Note, 105 ---- Pyæmic, (105), 11 - Acute atrophy of, 105 Liver, Amyloid disease of, see Lardaceous L., 105 Liver, Cancer of, (105), 19 - Cirrhosis of, 105 - Colloid of, (105), 19 Liver, Congestion of, see Simple enlargement of, 105 Liver, Cyst of, 105 - Diseases of, 105 - Fatty, 105 - Fibroid deposit of, 105 - Injuries of, (105), 201 - Lardaceous, Note, 105 - Malformations of, (239), 105 - Non-malignant tumours of, 105

- Parasitic disease of, 105
- preternaturally small, Malformation, (239), 105

LOO

Liver, Pyæmic inflammation and abscess of, (105), 11Liver, Scrofulous disease of, see Lardaceous L., Note, 105 Liver, Simple enlargement of, 105 - Syphilitic deposit of, (105), 15 - Thickening of the capsule of, 105 - Tubercle of, (105), 25 Liver, Waxy, see Lardaceous L., 105 LOBELIA INFLATA, Venenum, 182 Lobular pneumonia, 75 Local cancer, 19 -- colloid, 19 LOCAL DISEASES, Explanation, 29 - Diseases, Arrangement of, (29) - Injuries, General note, 191 - paralysis, Note, 37 - scrofulous affections, Note, 25 - syphilitic affections, 15 LOCO MOTA OSSA IN MEMBRIS INFERIORIBUS, 210 - - PATELLA, 210 - MOTÆ PHALANGES MANUS, 206 - MOTUM CAPUT SUR.E, 210 ----- GENU, 210 - - JUGULUM A PARTE OSSIS PECTORIS, 206 - MOTUS ASTRAGALUS, 210 - - CARPUS PRIMAQUE PARS PALME, 206 ---- CUBITUS, 206 - -- METATARSUS ET PHALANGES, 210 - - PES CIRCA TALOS, 210 ----- PES CALCANEUM INTER ASTRAGULUMQUE, 210 - - POLLEX MANUS, 206 Locomotion, Diseases of the Organs of, 151 Locomotor ataxy, 37 LOLIUM TEMULENTUM, Venenum, 182 Long-sight, 49 Loose bodies in the tunica vaginalis, 123

EXPLANATIONS .- The names for common use are printed in Egyptian type, Latin names proper in ROMAN SMALL CAPITALS, and Synonyms, which are not to be employed in the registration of diseases, in Italics. The figures refer to the page where the disease is to be met with; the figures without brackets indicating where the disease should be registered; and the figures within brackets where the disease is entered for the sake of classification only, and not for registration.

L00 Loose body in joint, see Loose cartilage in joint, 155 Loose cartilage in joint, 155 - - Removal of, from joint, Operation, 223 Lordosis, see Anterior Curvature of the Spine, 157 Loss of Eyelashes, see Madarosis, 51 Loss or perversion of the sense of smell, 57 Lower extremities conjoined, Malformation, 243 - - absent, Malformation, 237 - - Injuries of (for their subdivision, see Extremity, Lower, Injuries of), 209 Lower extremity, one absent, Malformation, 237 Lower jaw absent or defective, Malformation, (239), 89 Lumbago, 13 Lumbar abscess, 157 - hernia, 99 Lung, Abscess of, 75 ---- Pyæmic, (75), 11 - absent or deficient, Malformation (239), 77 - Acute miliary tuberculosis of, (77), 25 - Cancer of, (77), 19 - Cirrhosis of, 77 - Collapse of, 77 - Congestion of, Passive, 77 - Diseases of, 75 - Ectopia of, Malformation, (245), 77 - Emphysema of, 77 - - Interlobular, 77 ---- Vesicular, 77 - Foreign bodies in, (77), 197 - Gangrene of, 75 - Hernia or Ectopia of, Malformation, (245), 77 - Injuries of, (77), 199 — Malformations of, (239, 245), 77 - Œdema of, 77 - Parasitic disease of, 77 - Pyæmic inflammation and abscess of, (75), 11 - Rupture of, from injury, 199 - Syphilitic deposit in, (77), 15 - Tuberculosis of the, Acute Miliary, (77), 25 - Wound of, 199 Lupus, Definition, (55, 173), 23 - Chronic, 23 - Exedens, Definition, 23 Lymphatic fistula, 67

MAL

Lymphatics, Bursting of, 69 - Inflammation of, 67 - Obliteration of, 67 - Obstruction of, 67 - Suppuration of, 67 - Varicosity of, 67 - Wounds of, (69), 213 MACULA ARGENTEA, 172 MACULÆ METALLICÆ IN CONJUNCTIVA, 43 Madarosis, 51 Madura foot, see Mycetoma, 175 MAGNITUDO MUTATA, (28) MALA CONCOCTIONIS APPARATUS GRAVIDIS INCI-DENTIA, 134 - GENITALIUM GRAVIDIS INCIDENTIA, 136 - GRAVIDIS INCIDENTIA, 132 - NERVORUM APPARATUS GRAVIDIS INCIDENTIA, 132 - PARTURIENTIBUS INCIDENTIA, 138 — PUERPERIS INCIDENTIA, 142 - SANGUINIS APPARATUS GRAVIDIS INCIDENTIA, 134 - SPIRITUS ORGANORUM GRAVIDIS INCIDENTIA, 134 - STRUMOSA SINGULARIA, 24 - SYPHILITICA FAUCIUM ET TONSILLARUM, 92 - - PHARYNGIS, (92), 14 - URINÆ APPARATUS GRAVIDIS INCIDENTIA, 136 Male Mamilla, Cancer of, (151), 19 ---- Cyst of, 151 - Diseases of, 151 - - Hypertrophy of, 151 - - Inflammation of, 151 — — Non-malignant tumours of, 151 Male Organs of Generation, Diseases of, 121 _ _ _ Malformations of, (241, 245), 121, 123 Malformation, (31) MALFORMATIONS, CONGENITAL, 237:---Malformations of the anus (239), 103 - - arteries, (239), 65 — — auricle, (237), 53 - - bladder, (243, 245), 115 - - body generally, 237 — — bones, (237, 243), 153 — — brain, (237, 245), 35 - from coalescence of parts which should remain distinct, 243

U 2

MAL

MAL	1 COLORADO
Malformations from coalescence of two fœ-	Malfo
tuses or their parts, 245	103
- of the digestive system, (239), 87, 95, 101,	
103	
from displacements and unusual positions	
of parts of the fœtus, 245	
- from apparent duplication, 243	
- of the ear, (237, 245), 53, 55	
external meatus, (237), 53	10.0
eye, (237, 241-245), 45-51	
eyelids, (237), 51	
fauces and palate, (241), 93	
- Female organs of Generation, (241,	100 100
243), 125, 129, 131	1 marsh
- heart, (239, 243, 245), 59, 61	57-
of the muscular structure, (239), 61	- of
valves, (239, 243), 59	- 01
- hepatic ducts and gall-bladder, (239,	Malig
241), 107	Malig
	- loc
from incomplete coalescence of parts, 241	
anterior median plane, 241	- poi
posterior median plane, 243	- pu Def
- from incomplete development, 237	and the second second
- of the internal ear, (237), 55	Malig
intestines, (239, 245), 99, 101	- SCO
iris, (241), 45	Malpo
— — kidney, (241, 243), 113	MALU
— — larynx, (239), 73	Mami
lens and its capsule, (245), 47	divi
lips, (241), 81	Mamr
— — liver, (239), 105	Mania
— — lung, (239, 245), 77	- Ac
— — Male organs of Generation, (241, 245),	— Ch
121, 123	- fro
Nervous System, (237, 243, 245), 35, 37	— Pu
<u> </u>	100
— — œsophagus, (237), 95	
- Organs of Special Sense, (237), 45-57	MANL
— — ovary, (241), 125	- GR.
— — palate and fauces, (241), 93	- LOI
— — penis, (241), 121	- PU
— — pericardium, (239), 57	
- from repetition or duplication of parts,	
243	MANU

MAN

ormations of the rectum and anus, (239), Respiratory System, (239, 245), 73-77 scrotum, (243), 121 spinal cord, (237, 243), 37 spine, (243), 157 Deformity from, (243), 157 teeth, gums, and alveoli, 87 testicle, (241, 245), 123 trachea and bronchi, (239), 75 urethra, male (243, 245), 119 Urinary System, (241-245), 113, 115, 119 uterus, (241, 243), 129 Vascular System, (239, 243, 245), -61, 65 the vagina, (241, 243), 131 vulva (external female parts), (241),131 gnant Cholera, Definition, (101), 7 gnant disease, see Cancer, 15 cal fevers, see Remittent fever, Note, 7 lypus of the nose, see Cancer of, 57 rpuric fever, see Cerebro-spinal fever. finition, (33), 5 gnant pustule, Definition, (171, 187), 9 arlet fever, Definition, 5 osition of the testicle, 123 IM ALEPPENSE, 172 illa, Male, Diseases of (for their subision, see Male Mamilla), 151 mary tumour, Chronic, 149 a, Definition, 41 cute, 41 ronic, 41 om pregnancy, 135 terperal, 145 from lactation, 145 - parturition, 145 A ACUTA, 40 AVIDARUM, 134 NGA, 40 ERPERARUM, 144 A PARTU, 144 LACTANTIUM, 144

IANUS CURTA, 158

EXPLANATIONS.—The names for common use are printed in Egyptian type, Latin names proper in ROMAN SMALL CAPITALS, and Synonyms, which are not to be employed in the registration of diseases, in *Italics*. The figures refer to the page where the disease is to be met with; the figures without brackets indicating where the disease should be registered; and the figures within brackets where the disease is entered for the sake of classification only, and not for registration.

MAN

MANUS PEDESQUE SCAPULARUM ET COXARUM OSSIBUS INSERTI, Deformitas ingenita, 236 MANUUM PEDUMQUE DIGITI NUMERO DEFI-CIENTES, Deformitas ingenita, 236 Mastodynia, 149 - from pregnancy, 133 Mastoid cells, Diseases of, 53 MAXILLA LOCO MOTA, 192 - INFERIOR AUT NULLA AUT CURTA, Deformitas ingenita, (236), 88 MAXILLARUM COHÆRENTIA EX CICATRICE, 82 Measles, Definition, 3 Meat, Decayed, Poison, 185 - Diseased, Poison, 185 - Poisoned, 185 Meatus, External, closed, Malformation, (237), 53 - - Diseases of the (for subdivision, see External Meatus, Diseases of), 53 Meatus Urinarius, Vascular tumour of, 131 Mechanical injuries of the alveoli, 89 ---- dental periosteum, 89 ---- teeth, 89 - irritants, Poisons, 187 - obstacles to the action of the uterus during parturition, 139 Mediastinum, Abscess of, 79 - Cancer of, (79), 19, - Diseases of, 79 - Non-malignant tumours of, 79 - Wound of the anterior, 199 MEDULLA FLUIDA ALBENS, 36 - SPINÆ AUT NULLA AUT INCHOATA, Deformitas ingenita, 236 Medullary Cancer, Definition, 17 — — of the female breast, (147), 19 ---- uterus, (129), 19 Meibomian glands, Abscess in, 49 Melæna, 99 Melancholia, Definition, 41 Melanosis, see Melanotic Cancer, Definition, 17 Melanotic Cancer, Definition, 17 Melasma, 169 Melasma Addisoni, see Addison's disease, (169), 71 MEMBRA INFERIORA COMMISSA, Deformitas ingenita, 242 MEMBRANA TYMPANI PERFORATA, 52 - VULVÆ IMPERVIA, 130

MET

MEMBRANÆ PERFORATÆ DUCTUUM JECINORIS ET VESICULÆ FELLIS, 106 Membrana tympani, Diseases of, 53 - - Inflammation of, 53 — — Injuries of, (53), 193 - - Perforation of, 53 - - Ulceration of, 53 MEMBRORUM DISTENTIO, 38 - - INFANTILIS, 38 - - IN PARTURIENTIBUS, 142 ---- PUERPERIS, 144 Meningitis, Definition, 33 Meningitis, Epidemic cerebro-spinal, see Cerebro-spinal fever, (33), 5 Meningitis, Spinal, Definition, 35 - Tubercular, (33), 25 Meningitis epidemica cerebrospinalis, vide FE-BRIS CEREBROSPINALIS, (33), 4 MENINGITIS SPINALIS, 34 - TUBERCULOSA, (32), 24 Menorrhagia, 133 MENSTRUA DIFFICILIA, 132 - EXILIA, 132 Menstrua non provenientia, vide AMENORRHEA, 132 MENSTRUA IMMODICA, 132 - VICARIA, 132 Menstruation, Absent, 133 Menstruation, Deficient, see Scanty menstruation, 133 - during pregnancy, see Sanguineous discharge during P., 137 - excessive, see Menorrhagia, 133 -- painful, see Dysmenorrhœa, 133 Menstruation, Vicarious, 133 - Scanty, 133 Mentagra, see Sycosis, 169 Mercurial inflammation of the gums and dental periosteum, (177), 85 - tremor, (39), 177 Mercury, Poison, 177 Mesenteric glands, Abscess of, 109 - Cancer of, (109), 19 - Diseases of, 109 - Enlargement of, 109 - Inflammation of, 109 - Non-malignant tumours of, 109 - Tubercle of, (109), 25 Metacarpus, Fracture of the, 207 METALLA ET SALES METALLICI, Venena, 176 Metallic Poisons, 177

294)

MET Metallic Stains of the Conjunctiva, (177, MORBI CEREBRI, 32 179), 43 - CHOROIDIS ET RETINÆ, 46 METALLIS SIMILIA, Venena, 178 - colis, 120 Metalloids, Poisons, 179 - CONCOCTIONIS APPARATUS, 80 Metatarsal bones, Amputation at, 221 - CONJUNCTIVE, 42 Metatarsus and phalanges, Dislocation of, - CORDIS, 56 211 - CORNEZ, 44 METRALGIA GRAVIDARUM, 136 **MORBI CORPORIS UNIVERSI, 2** Metritis consequent on parturition, 145 - during pregnancy, 137 - CUTIS APPARATUS, 162 Metroperitonitis, (109), 145 - DENTIUM IPSORUM, 82 Microsporon Audouini, Parasite, (235), 173 furfur, Parasite, (235), 175 106 mentagrophytes, Parasite, (235), 169 -- ENDOCARDII, 56 Miliaria, 167 Miliary tubercle of the brain, 35 - FORAMINIS AURIS, 52 Milk, Deficiency of, 147 - fever, 143 - GENITALIUM, 120 - Poisonous, 185 - VIRILIUM, 120 Millstone-maker's phthisis, 77 - GINGIVARUM, 84 Miner's asthma, 77 Mineral substances, Wound poisoned by, - -- PROSTATÆ, 116 187 Mitral valve, Disease of the, 57 - - THYROIDIS, 68 Modified small pox, 3 Mole, see Nævus pilaris, 171 ---- C.ÆCARUM, 68 Mollities atrophica cerebri, vide CEREBRUM - -- MESENTERII, 108 FLUIDUM ALBENS, 34 - - SALIVOSARUM, 94 Mollities ossium, 151 - INTESTINORUM, 96 Molluscum, (21), 173 - IRIDIS, 44 Monkshood, Poison, 181 - ITINERIS URINÆ VIRILIS, 118 Monoculus, Malformation, (243), 49 - JECINORIS, 104 MORBI ALVEOLORUM, 84 - LABRORUM, 80 - ANI, 100 - A PARTU IPSO APPARENTES, 244 - LARYNGIS, 70 APPENDICUM MUSCULORUM, 160 - ARTERIARUM, 60 - LIENIS, 106 - - CEREBRI, 34 - ARTICULORUM, 152 - LINGUÆ, 88 - AURICULÆ, 50 - AURIS, 50 - - INTERIORIS, 54 - CAPSULARUM SUPRARENALIUM, 70

MORBI CORPORIS VITREI, 46 - DUCTUUM JECINORIS ET FELLIS VESICULÆ, - FAUCIUM ET PALATI, 90 - FUNICULI SEMINALIS, 120 - GLANDULÆ LACRYMARUM, 48 - GLANDULARUM BRONCHIALIUM, (68), 78

- CELLARUM MASTOIDEARUM, 52

- MOR

- LACRYMARUM APPARATUS, 48 - LENTIS CAPSULÆQUE, 46 --- LIGAMENTI LATI, 126 - LOCORUM VIRGINALIUM, 124 - MAMMÆ FŒMINEÆ, 146 - MAMMILLÆ VIRILIS, 150 - MAXILLARUM ANTRIQUE, 82 - MEDIASTINI, 78 EXPLANATIONS .- The names for common use are printed in Egyptian type, Latin names

proper in ROMAN SMALL CAPITALS, and Synonyms, which are not to be employed in the registration of diseases, in Italics. The figures refer to the page where the disease is to be met with; the figures without brackets indicating where the disease should be registered; and the figures within brackets where the disease is entered for the sake of classification only, and not for registration.

(295)

MOR MORBI MEDULLÆ DENTIUM, 84 - MEDULLÆ ET MEMBRANARUM IN SPINA, 34 - MEMBRANÆ TYMPANI, 52 - -- CELLULOSÆ, 160 - - MUCOSÆ TYMPANI, 52 - MUSCULORUM, 156 - - APPARATUS, 156 ---- CORDIS, 58 - NARIUM, 70 - NASI, 54 - NERVORUM, 36 - - APPARATUS, 32 - OCULORUM, 42 - CESOPHAGI, 94 - ORGANORUM ABSORBENTIUM, 66 - - CORPUS MOVENTIUM, 150 - ORIS, 80 - OSSICULORUM TYMPANI, 52 - OSSIUM, 150 - OVARII, 124 - PALATI, 90 - PALPEBRARUM, 48 - PANCREATIS, 106 - PARTIUM INTRA ORBITAS SITARUM, 50 MORBI PARTIUM SINGULARUM, (28) MORBI PERICARDII, 56 - PERIOSTEI DENTIUM, 84 - PERITONÆI, 108 - PHARYNGIS, 92 - PLEURÆ, 76 - PULMONIS, 74 - RECTI INTESTINI, 100 - RENUM, 110 - SANGUINIS APPARATUS, 56 - SCLEROTICE, 44 --- SCROTI, 120 - SINGULARES DENTIUM, 84 - SPINÆ, 156 - SPIRITUS ORGANORUM, 70 - - - NON PRIVATIM SINGULORUM, 70 - TENDINUM, 158 - TESTICULI, 122 - TRACHEÆ ET BRONCHIORUM, 72 - TUBI EUSTACHIANI, 52 - - FALLOPIANI, 126 - TUNICÆ VAGINALIS, 122 - TYMPANI, 52 - URINÆ APPARATUS, 110 - UTERI, 126 - VAGINÆ, 128 - VALVARUM CORDIS, 56

MOR

MORBI VASORUM SANGUIFERORUM, 60 - VELAMENTORUM HERNIARUM, 100 - VENARUM, 64 - VENTRICULI, 94 - VESICÆ, 112 - VULV.E, 130 Morbid Exhalations, Poison, 185 - Secretions, Wound poisoned by, 187 MORBILLI, 2 MORBUS INHÆRENS AURIS INTERIORIS, 54 MORBUS ADDISONI, 70 Morbus amylodes, vide M. LARDACEUS, (30) MORBUS ARTERIARUM CORONARIARUM, 60 MORBUS BRIGHTH, 110 ----- ACUTUS, 110 ---- LONGUS, 110 Morbus Cereus, vide M. LARDACEUS, (30) MORBUS COLLODES, (30), 18 - - LIENIS, (108), 18 ------ PERITONÆI, (108), 18 Morbus coxæ, (153), 25 MORBUS CYSTICUS TESTICULI, 122 - LARDACEUS, (30) Morbus malignus, vide CARCINOMA, 14 MORBUS PARASITICUS, (30) - BRONCHIORUM, 74 - - CAVI CITERIORIS OCULI, 44 - - CEREBRI, 34 - - CONJUNCTIVE, 42 - - CUTIS APPARATUS, 172 - - DUCTUUM JECINORIS, 106 - - INTESTINORUM, 100 - - JECINORIS, 104 - - LENTIS CAPSULÆQUE, 46 ----- LIENIS, 108 - - MAMME FEMINEE, 148 - - MEMBRANÆ CELLULOSÆ, 160 - - MUSCULORUM, 158 ----- CORDIS, 60 ---- ORBITÆ, 50 --- ORIS, 80 - - PERITONÆI, 108 - -- PULMONIS, 76

(296)

MOR

MORBUS PARASITICUS RECTI INTESTINI, 102 - - VENARUM, 66 - - VENTRICULI, 96 - - VESICULÆ FELLIS, 106 - REGIUS, 104 - STRUMOSUS GLANDULARUM, (68), 24 - - TONSILLARUM, (92), 24 - SYPHILITICUS, (30) ----- CEREBRI, (34), 14 — — TESTICULI, (122), 14 MORS REPENTINA POST PARTUM, 146 MORULA, 172 Moveable bodies in hernial sac, 101 - Kidney, 113 Mouldy bread, Poison, 185 Mouth, Cancer of, 81 - Diseases of, Note, 81 - Parasitic Disease of, 81 - Wound of the neck from the, 197 Mucous cyst, (23) Multiple injury, Note, 189 Mumps, Definition, (95), 9 Muscæ volitantes, 47 Muscles, Abscess of, 157 - Atrophy of, 157 ---- Progressive, (37), 157 - Cancer of, (157), 19 - Colloid of, (159), 19 - Contraction of, 159 - Cyst of, 159 - Diseases of, 157 - Erectile tumour of, 159 - Exhaustion of, 159 - Fatty degeneration of, 157 - Gangrene of, 157 - Inflammation of, 157 - Non-malignant tumours of, 159 - Ossification of, 157 - Parasitic disease of, 159

Muscles, Progressive atrophy of, (37), 157 — Rupture of, (159), 213 - Spasm of, 159 - Syphilitic deposit in, (157), 15 Muscular atrophy, Progressive, (37), 157 Muscular rheumatism, Definition, 13 - System, Diseases of the, 157 Mussels, Poisonous, 185 MUTATIO LOCI ET POSITURA INUSITATA IN FŒTU INGENITA, Deformitas ingenita, 244 Mycetoma, 175 Mycoderms, Parasites, 235 Myelitis, Definition, 37 Myeloid tumour, Definition, (21) ----- of bones, 153 Myocarditis, 59 Myotomy, Operation, 227 MYOTOMIA, Opus chirurgieum, 226

Nævus, (21), 171 - pilaris, 171 - vascularis, (171), 67 NÆVUS VASCULOSUS, (170), 66 Nail, Ingrown, 173 Narrowing of arteries, 63 Nasal catarrh, see Coryza, 71 Naso-pharyngeal polypus, 55 NASUS CURTUS, Deformitas ingenita, (238), 56 - PROBOSCIDI SIMILIOR, Deformitas ingenita, (238), 56Nausea and vomiting from pregnancy, 135 Neck, cicatrices of, operation for, 227 — Contusions of, 197 — Injuries of, 197 - --- vessels of, 197 - Wound of, 197 ----- Cut throat, 197 - --- Gunshot, 197 - -- from the mouth, 197 — — — Superficial, 197 Neck, Wry-, 189 Necrosis, 151

EXPLANATIONS.—The names for common use are printed in Egyptian type, Latin names proper in ROMAN SMALL CAPITALS, and Synonyms, which are not to be employed in the registration of diseases, in *Italics*. The figures refer to the page where the disease is to be met with; the figures without brackets indicating where the disease should be registered; and the figures within brackets where the disease is entered for the sake of classification only, and not for registration.

- Acute, 151

NEC

Necrosis of the alveoli, 85 - - cartilages of the larynx, Note, 73 ____ Phthisical, Note, (73), 25 ____ Syphilitic, Note, (73), 15 ---- trachea, Note, 75 ----- Phthisical, Note, (75), 25 ____ Syphilitic, Note, (75), 15 — — dental tissue, 83 - - petrous bone, 55 --- spine, 155 - Phosphoric, of the alveoli, (179), 87 NECROSIS ACUTA, 150 - CARTILAGINUM LARYNGIS, 72 - CARTILAGINUM TRACHEÆ, 74 ---- PHTHISICA, (74), 24 - SPINÆ, 154 Neglect, 189 Nephritis, Acute desquamative, see Acute Bright's disease, 111 - Chronic desquamative, see Granular kidney, 111 Nephritis, Suppurative, Definition, 111 Nephritis desquamans acuta, vide Monbus BRIGHTII ACUTUS, 110 - desquamans longa, vide RENES GRANULOSI, 110 NEPHRITIS SUPPURANS, 110 Nerves, Atrophy of, 37 - Cancer of, (37), 19 - Continuity of, with nervous centres, incomplete, Malformation, (237), 35 - Diseases of, 37 - Inflammation of, 37 - Injuries of the cerebral, 193 NERVORUM CUM CENTRIS SUIS IMPERFECTA COM-MISSURA, Deformitas ingenita, (236), 34 Nervous System, Diseases of, 33 - Disorders of, from pregnancy, 133 - - Malformations of, 237 Nettle rash, see Urticaria, 163 Nettles, Irritation caused by, 175 Neuralgia, 39 - of the anus, 103 - - bladder, 117 - Facial, 39 Neuralgia of the breast, female, see Mastodynia, 149 - of joints, 155 - from pregnancy, 133

NON

Neuralgia of the rectum, 103 - - spermatic cord, 123 - - testicle, 125 NEURALGIA FACIEI, 38 - ARTICULORUM, 154 - FUNICULI SEMINALIS, 122 - GRAVIDARUM, 132 Neuralgia mammæ fæmineæ, vide MASTODYNIA, 148 - RECTI INTESTINI ET ANI, 102 - FRONTIS, (40), 6 - TESTICULI, 124 - VESICÆ, 116 Neuroma, Definition, (19), 37 NEUROTOMIA, Opus chirurgicum, 224 Neurotomy, 225 Newly born, Inflammatory induration of . the, 161 Nicotia, Poison, 183 Nipple (of the female breast), Chapped, 147 ---- Depressed, 147 Nitric acid, Poison, 179 Nitro-benzole, Poison, 181 NITROBENZOLEUM, Venenum, 180 Nitrous acid vapour, Poison, 185 Nodes, 151 NODI OSSIUM, 150 Non-malignant tumours and cysts, List of the, Explanation, (19) Non-malignant tumours, (31) - - of the abdomen, see - - of the peritoneum, 109 - - of the antrum, 83 — — — auricle, 53 ---- bones, 153 — — — brain, 35 - - - breast, female, 149 ---- bronchi, 75 ---- bronchial glands, (69), 79 - - - cellular tissue, 161 - - - conjunctiva, 43 ------ gums, 85 ----- jaws, 83 ----- joints, 155 ------ liver, 105 - - - male mammilla, 151

(298)

NON Non-malignant tumours of the mediastinum, 79 - - mesenteric glands, 109 ----- muscle, 159 _ _ _ nerves, 37 - - - nose, of the septum, 57 ---- orbit, 51 ---- ovary, 125 ---- palate, 93 ----- penis, 121 ----- peritoneum, 109 _ _ _ pleura, 79 - - - prostate gland, 117 _ _ _ rectum, 103 -- -- salivary glands, 95 — — — scrotum, 121 - -- spermatic cord, 123 _____ spinal cord, 37 ____ spine, 157 _____ stomach, 97 ____ tendons, 159 ____ testicle, 123 - - - thymus gland, 71 _ _ _ tongue, 91 ____ tonsils, 93 ____ uterus, 129 ____ vulva, 131 Nose, Abscess of the septum of the, 55 - absent, Malformation, (237), 57 - Cancer of, (55), 19 - - of the skin of the, (55), 19 - Diseases of, 55 - Fissure of, Malformation, (241), 57 — Foreign bodies in, (57), 193 - Hypertrophy of, 55 - - of the pituitary membrane of the, 55 - imperfect, Malformation, (239), 57 Nose, Lipoma of, see Hypertrophy of, 55 Nose, Lupus of, (55), 23 — Malformations of, (237-241), 57 Nose, Malignant polypus of, see Cancer of, (55),

19

OBS Nose, Non-malignant tumours of the septum of the, 57 - Operation for cicatrices of the, 227 - Perforation of the septum of the, 55 - Polypus of, 55 - - Fibrous, 55 - - Gelatinous, 55 - - Naso-pharyngeal, 55 - resembling a proboscis, Malformation, (239), 57 - Sebaceous cyst of, 55 - Ulceration of the pituitary membrane of the, 55 - Wart of, 55 Nostrils, Diseases of, 71 - Plugging of, for hæmorrhage, Operation, 219 Noxious effluvia, Poison, 185 Nux vomica, Poison, 183 Nyctalopia, 49 **OBESITAS**, 160 - CORDIS, 58 Obesity, 161

Oblique inguinal hernia, 99

Obliteration of arteries, 63 — — lymphatics, 67

---- veins, 65

Obstructio ductuum jecinoris et vesiculæ Fellis, 106 - ductus pancreatis, 106

- INTESTINORUM, 98

- TUBI EUSTACHIANI, 52

Obstruction of the hepatic ducts and gall bladder, 107

— — Eustachian tube, 53

- - intestines, 99

- Lachrymal, 49

- of lymphatics, 67

- - pancreatic duct, 107

- - thoracic duct, Note, 67

— — vena portæ, 105 — — veins, 65

(299)

OBS Obstructive valve-disease of the heart, 59 Obturator hernia, 101 Occlusion of arteries, 63 - - Fallopian tube, 127 - - orifice of the uterus, 129 - - canal of the uterus, 129 - - vulva, 131 OCULI CURTI, Deformitas ingenita, (236), 48 OCULUS FUNDITUS INJURIA CONVULSUS, (194), 48 Odontoid process, Spontaneous fracture of the, 155 **ODORATUS PERDITUS VEL PERVERSUS, 56** Edema of the glottis, 73 — — labia, 131 - - from pregnancy, 135 - - lower extremities, from pregnancy, 135 R.T.D. - chillagoa - - lungs, 77 --- scrotum, 121 - - sub-conjunctival tissue, 43 **EDEMA GLOTTIDIS**, 72 - LABIORUM VULVÆ, 130 - MEMBRORUM INFERIORUM IN GRAVIDIS, 134 - PULMONUM, 76 - SCROTI, 120 - SUB CONJUNCTIVA, 42 **ENANTHE CROCATA**, Venenum, 182 Esophagitis, 95 Esophagus, Cancer of, (95), 19 - Diseases of, 95 - Foreign bodies in, (95), 197 - impervious, Malformation, (239), 95 - Injury of, by corrosive substances, (95), 197 - Malformations of, (239), 95 - Paralysis of, (95), 37 - Perforation of, 95 - Stricture of, 95 - Ulceration of, 95 **E**SOPHAGUS IMPERVIUS, Deformitas ingenita, (238), 94- PERFORATUS, 94 ESOPHAGOTOMIA, Opus chirurgicum, 224 Esophagotomy, Operation, 225 Estrus hominis, Parasite, (234), 101 Oidium albicans, Parasite, (234), 81 Oil of bitter almonds, Poison, 181 **Oily cyst**, (23) **Old age**, Note, 177 **OLEUM CROTONIS**, Venenum, 179

OPE Onychia, Definition, 171 - maligna, 171 Onyx, see Keratitis with suppuration, 45 **Opacity** of cornea, 45 **OPERA CHIRURGICA**, 214 - ADVERSUS CICATRICES, 226 ---- MEMBRORUM, 226 - - PALPEBRARUM, 226 - - DEFORMITATES, 228 - - ECTROPION, 214 - - ENTROPION, 214 - - FISTULAM IN VENTRE, 226 - - LACRYMALEM, 214 - - RECTUM INTER ET ITER URINÆ, 226 - - - RECTUM INTER ET VAGINAM, 228 - - FRACTURAM NON COEUNTEM, 220 - - FUNGUM TESTICULI, 228 - - HÆMORRHAGIAM, 218 - - - OBTURATIO NARIUM, 218 - - OBTURATIO VAGINÆ, 218 - - LABRUM LEPORINUM, 228 ------ MORBUM GLANDULÆ LACRYMARUM, 214 - - PALATUM FISSUM, 228 - - PERINEUM RUPTUM, 228 — — PHIMOSIM, 228 - - STRABISMUM, 214 - - SYMBLEPHARON ET ANKYLOBLEPHARON, 214 - - TRICHIASIM, 214 - - TUMOREM OCULI, 214 - - ULCUS VETUSTUM, 226 - CIRCA ANEURYSMATA, 216 - - - COAGULATIO ARTIFICIOSA SANGUINIS, 218 - - - COMPRESSIO ARTERIÆ, 216 ----- CONTRECTATIO, 218 - CIRCA ARTERIAS, 216

- - - ACUPRESSURA, 216

— — — Constrictio temporaria, 216

----- LIGATURA, 216

- CIRCA ARTICULOS, 218

- -- DETRACTIO CORPORUM LIBERORUM, 218

(300)

OPE	OPE
OPERA CIRCA ARTICULOS, EXCISIO ARTICULORUM,	Operations for cataract, 215
218	- Calculi, for removal of (for subdivision,
EXTENSIO ARTICULORUM RIGIDORUM,	see Calculi, removal of), 223
218	- for chronic ulcer, 227
RESTITUTIO LOCO MOTORUM, 218	— — cicatrices, 227
SECTIO ARTICULORUM, 218	— — — of eyelid, 227
- CIRCA OCULUM APPENDICESQUE OCULI, 214	— — — — limbs, 227
- CIRCA OSSA, 220	— — — — lips, 227
EXCISIO OSSIUM, 220	neck, 227
ex capite, 220	— — — — nose, 227
TEREBRATIO, 220	- for cleft palate, 229
MEMBRIS INFERIORIBUS, 220	— — deformities, 229
SUPERIORIBUS, 220	disease of the lacrymal gland, 215
	— — ectropium, 215
REFRACTURA OSSIUM, 220	— — entropium, 215
- CIRCA PALPEBRAS, 214	- on the eye and its appendages, 215
	— — eyeball, 215
OBLITERATIO CIRSOCELES, 218	— — eyelids, 215
	— — — for tumour, 215
- IN IPSO OCULO, 214	— for fistula, abdominal, 227
- REFICIENTIA, 226	— — — in ano, 227
OPERATIONS, SURGICAL, 215	— — — lacrymalis, 215
- for abdominal exploration, 225	— — — recto-urethral, 227
— — abdominal fistula, 227	recto-vaginal, 229
— — anal fissure, 227	— — — utero-vesical, 229
- on aneurisms, 217	vesico-vaginal, 229
by artificial coagulation of blood,	- for fracture, ununited, 221
219	— — fungus testis, 229
compression of the artery, 217	- hare-lip, 229
	— — hernia, Note, 225
	strangulation of, 225
- for ankyloblepharon, 215	with opening of the sac, 227
on arteries, 217	
— — — by acupressure, 217 — — — ligature, 217	
temporary constriction, 217	- for hæmorrhage, 219 by plugging the nostrils, 219
- on bones, 221	
by excision, 221	rectum, 219 vagina, 219
by excision, 221	
by trephining, 221	
by trephining, 221	
upper extremities, 221	- $ -$
trunk, 221	reduction of dislocations, 219
by refracture, 221	removal of loose bodies, 219

(301)

OPE
Operations for, lacrymal gland, disease of,
215
lacrymal obstruction, 215
- not classified, 229
- for opening the stomach, Gastrotomy, 225
perineal rupture, 229
- protrusion of the tubuli or fungus tes-
tis, 229
- pterygium, 215
- for the removal of calculi. (For their
division, see Calculi, Removal of), 223, 225
fœtal remains by the Cæsarean
section, 227
foreign bodies, 223
from the windpipe, 225
tumours, 223
in the orbit, 217
- Reparative, 227
- for resuscitation of drowned persons, 231
hanged persons, 231
staphyloma, 217
stricture of the rectum, 227
urethra by sudden dilatation, 227
strabismus, 215
symblepharon, 215
— — trichiasis, 215
- ulcer of the rectum, 227
ununited fracture, 221
- varicocele, for the obliteration of, 219
- varicose veins, for the obliteration of, 219
- on the veins, 219
(The other operations will be found scat-
tered through the Index under their
appropriate headings.)
Ophthalmia, see Conjunctivitis, 43
Ophthalmia, Chronic, 43
- Catarrhal, 43
- Exanthematous, 43
- Gonorrhœal, 43
Ophthalmia nconatorum, see Purulent oph-
thalmia of infants, 43
Onhthalmia Purulent 43
- of infants, 43
- Pustular, 43
- Scrofulous, (43), 25
Ophthalmia, Strumous, see Scrofulous 0., (43),
25
Ophthalmia, Tarsal, 51
OPHTHALMIA CUM CATARRHO, 42
- BXANTHEMATICA, 42

n	s	т	
~	~		

OPHTHALMIA GONORRHOÏCA, 42 - INFANTIUM PURULENTA, 42 - PURULENTA, 42 - PUSTULOSA, 42 Ophthalmia recens natorum, vide O. INFANTIUM PURULENTA, 42 OPHTHALMIA STRUMOSA, (42), 24 --- TARSI, 50 Opium, Poison, 181 Orbit, Abscess of, 51 - Cancer of, (51), 19 - Diseases of parts within, 51 --- Injuries of parts within, 195 - Non-malignant tumours of, 51 - Parasitic disease of, 51 - Wounds of parts within, 195 Orbital aneurism, (51), 63 - nerves, Affections of the, 51 Orchitis, 123 Orchitis, Gonorrhæal, see Epididymitis, 119 Organic disease of the internal ear, 55 - stricture of the male urethra, 119 Orthopnœa from pregnancy, 135 Os calcis, Dislocation of, 211 Os hyoïdes loco motum, 196 OS UTERI OCCLUSUM, 128 Osseous tumour, (21) - - of bone, (21), 153 ---- Cancellated, (21), 153 ---- Diffused, (21), 153 ---- Ivory, (21), 153 - - of the antrum, 83 ——— brain, 35 - - - breast, female, 149 — — — jaws, 83 ---- soft parts, (21) Ossicles of the tympanum, Disease of the, 53 Ossification, see Calcareous degeneration, (31) - of the arteries, see Calcareous Degeneration of, 61 - - cerebral arteries, see Calcareous Degeneration of, 35 . Ossification of muscles, 157 Ossification of the pleura, see Adhesions of, 79 - of the valves of the heart, see Calcareous Degeneration of, 59 **Ossis petrosi necrosis**, 54 Osteo-arthritis, Chronic, Definition, 13 — — of joints, (155), 13 --- of the spine, (157), 13 Osteo myelitis, 151

302)

OST Osteo sarcoma, Definition, (19) Osteoid cancer, Definition, Note, 17 OSTIA CORDIS OBSTRUCTA VEL IMPERFECTA, Deformitas ingenita, (238), 58 OSTIUM AORTICUM OBSTRUCTUM VEL IMPER-FECTUM, (238), 58 DEXTRUM CORDIS OBSTRUCTUM, (238), 58 - PULMONALE OBSTRUCTUM, (238), 58 - SINISTRUM CORDIS OBSTRUCTUM, (238), 58 Ostitis, 151 **OSTOARTHRITIS LONGA**, 12 - ARTICULORUM, (154), 12 - SPINÆ, (156), 12 **OSTOMYELITIS**, 150 OSTOSARCOMA, (18) **Ovarian** paracentesis, 229 Ovariotomy, 227 **OVARIUM LOCO MOTUM**, 124 - TRANSLATUM, 124 Ovary, Abscess of, 125 - absent, Malformation, (241), 125 Ovary, Alveolar, gelatinous and colloid tumour of, see Complex Cystic Tumour of, 125 Ovary, Atrophy of, 125 - Cancer of, (125), 19 - Complex cystic tumour of, 125 ____ with intracystic growths, 125 - Cutaneous or piliferous cyst of, 125 Ovary, Cysto-sarcoma of, see Complex cystic Tumour of, 125 Ovary, Cyst of, containing tegumentary structures, 125 - Dentigerous cyst of, 125 Ovary, Dermoid cyst of, see Cutaneous or piliferous cyst of, 125 Ovary, Diseases of, 125 - Dislocation of, 125 - Encysted tumour of, 125 - Fibrous tumour of, 125 - Hæmorrhage of, 125 - Hernia of, 125 - Hypertrophy of, 125 - Inflammation of, (119), 125

_ Malformations of, (241), 125

PAL

Ovary, Non-malignant tumours of, 125 — Parasitic disease of, 125 — Transplantation of, 125 — Tubercle of, (125), 25 Over-distention of the uterus, 139 Overlying, Asphyxia from, 189 Oxalate of lime calculus, 115 Oxalic acid, Poison, 179 Oxidum CARBONICUM, Venenum, 184 Oxyuris vermicularis, Parasite, (233), 101 Ozœna, 55

Painful Menstruation, see Dysmenorrhœa, 133 Painful subcutaneous tumour, (19) Painful subcutaneous tumour of Breast, see Fibrous tumour of, 149 Pains and cramp, Spurious, during pregnancy, 137 Painter's Colic, see Lead Colic, (101), 177 Palate, Adhesion of the soft, 93 - Cancer of, (93), 19 - Cleft, Malformation, (241), 93 - - Operation for, 229 - Diseases of, 91 - Fibro-cellular tumour of, 93 Fibro-cystic tumour of, 93 Palate, Fissure of, see Cleft P., Malformation, (241), 93Palate, Malformations of, (241), 93 - Non-malignant tumours of, 93 - Perforation of, 93 PALATUM FISSUM, Deformitas ingenita, (240), 92 - MOLLE ADHÆRENS, 92 - PERFORATUM, 92 Palmar ganglion, Diffused, 161 - fascia, Contracted, 159 PALPEBRÆ IMPERFECTÆ, Deformitas ingenita, (236), 51PALPEBRARUM PERPETUA CONJUNCTIO, SYMBLE-PHARON, Deformitas ingenita, (236), 51 PALPITATIO ET TUMULTUS CORDIS, 60 Palpitation and irregularity of the action of the heart, 61

PAL Palpitation and irregularity of the action of the heart during pregnancy, 135 Palsy, Lead, (39), 177 - Scrivener's, 39 - Shaking, 39 Pancreas, Abscess of, 107 - Calculi of, 107 - Cancer of, (107), 19 - Colloid of, (107), 19 - Diseases of, 107 - Obstruction of the duct of the, 107 PANIS MUCIDUS, Venenum, 184 PAPILLA MAMMÆ DEPRESSA, 146 - - EXULCERATA, 146 ----- SCISSA, 146 Paracentesis, Operation, 229 - Abdominal, 229 - Cephalic, 229 - of fluid tumours, 231 - of hydrocele, 231 - Ovarian, 229 - Pericardiac, 229 - of Spina bifida, 229 - Thoracic, 229 - Vesical, 229 --- above the pubes, 229 - - through the rectum, 229 PARACENTESIS ABDOMINIS, Opus chirurgicum, 228 - CAPITIS, 228 - HYDROCELES, 230 - OVARII, 228 - PERICARDII, 228 - SPINÆ BIFIDÆ, 228 - THORACIS, 228 - TUMORUM FLUIDORUM, 230 - VESICE, 228 - -- PER RECTUM INTESTINUM, 228 - - SUPRA PUBEM, 228 Paralysis, 37 - of the bladder, 117 - Diphtheritic, (39, 159), 9 - Facial, 39 Paralysis, General, see Paralysis of the insane, (37), 41 - of the glottis, 73 - Infantile, (159), 37 - of the insane, (37), 41 - - intestines, 101 --- from Lathyrus, (39), 185 - Local, Note, 37 - of the œsophagus, (95), 37

Paralysis of the pharynx, (93), 37 ----- tongue, (91), 37 PARALYSIS AGITANS, 38 - DIPHTHERICA, (38, 158), 8 --- EX LATHYRO, (38), 184 - -- PLUMBO, (38), 186 - FACIEI, 38 - GLOTTIDIS, 72 — INFANTILIS, (158), 36 - INSANORUM, (36), 40 - INTESTINORUM, 100 - LINGUÆ, (90), 36 - NOTARIORUM, 38 - œsophagi, (94), 36 - PHARYNGIS, (92), 36 Paralysis ex toto, vide PARALYSIS INSANORUM, (36), 40PARALYSIS VESICÆ, 116 Paraphimosis, 117 Paraplegia, 37 PARASITES, HUMAN, Note, 232 - Accidental, 234 Parasitic aphthæ, see Parasitic Thrush, 81 Parasitic disease, (31) - - of the anterior chamber of the eye, 45 ----- bone, 153 ------ the brain, 35 - - - breast, female, 149 — — — bronchi, 75 ---- cellular tissue, 161 — — — conjunctiva, 43 ---- gall bladder, 107 ----- heart, 61 - - hepatic ducts, 107 ---- kidney, 113 - - lens and its capsule, 47 ____ liver, 105 ----- lung, 77 ----- mouth, 81 — — — muscles, 159 * ---- orbit, 51 ----- ovary, 125 ----- peritoneum, 109 ---- rectum, 103 ---- spine, 157 ---- spleen, 109 ----- stomach, 97

- --- veins, 67

PAR

Parasitic thrush, 81 PARONYCHIA, 170

PAROTIDES, (94), 8 Parturition, Affections connected with, 139 - Atony of the Uterus during, 139 - Convulsions during, 143 - Hæmorrhage during, 141 - Over distention of the uterus during (for details, see Uterus, over distention of), 139 - Inversion of the uterus during, 143 - Mechanical obstacle to the action of the uterus during (for the various causes, see Uterus, Mechanical obstacle), 139 - Retention of the Placenta during, 143 - Rupture or laceration of the perineum during, 143 _ _ _ urinary bladder during, 143 ____ uterus during, 143 - - - vagina during, 143 - Affections consequent on, 143 PARTUS EMORTUUS, (146, 244), 176 - INTEMPESTIVUS, (146, 244), 176 Passive congestion of the lung, 77 Patella, Dislocation of, 211 - Fracture of, 209 Pediculus, Irritation caused by (for the species, see p. 234), 175 Pellagra, 165 Pelvic abscess, from parturition, 145 - cellulitis, 127 — — from parturition, (145), 127 - or periuterine hæmatocele, (161), 127 - peritonitis, 127 Pelvis, Contusion of, 203 - Fracture and dislocation of, 205 - - - with rupture of the bladder or urethra, 205 - Injuries of, 203 Pemphigus, 167 Penis, Abscess of, 121 - absent, Malformation, (241), 121 - Cancer of, (121), 19 --- of the body of the, (121), 19

PER Penis, Cancer of the prepuce of the, (121), 19 - Condyloma of, (121), 119 - diminutive, resembling clitoris, Malformation, (241), 121 - Diseases of, 121 - Gangrene of, 121 - Gonorrhœa affecting, (121), 117 - Injuries of, (121), 203 - Inflammation of, 121 - Malformations of, (241), 121 - Non-malignant tumours of, 121 - Syphilis affecting, (121), 15 - Wound of, 203 Pentastoma constrictum, Parasite, (234), 105 - denticulatum, Parasite, (234), 101, 105 Perforation of the hepatic ducts and gall bladder, 107 - - intestines, 97 ----- joints, Note, 155 ---- membrana tympani, 53 ---- nasal septum, 55 --- œsophagus, 95 - - palate, 93 - - stomach, Note, 97 Pericardiac paracentesis, Operation, 229 Pericarditis, 57 - Suppurative, Definition, 57 --- Tubercular, (57), 25 PERICARDITIS SUPPURANS, 56 - TUBERCULOSA, (56), 24 Pericardium absent, Malformation, (239), 57 -adherent, Note, 57 - Cancer of, (57), 19 - Diseases of, 57 - Dropsy of, 57 - Injuries of, (57), 199 - Malformations of, (239), 57 - Wounds of, (57), 199 PERICARDIUM ADHÆRENS, 56 Perincal hernia, 101 - section, Operation, 227 Perineum, Female, Rupture or laceration of, during parturition, 143 - - Operation for, 229

(305)

PER Perineum, Female, sloughing of, consequent on parturition, 115 Perineum, Male, Wound of, 203 Periosteal abscess, Acute, see Diffuse periostitis, 151 Periostitis, 151 - Diffuse, 151 PERIOSTITIS DIFFUSA, 150 PERIPNEUMONIA, 74 PERITONÆUM ADHÆRENS, 108-Peritoneal cavity, Foreign bodies in, 203 Peritoneum, Adhesions of, 109 - Cancer of, (109), 19 - Colloid of, (109), 19 - Diseases of, 109 - Injuries of, (109), 201 - Non-malignant tumours of, 109 - Parasitic disease of, 109 Peritonitis, 109 - Chronic, 109 - Metro-, (109), 145 - during parturition, 145 - Pelvic, 127 Peritonitis, Puerperal, see Metro-peritonitis, (109), 145 Peritonitis, Suppurative, 109 - Tubercular, (109), 25 PERITONITIS LONGA, 108 - PELVICA, 126 Peritonitis puerperarum, v. METROPERITONITIS, (108), 144PERITONITIS SUPPURANS, 108 - TUBERCULOSA, (108), 24 Periuterine, or pelvic hæmatocele, (161), 127 **PERNIO**, 170 PERTUSSIS, (70), 8 PESTILENTIA, 6 Petechial small pox, 3 Petit mal, see Epileptic Vertigo, 39 Petrous bone, Necrosis of, 55 Phagedæna, Definition, 9 - Sloughing, Definition, 9 PHAGEDÆNA PUTRIS, 8 Phagedænic sore, Syphilitic, 15 Phalangeal joints of the foot, Dislocation of the, 211 - - hand, Dislocation of the, 207 Phalanges of the hand, Fracture of the, 207 Pharyngitis, 93 Pharynx, Abscess of, 93

PIT

Pharynx, Cancer of, (93), 19 - Dilatation of, 93 - Diseases of, 93 — Foreign bodies in, (93), 197 - Injury of, by corrosive substances, (93), 197 - Paralysis of, 93 - Sloughing of, 93 - Syphilitic affection of, (93), 15 - Ulcer of, 93 Phimosis, 117 - Congenital, (241), 121 - Operation for, 229 Phimosis ingenita, (240), 120 Phlebitis, 65 - Adhesive, 65 - Suppurative, 65 - consequent on parturition, (145), 65 Phlebolithes, 65 PHLEBOLITHI, 64 Phlegmasia dolens, 65 - - consequent on parturition, (145), 65 PHLEGMONE PELVICA, 126 Phlegmonous Erysipelas, (161), 9 Phosphate of lime calculus, 115 Phosphoric inflammation and necrosis of the gums and alveoli, (179), 87 Phosphorous acid, Poison, 179 Phosphorus, Poison, 179 Phthiriasis, 175 - of eyelids, (51), 175 Phthirius inguinalis, Parasite, (234), 175 Phthisical affections of the larynx, Note, (73), 25- necrosis of the cartilage of the trachea, Note, (75), 25 Phthisis pulmonalis, (77), 25 Phthisis, Acute pneumonic, 77 - Chronic pneumonic, 77 Millstone-maker's, 77 PHTHISIS FABRUM MOLARIORUM, 76 - PERIPNEUMONICA ACUTA, 76 ---- LONGA, 76 Physostigmatis faba, vide FABA CALABARICA, Venenum, 182 Pia mater, Inflammation of the, 33 Piliferous cyst, (23) Pinguecula, 43 PISCES VENENATI, 184 Pituitary membrane, Hypertrophy of, 55 - - Ulceration of, 55 Pityriasis, Note, 165

(306)

PIT Pityriasis versicolor, see Tinea versicolor, Note, (165), 175 Placenta, Hæmorrhage from accidental detachment of, 143 - Retention of, from atony of the uterus, 143 - - from irregular, or hour-glass contraction, 143 - - from preternatural adhesions, 143 Plague, Definition, 7 Plastic inflammation, (29) Pleura, Adhesions of, 79 - Cancer of, (79), 19 - Diseases of, 77 - Injuries of, (79), 199 — Non-malignant tumours of, 79 - Ossification of, see Adhesions of, 79 Pleura, passive dropsy of, see Hydrothorax, 79 Pleura, thickening of, see Adhesions of, 79 - Wound of, 199 Pleurisy, 77 - Chronic, 79 - Tubercular, (79), 25 PLEURITIS, 76 - LONGA, 78 - TUBERCULOSA, (78), 24 Pleurodynia, 41 Plica Polonica, see Tinea P., 175 Plugging of the air passages, Asphyxia from, 189 Plugging of the nostrils, Operation, 219 - - rectum, Operation, 219 - vagina, Operation, 219 PLUMBUM, Venenum, 176 Pneumonia, Note, 75 - Lobular, 75 - Secondary, Note, 75 Pneumonic phthisis, Acute, 77 ---- Chronic, 77 Pneumothorax, 79 PODAGRA ACUTA, 12 - LONGA, 12 - Naso-pharyngeal, 55 - RETROCEDENS, 12

POL

Poisoned arrows, 187 - wounds, 187 - wounds, by animals having infectious disease, (187), 9 - - by cowpox, (187), 3 ---- equinia mitis, (187), 9 ----- farcy, (187), 9 — — — glanders, (187), 9 — — — hydrophobia, (187), 39 ---- malignant pustule, (187), 9 ----- rabies, (187), 39 ----- dead animal matter, 187 - - - mineral substances, 187 — — morbid secretions, 187 ----- subcutaneous injection, 187 ---- vegetable substances, 187 - - - venomous animals, 137 Poisonous cheese, 185 - fish, 185 - fungi, 185 - grain, 185 - meat, 185 - milk, 185 - mussels, 185 - sausages, 185 **POISONS**, 177 - Acid, 179 - Alkaline, 179 - Animal, 185 - Gaseous, 185 Mechanical irritant, 197 - Metalloid, 179 - Metallic, and their salts, 177 - Vegetable, 179 Polypus, Note, (19) - of the dental periosteum, 85 - - external meatus, 53 ---- gums, 85 — intestines, 101 ---- larynx, 73 - nasi, 55 - - fibrous, 55 - gelatinous, 55

FOL Polypus of the uterus, 129 POLYPUS FORAMINIS AURIS, 52 - INTESTINORUM, 100 - LARYNGIS, 72 - NASI, 54 - - GLUTINOSUS, 54 - -- FIBROSUS, 54 - - ET PHARYNGIS, 54 - UTERI, 128 - VAGINÆ, 130 Pompholyx, see Pemphigus, 167 Porrigo decalvans, see Tinea decalvans, 173 - favosa, see Tinea favosa, 173 - larvalis, see Impetigo larvalis, 167 Port-wine stain, see Nævus, 171 Post-partum hæmorrhage, 143 POSITURA PRAVA TESTICULI, 122 Potash, Poison, 179 - Bichromate of, Poison, 179 POTASSA, Venenum, 178 POTASSÆ BICHROMAS, Venenum, 178 POTASSII CYANIDUM, Venenum, 180 Potassium, Cyanide of, Poison, 181 Pregnancy, Affections connected with, 133 - Disorders of the Circulatory System connected with, 135 ---- Digestive System connected with, 135 ---- Generative System connected with, 137 ---- Nervous System connected with, 133 ---- Respiratory System connected with, 135 ---- Urinary System connected with, 137 Premature birth, (245), 147 Premature labour, 139 Prepuce abbreviated-elongated, Malformation, (241), 121 - Cancer of, (121), 19 Priapism, 121 PRIAPISMUS, 120 Prickly heat, see Lichen tropicus, 165 Primary amputation, 221 - Syphilis, Definition, 13 ---- of the tongue, (91), 15 Privation, 189 Procidentia uteri, 129 PROCIDENTIA OCULI, 50 PROCIDENTIA TUBULORUM TESTICULI, 122

PUE

PROFLUVIUM AQUOSUM EX UTERO GRAVIDARUM, 136 - LACTIS, 146 - SANGUINEUM IN GRAVIDIS, 136 Progressive muscular atrophy, (37), 157 PROLAPSIO RECTI INTESTINI, 102 - UTERI IN GRAVIDIS, 136 Prolapsus of the rectum, 103 --- connected with pregnancy, 137 Proliferous cyst, (23) Proptosis, see Protrusion of the Eye-ball, 51 Prostate gland, Abscess of, 117 - Atrophy of, 117 - Calculi of, 117 - Cancer of, (117), 19 - Chronic enlargement of, 117 - Cyst of, 117 - Diseases of, 117 Prostate gland, Enlarged lobe of, see Nonmalignant tumours of, 117 Prostate gland, Inflammation of, 117 - Non-malignant tumours of, 117 - Tubercle of, (117), 15 - Ulceration of, 117 Protrusion of the Eye-ball, 51 Protrusion of the tubuli of the testicle, 123 Prurigo, 165 - of the scrotum, (121), 165 PRURIGO SCROTI, (120), 164 Pruritus, 17S — ani, 103 - of the vulva, 131 ---- from pregnancy, (137), 131 PRURITUS VULVÆ, 130 - IN GRAVIDIS, (136), 130 Prussic acid, Poison, 181 Psoas, lumbar, and other abscesses of the spine, 157 Psoriasis, 165 Pterygium, 43 - Operation for, 215 Ptyalism, see Salivation, 95 Pubic symphisis, fissure of, Malformation, 24 Puccinia favi, Parasite, (235), 173 Pudendal hernia, 101 Puerperal convulsions, 145 - ephemera, Definition, (143), 11 - fever, Definition, Note, (143), 11 - mania, 145 - - connected with lactation, 145

x 2

 		E	
	•	10	
	-		

Puerperal mania connected with parturition, 145 Puerperal peritonitis, see Metroperitonitis, 145 Pulex irritans, Irritation caused by, 175 Pulex penetrans, (234), 175 Pulmonary apoplexy, see Pulmonary extravasation, 77 Pulmonary extravasation, 77 - lobes deficient in number, Malformation, (239), 77Pulmonic valve-disease, 59 PULMONIS IMPERFECTA EXPLICATIO, Deformitas ingenita, (244), 76 PULMONUM LOBI NUMERO DEFICIENTES, Deformitas ingenita, (238), 76 Pulsating bronchocele, 69 PUNCTIO OCULI, Opus chirurgicum, 216 Puncture of the globe of eye, Operation, 217 Pupil, Artificial, Operation, 215 PUPILLA FACTITIA, Opus chirurgicum, 214 Purpura, Definition, 27 - Hæmorrhagic, Definition, 27 - Simple, 27 PURPURA HÆMORRHAGICA, 26 - SIMPLEX, 26 Purpuric fever, Malignant, see Cerebro-spinal fever, (33), 5 **Purulent Ophthalmia**, 43 - - of infants, 43 PUSTULA MALIGNA, (170, 186), 8 Pustular Ophthalmia, 43 Pustule, Malignant, Definition, (171, 187), 9 145 Putrid exhalations, Poisons, 185 Putrid sore throat, see Sloughing sore throat, 91 Pyæmia, Definition, Note, 11 Pyæmic abscess of joints, (153), 11 ---- of heart, (59), 11 Pyæmic inflammation and abscess of the liver, (105), 11 --- of the lung, (75), 11 ____ spleen, (107), 11 Pyelitis, 111 Pyrosis, 97

REG Pyrosis from pregnancy, 135 Quartan ague, 7 Quinsy, 91 Quotidian ague, 7 Rabies, wound poisoned by, 187 RACHITIS, 24 Ranula, 81 Rectocele, 131 Recto-urethral fistula, (103), 119 - - Operation for, 227 Recto-vaginal fistula, (103, 145), 131 ---- consequent on parturition, (145), 131 ---- Operation for, 229 Recto-vesical fistula, (103), 115 Rectum, Abscess of, 103 - Cancer of, (103), 19 - Diseases of, 101 Foreign bodies in, (103), 205 - Hæmorrhage from, 103 - Injuries of, (103), 203 - Neuralgia of, 103 - Non-malignant tumours of, 103 - Malformations of, (239), 103 - Parasitic disease of, 103 - Plugging of, Operation, 219 - Prolapsus of, 103 - Stricture of, 103 - - Operation for, 227 - Sloughing of, consequent on parturition, - Syphilis of, (103), 15 - Ulceration of, 101 - - Operation for, 227 - Wound of, 203 Recurrent fibroid tumour, Definition, (21) Red softening of the brain, 33 Reducible hernia, 99 Reduction of dislocations, Operation, 219

REFRACTURA OSSIUM, Opus chirurgicum, 220 Refracture of bone, Operation, 221

Regurgitation through the valves of the heart, 59

REL

Relapsing fever, Definition, 5 Relaxation of ligaments, 155 Relaxed throat, 91 Remittent fever, Definition, 7 Removal of ball, Operation, 223 - - calculi, Operation, 223 - - biliary, Operation, 223 ------ salivary, Operation, 223 - - vesical. (For subdivision, see Calculi, Removal of). Operation, 225 - of embedded or impacted substances, Operation, 223 --- fœtal remains, Operation, 227 ---- by Cæsarean section, Operation, 227 - - foreign bodies, Operation, 223 ----- from the windpipe, Operation, 225 - - loose cartilages, Operation, 223 - - tumours, Note, Operation, 223 - - from the neighbourhood of eye, 217 Renal dropsy, Acute, see Acute Bright's disease, 111 RENES ADIPOSI, 110 Renes cerei, vide RENES LARDACEI, 110 -granulatim contracti, v. RENES GRANULOSI, 110 RENES GRANULOSI, 110 RENES IN UNUM CONJUNCTI, Deformitas ingenita, (242), 112 - LARDACEI, 110 - MOBILES, 112 - MULTIFIDI, Deformitas ingenita, (240), 112 Renes podagrici, vide RENES GRANULOSI, 110 Reparative operations, 227 RESIDUA EX PARTU IN TESTICULIS, 122 RESOLUTIO FAUCIUM, 90 - LIGAMENTORUM, 154 --- UTERI IN PARTURIENTIBUS, 138 RESPIRATIO ARTIFICIOSA, Opus chir., 230 Respiration, Artificial, Operation, 231 Respiratory system, Diseases of, 71 - - - not strictly local, 71 - - Disorders of, from pregnancy, 135 — — Malformations of, (239), 73-77 RESTITUTIO ANIMÆ A SUSPENDIO, Opus chirurgicum, 230 - - IN DEMERSES, Opus chirurgicum, 230 Resuscitation of drowned persons, Oper., 231 - - hanged persons, Operation, 231 RETENTIO SECUNDARUM IN PARTURIENTIBUS, 142 RETENTIO URINÆ, 116 Retention of the placenta, 143

RUP

Retention of urine, 117 Retina, Diseases of, 47 Retinitis, 47 Retrocedent Gout, see Acute and Chronic Gout, Note, 13 Retroflexion of the uterus, 129 Retroversion of the uterus, 129 - - during pregnancy, 137 RHAGADES, 170 - ANI, 102 Rheumatic arthritis, Chronic, see Chronic osteo-arthritis, Definition, (155), 13 - fever, see Acute rheumatism, 11 Rheumatic inflammation, (29), 11 - iritis, 45 Rheumatism, Acute, Definition, 11 - Chronic, Definition, 13 - Gonorrhœal, Definition, (119, 153), 11 - Muscular, Definition, 13 - Subacute, 11 - Synovial, Definition, (155), 13 - of the uterus during pregnancy, 137 RHEUMATISMUS ACUTUS, 10 - GONORRHOÏCUS, (118, 152), 10 - LONGUS, 12 - MUSCULORUM, 12 - SUBACUTUS, 10 — SYNOVIALIS, (154), 12 - UTERI IN GRAVIDIS, 136 Rhinoliths, 57 Ribs, Fracture of, without injury to lung, 199 ----- with injury to the lung, (77), 199 Rickets, Definition, (153), 25 Rickety curvature of the spine, (157), 25 Ringworm, see Tinea tonsurans, 173 Rodent ulcer, Definition, 2? - - of the uterus, 127 ROSA ASTURICA, 164 Roseola, 163 Rupia, 169 RUPTA EX FRACTURA VESICA, 204 - SINE VULNERE VESICA, 202 Rupture of artery, 63 ----- Partial, 63 - - abdominal muscles, with contusion, 201 ----- viscera, with contusion, 201 - of the bladder from distention, 115 - - with fracture of the pelvis, Note, 205 ---- during parturition, 143 - - - without wound, 203

(310)

RUP Rupture of the heart, Note, 61 ---- from injury, without wound or fracture, 199 ----- muscle, (159), 213 ---- perineum during parturition, 143 ---- Operation for, 229 - - sclerotic, with contusion of the eye, 193 ----- tendon, (159), 213 — — trachea, 197 - uterus during parturition, 143 Ruptured globe of the eye, see Contusion with rupture of the sclerotic, 193 Rye, Ergot of, Poison, 181 SABINA, Venenum, 178 Saccular aneurism, 63 Sacculated bladder, 115 Saint Vitus' dance, see Chorea, 39 SALES ALCALINI, Venena, 178 Salivary calculus, 95 - - Removal of, Operation, 223 - fistula, 95 Salivary glands, Abscess of, 95 --- Cancer of, (95), 19 - Diseases of, 95 - Inflammation of, 95 - - Non-malignant tumours of, 95 SALIVA FREQUENS, 94 Salivation, 95 - during pregnancy, 135 Sanguineous apoplexy, 33

cyst, (23)
discharge during pregnancy, 137
Sarcina ventriculi, Parasite, (234), 97
Sarcoptis scabiei, Parasite, (234), 175
Sausages, Poisoned, 185
Savin, Poison, 179
Scabies, 175
Scalds, Note, (173), 189
of the eye, 195

SCR Scalds of the larynx, (197), 189 Scalp, Wounds of, 191 - - - bone exposed, 191 - - - bone not exposed, 191 Scanty menstruation, 133 Scapula and arm, Amputation of, Operation, 221 - Fracture of, 207 Scarlatina, see Scarlet fever, 3 Scarlet fever, Note, 3 - - Anginose, Definition, 3 - - Malignant, Definition, 5 - - Simple, Definition, 3 Sciatica, 41 SCILLA, Venenum, 180 Scirrhus, Definition, 17 - of the female breast, (147), 19 — — uterus, (129), 19 SCIRRHUS MAMMÆ FŒMINEÆ, (146), 18 Scleriasis, see Xeroderma, 169 SCIRRHUS UTERI, (128), 18 Scleroderma, see Xeroderma, 169 Sclerostoma duodenale, Parasite, (233), 101 Sclerotic, Contused wound of the eye, with rupture of the, 193 - Diseases of, 45 - Wound of, 195 Sclerotitis, 45 Scorbutus, 26 Scorpions, Wound poisoned by, 187 Scriveners' palsy, (159), 39 Scrofula, Definition, Note, (31), 25 - with tubercle, (31), 25 - without tubercle, (31), 25 Scrofulous affections, Local, Note, 25 - deposit in the eyeball, (49), 25 - diathesis, Note, (25) — disease, (31), 25 ---- of bones, (153), 25 - - glands, (69), 25 - - - joints, (153), 25 — — of the skin, (173), 25 ----- tonsils, (93), 25

- hypertrophy of the lips, (81), 25

- inflammation, (29), 25

(311)

SCR

Scrofulous iritis, (45), 25 - ophthalmia, (43), 25 - suppuration of glands, (69), 25 Scrotal hernia, 99 Scrotum, Cancer of, (121), 19 - Diseases of, 121 - Elephantiasis of, 121 - Epithelial cancer of, (121), 19 - Fissure of, Malformation, (243), 121 — Malformations of, (243), 121 - Non-malignant tumours of, 121 - Œdema of, 121 — Prurigo of, (121), 165 - Sloughing of, 121 - Syphilis of, (121), 15 - wound of, 203 Scurvy, Definition, 27 Sebaceous cyst of the nose, 55 - tumour, (21) - - of the external meatus, 53 - - of the skin, 173 Secondary amputation, Operation, 223 - pneumonia, Note, 75 - syphilis, Definition, 15 - - of the tongue, (91), 15 Secretions, Morbid, Wounds poisoned by, 187 SECTIO ABDOMINIS, Opus chirurgicum, 224 - ADVERSUS FISTULAM IN ANO, 226 - - RHAGADAS IN ANO, 226 — — STRICTURAM RECTI INTESTINI, 226 — — ULCUS RECTI INTESTINI, 226 - C.ÆSAREA, 226 - PERINEI, 226 - SPHINCTERIS ANI, 226 SECTIONES, Opera chirurgica, 224 Semi-confluent small pox, 3 Seminal cyst, (23) Senectus, 176 Separation of the epiphyses of the lower extremity, 209 ---- upper extremity, 207 SEPTA IMPERFECTA CORDIS, Deformitas ingenita, (238), 60SEPTUM NASI PERFORATUM, 54 Septum of the nose, Abscess of the, 55 ---- Non-malignant tumours of the, 57 ---- Perforation of the, 55 Sequelæ of iritis, 45 Serous cholera, see Malignant cholera, 7 Serous cyst, (23)

SMA Serous exudation during pregnancy, 135 Shaking palsy, 39 Shingles, see Herpes zoster, 167 Short sight, 49 Shoulder-joint, Amputation at, Operation, 221 - Dislocation of, 207 Sight, Long, 49 - Short, 49 - Various defects of, 49 Silver, Poison, 179 - stain, 179 ---- of the conjunctiva, (179), 43 — — — skin, (173), 179 Simple cholera, (101), 7 - continued fever, Definition, 5 - or barren cysts, (23) - cyst of the kidney, 113 - enlargement of the liver, 105 - erysipelas, 9 - scarlet fever, Definition, 3 Sinus of the female breast, 147 Skin, Silver stain of, (173), 179 - Diseases of, 163 - Parasitic diseases of, 173 Skoliosis, see Lateral curvature of the spine, 157 Skull, Fissure of, Malformation, 243 - Fracture of the base of the, 191 ---- compound, with depression, 191 ----- without depression, 191 - - - simple, with depression, 191 - - - without depression, 191 - Wound of, Note, 191 Slough of the cellular tissue, 161 Sloughing of the bladder, 115 - - from parturition, 145 --- cervix uteri from parturition, 145 - - perineum from parturition, 145 - phagedæna, Definition, 9 - of the pharynx, 93 - rectum from parturition, 145 --- scrotum, 121 - sore, Syphilitic, 15 - sore throat, Note, 91 - of the vagina from parturition, 145

- Small pox, Definition, 3
- - Abortive, Definition, 3
- Confluent, Definition, 3
- Corymbose, Definition, 3
- Distinct, 3

SMA

Small pox, Discrete, see Distinct S. P., 3 Small pox, Hæmorrhagic, Definition, 3 - - Modified, Definition, 3 - - Petechial, 3 - - Semi-confluent, 3 — — Unmodified, 3 Smell, Loss or perversion of the sense of, 57 Snakes, Wounds poisoned by, 187 Soda, Poison, 179 Soft cancer, see Medullary cancer, Definition, 17 Soft cataract, 47 - chancre, 15 Softening, Atrophic, of the brain, see White softening of, 35 Softening, Red, of the brain, 33 - White, of the brain, Note, 35 ---- spinal cord, 37 - Yellow, of the brain, 33 Solis ictus, 32 Solution of the lens, Operation, 215 SOLUTIO LENTIS, Opus chirurgicum, 214 SORDIUM COITUS IN AURIBUS, 52 Sore, Phagedænic, Syphilitic, 15 --- Sloughing, Syphilitic, 15 - throat, 91 Sore throat, Putrid, see Sloughing S. T., 91 Sore throat, Sloughing, Note, 91 Spanish fly, Poison, 185 Spasm of the bladder, 117 - glottis, 73 Spasm of the glottis, see Laryngismus stridulus, (73), 39 Spasm of muscle, (159), 39 - of the sphincter ani, 103 Spasmodic croup, see Laryngismus stridulus, (73), 39Spasmodic cholera, see Malignant cholera, (101), 7SPASMUS MUSCULORUM, (158), 38 - ANI, 102 - GLOTTIDIS, 72 Spasmus glottidis, vide LARYNGISMUS STRIDU-LUS, (72), 38

SPI

Spasmus vesicæ, 116 Specific diseases affecting the teeth, 85 Spermatic cord, Abscess of, 119 - Diseases of, 121 - Hydrocele of, 121 ____ Diffused, 123 ____ Encysted, 123 - - Neuralgia of, 123 - - Non-malignant tumours of, 123 Spermatorrhœa, 125 SPHACELUS CERVICIS UTERI IN PUERPERIS, 144 - MEMBRANÆ CELLULOSÆ, 160 - PERINEI IN PUERPERIS, 144 - PHARYNGIS, 92 - RECTI INTESTINI IN PUERPERIS, 144 - SCROTI, 120 - VESICÆ, 114 - - IN PUERPERIS, 144 - VAGINÆ IN PUERPERIS, 144 Sphincter ani, Spasm of, 103 - -- Incision of, Operation, 227 SPHINCTERIS ANI SECTIO, Opus chirurgicum, 226 Spina bifida, (243, 157), 37 - - Paracentesis of, Operation, 229 SPINA FRACTA ET LOCO MOTA, 200 Spinal apoplexy, see Spinal hæmorrhage, 37 Spinal column, Fissure of, see Spina bifida, Malformation, (243), 37 Spinal cord, absent or imperfect, 37 - Atrophy of, 37 - - White softening of, 37 Spinal cord and its membranes, Cancer of, (37), 19 - - Diseases of, 35 ----- Fissure of, (243), 37 ----- Hæmorrhage of, 37 - - - Inflammation of, Note, 35 — — — Injuries of, 201 ----- Malformations of, (237, 243), 37 ---- Meningitis of, 35 - - - Non-malignant tumours of, 37 Spinal meningitis, Definition, 35 Spine, Abscesses of, 157 - Angular deformity of, 157

(313)

SPI Spine, Ankylosis of, 157 - Anterior curvature of, 157 --- Cancer of, (157), 19 --- Caries of, 155 - Chronic osteo-arthritis of, (157), 13 -- Curvature of, Anterior, 157 ------ Lateral, 157 ---- Rickety, (157), 19 - Deformity of, from malformation, (243), 157 - Diseases of, 155 - Fracture and dislocation of, Note, 201 - Lateral curvature of, 157 Malformations of, (243), 157 - Necrosis of, 155 - Non-malignant tumours of, 157 --- Osteo-arthritis, Chronic, of, (157), 13 - Parasitic disease of, 157 --- Psoas, lumbar and other abscesses of, 157 - Spontaneous fracture of the odontoid process of, 155 - Ulceration of ligaments and cartilages of, 157 Spleen, Abscess of, 107 Spleen, Amyloid disease of, see Lardaceous S., 107 Spleen, Cancer of, (109), 19 --- Colloid of, (109), 19 -- Congestion of, 107 - Diseases of, 107 - Fibrinous deposit in, 107 - Hypertrophy of, 107 - Lardaceous, 107 - Parasitic disease of, 109 - Pyæmic inflammation and abscess of, 107 -- Rupture of, (109), 201 - Tubercle of, (109), 25 Spleen, Waxy, see Lardaceous S., 107 Splenitis, 107 Spontaneous aneurismal varix, 63 - fracture, Note, 151 ---- of the spine, 155 - varicose aneurism, 65 Sprain of the back, 201 --- lower extremity, 209 - upper extremity, 205 Spurious pains and cramp during pregnancy, 137 Squill, Poison, 181 Stain, Metallic, of the conjunctiva, 43 - - - from lead, (177), 43

STR Stain, Metallic, of the conjunctiva, from nitrate of silver, (179), 43 — of skin, from silver, (173), 179 Staphyloma of the cornea, 45 - - sclerotic, 45 - Operation for, 217 Starvation, see Privation, 189 Stearrhœa, 169 Steatoma, 173 Steel filings, Poison, 187 Sterelmintha, Parasites, 223 Sterno-clavicular joint, Dislocation of, 205 Sternum, Fracture of, 199 - Fissure of, Malformation, 241 Stiff-neck, 13 Still-born, (147, 245), 177 Stinging insects, Death caused by, 187 - - Irritation caused by, 175 - Wounds poisoned by, 175, 187 - plants, Irritation caused by, 175 Stomach, Cancer of, (97), 19 - Chronic ulcer of, 97 - Colloid of, (97), 19 - Dilatation of, 97 - Diseases of, 95 -- Foreign bodies in, (97), 203 - Hernia of, 97 - Injuries of, (97), 201 - Laceration of, Spontaneous, 97 - Non-malignant tumours of, 97 Parasitic disease of, 97 --- Perforation of, Note, 97 - Stricture of, 97 - Ulcer of, Chronic, 97 Stomatitis, 81 Stomatitis, Gangrenous, see Cancram oris, 81 Stomatitis, Ulcerative, 81 Stomatitis, vesicular, see Thrush, 81 STOMATITIS EXULCERANS, 80 Stomatitis vesiculosa, vide APHTHE, 80 Strabismus, 51 - Operation for, 215 Stramonium, Poison, 181 Strangling, Asphyxia from, 189 Strangulated hernia, 99 - - Incision for, Operation, 225 STRANGULATIO INTERNA INTESTINORUM, 98 Strangulation, Internal, of intestines, 99 STRANGULATORUM, ASPHYXIA, 188 STREMMA A TERGO, 200 - IN MEMBRIS INFERIORIBUS, 208

----- SUPERIORIBUS, 204

(314)

STR STRICTURA CANALIS UTERI, 128 - FAUCIUM, 92 - INTESTINORUM, 98 - ITINERIS URINÆ VIRILIS, 118 - CESOPHAGI, 94 - ORIS UTERI, 126 - RECTI INTESTINI ET ANI, 102 - TUBI FALLOPIANI, 126 - VENTRICULI, 96 Stricture of the canal of the uterus, 129 — — Fallopian tube, 127 ----- fauces, 93 - - intestines, 99 - - œsophagus, 95 - - orifice of the uterus, 127 - rectum and anus, 103 - - Operation for, 227 - - stomach, 97 - urethra, male, 119 ____ Inflammatory, 119 ____ Organic, 119 ____ Spasmodic, 119 ____ Traumatic, 119 - - Operation for sudden dilatation of, 227 Strongylus bronchialis, Parasite, (232), 75 Strophulus, Note, 165 STRUMA, (30), 24 - ARTICULARIS, (152), 24 - CUM TUBERCULIS, (30), 24 - CUTIS, (173), 24 - INTERIOR OCULI, (48), 24 -- ossium, (152), 24 - SINE TUBERCULIS, (30), 24 Strumous ophthalmia, see Scrofulous 0., (43), 25 Stump, Irritable, 223 Strychnia, Poison, 183 Subacute rheumatism, 11 Subcutaneous injection, Poisoned wound, Note, 187 Sudamina, Note, 167 Sudden death after delivery, 147 SUFFUSIO, 46 - - EX VULNERE, 46

-		

SUFFUSIO INGENITA, (244), 46 - SANGUINIS, (28) - URINÆ, 118 Sulphuretted hydrogen, Poison, 185 Sulphuric acid, Poison, 179 Sun-stroke, 33 Supernumerary fingers and toes, Malformation, 243 - cavities of the heart, Malformation, (243), 61- valves of the heart, Malformation, (243), 59 SUPERANTIA NUMERO CAVA CORDIS, Deformitas ingenita, (242), 60 SUPERANTES NUMERO VALVÆ CORDIS, Deformita ingenita, (242), 58 SUPERANTES NUMERO DIGITI, Def. ingenita, 242 Suppression of urine, 113 Suppurating cyst, (23) SUPPURATIO GLANDULARUM, 66 - VASORUM LYMPHIFERORUM, 66 - VESICÆ, 114 Suppurating bubo, Syphilitic, (69), 15 - cyst, (23) Suppuration of the bladder, 115 - of glands, 67 - hernial sac, 101 - Keratitis with, 45 - of lymphatics, 67 Suppurative inflammation, (29) - nephritis, Definition, 111 - pericarditis, Definition, 57 - peritonitis, 109 - phlebitis, 65 Supra-renal capsule, Cancer of, (71), 19 - Diseases of, 71 SURDITAS, (244), 54 SURGICAL OPERATIONS, 215 Sycosis, Note, 169 Symblepharon, Malformation, (237), 51 - Operation for, 215 Synchisis, 47 Syncope, (39), 61

SYN

Syncope consequent on pregnancy, 135 Synovial cyst, (23) - membrane, Pulpy degeneration of, 153 - rheumatism, Definition, (155), 13 Synovitis, Acute, 153 - Chronic, 153 - Gouty, Definition, (155), 13 SYNOVIALIS INFLAMMATIO ACUTA, 152 ---- LONGA, 152 - - PODAGRICA, (154), 12 Syphilis, Definition, 13 - Hereditary, Definition, 15 - manifested at birth, (245), 15 - of the penis, (121), 15 - Primary, Definition, 13 - of the rectum, (103), 15 --- scrotum, (121), 15 - Secondary, Definition, 15 - Tertiary, Definition, 15 - of the tongue, (91), 15 - - vulva, (131), 15 Syphilitic bubo, (69), 15 - laryngitis, Note, (73), 15 - iritis, (45), 15 --- affections, Local, 15 - - of the fauces, (93), 15 - - - larynx, Note, (73), 15 — — — pharynx, (93), 15 ------ tonsils, (93), 15 - deposit of the liver, (105), 15 -- -- muscle, (157), 15 - disease, (31), 15 — — of bones, (153), 15 — — — brain, (35), 15 — — — testicle, (123), 15 - inflammation, (29), 13, 15 ----- of glands, (69), 15 - necrosis of the cartilages of the larynx, Note, (73), 15 ----- trachea, Note, (75), 15 - ulcer of the larynx, Note, (73), 15 ---- lips, (81), 15 SYPHILIS COLIS, (120), 14 - INGENITA, (244), 14 - INVETERATA, 14 - PRIMIGENIA, 12 ---- LINGUÆ, (90), 14 — RECTI INTESTINI, (102), 14 - SECUNDARIA, 14 - - LINGUÆ, (90), 14

TES SYPHILIS SCROTI, (120), 14 — VULVÆ, (130), 14 Syreniform fœtus, Malformation, 243

TABACUM, Venenum, 182 Tabes dorsalis, see Spinal Atrophy, 37 Tabes mesenterica, (109), 25 Tænia, Parasite (the varieties are given at p. 233), 101 Talipes calcaneus, 159 - calcaneo-varus, 159 - equinus, 159 - equino-valgus, 159 - valgus, 159 - varus, 159 Tarsal bones, Dislocation of, 211 - ophthalmia, 51 Tartaric acid, Poison, 179 TAXUS BACCATA, Venenum, 182 Teeth, Dilaceration of, 89 - Diseases of, 83 - Dislocation of, 89 - Fracture of, 89 - Friction of, 89 - Irregularity in form of, 87 ____ number of, 87 ---- position of, 87 - - - time of eruption of, S7 - Mechanical injuries of, Note, (193), 89 Teething, Note, 83 TENDO ADHÆRENS, 158 Tendons, Adhesion of, 159 - Cancer of, (159), 19 - Contraction of, 159 - Diseases of, 159 - Inflammation of, 159 -- Non-malignant tumours of, 159 — Rupture of, (159), 213 TENONTOTOMIA, Opus chirurgicum, 226 Tenotomy, Operation, 227 Tertian ague, 7 Tertiary Syphilis, Definition, 15 Testicle absent, Malformation, (241), 123 - Abscess of, 123 - Atrophy of, 123 - Cancer of, (123), 19 - Cystic disease of, 123 - Diseases of, 123 - Fœtal remains in, Malformation, (245),123 - Injuries of, (123), 203

TES Testicle, Malformations of, (241, 245), 123 -- Malposition of, (245), 123 - Neuralgia of, 125 - Non-malignant tumours of, 123 - Protrusion of the tubuli of, 123 ---- Operation for, 229 - retained in the abdomen, Malformation, (245), 123- Syphilitic disease of, (123), 15 - Tubercle of, (123), 25 TESTICULUS IN FORAMINE INGUINALI RETENTUS, Deformitas ingenita, (244), 122 - IN VENTRE RETENTUS, Deformitas ingenita, (244), 122Testis, Fungus, see Protrusion of the Tubuli of the Testicle, 123 - Hernia, see Protrusion of the Tubuli of the Testicle, 123 Tetanus, 39 Tetrastoma renale, Parasite, (233), 113 Thecal abscess, (159), 171 Thickening of the capsule of Glisson, 105 - - pleura, see Adhesions of, 79 Thigh, Amputation of, Operation, 221 Thoracic duct, Obstruction of, Note, 67 - paracentesis, 229 Thorn-apple, Poison, 181 Throat, Cut-, 197 Throat, Putrid sore, see Sloughing S. T., 91 Throat, Relaxed, 91 - Sloughing sore, Note, 91 - Sore, 91 - Ulcerated, 91 Thrombosis of arteries, 63 - of the cerebral arteries, 35 - - pulmonary artery as a cause of sudden death after delivery, 147 THROMBOSIS ARTERIARUM, 62 - - CEREBRI, 34 - IN PUERPERIS, 146 Thrush, 81 - fungus, (234), 81 - Parasitic, 81

TOO Thumb, Dislocation of, 207 Thymus gland, Cancer of, (71), 19 — — Diseases of, (79), 71 - - Hypertrophy of, 71 - - Non-malignant tumours of, 71 Thyroid gland, Cancer of, (69), 19 ---- Cyst of, 69 - Diseases of, 69 - - Inflammation of, 69 Tibia, Fracture of, 209 Tic douloureux, see Facial neuralgia, 39 Tinea decalvans (Parasite, Microsporon Audouini, 235), 173 - favosa (Parasite, Achorion Scheenleinii, 235), 173 - Polonica (Parasite, Trichoptryton sporuloides, 235), 175 - tonsurans (Parasite, Achorion Lebertii, 235), 173 - versicolor (Parasite, Microsporon furfar, 235), 175 Tobacco, Poison, 183 Toes, Amputation of, 221 - Conjoined, Malformation, 243 - deficient in number, Malformation, 237 - Supernumerary, Malformation, 243 Tongue, Abscess of, 91 - Aphthous ulcer of, 91 - Cancer of, (91), 19 - Diseases of, 89 - Hypertrophy of, 91 - Paralysis of, (91), 37 - Syphilis of, Primary, (91), 15 ----- Secondary, (91), 15 - Ulcer of, 91 - Vascular tumour of, 91 TONSILLÆ INTUMESCENTES, 90 Tonsillitis, 91 Tonsils, Cancer of, (91), 19 - Enlarged, 91 Scrofulous disease of, (93), 15 Syphilitic affection cf, 93 Tooth rash, see Strophulus, 165

TOR Torula cerevisiæ, Parasite, (234), 97 Trachea, Necrosis of the cartilages of, Note, 75 ____ Phthisical, Note, (75), 25 ____ Syphilitic, Note, (75), 15 Trachea and bronchi, Cancer of, (75), 19 - - Contraction of, 75 --- -- Diseases of, 73 - - Dilatation of, 75 ----- Foreign bodies in, (73), 197 ---- Non-malignant tumours of, 75 - - Parasitic disease of, 75 ---- Rupture of, 197 ____ Ulcer of, 75 TRACHEA RUPTA, 196 TRACHEOTOMIA, Opus chirurgicum, 224 Tracheotomy, Operation, 225 - for removal of foreign bodies from windpipe, 225 Transfusion, Operation, 231 TRANSFUSIO, Opus chirurgicum, 230 TRANSITUS PER DUCTUS CALCULORUM FELLEO-RUM, 106 Transplantation of the ovary, 125 Transposition of viscera, Malformation, 245 Traumatic aneurism, 63 - aneurismal varix, 63 - cataract, 47 - iritis, 45 - varicose aneurism, 65 TREMOR EX HYDRARGYRO, (38), 176 Tremor, Mercurial, (39), 177 Trephining, for excision of bone from the head, Operation, 221 Trichiasis, 51 - Operation for, 215 Trichina spiralis, Parasite, (232), 159 Trichinosis, 159 Trichocephalus dispar, Parasite, (232), 101 Trichophyton sporuloides, Parasite, (235), 175 Trichophyton tonsurans, see Achorion Lebertii, Parasite, (235), 173 Tricuspid valve, Disease of, 59 Triple phosphate calculus, 115 Trochanter major, Fracture of, 209 True leprosy, (171), 23 Trunk, Excision of bones from the, 221 TUBER VERRUCOSUM LARYNGIS, 72

TUM

Tubercle, 25 - of the brain, Miliary or granular, (35), 25 ----- Yellow, (35), 25 ---- bronchi, (75), 25 - - bronchial glands, (69, 79), 25 — — Fallopian tube, (127), 25 — — kidney, (113), 25 ---- liver, (105), 25 --- mesenteric glands, (109), 25 — — miliary or granular, of the brain, (35) 25 --- ovary, (125), 25 — — prostate gland, (117), 25 ---- spleen, (109), 25 — — testicle, (123), 25 - trachea and bronchi, (75), 25 - - uterus, (129), 25 TUBERCULA DEPOSITA IN CEREBRO, (34), 24 - - - MILIARIA SIVE GRANULOSA, (34), 24 - GLANDULÆ PROSTATÆ, (116), 24 - GLANDULARUM BRONCHIALIUM, (68, 78), 24 ----- MESENTERII, (108), 24 - JECINORIS, (104), 24 - LIENIS, (108), 24 - MILIARIA ACUTA PULMONIS, (76), 24 - OVARII, (124), 24 -- RENUM, (112), 24 --- TESTICULI, (122), 24 - TRACHEÆ ET BRONCHIOR 7.1, (74), 24 - TUBI FALLOPIANI, (126), 24 - UTERI, (128), 24 Tubercular degeneration of the supra-renal capsules, (71), 25 - deposit of the brain, (35), 25 - meningitis, (33), 25 — pericarditis, (57), 25 - peritonitis, (109), 25 - pleurisy, (79), 25 Tuberculosis, Acute miliary, of lung, (77), 25Tubuli of the testicle, Protrusion of the, 123 TUBUS FALLOPIANUS LOCO MOTUS, 126 Tumor adenoides mammæ fæmineæ, vide T. MAMMARUM LONGUS, 148 TUMOR ADIPOSUS, (20), 170 ----- CUTIS, 170 - - CONJUNCTIVE, 42 ----- MAMMÆ FŒMINEÆ, 148 Tumor alveolaris, glutinosus, collodes ovarii. vide TUMOR CYSTICUS MULTIPLEX O., 124

(318)

TUM TUMOR BYRSÆ, 160 - CARTILAGINOSUS, (20) - -- GINGIVARUM, 84 - - MAMMÆ FŒMINEÆ, 148 - -- MAXILLARUM, 82 - CHELOIDES, (20), 172 - CYSTICUS MULTIPLEX, (22) ----- OVARII, 124 - FIBROADIPOSUS, (18) - FIBROCALCAREUS, (18) - FIBROCARTILAGINOSUS, (20) - FIBROCELLULOSUS, (18) - - CUTIS, 170 - - FAUCIUM ET PALATI, 92 - FIBROCYSTICUS, (18) - - FAUCIUM ET PALATI, 92 - FIBROMUSCULOSUS, (18) - FIBRONUCLEOSUS, (18) - FIBROPLASTICUS, (20) - - MAMMÆ FEMINEÆ, 148 - FIBROSUS, (18) ---- CEREBRI, 34 - - MAMMÆ FŒMINEÆ, 148 - - MAXILLARUM, 82 -- repetens, (20) - GLANDULOSUS, (20) - MAMMARUM LONGUS, 148 - MYELODES, (20) - - MAXILLARUM, 82 -- osseus, (20) - - CANCELLATUS OSSIUM, (20), 152 - - CEREBRI, 34 — — DIFFUSUS OSSIUM, (20), 152 — — EBURNEUS OSSIUM, (20), 152 - MAMMÆ FEMINEÆ, 148

TUM

TUMOR OSSEUS OSSIUM, 152 - SEBACEUS, (20), 172 - - FORAMINIS AURIS, 52 - SPONGIOSUS MUSCULORUM, 158 - SUBCUTANEUS DOLENS, (18) Tumor subcutaneus dolens mammæ fæmineæ, vide TUMOR FIBROSUS M. F., 148 TUMOR VASCULOSUS, (20) - - GINGIVARUM, 84 ---- LINGUÆ, 90 - - MAMMÆ FŒMINEÆ, 148 - - MAXILLARUM, 82 - - URINÆ ITINERIS FŒMINEI, 130 - VERRUCOSUS, (20) - VILLOSUS, (20)TUMORES NON-MALIGNI; CYSTES NON-MALIGN.E., (18, 30)TUMORES NON-MALIGNI ARTICULORUM, 154 - - AURICULE, 52 - - CEREBRI, 34 - - COLIS, 120 - - CONJUNCTIVE, 42 ----- CUTIS, 170 - - FAUCIUM ET PALATI, 92 - -- FUNICULI SEMINALIS, 122 - - GINGIVARUM, 84 - - GLANDULÆ PROSTATÆ, 116 — — — тнумі, 70 - - GLANDULARUM BRONCHIALIUM, (68), 78 ------ MESENTERII, 108 - - - SALIVOSARUM, 94 - - INTESTINORUM, 100 - - JECINORIS, 104 ----- LINGUÆ, 90 - - MAMMÆ FŒMINEÆ, 148 - - MAMMILLÆ VIRILIS, 150 - - MAXILLARUM, 82 - -- LARYNGIS, 72 - -- MEDIASTINI, 78 - - MEDULLÆ IN SPINA, 36 ------ MEMBRANÆ CELLULOSÆ, 160 — MUSCULORUM, 158

- - MAXILLARUM, 82

---- NERVORUM, 36

TUM TUMORES NON-MALIGNI OSSIUM, 152 - - PARTIUM INTRA ORBITAS SITARUM, 50 - - PLEURÆ, 78 - - RENUM, 112 - - RECTI INTESTINI, 102 --- SCROTI, 120 - - TESTICULI, 122 - - TONSILLARUM, 92 - TRACHEÆ ET BRONCHIORUM, 74 - - VENTRICULI, 96 Tumour, Adenoid, of the female breast, see Chronic mammary tumour, 149 Tumour, Bursal, Definition, 161 - Cartilaginous, (21) - - of the antrum, 83 - - - breast, female, 149 ----- gums, 85 — — — jaws, 83 - Chronic mammary, 149 - Complex cystic, (23) - - of the breast, female, 149 ---- ovary, 125 - Erectile, of muscles, 159 - Fatty, Definition. (21) - - of the conjunctiva, 43 - - breast, female, 149 ------ skin, 171 - Fibro-calcareous, Definition, (19) - Fibro-cartilaginous, (21) - Fibro-cellular, Definition, (19) ----- of the fauces, 93 ---- palate, 93 _____ skin, 171 - Fibro-cystic, Definition, (19) ----- of bone, 153 ____ palate, 93 - Fibro-fatty, Definition, (19) - Fibro-muscular, Definition, (19) - Fibro-nucleated, Definition, (19) - Fibro-plastic, Definition, (21) - - - of the breast, female, 149 - Fibrous, Definition, (19) - - of the antrum, 83 ------ bladder, 115

TUN Tumour, Fibrous, of the brain, 35 ----- bone, 153 ---- breast, female, 149 ---- jaws, 83 ---- ovary, 125 — — — uterus, 129 - Glandular, Definition, (21) — Ivory of bone, (21), 153 Tumour, Molluscous, of the external meatus, see Sebaceous T. of, 53 Tumour, Myeloid, Definition, (21) - - of the antrum, 83 ---- bone, 153 ---- jaws, 83 - Osseous, (21) — — — antrum, 83 ---- bone, (21), 153 ---- Cancellated, (21), 153 ---- Diffused, (21), 153 ----- Ivory, (21), 153 ----- brain, 35 ---- breast, female, 149 ---- jaws, 83 - Recurrent fibroid, Definition, (21) - Painful subcutaneous, Definition, (19) Tumour, Painful subcutaneous, of the breast, female, see Fibrous tumour of, 149 Tumour, Sebaceous, (21) - - of the External meatus, 53 -------- skin, 173 - Vascular, (21) - - of the antrum, 83 ----- breast, female, 149 ----- gums, 85 ----- jaws, 83 - - at the meatus urinarius, 131 - - of the tongue, 91 - Villous, (21) - - of the bladder, 115 - Warty, (21) - of the Eyelids, Operation for, 215 Tumours, Fluid, Paracentesis of, Operation, 231 Tumours, Non-malignant. (For their classification and local distribution, see Nonmalignant tumours), (19, 31) Tumours, Removal of, 223 Tunica vaginalis, Diseases of, 123 - Hydrocele of, 123 - - Congenital, 123 ----- Encysted, 123

(320)

TUN Tunica vaginalis, Hydrocele of, Infantile, 123 - - Inflammation of, 123 - - Loose bodies in, 123 Tympani, Membrana, Diseases of, 53 - - Infiammation of, 53 — — Injuries of, (53), 193 - Perforation of, 53 - Ulceration of, 53 Tympanum, Diseases of, 53 - - of the mucous membrane of the, 53 ---- ossicles of the, 53 Tympanites, 99 Typhlitis, 97 Typhoid fever, see Enteric fever, Definition, 5 TYPHUS, 4 Typhus fever, Definition, 5

Ulcer, Aphthous, of the tongue, 91 - of the bronchi, 75 ---- cornea, 45 - - hepatic ducts and gall-bladder, 107 - - larynx, Note, 73 ------ Phthisical, Note, (73), 25 ----- Syphilitic, Note, (73), 15 --- lips, 81 ------ Syphilitic, (81), 15 - pharynx, 93 ---- Perforating, 93 - - - Superficial, 93 - Rodent, Definition, 23 - - of the uterus, 127 - of the skin, 171 - - stomach, Chronic, 97 - Syphilitic, of the lips, (81), 15 - of the tongue, 91 ____ Aphthous, 91 - of the trachea, 75 ----- uterus, 127 ------ Rodent, 127 Ulcerated nipple, 147 - throat, 91 Ulceration of the anus, 101

UPA Ulceration of the bladder, 113 - - cartilage, 155 - - dental pulp, 83 - - epiglottis, 71 ---- gums, 85 - - intestines, 97 - - ligaments and cartilages of the spine, 155 - - membrana tympani, 53 - - œsophagus, 95 - - pituitary membrane, 55 - - prostate gland, 117 - - rectum, 101 Ulcerative inflammation, (29) — stomatitis, 81 ULCUS APHTHODES LINGUE, 90 - CORNEZ, 44 - CUTIS, 170 - DUCTUUM JECINORIS ET VESICUL Æ FELLIS, 106 - ERODENS, 22 - ITINERIS URINÆ VIRILIS, 118 - LABRORUM, 80 - LARYNGIS, 72 - LINGUE, 90 - LONGUM VENTRICULI, 96 - PHARYNGIS, 92 - TRACHEÆ ET BRONCHIORUM, 74 - UTERI, 126 - VENEREUM DURUM, 12 ----- MOLLE, 14 - - PHAGEDÆNICUM, 14 ----- PUTRE, 14 UNGUIS OCULI, 42 **UNGUIS INVOLUTUS, 172** Umbilical hernia, 99 --- Congenital, (245), 99 Unmodified Small-pox, 3 UNOCULUS, Deformitas ingenita, (242), 48 Upas antiar, Poison, 183 - tieute, Poison, 183

(321)

UPA

UPAS ANTIARICUM, Venenum, 182 - TIEUTICUM, Venenum, 182 Upper extremity absent, Malformation, 237 - - Contusion of, 205 - Dislocation of, 207 - - Excision of bones from, Operation, 221 - - False joint of, 207 - - Foreign bodies embedded in, 205 - - Fracture of, 205 ---- Greenstick, 205 ____ Ununited, 207 - - Injuries of, 205 - - Malformations of, 237, 243 - - Separation of the epiphysis of, 205 ---- Sprain of, 205 ----- Wound of, 205 ----- of joint of, 205 Urachus patent, Malformation, 241 - persistent, Malformation, 241 URACHUS PATENS, Deformitas ingenita, 240 - PERSTANS, Deformitas ingenita, 240 URALIA, Venenum, (186), 180 Urate of ammonia calculus, 115 Ureters absent or impervious, Malformation, (241), 113 - Calculus in, 113 URETERES AUT NULLI AUT IMPERVII, 240 Uric acid calculus, 115 — oxide calculus, 115 Urethra, male, Calculus impacted in, 119 - - Diseases of, 119 - - Fissure of, Malformation, (243), 119 ----- Epispadic, (243), 119 ---- Hypospadic, (243), 119 — — Foreign bodies in, (205), 119 — — Malformations of, (243), 119 - - Rupture of, with fractured pelvis, 205 - - Stricture of, 119 - - Inflammatory, 119 ---- Organic, 119 ----- Spasmodic, 119 - - Operation for sudden dilatation of, 227 - - Urinary abscess of, 119 — — — fistula of, 119 - Female, Dilatation of, Operation, 225 Urethritis, 119 URETHROTOMIA INTERIOR, Opuschirurgicum, 226 - - DILATATIO PROMPTA STRICTURÆ, 226

UTE

Urethrotomy, Internal, Operation, 227 — — Sudden dilatation of stricture, 227 URINA FREQUENS, 112 — SUPPRESSA, 112 Urinary abscess, 119 - bladder, Diseases of (for their subdivision, see Bladder, Urinary), 113 - cyst of the kidney from injury, 113 - fistula, 119 - System, Diseases of the, 111 - - Disorders of the, from pregnancy, 137 — — Malformations of the, (241, 243), 113, 115, 119 Urine, Extravasation of, 119 Incontinence of, 117 ---- from pregnancy, 137 - Retention of, 117 - - from pregnancy, 137 Suppression of, 113 Urostealith, 115 Urticaria, 163 Uteri, Cervix, Cancer of, as an obstacle to parturition, 139 - - Elongation of, 129 - - Sloughing of, consequent on parturition, 145 - Os, Occlusion of, as an obstacle to parturition, 139 - - Rigidity of, as an obstacle to partarition, 139 UTERI PROCIDENTIA, 128 Utero-vesical fistula, (115, 145), 127 - - - consequent on parturition, (145) - - - Operation for, 229 Uterus, Abrasion of the cervix of, 127 - Abscess of, 127 - absent, Malformation, (241), 129 - Anteflexion of, 129 - Anteversion of, 129 - - Extreme, as an obstacle to parturition, 141 - Atony of, during parturition, 139 - - causing retention of the placenta, 143 - Atrophy of, 129 - Cancer of, (129), 19 ----- Epithelial, (129), 19 - - Medullary, (129), 19 - Catarrh of, 127 - Discharge of watery fluid from the pregnant, 137 - Diseases of, 127

Y

UTE

UTE
Uterus, Displacements of, 129
of the pregnant, 137
Distortions of, 129
- Double, Malformation, (243), 129
- Elongation of the cervix of the, 129
- Epithelial cancer of, (129), 19
- Fibrous tumour of, 129
- Functional diseases of, 133
- Granular inflammation of cervix of, 127
- Hæmorrhage from the, 133
pregnant, 137
- Hernia of, 129
of the pregnant, 137
- Hour-glass contraction of, chusing reten-
tion of the placenta, 143
- Hydrorrhœa of, 127
of the pregnant, 137
- Hypertrophy of, 129
- Hysteralgia of the pregnant, 137
- Inflammation of, 127
- Granular, of the cervix of, 127
- Injuries of, 203
- Inversion of, 129
of the pregnant, 143
- Laceration of, from parturition, 143
Uterus, Leucorrhæa of, see Catarrh of, 127
Uterus, Mechanical obstacle to the action
of, during parturition, 139
from ankylosed coccyx, 139
cancer of the cervix uteri, 139
cicatrix or band of the vagina, 139
exostosis of the pelvis, 141
extreme anteversion of the, 141
fœtus, from enlargement of the,
from disease, 141
fœtus, from excessive size of the, 141
malformation of the, 141
malposition of the, 141
from occlusion of the os uteri, 139
narrowness of the vagina, 139
— — — pelvis being diminutive, 141
distorted or contracted, 141
fractured, 141

UTE Uterus, Mechanical obstacle to the action of, during parturition, from pelvis being occupied by dislocated lumbar vertebræ, 141 - - - from polypus, 141 ---- prolapsus of the rectum, 139 ---- bladder, 139 - - - the rectum being distended, 139 ---- rigidity of the os uteri, 139 ----- perineum, 139 _ __ _ vagina, 139 ----- stone in the bladder, 139 - - - tumour, 141 ---- of the external parts, 141 ----- ovarian, 141 ---- pelvic, 141 — — — — uterine, 141 - -- -- unusual shortness of funis, 141 branes, 141 ---- vagina, cicatrix or band of, 139 — — — — — narrowness of, 139 ---- vaginal cyst, 139 Uterus, Malformations of, (241, 243), 129 - Medullary cancer of, 129 - Occlusion of the canal of the, 129 ---- orifice of the, 129 - Polypus of, 129 Uterus, pregnant, Discharge of watery fluid from, 137 - - Disorders of, 137 - - Displacements of, 137 - - Hæmorrhage from, 137 - - - during parturition, 141 ---- from accidental detachment of the placenta, 143 ---- placenta prævia, 143 ----- thrombus of the cervix uteri or labium, 143 - - Hydrorrhæa of, 137 - - Hysteralgia of, 137

— — Injuries of, 205

----- Inversion of, 143

UTE	VAL
Uterus, pregnant, Menstruation of, see San-	Vagina absent, Malformation, (241), 131
	- Cancer of, (131), 25
guineous discharge from, 137 Uterus, pregnant, Over distension of, 139	- Catarrh of, 129
from excess of liquor amnii,	
139	- Cicatrix or band of, 131
twins, triplets, &c., 139	as an obstacle to parturition, 139
- Prolapsus of, 137	- a cul-de-sac, Malformation, (241), 131
- Retroversion of, 137	- Diseases of, 129
Rheumatism of, 137	- Double, Malformation, (243), 131
- Sanguineous discharge from, 137	- Foreign bodies in, 205
Spurious pains and cramp of, 137	- Gonorrhœa of, (131), 117
- Preternatural adhesions of, causing re-	Hernia of, 131
tention of the placenta, 143	Cystocele, 131
- Prolapsus of, 129	
- of the pregnant, 137	- impervious, Malformation, (241), 131
- Procidentia of, 129	- Inflammation of, 129
- Retroflexion of, 129	- Laceration of, 131
- Retroversion of, 129	during parturition, 143
of the pregnant, 137	- Malformations of, (241, 243), 131
- Rodent ulcer of, 127	- Narrowness of, as an obstacle to parturi-
- Rupture or laceration of, during parturi-	tion, 139
tion, 143	- Plugging of, Operation, 219
- Sanguineous discharge from the preg-	- Polypus of, 131
nant, 137	- Rigidity of, as an obstacle to parturition,
- Scirrhus of, 129	139
- Stricture of the canal of the, 129	- Rupture of, during parturition, 143
orifice of the, 127	- Sloughing of, consequent on parturition,
- Tubercle of, (129), 25	145
Ulcer of, 127	- Wound of, 203
	VAGINA DUPLEX, Deformitas ingenita, (242), 130
UTERUS DUPLEX, Deformitas ingenita, (242),	- IMPERVIA, Deformitas ingenita, (240), 130
128	- IN SINUM DESINENS, Deformitas ingenita
- INVERSUS, 128	(240), 130
LOCO MOTUS ET DISTORTUS, 128	Vaginal cyst, as an obstacle to parturition,
	139
- PROLAPSUS, 128	— fistula, 131
PRONUS, 128	- hernia, 101
- PROVOLUTUS, 128	VALVE CORDIS IMPERFECT.E, Deformitas in-
- RESUPINATUS, 128	genita, (238), 58
	Valve-disease of the heart, 57
- RETROFLEXUS, 128	- Aortic, 57
- SUPRA MODUM DISTENTUS IN PARTURIENTIBUS, 138	Mitral, 57 Pulmonic, 59
	- Tricuspid, 59
	Valves of the Heart, Aneurism of, 59
Uva descendens, 92	Valves of the heart, Atheroma of, see Fatty
Uvula elongated, 93	degeneration of, 59
e . une erengeren, ee	Valves of the heart, Calcareous degeneration
	of the, 59
VACCINIA, 2	Dilatation, Simple, of the crifices
Vagina, Abscess of, 129	of the, 59
Y	2

VAL
Valves of the heart, Fatty degeneration of
the, 59
Fibroid thickening of the, 59
imperfect, Malformation, (239), 59
— — — Laceration of the, 59
— — — Malformations of the, (239, 243), 59
— — — — Aortic aperture obstructed or
imperfect, (239), 59
Left_auriculo-ventricular
aperture obstructed or imperfect, (239), 59
— — — — Pulmonic aperture obstructed
or imperfect, (239), 59
Right auriculo-ventricular
aperture obstructed or imperfect, (239),
59
Valves imperfect, (239), 59
supernumerary, (243), 59
Obstructive disease of the, 59
Valves of the heart, Ossification of, see Cal-
careous degeneration, 59
Valves of the heart, Regurgitation through
the, 59
Vegetations of the, 59
Varices, 66
VULV.E, (130), 66
VARICELLA, 2
Varicocele, 123
Obliteration of, Operation, 219
Varicose aneurism, 65
Spontaneous, 65
Traumatic, 65
- veins, 67
- Obliteration of, Operation, 219
- from pregnancy, 135
of the labia, 135
lower extremity, 135
rectum, 135
of the vulva, (131), 67
Various defects of sight, 49
VARIOLA, 2
Variz, Aneurismal, 63
— — Spontaneous, 63
— — Traumatic, 63
Varix, Arterial, see Cirsoid aneurism, 65
,,

VER VARIX ANEURYSMICUS, 62 - - EX VULNERE, 62 - -- SPONTE SUA ORTUS, 62 Vascular system, Malformations of, (239. 243, 245), 57-61, 65 - tumour (for local distribution, see Tumour, Vascular), (21) VASA LYMPHIFERA OBSTRUCTA, 66 Vegetable poisons, 179 - substances, Wounds poisoned by, 187 Vegetations on the valves of the heart, 59 Veins, Diseases of, 65 Fibrinous concretions in, 65 - Injuries of, (67), 193-209 - Obliteration of, 65 - Obstruction of, 65 - Operations on, 219 - Parasitic disease of, 67 - Rupture of, without external wound, (67), 193-209- Varicose (for their subdivision, see Varicose Veins), 67 - Wound of, with entrance of air, (67). 193 - 209Vena portæ, Obstruction of, 105 VENA PORTARUM INTERCLUSA, 104 VENÆ OBLITERATÆ, 64 - OBSTRUCTÆ, 64 VENENA, 178 - AERIA, 184 - ANIMALIA, 184 - VEGETABILIA, 178 Venomous animals, Wounds poisoned by, 187

Ventricular septa of the heart incomplete.

EXPLANATIONS.—The names for common use are printed in Egyptian type, Latin names proper in ROMAN SMALL CAPITALS, and Synonyms, which are not to be employed in the registration of diseases, in *Italics*. The figures refer to the page where the disease is to be met with; the figures without brackets indicating where the disease should be registered; and the figures within brackets where the disease is entered for the sake of classification only, and not for registration.

Ventral hernia, 99

Veratria, Poison, 181

Vertigo, Epileptic, 39 VERTIGO EPILEPTICA, 38

VERRUCA NASI, 54 VERRUCÆ, 172

Malformation, (239), 61 VENTRICULUS PERFORATUS, 96

VERATRUM ALBUM, Venenum, 180

(325)

VES

VESICA FORAS PATENS, 114 - IN SACCULOS PARTITA, 114 --- INVERSA, 114 - IRRITABILIS, 116 --- RUPTA, 114 Vesical calculi, Removal of, Operation, 223 --- hæmaturia, 115 --- paracentesis (for subdivision, see Paracentesis, Vesical), 229 Vesico-intestinal fistula, (99), 115 Vesico-vaginal fistula, (115, 145), 131 ---- consequent on parturition, (145), 131 ---- Operation for, 229 Vesicular stomatitis, see Thrush, 81 Vessels, Injuries of (for their subdivision, see Injuries of Vessels), 193-209 Vicarious menstruation, 133 Villous cancer, Definition, 17 - tumour (for local distribution, see Tumour, Villous), (21) Viscera, Transposition of, Malformation, 245 VISCERA INTER SE TRANSPOSITA, Deformitas ingenita, 244 VISUS BREVIOR, 48 - DETERIOR, 46 - LONGIOR, 48 Vision impaired, 47 Vitelline duct patent, Malformation, 241 VITIA LOCORUM VIRGINALIUM, 124 -- NATURALIUM ACTIONUM, (30) ---- LOCORUM VIRGINALIUM, 133 - - - NERVORUM APPARATUS, 38 - SYPHILITICA PHARYNGIS, 92 Vitiligo, see Leucoderma, 169 Vitreous body, Diseases of, 47 - - Morbid deposits of, 47 VITRUM CONTUSUM, Venenum, 186 Vomiting, 97 - from pregnancy, 135 VOMITUS, 96 VULNERA VENENO INFECTA EX ANIMALIBUS QUE MALE HABENT MORBI CONTAGIOSI, 186 - - - ANIMALIBUS VENENATIS, 186 ----- CORPORIBUS ANIMALIUM MORTUO-RUM, 186 ----- EQUINIA, (186), 8 ----- EQUINIA MITI, (186), 8 ----- FARCIMINO, (186), 8 - -- INFUSIONE HYPODERMICA, 186

VUL VULNERA VENENO INFECTA EX INSECTIS ACULEAтіз, 174, 186 ----- MATERIA METALLICA, 186 ----- PUSTULA MALIGNA (186), 8 ---- RABIE, (186), 38 - -- -- SCORPIONIBUS, 186 - VASORUM LYMPHIFERORUM, (68), 130 - VEL INJURIÆ INTRA ORBITAM ACCEPTÆ, 194 - VENENO INFECTA, 186 VULNUS ABDOMINIS, 200 - - CUM PROLAPSIONE VISCERUM ILLÆSORUM, 200- - CUM VULNERE VISCERUM IN SEDE MANEN-TIUM, 200 - ANI, 202 - ARTICULORUM IN MEMBRIS INFERIORIBUS, 208- ARTERIARUM, (64), 192-208 --- A TERGO, 200 - CALVARLE, 190 - CERVICIS, 196 ----- EX ORE, 196 - - EX TORMENTORUM PILIS, 196 - - IN SUMMA CARNE, 196 ----- PERFOSSO JUGULO, 196 - COLIS, 202 - CONJUNCTIVE, 194 - CORNEZ, 194 -- CUTIS CAPITIS, OSSE NON NUDATO, 190 --- FACIEI, 192 --- IRIDIS, 194 - LATERUM THORACIS, 198 --- LENTIS, 194 --- MEDIASTINI PRIORIS, 198 - MEMBRORUM INFERIORUM, 208 ----- SUPERIORUM, 204 - FALPEBRARUM, 194 --- PENETRANS PLEURÆ VEL PULMONIS, 198 - PERFORANS THORACIS, 198 - PERICARDII ET CORDIS, 198 - PERINEI FEMINEI ET VULVÆ, 202 ----- MASCULI, 202 - RECTI INTESTINI, 202

VUL

VULNUS SCLEROTICE, 194 - SCROTI, 202 - VAGINÆ ET PARTIUM INTERIORUM IN FŒMI-NIS, 202 - VASORUM LYMPHIFERORUM, (68), 212 - VESICÆ, 202 - VISCERUM SINE ABDOMINIS VULNERE, 202 Vulva, Abscess of, 131 - Cancer of, (131), 19 -- Condyloma of, (131), 119 - Diseases of, 131 - Gangrene of, 131 - Hypertrophy of, 131 - Inflammation of, 131 - Malformations of, (241), 119 Mucous cyst of, 131 - Occlusion of, 131 -- Edema of, 131 - Pruritus of, 131 ---- during pregnancy, 137 --- Syphilis of, (131), 15 — Varicose veins of, (131), 67 Wart of the nose, 55 Warts, (21), 173 Warty growth of the larynx, 73 - tumour, (21) Wasps, Irritation caused by, 175 Water hemlock, Poison, 183 Waxy disease, see Lardaceous D., (31) - kidney, see Lardaceous K., 111 - liver, see Lardaceous L., 105 - spleen, see Lardaceous S., 107 Weed, see Puerperal ephemera, (143), 11 White Hellebore, Poison, 181 -- softening of the brain, Definition, 35 - - - spinal marrow, 37 Whitlow, 171 Woorara, see Wourali, Poison, 181 Worms, Intestinal, see Parasitic disease of

Intestines, 101 Wound, of the abdomen, of the parietes, 201 WOU

Wound, of the abdomen, of the parietes, with protrusion of uninjured viscera, 201 ----- with protrusion of wounded viscera, 201 viscera, 201 - - abdominal viscera without wound of the parietes, 203 — — anterior mediastinum, 199 - - anus, 203 — — arteries, (65), 193-209 ----- back, 201 ----- bladder, 203 - - chest, of the parietes, 199 ---- Perforating, 199 – — conjunctiva, 195 ---- cornea, 195 ---- eyelids, 195 ---- face, 193 - - female organs, internal, 203 ---- heart, 199 ----- iris, 195 ---- lens, 195 - - lower extremity, 209 _____ joints of the, 209 - - lung, Penetrating, 199 ----- lymphatics, (69), 213 ---- neck, 197 ----- Cut-throat, 197 ----- from the mouth, 197 ----- Gun-shot, 197 - of the parts within the orbit, 195 — — penis, 203 - - pericardium, 199 - - perineum, female, 203 — — — male, 203 - - pleura, Penetrating, 199 ----- rectum, 205 - - scalp, bone exposed, 191 - - - bone not exposed, 191 ----- sclerotic, 195 ---- scrotum, 203

— — skull, 191

(327)

WOU

Wounds, Poisoned (for their subdivision, see Poisoned Wounds), 107 Wourali, Poison, (187), 181

Wrist and carpus, Dislocation of, 207 Wry-neck, 159 ZIN

Xanthic oxide calculus, see Uric Oxide C., 115 Xeroderma, 169

Yaws, see Frambœsia, 173 Yellow fever, Definition, 7 — softening of the brain, 33 — tubercle of the brain, 35 Yew, Poison, 183

Zinc, Poison, 177 ZINCUM, Venenum, 176

LONDON: PRINTED EV SPOTTISWOODE AND CO., NEW-STREET SQUARE AND PARLIAMENT STREET

