Observations on fevers, especially those of the continued type; and on the scarlet fever attended with ulcerated sore-throat / by John Clark.

Contributors

Clark, John, 1744-1805. Royal College of Physicians of Edinburgh

Publication/Creation

London : printed for the author: And sold by T. Cadell, 1792.

Persistent URL

https://wellcomecollection.org/works/z3hwk24b

Provider

Royal College of Physicians Edinburgh

License and attribution


This material has been provided by This material has been provided by the Royal College of Physicians of Edinburgh. The original may be consulted at the Royal College of Physicians of Edinburgh. where the originals may be consulted.


This work has been identified as being free of known restrictions under copyright law, including all related and neighbouring rights and is being made available under the Creative Commons, Public Domain Mark.

You can copy, modify, distribute and perform the work, even for commercial purposes, without asking permission.



Wellcome Collection 183 Euston Road London NW1 2BE UK T +44 (0)20 7611 8722 E library@wellcomecollection.org https://wellcomecollection.org

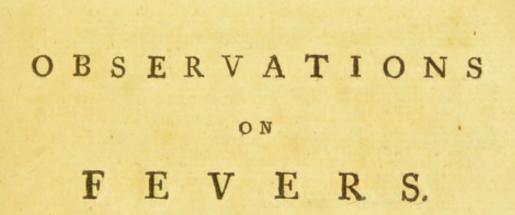





Sour literie, Dumpies -

Digitized by the Internet Archive in 2016

https://archive.org/details/b2194622x





OBSERVATIONS

0

FEVERS.

ESPECIALLY

THOSE OF THE CONTINUED TYPE; BIBLIOTH COLL. RE-MED. EDIN

AND ON THE

SCARLET FEVER

ATTENDED WITH

ULCERATED SORE-THROAT.

JOHN CLARK, M. D.

BT

FELLOW OF THE ROYAL COLLEGE OF PHYSICIANS, EDINBURGH ; AND ONE OF THE PHYSICIANS TO THE INFIRMARY, AND DISPENSARY, NEWCASTLE.

> PRINTED FOR THE AUTHOR : AND SOLD BY T. CADELL, IN THE STRAND; AND J. MURRAY, FLEET-STREET.

LONDON:

M. DCC. XCII.

ROYAL COLLEGE OF PHYSICIANS							
INV. Quartch	ACC. 60-637						
CAT.	REFS.						
S.I. REFS	HDOS.						
CLASS.							
LOC.							

JAMES GREGORY, M. D.

TO

DEDICATI

FELLOW of the ROYAL COLLEGE of PHYSICIANS,

AND

PROFESSOR of MEDICINE

INTHE

UNIVERSITY of EDINBURGH.

SIR,

YOUR diftinguished abilities, and the honourable station you hold in one of the most celebrated medical schools in Europe, would, of themsfelves, have made me ambitious of prefixing your name to the following pages. Other

vi DEDICATION.

Other motives, however, influence me on this occasion, To your Father, the late illustrious Dr. GREGORY, both as a Friend and a Professor, I owe the greatest obligations; and if my labours be fortunate enough to merit the approbation of the public, I shall ever gratefully impute my fuccefs to the advantages I received from his instructions. ai blod nov noitsh

Permit me, therefore, to embrace this public opportunity of expressing the high veneration I have for the memory

DEDICATION.

mory of your Father; and allow me alfo to requeft your acceptance of this dedication, as a flender mark of the fincere refpect and efteem, with which I have the honour to be,

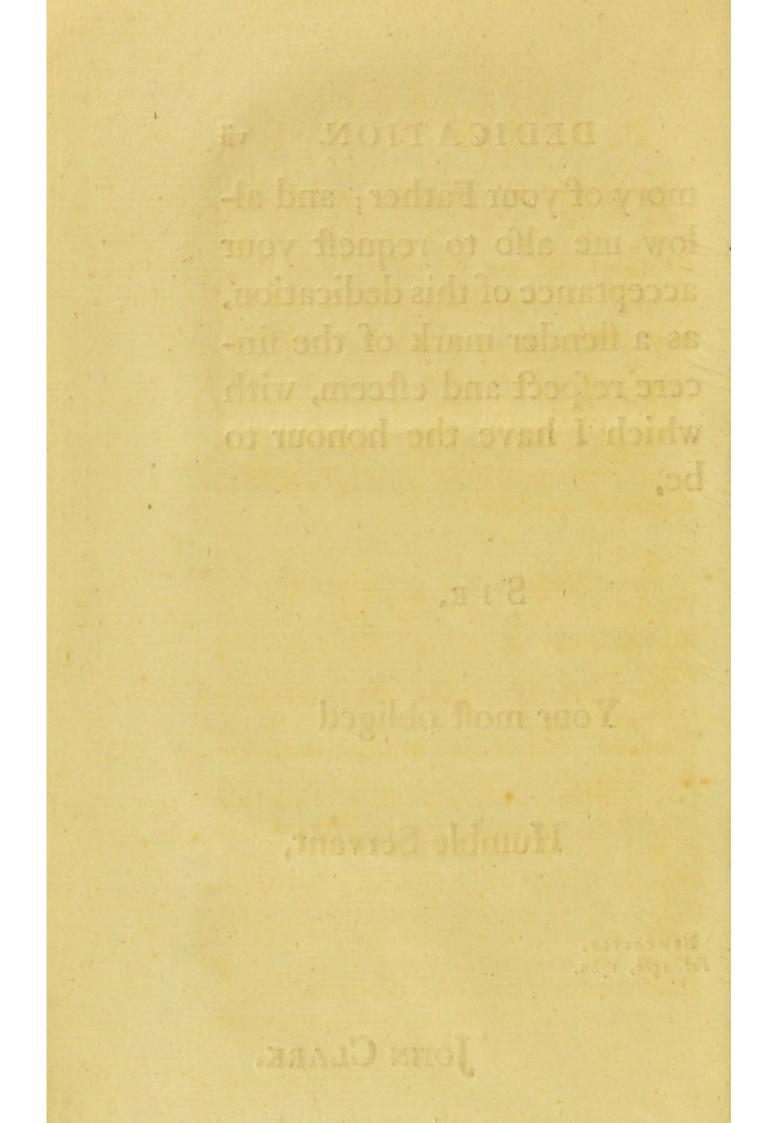
SIR,

Your most obliged

Humble Servant,

NEWCASTLE, Feb. 15th, 1780.

JOHN CLARK.



PREFACE.

A CCURATE attentive obfervation, and collecting ufeful facts, are the principal means of improving the practice of medicine. By this method Hippocrates, juftly flied the father of phyfic, formed it into a fcience; and had his fucceffors continued to cultivate their art in the fame manner, it had long before this arrived to a greater degree of perfection.

But unfortunately the majority of Phyficians who fucceeded him, deferting the fludy of nature, and indulging their imaginations in delufive and extravagant hypothefes, too frequently rendered the noble art of medicine fluctuating, myfterious, and fallacious. In proof of this affertion, we need only appeal to the various and contradictory theories which have prevailed in different ages, and which, upon the propofal of more ingenious conjectures, have funk into difrepute and oblivion.

Ь

In,

PREFACE.

X

In the prefent century, indeed, ideal hypotheses are universally rejected; and the authority of fystem begins to de-In our fchools of medicine, cline. every branch of the healing art is taught in the most liberal and judicious manner; and no theory is admitted, as a foundation for practice, unlefs fupported by obvious facts. Some of our most eminent Physicians too, following the rules and example of Hippocrates and Sydenham, have recorded the refult of their perfonal experience; and focieties have been formed, for the laudable purpofes of communicating practical inftruction. In fhort there feems to be a rapid progrefs towards improvement in every department of medicine ; and if we confine our refearches to the bufinefs of obfervation, experiment, and clofe inductive reafoning, we may entertain the pleafing hopes that more effectual methods of treating difeases will be ascertained.

With

With a view of contributing my mite towards promoting fo defirable an end, I have fubmitted the following work to the candid confideration of the public. Its only merit confifts in being collected from actual obfervation on the fymptoms of difeafes, the cafes of patients kept from day to day, and the effects of the medicines which were prefcribed.

The first part of the work contains observations on primary fevers, especially those of the continued type; and on a variety of fever, prevalent at Newcastle in 1777 and 1778, attended with cough, and miliary eruptions. Some of my readers, I am confident, will wonder that I should adopt a fimilarity of treatment in difeafes, which have hitherto been effected to be of a nature fo extremely different. On this fubject, however, I must beg leave to remark, that the opportunities which I have had of making observations, in b 2 diffedifferent climates, have convinced me that FEVERS are effentially the fame in every country, and differ from each other only in the violence of their fymptoms. The method of cure which I had found most beneficial, in every degree of latitude to the *East Indies**, has also been attended with the most happy fuccess in this island; and it is probable that it will fucceed in every age, and every country.

In the fecond part of the work, an account is given of a fingular fpecies of Scarlet Fever, which prevailed in Newcaftle, in 1778 and 1779. At the time this difeafe appeared, I had perufed no Englifh Author, who had written exprefsly on the fubject, except Dr Morton; and indeed the epidemic differed very much from his defcription. This induced me to attend, with the utmoft care to the inveftigation of its nature.

* See Obfervations on the Difeafes in long voyages to hot countries, particularly on those which prevail in the East Indies. nature. In practice I foon found the neceffity of dividing this difeafe into different flates, according as the fever was attended with fymptoms of flrong action in the veffels, with fymptoms of debility or putrefaction. Thus, even amongft eruptive fevers, we have an illustration of the propriety of the diffinctions which we have endeavoured to eftablish in primary fevers.

ing, the indulgence of my readers for

In the courfe of this work I have thrown out my fentiments with great freedom. But as no fpeculative fyftem has been adopted, as my own obfervations have been delivered without finding fault with those of other Phyficians, who differ from me in opinion, and efpecially as nothing has been advanced unlefs fupported by facts, I hope I fhall, at leaft, meet with a candid perufal.

In the Appendix I have offered fome remarks, and fpecimens of Tables for the improvement of MEDICAL RETURNS. The xiv

The reader will eafily obferve how much I have been indebted to the ingenious Doctors Percival and Haygarth. But whether, in the various eftablifhments for the relief of the fick, returns upon this plan can be adopted, I do not pretend to decide.

I cannot prevail upon myself to conclude this preface, without requesting, the indulgence of my readers for the miftakes and inaccuracies which may have efcaped me, in the publication of this work; which has indeed been transcribed in the hurry of bufinefs, and often interrupted by the avocations of my profession. If, however, it shall be thought, by impartial and unprejudiced judges, that I have contributed any thing of importance to the general flock of medicine, I shall efteem the labour and anxiety, which it has coft me in making the following obfervations, amply rewarded.

SINCE the eftablifhment of the Difpenfary at Newcaftle, which afforded an opportunity of making the most valuable part of the observations contained in this work, fimilar institutions have been adopted in other large towns in the kingdom : and with a view of promoting their extension, I shall, without farther apology, give an account of the rife and progress of that charity.

A short account of the rife and progress of the Newcastle Dispensary.

In the populous and commercial town of NEW-CASTLE, many thousands of industrious labourers and mechanics are continually employed. Whilft enjoying health, they have it in their power to obtain, at least, a temporary subsistence for their families; but when visited with sickness, they become exposed to all the direful attendants of difease and indigence.

Fevers, with other frequent and fatal diffempers, to which this ufeful clafs of people are moft-peculiarly fubject, cannot, with propriety, be admitted into an Infirmary, on account of their infectious nature; and many other diffempers are too rapid and violent in their attacks, to admit of the delay of the weekly mode of admiffion. Children cannot, without inconvenience, be feparated from their parents; and the prefence of many of the latter is fo effentially necef-

xvi

neceffary at their own abodes, that they cannot avail themfelves of thefe charitable inftitutions.

But farther, it must be observed, that the chief defign of County Infirmaries, is to administer relief to those who fuffer by accidents, and require the affistance of furgery; or to those who labour under fuch distempers as will admit of the removal of the patients from a considerable distance, without injury. Were not this the case, these excellent establishments would never answer the intentions of their benevolent supporters.

Influenced by fuch confiderations, and reflecting on the advantages refulting from the inftitution of Difpenfaries in the metropolis, a few private gentlemen, in the month of April 1777, propofed a plan for eftablifhing a DISPENSARY in *Newcaftle*, as an auxiliary to the Infirmary.* But as mankind are feldom unanimous concerning the merits of a new charity, it had various obftacles to encounter; and notwithftanding the activity and attention of the fubfcribers, it could not be opened for the admiffion of patients till October following.

At its first establishment, the annual subscriptions only amounted to 1431. but fince that period

* The Infirmary was eftablished, in 1751, for the relief of the Sick and Lame Poor in the three populous counties of DURHAM, NEWCASTLE, and NORTHUMBERLAND; and is limited to cafes in furgery, and fuch medical cafes only as cannot foread their influence by infection.

riod its funds have gradually been increafing. It is however to be lamented, that its income, even at the end of the fecond year, has been found inadequate to anfwer the numerous and urgent applications of the indigent. But in a town, which has ever diftinguished itself for acts of humanity and charity, when the great importance of the inftitution is fufficiently attended to, it may be reafonably prefumed that it will gain a greater fhare of the public liberality.

The records of the NEWCASTLE DISPENSARY have already afforded the most incontestable evidence in its favour. By the flate of the charity published at the end of the fecond year, it appears that one thousand three hundred and fixty-four patients had been admitted, of whom one thousand and eighty-five were CURED. It also appears that 725 laboured under fevers and infectious difeafes, which could not be admitted into the Infirmary; that 446 were afflicted with difeafes which would not admit of the delay of the weekly mode of admiffion; and that the remainder, 193, were improper for an Infirmary, either becaufe the fick were too infirm to go for advice as out-patients, or from the circumftances of their families making their prefence at home indifpenfably neceffary.

But although the Difpenfary has been productive of fuch fingular advantages to the poor confined to their own houfes by ficknefs in general, yet it is to be regretted, that the natural c Small

xvii

xviii INTRODUCTION.

Small Pox continues to commit dreadful havock amongft them, and that every endeavour to extend the bleffings of inoculation has proved unfuccefsful. With a view to excite the attention and compaffion of the humane to raife a fund for encouraging inoculation in *Newcaftle*, the Governors publifhed the following effimate in October 1779.

An estimate of the mortality occasioned by the Small Pox in NEWCASTLE, and of the advantages of promoting Inoculation.

To judge in what degree the Small Pox proves fatal to the inhabitants of this town, where the registers of deaths do not mention the difeafes of which perfons die, recourfe must be had to the accurate bills of mortality eftablished in other places. In the town of Manchester, which is not fo populous as Newcastle, during the period of fix years, viz. from 1768 to 1774, although the Small Pox was only twice epidemic, the deaths by it alone amounted to two out of thirteen occafioned by all difeafes whatever.* In the city of Chefter, during fix years previous to 1778, it was proved by the certificates of the Clergy, that 378 perfons had died of the Small Pox, and that the whole number of burials during the fame period was 2522. The proportional mortality of the Small Pox, to that occasioned by all

* See Dr. Percival's Effays, Vol. III.

all other difeafes, is therefore more than one in fix.*

The annual medium of burials by the church registers of *Newcastle* and *Gate/head*, for fix years, previous to 1779, is 673. But great numbers of the poor are buried at the *Ballast Hills*: the computation of annual burials there is 300. This last fum added to the former, will make the annual medium of burials amount to 973.[†] And if we suppose that a *feventh part* only die by the Small Pox, the yearly average of mortality by this difease will amount to 139.

By different obfervations it appears, that the number of perfons who die by the natural Small Pox, bears a greater proportion to the number that recover, than that of one to fix. But if we admit this proportion, it will follow, that 8_{34} perfons in this town annually, upon an average, take the natural difeafe, this fum being fix times the number of those that die. If 8_{34} appear too large a number, then it will follow, that the proportional mortality is greater than that of one to fix.

On the other hand, by the improved method of inoculation, not above one in five hundred dies. c 2 But

* PROPOSALS for preventing the mortality of the Small Pox, in Chefter.

+ The fum of annual deaths, according to this calculation, cannot be over-rated: For if we allow that one in thirty of the inhabitants die annually, the whole number of inhabitants in Newcaftle and Gateschead will only amount to twenty-nine thousand one hundred and ninety. But if even we allow that amongst the poor, from their not paying strict attention to directions, and from other causes, one in fifty dies, yet could the practice be rendered general, it appears that, instead of 139 perfons dying out of 834, only 16 or 17 would die, and confequently 122 lives would be annually faved in this town.—A very important number, when it is confidered that the victims of the natural difease are the young, whose lives would prove of most benefit to the community.

Hofpitals, were they eftablished, could never render inoculation general. By their regulations children under feven years of age are excluded. In large towns however few efcape the Small Pox till this time of life. By the bills of mortality at Manchester, it appears, that nearly threefifths of those who are carried off by the Small Pox die under two years of age; and that of 589 perfons who died, only 39 were above five years of age. Of 136 who died of the Small Pox in Chefter in the year 1777, feven only arrived at feven years of age, of whom only three were natives. The fame accounts are confirmed by the records of the NEWCASTLE DISPENSARY. Of 45 patients in the Small Pox, eight were above feven years of age, one of whom only was a native. But if nurses were provided to attend younger children, Hofpitals would never anfwer the purpofe: The expence would be too great; and few of the poor would fuffer their tender offspring to be taken from them and placed in an Hofpital. The

XX

The general inoculation of the poor, for thefe reafons, can only be performed at their own houfes. And no folid objection can be made to the practice in this town, where the natural difeafe *always* exifts; and where those of better rank are in the constant practice of inoculating their children, at various times in every year.

It is univerfally admitted, that the quantity of infection is in proportion to the number of puftules. A hundred inoculated patients, upon an average, will fcarcely have fifty puftules each; whereas the body of a miferable confluent patient is covered with thoufands. It is therefore evident, as inoculation becomes general, the natural contagion will be extinguifhed, and in time this difeafe will ceafe to be dreadful.

It is, indeed, an unfortunate circumftance, that the poor of this town have hitherto difregarded every benevolent offer to promote inoculation amongft them. Ill-founded prejudices prevent numbers; and the labour of many of the pooreft clafs of women is fo neceffary to fupport their families, that they cannot, without expofing themfelves to want, afford time to nurfe their children during the period of inoculation. From thefe confiderations, the Governors of the Difpenfary, laft year, refolved to give five fhillings to the moft indigent parents, as a reward for nurfing their children; but the funds of the charity not admitting of this, little progrefs

xxii INTRODUCTION.

grefs has been made in the inoculating department.*

REWARDS given to the poor have, in other places, removed their prejudices to this falutary practice. By this means alone the prefent EM-PRESS of *Ruffia* rendered inoculation general amongft her fubjects. And we are informed by Dr. Haygarth, a Phyfician of great eminence and humanity in *Chefter*, that the Society for promoting general Inoculation, and for preventing the natural Small Pox, inftituted there laft year, has already found rewards productive of the defired effects.

Having given a fhort account of the charity which afforded an opportunity of making the following obfervations, it may not be improper to conclude this introduction with a defcription of *Newcastle*, and the manner of the living of the inhabitants, fo far as these circumstances seem to be connected with health, or to influence the course of difeases.

DESCRIPTION of NEWCASTLE.

Newcastle, lying in 55° north latitude, and in the longitude of 1° 17' west from London, is situated on the northern banks of the river Tyne, about

• By the advice of the Phyficians, nineteen patients have been inoculated by the Surgeon of the Difpenfary; and although the children in general lay in rooms with their brothers and fifters who had the confluent Small Pox, (which proved very fatal) yet every one of those inoculated passed through the difease in the mildest manner.

about nine miles from the fea. The tide flows about fix miles above the town. It is furrounded by a wall, whofe circuit is above two miles; but there are feveral buildings and ftreets continued without the walls. It is joined, by a bridge, to *Gateshead*, which ftands on the fteep banks of the opposite fide of the river; and therefore they may be properly confidered as conftituting one large town.

The number of inhabitants in Newcastle and Gateshead, are reckoned to amount, at least, to thirty thousand, which is nearly in the proportion of ten perfons to each house. In our calculations from the bills of mortality, the sum is indeed less;* but in a town so populous, and where so many families live under one roof, it is probable that the above estimate is not overrated.

The lower and most populous part of Newcastle, and the extensive suburb of Sandgate, are placed by the water fide. The ftreets are narrow, and the houses close built. The lanes and alleys, commonly called *chares*, are extremely narrow and dirty; and those by the Quay and in Sandgate, being over-topped by rifing banks and houses to the north, have no free circulation of air. The antient town Pandon or Pampedon, united to Newcastle in 1299, lies, within the walls, in a deep hollow. The houses here, as well as in Sandgate, and many chares by

* See note page xix.

xxiv INTRODUCTION.

by the Quay, are ill built and crowded with inhabitants.

In afcending from the river, the banks are exceedingly fteep, and the ftreets narrow. The whole of the high town ftands on a fine airy fituation. Many of the ftreets are broad, the houfes well built, and in general have gardens behind them.

The whole of the town ftands on a deep clay foil. The fields in its environs are open; the country around populous, well cultivated, and fertile. The markets are therefore ftored with flefh, fifh, fruit, herbs, roots, and all other kinds of provifions. The town is fupplied with water from the river, and from public fountains, called *Pants*: feveral houfes alfo have water conducted into them by pipes. It must be observed, however, that few of the springs brought into the town answer every culinary purpose. Some are too hard, and others too much impregnated with an alkaline falt.

Befides the mechanics and labourers which every populous town requires, a great number of men are employed in the coal-lighters, commonly called *keels*;* in the feveral glafs-houfes, fugar-

• Each keel holds 20 tons, and is worked by three men and a boy. Above 460 of thefe boats are conftantly employed in carrying the coals to the fhipping at *Shields*, the port at the mouth of the river. The collieries lying at various diffances from Newcaftle, on each fide of the river, few of the pitmen live in the town.

fugar-houfes, foundaries, iron, steel, white lead, and other manufactories.

The higher clafs of people live much in the fame manner as in other opulent towns. But the laborious part of the inhabitants, while in health, perhaps live better, and eat more animal food than those of the fame station in any other part of the kingdom. Their common bread is made of coarfe wheat-flour fermented, and fometimes of a mixture of wheat and rye. Their drink is well-hopped beer.

The upper part of the town enjoys a pure and falubrious air; and even the loweft and moft confined places are, in fome degree, ventilated by the conftant motion of the tides, and the fucceffive breezes collected from the floping banks of a large river. When difeafes appear amongst the poor, from neglect of cleanliness and other causes, they frequently become malignant and contagious. But feveral circumftances concur to render them more healthful than could be imagined, upon taking a fuperficial view of their miferable and crowded habitations. Having plenty of coals, and keeping good fires, a ftagnation of the air is prevented in the moft confined rooms, and its putridity corrected by the acid arifing from the fuel. Befides, the women being employed in carrying burdens, and their children running about, a great part of their time is fpent out of doors. Hence they are in general robuft and ftrong.

Upon

xxvi INTRODUCTION.

Upon the whole, Newcastle may be effected more healthy than most towns of an equal fize in the kingdom. Perfons of better rank enjoy almost a total immunity from fevers, and other contagious difeases; and except the Small Pox, Meass, the Catsasthal Fever, and Scarlet Fever attended with Ulcerated Sore-Throat, no diftemper has prevailed epidemically in this place for many years.

of a mixture of wheat and rye. Their drink

sign collect from the flooring backs

But feveral circuseff mees concur to ronder them

taking a furerficial view of their milerable and

and breginge more heres, a margan ion of the air

ine pratriality convedted by the avid aviding from

noalF

is prevented in the most consided rooms, an

about a great part of their trice is special

iarger rivers. - William differing in ever attenue

The upper part of the town success th

is well-hopped beer.

CON-

CONTENTS.

XXVIII CONTENTS.

PART I. Obfervations on Fevers, efpecially those of the continued Type.

SECT. I. Page Character of Fevers - 3 SECT. II.

Of the Difference of Fevers ____

SECT. III.

Of the Cure of continued Fevers - 19 Cafes of continued Fevers - 30

SECT. IV.

Of the continued Fever which prevailed in Newcastle, in the latter part of the Year 1777 — 129 Cases of the continued Fever which prevailed in Newcastle, in 1777 135

SECT. V.

Of the Success of the Practice which has been recommended in continued Fevers 189

PART II.

Obfervations on the Scarlet Fever attended with Ulcerated Sore-Throat, as it appeared at Newcastle in the year 1778. Introduction

201

0 0---- 005

xxviii CONTENTS.

SECT. I. Page Description of the Scarlet Fewer atttended with Ulcerated Sore-Throat 206

S E C T. Dound II.

Comparative View of the above Epidemic with the Scarlet Fever of Authors, and the Angina Maligna _____ 217

SIE C T. III.

The Cure of the Scarlet Fever attended with Ulcerated Sore-Throat - 249

SECT. IV.

Cafes of the Scarlet Fever attended with mild Ulcerations of the Throat 257 Cafes of the Scarlet Fever attended with gangrenous Ulcers of the Throat 287 Cafes of the dropfical fwelling confequent on the Scarlet Fever — 314

SECT.V.

An Account of the Success of the Practice which has been recommended in the

Scarlet	Fever,	0°C.			333
Conclusion	ottepas ad	1. 1200	of the	sforthesels	344
Poffcript	mied Fe	in comp	b <u>sh</u> ara	ni m asa n in	347
00 1					

A P P E N D I X.

Tables of the Difeafes of the Patients ad-
mitted to the Newcaftle Difpenfary,
with Remarks on the method of im-
proving Medical Returns — 369Formule Medicamentorum — 386

PART 1. OBSERVATIONS ON FEVERS,

ESPECIALLY ON THOSE OF THE

CONTINUED TYPE.

Apparet, hos morbos varietate quidem infinitos ratione symptomatum, tamen ex origine non adeo compositá pendére; neque tam varia medicamenta, medendive methodum requirere.

BOERHAAVE.

	Р	A	R	Т	I.		•
OBS	E	R	v	A	ΤI	ONS	S
			0	N			
F	E	V	E	R	S,	&c.	

SECT. I.

CHARACTER OF FEVERS.

FEVERS are known by beginning with chilnefs or fhivering, fucceeded by frequency of pulfe, preternatural heat, and weaknefs of voluntary motion, without deriving their origin from Local Inflammation, Specific Eruptions, or other primary difeafes which produce fymptomatic fever.

The ancient Phyficians believed heat to be the effential character of fevers. They, however, very judicioufly made a diffinction betwixt primary fevers, and those difeases, B 2 in

CHARACTER OF FEVERS.

4

in which fever is fymptomatic, from the affection of a particular part *.

Boerhaave, Van Swieten+, and other Phyficians of the prefent century, are of opinion, that quickness of pulse constitutes the effence of fever; and that it is the only fymptom to judge of the prefence of the difeafe; as heat, and the other phenomena, do not attend through the whole courfe; but only exift in different stages of fever. But to this opinion objections may also be made: For in fome flates of fever, efpecially in those which have been usually denominated Nervous, the pulle, fometimes, does not in quickness exceed the ftandard of health. As all fevers, unlefs those temporary ones, which derive their origin from violent exercife, fits of paffion, or a debauch, begin and are attended with the

* Febribus vexari Veteres dicebant ægros, qui abíque aliquâ inflammatione, vel abíceffu, aut dolore, aut eryfipelate, aut, fimpliciter loquendo, abíque aliquâ parte præcipuè affectâ, male habebant. Si vero, vel propter lateris, vel pulmonis, aut alterius cujufdam fimilis inflammationem febricitarent, non vocabant illos febricitantes, neque febribus vexatos fed pleuriticos, peripneumonicos, hepaticos, &c. Galen. Comment. in Aphor. 73.

+ Van Swieten Comment. Aphorifm. 570, 571.

the fymptoms already mentioned; they will eafily be diffinguished by the character which has been given them.

When fevers are once confirmed, a very numerous train of fymptoms arife: the nervous fyftem is in general difordered, and all the functions of the body perverted: The mind is often affected with delirium: Want of appetite, thirft and inquietude generally prevail; and the falutary fecretions and excretions ceafe to be regular. But whatever attention thefe, and other Phenomena merit in the hiftory of the difeafe, as fever may exift without them, they ought not to be admitted into the definition.

SECT. II.

OF THE DIFFERENCE OF FEVERS.

FEVERS have been divided into many genera, and various appellations have been given to them both by the ancients and moderns, derived from the time of their duration; from fome remarkable predominant fymptom; from the flate of the fluids; B 3 and

and from other circumftances*. But, unfortunately, the many names to be found amongft Authors, not only load the memory, perplex the unexperienced, but anfwer no real advantage in practice.

After feveral years careful attention to the fymptoms and nature of fevers, as they have occurred in different climates, I freely confefs that I have never been able to follow authors through their numerous divisions and fubdivisions. And I am fully convinced, that although many varieties happen according to constitution, feafon, fituation and climate: yet every where fever is effentially the fame, or, in other words, confifts only of one Genus; and that the only fpecies which can be well afcertained, are the following, viz. Intermittent, Remittent, and Continued Fevers. This opinion, it is prefumed, will be proved in the most fatisfactory manner by examining the

* Hence amongst the antients the names of Ephemera, Synochus, Typhus, Lipyria, Association, Synochus Putris, Synochus Imputris, &c. And amongst the moderns, Inflammatory, Nervous, Putrid, Bilious, Petechial, Miliary, Malignant, Pestilential, &c. OF THE DIFFERENCE OF FEVERS. 7 the effential fymptoms of these species of fever.

An Intermittent Fever, whether quotidian, tertian, or quartan, begins with coldnefs and fhivering; the countenance looks pale; the fkin is fhriveled; the nails grow livid; the head aches; refpiration is quick and the pulfe weak, frequent and oppreffed. This ftage is fucceeded by exceffive heat : the pulfe becomes hard, quicker, and ftronger; the urine high coloured; the thirst intense: and at the height of the hot stage, if not before, the imagination is confused, and frequently a delirium enfues. As the fweat flows, the pulle becomes fofter, and lefs frequent; and all the fymptoms abate. At last a perfect intermission fucceeds, and the patient continues well, till the return of another paroxyfm, which is again ufhered in with fhivering.

A Remittent Fever begins in the fame manner as an Intermittent; only the cold ftage, in general, is not fo fevere, nor fo long continued. In the hot ftage, the head-ach, the thirft, the frequency of the B_4 pulfe,

pulfe, the delirium and other fymptoms are often more violent. At the decline of the hot fit a fweat comes on; the pulfe becomes lefs frequent; and all the fymptoms abate for a few hours. After the remiffion, another paroxyfm returns; fometimes with a fhivering fit, and frequently without it.

A continued Fever begins in the fame manner. The attack is frequently as violent as in an Intermittent; and, for fome days, the heat, the head-ach, and the quicknefs of the pulfe are equally exceffive. Some times, indeed, the attack begins with a flight chilnefs inftead of fhiverings; and when the fever is formed, inftead of the ftrong action of the veffels, which attends the paroxyfms of Intermittents and Remittents, the heat is not much increafed; and the pulfe continues weak, quick, and unequal.

Moft authors have fuppofed that a continued Fever runs on without any fenfible remiffions, till the difeafe terminate in recovery, or in death: but in a former publication,

tion*, I obferved that alleviations and exacerbations might always be perceived; and that all Fevers of this type fuffered an exacerbation towards night; and that therefore it was the nature of every Fever to remit, if not accompanied with local inflammation. Since that period I have had no reafon to alter my fentiments.

In this fenfe the term is applied by Hippocrates. "A continued Fever, fays he, is "fometimes violent from the beginning, "and becomes worfe: but about the crifis, "and at the time of the crifis, becomes "weaker. It fometimes begins mildly and "fecretly; but increafes daily, and has exa-"cerbations, and, about its height, and at "the time of the crifis, breaks out vehe-"mently †." In this fenfe the term is alfo employed by Dr Willis ‡; and Dr Cullen obferves

* Observations on the Diseases in Long Voyages, &c. p. 120, 121.

+ Hippocrat. De Morb. Vulg. p. 963. Edit. Foes.

‡ Febris continua est cujus accessio ad plures dies fine apyrexia portenditur: sua habet remissionis, et exacerbationis tempora, intermissionis vero nequaquam: exardafcentia modo est remissior, modo intensior, usque tamen febricitant ægroti, donec à crisi, aut insensili convalescentiâ morbus in totum folvitur.

observes, that, in a long course of practice, he had never seen a continent Fever which is supposed to confist of one paroxysm only*.

Continued Fevers, therefore, do not feem to differ more from the remittent than the laft from the intermittent type. Their frequent changes into each other[†], fhew them to be of the fame genus; and the variety of their forms feems, in a great meafure, to depend upon the difference of climate, conftitution, &c. but more particularly on the concurrence of the remote caufes of fever, viz. a moift warm flate of the air, marfhy effluvia, and human contagion: the two former commonly producing the intermittent, or remittent; and the latter almost always the continued type.

Modern

* First lines of the Practice of Physic. Vol. I. art. 28.

† The type of Fevers is fometimes changed in their courfe. When this happens, it is generally in the following manner. Both tertians and quartans change into quotidians, quotidians into remittents, and thefe last become often of the most continued kind.—From all this a prefumption arifes, that every fever confists of repeated paroxyfms, and differs from others only in the circumstances, and repetition of the paroxyfms.

Ibid. Art. 30, 31.

Modern medical writers have fuppofed that continued Fevers confift of three genera, viz. the Inflammatory, the Nervous, and the Putrid; and many Phyficians, fond of multiplying names, have divided each of thefe genera into many fpecies and varieties. Although I decline entering into any difpute about names, yet it may not be improper to give my reafons for rejecting thefe divifions of fever.

If we nearly examine these fupposed genera, we shall find that they only express different states of fever; and that the fymptoms which characterize them, equally attend fevers of the intermittent, and remittent type.

The Inflammatory Fever, for example, is defined to confift in intenfe heat, frequent, ftrong, hard, and full pulfe, with highcoloured urine. Many fevers, in their incipient ftate, are attended with thefe fymptoms, which however prevail more in the paroxyfms of intermittent, and remittent fevers, than in those of the continued type. Even the depressing powers of contagion do

do not always guard against fymptoms of ftrong action of the heart, and arterial fyftem. Gillchrift, defcribing the Nervous Fever, observes, " that in some the feizure, " and fymptoms, on the first days were vio-" lent : fuch as vomiting, naufea, head-ach, "full, ftrong, and hard pulfe, heat, and " rednefs of the eyes"." Except by the tremors of the hands, even the Jail or Hofpital Fever is not to be diftinguished from any common fever, and the pulfe in the beginning varies in ftrength, and in fulnefs. Sir John Pringle, in this fever, and Huxham, in the Putrid fever, advise bleeding, to moderate the ftrong action of the veffels. For thefe reafons, whatever attention this state of fever may merit in practice, as it equally attends intermittent, remittent, and continued fevers, it ought not to be admitted as conftituting any generic difference.

The term *inflammatory*, in my opinion, ought only to be applied to fever when it is the concomitant of inflammation; and I must confess, that, however contrary the affer-

* Edinburgh. Med. Effays, Vol. IV. art. 23.

affertion may be to the authority of Phyficians of the first eminence, I have never met with an inflammatory fever, independent of local affection. The very name, as it leads to bleeding and evacuations, ought to be admitted with caution.

The fizy appearance of the blood which has, fo univerfally, led to the opinion of fevers being inflammatory, deferves particular notice. In local inflammations it is well known that the blood, when drawn, is, very frequently, covered with a cruft of coagulating lymph. Whilft the theory, which referred the caufe of inflammation to lentor and obstruction, prevailed, it was L. Bell not furprizing that this circumstance was (XVII C brought to confirm the doctrine. But Dr Fordyce afferts, that notwithstanding the apparent viscidity of the blood after it is drawn and fuffered to cool, yet whilft it flows in the veffels, it is more fluid than in the ordinary state previous to inflammation. From the experiments of the late ingenious Mr Hewfon, who has fupported this doctrine, in a very able manner, it also appears, that inflammation, instead of 10-

increasing the disposition of the blood to coagulate, really lessens it, at least that part which forms the cruft*.

But whatever be the caufe of this appearance of the blood, or whether it proceeds from tenuity or viscidity, it has been frequently observed in diseases quite the reverse of inflammation. Doctor Heberden has often feen the blood covered with a buffy coat, in eryfipelatous gangrenes, in the Putrid Sore-Throat, and when drawn from exhausted and dying perfons †. The fame appearances have been obferved, when the blood has been taken from perfons in the Jail Diftemper 1. De Haen has many times feen the blood of those covered with a very thick cruft, who have laboured under malignant difeases; nay even in the most Putrid Fevers. "Centies viderunt Mei " Auditores, fanguinem malignis in morbis " spissum, ingentique corio tectum ; ita qui-" dem ut in febre cum pulsu debilitatem fi-" mulante, cum urina sive naturali sive " fœtidâ, cum extantibus aut Petechiis, " &c.

* See Dr Fordyce's Elements of the Practice of Phyfic Vol. I. and Mr Hewfon's Experimental Enquiries.

- + Medical Trans. Vol. II. Page 501.
- ‡ Pringle on the Difeafes of the Army. P. 307.

" &c. In febribus putridiffimis, quarum his " miliaria, illis *petechiæ*, aliis iterum variolis " prodierunt, fanguinem nobis olim frequen-" ter vifum effe, aut condenfatum duntaxat, " aut craffo corio tectum : idque æque in " paucioribus qui tandem obirent, atque in " illis quibus rediret poftmodum falus*."

I have alfo feen the blood covered with a buffy coat in a patient who died of an encyfted dropfy, and in another who laboured under the Ulcerated Sore-Throat; but I muft confefs in both thefe inftances the craffamentum was of a loofe texture. And I have frequently given Bark, with fuccefs, in fevers where the blood, previous to my attendance, has be pronounced to be very fizy.

Thefe circumftances will prove, in the moft convincing manner, that the fizy appearance of the blood, is not a certain criterion of inflammation, and without being joined with other fymptoms, which more uniformly characterize inflammation, can be of little ufe in directing the method of cure. When

* Rat. Medend. Continuat. Page 86, 88.

When continued fevers are attended with a weak pulfe, proftration of ftrength and spirits, and much diforder in the nervous fystem, they have been denominated Nervous; and when fymptoms of a diffolved ftate of the blood appear, they have been called Putrid. Every fymptom characteriftic of the nervous fever, I have feen attend Remittents of hot climates; and even all continued fevers, in this country, are, in general, fooner or later fucceeded by this state of fever. And in some fevers, although from the beginning the fluids have appeared in a diffolved flate, yet putrefcency, is more frequently an effect of fever, than a caufe, and equally attends intermittent, remittent, and continued fevers. There appears, therefore, great impropriety in confining the terms to continued Fevers; and still more fo in establishing them as different genera.

In other difeafes were we to form diftinct genera, from the different flates of the fluids, and other attending circumflances, as has been the cafe in continued fevers, we

we should very much multiply distempers which are effentially the fame. The fmall pox, for example, is almost always attended with fever, which, in fome patients, is accompanied with ftrong action in the veffels; in others with fymptoms of debility and nervous diffres; and in others with those which denote a tendency in the fluids to putrefaction. Nay even the fame patient (which is alfo the cafe in continued fevers) will, in a few days, go through the different states of fever which attend this difease: yet every phyfician knows that the diftemper proceeds from the fame fpecific contagion: and that thefe varieties express no generic difference.

It is evident from what has been advanced, that all primary fevers are attended with the fame effential fymptoms; and that the only difference is, that, in fome of them, the intermissions and remissions are perfect; in others fo obfcure, as justly to entitle them to the name of continued.

They likewife differ from each other, in being attended, fometimes, with ftrength and activity of the vafcular fystem; fometimes with

with fymptoms of debility; and fometimes with those which denote a tendency in the fluids to putrefaction. It is therefore reafonable to conclude, as the great Boerhaave does on another occasion, that "those difeases, though infinitely various "with regard to their fymptoms, do not "arise from so complex an origin, nor "require so great a variety in their reme-"dies or method of cure."

The cure of intermittent and remittent fevers, in all their varieties, by the Peruvian bark, is fimple, efficacious, and the practice univerfally eftablifhed. In a former publication, I have fhewn that there is great danger in waiting for remiffions; and that this noble febrifuge may be given, with the greateft fuccefs, not only in the remiffions and exacerbations of fevers in hot climates, but even when they become continued.

Having, it is prefumed, had fufficient experience of the utility of the fame mode of practice, in the continued fevers which ufually occur in this ifland, I fhall now proceed to make fome obfervations upon them.

SECT.

OF THE CURE, &c.

SECT. III.

OF THE CURE OF CONTINUED FEVERS.

A LTHOUGH great variety obtains in continued fevers, with refpect to their fymptoms and degrees of danger; yet, in practice, I judge it principally neceffary to attend to the following diffinctions, or flates of fever.

I. Continued fevers frequently, in the beginning, are attended with ftrong action of the vafcular fyftem; and this ftate may be diftinguifhed by the following fymptoms: The pulfe is quick, ftrong, hard, and full; the heat of the body intenfe; the urine highcoloured, and often fmall in quantity; and the fenfes and fpirits remain tolerably clear. If the fever continue, or if not prevented by the method of cure, afterwards to be mentioned, it is for the moft part, fooner or later, fucceeded by the following ftate.

II. Continued fevers are more frequently, from the beginning, or foon after their for-C 2 mation,

OF THE CURE OF

mation, attended with debility and depreffion of the vital powers; and this ftate may be diftinguifhed by the following fymptoms: The pulfe is weak, quick, and frequently unequal; the urine commonly pale; the heat not very intenfe; and the ftrength and fpirits proftrated. Watchfulnefs and delirium are added, and as the difeafe advances, the delirium terminates in Coma. Subfultus tendinum enfue; the ftools and urine frequently glide off involuntarily; and the patient is apt to faint on the leaft motion.

III. Both the preceding flates of fever are frequently fucceeded by, or attended with, a difpofition in the fluids to putrefaction, which is diftinguished by the following fymptoms: The tongue becomes dry, and black; the breath and flools fetid; *petechie*, purple, or livid spots appear; hæmorrhages happen from the nose, and various parts; and, before death, the body, very frequently, emits a cadaverous smell.

Continued fevers, which are propagated by infectious *miafmata*, in particular states of the atmosphere, besides being accompanied

CONTINUED FEVERS.

nied with the ufual fymptoms of fever, are alfo attended with those which denote pneumonic inflammation. Such a fever was prevalent amongst the poor in Newcastle, in 1777, of which an account shall be given in the following fection.

Having thus diftinguished continued fevers; and having given the characteristic fymptoms, by which their most important states may be known; without entering into a detail of the accessive and extraordinary fymptoms which frequently occur in particular instances, I shall now briefly defcribe the method of cure, which I have found most beneficial.

I. In the first state of fever, I give emetic tartar * in such doses as to vomit gently, and afterwards to open the belly, direcing the patient to drink moderately of any tepid, diluting drink most agreeable to his taste : By this means the stomach and intestines are cleansed; perspiration or a sweat produced; C_3 and

* In my Observations on Diseases in long Voyages to hot Climates, &c. reasons are offered why Emetic Tartar ought to be preferred to every other antimonial preparation.

and the velocity of the circulating fluids diminifhed. If, however, excefs of heat, quicknefs and ftrength of pulfe continue, it will be proper, for fome days, to give the antimonial in fuch a manner, as to keep the fecretions open: and, fhould it fail to operate downwards, a decoction of tamarinds, a folution of manna, or Rochelle falts ought to be added.

As foon as the ftrong action of the veffels is reduced (for, if called in the beginning of this ftate of fever, we ought not to wait till the fymptoms of debility enfue) the bark fhould be given, in as large dofes as the ftomach of the patient will bear, without regard to the remiffions or exacerbations. If this method be timely applied, I can fay with much confidence, that the difeafe will feldom terminate in the other ftates of fever; or in other words, become nervous, or putrid.

In fome cafes of continued fever, the affair, after the use of antimonials, may be trusted to nature: I have frequently done fo, when the difease has shewn no diforder of the nervous

CONTINUED FEVERS.

vous fyftem, and where there has been no fufpicion of its having arifen from contagion. But, in doubtful cafes, after the fever has continued to the end of the fourth day, it is the fafeft method to commence immediately with the bark; for while the difeafe continues, there is no certainty, by any other method, to guard againft the alarming and fatal fymptoms, which frequently and unexpectedly come on.

I am fenfible that, in the beginning of fevers, venesection is the most powerful means of abating the force and activity of the vafcular fystem; and that it has been univerfally recommended by phyficians in this state of fever. But as all fevers, at least fuch as have occurred in my practice, are in general foon fucceeded by debility, or fymptoms which denote a tendency to putrefaction in the fluids, this evacuation ought to be used with caution. There may be fome cafes of fever, indeed, that may require venefection in the beginning, particularly when there are evident figns of topical determinations of blood to the head, lungs, or any other part; when the patient C 4 is

24 OF THE CURE OF

is vigorous and plethoric; and when the difeafe derives its origin from other caufes than contagion. The exhibition of tartar emetic, in the manner already directed, will however, in a great meafure, fuperfede the neceffity of venefection. In feven years practice, I have only had occafion to direct this evacuation twice in continued fevers, unaccompanied with fymptoms of local affection: and I can add, that I never loft a patient from the omiflion.

II. In the fecond flate of continued fever attended with debility and depreffion of the vital powers; when called in the beginning, if the fkin be hot and dry, I give antimonials as directed in the former flate; but never continue them fo long as to produce profufe evacuations. But when the patient has been much weakened, or the difeafe advanced, antimonials are unfafe and ought to be omitted entirely: and with refpect to other medicines, I place the whole ftrefs of the cure on the Peruvian Bark, without waiting for remiffions.

III. In

CONTINUED FEVERS. 25

III. In the laft flate of fever, which is accompanied with fymptoms of putrefaction, the bark ought to be given in very liberal dozes, together with the vegetable or vitriolic acid, ripe fruits *, wine, and other antifeptic liquors. The ufe of the bark in this flate of fever, is fo agreeable to the effablifhed practice, that there is not the leaft occafion to infift upon its efficacy.

If the above method of cure be employed in the different ftates of fevers, during the firft week, it will very frequently remove them. But, after they are once confirmed, they will, for the moft part, run their courfe in fpite of every medicine. All that can be expected from the bark, in fuch cafes, is to obviate debility; counteract

* "The juice of ripe fruits, as Van Swieten observes, re-" quires no preparation, removes thirst, allays heat, pro-" motes stools and urine, and affords the greatest relief to " the stomach languishing under putrid bile." Comment. Tom. 1. p. 126.

Ripe fruits, indeed, are not only cordial, but the most powerful correctors of putrefaction; and in my opinion, in fevers attended with a diffolution of the fluids, are much to be preferred to the prefent fashionable modes of exhibiting fixed air.

OF THE CURE OF

26

act putrefaction; and to prevent fatal determinations to the vifcera; the chief causes of death in fevers*.

Diftreffing fymptoms frequently arife in the courfe of fevers, which may require a va-

* Upon the diffection of those who have died of fevers, there have been found inflammation, abcefs, and mortification, in the brain, and other vifcera. Thefe fymptoms, however, are only to be confidered as the confequences, and not the caufe of the difeafe. Such appearances are very generally found upon examining the bodies of those who die of putrid fevers. We are informed by Sir John Pringle, that when the jail fever proved fatal, it terminated in actual mortification of fome part; that the intestines, in particular. were apt to mortify; and that abceffes were found in the brain. In the putrid remitting fever of Minorca, Dr Cleghorn found the inteffines of those that died, either entirely mortified, or partly mortified, and partly inflamed. Bartholine alfo informs us, that the ftomach and duedenum of those who died of the fever which was epidemic at Copenhagen in 1652, were always found inflamed and mortified. From the numerous diffections of those who died of the plague at Marfeilles, and of the malignant fever at Rouen, fome of the vifcera were always found in an inflamed and gangrenous state. See Sir John Pringle's Treatife on the Difeafes of the Army. Traité de la Pefte, part. 1. Le Cat's Account of the Malignant Fever at Rouen. Phil. Tranf. Vol. 49. Part 1. Hoffman de Febrib. Petech. &c.

As fuch fatal determinations, have very feldom happened in my practice, either in the fevers of hot climates, or in those of this country, the prevention of such symptoms can only be imputed to an early and liberal use of the bark.

CONTINUED FEVERS. 27

a variety of remedies; however, in the general cure of fevers, I place great confidence in, and ufe as auxiliaries along with the bark, the following articles, viz. the *pediluvium*; the free admiffion of cold air; taking the patients out of bed; light cloathing; keeping the belly regular; and, in fome cafes, the ufe of opiates and blifters.

In the beginning of fevers, while no great debility prevails; efpecially when the fkin is dry, or the head affected, nothing is attended with more advantage, than the ufe of the *pediluvium*, and every night, at leaft, the patient's legs ought to be immerfed in warm water. This method not only prevents delirium, but frequently removes it, after it has taken place. When the patient is not able to fit up, warm fomentations ought to be applied to the legs and feet.

The chambers of the fick ought to be kept exceedingly clean, and, at all times, well ventilated; and as foon as the ftrong action of the veffels is abated, cold air ought to

28 OF THE CURE OF

to be freely admitted by the doors and windows.

The patient fhould be allowed to get up, and fit out of bed at pleafure; and even when fymptoms of debility, or putrefaction prevail, great advantages are derived from taking the patients out of bed : but in fuch cafes it will be always prudent, to place them gently upon a couch in an horizontal pofture, in order to prevent the rifk of fainting.

Opiates, although they produce the moft happy effects in fome cafes of fever, yet their ufe muft be admitted with caution. When fevers are attended with debility, and nocturnal exacerbations with delirium, opiates are very proper. When the fkin is dry, I generally combine the opium with emetic tartar, or give it in the form of Dover's powder, at bed time. Opiates alfo are the only remedies to be depended upon, when a diarrhoea is not critical; or when the bark runs off by ftool.

With refpect to blifters, I am very far from being an advocate for their general use;

CONTINUED FEVERS. 29

ufe; and believe that, even in nervous fevers, where they have been most univerfally recommended, they too frequently produce bad effects. If the method of cure which has already been advifed be early adopted, there will be, very feldom, any occasion for their application. But when fevers have been neglected, and delirium comes on, attended with weak pulfe, and a dangerous comatofe disposition, I have frequently feen a blifter, applied to the head, attended with the best effects. They are also peculiarly ferviceable, when fevers are complicated with pleuritic or peripneumonic flitches.

In every ftate of fever the diet ought to confift of farinaceous fubftances, fuch as gruel, panado, &c. and both when the action of the veffels is ftrong, and alfo when there is a tendency in the fluids to putrefaction, ripe fruits of all kinds ought to be allowed. Whilft the activity of the vafcular fyftem continues, the drinks fhould be taken moderately warm : but when fymptoms of debility or putrefcency prevail, the drinks ought to be cold, and acidulated with lemon juice, currant jelly, or any

any other vegetable acid; to which a fufficient proportion of generous wine must be added. In fuch circumstances, malt liquors also, as they are powerful resisters of putrefaction, constitute a very proper drink. And when the patients long for cold water, it ought to be allowed: and every other inordinate craving should be indulged.

Having made thefe obfervations on the principal remedies, which I have used in continued fevers: I shall now subjoin particular histories, selected from a great number of similar cases, which have come under my care.

CASES OF CONTINUED FEVERS.

CASE I.

HENRY YOUNG, aged twenty-four, of a ftrong, and healthy conftitution, after being indifpofed for two days; on the third of *October*, 1772, was feized with fhivering, head-ach, and laffitude. In the afternoon he was obliged to take to his bed; and at nine o'clock in the evening I vifited him. His fkin was hot, though he ftill complained

ed of chilnefs; his tongue was white; his pulfe beat one hundred pulfations in a minute; he was exceedingly reftlefs, and had an inclination to vomit. His feet and legs were ordered to be immerfed in warm water, and a draught, containing a grain of emetic tartar, was prefcribed. In half an hour, his countenance became flufhed; his fever increafed; and he vomited a confiderable quantity of bile. At eleven o'clock his pulfe was ftrong, and beat 120 pulfations; and his fkin was moift. I left him with directions to take another antimonial draught, at one o'clock in the morning.

2d day. He fweated and flept fome in the night. At feven o'clock in the morning he was feized with a fhivering, which was fucceeded by an increafe of his former febrile fymptoms. Half a grain of tartar emetic was prefcribed; and he foon fell into a moderate fweat. At noon he found himfelf fo much relieved, that he dreffed himfelf, and, contrary to directions, went down into the kitchen. He had not continued long out of bed, till the feverifh fymptoms recurred. At three o'clock in the afternoon I found his

his fkin very hot; his pulfe one hundred pulfations; and he complained of an excruciating head-ach. At four he had a chilly fit; foon after his fever ran high, and he became very reftlefs; his refpiration was very quick, and he emitted frequent involuntary fighs. A quarter of a grain of emetic tartar was prefcribed every two hours, after the ufe of the *pediluvium*.

3d day. He fweated in the night, and had two ftools from the antimonial. When I vifited him at eight o'clock in the morning, he complained of a great head-ach; his eyes were watery; his pulse 120, full and hard; and his countenance was flushed. Ten ounces of blood were taken from his arm, which had no fizy appearance: he bore the evacuation well, and thought it gave him fome relief. At nine o'clock, however, he had a fevere acceffion of fever, preceded by rigors. Emetic tartar was repeated as formerly: at four in the afteroon he was in a profuse sweat; his pulse beat 100 pulsations; and his urine was high-coloured. In the evening he had a flight return of chilnefs. At eight o'clock his fkin was exceedingly hot,

hot; he toffed much; his eyes looked wild; and his pulfe was 108, foft, and equal. Five and twenty drops of Laudanum were added to the antimonial draught, which was directed to be taken, after having his feet immerfed in warm water. A draught, containing two ounces of a ftrong decoction of the bark, was also prefcribed every two hours.

4th day. He flept till four o'clock this morning, when he took the draught with the bark; and at five he had an exacerbation of fever, preceded by chilnefs. At eight o'clock his pulfe was 110; his countenance flushed; his tongue dry, and parched. Being costive, a clyster was injected, which procured a ftool. The feverifh exacerbation became very fevere about twelve o'clock, and continued with unabated force till nine at night. He had then taken twelve ounces of a ftrong decoction of bark. The anodyne draught was repeated; and half a drachm of the powder of bark, with two ounces of the decoction, was ordered to be given every two hours, in the morning.

Duitad and Sth

5th day. He had fome reft laft night. At eleven, when I vifited him, he had taken four of the draughts with the bark; his pulse was 108; his skin was very hot; and his head-ach excruciating. As he was coftive, a clyfter was injected, which operated properly. His fever, however, increafed; his pulse became 120 pulsations in a minute; and he was delirious. At feven in the evening, his fenses returned; but he was very reftlefs, and complained much of head-ach. A draught, containing a quarter of a grain of emetic tartar, and fifteen drops of Tinct. Thebaic. was prefcribed. At ten o'clock, he was in a gentle moifture, and was in every refpect much relieved. A draught, containing one drachm of the bark, was ordered to be repeated every two hours.

6th day. He refted fo well in the night, that his nurfe had only an opportunity of giving him one draught. In the morning, his fkin was pretty cool; his pulfe 104; but he complained much of head-ach. Through the day, he was frequently infenfible; but he continued to take the bark

re-

regularly. At eleven o'clock, his pulfe beat only 90 pulfations in a minute; and he became perfectly fenfible. This day he took an ounce of the bark in powder, and fourteen ounces of the decoction.

7th day. He refted well in the night; but in the morning had an exacerbation of fever, which went off with a gentle fweat. At noon, his fkin was cool; his pulfe only 98; and his tongue became a little moift about the edges; but he ftill complained of great weaknefs, and his urine continued of an amber colour. At nine o'clock at night, his pulfe was only 74 pulfations in a minute.—He took fix drachms of the bark this day.

8th day. At feveral different obfervations, his pulfe did not exceed 70 pulfations in a minute. He had no feverifh heat; but his tongue continued dry and chopped in the middle. The bark draughts were ordered to be continued.

9th day. His urine was turbid, and he had no complaints unlefs feeblenefs. The fame medicines were continued.

Ioth

10th day. He quitted his apartments; and, contrary to directions, paffed the whole day in the kitchen with his fellow-fervants. At night he complained of laffitude, and of forenefs in his throat. Thefe complaints, however, difappeared by the application of the volatile liniment round the throat, and by drinking fome warm wine whey at bedtime.

In a few days more he returned to his employment; but he was advifed to take fome dozes of the bark daily, with a view to prevent any danger of a relapfe; a precaution, however, which he neglected.

Soon after this he relapfed; being confined by a fever, which I caught during my attendance, another gentleman was confulted, who prefcribed venefection, antimonials and blifters. At the end of a fortnight, his patient becoming daily weaker and worfe, and obferving remiffions, he at laft ventured to give him the bark. His recovery, however, was tedious; and his left arm pined, and remained paralytic for twelve months.

It is a remark worthy of observation, that on the fecond, third, and fourth days of this fever, the patient had a paroxyfm twice in the twenty-four hours; a circumstance frequently attending fevers of the continued type: but, in them, the exacerbation is feldom preceded by a cold fit. Allowing, however, the cold fit to be the diftinguifhing characteristic of the paroxyfm of an intermittent; yet this fever had a tendency from the beginning to become continued, and was actually fo on the fifth and fixth day of the difeafe. After taking the bark freely, on the feventh day he had a perfect remiffion of fever. This is an effect which I have frequently feen produced by this medicine, when given during the first week of a fever.

In the fummer and autumn of the year 1770, paffing my time in Roxburgh/hire, during the interval of my voyages to the Eaft Indies, I was confulted by feveral patients, who laboured under a fever. In whatever manner the difeafe began, it was foon fucceeded by debility, and nervous diftrefs. D 3 After

After cleanfing the first passages, the bark was preferibed liberally: the fever, however, ran its courfe; but, in every instance, the termination was fuccessful. My notes being not fo complete as I could wish, none of the cases are inferted in this collection.

CASE II.

Robert Ellis, aged fourteen, on the morning of the 9th of April, 1773, was feized with chilnefs, head-ach, and univerfal pains.

On the 11th he was confined to his bed; and I vifited him, by defire of his miftrefs. His pulfe was fmall, and frequent; he complained of giddinefs; and was exceedingly dejected. I prefcribed an emetic, and fome other medicines, but being fent home to his mother's houfe, he was bled injudicioufly the day following, and none of my directions were complied with.

On the 13th of April, being the fifth day of his difeafe, I was defired by his miftrefs to attend him. I found his countenance flufhed;

flufhed; his eye-lids fwollen, and clofed; his fkin dry, and hot; and his pulfe 120 in a minute. His teeth were furred, and his tongue covered with a horny cruft. He had confiderable naufea; and fome degree of delirium. The room in which he lay, was ill aired and dirty. The doors and windows were directed to be kept open; and a draught, containing a fixth of a grain of emetic tartar, was prefcribed every two hours.

6th day. No fenfible alteration could be obferved; but as his pulfe was pretty ftrong, the draughts were continued.

7th day. He was very delirious in the night. His pulfe was only 100 pulfations, foft and rather feeble. The fwelling of his eye-lids fubfided. His medicine vomited him twice, and procured fome ftools. He had aphthæ in his mouth, attended with fome degree of falivation. A draught, containing a fcruple of the bark, and two ounces of the decoction, was prefcribed every two hours. The windows were kept open, D 4 and

and port negus was ordered for common drink.

8th day. Several petechiæ were obferved upon his body; his breath was fetid; and the falivation encreafed. A detergent gargle was prefcribed, and the bark draughts continued.

9th day. He was very delirious in the night: his pulfe, when I vifited him at twelve o'clock, was weak, fluttering, and fo quick that I could not number it. His medicine had been neglected, and the windows had been kept flut. After giving him fome wine, and fupplying the room with frefh air, in half an hour his pulfe became regular, and beat only 112 pulfations in a minute. Soon after, however, his pulfe rofe to 120. Being coftive, a clyfter was directed, and the bark alfo ordered to be perfifted in.

10th day. In the morning he was comatofe; his eyes were dull; his tongue black; and the *petechiæ* inclining to a livid colour. The falivation continued. At fix in the evening,

evening, when I vifited him again, I found him exceedingly weak, and without an attendant. Upon enquiry, I was informed, that his mother, from her neceffitous circumftances, had left him for fome hours; during which time his medicine and wine were neglected, and fresh air had not been admitted. Perceiving that the patient must fall a victim, unless the remedies were regularly applied, I from this time attended him three times every day, and betwixt intervals, fent a fervant to fee that my directions were punctually executed.

11th day. He was comatofe; his pulfe, at different vifits, did not exceed 110 pulfations; his tongue and palate were covered with a black cruft, notwithftanding a detergent gargle was frequently injected. He took the bark and wine very freely.

12th day. He was nearly the fame as yefterday; only he took nourifhment with more pleafure. As he now expressed great aversion to the bark in substance, a strong decoction was substituted; and two table spoon-

fpoonfuls acidulated with *fp. vitr. ten.* were directed every hour.

tendant. Upon enquiry, I' was inform

13th day. His pulfe beat only 100 pulfations in a minute; his tongue became moift about the edges; but his palate ftill continued black. Befides the decoction, he took half an ounce of the bark in powder.

fall a victim, unlets the remedies were re

14th day. He flept well last night. His fkin was moist; his pulse only 100 pulsations, pretty strong; and his urine deposited a thick fediment. The bark was continued.

In three days from hence, the fever totally left him; and a thick black flough, of the fize of a halfpenny, feparated from his palate. He was allowed a nourifhing diet, and from this time he gradually recovered.

CASE III.

Mr D. aged feventeen, on the 14th day of June, 1773, was feized with a fhivering fit, fucceeded by the ufual fymptoms of fever. Next day he was able to go abroad, and continued out of bed for three days more,

more, though he had a return of rigors, and conftantly complained of a dull pain in his head,

On the 22d of June I first visited him. He had been confined to his bed for four days. His fever was now conftant; his pulse was 130; his respiration frequent and laborious; and his tongue and teeth covered with a brown furr. His eyes were dull; his cheeks flufhed; and, I was told by his attendants, that in the night he had been generally delirious. He lay in a confined wooden bed, and in a fmall ill-aired room. By my advice, he was immediately removed to a larger room; but the bed was of the fame nature, and only admitted air by two fmall folding doors. The windows of the room were defired to be kept open; and as he was coffive, two table fpoonfuls of the following mixture * were prefcribed every two hours. a failue draught; and, after the ule of the

-orq and inguarb gaivoliot out, murvil 5th

* R. Mann. Opt. unc. i. Aq. Bullient. unc. vi. Tart. Emet. gran. ii. Aq. Cinnamom. Simp. unc. i. M.

5th day. He paffed a reftlefs night. The medicine vomited him twice, and procured three loofe ftools. His fkin was ftill hot; his pulfe 130, with flight *fubfultus tendinum*; and he was delirious. Wine was allowed in his panado; and a drachm of bark was prefcribed every three hours.

his toneue and teeth covered

7th day. His fever still continued with little or no mitigation; his urine was pale; but he was more fensible. He had taken an ounce and a half of the bark. The pediluvium was used every day.

9th day. His teeth were more furred; his pulfe was 120; he was deaf; and had confiderable flupor. A clyfter was directed, and his medicine continued.

10th day. He was more infenfible; his fkin was dry and hot; the bark was ordered in a faline draught; and, after the use of the pediluvium, the following draught was prefcribed at bed-time*.

12th

* R. Calcis Antimon. Illot. gran. xv. Aq. Cinnamom. Simp. unc. i. Syr. Limon. unc. fs. M.

day of mis diffate, the

Start sult most winte 12th day. He had little or no sleep last night. The subfultus tendinum was more urgent. He had conftantly lain in bed for two days; and, notwithstanding my directions, his relations refused to take him out of his confinement; and also kept the windows of the room fhut. A draught containing a scruple of musk, was prefcribed every eight hours, and the bark was continued in the intervals.

13th day. His urine was of an amber colour; and the musk draughts did not mitigate the subsultus tendinum. The bark was continued.

15th day. His fever still continued; but the subsultus tendinum was less frequent. He now took his medicine with reluctance. As his relations refused to continue the bark, I left them, with directions, to give him strawberries, and oranges; and to keep the room well aired.

Adraca On the 10th of July, I was again defired to visit him. It was now the twenty-third day

day of his difeafe, reckoning from the time he was first confined. He was reduced to the greatest pitch of weakness, lay in a ftupid, fenseless state, and had constant tremors of the hands. From the time, I last visited him, he had never been out of bed; neither had he taken any medicines. Being perfuaded that there was still fome chance of recovery, I infifted upon his being taken up; and after having a couch brought into the room, I placed him upon it, with my own hands, as I could get no affiftance from his relations, who, imagining his death inevitable, did not chufe to have him diffurbed : After this I flaid with him fome hours, kept the windows open, as the weather was very hot, and gave him two dozes of the bark, containing one drachm each; and from time to time fupported him with a little wine. Before I left him he became fenfible, and his eyes had a more lively appearance. The alteration for the better, indeed, was fo visible, that his relations, now joyfully promifed to comply with every direction. A drachm of the bark was ordered to be given every two hours ; and I advifed

advifed them to take him out of bed every morning, and lay him upon the couch.

On the day following, his fkin was moift; his urine turbid; his pulfe 108; and he took his medicine freely: next day his pulfe was only 90; he had no fymptom of fever; but was fo weak, that when he lifted his hands, they fhaked. From this time he gradually recovered; but it was feveral weeks before his ftrength returned, notwithftanding a nourifhing diet, and exercife on horfeback, as foon as his ftrength would permit.

CASE IV.

On the 7th of July, 1773, I was defired by Mr O. to vifit his maid, a young woman of a healthy and vigorous conftitution. She had been feverifh for three days; and imputed the caufe of her difeafe, to her having vifited a female acquaintance, who laboured under a fever, in the fame village, with the patient, whofe cafe has been juft related. Her pulfe was very quick and feeble, her eyes were heavy; fhe com-

complained much of head-ach, and pains all over her body. Small dozes of emetic tartar were prefcribed every two hours, which cleanfed the first passages, and produced a moderate fweat.

he took his medicine freely: ne

withfairing a poundation

Next morning fhe began the bark, and took one drachm of it every two hours. Each doze of the medicine fhe faid gave her fresh spirits, and in three days her fever totally disappeared.

CASE V.

Mrs —, a near relation of mine, was feized with head-ach, laffitude, and pains all over her body; but being engaged to go to an affembly, concealed her complaints.

On the morning following, fhe was much indifpofed; and in the afternoon had fevere fhivering fits, which were fucceeded by great thirft, oppreffion, and head-ach. In the evening, her feet were immerfed in warm water, and weak wine whey was ordered for common drink.

On the morning of the 3d day, her countenance was fluthed; her pulfe 120; and the complained much of head-ach. Emetic tartar was prefcribed in fmall dofes. The medicine operated properly, but gave her very little relief; and the paffed the following night without getting the leaft refrefhing fleep.

On the morning of the 4th, her pulfe was 120; her ideas were confufed; the head-ach continued with violence; and her urine was of a pale colour. Maturely weighing every circumftance, and dreading the continuance of her complaints, I prefcribed the bark. This day, I gave her fix drachms with my own hands; and had the pleafure to find her confiderably relieved, and her urine turbid.

5tb day. She flept pretty well in the night; and when I vifited her in the morning, her pulfe was only 100; fhe had little head-ach, but complained of being giddy when fhe fat up. This day fhe took an ounce of the bark. At night her pulfe was E 90;

90; and her urine deposited a thick white fediment.

On the following day, fhe had no complaints, unlefs fome degree of giddinefs. For four days longer fhe continued the bark, and foon recovered her wonted health.

By fome it may be conjectured, that the two laft patients might have recovered, in the time mentioned, whether the bark had been taken or not. The firft cafe, however, derived its fource apparently from contagion; and the latter was early accompanied with fymptoms which portended danger. But it is not to thefe two cafes alone to which I could appeal: repeated obfervations have confirmed me in the opinion, that moft fevers, on their commencement, may be removed by a fimilar treatment; or at leaft that their danger may be obviated.

CASE VI.

Mifs —, aged twenty-three, on the 27th day of November, 1773, was feized with

with flight interchanges of heat and cold, which were fucceeded by head-ach, want of fleep, and dejection of spirits. On the 3d day of December, I was defired to vifit her. She complained of heavinefs and confusion of her head, and faintnefs. Her tongue was dry; her cheeks flushed; her pulse Imall and quick; her ikin hot; and fhe had flight subfultus tendinum. Her urine was pale; her belly coffive; and fhe totally despaired of recovery. Half a grain of emetic tartar was prescribed; and ordered to be repeated in an hour, if it failed to operate. The next morning two table fpoonfuls of the following mixture of the bark * were directed to be taken every two hours.

8th day of the difeafe. The patient living at a diftance, I did not vifit her till the afternoon. Her tongue was covered with a brown furr; fhe was feeble, giddy, and more dejected. The room in which fhe lay E_2 was

> * R. Aq. Menth. Vulg. Simp. unc. vii. Pulv. Cort. Peruv. unc. i. Aq. Nuc. Mofchat. drachm. vi. Syr. e Cort. Aurant. unc. fs. M.

BIBLIOTH COLL. REG. -15

was airy; but fhe had kept the curtains of the bed clofe pinned. She was allowed wine, and cold drinks; the windows of the room were defired to be opened at times; and a regular perfeverance in the bark was enjoined.

10th day. In the afternoon I found her in a gentle moifture; her pulfe regular and more firm: but when fhe fat up, or was taken out of bed, fhe became feeble and faint; which ftill made her defpair of recovery. She had taken three ounces of the bark from the time I first visited her; it was defired to be continued.

On the 12th day I found her fkin cool, her pulfe 72, and her urine turbid. She had flept most of the night; and was totally free from fever. The bark was continued for a few days more, and she recovered rapidly.

CASE VII.

Mifs —, aged twelve, the fifter of the patient whofe cafe has been related above, laboured

laboured under a fever, at the fame time, with fimilar fymptoms; only the action of the veffels was ftronger, when I first visited her. Emetic tartar was directed, in fmall doses; and, after its operation, the bark was prescribed, in decoction.

8th day of the difeafe. Her pulfe was fmall, feeble, and beat 120 ftrokes in a minute; her eyes were dull; fhe had confiderable delirium, and fome degree of ftupor. As fhe could not be prevailed upon to take the bark, a pleafant cordial julep was fubftituted: wine whey, acidulated with lemon juice, was allowed for common drink; and her feet were directed to be bathed in warm water, with a little vinegar.

10th day. The delirium continued, with frequent fubfultus tendinum; and her teeth were covered with a black furr. The decoction of the bark was again prefcribed; and her mother was requefted to exhibit it regularly. As fhe lay in a bed which did not admit the air freely, the windows were defired to be kept open; a direction which had not hitherto been complied with.

12th day. The fymptoms were exactly the fame as at my laft vifit. As fhe took her medicines with great reluctance, I was informed by her mother, that fhe wifhed to truft the difeafe entirely to nature, and to the regimen I had directed.

On the 20th of December, I was again defired to vifit her: it was now the 23d day of the difeafe. She was reduced to the utmost pitch of weakness: and for many days the had paffed her ftools and urine involuntarily. She had a muttering delirium; was quite deaf; and kept picking at the bedcloaths. The bed in which fhe lay being very offensive, after giving her a little wine, fhe was removed into another. Soon after, I gave her two table fpoonfuls of the decoction of bark, and encouraged her mother to perfevere in its ufe, as the only probable means of preferving her life. She continued her medicine with regularity; took wine more freely; and in a few days the fever left her, without any fenfible crifis. But being much reduced by the continuance of her

CASES OF CONTINUED FEVERS. 55 her difeafe, it was about fix weeks before fhe was able to go abroad.

A younger fifter also laboured under the fever: but having diffinct remissions, she recovered in a few days, by the use of the bark.

The mother of these patients, from her constant attendance, was feized with a shivering fit, succeeded by sickness, violent head-ach, and lassifitude, which obliged her to take to her bed: but the solution of the fever was prevented, by the bark in large doses.

CASE VIII.

to he laid in another which was open to

John Cranfton, aged feventeen, had been confined to his bed for eight days, by a fever, which, as I was informed, he caught by contagion, from a patient who died of the difeafe. On the 12th of December, 1773, I was defired to vifit him. He laboured under a muttering delirium; his mouth was covered with black vifcid mucus; and his pulfe beat 120 ftrokes in a E 4 minute,

minute, was very feeble, but equal. He had conftant naufea; reaching to vomit; flight hiccup; *fubfultus tendinum*; and paffed his urine without giving notice. A gentle emetic was prefcribed, and, after its operation, four table fpoonfuls of a ftrong decoction of the bark every two hours; together with an anodyne draught at bed-time.

9th day. I visited him in the evening. He had fome reft last night; the hiccup had vanished; but the *fubfultus tendinum* and delirium continued; and feveral *petechiæ* were observable upon his breast and arms. He was defired to be taken out of bed, and to be laid in another which was open to the admission of air: wine and ripe fruit were allowed; and, besides the continuance of the decoction, half a drachm of the bark, in powder, was directed every three hours.

10th day. To the former fymptoms was added a hæmorrhage from the nofe; and he feemed weaker and more comatofe, although he had taken the bark freely, as I was acquainted by the fchoolmafter of the village, in which he lived; and who from

from motives of humanity vifited him frequently. But I was informed that he had never been taken out of bed, which from its conftruction, prevented the free admiffion of air. He was removed to another bed, while I was prefent; and foon appeared refreshed. As he took the bark in substance with reluctance, four table spoonfuls of the following preparation* were prescribed every three hours.

For the following fix days, he continued the medicine regularly; and paffed an hour daily out of bed. The *petechiæ* difappeared; he was at times fenfible : but his fever continued.

17th day. The fever and delirium increafed; his urine was pale; his pulfe feeble; and he had frequent *fubfultus tendinum*, and tremors of the hands. Half a drachm of the bark was added to each dofe of the mixture, and he was freely fupplied with wine.

Thefe

* R. Decoct. Peruv. unc. viii. Tinct. Cort. Peruv. unc. ii. Sp. Vitriol. Dulc. unc. fs. Ten. gutt. xl. M.

These medicines were continued till the 21st day of the disease, when I found him free from fever; and, from this time, he daily recovered his strength.

CASE IX.

On the 3d of December, 1773, I vifited John Gray, a farmer's fervant, aged twentyfour, of a ftrong and healthy conftitution. The following account I had from his mifftrefs, a very intelligent perfon. Several days before he took to his bed, he had paroxyfms refembling the cold fit of an ague; and though he went about, his fenfes were obferved to be imperfect. At laft he was obliged to be confined, and became fo violently delirious, that his attendants had great difficulty to manage him.

I found him reftlefs, toffing from fide to fide in his bed, and quite infenfible. His countenance was wild; his eyes bloodfhot, and his pulfe 120, equal and foft. His fkin was dry and parched; his tongue and teeth furred; and he had been coffive for

and tremors of the hands.

for fome days. His difeafe had now been of a week's duration. The windows were directed to be kept open in the day time, and two fpoonfuls of the following,* were ordered to be given every two hours.

9th day of the difeafe. His medicine vomited him feveral times, but still he was costive. In the night he was very delirious. To day his fenses feem to be more clear; but he has frequent *fubfultus tendinum*, and passes his urine involuntarily. A drachm of the bark was preferibed every two hours, and a clyster was directed. His drinks were acidulated with lemon juice, and wine was allowed freely.

10th day. After I left him yesterday, he became fo delirious and unmanageable, that the nurfe could not exhibit the clyfter. He kept constantly starting up in bed; but he took his medicines and drinks, when offered him. At noon the delirium continued,

> * R. Tamarind. unc. ii. Aq. Puræ. unc. x.
> Coque ad unc. viii. & colaturæ adde Tart. Emet. gran. v. Man. Opt. unc. i. M.

10

nued, with confiderable flupor; his pulfe beat 120 pulfations, and he kept conftantly muttering to himfelf. A clyfter was exhibited, while I was prefent, which operated properly; but without his giving the leaft notice. Two drachms of bark were immediately given; and one drachm was defired to be continued every two hours, when awake.

11th day. No alteration, unlefs that his teeth and tongue were more crufted, and fome fmall ulcerations were obferved upon the tonfils. The bark was continued; and his drinks were ordered to be acidulated with the following drops *.

12th day. The flupor was much increafed; and he kept conftantly picking at the bed cloaths. The feverifh heat was intenfe; but his pulfe was only 100 in a minute. I gave him two drachms of the bark, which he took without reluctance; but hitherto he had only taken two ounces

of

* R. Sp. Vitr. Dulc. drach. vi. Ten. drach. ii. M.

of it, owing to the obftinacy of a relation who waited upon him.

13th day. Lefs stupor, but still makes his urine infensibly. Being costive, a clyster was directed.

15th day. In the evening I vifited him. He had two ftools from a dofe of calomel, which was given over night, as he was coftive. The delirium ftill continued, with fubfultus tendinum; and his teeth and tongue were covered with black fordes. His fifter now came to attend him; and being told that there was ftill a chance for his recovery, provided his medicines were given regularly, fhe promifed to comply with my directions. One drachm of bark was prefcribed every three hours in a faline draught.

For the three following days he took his medicine punctually. His fenfes became clear; his pulfe ftrong, and not above the healthy ftandard; his urine deposited a fediment; and a defire for food returned.

On the 15th day of December, his relations having fome quarrel with his mafter, he was conveyed to his own refidence in an open carriage, at the diftance of fix miles; and though it was in the middle of a ftorm of fnow, his removal was attended with no ill confequence: on the contrary, he rather feemed to recover more fpeedily.

On the 10th of February following, he called upon me, and gratefully returned thanks for his recovery. He was then very healthy, but had not recruited his ufual ftrength.

was given over night, as

regulariy, in:Xroid S A O Ply with my

very, provided his medicines were given

Mrs B. aged about thirty-fix, of a healthy conftitution, had laboured under a fever for eight days: on the 6th of April, 1775, at night, I vifited her. Her fkin was hot, and her pulfe fmall, quick, and intermitting. Her countenance was wild; her breaft was covered with miliary eruptions, interfperfed with *petechiæ*; fhe had a low delirium, and voided her ftools without giving notice. She

She lay in a large room; and I was informed fhe had been kept cool from the beginning.

Mr Davidson, her Surgeon, now settled at Kelfo, and I agreed to adopt the following plan of treatment. The windows and the door of her apartment were ordered to be kept frequently open; wine was allowed freely; a cordial julep was directed to be given in spoonfuls when faint, and the bark on the following morning.

9th day of the difeafe. When we visited her she was still delirious, and no alteration for the better could be perceived. Two drachms of bark were given at noon, which her stomach retained; and as she resulted to take it from the nurse, Mr Davidson waited on her the whole day, and gave her the medicine frequently.

For four days following, fhe continued much in the preceding ftate; only at nights her delirium ran fo high, that fhe got out of bed, and exposed herfelf to an open window. As fhe returned always more composed, the nurfe

nurse was defired not to prevent her from getting out of bed when she pleased.

14th day. The miliary eruptions and petechiæ were almost gone; her pulse was very quick and feeble; the delirium continued, and a mortification was observed upon her hip.

16th day. Her fenfes returned, and her fever became moderate. During the last three days she had taken three ounces of the bark: but she now absolutely refused to take any more medicine.

On the 18th day of the difeafe, fhe complained of a pain in the right hypochondrium. The mortified parts on her hip floughed off, and the fore looked clean; but fhe had more fever. As the pain feemed to depend upon conflipation, a clyfter and a draught with rhubarb were directed.

Next day fhe had two loofe ftools, and the pain vanished. She was now perfuaded

to

to take the infusion of bark*; in a few days more the fever totally disappeared; and, though she was much emaciated, she foon recovered her usual health.

CASE XI.

Mafter —, aged about fixteen, after being indifpofed for above a week, was, on Saturday the third of November, 1775, feized with chilnefs, pain in his head, back and bones; which were fucceeded by a flight cough, defluxion from the nofe, and fome other fymptoms of the epidemic cold \ddagger . F He

* For the general formula of medicines, referred to in this effay, fee the Appendix.

† About the 22d of October, 1775, an epidemic Catarrhal Fever appeared at Newcastle, and became so general, that few of the inhabitants escaped feeling more or less of its effects. In about 18 days it spent its force, and soon totally disappeared. By accounts, from different parts, it appeared, that the disease, about the same time, spread itself over the island.

The diffemper, in general, began with liftlefsnefs, weaknefs of the limbs, ftiffnefs of the throat, head-ach, and univerfal pains. To thefe fymptoms were added a cough, defluxion from the nofe, giddinefs, heat; and frequently proftration of ftrength and fpirits. The tongue was white; the thirft moderate; and the ftools, in general, bilious.

When the difeafe was mild, confinement and diluting drinks were fufficient to effect a cure. When it was ac-

com-

He was bled by Mr Keenlyfide, one of the furgeons to the Newcastle Infirmary; had taken a faline julep, and an oily emulfion.

On the 6th of November I was defired to vifit him. His pulfe was 110; tolerably full, and very foft. When he fat up, he was very giddy, and ftill complained of a tickling cough: his fkin was dry; and he was confiderably oppreffed. Two table fpoonfuls of the faline julep, with a finall proportion of emetic tartar, were prefcribed every two hours; and he was allowed weak wine whey for his common drink.

5th day of the difeafe. In the morning his pulfe was 100; he had a gentle moifture upon his fkin; and his urine deposited a thick fediment.

6th

companied with heat, and much fever; promoting a fweat, and keeping the belly open with antimonials, together with opiates to appeale the cough, became neceflary. By these means the difease generally disappeared in three or four days.

None died of the diftemper, in this place, as far as I could learn, unlefs the old and afthmatic. Some who neglected the difeafe, a few weeks afterwards, fell into pleurifies, which required large, and repeated bleedings, with the ufe of blifters. And in fome inftances, about the end of the epidemic, the diftemper terminated in low fevers, with delirium, which yielded to the bark.

6th day. His cough had ceafed; his urine was turbid; but, I was informed, he had been very reftlefs in the night. The fever ftill continued; and his pulfe began to flag. Wine was allowed more freely; and half a drachm of the bark, in a faline draught, was prefcribed every two hours. Being coftive, he took a few grains of rhubarb at bed-time.

7th day. He had a flight hæmorrhage from the nofe, which fcarcely tinged the cloth on which it dropt; his pulfe was feeble, and about 100 pulfations; and the rhubarb had procured two ftools. An anodyne draught was directed to be taken at bed-time, and the bark was continued.

8th day. He had a gentle moifture upon his fkin the whole night. In the morning his pulfe was only 78; and he had no complaints, but weaknefs. In the afternoon, a little blood dropt from his nofe.

He continued his medicine for a few days longer; his appetite returned; and he foon recovered his ftrength.

F 2

CASE

CASE XII.

Mafter -----, aged fourteen, had been confined to his bed by a fever, for nine days, which was attended with debility, and great diffress of the nervous system. On the 5th of June, 1776, I was defired to attend him along with Mr Gibfon, one of the furgeons to the Infirmary. The patient's skin was hot, his pulse 116 in a minute, and his urine pale and crude. He had been conftantly delirious for two days paft; and at present laboured under subfultus tendinum, and picking at the bed-cloaths. His feet were immerfed in warm water; wine whey was directed; and as he had been coffive for two days past, and refused every medicine, a small proportion of emetic tartar was ordered to be given in his drinks. At fix in the evening the delirium and other fymptoms continued; and for the most part of the day he had refused the wine whey, and every other drink. At eight o'clock he had a ftool from a clyfter; as there was no poffibility of getting him to take medicine, a blifter was directed to be applied betwixt his fhoulders.

10th day. He was exceedingly delirious in the night; but he took as much of the emetic tartar, as operated both upwards and downwards. At ten this morning the fubsultus tendinum was less frequent; but the other fymptoms continued. The windows were defired to be kept open; and three table fpoonfuls of the following preparation of the bark * were prefcribed every two hours; as he now refused nothing that was offered. At night the delirium and *Jubfultus* tendinum were very urgent. The bark was continued; and a draught with a fcruple of musk was prescribed every fix hours. On the 11th day he took his medicines freely; but no alteration for the better could be obferved.

12th day. He had feveral refreshing fleeps last night. When Mr Gibson and I met in the morning, we found the patient perfectly fenfible, and asking for a drink of wine and water: his pulse was only 100; but

F3

* R. Pulv Cort. Peruv. unc. i. fs. Aq. Fontan. unc. xvi. Coque ad unc. visi. addendo sub finem. Gum. Arab. drach. iii. Colaturæ adde Aq. Nucis Moschat. unc. fs. Syr. e Cort. Aurant, unc. i. M.

but he ftill had flight *fubfultus tendinum*. Four table fpoonfuls of the decoction were ordered to be given every two hours. At fix in the evening his pulfe was 116, and the delirium returned. Having finished the whole quantity of the decoction fince the morning, it was ordered to be repeated; and his feet were directed to be immerfed in warm water.

13th day. The fever and delirium ran high in the night. At ten in the morning his eyes looked wild, and the infenfibility and *fubfultus tendinum* were urgent. Warm fomentations were ordered to be frequently applied to his feet; and, befides the decoction, half a drachm of the bark, in a draught, was directed to be given every four hours. At nine at night he had a fevere exacerbation of fever. I found the bark draughts had been neglected in the day. Being coftive, a clyfter was directed, and I ftrongly enforced the abfolute neceffity of continuing the medicines punctually.

14th day. He had a very reftlefs night. Took five of the draughts with bark. At ten

ten at noon his pulfe was 100 in the minute, and he had a muttering delirium: at times he knew his relations; but in a moment would talk wildly, and gathered the bed cloaths. Through the day he continued his medicine regularly; neverthelefs, every fymptom was aggravated at night.

15th day. He was fo delirious in the night, that he was with great difficulty kept in bed. In the morning, when Mr Gibfon and I vifited him, his pulse was only 100. He did not know his relations; kept constantly muttering to himfelf; picked at the bed cloaths; grafped at objects in the air; and voided his urine involuntarily. He took a drachm of bark in two ounces of the decoction, while we were prefent. And that the medicine might have a fair trial, in fo desperate a case, I visited him frequently in the day, and gave him, with my own hands, fix drachms of the bark: the whole of which, together with two drachms from the nurfe, his stomach easily retained. A musk draught, with fifteen drops of Laudanum, was given at bed-time.

16*t*b

16th day. In the beginning of the night he was very infenfible; during which time, his father gave him two drachms of the bark. He fell afleep at five o'clock in the morning, and did not awake till mid-day. At this time I was fent for; and had the pleafure to find him perfectly fenfible, free from tremors and *fubfultus tendinum*, and his pulfe only 92. He had feveral refrefhing fleeps in the afternoon. He took fix drachms of the bark this day.

17th day. Refted well laft night: His pulfe only 80, and he had fome defire for nourifhment. He took an ounce of the bark during the day.

The bark was continued thrice a day for fome time longer, with a view to prevent a relapfe; and notwithstanding the violence of his difeafe, he was very fpeedily reftored to his usual health and strength.

The novelty and fuccefs of the practice in the above cafe, as well as in feveral others which occurred foon after I came to refide in New-

Newcastle, became the subject of much conversation amongst *the faculty*. The use of the bark, before this period, had been limited to that state of continued fever, in which symptoms of putrescency appear. The ingenious and candid gentlemen with whom I attended patients, tried this method of practice in similar cases: its credit was soon established: and I believe it is now adopted by every Physician in this town.

CASE XIII.

John Dorman, aged fifty, on the 3d day of September, 1776, was feized with fhivering, pain in his back, and fickness; which were succeeded by heat, thirst, and great restleffness.

On Friday, September the 6th, by defire of his mafter, I vifited him along with Mr Leighton, his furgeon. His fkin was hot and dry; his eyes dull and heavy; his teeth covered with black flime; his tongue brown and parched. He kept conftantly moaning; and was delirious at nights; and, moreover, had got no fleep from the beginning. His pulfe

pulfe beat 120 pulfations in a minute; his fkin was exceffively dry; and he was coffive. His feet were ordered to be bathed in warm water; and two table fpoonfuls of the following* were directed every hour. The room in which he lay was fmall, low, and ill aired; and in this confined place his wife and five children conftantly refided. When I vifited him in the evening, he had a gentle moifture on his fkin. The medicine had operated upwards and downwards. Barley water, acidulated with lemon juice, was directed for common drink.

5th day of the difeafe. He was delirious in the night. In the morning his pulfe was ftill 120; he was very reftlefs; moaned much; was giddy when he fat up; and his hands were affected with tremors. A drachm of bark, warmed with a little fpiritous water, was prefcribed every two hours.

6th

* R. Tamarind. unc. i. Crem. Tart. drach. i. Coq. ex Aq. Pur. unc. xii. ad unc. viii. Colaturæ Adde Tart. Emet. gran. iv. Man. Opt. unc. i fs. M.

6th day. At ten o'clock his fkin was pretty cool, and his pulfe 108: but the anxiety and reftleffnefs continued. He had taken fix drachms of the bark: it was ordered to be regularly continued. At night his pulfe was only 108, and much firmer. He was allowed a little ale, which he longed for; and, as he was coftive, a clyfter was directed.

7th day. When I vifited him in the morning he was in a found fleep; but I was informed by his wife, he had been very delirious in the beginning of the night. The bark was ordered to be continued. He was out in the open air for an hour in the afternoon, by my defire, and found himfelf refreshed. At feven in the evening his pulse was only 80.

8th day. He had a reftlefs night from gripes, which he imputed to a draught of four beer, which he had taken in the evening. At ten o'clock, when I vifited him, his pulfe was only 86, and the heat of his fkin was little more than natural: his urine was clear, and he ftill complained of great proftration of ftrength. This day he was not able to

be

be carried out, but fat at an open window for two hours. At night being very feeble, he was ordered wine. He had taken four ounces of the bark during the last four days. It was directed to be continued; and as three of his children were confined by the fever, and lay in the fame room, he was advifed to be affisted to the open air next day.

9th day. He was in a gentle fweat when I vifited him, and quite free from fever. The bark was continued. He went daily out into the open air, and from this time recovered rapidly.

Three of his daughters, aged twelve, ten, and feven years, labouring under the fever, accompanied with delirium, and very quick pulfe, were treated in the fame manner, and fpeedily recovered.

CASE XIV.

Mr —, aged thirty, on the 24th of July, was feized with every fymptom of fever, for which he took an emetic by my direc-

direction. On the 25th he found himfelf able to go abroad; but at night he became very feverifh; his pulfe beat 120 pulfations in a minute, and he complained of a bitter tafte in his mouth. One-fourth of a grain of emetic tartar was prefcribed every four hours.

3d day. He vomited much bile: but as he had not had a ftool, and as I was abroad, Mr Leighton ordered a dofe of falts to be taken.

4th day. He was exceedingly feverifh; complained much of head-ach, and bitter tafte in his mouth. As he had been coffive for three days, a folution of Rochelle Salts, and manna was prefcribed, to be taken by fpoonfuls.

5th day. He had fome bilious ftools yefterday, but was very delirious and reftlefs in the night: at ten, when I vifited him, his pulfe was 120, feeble; his fkin very hot; his countenance dejected; his eyes were dull; his refpiration quick; and he was very faint, whenever he attempted to move.

One drachm of bark was prefcribed every two hours, and wine allowed. At night he had taken one ounce of the medicine.

6th day. He was delirious laft night. This morning he was very fenfible; had fome moifture on his fkin; and his urine depofited a thick fediment: his pulfe was only 100; but his ftrength was much reduced, and he complained of faintnefs.

The bark and wine were continued in large dofes. In two days more his fever totally left him: but being weak, it was judged requifite to continue the bark for a few days longer.

His wife and child, who caught the fever, alfo recovered by the ufe of the bark.

CASE XV.

Mr —, aged about thirty-eight, on the 22d of July, 1776, was feized with a fever, for which he had been bled, and had taken neutral juleps, which afforded no relief.

On the 28th of July, I was defired to vifit him along with Mr Carr, then affiftant to Mr Tyzack, Surgeon in Newcastle. We found him exceedingly difpirited, and much afflicted with a pain in his head, and efpecially in the right temple. His tongue was dry and furred; his pulse not above 90; but his fkin was exceedingly hot. For three days past, he had been frequently troubled with hiccup; he was giddy and feeble in an erect pofture; and from the beginning had fevere exacerbations of fever, with delirium at night. He was at prefent fenfible, but dreaded very much the return of the nocturnal paroxysm. Being costive, a clyfter was ordered to be given, and a drachm of the bark, with four grains of rhubarb, was prescribed in a faline draught, every two hours. Spirit of nitre was also directed to be taken in his common drink.

8th day of the difeafe. In the morning his pulfe was only 72; he was in better fpirits; his fkin was cool and moift; the hiccup feldom troubled him; and I was told he had paffed a better night than

than ufual. He ftill had fome head-ach: the bark was ordered to be continued.

9th day. At twelve laft night, he was feized with a fevere feverifh exacerbation, which continued for feven hours, accompanied with great thirft, and excruciating head-ach; during the whole paroxyfm, he continued his medicine with the utmoft regularity; and about eight in the morning, he fell into a fleep. When we vifited him at twelve, at noon, we found his pulfe only 74; his fkin cool and moift; but he ftill complained of debility and flight hiccup. His urine of an amber colour. Since my firft vifit he had taken two ounces of the bark: it was ordered to be regularly continued.

10th day. The exacerbation of fever returned, as ufual, laft night; and he was for fome time infenfible. At ten, when we vifited him, he was free from fever, his pulfe was only 70, and he had little or no hiccup. His tongue was moift about the edges, and his urine deposited a thick fediment. Two fcruples of the bark were directed to be continued every two hours in two

two table fpoonfuls of the following julep*. After taking a dofe of his medicine, he flept for four hours. At feven in the evening he had few complaints, except weaknefs. As he had taken half an ounce of the bark fince the morning, it was ordered to be given only every four hours.

11th day. He refted well in the night; pulfe only 60 pulfations in a minute; urine depofiting a thick fediment; hiccup almost gone. His medicines were continued.

He perfifted in the ufe of the bark for three days longer: after this he had no return of the nocturnal exacerbations; the hiccup totally left him; and he was fpeedily reftored to health.

CASE XVI.

Mr —, aged thirty, opprefied with misfortunes and family diftrefs, after being indifpofed for three weeks with laffitude, G pains

* R. Sal. Abfinth. drach. ii.
 Succ. Limon. unc. iii.
 Aq. Alexet. Simp. unc. vi.
 T. Cort. Huxham. unc. i. M.

pains over all his body, and flight interchanges of heat and cold, on the 28th of January, 1776, was feized with a fhivering fit, fucceeded by great head ach, ficknefs, thirft, and other febrile fymptoms. From this time he had a conftant vomiting, notwithftanding a variety of judicious remedies, prefcribed by Mr Gibfon.

On the 1ft of February I was defired to vifit him. His pulfe beat 104 pulfations in a minute, and his fkin was hot, notwithftanding he fweated profufely: his thirft was intenfe, and he complained of univerfal pains over his body: he was feeble, weak, and giddy when he fat up; his countenance was dejected; and he had a diarrhoea. Two table fpoonfuls of the following * were prefcribed every two hours; and as the room in which he lay was very fmall, frefh air was ordered to be admitted frequently.

* R. Pulv. Cort. Peruv. unc. i.
Coq. ex Aq. Pur. unc. xvi. & ad unc. viii. colaturæ adde Sal. Abfinth. drach. i.
Succ. Limon. q. f. ad faturationem.
Aq. Nuc. Mofchat. unc. i.

6th

6th day. He refted ill in the night; however he retained his medicine, and only vomited once fince he began its ufe. In the morning his pulfe was 100; his urine turbid; but he ftill fweated exceflively, without finding relief from it. His linen was ordered to be changed frequently; the door of his chamber was kept open; his medicines were repeated; and he was allowed wine in his lemonade and panado. Being coftive, a fcruple of rhubarb was prefcribed at bed-time.

7th day. He had feveral bilious fetid ftools in the night. In the morning he complained of great thirft, and fome degree of naufea. His belly was also inflated, and he was exceedingly dispirited. A faline draught, with Huxham's tincture of the bark, was prefcribed every three hours.

8th day. He had two bilious offenfive ftools in the night. He complained much of thirft and internal heat. He was very giddy whenever he lifted his head from the pillow, and his belly was tumid. Half G_2 a drachm

a drachm of rhubarb was prefcribed in a faline draught. He purged fix times in the day, and found himfelf relieved. Being reftlefs, a grain of Ipecacuanha, and halt a grain of opium, were prefcribed at bed-time.

As the room in which he lay was very fmall, and ill aired, his wife was defired to procure other lodgings.

9th day. He refted well in the night; and when I vifited him in the morning, his fever was very moderate. He however complained much of internal heat, and had a reaching to vomit. Five grains of Ipecacuanha were prefcribed, which difcharged a confiderable quantity of green bile. After its operation, four fpoonfuls of a ftrong decoction of the bark were directed to be taken every two hours. At nine at night he had two loofe ftools; was very faint and difpirited; his pulfe 100, foft, but fteady and equal. An anodyne was ordered at bed-time.

10th day. At ten o'clock in the forenoon, Mr Gibson and I visited him. He did not appear

appear fo much oppreffed as formerly; but his tongue was dry, his teeth crufted, and feveral petechiæ were obferved. His wife having procured an airy room, though at the diftance of near a quarter of a mile, he was advifed to be removed. He was conveyed in a chair, and bore the fatigue much better than could have been expected. Having fweated much fince the beginning of his difeafe, the room was directed to be kept cool; and the decoction of the bark was continued.

11th day. I could not fee him till the evening. Since my laft vifit he had paffed four very fetid bilious ftools. His tongue was dry and parched; he faultered in his fpeech; his temples were covered with a cold clammy fweat; his pulfe was weak, and only beat 96 in a minute. Wine was advifed to be given freely, and a feruple of bark was ordered in each dofe of the decoction, with a few drops of Laudanum, to prevent its running off by ftool.

complained of 'a timutar annual his arme

12th day. He had fome refreshing sleep in the night; and when I visited him in the G 3 morning,

morning, he was free from the diarrhoea and clammy fweats. His pulfe, however, was very feeble, and only 96 in a minute; his eyes were very dull; he was fenfible, but much dejected, and defpaired of recovery. He had taken half an ounce of the bark in the night, befides the decoction. The fame medicines were continued.

13th day. He flept from eleven last night till five o'clock this morning. His pulse was only 90; he was faint at times, and complained of a *tinnitus aurium*: his urine deposited a light-coloured fediment. He took an ounce of the bark, befides the decoction, during the last twenty-four hours.

14th day. His urine deposited a thick fediment; very little fever; pulse 96; and no petechiæ to be observed: but he was clammy about the temples, and now and then troubled with flight hiccup. Took an ounce of the bark last 24 hours.

15th day. He flept well in the night; in the morning he had a reaching to vomit, with fome hiccup. His urine very turbid; no CASES OF CONTINUED FEVERS. 87 no ftool fince yesterday. The bark was continued.

16th day. He complained of ficknefs and hiccup in the morning; and fweated much. At ten, when I vifited him, his breaft and belly were covered with white miliary eruptions. He was in better fpirits, and complained of nothing but the hiccup. Having taken fix drams of the bark fince laft night, a draught, containing a fcruple of mufk, was prefcribed. In the evening the hiccup encreafed to a violent degree; the mufk draught was ordered to be repeated, to which were added fifteen drops of Laudanum.

17th day. Notwithftanding the draught the hiccup continued with violence till three o'clock in the morning, and frequently brought on a reaching to vomit. At nine o'clock when I faw him he had little fever, but complained of a ftitch in the right fide; and the hiccup was fo violent, that it made the bed in which he lay fhake. The miliary eruptions were ftill very numerous. The weather being cold and frofty, he G_4 defired

defired to have a little fire in the room, which was complied with. Six grains of ipecacuanha were prescribed, soon after swallowing it, the hiccup ftopped. He vomited twice, and brought up a confiderable quantity of viscid phlegm. The hiccup returning with as much violence as ever the mufk draught with opium was prefcribed, and a blifter was applied to the fide where he complained of the flitch. I visited him thrice this day; his fever was gone, and he had no complaint but the hiccup, which continued with violence. Mulk having no effect, a few drops of the oil of cinnamon were directed, and an anodyne camphorated epitheme was applied to the pit of the ftomach. Two table fpoonfuls of the following * were alfo ordered every two hours.

18th day. In the night the hiccup returned frequently, but was always mitigated either by taking a few drops of the oil of cinnamon, or a little orange juice. During this

> * R. Decoct. Cort. Peruv. unc. viii, Conf. Cardiac. drach. ii. Sp. Lavend. Comp. unc. fs. Syr. Cort. Aurant. unc. fs. M.

this day his pulfe was never above 90; and was firmer than formerly. He continued the decoction of bark. Being coftive, a clyfter was ordered at night.

19th day. In the morning Mr Gibson and I visited him: he was in a gentle sweat, his pulse 80, his tongue clean, and the miliary eruptions scaling off. He complained of a pain in one of his heels, which was a little inflamed: a poultice was directed, and the bark mixture continued. He was free from the hiccup the whole day.

20th day. His urine deposited a flocculent fediment; he was cheerful; and his pulse, this day, not above 80 at various observations.

21st day. Beginning to recover.

b day. He was eafy in the day o the

22d day. He had a defire for nourifhment; and was perfectly free from fever.

BLY LOTTLY TO STITUTE DIE

23d day. Last night he was feized with a cough, and stitch in his right fide extending to the breast; which still continued so violent

violent as to affect his refpiration. His pulfe beat 100 pulfations; but was very finall and feeble. A blifter was ordered to be applied to the part affected.

24th day. The blifter had difcharged well, and totally removed the pain of his fide. The cough, however, continued; and his right eye was blood-fhot. Two table fpoonfuls of the fpermaceti mixture with paregoric elixir, were prefcribed every two hours.

25th day. He was eafy in the day; the cough being troublefome, an anodyne draught was prefcribed at bed-time.

this day, not above be at varieus oblerva-

from the hiccup the whole day.

26th day. He expectorated fome frothy matter tinged with blood: being ftill weak, and fubject to fweating, the infufion of bark with fpirits of vitriol was prefcribed.

In fourteen days, he was able to go into the country, and, in a few weeks, returned in perfect health.

CASE

CASE XVII.

, a bricklayer, aged twenty-three, had laboured under a fever for fourteen days, which derived its fource from contagion. On the beginning of the fecond week, as I was informed by his furgeon, Mr Gibfon, he had many fymptoms, which indicated great diforder of the nervous fystem. The bark had been prefcribed; but he had only taken three drachms of it.

On the 21st of February, 1777, at ten o'clock at noon, I first visited him. His cheeks were flushed, his eyes wild, and the veffels of the tunica albuginea appeared as if they had been injected with a yellowifh red. His tongue was black and fwelled, his teeth furred, and he faultered in his fpeech. He had a conftant convultive motion of the lower jaw, inceffant tremors, and subsultus tendinum. He kept conftantly gathering at the bed cloaths, but answered questions rationally; though in a moment he would become delirious. He was deaf, and for fome days past voided his urine without giving notice. His pulse only beat 100 pul-

pulfations in a minute, and the vibrations of the arteries were weak and fluttering.

His difeafe being fo far advanced, I had little hopes of his recovery: withing, however, to try the effects of large dofes of the bark, I gave him two drachms of fine powder, in a glafs of port wine, before I left the room, which he swallowed eafily, but did not feem to be fenfible of its tafte. I defired the fame quantity to be repeated every two hours; and encouraged his wife to perfevere regularly in its use. Fomentations of warm water and vinegar were directed to be applied to his feet; and, as a stimulus to roufe his finking strength, a blister was laid betwixt his fhoulders. At fix o'clock in the evening, the convultive motion of the jaw had abated: the other fymptoms were the fame as in the morning. He had taken the medicine regularly, but loathed the laft dofe. It was now time to give him another; and when I was about to mix it, I found the paper to contain half an ounce of the bark. He had taken three dofes containing the fame quantity. To prevent every poffibility of miftake, I applied to the young gentleman

man who made up the powders, who informed me that he had fent four papers containing each half an ounce of the bark. I can, therefore, with the utmost certainty affirm, that he took an ounce and fix drachms of this medicine in the fpace of fix hours. A drachm was ordered to be given every two hours through the night.

15th day. The preceding fymptoms much the fame, except that the convulfive motion of the jaw had totally difappeared. A little of his urine was faved in the morning, which depofited a flocculent fediment. Having taken feven dofes of the bark during the night, it was prefcribed at ten o'clock in the following form*. At feven in the evening the *fubfultus tendinum* was very frequent; his eyes were liftlefs; he was comatofe; and made his urine without giving notice: his pulfe was funk, and he was very delirious. His head was ordered to be fhaved, and blifters were applied to the ankles : a draught

> * R. Aq. Alexet. Simp. unc. vii. Nuc. Mofchat. unc. i. Pulv. Cort. Peruv. unc. i. Syr. e Cort. Aurant drach. vi. M. Cap. Cochlear. ii, alternis horis.

draught with a fcruple of musk and a little of the volatile *Alkali* was directed; and the bark ordered to be perfisted in.

16th day. He was comatofe in the night, and muttered to himfelf. He became fenfible at ten this morning; but his tongue was fo dry and black, that he faultered exceedingly in his fpeech. The mixture of bark was repeated, and a tea fpoonful of equal parts of the Sp. Lavendul. and Sp. Salin. Arom. was ordered frequently in a little wine and water. At night the flupor, the wildnefs of his countenance, and delirium recurred. A large blifter was applied to each temple, and the mufk draught was repeated.

17th day. The fymptoms were more favourable. The mixture of bark was repeated. Through the day I gave him his medicine thrice. The *fubfultus tendinum* increafing at night, the mufk draught was repeated with twelve drops of *Laudanum*.

18th day. He refted well in the night with the opiate; and in the morning I found him

him in a calm fleep. At five in the afternoon, his pulfe was 90; the *fubfultus tendi*num had vanifhed; and he was perfectly fenfible: his tongue was moift about the edges; but the velum pendulum palati and uvula were covered with an aphthous cruft. Being coftive, a clyfter was directed immediately; the anodyne draught was repeated at bed-time, with a dofe of the Pulv. Eccoprot. to prevent conftipation.

19th day. He refted well in the night. At nine o'clock in the morning his pulfe was only 84, foft, equal, and pretty full. He ftill paffed his urine, at times, without giving notice; but the greateft complaints which remained were, weaknefs, and pain from ulcerations on the edge of his tongue. The bark mixture was repeated.

20th day. His tongue being ftill very much ulcerated, Mel Rosac. and Borax, were ordered to be applied to the part. The mixture with the bark was repeated.

21/t day. His fkin was cool; his pulfe only 72; and his urine deposited a thick white fediment. The mixture was repeated.

22*d day*. His tongue was quite clean, and beginning to heal. He still continued to take an ounce of the bark daily.

On the 23d, he was feized with a flatulent stitch. As he was costive, a clyster was directed, and a mixture with rhubarb, which removed that fymptom. On the 25th, he complained of fevere pains in his feet; and an ulceration, the confequence of lying fo long on his back, was observed upon the facrum. The mixture of bark was continued, with a little rhubarb to keep his belly gently open. On the 26th, having a diarrhoea, the rhubarb was omitted. On the 27th he still complained of pains in his feet and toes; his appetite returned, and his pulfe was fedate. He continued to take the bark thrice a day. On the 28th he was able to walk across his room. In a few days more he went abroad, and was speedily, from the greatest state of emaciation, restored to perfect health.

In a former publication * I obferved, that musk, given to the quantity of a scruple every

* Observations on the Diseases of long Voyages, &c. p. 142.

every four hours, feldom failed to abate the hiccup, and other nervous fymptoms which occurred in fevers; and to act as a powerful cordial and diaphoretic. The cafes in which I tried this medicine chiefly occurred at China, where I was at great care to procure it unadulterated: fince that period I have frequently given it for the removal of fimilar fymptoms, which happen in the fevers of this country; but feldom or never with any remarkable advantage, unless when joined with opium. This will appear from feveral cafes in this collection, as well as in the laft cafe which has been related. In my later practice, for this reafon, I have entirely laid afide the use of fo precarious a remedy.

Since these cases occurred, in obstinate hiccups remaining after fevers, I have given a folution of *afa fætida*, conjoined with the *volatile alkali*, with the best effects.

CASE XVIII.

Mr T—, aged eighteen, on the 10th of July, 1777, was feized with the common fymptoms of fever; for which a vomit, and afterwards a purge, were prefcribed by Mr H Carr.

Carr. On the 7th day of his fever, the fymptoms becoming alarming, my affiftance was defired; but being from home, Dr Brown was confulted. He found him labouring under a diarrhoea, flight tremors, and *fubfultus tendinum*. The Doctor ordered a blifter to be applied betwixt the fhoulders, and barley water, with gum arabic and fpirit of nitre, for common drink.

On the 18th of July, I was defired to vifit him along with Dr Brown. We were informed that the patient had paffed the preceding night with reftleffnefs and fome delirium. His tongue was dry and furred; his eyes dull; his pulfe was feeble, and only beat 108 pulfations in a minute, and he had frequent *fubfultus tendinum*, and picking at the bed-cloaths.

I proposed the use of the bark, which the Doctor approving of, was prescribed in the following form*:

Ioth

* R. Pulv. Cort. Peruv. unc. ii. Aq. Puræ lib. ii.
Coque ad lib. i. injiciendo fub finem Gum. Arabic. drach. ii.
Colaturæ turbidæ adde Syr. e Cort. Aurant. unc. ii. M.
Sumat Cochlear. iv. tertiâ quâque horâ.

10th day of the difeafe. We vifited him at eleven o'clock, and were told that he had paffed a tolerable night, although he was at times delirious. 'The fymptoms being the fame as yefterday, half a drachm of the powder of bark was ordered to be taken in each dofe of the decoction. A pint of port wine was allowed, in his drink, and panado, in the 24 hours. At night he had three loofe ftools. Dr Brown being from home, I prefcribed an anodyne draught.

11th day. He flept well in the night. When Mr Carr and I vifited him in the morning, his fever was moderate; but he was feeble, and ftill had tremors of the hands. The quantity of the bark was ordered to be increafed.

12th day. He was very delirious in the night; and towards the morning had four fetid ftools. His pulfe was only 100; his fkin temperate; his teeth were crufted; and many *petechiæ*, of a purple colour, were obferved upon his arms. The tremors and picking at the bed cloaths almost vanished. The windows were kept up in the day H 2 from

from the time I vifited him. Strawberries were allowed, and two table fpoonfuls of the decoction of the bark, with half a drachm of the powder, were prefcribed every two hours, with the addition of five drops of *tinct. thebaic*, in cafe of the medicine running off by ftool.

.

13th day. The petechiæ more numerous; the diarrhoea gone; pulfe 84. During the laft 24 hours he took a pint of the decoction, and half an ounce of the bark in powder. An ounce of the bark was prefcribed in an eight-ounce julep, with fome nutmeg water; the whole to be confumed in 24 hours.

14th day. At eleven o'clock Mr Carr and I vifited him. We found him fitting up in a chair; his eyes however looked very dull; and he had frequent tremors. His pulfe was only 90; he was very feeble, giddy, and much difpirited: his fkin was hot and dry; but the *petechia* were rather better coloured. The mixture was repeated. He flept much in the afternoon: at nine o'clock at night his fides were full of white miliary erup-

eruptions. The windows were fhut this day, as it was windy; but one in the ftaircafe adjoining the door of his room was kept open.

15th day. At twelve o'clock I vifited him along with Dr Brown. His pulfe was only 76; his tongue was moift about the edges; his eyes looked more lively; he was free from tremors; and almost all the miliary eruptions had difappeared: his belly was natural: his urine clear. Cyder was allowed for his drink.

For the five following days he took an ounce of the bark daily. The *petechiæ* totally difappeared, and he had few complaints except weaknefs. On the 20th day his urine dropt a thick fediment; his appetite daily returned; and he was fpeedily reftored to health.

CASE XIX.

On the 22d of August, 1777, I was defired by a farmer, who refided a few miles from *Newcastle*, to visit his fon, daughter, and two of his fervants, who H 3 laboured

laboured under fevers. But for the fake of brevity, I fhall only relate one of the cafes, in a particular manner.

Sufanna Hamfworth, the dairy-maid, had been confined to her bed, by a fever for fourteen days, which, foon after its formation, was attended with profiration of ftrength and fpirits, and delirium. Mr Keenlyfide had prefcribed a faline julep with cordial confection early in the difeafe; but she refused to take it, or any other medicine. When I vifited her, I found her pulse 130 in a minute, her tongue dry and brown. The delirium was now conftant, with frequent subsultus tendinum : She was very deaf; and I was told had voided her urine for fome days, without giving notice. She had fwet much, and her breaft and neck were full of miliary eruptions. The bark was immediately prefcribed; a clyfter directed; cold wine and water was allowed for her beverage; and the window of the room was ordered to be opened.

On the following day, fhe appeared to be rather more fenfible, her pulfe stronger and lefs

lefs frequent; although fhe still had a muttering delirium. She had taken fix drachms of the bark; it was ordered to be continued.

17th day. The fever ftill continued; but fhe was free from *fubfultus tendinum*, and the miliary eruptions had difappeared. She longed for milk, which was allowed; and the family was directed to indulge her in any thing elfe fhe might fancy.

For fome days following the flept much, and on the 21ft was free from every complaint but weaknefs. Her appetite returned, and the recruited her ftrength much fooner, than could have been imagined.

The bark being prefcribed early in the difeafe for the other three patients, its malignity and danger were prevented; and the whole of them recovered in feven days after my first visit.

A young woman, who came to wait upon the above patients, was fometime afterwards attacked with the fever. The H 4. difeafe

difeafe was far advanced before the took the bark. She however recovered; but for many months afterwards, was fubject to a profluvium mensium.

CASE XX.

Mifs —, aged feventeen, had laboured under a fever for eight days, attended with great proftration of ftrength and fpirits. On the third of October, 1777, I was defired to vifit her. I found her exceedingly reftlefs, and anxious; her fkin hot; her tongue dry, and her pulfe 128. She complained much of head-ach; her eyes were dull and heavy, and her belly conftipated. As fhe refufed to take any medicine, fmall dofes of emetic tartar, were mixed in her drink, and her feet were directed to be immerfed in warm water twice a day.

9th day. I vifited her along with Mr Keenlyfide, the family furgeon, at ten o'clock this morning. We were informed that fhe was very reftlefs, and at times delirious in the night. Her pulfe was 130, her cheeks flufhed, and fhe had confiderable *fubfultus tendinum*. The antimonial was increafed,

increafed, as it had occafioned no evacuation. At night when I vifited her fhe had vomited once, and had paffed one loofe ftool. Her face and neck were moift; her eyes looked wild; and her pulfe was much quicker than formerly. As fhe had a total averfion to every kind of medicine, I became very anxious about the refult of her cafe: I, therefore, directed two table fpoonfuls of the following pleafant preparation of the bark * to be given every two hours; and ordered wine whey, acidulated with lemon juice, for her common drink.

10th day. She was delirious in the night; in the morning her pulfe beat 130 in a minute. She had frequent *fubfultus tendinum*, and complained of a troublefome cough. I gave her three fpoonfuls of the infufion of the bark as above directed. Mr Keenlyfide gave her another dofe at noon. At night her tongue was dry, and her teeth furred; the *fubfultus tendinum* was more urgent; and her fever much increafed. I gave her a dofe of

> * R. Pulv. Cort. Peruv. unc. i. fs. Aq. Cinnam. Simp. Bullient. lib. i. Macera per noctem, & cola.

of her medicine, and requested that it should be continued regularly.

11th day. No material alteration in the morning. She took her medicine pretty freely through the day. In the afternoon the *fubfultus tendinum* was lefs frequent. Being coftive a few grains of the *Pulv*. Eccoprot. were directed at bed-time.

For the two following days, little alteration could be obferved. On the 14th and 15th day of the difeafe, fhe flept much; her tongue became moift; the cough ceafed; and fhe had a gentle perfpiration. She took her medicine without reluctance. On the 16th day fhe was perfectly free from fever, although her urine was pale, The infufion was continued. Next day her urine deposited a white fediment; and fhe was foon reftored to perfect health.

CASE XXI.

Mr —, clerk to a Merchant in Newcaftle, was, on the 14th of April, 177⁸, feized with a fhivering fit. He, however, went

went about drooping for three days; but on the 17th was obliged to take to his bed.

On the 22d of April, being the 6th day from his confinement, I was defired to vifit him, at ten o'clock at night. I found him labouring under a coma and low delirium, with his pulfe only 100, fmall and feeble. He kept almost constantly picking at the bed cloaths; had ftrong fubfultus tendinum; at times, univerfal tremors; and, for three days paft, had voided his ftools and urine involuntarily. Mr Lambert, the Surgeon, had prefcribed antimonials in the beginning, and afterwards the decoction of the bark, with Laudanum; which checked a profuse diarrhoea. A draught, containing two fcruples of the bark in powder, was prefcribed every four hours; and the decoction was directed to be continued in the intervals.

7th day. He was exactly in the fame fituation as yefterday. Fomentations were ordered to his feet and legs; wine was allowed freely; and the draughts were continued.

8th day. In the night he refused both his wine and medicines. At ten this morning his pulse was low, but did not exceed 90 pulfations in a minute: the tremors and subsultus tendinum were very threatening, and the flupor was fo great, that he was with difficulty roufed. Blifters were ordered to be applied to the ankles; and two table fpoonfuls of the following julep *, were prefcribed every two hours. In the afternoon his pulse was firmer, he had taken the whole of the julep, and drank wine freely. He also took three drachms of the bark before night: At nine o'clock, however, I could obferve little mitigation of the fymptoms.

9th day. In the morning the tremors and *fubfultus tendinum* were lefs frequent; his pulfe was 100; and the heat of his body not much above the healthy ftandard. He was ftill comatofe; but he fpoke fenfibly when roufed. At feven in the evening his pulfe

> * Aq. Puræ unc. v. Cinnam. Simp. unc. i.
> Sal. C. C. Volat. Scrup. ii.
> Sp. Lavend. Comp. drach. ii. M.

pulfe was 116, and all the fymptoms increafed. Through the day, his feet and legs were frequently fomented; and he took a drachm of the bark in a draught every two hours. Being coftive, a clyfter was directed at bed-time.

10th day. He continued comatofe the whole day; and his pulfe, at various obfervations, was never above 116. The draughts were continued, and the clyfter was repeated in the evening.

11th day. No alteration could be perceived; a few grains of rhubarb were added to the draughts with bark, as he was coftive.

12th day. Laft night the delirium and convultions, by his nurfe's account, were more violent than ever. In the morning he had more flupor; but his pulfe was 100, and pretty firm. The draughts prefcribed yefterday procured three very fetid ftools, which he voided involuntarily. A large blifter was ordered to the head; and the bark draughts were continued with the addition

dition of 20 drops of the volatile tincture of valerian.

13th day. The flupor was lefs threatening; his pulfe 100; but he was delirious the whole day; had frequent *fub/ultus tendinum*; and his urine continued of an amber colour. The draughts with the bark were ordered to be regularly perfifted in.

14th day. He paffed an eafy night, and was free from *fubfultus tendinum*. This morning his pulfe was only 88; and he had little ftupor. The bark was continued.

15th day. He was quite free from fever, but his intellects were very weak; and his urine continued clear and pale.

On the 17th day his pulfe was only 60, and his fenfes began to return, although at times his ideas were still confused. The bark and wine were continued.

From this time he recruited his strength daily. On the 21st day of the disease, he was

was able to walk acrofs the room: In a few days more he went abroad, and was fpeedily reftored to his ufual health.

To relate every inftance of the fuccefs of the practice which has been recommended, would far exceed the limits of this publication : I fhall therefore conclude this fection, by transfcribing a few cafes of fevers from the records of the Newcaftle Dispensary.

CASE XXII.

James Dryden, Mariner, aged forty-four, was admitted to the Difpenfary on the 1ft of October, 1778. Three of his children had laboured under a fever; and from lying in the fame room, he caught the infection. It was now the third day of his difeafe; his pulfe was 130; and he complained of violent head-ach and thirft. Two fpoonfuls of the Julep. Emet. were prefcribed every two hours.

4th day. The medicine operated upwards and downwards. The action of the veffels being much abated, a drachm of the bark was prefcribed every two hours.

5th

5th day. He was delirious laft night; but perfectly fenfible this morning. His pulfe was 120, foft, and rather feeble; and his fpirits were dejected.

6th day. Being coftive, a few grains of rhubarb were added to each dofe of the bark.

7th day. He was very delirious in the night. This day he was fenfible, but his fever continued.

8th day. Perfectly free from fever.

9th day. His appetite began to return.

From the 4th day of the difeafe, he took an ounce of the bark daily. But as his wife caught the fever from him, in order to prevent the danger of a relapfe, the medicine was continued thrice a day. He recruited his ftrength daily; and on the 21ft of October, returned thanks for his cure.

CASE XXIII.

Elizabeth Ferney, aged thirteen, on the 10th of October, was feized with the ufual fymptoms of fever; but was not admitted to the Difpenfary till the 16th. From the beginning fhe laboured under a conftant naufea, violent head-ach, and thirft, which, on the 5th night, were fucceeded by gripes and bilious ftools. Her pulfe, when I vifited her, was feeble, and beat 120; her tongue was covered with a white furr; and the ficknefs and diarrhoea continued. The emetic julep was ordered, and an anodyne draught at bed-time.

7th day. The medicines operated properly; her ftools were large, bilious, and fetid, preceded by violent gripes. The emetic julep was continued, in fmaller dofes, and her beverage was ordered to be acidulated with lemon juice.

8th day. The fever was moderate, but the gripes and bilious purging continued. She took the julep through the day, and the anodyne draught at bed-time.

9th

9th day. She was delirious in the night; the diarrhoea ftill continued; and the feverifh fymptoms were increafed. Two table fpoonfuls of the mixture of the bark were ordered every two hours.

10th day. Her eyes were dull; her pulfe exceedingly quick, and fluttering; fhe had a conftant muttering delirium; and her ftools were more offenfive, and ftill frequent. Three table fpoonfuls of the following * were prefcribed every hour, as fhe refufed to take the mixture of the bark. Ripe fruit was allowed, and Port negus for her drink.

11th day. Her delirium continued; her tongue was dry and brown; but the diarrhoea was moderate. The infusion was repeated, with an addition of an equal part of the mixture of the bark.

12th day. Her eyes looked very dull; her tongue was covered with vifcid flime, and fhe had a flight hæmorrhage from the nofe. Since the bark was prefcribed, fhe had

* R. Infuf. Peruv. unc. viii. Sp. Vitriol. ten. gutt. xl. M.

had taken two ounces of the powder, and a pint of the infufion.

13th day. She was inclinable to fleep; but ftill had a muttering delirium; her pulfe was firm; and her belly regular. The medicines were ordered to be repeated.

15th day. She paffed a very reftlefs night; and notwithftanding her mouth had been conftantly cleaned with fage tea, honey and vinegar, yet her tongue and throat were covered with an aphthous cruft. The common gargarifm with a little borax was ordered; the bark was continued; and as fhe had three ftools, an anodyne draught was prefcribed at bed time.

For the three following days, Mr Stuart, the Apothecary to the Difpenfary, attended her, and ordered the bark to be continued.

19th day. I found her exceedingly deaf; and ftill delirious; but her throat and tongue looked much better; and her pulfe was firm. Her urine was of a pale colour, without any fediment.

1 2

She

She continued her medicines with great regularity, and on the 24th day of the difeafe, her pulfe was firm, and fhe had very little fever. On the 25th fhe complained of a cough; which difappeared next day by the ufe of a fpermaceti emulfion. For the two following days fhe flept much; but, although every fymptom of fever had difappeared, fhe continued very weak, and for above 14 days was not perfect in her fenfes. The bark was continued thrice a day; her appetite returned, and fhe was foon reftored to health.

After the ceffation of fevers, especially of those which have been attended, in their course, with much debility and nervous diftress, it not unfrequently happens, that some degree of foolishness, or mania shall remain for a few weeks. Such complaints I have always seen disappear as the patients recovered their strength, by a nourishing diet, the free use of wine, and moderate exercise.

CASE XXIV.

Mary Hunter, aged thirteen, on the 12th of January, 1779, was admitted to the Difpenfary.

penfary. She had been confined to her bed for eight days by a continued fever. Her pulfe was very quick; her teeth were black and furred; her eyes dull; her fkin was covered with *petechiæ*; and fhe had a tickling cough. The following medicines* were prefcribed.

9th day. She was exceedingly deaf, very delirious, and the *petechia* looked worfe. Half a drachm of the bark was directed to be given, in each dofe of the infufion; and 20 of the following drops † in every draught of her common drink.

She perfifted in the use of these medicines, with the greatest regularity, through the whole course of the fever. The *petechiæ* soon disappeared; and on the 14th day of I 3 the

> * R. Infus. Cort. Peruv. unc. xii. Extract. Glycyrrhiz. drach. iii. Cap. Cochlear. ii. alternis horis. M.

- R. Mift. e Sperm. Cet. drach. vi. Tinct. Thebaic. gutt. vi. Vin. Antimon. gutt. xx. M.
- F. Hauft. H. S. S.

+ R. Sp. Vitr. Tin. drach. i. Dulc. drach. iii. M.

the difease her fenses returned; and her pulse became fuller and less frequent.

From the 14th to the 22d day, fhe flept almost constantly, unless when medicines, and nourifhment were given. On the 22d fhe was perfectly free from fever, and had a defire for nourifhment; but her stomach was fo weak that she did not retain her victuals. Two table spoonfuls of the following mixture * were preferibed every two hours. The vomiting, however, continued once or twice a day, till the 27th. From this time she digested her victuals well; and in eight days was able to go abroad.

CASE XXV.

John Hunter, aged ten, was feized with the fame fever on the 15th day of January, 1779. The fymptoms were exactly fimilar 'till the 12th day of the difeafe, when an aphthous cruft was obferved upon his throat. He took the bark very liberally from the beginning; and on the 15th day he

> R. Julep. Salin. unc. vii. Tinct, Cort. Peruv. unc. i. M.

he was fenfible, and free from fever. Having given over his medicine, in two days he relapfed; the bark was again prefcribed; and in five days more the fever totally difappeared. Soon after this he was feized with vomiting, which was treated in the fame manner, as in the above cafe; and on the 16th of February he was difcharged perfectly cured.

CASE XXVI.

Thomas Hunter, aged feven, the brother . of the above patients, whofe cafes have been related, was feized with the fame fever, on the 2d day of February, 1779, and was admitted to the Difpenfary on the 3d day of the difeafe. The action of the veffels being ftrong, three grains of the *Pulv*. Antimonial. were prefcribed every two hours; and after its operation he was ordered to take three table fpoonfuls of the decoction of the bark every three hours.

4th day. The antimonial operated well, and he paffed two long worms of the teres kind; his fever, however, continued with-

out

out the least abatement. The decoction was continued.

5th day. The fever ftill continued, although he had taken the decoction of the bark freely. Being coftive, 12 grains of the *Pulv. Mercur.* were prefcribed at bedtime.

6th day. He had two ftools with the powder, which, however, difcharged no worms.

For the two days following, no material alteration could be perceived. On the 9th day he vomited a long worm of the *teres* kind; and feveral petechial fpots were obferved upon his arms and fides. The bark was continued, and the mercurial powder was ordered to be repeated at bed-time.

He voided no more worms; and his fever continued without any mitigation. On the 14th day of the difeafe he was comatofe; his cheeks were flufhed; his pulfe was 120, and the cuticle began to peel off in mealy fcales. The fcarlet fever and forethroat,

throat*, being ftill in the town, from the beginning, I very minutely obferved this patient's complaints; but he had at no period of the difeafe, either the efflorefcence, or the leaft affection of the throat. The decoction of the bark was continued.

On the 15th day of the difeafe, I found him perfectly free from fever. On the 17th he had a defire for nourifhment. On the 18th he complained of naufea, and vomited at times; judging thefe fymptoms to depend merely upon debility of the ftomach, the tincture of bark, with weak fpirit of vitriol, was prefcribed. The vomiting totally left him in two days. He however continued weak, and the cuticle kept peeling off till the 27th day of the difeafe. On the 7th of March he was difcharged perfectly cured.

In fevers, worms are frequently voided, in confequence of the heat and putridity of the inteffines rendering their refidence uncomfortable. The fame occurrence alfo happens in the fmall pox, meafles, and in every

* See Part II.

every other difeafe or accident which induces febrile commotion in the conflitutions of young fubjects. Even the worm-fever, as it has been called, is, in my opinion, almost always unjustly imputed to worms, and therefore can feldom be removed by anthelmintics. In fuch cafes after the exhibition of a puke, and a dose of calomel and rhubarb, which may be repeated when indicated, I immediately commence with the bark : by this means, the nervous fymptoms, which fo frequently accompany fever, in the delicate habits of children, are, for the most part, happily obviated.

CASE XXVII.

Anthony Weftgarth, aged twenty-feven, was admitted to the Difpenfary, on the 24th of May, 1779. He was feized with a fevere fhivering fit, and had been confined to his bed for three days. He now complained of head-ach, pain and forenefs of the throat. His pulfe was 120, foft, and not very ftrong; and his tonfils appeared inflamed, and a little fwollen. The volatile liniment was directed to be applied externally, and the *Julep. Emet.* was prefcribed, which

which by operating upwards and downwards, almost instantly removed the complaints of his throat.

He fwet the whole night, and next morning I found him perfectly free from fever; but as one of his children lay in the fame room, and was just recovering from a fever, which I imagined was infectious, I defired him to take the bark: He however neglected my advice, as he thought he had no farther occasion for medicine.

On the day following, he had a flight chilly fit, which was foon fucceeded by fever, with delirium at night. On the 28th of May, which I fhall account the 3d day from the formation of the fever, I was fent for. His pulfe was very frequent, weak and feeble; he was fenfible, but much difpirited; laboured under tremors, and became faint in an erect pofture. Two table fpoonfuls of the mixture of the bark were directed every two hours; and wine was ordered to be given freely, which his recommender humanely fupplied him with.

4th day. He was delirious in the night: this day when I vifited him, his fenfes were imperfect, although he anfwered fome queftions rationally. His pulfe was only 100, but very feeble. He took an ounce of the bark fince yefterday; it was ordered to be continued.

5th day. His tongue was dry and brown; he faultered in his fpeech; his pulfe was ftill funk, and he had a muttering delirium.

6th day. He was exactly in the fame fituation.

7th day. He had frequent fubfultus tendinum; his eyes were exceedingly dull and heavy; he was comatofe, and whenever he fell into a flumber, the mufcles of his face were convulfed. His pulfe beat 112, was foft and equal. He had taken three ounces of the bark from the beginning; it was ordered to be continued regularly; and a blifter was directed to be applied, to the head.

Sth day. The blifter difcharged well, but it was fuffered to lie on for 12 hours longer The bark was continued.

9th day. At ten o'clock in the morning I found him in a gentle fweat, and his tongue looked moist. He was more fensible but still had slight *fubfultus tendinum*.

er early, four table theonfuls of

10th day. He refted well in the night; and this morning, I had the pleafure to find him free from fever. But as he was very weak, he continued to take the bark daily to the 20th; he was then able to go abroad, and foon recovered his ufual ftrength.

CASE XXVIII.

Margaret Westgarth, the wife of the former patient, on the 23d of June, 1779, was feized with the fever; but did not procure a letter to the Dispensary till the 7th day of her disease. In the evening I found her pulse 108, very feeble, her cheeks flushed, and her skin very hot. She had a low delirium, complained of sickness, sometimes vomited, and had a *diarrhoea*. An Emetic with *Ipecacuanha* was directed; an anodyne draught was preferibed at bed time, and in the

the morning early, four table spoonfuls of the decoction of the bark, to be repeated every two hours.

8th day. No alteration was observed, except an abatement of nausea; half a drachm of the bark was ordered to be given in each dose of the decoction.

9th day. She was more delirious; faultered in her speech, had frequent *fubfultus tendinum*, and her pulse was funk. She refused the powders, but took the decoction of bark freely. As her skin was dry, and as she was very restless, a draught with some drops of *Antimonial* wine and *Laudanum* was ordered at bed time.

10th day. She flept for fix hours laft night. Her pulfe was still feeble at noon, and the *fubfultus tendinum* continued. A blifter was laid betwixt her shoulders, as her relations had a prejudice to one being applied to the head. She used about a pint of the decoction of the bark daily; but could not be prevailed upon to take it in substance.

IIth

11th day. Exactly the fame. The decoction was continued.

12th day. Her fenfes began to brighten; and the *fub/ultus tendinum* had almost vanished.

On the 13th and 14th day fhe flept much, but took the decoction freely when offered. Though delirious fhe longed for butter milk, which was ordered to be procured, and to be given her immediately.

15th day. She fweated much in the night. At noon her pulfe was not quicker than natural, but was ftill feeble; her urine was pale; and fhe had fome degree of delirium.

16th day. Her pulfe was 80, much firmer, and feveral white miliary eruptions were obferved upon the breaft. The decoction of bark was continued.

17th day. She was perfectly fenfible, and had a defire for nourifhment.

From

From this time fhe began to recover daily; although her legs fwelled much to the 27th day of the difeafe. On the 22d of July fhe was difcharged perfectly cured.

In this fection, I have endeavoured to give as much variety of continued fevers, as its limits would admit. Some of the moft dangerous cafes, which occurred in practice, have been purpofely felected, that it might appear what confidence ought to be placed on the bark in the cure of fevers. Those cases which terminated unfortunately, shall be taken particular notice of, when an account is given of the general fuccess of the practice, which has been recommended.

I fhall now proceed to offer fome practical obfervations on the fever which was prevalent in *Newcaftle*, in the latter part of the year 1777.

SECT.

SECT. IV.

OF THE CONTINUED FEVER WHICH PRE-VAILED IN NEWCASTLE, IN THE LATTER PART OF THE YEAR 1777.

THE fpring of this year was late and cold, and the fummer remarkably cool, with frequent fhowers. In the laft part of July the weather was very wet, and the air moift, even when it did not rain. In August and September, the weather was very fultry, but in October, after the first, or fecond week, it was for the most part foggy, rainy or hazy.

In July, August, and September, feveral families amongst the middle and lower class of people, both in the town and neighbourhood, were feized with fevers, which were foon attended with fymptoms of debility, and frequently with those which denote a tendency in the fluids to putrefaction, of which fome cases have been related in the last fection *.

* See cafes, No. xviii, xix, xx.

K.

In

In October, November, and December, the fever was attended with cough, and fometimes peripneumonic fymptoms, and was very prevalent amongst the poor in the lowest and moistest parts of the town*. The difease became less frequent when the cold weather came on at Christmas; though feveral still continued to labour under it till April 1778.

As this variety of continued fever, does not appear to me, to have been fufficiently taken notice of by medical writers, without entering into its nature, or the inveftigation of its caufe, I shall briefly defcribe its fymptoms, and illustrate the method of cure which I adopted, by fubjoining a few cafes.

The

* Although fome inflances of the difeafe occurred in different parts of the town, yet in the months of October, November, and December, of fixty-two patients admitted to the Difpenfary, under the article of fevers, forty-fix laboured under this fever, in the narrow lanes by the Quay, Pandon, and parts adjoining. In January, February, and March, 1778, it crept into the populous fuburb of Sandgate; but was by no means very prevalent, as, during these months, I only attended eighteen patients who laboured under the difease. See the Description of Newcafile in the introduction.

The difease began with liftlessness, or thivering, fickness at ftomach, and univerfal pains. The pulse in the beginning was, in general, very fmall and frequent. Upon the invation fome complained of a cough, ftricture and oppreffion of the breaft, attended with flight flitches of the fides, and wheezing refpiration: but for the most part these symptoms did not appear till fome days after the formation of the fever.

In whatever manner the difease began, in a few days the ftrength and fpirits of the patients were proftrated, the tongue became dry, brown, or black; and the teeth were covered with a thick furt. A low delirium, ftupor, or coma, in general, foon appeared; and these fymptoms often remained for feveral days, after the fever had vanished.

About the 8th or 10th day of the difeafe, fometimes fooner, and fometimes later, both white and red miliary eruptions were observed upon the neck, breast, and fides of the patient; and fometimes a more univer-. fal red rafh, refembling the meafles. Befides these eruptions petechiæ were fre-K 2 quently

quently difcovered; and in fome the whole body appeared marbled. In many the countenance was bloated, and the eyes dull and blood-fhot; the throat covered with an aphthous cruft, and the ftools involuntary, bilious and putrid.

Several patients had the fever without any peripneumonic fymptoms: but in most of those a distressing cough came on, after the fever was removed.

The duration of the difeafe was uncertain; and fome relapfed into the fever, which, however, in this ftate never proved fatal. Sometimes the crifis was brought on by a gentle fweat; but it more frequently happened, that the patient imperceptibly wreftled through the difeafe, in a comatofe or fleepy ftate.

The difeafe was evidently contagious. It feldom or never appeared amongft the poor, but the whole family were attacked; and in the Difpenfary patients, it was eafy to trace the infection from house to house.

The

The following was the most fuccefsful method of treating this fever. In the beginning emetic tartar, given in fuch dofes as to vomit effectually, and afterwards in fuch a manner as to produce a gentle fweat, together with *elix. paregoric.* to appeale the cough, fometimes removed the fever at once. But after the difeafe was confirmed, although antimonials, when the ftrength of the patient would admit of their ufe, were ftill ferviceable, yet the only medicine which proved of fingular advantages was the Peruvian bark in as large dofes, as the ftomach would retain *.

K 3

When

* In the Febris Nova of the year 1685, which feems to have a great analogy to the fever above defcribed, Sydenham advised the bark, when it was attended with aphthæ and hiccup, or when intermiffions happened. But with respect to the more general use of the bark, in the cure of this fever, we meet with the following observations. " The " Phyficians, who had learnt from experience, that all fuch " fevers as did in the least intermit, and those which fre-" quently did not intermit, from the year 1677 to the " beginning of the year 1685, certainly yielded to the " Peruvian bark, treated this fever with the fame medicine. " But however rational this procedure was, it did not " fucceed fo well as in the foregoing years. For having " made the ftricteft inquiry, I found that though the bark " was given liberally, yet it feldom removed the diftemper. " I should, therefore, rather afcribe the recovery of the " patient to fome happy termination of the difeafe, than to " the

When the difeafe was left to nature, but efpecially, when large evacuations by bleeding were ufed in the beginning, I met with too many examples of its fatality. But when the lancet was withheld, and the difeafe properly treated, few died. Of fixtyfour patients, who came under my care at the Difpenfary, I had the good fortune to lofe only two. CASES

"the efficacy of the medicine." Schedula Monitoria de novæ febris ingrefiu. From the latter part of this quotation it would appear, that the author expected the bark to be as speedily effectual in the cure of continued fevers, as he found it in intermittents.

But to indulge a reflection of a different nature : The celebrated Sydenham, had the honour of being the first, who gave the bark in large dofes, and even at a time, when the difputes of contemporary Phyficians, had almost expelled it from the materia medica, as a pernicious, or at leaft an ufelefs drug. In many parts of his works we obferve him extolling its virtues and innocence, and recommending its liberal use in fevers. When tertians degenerated into continued fevers, he did not fcruple to give the bark in the most continued of this fort ; and he remarks that the nearer the intermittent approaches to a continued fever, either fpontaneoufly. or from too hot a regimen, the more neceffary it is to exhibit a larger quantity of the bark. "Cum " autem Febres quæ jam apud nos graffantur, etfi post fe-" cundum tertiumve paroxyfmum reponere fe in claffem " Continuarum nitantur, tamen ad Intermittentes debeant « referri ; nulla mihi est religio Corticem vel in maxime « Continuis hujus speciei sumendum proponere, qui dicto " more iteratus ad apyrexiam certò ægrum perducet, modò « affiduus Lectuli calor, & intempestivus Cardiacorum usus " conti-

CASES OF THE CONTINUED FEVER WHICH PREVAILED IN NEWCASTLE, IN 1777.

CASE I.

JANE GRAY, aged thirteen, who lived in a narrow lane by the Quay, was admit-K 4 ted

" continuitatem Febri non conciliaverint; quo in cafu Pe-" ruvianum corticem nihil quicquam profecisse plus semel " observavi. Neque mihi unquam contigit ut viderem Vi-" num in quo propinatur Cortex (quod jure quis possi fuf-" picari) febricitanti obsuisse; è contrà verò calor, fitis, " cæteraque Febris Symptomata ut plurimùm post assum-" tam hujus remedii quantitatem fussicientem, mox evanes-" cent, vino haud obstante. Hic autem observandum, " quòd quo magis Febris sive sponte suâ, sive regimine ca-" lidiori ad Continuitatem accedat, eo major Corticis " quantitas exhibenda; ita ut nonnunquam viderim mor-" bum hunc non niss festiva, vel unciis ejustem duabus " ceffisse." Epist. Responsoria. 1. Sydenham. Op. p. 268.

In the febris depuratoria, which is ftill a very common variety of continued fever in this ifland, our celebrated author, towards the conclusion of this epiftle, adds, "Whe-"ther the bark will cure this fever, as certainly as it com-"monly does intermittents, I cannot fay : but if it be given "in the *Plague*, and the continued epidemic fevers, which "will regularly follow this, we must expect the fame effects "from it, which we now find it produces in the *pleurify*, "*peripneumony*, *quinfey*, and the like inflammatory fevers, "in which it is evidently pernicious."

That the bark will produce pernicious effects in *pleuris* fies, and other local inflammations we readily allow: but cannot fubfcribe to the opinion, that it would prove dangerous in the *Plague* and continued epidemic fevers; for in certain ftages of those difeases, it will be found to be the most valuable of all medicines.

ted to the Difpenfary on the 5th of October, 1777. She had been confined to her bed for eight days, during which time fhe had been almost constantly delirious. Her eyes were dull, her teeth covered with a black fur, and her pulse beat 120. Her skin was dry, and she was costive. Three grains of the *Pulv. Antimonial.* were prescribed every three hours.

9th day of the difeafe. She had three bilious ftools in the beginning of the night; and fell into fome reft towards the morning. At noon, when I vifited her, fhe was ftill delirious; and her pulfe was very frequent and feeble. Wine was ordered, and two table fpoonfuls of the decoction of the bark every two hours.

10th day. No alteration, except that fhe was troubled with a cough. The decoction of bark, acidulated with *fp. vitriol. ten.* was ordered to be given in large dofes.

11th day. Her complaints were the fame. A table fpoonful of the mixture of the bark was preferibed every two hours, and, as fhe CASES OF THE FEVER IN 1777. 137 fhe was coffive, a dofe of the pulv. eccoprot. at bed-time.

12th day. She moaned much, was delirious at times, and incapable of moving herfelf; but her pulfe was ftronger, and much diminished in quickness. The mixture of the bark was continued.

13th day. Her pulfe was very little quicker than natural; but her cough was more troublefome. The bark was continued.

14th day. In the morning her tongue was moift; fhe had three ftools; and flept much during the day. The bark was continued,

On the 16th day her tongue was clean, fhe was perfectly fenfible; and the cough was eafier; but fhe was exceedingly emaciated. From this time fhe gradually recovered; but it was judged proper to continue the bark for fome days longer.

On the 19th of October she was able to go abroad, and was soon restored to her usual health.

The father of this patient, was feized with the fever, on the 24th of October, he was treated in the fame manner, and the fever left him on the 15th day; but he was afflicted with a cough for about a week afterwards.

CASE II.

Mary Knox, aged twenty-feven, who lived in a narrow lane by the Quay, had laboured under the fever for eight days, attended with a hæmorrhage from the nofe, and nocturnal exacerbations with delirium. She was admitted to the Difpenfary on the 7th of October. Her pulfe was feeble, and beat 110 pulfations in a minute; and her body was fpotted with livid *petechiæ*. Two table fpoonfuls of the mixture of bark were prefcribed every two hours, and imperial was ordered for her drink.

9th day of the difease. Her pulse was 116; fhe had a constant nausea, vomited some of her medicine, and had passed two setid stools in the night. The room in which she

fhe lay was fmall, and ill aired: The window was directed to be kept open, and four table fpoonfuls of the following preparation of the bark * were ordered every two hours.

10th day. She fweated profufely in the night. In the morning her pulfe was only 90, and the diarrhoea moderate. The medicine was repeated.

11th day. She had a very reftlefs night, and purged frequently. Her pulfe was 100; fhe was much dejected; and the *pe*techiæ continued. Two table fpoonfuls of the mixture of the bark, with a few drops of *laudanum*, were prefcribed every two hours.

12th day. She had two ftools in the night, but got fome reft. At noon her fever still continued. Having finished the mixture, which contained an ounce of bark, it was ordered to be repeated.

13th

* R. Infuf. Cort. Peruv. unc. xii. Sal. Tart. drach. i. Sp. Vitriol. ten. q. f. ad faturationem.

13th day. The purging had difappeared; but as her fever continued, the mixture with the bark was repeated, without the laudanum.

14th day. She flept well in the night; was in a gentle moifture in the morning; the *petechiæ* began to difappear; and fhe had lefs fever. The mixture was repeated.

On the 16th day fhe was free from every complaint, except weaknefs. The bark was now only ordered thrice a day. On the 20th her belly being rather tumid, a dofe of rhubarb was prefcribed. From this time fhe recovered rapidly, and was able to return her letter to the Difpenfary on the 21ft of October.

The daughter of this patient received the infection. On the 11th day fhe was admitted to the Difpenfary, and, by the fame method of treatment, recovered from the fever on the 17th day of the difeafe.

CASE III.

Elizabeth Wegent, aged forty-feven, was admitted to the Difpenfary on the 7th of October. She had been confined to her bed for nine days. The difeafe attacked her fuddenly, and was fucceeded by ficknefs, proftration of ftrength and fpirits. When I vifited her, fhe was very feeble; her pulfe beat only 100; and I was told, that for two days paft fhe had laboured under gripes and purging, and that her ftools were very offenfive. The decoction of bark, with *laudanum*, was prefcribed, and port wine was directed in her drinks.

10th day. The purging was moderate; her pulfe was firmer; and her tongue was moift about the edges. The decoction of bark was ordered to be repeated; and a dofe of rhubarb was prefcribed at bed-time.

For two days more fhe continued the decoction of bark. On the 13th day her fever increafed : fhe was giddy and faint in an erect pofture, and totally defpaired of recovery.

covery. The purging had difappeared. A drachm of the bark was ordered every three hours.

For the three following days no material alteration could be observed.

On the 18th fhe was perfectly free from fever; but was much enfeebled, and had a conftant cough, without any expectoration. Two table fpoonfuls of the *Miftura Oleofa*, with *paregoric elixir*, were prefcribed every three hours.

In two days more the cough difappeared, and fhe was foon reftored to perfect health.

This patient lived in a narrow confined lane by the Quay, called *Plumber Chare*; in which place this fever had been frequent, and fatal to many who trufted the difeafe to nature.

CASE IV.

Jane Cook, aged thirty-eight, living on the fame floor with the patient whofe cafe has

has been juft related, was admitted to the Difpenfary on the 10th of October. She had laboured under the fever for eleven days. Her pulfe was feeble, and beat 120 pulfations in a minute; her eyes were bloodfhot; her tongue dry and brown; and her teeth black: fhe had a conftant delirium, inceffant cough from the beginning, but expectorated nothing but mucus. She was coftive; paffed her urine infenfibly; and fhe lay in a fmall clofet. A quarter of a grain of emetic tartar was prefcribed every two hours till it fhould produce vomiting; and wine whey, with oxymel fimplex, was directed for her common beverage.

12th day. The antimonial vomited thrice, and operated gently downwards; but produced no alteration of her complaints. Three table fpoonfuls of the decoction of bark were prefcribed every two hours.

13th day. Her pulfe was fuller and lefs frequent; her countenance, however, looked bloated, and the cough and delirium continued. Two table fpoonfuls of the mixture of bark, acidulated with *fp. vitriol. ten.* were ordered to be taken every two hours.

14th

14th day. The delirium was conftant; her eyes looked very wild; and the ftill voided her urine without giving notice. Her mouth was full of vifcid mucus, and her breathing was fonorous and wheezing. A gargle was ordered; the mixture with bark was repeated; and a bottle of old port was fent to be mixed occafionally with her panado and drinks.

15th day. She fpoke fenfibly for the first time fince I visited her; but in a few minutes muttered and became delirious. Her pulse was only 80; her eyes were dull, and she still gave no notice of her urine. The mixture with bark was repeated.

16th day. Her pulfe was 90; and she was exceedingly deaf, and comatofe. The mixture of the bark was repeated.

17th day. She was very delirious in the night. This morning her fever was moderate; her tongue was moift, and her teeth looked cleaner. The mixture was continued.

18th

18th day. She gave notice of her urine; but was comatofe, and muttered much. The cough being very troublefome, a fpermaceti draught, with *paregoric elixir*, was prefcribed at bed-time.

19th day. She had flept all laft night. In the morning fhe was quite free from fever, but was very deaf.

20th day. She had no complaints, except debility and the cough. The followng medicine * was prefcribed.

On the 23d day her cough totally difappeared; fhe was able to fit up; and foon afterwards was reftored to health, and returned thanks to her recommender.

CASE V.

Ann Stuart, aged forty-feven, living in the fame houfe with the laft patient, was admitted to the Difpenfary on the 10th of L Octo-

> * R. Mift. e Sperm. Cet. unc. viii. Elix. Paregoric. drach. ii. M. Cap. Coch. ii. quarta quaque hora.

October. Three of her children had recovered from the fever, and it was now the 9th day fince fhe was attacked. Her refpiration was frequent and wheezing; fhe complained of ftricture, but of no pain of the breaft, and of violent head-ach. Her tongue was dry, her eyes blood-fhot, and fhe had much naufea; her pulfe was 100 pulfations in a minute, low and funk; and fhe had frequent *fubfultus tendinum*. Wine was allowed, and two table fpoonfuls of the fquill julep, with a fmall proportion of tartar emetic, were prefcribed every two hours.

10th day of the difeafe. The medicine vomited her, which relieved the ftricture of her breaft. She was in a warm equal moifture this morning; her pulfe was only 100; and fhe was in every refpect much relieved.

1 1th day. The cough was loofe, and fhe expectorated a confiderable quantity of mucus. A mixture with half an ounce of the bark, acidulated with *fp. vitriol. ten.* was prefcribed.

On

On the 14th day fhe was totally free from . fever, but continued very weak.

On the 16th the cough increasing, two table fpoonfuls of the fpermaceti mixture, with paregoric elixir, were ordered every three hours.

On the 20th the cough totally difappeared, and in a few days more fhe was difmiffed perfectly cured.

CASE VI.

Robert Cormick, aged nine, was admitted to the Difpenfary on the 14th day of October. He lived in a narrow lane by the Quay, and had been confined to his bed for five days. When I vifited him he complained of fickness, vomited much bile, had a violent head-ach, and his belly was bound: his pulse was only 116; his skin dry and hot; and I was told all his complaints, together with a delirium, were aggravated at night. Three grains of the pulv. antimonial. were ordered every three L2 hours;

hours; and a powder with *calomel* and *rhubarb* at bed-time.

6th day of the difeafe. He vomited feveral times, and had one ftool; but was very infenfible in the night. His pulfe beat 120, the naufea continued, and he puked whenever he moved his head from the pillow. Having omitted the dofe of *rhubarb* and *calomel*, it was given while I was prefent.

7th day. He was very delirious last night: his pulse was 100 this morning. The following preparation of the bark was prefcribed*, and twelve grains of the *pulv. eccoprot.* to be taken at bed-time.

8th day. He had a very reftlefs night: his pulfe was feeble, and beat 118: he was infenfible at times, and picked at the bed cloaths; and feveral *petechiæ* were obferved upon his body. The mixture of bark was repeated, and the powder, as formerly, at bed-time.

> * R. Julep Acid. unc. iv. Pulv. Cort. drach. ii. M. Cap. Coch. i. alternis horis.

He

He continued much in the fame ftate till the 14th day of the difeafe, although he took his medicine regularly. The fever then totally left him; but he had a troublefome cough.

On the 15th day of the difease the cough increased. The oily mixture, with paregoric elixir, was prescribed.

On the 18th day the cough left him, his appetite returned, and he was foon reftored to health.

CASE VII.

Richard Yeoman, feven years of age, was, admitted to the Difpenfary on the 13th of October. He lived in a narrow lane by the Quay. His fifter was just recovering from the fever, and fome other patients belonging to the Difpenfary were ill in the fame house. He was delirious; his pulse beat 140 in a minute; his skin was hot; and his countenance flushed: he had no cough; but his respiration was frequent and labo-

rious:

rious: his belly was coffive. One-fixth of of a grain of emetic tartar was prefcribed every hour.

4th day of the difeafe. He fweated in the night; but the antimonial produced no other evacuation. At noon he was fenfible, and his pulfe 130. The medicine was continued.

5th day. His pulfe was 120; his tongue furred and white; but he was perfectly fenfible. He was allowed finall beer, for which he had a defire, for common drink.

6th day. His fever continued, and his pulfe was very foft. The windows were ordered to be kept open, a fpoonful of the mixture of bark was prefcribed to be taken every two hours, and as he was coftive, a dofe of the *pulv. eccoprot.* at bed-time.

8th day. He was very feverifh, and infenfible in the night. Having had no ftool, although he took a little calomel over night, the *infuf. fennæ* was ordered to be taken by fpoonCASES OF THE FEVER IN 1777. 151 spoonfuls; and, after its operation, he was defired to perfift in the use of the bark.

10th day. He refted well in the night. At noon his fkin was moift, his pulfe 100, and his tongue looked clean. Several miliary eruptions were obferved upon his neck and breaft.

He continued the bark; the miliary eruptions difappeared; but his fkin felt rough.

On the 16th day he was perfectly free from fever, and his appetite began to return. On the 19th he was fo well, that I thought it unneceffary to continue my vifits.

CASE VIII.

Nicholas Hanfon, aged feventeen, who lived by the Quay, was admitted to the Difpenfary on the 23d of October. He had been confined to his bed for ten days; during which time he had been almost constantly delirious, and much troubled with a cough. His pulse was only 100 in a minute, and very feeble; his eyes were dull, his temples co-L4 vered

vered with a clammy fweat, and his throat with an apthous cruft; but he fwallowed without difficulty. His breaft was full of *petechia*, and he had been coftive for fome days paft. A gargle was ordered to wafh his mouth and throat; and two table fpoonfuls of the following mixture were prefcribed every two hours *.

11th day. He was very delirious in the night, and coughed much. This morning his tongue and teeth were black, and he had a loofe ftool. One drachm of the bark was ordered to be given as frequently as his ftomach would bear it.

For three days following he took an ounce and a half of the bark daily.

chonghe it mineo

On the 14th day, after a reftlefs night, I found him in a profound fleep; from which he was defired not to be diffurbed.

On the 15th his fkin was cool, his tongue clean, and his pulfe was only 70. But he com-

> * R. Mift. Peruv. unc. viii. Pulv. Rhei, fcrup. ii. M.

complained of a troublefome cough, and forenefs of the throat, which, however, upon infpection, appeared perfectly found. The bark was continued.

In a few days more the cough left him, without any other medicine being prefcribed. His appetite and ftrength daily returned, and on the 5th of November he was defired to return thanks for his cure.

CASE IX.

Love Dickfon, aged thirteen, lay in the fame room with her brother in law, the patient whofe cafe has been related. On the 13th of November, being the 10th day of her difeafe, fhe was admitted to the Difpenfary. Her eyes were dull, her teeth black, and *petechiæ* were obferved on her body: her pulfe beat 120; fhe had a wandering delirium, and a very troublefome cough, which had attended her difeafe from the beginning: her fkin was dry, and fhe was coftive. Two table fpoonfuls of the following * were prefcribed every two hours, and her

* R. Julep. Emet. unc. vi. Elix. Paregoric. drach. i.

her feet were ordered to be immerfed in warm water.

11th day. The medicine vomited her five times, and operated gently downwards. Her cough was lefs troublefome, but fhe had frequent tremors. The delirium was more urgent, and her tongue very dry and chopped. Three fpoonfuls of the decoction of the bark, with a few drops of the *paregoric elixir*, were prefcribed every two hours.

12th day. She flept fome in the night: her pulfe this morning beat 120, and fhe moaned and muttered much: her tongue was covered with black vifcid mucus, and her throat with an apthous cruft: fhe faultered in her fpeech; and the *petechiæ* continued. A detergent gargle was ordered, and three fpoonfuls of the following mixture of the bark every two hours *.

13th day. Her throat was better; the other fymptoms continued as yesterday.

14th

* R. Infuf. Peruv. unc. x. Pulv. Cort. Peruv. unc. fs. Sp. Vitriol. q. s. ad gratam aciditatem M.

mere preferibed every two hours, and

14th day. She refted well laft night. This morning her tongue looked clean, the cough was moderate, and her fpeech natural: the *fub/ultus tendinum* had difappeared, and her pulfe was 100, and pretty firm. The mixture was ordered to be repeated with double the quantity of bark.

15th day. She refted well in the night; and this morning her pulfe was below the healthy flandard. The mixture of the bark was repeated.

For three days her recovery was protracted by a vomiting without any ficknefs. Her appetite being very keen, and her ftomach weak, fhe was defired to eat moderately, and to take a few drops of the *elixir* of *vitriol* thrice a day.

On the 21ft day the vomiting totally left her; and fhe fpeedily recovered her ufual health.

CASE X.

Mary Lambly, aged fifty-five, of a delicate conftitution, after being troubled with a flight

-23

a flight cough for a month, had been feized with a fhivering, three days before I vifited her, which was fucceeded by violent headach, and a flitch in her fide. She lived in a narrow lane by the Quay; and had been frequently exposed to infection, from vifiting the fick. Having procured a letter to the Difpenfary, I first visited her on the 24th of October. Her pulse was 112 in a minute, fmall, feeble, and fluttering; fhe complained of violent head-ach, coughed much, and the flitch continued; but her strength was fo much proftrated, and fhe was fo faint, that I did not venture to prefcribe venefection : A quarter of a grain of emetic tartar was directed to be taken every three hours, in two table spoonfuls of the spermaceti mixture; and a blifter was ordered to be applied to the fide.

4th day of the difeafe. She vomited a confiderable quantity of bile, and had two ftools with the antimonial; which gave her fo much relief that fhe did not apply the blifter. At noon her pulfe was 100; the ftitch was removed; but fhe complained much of gripes. The medicines were continued; CASES OF THE FEVER IN 1777. 157 tinued; and fhe was allowed wine whey for her drink.

5th day. Her belly was coffive, and fhe complained of a pain in her ftomach and bowels. Her pulfe was 100; and her headach continued with violence. A blifter was ordered to be applied behind each ear, and two table fpoonfuls of the following mixture * were directed every two hours.

6th day. A red rafh was obferved upon her breaft, interfperfed with fome petechial fpots; her pulfe was foft, and very feeble; fhe coughed frequently; had no pain, but fome oppreffion in her breathing. Three table fpoonfuls of the decoction of bark were prefcribed every two hours.

7th day. She had many ftools in the day; at night when I vifited her, fhe was exceedingly feeble; and her tongue was dry and black. Twelve grains of the *Pulv*, *Dover*. were directed at bed-time; and the bark was ordered to be continued.

8th

* R. Julep. Salin. unc. vi. Pulv. Rhei. drach. i. M.

8th day. She flept well in the night. In the morning fhe was in a moderate fweat, and the purging had left her. The medicines were continued.

9th day. She had three bilious ftools; paffed a very reftlefs night, and was at times delirious. At noon, her pulfe was 118; fhe had flight *fubfultus tendinum*; and fhe coughed and wheezed much in her breathing. The rafh had almost difappeared. Wine was allowed freely, and the decoction of the bark was continued, with the *Pulv. Dover.* at bed-time.

10th day. Her breathing was very difficult, and her pulfe very frequent and fluttering. A julep with acetum fcilliticum was prefcribed, and the blifter ordered to be applied betwixt the fhoulders.

11th day. The cough was easier; but the *fubfultus tendinum* and delirium were very urgent, and the *petechiæ* more numerous. Four table spoonfuls of the decoction of the bark, with *oxymel fcillit*. were ordered every two hours.

12th

12th day. She was quite delirious, her pulfe was very much funk, and fhe coughed frequently, but had no expectoration. Half a drachm of the bark was ordered in each dofe of the decoction.

13th day. Laft night fhe made her ftools and urine involuntarily. This morning her pulfe was 120, very feeble; fhe had conftant convulfive fpafms on her face; and her neck and breaft were full of white miliary eruptions. As fhe was incapable of taking the bark, ftrong wine whey, acidulated with lemon juice was ordered; and a cordial julep, with a little oxymel fcillit.

On the 17th day, her hands, arms, and the whole trunk of her body were covered with white miliary eruptions; her refpiration was wheezing and rattling; and a mortification was obferved upon her hip. For four days paft fhe had been incapable of taking medicine. About feven in the evening, her left arm was fwollen and emphyfematous, and fhe died about twelve o'clock at night.

CASE

CASE XI.

Richard Wilkes, of *Pandon*, aged 35, about 14 days before I vifited him, had been confined by a fever for five days. On the 25th of October he was again attacked with a fhivering fit, which was fucceeded by the ufual fymptoms of fever; and on the 27th, he was admitted to the Difpenfary. He complained of great proftration of ftrength, his pulfe was fmall and quick, his tongue was foul, he had a frequent cough, and was much difpirited. The following emetic* was ordered, and as he had got no reft for three nights paft, 12 grains of Dover's powder were prefcribed at bed-time.

4th day. He vomited a confiderable quantity of bile, and had four ftools laft night. At noon his pulfe was 100, and exceedingly feeble. He complained of head-ach, giddinefs, and a bitter tafte in his mouth. Two fcruples and a half of the *pulv. eccoprot.* were

> * R. Pulv. Ipec. gran. xii. Tart. Emet. gran. i. fs. Aq. Puræ. unc. i. M.

were directed immediately. At night he had paffed three bilious fetid ftools; his fever was moderate, but he totally defpaired of recovery. The following draught* was ordered at bed-time; and wine was allowed freely.

5th day. He was very delirious in the night. In the morning he was in a gentle fweat; his fkin was temperate; his pulfe 100, and his urine dropt a thick fediment. Two table fpoonfuls of the mixture of the bark were ordered every two hours; and the draught at bed-time, if the *diarrhoea* fhould return.

6th day. He had three ftools yefterday afternoon, and one this morning. At noon he complained of a pain in his ftomach, but his pulfe was only 92. The mixture of the bark was repeated; and the draught ordered at bed-time.

7th day. He was delirious in the night. This morning he purged frequently, and M com-

> * R. Pulv. Dover. fcrup. i. Antimonial. gran. iii, Aq. Puræ, unc. i. M.

complained of tenefmus, and pains in his bowels. A dofe of rhubarb was ordered in a faline draught, and the former medicines were continued.

For the two following days the pains in his bowels were eafier. He refted pretty well in the night, and the diarrhoea was moderate; but he ftill entertained no notion of the poffibility of his recovery.

On the 10th day his teeth became black, and furred; his fkin was hot, but his pulfe was only 84. On the 11th day he fweated much; his pulfe was 100; and he was at times delirious.

On the 12th day his pulfe beat 100; his countenance looked wild; and he had feveral involuntary putrid ftools, preceded by gripes. An emetic was ordered, and afterwards the infufion of bark with *tinct. thebaic*.

For the three following days the above fymptoms continued, although, befides the infufion of bark, he took bolufes with *Ipe*cacuanha every three hours.

On the 15th day of the difeafe his breaft and fides were full of white miliary eruptions. On the 16th his abdomen was tenfe, his tongue black, and the putrid diarrhoea continued: he had a hiccup, and was incapable of taking medicine.

On the 17th the integuments of the abdomen appeared livid, his extremities were cold, and he died in the evening.

CASE XII.

Elizabeth Johnfon, aged twenty, who lived in *Pandon*, was admitted to the Difpenfary on the 25th of October. She had laboured under the fever with a diarrhoea for ten days. Her pulfe was 100, and feeble; her tongue was dry, her teeth crufted, her eyes looked dull, and fhe had a low delirium. Two table fpoonfuls of the mixture of the bark, with a few drops of *tinct. thebaic* were ordered every two hours.

11th day of the difeafe. She was very delirious in the night, and had a flight hæ-M 2 morrhage

164 OF THE FEVER IN 1777.

morrhage from the nofe. In the morning the purging was moderate, but fhe complained of a hiccup. The mixture of the bark was repeated without the *laudanum*.

12th day. No material alteration could be perceived. As her ftomach did not retain the mixture of the bark, four table fpoonfuls of the infusion were directed every two hours.

13th day. The hiccup was lefs troublefome, but the fever and delirium continued.

14th day. The hiccup had difappeared; fhe was fenfible; her pulfe beat only 80; but fhe was very feeble. The infufion of the bark was continued.

15th day. The cough being very troublefome, the fpermaceti mixture with elix. paregoric. was preferibed.

16th day. She flept almost constantly.

17th day. The hiccup returned; her tongue still continued dry; she was very comatofe and stupid, and when she fat up her

her head nodded. She had an inclination to vomit. Her pulfe was only 60, and her fkin temperate. A gentle emetic was prefcribed, mint tea with fpirit of nitre was ordered for common drink, and fhe was allowed as much wine as fhe pleafed.

The hiccup continued, at times, for three days more; however in the intervals fhe flept much; but took the infusion of bark, with pleasure, when offered.

On the 22d fhe had no complaint unlefs the cough. A defire for food returned. On the 27th fhe was able to walk acrofs the room, and from that time gradually recovered her health and ftrength.

Two of the fifters of this patient laboured under the fever at the fame time. The youngeft, aged ten, was afflicted with a cough, delirium, and diarrhoea: fhe took the bark freely, and recovered on the 18th day. The eldeft, aged feventeen, befides the above fymptoms, had a pain in the breaft, flight flitches, wheezing refpiration, and a large crop of miliary eruptions. By M 3 the

the fame means her fever difappeared on the 18th day; but fhe was fo much reduced by the difeafe, that it was feveral weeks before fhe regained her ufual flate of health.

CASE XIII.

Thomas Lillie, aged eight, who lived in a lane by the *Quay*, had been confined for fix days by the fever. His pulfe was 120, the action of the fanguiferous fyftem ftrong, and he had an exacerbation every night with delirium. Two grains of the *pulv*. *antimonial*. were preferibed every two hours.

7th day. His tongue was parched, his fkin very hot, but the ftrength of his pulfe was confiderably reduced by the antimonial powders, which operated eight times by ftool. The infufion of the bark was ordered to be given as frequently, and in as large dofes as his ftomach would bear.

8th day. He was very delirious in the night. This morning his pulfe beat 120; his breaft and neck were covered with a red miliary

a narrow lane by th

miliary rafh; and he had a frequent troublefome cough. The infufion of bark, foftened with a folution of fpermaceti, was repeated.

On the 9th day little alteration could be perceived. On the 10th day the cough was eafier; he was perfectly fenfible; his pulfe beat 118; but the rafh continued florid.

12th day. His pulfe was 120, his tongue dry and brown, and he had a conftant naufea. An emetic was prefcribed, and the infusion of bark continued.

his brothers, who were upon the recovery.

14th day. He flept well last night. This day the efflorescence looked dull, and began to scale off.

foculdie of the mixture of having a

mplaned of thirft and bead ach

On the 15th day he continued free from febrile fymptoms, but the cough was very diftreffing. The fpermaceti mixture with *paregoric elixir* was prefcribed.

In five days more the cough left him, and he was foon reftored to health.

CASE XIV.

Thomas Boag, aged fifteen, who lived in a narrow lane by the Quay, was admitted to the Difpenfary on the 25th of November. He received the infection from his mother, who, trufting to nature, died of the difeafe, and had lain in the fame bed with two of his brothers, who were upon the recovery. It was now the 7th day of the difeafe. He was, at times, delirious; his pulfe 120; and his fkin covered with a miliary rafh, interfpersed with petechiæ: his belly was bound, and he complained of thirst and head-ach. The windows were defired to be kept open. He was allowed finall beer for common drink, and wine in his panado. Two table fpoonfuls of the mixture of bark, with a little rhubarb, were prefcribed every two hours.

8th day. He flept fome in the night. At noon his pulfe was firmer, 115 in a minute, and he complained of a tickling cough. Having had two ftools, the mixture was repeated without the rhubarb.

gth

9th day. He was delirious in the night. In the morning his pulfe was 104; and he coughed frequently.

10th day. His pulfe was only 90. Being coffive the mixture of the bark with rhubarb was ordered to be repeated.

11th day. His pulfe was 92; the miliary eruption began to difappear; his eyes, however, were blood-fhot: he complained of forenefs of his throat; and was coftive. Having taken four ounces of the bark fince my first visit, it was defired to be given less frequently; and a bolus with calomel was ordered at bed-time.

On the 13th day of the difeafe, after a very reftlefs night, I found his pulfe only 72, and his tongue moift and clean. The cough had left him, but he ftill complained of uneafinefs in his throat, although it looked perfectly well.

For four days following, being very weak and feeble, he continued to take half an

an ounce of the bark daily. On the 20th day he was fo well that I thought it unneceffary to continue my vifits; and in a week more he returned thanks for his cure.

CASE XV.

David Patterfon, Watchmaker, aged thirty-fix, who lived in a narrow lane in the neighbourhood of the *Quay*, was admitted to the Difpenfary on the 30th of November, being the 9th day of his difeafe. He laboured under a low delirium, with *fubfultus tendinum*, but fpoke fenfibly between whiles. His pulfe was funk, his belly was coftive, and he had a frequent loofe cough. Powders with emetic tartar were prefcribed, and after their operation, he was ordered to take two fpoonfuls of the following mixture* every two hours,

10th day. No material alteration could be perceived; he was ftill coftive; had taken fome of the mixture of the bark, but from miftake had omitted the antimonial powders.

* R. Mift. Peruv. unc. viii.

CASES OF THE FEVER IN 1777. 171 ders. They were ordered to be taken immediately till they produced vomiting.

11th day. He vomited twice with the powders, and had one loofe ftool. In the morning his pulfe was a 100; he was ftill delirious, moaned much; and his tongue was dry. The mixture of the bark was repeated.

12th day. He was exceedingly delirious and reftlefs in the night. This morning he had a perfect remiffion of fever, and was free from the *fub/ultus tendinum*. The mixture of the bark was repeated.

13th day. He was very delirious laft night. This morning, I found him fenfible and in a gentle fweat. His pulfe was only 90, but he complained of a cough. The mixture was repeated.

On the 14th day he was perfectly free from fever; but continued very weak till the 19th. He perfevered in the ufe of the bark three or four times in the day; and in a few days more, was difcharged perfectly cured.

CASE

CASE XVI.

Soon after the above patient recovered, three of his children were taken ill with the fever. His eldeft daughter, aged thirteen, befides delirium and fymptoms of debility, was from the beginning affected with cough, ftricture and pains in the breaft. On the 8th day her fkin was marbled, and many petechial fpots appeared; her tonfils were alfo covered with aphthous ulcerations. In the beginning antimonials were prefcribed, and afterwards a free ufe of the bark, antifeptic gargles, wine and ripe fruits; by which means her fever totally left her on the 15th day, and fhe gradually recovered.

The other two children had the difeafe in a milder manner, and, by a fimilar treatment, were fpeedily reftored to health.

CASE XVII.

Jane Thomfon, aged fixteen, who lived in *Pandon*, was admitted to the Difpenfary on

on the 9th of December; and on the 14th day of her fever. I was informed fhe had been conftantly delirious for eight days paft. Her pulfe was 120, very feeble; her tongue and teeth were black, and her cheeks flufhed. Her fkin was very dry, her belly was coftive, and fhe had confiderable ftupor. One fourth of a grain of emetic tartar was prefcribed every two hours, till it fhould produce fome fenfible operation.

15th day of the difeafe. She had feveral bilious ftools. In the morning fhe was ftill delirious and did not feem to know her mother, and had almost constant *fubfultus tendinum*. Two table spoonfuls of the following mixture * were prescribed every two hours.

16th day. She fwet much in the night; and towards the morning flept for feveral hours. Though the windows were kept open in the day, from the time I first visited her, and though she drank nothing but cold

* R. Mift. Peruv. unc. x.

cold drinks, her neck, breafts, and fides were covered with white miliary eruptions. The mixture of bark being finished, it was ordered to be repeated.

17th day. The delirium ftill continued; but her tongue was moift about the edges; the cough was almost removed, and she continued to take the bark liberally. In the morning she passed a large worm. The mixture was ordered to be repeated.

18th day. She was very reftlefs in the beginning of the night; but flept calmly for feveral hours towards the morning. Her pulfe was 84, her fkin temperate, the miliary eruptions had almost totally difappeared; but fhe was ftill very deaf, and delirious between whiles. The mixture was ordered to be repeated; and being coffive, a bolus with calomel was directed at bedtime.

19th day. In the night fhe was infenfible, and coughed very frequently, but expectorated nothing but mucus. In the morning her pulfe was only 76, her fkin was

was temperate, but she had still a muttering delirium. The bark was ordered to be continued.

For the four following days fhe flept almost constantly; as she had taken a large quantity of the bark, her mother was defired not to disturb her.

Although fhe had no febrile heat, nor the leaft quickness of pulse, she was at times infensible till the 24th day of the difease. On the 25th her appetite began to return; but she was still a little deaf. On the 28th she was able to sit up. From this time she recovered rapidly, and in ten days more came to my house, and most gratefully returned me thanks for my attendance.

CASE XVIII.

Mary Law, aged nineteen, living in a lane near the Quay, was admitted to the Difpenfary on the 19th of December. She had laboured under the fever for 12 days, accompanied with delirium and diarrhoea. She

She was now reduced to the greateft pitch of weaknefs. Her pulfe beat 100 pulfations in a minute, fmall and fluttering; her teeth were black, her tongue chopped, and the internal parts of her cheeks were ulcerated. She coughed much; rattled in her breathing; her arms and breaft were covered with broad livid *petechiæ*; and I had no expectations of the poffibility of her recovery. A detergent gargle was prefcribed, and the mixture of the bark with a few drops of *laudanum*, to check the diarrhoea. The windows were ordered to be kept open, and fhe was freely fupported with wine.

13th day of the difeafe. The petechiæ looked worfe; the purging, however, had difappeared; but fhe now refufed to take the mixture of the bark. Four table fpoonfuls of the following preparation * were prefcribed to be taken every hour.

14th day. She was more fenfible, and in every other refpect appeared better. The infusion of the bark and the gargle were ordered to be repeated. 15th

* R. Infuf. Cort. Peruv. lib. i. Sp. Vitriol. ten. q. s. ad gratam aciditatem.

15th day. The petechial fpots were dufkifh; fhe had a convulfive motion of the lower jaw, and coughed frequently: but her mouth looked clean, the ulcerations were almost healed, and her pulfe was only 100, pretty firm. Half a drachm of the bark was ordered every four hours, with a continuance of the infusion in the intervals.

16th day. She appeared much better; had taken half an ounce of the bark fince yefterday, befides the infufion. The medicines were ordered to be regularly perfifted in.

For the two following days fhe continued much in the former fituation; only fhe was very deaf, and coughed frequently. On the 20th the *petechiæ* began to difappear, and her tongue was clean and moift about the edges.

On the 22d day fhe was free from fever, but had a very diffreffing cough. The fpermaceti mixture was prefcribed. From this time fhe recovered her ftrength gradually; the cough difappeared; but it was the 20th of N January,

178 CASES OF THE FEVER IN 1777. January, 1778, before fhe was able to walk abroad.

In order to fhew the nature of the difeafe amongst patients who were well lodged, and had the benefits of good nurfing and early medical attendance, I shall conclude this fection with the two following cafes, felected from those which occurred in private practice.

CASE XIX.

Mifs —, aged eleven, refiding at a boarding-fchool in *Newcaftle*, had laboured under the fever for nine days. She was bled in the beginning by Mr Ingham, partner to Mr Lambert, and had taken antimonials and a faline julep. A diarrhoea coming on, and her cafe appearing alarming, Dr Brown was confulted, who prefcribed an abforbent mixture, a blifter betwixt the fhoulders, and a decoction of the bark: the laft medicine, however, did not agree with her ftomach, and feemed to increafe the diarrhoea.

On the 29th of September I was defired to visit her, at twelve o'clock, along with Dr Brown. We were informed that the had purged frequently fince the morning, and had loft a confiderable quantity of blood from the nofe. Her pulse was very feeble, and beat 120 in a minute; her countenance looked ghaftly; her eyes were dull, her tongue black, her teeth furred, and fhe laboured under a low delirium, with fubfultus tendinum. A draught with the decoction of bark, and the jelly of ftarch, with a few drops of the tinct. thebaic, was ordered to be given immediately; and afterwards as large dofes of the infusion of the bark, in cinnamon water*, as her ftomach would bear. At feven in the evening we found her exactly in the fame fituation as in the morning. Her stomach did not retain the draught. The infusion being now prepared, it was advised to be tried immediately; and fhe was allowed as much claret as fhe pleafed to drink.

10th day of the difeafe. She was very delirious in the night, and we were informed N 2 by * See the formula, Sect. III. p. 105.

by the nurfe, that fhe had picked frequently at the bed-cloaths. In the morning fhe had a loofe ftool, which was very offenfive. Her eyes were dull, the fubfultus tendinum was frequent, and her pulfe was weak, feeble, and fluttering, although fhe had taken a confiderable quantity of claret, and had finished a pint of the infusion of the bark, which fat eafy upon her stomach. At noon the hæmorrhage of the nofe recurred, which brought on faintnefs. Equal parts of the tinct. rofar. and claret were ordered for common drink. At nine o'clock, at night, no alteration could be perceived, only the hæmorrhage had ceafed, and the diarrhoea was moderate. Her medicines were ordered to be regularly perfifted in.

11th day. She was comatofe in the night, and at times delirious. She had a loofe offenfive flool towards the morning. One fcruple of the bark was ordered to be given in each dofe of the infufion. At night her pulfe was firmer, the bark fat eafy upon her ftomach, and in the day fhe had only two flools.

12th

12th day. She was very comatofe, but when fpoke to anfwered rationally. She had only one ftool; and, at three different obfervations this day, her pulfe did not exceed 100 pulfations in a minute. She continued to take the medicines liberally.

13th day. She flept much in the night. In the morning her pulfe was only 88; her fkin was temperate; fhe was perfectly fenfible; but her tongue continued black, and her teeth crufted.

14th day. Her pulfe was pretty firm and foft, and not above 80; but her teeth and tongue looked as yefterday, although they were cleaned frequently with the tincture of rofes and claret. The infufion and powder of bark were continued.

15th day. She was delirious in the night. This morning her fkin was dry and hot, her pulfe was 100, and fhe had a muttering delirium. Her back, where the blifter had been applied in the beginning of her difeafe, was inflamed, very painful, and difcharged N 3 much.

much. She had three ftools in the day; and at night her fever was much increafed. A draught with a few drops of the vin. ipecac. and tinet. theb. was prefcribed at bed-time; and the bark was ordered to be continued in the fame form as before.

16th day. In the morning fhe had a hæmorrhage from the nofe. Her tongue was dry, black, and ulcerated about the edges. At night fhe was delirious, but her pulfe felt pretty firm. She took the infufion with pleafure, but now refufed the bark in powder. Having had one loofe ftool, the anodyne draught was ordered to be repeated; and as fhe tired of the claret, old hock and water was directed for common drink.

17th day. She flept well in the night. In the morning we had the pleafure to find her pulfe only 80 pulfations in a minute. Her eyes had regained their luftre; and fhe had a defire for food. At night we were furprized to find her pulfe 120, and every other febrile fymptom increafed; but upon enquiry were informed, that fhe had been fatigued by converfing much with a meffenger

fenger who came from her father. To allay the hurry of her fpirits, an anodyne draught was directed at bed-time.

18th day. She paffed a very reftlefs night, and was delirious. In the morning her breaft and fides were covered with white miliary eruptions, though the windows of her apartment had been kept open in the day, from the time I vifited her. The infide of her lips, the *fauces* & velum pendulum palati were covered with aphthous ulcers, and her pulfe beat 120. Having taken little of the bark for two days paft, it was ordered to be given more liberally in infufion, as her ftomach now would not retain it in fubftance.

19th day. The fauces and throat looked worfe, her pulfe was 120, and the miliary rafh more plentiful. A gargle was ordered with mel. rofac. & fp. fal. marin. the infufion of the bark was continued, and wine whey, acidulated with lemon juice, was directed for her common drink.

20th day. The fame as yesterday. In the morning I gave her a fcruple of the bark N 4 amongst

184 CASES OF THE FEVER IN 1777.

amongst the infusion, which her stomach again retained; and these medicines were continued regularly through the day.

21st day. She had a remiffion in the morning, but her fever returned in the evening. Hock and water was given for common drink, which fhe preferred to the wine whey.

22d day. She was free from fever; the fauces looked clean, and the miliary eruptions were fcaling off.

23d day. Her fkin was cool, her pulfe natural, but fhe was afflicted with a tickling cough, and was reduced to the utmost pitch of weakness. The bark was continued.

24th day. She fat up for an hour, and had a defire for food. Her back, where the blifter had been applied, was now almost healed. The bark, in powder and infusion, was ordered only thrice a day.

For the five following days her cough continued very troublefome; on which account a draught with *Sperm. ceti* & *ehx. paregoric.* was ordered at bed-time.

In

CASES OF THE FEVER IN 1777. 185

In fix days more fhe went home to her father, who lived above 60 miles from Newcaftle; and although fhe was very weak, performed the journey in three days; and I had the pleafure of being informed, that fhe foon regained her ufual health and ftrength.

CASE XX.

Mr —, aged twenty-two, after having been indifpofed for a week, was attacked with the fever on the 20th of October He was bled in the beginning by Mr Hawdon, his Surgeon; had taken a puke, a fweat, and fome other medicines.

On the 31ft of October I was defired to vifit him. I found him deaf, and very much reduced: his pulfe was 104; he coughed frequently; his fkin was rough from a miliary eruption, which was now fealing off; and he became faint in an erect pofture. Frefh air was defired to be gradually admitted by the windows; wine and water was recommended for his drink; and three table fpoon-

186 CASES OF THE FEVER IN 1779.

fpoonfuls of the decoction of the bark were ordered every two hours.

12th day of the disease. He had fix stools in the night, and paffed one of them without giving notice. This morning his countenance looked ghaftly, his pulfe was feeble, and his cough was loofe and hollow. A few drops of laudanum were directed to be given in each dofe of the decoction of the bark. At night he had only taken one dofe of the medicine. He had paffed two fetid ftools; his eyes were exceedingly dull; the cough was more troublefome; he voided his urine without giving notice; his pulfe was funk, and large drops of fweat trickled down his temples. A blifter was applied betwixt the fhoulders; wine was ordered liberally; and his fifter was requefted to give him the bark punctually.

13th day. After he began the medicine the diarrhoea was fpeedily checked, and he flept fome in the night. In the morning he was in a gentle moifture; his pulfe was firmer, and beat only 80 ftrokes in a minute; but his breaft was covered with a frefh crop of

CASES OF THE FEVER IN 1777. 187

of miliary eruptions. Having taken ten ounces of the ftrong decoction of the bark, with 30 drops of *laudanum*, the medicine was ordered to be exhibited in fubftance in the day, and in decoction in the night,

14th day. He coughed much in the night; fweated profufely; and was at times troubled with a hiccup. In the morning, when I vifited him, he was in a flumber, but had a convulfive motion of the under lip. At night his pulfe was 100, the hiccup was diffreffing, and his eyes looked funk. The bark and wine were ordered to be continued.

15th day. He refted well in the night. At noon his pulfe was firm; he heared better; and made his urine fenfibly, which was of an amber colour. The decoction of the bark was ordered to be repeated.

16th day. He flept almost constantly.

17th day. He purged five times in the night, and paffed fome of his ftools without giving notice. This morning his pulfe was feeble; his countenance looked more ghaftly; and

188 CASES OF THE FEVER IN 1777.

and he flept with his eyes half open. A bolus, with a 'grain and a half of *ipecacuanha*, was ordered to be taken every four hours, and the decoction of the bark with *ludanum* was continued.

18th day. He flept almost constantly. The diarrhoea was moderate; but he fwet profusely, notwithstanding the windows were kept open. The cough had almost disappeared.

For the two following days he flept much. On the evening of the 20th, being coftive, a dofe of rhubarb was preferibed.

On the evening of the 22d day, his urine deposited a thick white fediment. The bark mixture was continued. Next day, though very weak, he was free from fever; and from this time he gradually recovered.

From feveral cafes in this, as well as in the laft fection, it will appear, that the miliary eruption is frequently produced in fevers, notwithstanding the free admission of air, and indulging the patient in cold drinks.

T

I never, indeed, obferved this eruption to be critical, and believe it to be always fymptomatic; but I cannot agree with those Physicians, who maintain that it is invariably the effects of a hot regimen.

SECT. V.

OF THE SUCCESS OF THE PRACTICE WHICH HAS BEEN RECOMMENDED IN CONTINUED FEVERS.

LTHOUGH, from the cafes which have I been already related, fome judgment may be formed of the great efficacy of the method of cure which has been recommended in Continued Fevers, yet, in order to determine its fuccefs from the refult of general practice, it will be proper to give an account of the proportional number of patients who recovered, to those who died. In doing this, I shall confine myself to the cafes of fevers which came under my care at the Difpenfary; not that the fuccefs has been greater than in private practice, but merely because the numbers who are admitted to the benefits of a public charity, and the event of the difeafes, whether in recovery

covery or death, can be ascertained with greater precision.

Since the first establishment of the Newcastle Dispensary, an accurate register of the names, ages, difeafes of the patients, and the event of their cafes have been kept : the letters of recommendation are alfo carefully preferved, containing a fhort account of the fymptoms of each diftemper from day to day, and the effects of the medicines employed. By the records of the charity it appears, that two hundred and three patients, labouring under Continued Fevers, have come under my care, from the 1st of October, 1777, to the 1st of October, 1779; of whom one bundred and ninety-fix have been difcharged perfectly cured; fix died; and one was difmiffed for being irregular.

I. The first cafe which terminated fatally has been related in the last fection, No. X. The fever was complicated with inflammation of the lungs, which prevented the exhibition of the bark in large doses.

II. Richard Wilkes, a detail of whofe cafe has been given in the laft fection, No. XI. took

took the bark liberally for two or three days; it however had no effect in preventing the malignity of the difeafe.

III. James Bryan, aged fifty-three, was admitted to the Difpenfary on the 13th of May, 1778, being the fixth day of his disease. This poor man had lain in the fame bed with his wife, who laboured, for feveral weeks, under a deep gangrene of the hip, and who was attended by Mr Anderfon, Surgeon to the charity. We were both of opinion, that he contracted the difeafe from his wife, as he always removed the dreffings, which were very putrid. When I visited him, his pulse beat 108 strokes in a minute: he had laboured under a diarrhoea with offenfive ftools for three days, and being destitute of every necessary, was reduced to the greatest pitch of weakness. A dofe of rhubarb was directed, and an anodyne draught at bed-time; he was freely fupplied with wine, and ordered to take the decoction of bark in as large dofes as his ftomach would bear. For the four following days little alteration could be perceived; and having a total averfion to medicine, he had only

only used a pint of the decoction from the time I first visited him. On the 11th day of the difease he was comatose, his tongue black, and a red rash was observed upon his breast; he was delirious between whiles, and had frequent *fubfultus tendinum*. At night his temples were bedewed with a clammy sweat; he could not swallow; and expired early on the following morning.

IV. Ann Teafe, aged fifty, was admitted to the Difpenfary on the 16th of September, 1778. Her fever was of five days flanding, and was ufhered in with a fevere fhivering. When I vifited her, fhe complained of a violent head-ach; her fkin was hot; her pulfe feeble, 112 pulfations; and fhe had a frequent tickling cough. She was very faint in an erect posture; and I was informed. that, previous to her prefent complaints, fhe had laboured under a profuse uterine hæmorrhage. The decoction of the bark was ordered with the free use of wine; and as fhe was coftive, a little rhubarb. On the following day her ftrength was more proftrated, and her countenance was wild and ghastly. On the 8th day of her disease, her pulfe

pulfe was funk, and the infide of her thighs were livid; fhe was incapable of fwallowing, and died at ten o'clock at night. On the following morning I examined her body: the neck, hips, and thighs were livid; and the fmell of the corpfe was offenfive.— From the time I vifited this patient, fhe only took a pint and a half of the decoction of the bark.

V. Mary Whiteoak, aged twenty-two, in the laft month of her pregnancy attended her hufband, labouring under a putrid fever, who recovered by the care and attention of Dr Pemberton, one of my ingenious colleagues: fhe was feized with the fever on the 31ft of December, 1778, which brought on labour, and fhe was delivered on the 4th of January following. On the 9th, being the 10th day of her difease, she was admitted to the Difpenfary. For fome days past she had been afflicted with fevere pains in her belly, a putrid diarrhoea, and other fymptoms of the puerperal fever, together with a profuse discharge of the Lochia. Her pulse was exceedingly quick, and feeble; her countenance wild and ghaftly; her temples

temples were bedewed with a clammy fweat; and her breaft and arms thickly covered with broad livid petechie. Although every fymptom denoted a fpeedy diffolution, in order to appeafe the pains and tenfion of the belly, and to moderate the diarrhoea, a draught with pulv. e bolo cum opio, was prefcribed, fomentations and the volatile liniment were ordered to be applied to the abdomen; and the decoction of the bark was directed to be given frequently, with a few drops of tinct. thebaic. in cafe of its running off by ftool. The draught gave her a little refpite from her pain; fhe was incapable of taking any other medicine, and died on the following morning at ten o'clock.

VI. Ann Scorfield, aged nine, was feized on the 18th of February with a fhivering fit, fucceeded by ficknefs at ftomach, and violent head-ach: fhe had fome mitigation of her complaints in the morning, but I was informed that fhe had always been delirious at night. On the 23d of February, being the 6th day of her difeafe, fhe was admitted to the Difpenfary. She was exceedingly hot and feverifh, and the naufea

nausea continued: antimonials were directed, and the decoction of the bark was prefcribed on the following morning; but fhe could not be prevailed upon to take the medicine. On the 9th day of the difease her pulfe was much diminished in quickness, was ftrong and pretty full; her eyes however were dull, her teeth furred, and fhe had a low delirium. Three grains of the pulv. antimonial. were prefcribed, which vomited her twice, and gave her fome relief. For the three following days fhe continued much in the former state, only her pulse began to fink, notwithstanding the use of wine. She was frequently tried with the bark, but could never be prevailed to take it. On the 14th day fhe was comatofe, her teeth and tongue were black, and fome aphthous ulcerations were observed on the fauces and tonfils. From this time fhe got nothing over but what was injected into her throat with a fyringe: the aphthous ulcerations foon fpread over her throat, a putrid diarrhoea came on, and she died on the morning of the 18th day of the difeafe.

02


The

The patient difmiffed for being irregular was Elizabeth Dickman, aged fifty-three, of a delicate conftitution. She had enjoyed a bad state of health for eight months, and was feized with a fhivering fit, fucceeded by the usual fymptoms of fever, on the fifth of August, 1778. On the 5th day of the difease she was admitted to the Dispenfary. She complained of great proftration of strength, head-ach, and nausea. Her pulse was feeble, beat 100 ftrokes in a minute, and fhe had been coffive from the beginning; a faline julep with a little rhubarb was prefcribed. On the 6th day the bark was ordered in infusion, which fhe continued, but in trifling dofes, till the On the 12th day, her lips began to IIth. strike out, her pulse was 112, and she had a cough. Being tired of taking medicine, fhe was difmiffed at her own defire; and in a few days more I was informed of her death.

Having given a detail of the event of the cafe of every patient, labouring under continued fevers, who came under my care at the Difpenfary, I have only to add, that, if

if I have been particularly fuccefsful, I do not impute it to any fuperior abilities, but to the care and attention with which I marked down every fymptom, which occurred in the courfe of each fever. By this method the proper opportunities of exhibiting the bark may be afcertained: for I am of opinion, if it be given indifcriminately at every period of continued fevers, without regard to fymptoms, fuch a procedure will not only terminate in the difgrace of the medicine, but, it is to be feared, in the deftruction of the patient.

But let the directions, which have been given in this treatife, be timely and properly applied, I am confident that *Fevers* will feldomer terminate unfortunately than any other difeafe of confequence, to which the human frame is liable.



PART II. OBSERVATIONS ONTHE

SCARLET FEVER

ATTENDED WITH

ULCERATED SORE-THROAT,

As it appeared at Newcastle

IN THE YEAR 1778.

Est tamen præter SYDENHAMI Scarlatinam alia, quæ natura sua etiam vera maligna dici queat, variis in Europæ plagis observata. DE HAEN.

O B S E N Y A T F O N

PART II, OBSERVATIONS ONTHE SCARLET FEVER ATTENDED WITH ULCERATED SORE-THROAT, &c.

INTRODUCTION.

THE fummer of this year was uncommonly dry and fultry, and the autumn rainy, but in other refpects temperate. In November and December, the wind was generally from the fouth weft, and neither froft nor fnow appeared.

On the 31ft of December, at night, there was a very remarkable ftorm of wind and rain from north weft, which threw down many chimnies and unroofed feveral houfes. The wind fuddenly fhifted to the eaft; and on the firft of January, 1779, fome fnow fell,

fell, and the frost was intense. This state of the weather, however, only continued for a few days, and the remainder of the month was unufually temperate.

The air, in the first week of February, was mild, though rather moist. From this to the end of the month, the weather was ferene, the sky clear, and the winds fouth westerly. The fields looked verdant, and trees and shrubs began to shoot out their leaves in luxuriance.

In the first week of March, the nights were frosty; but in the day-time, the weather was warm, and frequently fultry. On the 17th and 18th days, fome rain fell. The rest of the month was exceedingly pleasant, the winds westerly, the weather warm and dry; and the same temperature prevailed during the month of April.

Such was the conftitution of the air, in part of the years, 1778 and 1779, and fo mild a winter and fpring, never happened in this country, in the memory of the oldest perfon.

A

A particular kind of Scarlet Fever appeared at *Newcaftle*, in the beginning of June, 1778, and foon after extended itfelf to many towns and villages in the neighbourhood; both in the counties of Durham and Northumberland. It was moft frequent in August, September and October; and was upon the decline after December *, a few inflances of the difease, however, occurred till August, 1779.

The difeafe was peculiar to children, and young perfons; feveral adults, however, exposed to the contagion did not escape. The diftemper was not prevalent in genteel families, but raged with great mortality amongst the lower orders of people. The fmall pox was also frequent at the fame time; and fome cases of the inflammatory fore-throat, and eryfipelas occurred. The measured

* The obfervations on this epidemic were drawn up, from the materials in my poffeffion, in January, 1779, but before they were fent to the prefs, it was judged neceffary to infert every cafe, which occurred at the Difpenfary during the winter and following fummer. The diffemper was prevalent in fome villages in the neighbourhood of Newcaftle in the fummer, and autumn of 1779, and, as far as I had an opportunity of obferving did not differ materially from that of the former year.

measles appeared in January, 1779, and fucceeded this difease as an epidemic.

From the following table, formed from the number of patients admitted to the Newcaftle Difpenfary, under the care of all the Phyficians, it appears, that children under ten years of age were moft liable to the difeafe; that under twenty years of age, the number of males and females was almoft equal; but that above this period, the number of females greatly exceeded that of males, a circumftance which may eafily be accounted for, when it is confidered, that the former were more expofed to contagion, from being employed in attending the fick.

well row was allo frequent at the

TABLE.

T

A B L E.

Ages.	Males.	Females.	Total.	Months.
Under 1 year	6	I	7	1778.
From I to Io	44	47	91	June 14
IO tO 20	12	13	25	July 6
20 to 30	4	14	18	August 18
30 to 40	4	2	2	September 33
40 to 50		3	3	October 34
	1 2 2	1.1.1	100	November 12
100120101 (32			1. Alle	December 15
mul Sha wa	polog	23-231	page	I 779.
An Indiana al Indiana	TAN	1 3 3 3	19 21	January 2
Contraction in the			181.5	February 1
a onici al	- 1102	1.310	1. 1.1	March 5
tels aid front	1 ori	ipor a	EE ,	April 1
A DECEMBER OF THE	Linna	Sugar	1 20	June 4
a for to be	1		1	August 1
i eterito to it	11.46	5225	- 20 3	
La males cel us	66	80	146	146

In treating of this epidemic, the following method shall be observed : I. The leading fymptoms of the difease shall be briefly defcribed, and its caufe inveftigated. 2. It fhall be compared with the Scarlet Fever of Authors, and with the Angina Maligna. 3. The method of cure shall be proposed. 4. Several cafes shall be fubjoined; and a particular account given of the fuccefs of the practice recommended.

SECT.

SECT. I.

DESCRIPTION OF THE SCARLET FEVER ATTENDED WITH ULCERATED SORE-THROAT.

No epidemic, the fmall pox excepted, was ever obferved to vary fo much, in different patients expofed to the fame contagion, as the Scarlet Fever attended with Ulcerated Sore-Throat. In fome it was fo mild, as to require little aid from medicine; nay, many recovered by the unaffifted efforts of nature; whilft in others it was fo malignant, as to yield to no plan of treatment. In a fhort compafs, it would be difficult to comprehend every circumftance of the difeafe. I fhall therefore only point out the leading fymptoms, leaving the irregular appearances to be accounted for in the relation of particular hiftories.

The difeafe, in general, began with ficknefs, laffitude, chilnefs, or fhivering. The patient foon complained of head-ach, and pain and forenefs of the throat. The fkin became

became hot, the pulfe very quick, often full and firm; but fometimes it was fmall and feeble, though generally hard. At night the fever ran high, and the patients were reftlefs, and often delirious.

Soon after the attack, the tonfils, velum pendulum palati, and uvula appeared inflamed. The fwelling and rednefs in thefe parts increafed; white fpecks and floughs were foon difcovered, which afterwards became fo many ulcers. Deglutition was painful, and frequently exceedingly difficult, and refpiration quick, and often laborious. The breath was hot, though not offenfive. The tongue was foon covered with a white furr, refembling cream; the mouth and fauces were loaded with viscid mucus, and together with the tumefaction of the throat, occafioned, even early in the difeafe, rattling breathing. Such was the ufual progrefs of the difeafe, during the first three days; but in many cafes thefe fymptoms were ushered in with vomiting, purging, and delirium.

When the difeafe began with great feverity, the fcarlet efflorefcence was often obferved

ferved on the very first day; but, in general, it did not make its appearance until the fecond or third day, and fometimes not until the fourth. The eruption confisted of innumerable little pimples running together, and tinging the skin of a dull red colour. The redness was first perceivable on the face, neck, and breast, and was often universally diffused over the whole body, which appeared in some degree tumified. In others the eruption was scattered here and there in blotches, but the thighs, legs, and arms were, in general, covered with it; and the hands and fingers were often ocdematous, and painful when preffed.

The duration of the efflorefcence was uncertain; it however, in general, turned brown in three or four days; the fkin became rough, and peeled off in branny fcales, and very frequently in large, thick, and jagged pieces. In one patient, the defquamation was fo complete, that the nails caft off; and in many the cuticle kept peeling off after the 30th day of the difeafe, accounting from the febrile attack.

the officer of the state of the to

The

The efflorefence feldom afforded any relief. When the difeafe was malignant, the floughs increafed; the maxillary and parotid glands fwelled; the eyes became dull and heavy; the face and neck often bloated and œdematous; and the patient either laboured under inquietude, delirium, or coma.

In the milder cafes, after the skin began to peel off, the fever fubfided, the ulcerations healed, and the patients were fpeedily reftored to health. Several, however, who even had the difease in a mild manner, fell into anafarcous fwellings, and the true hydrops pulmonis, or dropfy of the cellular fubftance of the lungs. Some, after fhewing figns of recovery, kept drooping, and though free from fever in the day-time, paffed hot and restless nights. In fuch cases, the countenance looked pale, the face puffy, and the maxillary, or lymphatic glands of the neck continued fwollen. Pale thin matter ran from the nofe and ears; and at last fuppurations took place in the Eustachian tube, which deftroyed the tympanum; and fome patients loft the auditory bones.

P

When

When the fick applied late for affiftance, the inflammation communicated to the *trachea* and lungs, occafioning hoarfenefs, inceffant cough, wheezing, and rattling refpiration. A child was admitted to the Difpenfary in this fituation, even fo late as the 14th day of the difeafe; and I faw feveral other miferable objects, who had furvived to as late a period, with ulcerations which had perforated the *velum pendulum*, and excoriations of the mouth, lips, and parts near the *anus*.

The length of the difeafe was uncertain: there was feldom any fenfible crifis. Some foon recovered. Others had no favourable figns till the 12th or 16th day. Five only that I attended died before the 8th; four on the 9th; and in all the other cafes that proved fatal, the patients protracted their miferable existence to the 13th, 15th, 16th, 17th, and fometimes to the 19th day of the difease, even when it was not fucceeded by dropfical fwellings. Soon after death, the bodies of all those whom I examined became of a livid, or violet hue; and putrid gore fometimes iffued from the mouth and During noftrils.

During the prevalence of this epidemic, fome patients had an eryfipelatous inflammation of the throat, without ulceration; others had ulcerations of the tonfils, without any rafh; and fome had the fcarlet eruption and fever, without any affection of the throat. In common fevers, feveral patients had a mealy defquamation of the cuticle, without any eruption. Ulcerations of the tonfils were also observed in a few cafes of the finall pox, and meafles. And fome inftances of the erysipelas, and angina maxillaris, or mumps occurred.

From the above defcription it appears, that the Scarlet Fever and Sore-Throat has a great analogy to the angina maligna: the diffinction, indeed, betwixt them, in many inftances, cannot be well afcertained, and therefore they may, with propriety, be accounted of the fame genus.

From the materials in my poffession I have been at much pains to afcertain the different states of this epidemic. Of thirtyfix patients, whom I attended in private practice, twenty-fix had the Scarlet Fever accom-P 2 panied

panied with mild ulcerations of the throat; in one it was fucceeded by dropfy; and nine had the difease attended with every diftinguishing symptom of the angina maligna; yet in all thefe cafes the fources of contagion were apparently the fame. Of ninetyfive patients who came under my care at' the Difpenfary; forty-nine had the Scarlet Fever with a mild Ulcerated Sore-Throat: in twenty-two, the difease was attended with confequent dropfy; and in twentyfour it was accompanied with malignant angina. The proportion of those, therefore, who had the difease in the form of angina maligna, was as one to four, in all the patients who came under my care. But when it is confidered, that great numbers had the diftemper in fuch a mild manner as to require no medical affiftance, and that application, even in private practice, as well as at the Difpenfary, was only made for the advice of a phyfician, when the patients were feverely attacked, perhaps the malignant cafes ought not to be effimated higher than as one to twenty, in all who took the difeafe.

But, in most patients, our epidemic differed from the angina maligna, or Putrid Sore Throat in the following particulars. In the beginning it was accompanied with stronger action of the veffels; and the ulcerations were of a milder nature. The patient feldom in the beginning complained of debility, or faintnefs; the efflorefence was commonly more plentiful, and the defquamation of the cuticle more complete.

In the angina maligna, as defcribed by authors, the patients most commonly die on the 3d or 4th day, and when the difease is fevere few have strength enough to live over the 7th; whereas in the Scarlet Fever, even attended with gangrenous ulcers in the throat, they generally survived to a much latter period. But above all, this epidemic had a great tendency to terminate in drops, a difease which no author mentions as being the consequence of the angina maligna.

The Scarlet Fever although it begins, like the measles, with fickness and vomit-

ing,

ing, yet it may eafily be diffinguished from the latter difease by attention to the following circumftances. The meafles, from the beginning of the eruptive fever, are attended with hoarfenefs, frequent, dry, cough, fome inflammation and heat of the eyes, a defluxion of tears, fneezing and running from the noftrils; whereas catarrhal fymptoms never happen till late in the Scarlet Fever. The eruption is likewife different; in the Scarlet Fever, it is redder, lefs uniform, and more equally diffufed over the cuticle, than in the meafles. Befides the former is almost always attended with a Sore-Throat, a fymptom which but rarely occurs in the latter.

The Scarlet Fever, like the fmall pox and meafles, can only arife from fpecific contagion; but how it was introduced into the town of Newcastle, is a circumstance which cannot be determined. This much, however, was certain, that few or none took the distemper, who were not exposed to the *effluvia* of the fick, and that when it made its appearance in any family, all

all the children were generally infected, and even old perfons did not always efcape. It is therefore reafonable to confider fpecific contagion, introduced into the fyftem, chiefly by infpiring the breath and *effluvia* of the infected perfons, as the only occafional caufe of the difeafe. But to enquire into its immediate caufe, and to attempt to explain in what manner the infectious *effluvia* produce the various fymptoms, would only lead to a labyrinth of conjecture and uncertainty.

It is evident, however, from the account given of the difease, that the contagion was in a peculiar manner determined to the throat, and very foon, in general, occafioned a putrefcent state of the fluids, as well as of the fauces, and neighbouring parts. For although fuch fymptoms have not been found to accompany every fpecies of Scarlet Fever, and although many instances happened in our epidemic, of the difease being mild, yet this diversity may be owing to the difference of the virulence of the contagion, the quantity received, the variety of conflitution, and to the operation of P 4

of other remote causes. Such circumstances occasion varieties in the small pox, measles, and other contagious difeases; and even the *plague* has been found to be attended with various degrees of malignity, in different feasons, fituations, and constitutions.

The remote and external caufes, which had the most obvious influence in rendering the epidemic malignant, may be reduced to the following, viz. The heat and moisture of the air, and the *effluvia* arising from many perfons crowded in one house, and frequently in one room.

It was obferved, in the beginning of this effay, that the fummer was remarkably hot and dry, the autumn rainy and moift, and the winter uncommonly temperate. Obfervations in all ages and countries have proved, that fuch a ftate of the atmosphere is a powerful promoter of putrefaction, and productive of malignant difeases. And in small houses, where there is great want of free air, where the families of the poor are much crowded, and where little regard is paid to cleanlines, the *effuvia* arising from the persection of the poor are much

COMPARATIVE VIEW, &c. 217

fpiration and breath of a number of perfons, have frequently become fo virulent, as to generate the most infectious fevers. Many instances of this kind have happened in jails, hospitals, and other confined places.

The concurrence, therefore, of fuch powerful caufes, with the contagion of the Scarlet Fever, will account for the malignity, and frequency of the epidemic amongst the poor.

In order to fhew the various forms which the Scarlet Fever has affumed in former periods, and in different places, I fhall prefent the reader with a fhort comparative view of the difeafe, as it has been obferved by fome of the most approved authors.

SECT. II.

COMPARATIVE VIEW OF THE ABOVE EPI-DEMIC WITH THE SCARLET FEVER OF AUTHORS, AND THE ANGINA MA-LIGNA.

THE Scarlet Fever is not to be found in the works of Hippocrates; neither are the exanthemata febrilia defcribed by any of the

218 COMPARATIVE VIEW OF

the ancients as diffinct fpecies of fevers, but only as accidental fymptoms. We meet, therefore, with no accurate account of this difeafe till the feventeenth century; and its malignity in the prefent age renders it an object of the most ferious attention to the faculty.

The great Sydenham, poffeffed of every talent to conftitute an accurate observer, gives the following account of the Scarlet Fever*. It may happen at any time of the year, but generally makes its appearance at the close of fummer; when it feizes whole families, but especially children. In the beginning it attacks with chilnefs, and fhivering, but without great ficknefs; afterwards the whole fkin is covered with red fpots, which are larger and redder, but not fo uniform as those which constitute the measles. These spots continue for two or three days, and after the cuticle has peeled off, there remains branny fcales difperfed, over the body, which fall off, and come on again, for two or three times in fucceffion.

The

* Sydenham, Oper. Sect. 6. Chap. 2:

THE SCARLET FEVER, &c. 219

The treatment which he advifes is very fimple. He refrained from bleeding and the use of clysters in the beginning; and judged it fufficient for the patient to abstain from animal food, and all kinds of fpirituous liquors, to keep his room and not be always in bed; and, after the defquamation, to take a gentle purgative. By this method, he adds, that this difeafe (in name only) is eafily cured without trouble or danger. He observes, however, that in children, and young perfons, convultions, or coma, fometimes happen about the eruption, which require a ftrong blifter to the neck, and a paregoric every night during the illnefs.

Profper Martianus gives an account of a Scarlet Fever which was frequent at Rome above a century and a half ago, called by the common people *Roffilia*. The difeafe was equally mild as that defcribed by Sydenham, for the author adds, "At expe-" rientia docet nullum fere ex Roffalia in-" terire, et nifi miraculo quodam, et ob er-" rata maxima, quæ aut ægri committant, " aut

" aut medici; potifiimum vero fanguinem " mittentes *.

Several other writers, both in England and on the Continent, have likewife defcribed the Scarlet Fever, in this mild ftate, without any affection of the throat.

The Scarlet Fever was epidemic in London during the fummer 1689, the very year that Sydenham died. The celebrated Morton, in his *Pyretologia*, gives us an account of this difeafe, which, however, he only confiders to differ from the meafles in the mode of the eruption †. He comprehends both difeafes in the fame defcription; and although he feems to be fully acquainted with the fymptoms that diftinguifh them ‡, yet he fays that Leucophlegmatia

* Comment. in Epid. Hippoc. lib 2. Sect. 3.

† "Hunc morbum (utut univerfali medicorum confenfu " titulo peculiari donetur) prorfus eundem effe cum mor-" billis cenfeo, et folo efflorefcentiæ modo ab illis diftare." *Pyretslog.* Par. 2. Ed. 1694. p. 69.

‡ In morbillis, "Interstitiis etiam interpunsta est hæc "efflorescentia, maccularum similibus, incerta admodum "magnitudine & sigurâ oblongâ scilicet quadratâ multangulâ præditis, indeque ab efflorescentia Febrem Scarlatinam comitante discernitur, ubi tota cuticula continuatâ "quâdam rubedine, quasi vino rubro persusa tingitur." *Ibid.* p. 39.

matia and Afcites follow both difeafes indiferiminately: these affections however, it may be affirmed, are more peculiarly confequent on the Scarlet Fever.

When he comes to give examples of the Scarlet Fever, he relates five cafes, in which the difeafe was accompanied with direful pestilential fymptoms; fuch as remarkable fwellings in the parotid glands, occafioning difficulty of breathing, running of corrofive matter from the nofe, ears, and fauces. In one patient he mentions a painful tumor being formed in the left arm pit, which ulcerated, and discharged matter for feveral days. He then proceeds to take particular notice of the affection of the throat ; fuch as fwelling of the tonfils, uvula, fauces, and ulcerations of the glands of the nofe, fauces, &c. The malignity which accompanied this Scarlet Fever is fo ftrongly depicted, after the cafe of a lady aged about feventy, that I shall not attempt a translation, but give the whole in the author's words. " Verum Domina " Barnardiston, cum ad plures dies male fe " habuiffet, et omnem remediorum usum " neglexiffet, tandem post fex vel septem dies " elapfos,

" elapfos, carcinomate paulo fupra pubem " corripiebatur, quod spatio unius vel al-" terius diei præ virulentia veneni per par-" tem affectam excreti gangræna tentabatur. " Alexipharmacis autem & epifpasticis dili-" genter adhibitis, & auxiliis chirurgicis pe-" rite applicatis, præter spem adstantium ab " hac peste, licet difficulter admodum evasit, " atque postea ad tres annos superfuit. A " peste (inquam) evasit, quoniam venenum " morbi prædicti, pestilentialis fermenti ma-" lignitatem adæquabat; & fi quando vene-" num istiusmodi morbillosum crisi perfecta " per cuticulam propelli haud poteft, tan-" quam venenum pestilentiale glandulas. " sponte petit narium, faucium, inguinum "& c. easque inflammat & exulcerat, nec " non carcinomata, bubones & parotidas ex-" citat. Quantum tonfillas, uvulam, fauces, " nares, & quamdiu intumuisse vidi! quam " turgida nonnunquam labia! & quam for-" dida scabie obducta & exulcerata ab ea-" dem causa animadverti! ut nuperrime fi-" liolo Domini Blaney accidit, qui post ef-" florescentiam peractam febre, comate, & " prædicto symptomate diu affligebatur*."

The

Ibid. p. 86, 87.

The author recommends the fame method of cure in the Scarlet Fever, as in the Measles. In the beginning, when the difeafe is malignant, he cautions against every evacuation, which reduces the ftrength; and particularly against bleeding, unless fome uncommon fymptom require its use. In three cafes, indeed, on the 4th or 5th day . of the efflorescence, where the vibration of the arteries was ftrong; and where the lives. of the patients were in immediate danger, from difficult deglutition, occafioned by fwelling and inflammation of the parotid glands, he advifes bleeding, but with a fparing hand*. The chief medicines in which he places any dependance, are blifters, alexipharmacs, fuch as contrayerva and fnakeroot, and the Peruvian bark in liberal dofes, when the fever remitted. Neither does this author feem to have neglected internal applications to the Throat; for in the fecond hiftory, he prefcribed a gargle of Aq. Plantag. & Mel. Rofac. to be injected with a fyringe into the fauces of a child, who laboured under a Scarlet Feyer.

* Ibid. p. 85.

The

The learned De Haen, late celebrated Profetfor of Medicine in the university of Vienna, in his Treatife intitled Thefes filtentes febrium divisiones, obferves, that, befides the mild Scarlet Fever of Sydenham, there is another species of a malignant nature, which has appeared in various parts of Europe. After mentioning that Morton faw this kind in England; Chrift. Joan. Langius in Saxony; and Nerucci in Italy; he gives an account of one which came under his perfonal obfervation at the Hague, in 1748 and 1749, and which carried off a great number of children, many young perfons, and adults[†]. The difeafe began with fore throat, and was attended with ulcerations of the fauces and cheeks, caries of the jaw bones; and fometimes with inflammation and induration of the parotids. The Scarlet Fever becoming epidemic at Vienna

* Ibid. Hiftoria II. p. 85.

† Anno autem 1748 & 1749, pessima Scarlatina Hagæ Batavorum fuit, cum valida angina inchoans, plurimosque infantes, tum & bene multos juvenes, atque adultos occidens; imo fauces, carnesque buccarum, in ulcera maligna, ossa maxillarum in cariem pessimam convertens, similiaque etiam producens in cruribus. Nonnunquam parotis, non juvans, fed indurescens, aderat. *Thef. Sist.* p. 25, 26.

Vienna in the winter of 1771, afforded the fame author a large field for obfervation; and he relates three cafes very minutely, in which the difeafe was malignant.

As this author, next to Morton, afforded me the moft ufeful hints of treating the Scarlet Fever and Sore-Throat, I fhall prefent the reader with the moft particular circumftances mentioned in these cases, as the whole detail is too prolix for quotation.

I. A Boy, five years old, after complaining for eight days of pain, rednefs and fwelling of the left ear, pain in his feet and belly, on the 14th of February 1771, was feized with fever, and in the fame evening the fcarlet rash made its appearance. On the 3d day after the eruption, deglutition was impeded, and his eyes and face were red. On the 5th day his hands were painful and fwelled; and the joints of his fingers tumefied and red. The efflorescence was of a more intense colour on the fuperior parts of his body, and he got fleep neither day nor night. On the 6th day the rednefs of his hands abated; the pain of the fauces, however.

however, continued; his flefh was hot, his noftrils ftopt up, and his voice fcarcely intelligible.

From this time to the 16th day he had a fevere exacerbation of fever every other day, accompanied with quick refpiration, nocturnal cough, watching, and delirium. On the the 19th, the paroxyfm being violent, he was bled, and blifters were applied to the legs. On the 21ft day, one ounce of the extract of bark was ordered in a mixture fweetened to the tafte; and he took this quantity for many days fucceffively. On the following day three large puftules were obferved on the internal part of the right cheek; on the 25th they difappeared, and he was foon reftored to health.

A fcrophulous tumor of the neck, which first appeared in this difease still remained; and the cuticle began to peel off from the foles of his feet on the 24th day of March. His younger brother and fister were likewise feized with the Scarlet Fever, which was mild and free from malignity *.

II. The

* Vide Rat. Medendi Continuat. Tom. p. 44, &c.

II. THE FATHER of these children, aged forty-three, was taken ill on the 25th of February, 1771. The first fymptom was a foreness of the throat; he passed the night without rest; and early on the morning of the 2d day his body itched, and was universally covered with the scarlet rash: the *plagæ* or blotches were broad, equal, and flightly elevated; his thirst was great, and the *angina* increased. On the morning of the 3d, a laxative with *fal. fedlicens*. was preforibed, which vomited and purged feverely. An opiate was ordered at night.

4th day. He flept from five to feven o'clock in the morning. The Scarlet efflorefcence now occupied the inferior and fuperior parts of his body. A grain and a half of opium was given, at two dofes, in the evening.

6th day. He flept fpontaneoufly in the night, and his fkin was moift with a very fetid fweat, which relieved him greatly. His feet and hands began to fwell. On the following morning he took a drachm of rhubarb.

) 2

On

On the 8th day, the tumified fkin of his hands began to wrinkle; his urine was turbid and of a dark colour: he had lefs alacrity and vigour than on the former days; and the fwelling of his feet continued. The malignity of the difeafe being manifeft, and the dropfical tumors having proved fatal in feveral cafes, recourfe was had to the bark. He therefore took half an ounce, in powder, daily for the fpace of 21 days; and two fcruples of rhubarb every 4th day.

The fwelling of the feet continued without abatement till the 14th day of his difeafe; and almost totally disappeared on the 20th. The skin peeled off from his hands and belly, sometimes in branny scales, sometimes in large shreds for 14 days; and the whole desquamation was not completed till the 40th day of the discasse and later. At last, however, he was restored to perfect health *.

III. THE CHAMBER-MAID of the fame family, aged twenty-three years, (who had paffed

* Ibid. p. 48, 49.

paffed through the meafles and fmall pox in her infancy) fubject to hæmorrhages from the nofe, and to angina, but in other respect healthy, was feized with fever on the 24th of February, and on the fame evening with the fcarlet rafh and fore-throat. On the morning of the 2d day fhe took a laxative; drank plentifully of antiphlogistic drinks; and gargled with the fame. The fever and efflorescence, however, encreased, on which account venefection was ordered. On the 4th day fhe was twice bled;-the catamenia appeared at the ufual period. In the evening the tonfils were very red, and fo much fwelled as to touch each other; her pulfe was very quick and compreffed ; and fhe flept almost none in the night.

On the 5th day fhe vomited much. Her pulfe was fometimes very quick, fometimes free, fometimes obfcure; and fhe had great pain in her throat, thirft and laffitude; a gargle was injected into the *fauces*, and fhe took a laxative which procured three fmall ftools. On the 6th day the fwelling of the throat was lefs, but the pain and vomiting were the fame. She had laboured under Q 3 a fup-

a fuppreffion of urine for 24 hours; the catheter was introduced, and a pound of turbid urine drawn off. Another pound and a half was drawn off in the evening. At night her pulfe was very quick, and her refpiration difficult. An opiate was ordered; but fhe fcarcely flept an hour.

On the 7th day her pulfe was very quick, compreffed, but equal: refpiration more difficult. The fwelling of the *fauces* was indeed lefs, but the pain more fevere. Fourteen ounces of blood were taken, which was very fizy, but occafioned fainting. Her eyes became painful; at night fhe could not open her mouth, and was at times delirious. An acrid cataplafin was applied round the throat, and fhe flept well with an opiate.

On the 8th day her pulfe was lefs frequent, freer, and fhe breathed eafier. In the afternoon fhe voided her urine fpontaneoufly, which became quickly fetid; fhe fwallowed with eafe; her refpiration was frequently difficult, but as it was inftantly relieved by gargles, it feemed to depend upon glutinous flime lodged in the *fauces*.

On

On the 9th day fhe could open her mouth. On inspection, the fauces still appeared much fwelled, though lefs than formerly, the right fide was covered with purulent matter, and the whole looked white. She had fubfultus tendinum. Her pulse was very quick, but free and equal, fhe breathed with anxiety; but her eyes looked better; fhe had fome appetite, and little thirst. Her urine was turbid and ftill fetid; --- the gargle when injected brought away great quantities of viscid flime and purulent matter. Thefe appearances continuing, and the author being alarmed left the difease should terminate in gangrene and death, he refolved to prefcribe the bark. Her drink was tamarind whey, acidulated with spirit of vitriol in fuch quantities as the fauces would bear.

On the 10th day, her pulfe continued very frequent, and her refpiration quick and fonorous; and fhe had a pain in the right fide of the thorax. The following preparation of the bark was prefcribed; and fhe confumed the whole quantity in the Q_4 fpace

fpace of 24 hours, till the 31st day of the disease*.

On the 13th day, her pulfe was ftrong, equal and moderately quick; her refpiration good, but painful when fhe coughed. The appearance of the fauces was natural. On the 14th day the celerity of her pulfe and refpiration was inconftant. She had a flight pain in her breaft; and her fauces fuppurated externally. On the 18th day every thing appeared favourable. From the 18th day of the difeafe till the 37th, fhe had more or less complaints of lassitude; as alfo pains fometimes in her right and fometimes in her left arm, and fometimes of the breaft. From the 16th day till 'the 40th, there was a perpetual difquamation of the cuticle, either in branny or mealy fcales, or in large fhreds. But perfect and conftant health fucceeded this violent difeafe t.

From these cases it appears, that, in the first stage of the Scarlet Fever, our author trusts

* R. Cort. Peruvian. pulv. unc. iii. Coque bihorio pura Aqua, libræ tres colatæ d. u. Ad hujus uncias iv. folius Syr. Rub. Idei unc. iii. adjice oportuit.

+ Ibidem. p. 49, &c.

trufts to bleeding, cooling purgatives, and the peruvian bark; and he adds, if a large and liberal ufe of this laft remedy ought to be employed for a long time in any diftemper, it fhould be in the Scarlet Fever.

In the dropfical, or leucophlegmatic flate of the difeafe, which is fo frequently dangerous from the ferum falling upon the different vifcera, but more particularly on the lungs, he recommends diuretics, and purgatives of the antiphlogiftic kind, intermixed with the bark.

PLENCIZ, an eminent phyfician at Vienna, publifhed, a treatife on the Scarlet Fever, in the year 1762. According to this author's account, the difeafe begins with laffitude, lofs of ftrength fucceeded by heat, fhivering and fever. About the fame time, particularly in the malignant fpecies, the patient is attacked with intenfe pain in the head, delirium, inclination to fleep, naufea and vomiting. Deglutition becomes difficult. The patient complains of reftlefsnefs, anxiety, ftraitnefs about the *precordia*, and refpiration is fmall, quick, and laborious.

About

About the 2d and 3d day, and fometimes later, a red unequal eruption appears, at first in distinct spots, but afterwards running together, the whole body is covered with an uniform red colour. The eruption is first observable on the face, neck, *fauces*, and breast, and afterwards on the back, *abdomen*, and other parts. This efflorescence is at first of a red cinnabar colour; but about the end of the 3d, or beginning of the 4th day, it becomes paler, and by degrees the redness totally disappears. At the end of the disease, the sport in long, broad, and thick scales, in proportion to the redness which had formerly prevailed.

All the parts about the *fauces* were particularly affected in this difeafe; the palate, tonfils, *uvula*, tongue, *larynx*, and *pharynx*, became red, and fwelled fo much, as not only to impede deglutition, but to endanger fuffocation.

About the 6th or 7th day from the commencement of the eruption, in fome inftances, he obferved numerous puftules on the hands and feet, refembling white miliary

of the parotuda a

liary eruptions; but, upon examination, they were perfectly different; and upon being cut, were found to confift of an elevation of the *epidermis*, and to contain nothing but air.

About the 14th or 15th day from the termination of the fever, and fometimes later, the patients frequently became peevifh, weak, and languid. The face, hands, feet, belly, forotum, and the whole body, became inflated with leucophlegmatic fwellings. The urine was voided in finall quantities, of a bloody appearance, refembling the washings of flesh. This state of the difease, we are told, chiefly fucceeded the worft fpecies of Scarlet Fever; but feveral instances occurred even after the mildest species. It arrived, in general, at a greater height in children than in adults; was more confiderable in winter than in fummer; and those patients who went foon into the open air, were more feverely attacked than those who kept longer confined. More patients are represented to have died in this stage, than in the early period of the difeafe.

Thefe are the ufual fymptoms of the difeafe, but a variety of others occur, which may be reckoned anomalous; fuch as hæmorrhages from the nofe, bloody faliva, fneezing, fwelling of the parotids and glands of the neck, and now and then abfceffes in the *fauces*, ears, breafts and other parts of the body.

In the treatment of the milder fpecies of the Scarlet Fever, the author informs us, that little more is neceffary than a due attention to regimen. But in the malignant form, he recommends bleeding freely, efpecially in the feet, blifters to the neck, and lower extremities; emollient clyfters, and the plentiful ufe of diluting drinks. After the inflammatory flate of the difeafe is over, he advifes the peruvian bark, as a principal remedy. But as it cannot be taken in fufficient quantities in powder, from the fwelling of the *fauces*, he orders it in *extract*, and the decoction to be given in clyfters.

For the cure of the dropfical fwellings, he recommends infufions of juniper berries, and other diuretics; but in obstinate cafes he

he trufts chiefly to the following pills*: one or two of which, are given every two or three hours, according to the age or ftrength of the patient; and if they do not procure three or four ftools every day, the dofe is either ordered to be increafed, or fome other purgative, fuch as *diagridium*, or the *pil. cochiæ*, is added. By this means a falivation will be prevented. But they must not be employed when the feverish fymptoms run high †.

SAUVAGES defcribes a difeafe, under the title of *Scarlatina Anginofa* prevalent at *Montpelier*, in the year 1765, which, in my opinion, has a nearer affinity to our epidemic, than any fpecies of Scarlet Fever, mentioned by any other author. "The dif-"eafe prevailed amongft children, the whole "body was intenfely red, the voice hoarfe, "and it was attended with an ulcerated, "and

* R. Rhei Elect.

Sp. Sal. Coagulat. ana drach. ii. Mercur. Dulc. Aur. Fulminant.

Extract. Scillæ ana drach. fs.

F. Pilul. cum Rob. Juniper. pondere unius alteriusve grani.

† Vid. Plenciz Tract. de Scarlatina; or the Edinb. Med. Comment. Vol. V.

"and in fome with a gangrenous fore "throat "."

"The cure we are told, depended upon "a vomit, which was indicated by naufea; "afterwards upon cathartics, and wafhing "the *fauces* with barley water, honey, and "a little of the marine acid. Afterwards, "when the fever remitted, the ulcers were ordered to be dried with a *lixivium* of "quick lime and honey. Children, however, "except the *angina* was mild, and unlefs "they could be eafily prevailed upon to "have the remedies applied, often died."

Some other authors †, on the continent, have defcribed the difease as raging in different

* Hac æstate Monspelii viget apud infantes scarlatina, in qua totus truncus intense rubet cum voce rauca, & angina ulcerosa, imò in quibusdam gangrænosa, qualis ante biennium sola fine scarlatina plures infantes abstulit. Curatur emetico quod nauseæ indicant, dein catharticis, mox verò detersione faucium ope mellis & decosti hordei cum pauxillo acidi marini; dein, remissa pyrexiâ, lixivio calcis vivæ cum melle ulcus exsiccatur; verùm sæpius infans è medio tollitur, nisi angina simplex fuerit, & docilis æger remedia ad. mittat. Morbus hic contagiosus apparet, ut & cynanche maligna ante biennium suerat.

Sauvages Nofologia Method. ed. 4to, clas. iii. G. viii. Sp. 6. + Storch, Navier, &c.

rent places with malignity: But fince the days of Morton, we meet with only one inftance on record of the *Scarlet Fever attended ivith a fore throat* being epidemic in this ifland*. It appeared at Edinburgh⁺, in the year 1733, of which we have the following account.

" In July, many complained of angina, " coughs and hoarfenefs, and children " were attacked with the Scarlet Fever and " Sore-Throat, which became very epide-" mic in the two fucceeding months, was " lefs frequent and milder in October; " but

* The febris anginofa, mentioned by Huxham, which raged at Plymouth in 1734, and appeared again in 1752, at the fame time that the Ulcerous Sore-Throat was prevalent, feems to have a great analogy to the Scarlet Fever and fore throat. The difeafe was attended with pain, fwelling, and ulcerations of the throat, fcarlet or pultular eruptions; and fucceeded by great itching and difquamation of the cuticle. The pulfe was commonly hard, quick, and fmall: the breathing hot and laborious, with great oppression on the præcordia; and a delirium came soon on. -The author in another place, adds, " though the malig-" nant ulcerous squinsey seemed to be a disease fui generis, " yet it had certainly a very great refemblance of the febris " anginofa"-In a word, the high inflammatory fmall pox " differ as much, or more, from the malignant, as the " febris anginofa from the pestilential ulcerous fore throat. « Vid. Huxham de Aere et morb. Epid. p. 92, 93, 94.-And " his Ellay on Fevers, 5th Ed. p. 271, 272, 296, 297." + Edinburgh Med. Eff. and Obf. Vol III. p. 26.

" but continued all the winter and fpring. " The difease commonly began with a quick " pulse, heat, thirst, head-ach, pain in the " throat, and frequently with a fwelling of " the amygdale. Many had a vomiting and " diarrhæa at the first attack. After a day " or two, the face, or extremities, and fome-" times the whole body fwelled, the fkin " being red, with a watery clearnefs fhining " through it. Frequently the fwelling and " rednefs proceeded gradually from one part "to another. Such patients who had " undergone the Scarlet Fever before, took, " at this time, the fever and angina with-" out the eruption; but all who laboured " under the Scarlet Fever had also the an-" gina."

"Many who were neglected in the begin-"ning were fuffocated by the angine. Few died who were timely and plentifully bled, which weakened the fever, relieved the throat; and was the only medicine that removed the vomiting and diarrhea. After the pulfe was brought down with the lofs of blood, veficatories were of ufe, and the cure was afterwards completed by laxative ptifans."

The ANGINA MALIGNA feems to be nothing more than the Scarlet Fever, combined with Gangrenous Sore-Throat. The ingenious Dr Fothergill was amongft the firft who fufpected its putrid nature; and both he and Dr Huxham have defcribed its fymptoms with accuracy and precifion. The following are the particular circumftances which accompany this diftemper,

This difease shews itself most frequently in autumn, and the beginning of winter. It attacks perfons of all conftitutions when exposed to infection, but is more peculiar to children, and the weak and infirm. It comes on with giddinefs, chilnefs and fhivering, ficknefs, vomiting or purging, or both. The patient foon complains of acute pain in the head, of heat and foreness rather than pain in the throat, and stiffness of the neck. The face foon after appears red and fwelled, the eyes inflamed and watery as in the meafles, with reftlefsnefs, anxiety and faintnefs. Soon after the first attack, the internal fauces appear of a florid red, and the uvula and tonfils fwelled. White afhcoloured R

coloured floughs are foon feen upon thefe parts, which conceal ulcers. They are first difcernible on the angle of the tonfils, or on the tonfils themfelves, and they often cover the basis of the tongue in the manner of a thick furr. Instead of these floughs when the difease is mild, a superficial ulcer appears on one or more of these parts, scarce to be distinguished from the sound, but by the inequality of the surface it occasions.

Generally on the fecond day of the difeafe, but fometimes later, the fcarlet efflorefcence appears on the face, neck, breaft, and hands to the finger ends, with fenfible tumefaction; and the fingers are frequently tinged, as if they were ftained with the juice of rafpberries. Befides the rednefs, a great number of fmall pimples, of a more intenfe colour, appears on the arms and other parts. As the fkin acquires this colour, the ficknefs commonly goes off, the vomiting and purging ceafe of themfelves, and rarely continue beyond the firft day.

The parotid and maxillary glands fwell much, and grow hard and painful to the touch, and if the difeafe be violent, the neck and

and throat are furrounded with a large ædematous tumor, fometimes extending to the breaft, which threatens fuffocation, and brings on rattling breathing, as if the patient were ftrangling.

Towards night, the heat and reftlefsnefs encreafe, and a delirium frequently fupervenes, but a fweat breaking out in the morning brings on a remission. During the whole courfe of the difeafe the pulfe is generally very quick, but without frength or firmnefs. The patients complain of faintnefs, more than all the reft of their fufferings; and are frequently comatofe.

The uvula, and tonfils are fometimes fo much fwelled as to leave a very narrow entrance into the gullet; and this entrance is frequently furrounded with floughs, yet the patients fwallow with little difficulty or pain.

When the difeafe is very malignant, the breath is exceedingly fetid; and the ulcers become of a livid colour. The internal membrane of the noftrils is red and inflamed, and discharges a thin acrid matter

ter occafioning fneezing, and which excoriates the parts it lies upon. When this ichor is fwallowed, it brings on purging, which excoriates the *anus* and neighbouring parts. Thefe fymptoms happen effectially in children. The organs of refpiration are often affected, and the inflammation is communicated to the *larynx* and *trachea*, bringing on fudden fuffocation and death.

The difeafe has no flated crifis, nor any conftant period that may be called its height. Some grow eafier from the firft attack, and in general the fymptoms of recovery appear on the 3d, 4th, or 5th day. When the difeafe proves fatal, it generally happens between the 2d and 7th day.

When the patients recover, the fymptoms proceed in the following manner. The rednefs of the fkin, and the heat abate, the pulfe becomes flower, the external fwelling of the neck fubfides, the floughs caft off, the ulcerations fill up, and fleep and appetite return.

But on the contrary, if the efflorescence fuddenly disappears, or becomes livid; if the

245

the ulcers of the *fauces* turn black; the eyes lofe their luftre; and the fwelling of the neck and face increafe, together with involuntary liquid ftools, the danger may be judged to be extreme *.

In the Angina Maligna, which may be more properly termed the Scarlet Fever attended with Gangrenous Sore-Throat⁺, all evacuations which weaken the ftrength are pernicious, but more particularly bleeding and R 3 purging.

* See Huxham on the Ulcerous Sore-Throat, and Fothergill on the Putrid Sore-Throat. 5 edit.

† The chief caufe of the difagreement of authors, concerning the proper methods of treating this difeafe, has, I conceive, been owing to their defcribing every variety of Scarlet Fever attended with Ulcers in the Throat, under the general title of Angina Maligna. If there be not different species, or at least varieties of this difease, how shall we reconcile the contradictory practice of the following experienced Phyficians! Dr Ruffel, in the Angina Maligna. which he observed, advised bleeding, and a little manna. to be given, if called in early; and committed the bufinefs afterwards to nature. The celebrated Sauvages, and Dr Grant, a Phyfician of eminence in London, recommend bleeding and gentle purgatives in the beginning. Dr Fordyce also recommends an antiphlogistic cooling regimen, keeping the belly open with manna and foluble tartar, fupporting the strength with wine whey, and promoting fweats with diaphoretics. Dr Fothergill, on the contrary, condemns bleeding, and the use of laxatives; nay, he fays that " upon procuring a few ftools with manna, the redness of the skin has disappeared, and the flux to the throat

purging. A generous cordial regimen ought therefore to be directed from the beginning; and with regard to medicines, the chief dependence ought to be placed in the Peruvian bark, and the conftant use of antiseptic gargles.

I have been the more prolix in giving this account of the Scarlet Fever, as it has been obferved in different parts of Europe, and of the Angina Maligna, as I am of opinion they ought not to be confidered as diffinct affections, but only as different fpecies of the fame difeafe. From a near review it will appear, that the crimfon efflorefcence is a leading

throat has been furprizingly increased : If it happens that the difcharge by ftool continues, the fwelling of the neck commonly grows larger, the fauces become flaccid, dry, and livid, and the patient in a few hours after this expires." From the beginning he advifes a cordial regimen, and warm aromatic alexipharmac medicines to be given every four or fix hours : fuch as the Powder of Contrayerva. Cordial Confection, and the like. In the preface to the laft edition of his Effay on the Putrid Sore-Tbroat, he observes, indeed, that bleeding, in fome fanguine and plethoric adults, may be fometimes allowable; but puts the greatest firefs of the cure upon the bark conjoined with pulv. contrayerva, conf. cardiac. and the like .- See Ruffel's Oeconomy of Nature .- Sauvages Nofolog. Method .- Grant's Obfervations on the Nature and Cure of Fevers .- Dr W. Fordyce's Effay on Fevers .- Dr Fothergill on the Putrid Sore-Throats

leading fymptom, and that in both difeafes there is a determination of the morbific matter to the throat.

But however far I might be led to this opinion by reafoning from analogy, I fhould not have rifqued it, had I not feen the Scarlet Fever twice epidemic; and in fome patients, as mild as that defcribed by Sydenham; and in others, attended with Ulcerated Sore-Throat; and in others, with every circumftance of the Angina Maligna.*

I am indeed fenfible that plaufible objecjections may be made, and that it may re-R 4 quire

* In the beginning of August, 1774, the Scarlet Fever appeared at Kelfo, in the county of Roxburgh, and was very frequent in the neighbourhood till the beginning of December. The difeafe, in general, was mild, and feldom required aid from medicine. During the harvest months, I faw many children going about with a mealy desquamation of the cuticle, in whom the fever was fo flight, as only to confine them for a few days; and they did not feem, at that period, to have had any affection of the throat. In feveral inftances, however, it was attended with fwelling and ulceration of the tonfils, and fucceeded by a great defquamation of the cuticle; and two children. whom I attended in the beginning of the epidemic, died. with every fymptom of the most malignant Angina. Some had fuppurations from the ears, and abfceffes of the lymphatic glands of the neck; and two had confequent dropfical fwellings.

248 COMPARATIVE VIEW, &c.

quire the united efforts of the faculty, and the experience of ages to afcertain the truth of this opinion. It may be urged, that the Angina Maligna requires a very different treatment from feveral species of the Scarlet Fever. This circumftance, however, is not fufficient to conflitute a generic difference; for the fame thing happens in the varieties of the fmall pox, which by the united confent of Phyficians arife from the fame fpecific contagion. It may also be objected, that the Scarlet Fever only feizes patients once in their lives, whereas having the Angina Maligna once is no fecurity against a fecond attack. This indeed feems to have much weight; but I very much doubt whether the Angina Maligna was ever attended with the fcarlet efflorescence twice in the fame patient; though it is probable, when the difeafe is epidemic, that the fame patient may have the affection of the throat repeatedly.

But I am certain, without confidering the fubject in this extended view, the practice can never be properly guarded; and miftakes must constantly happen in treating difeases, in fo many respects fimilar.

I cannot

CURE OF THE SCARLET FEVER, &c. 249

I cannot conclude this fection without cautioning the younger practitioner against the liberal use of the lancet in every species of Scarlet Fever, notwithstanding the injunctions of the German Authors to the contrary. It is well known they are very great friends to venefection in almost every acute distemper. Sydenham, in the mild Scarlet Fever he observed, refrained from bleeding, and Morton did not use it without the most urgent necessity, and even then very fparingly*. Perhaps antimonials, properly employed, when there is inflammatory irritation in the beginning, will totally fupercede the use of an evacuation, so debilitating to young fubjects, who generally become the victims of this difeafe.

SECT. III.

THE CURE OF THE SCARLET FEVER ATTENDED WITH ULCERATED SORE-THROAT.

A LTHOUGH the diftemper was not entirely new to me, when it appeared at Newcastle, yet from the combination of the in-* Morton de Feb. Scarlat. p. 85.

250 CURE OF THE

inflammatory and putrid fymptoms, I confefs that in feveral inftances I was at a lofs how to proceed; particularly in the begin." ning of the epidemic.

The great refemblance of the difeafe to the angina maligna, and the fubjects being chiefly the young and delicate, prevented all thoughts of bleeding. Finding the following plan anfwer every intention of abating the inflammatory irritation which prevailed in the beginning, I never but once, even in adults, tried the effects of this evacuation. I can therefore fay little about the propriety of it from experience; although I am apt to imagine, that in moft inflances it would have proved detrimental.

When called early, whilft the action of the veffels continued ftrong, after directing the patients legs and feet to be bathed in warm water, I prefcribed *tartar emetic*, in fuch dofes as to vomit, and afterwards directed it to be given fo as to open the belly gently. By this means a great deal of bile was frequently voided; the fever abated and the throat became eafier. When this courfe was begun foon after the attack, the

SCARLET FEVER, &c. 251

the difeafe was fometimes removed at once; and it was almost always rendered fo mild as to yield to fuch preparations of the bark, as the patients could be prevailed upon to take.

invariably recovered bed, whole

In adults, when the throat was tumified, I fometimes began the cure with a faline purge, inftead of the antimonial; but, even in fuch cafes, I found from experience that the former method ought to be preferred.

But whatever figns of inflammation might appear in the beginning, the difeafe, when malignant, foon affumed a putrid form. When called in the advanced state, when it approached to the nature of the angina maligna, which was known from the appearance of the floughs, the bloated countenance, the feeble pulfe, and the fwelling of the parotid and mixillary glands, together with the tumefaction of the neck, warned by the precepts of the experienced Dr Fothergill. I was deterred from giving emetic tartar; and put my chief confidence in the bark and cordials, as internal medicines. In fuch a state of the difease, this method was attended

252 CURE OF THE

tended with fuccefs, when applied in time. But in fome inftances, however, where it had a fair trial, owing to the combination of putrid and inflammatory fymptoms, this powerful medicine was found ineffectual; and those invariably recovered best, whose cafes would admit of antimonials in the beginning.

With regard to the preparations of the bark, the powder ought always to be preferred; but from the irritable flate of the *fauces*, and from the difficulty of prevailing upon children to take it in this form, I generally prefcribed it in infufion at firft, afterwards adding to it the powder. The following is the *formula* I generally ufed, and which is both more pleafant, and more effectual than the decoction, as the medicine is poffeffed of all the aromatic principles of the bark:

R. Pulv. Cort. Peruv. unc. i.

Aq. Cinnamom. Sp. unc. fs. ad unc. i. Bullient. unc. viii.

Infunde per 8 vel 12 horas et Cola.

This quantity was fometimes fweetened with the extract of liquorice, fometimes acidu-

SCARLET FEVER, &c. 253 acidulated with lemon juice, the vitriolic,

or marine acid; and in one or other of these forms, it very feldom happened but the youngest patient could be prevailed upon to use it.

Through the whole courfe of the difeafe great attention was paid to the throat. During the ftage of tumefaction, therefore, antifeptic gargles were injected into the *fauces* milk warm; and it was amazing what large quantities of vifcid flime were by thefe means difcharged, both by the nofe and mouth. The common gargle was compofed of fage tea, honey and vinegar; but when the ulcers fpread, or the floughs feparated flowly; the marine acid was added; and the parts were fometimes touched with the following application by means of a pencil*.

When the maxillary glands were much fwelled, the volatile liniment was ufed externally; but in fome inftances I found greater advantage from the application of warm cataplasms, composed of oatmeal, oil and vinegar; these, however, were only ordered,

* R. Mel. Rofac. unc. i. Sp. Sal. Marin. gutt. xx. M.

254 CURROFTHE

dered, when I could depend on their being removed before they turned cold.

As no fymptom was more favourable than a difposition to fweat, in the beginning while the skin continued dry and hot, or the head affected, the *pediluvium* was directed twice a day or oftener, and, in fome instances, where the tumesaction of the throat was great, and the fymptoms of putrescency did not run high, the *warm bath* was attended with more fuccess than any other remedy.

In regard to blifters, meeting with an inftance, where their application was fucceeded by mortification, I did not often apply them to the throat. But in feveral cafes where the inflammation of the *fauces* was great, they were attended with advantage when applied to the nape of the neck.

The diet confifted of fago and panado, to which a little wine was added; and the patient was indulged with oranges, and ripe fruit of all kinds; nor did I obferve that they ever produced purging. The drinks in the beginning were barley water, or

SCARLET FEVER, &c. 255

or wine whey acidulated with lemon juice; and as cold water, and butter milk were frequently longed for by the fick, they were allowed fuch drinks in abundance. In the advanced ftage of the difeafe when cordials were neceffary, the wine whey was made ftrong, or port wine was allowed. Cordials, however, it muft be obferved, were, in general, very improper in the beginning. When wine became neceffary, the pooreft patients, admitted to the Difpenfary, met with a fufficient fupply, either from the humanity of their neighbours or recommenders.

The apartments of the fick were kept as clean as poffible, and frefh air was admitted by the windows; and this, together with the fprinkling the room with vinegar, in my opinion, is the beft method of correcting the noxious effluvia, which arife from the bodies of those who labour under putrid difeas.

In the dropfical flate of the difeafe, I followed nearly the method of cure directed by *De Haen*, confifting of purgatives and di-

CURE OF THE

diuretics, with the intermediate use of the bark. The purgative I found moft advantage from, was calomel with fquills varioufly combined. When this flate of the difeafe was accompanied with fever, which was frequently the cafe, I gave first emetic tartar in naufeating dofes, and afterwards the bark joined with fal diureticus, or the acetum Scilliticum. When this flate of the difease was attended with rattling breathing, and peripneumonic fymptoms, befides thefe remedies, blifters were applied to the fides and betwixt the fhoulders. These methods were always attended with fuccefs, unlefs the patient laboured under a dropfy of the cellular fubstance of the lungs.

SECT. IV.

CASES.

I SHALL now proceed to illustrate the nature of this epidemic, and the method of cure, by the relation of particular histories: and for the greater perfpicuity, I shall begin with those cases in which the Scarlet Fever was attended with mild ulcerations of the throat. In the next place I shall

256

I fhall relate fome cafes in which it was attended with gangrenous ulcers of the throat, or where it refembled the *angina maligna* in every fymptom; and laftly, I fhall give fome inftances of the *dropfical affection*, confequent on the difeafe.

I. CASES OF THE SCARLET FEVER AT-TENDED WITH MILD ULCERATIONS OF THE THROAT.

CASE I.

JANE SADLER, of Pandon, aged feven years, on the 6th of July 1778, was feized with head-ach, and ficknefs, fucceeded by vomiting and purging. At night fhe became delirious, and on the following morning her body was covered with the fcarlet efflorescence; she complained of her throat, and fwallowed with difficulty. On the 9th fhe was admitted a patient of the Difpenfary. When I visited her, I found her pulse strong, and beating 130 pulfations in a minute. Her whole body was covered with a dull crimfon-coloured puftular rafh. The fubmaxillary glands were enlarged. The velum S

velum pendulum palati, tonfils, and uvula were red and tumefied, with fome floughs. Her tongue, near the bafis, was covered with a white fur; her mouth was full of vifcid flime; and her breathing was quick, laborious, and ratling; fhe was exceedingly hot and reftlefs; fhe fwallowed every thing with great difficulty and reluctance; and I was told fhe had been delirious in the night. Belly coftive. The common gargle and volatile liniment were prefcribed, and two table fpoonfuls of the *julep. emetic* * every two hours. Her feet and legs were alfo directed to be immerfed in warm water.

4th day of the difeafe. She paffed a very uneafy night; but her throat was rather eafier. The medicines were continued.

5th day. She vomited feveral times with the julep; the tumefaction of her throat had fubfided, but the maxillary glands were more fwelled; being coftive for three days, a laxative was ordered.

6th

* For the *formulæ* of medicines referred to in this, and in the following cafes, fee the appendix.

6th day. She was still very feverish; but the floughs were almost entirely removed; and she had three stools in the evening.

For the three following days the fever was moderate; but fhe had an exacerbation at night.

toth day. The cuticle began to peel off in large pieces; her legs and belly were a little fwollen; fhe had no appetite, was coftive, and ftill feverifh at night. Ten grains of the *pulv. mercurial.* were given at bed-time, and two ounces of the infufion of fenna in the morning. Next day two table fpoonfuls of the following preparation of the bark*, were ordered every three hours.

12th day. She had four ftools yefterday: the fwelling of the belly and feet had fubfided. The bark was continued.

14th

* R. Infuf. Cort. Peruv. unc. v. Sal. Diuretic. Sp. Nitri. Dulc. ana drach. ii. Syr. Simp. unc. fs. M.

14th day. The skin peeled off in large pieces from her hands and feet. She was free from fever; her appetite began to return, but the maxillary glands were ftill tumefied.

17th day. The maxillary glands of the left fide were very hard and painful; and fhe had a confiderable degree of fymptomatic fever. A poultice was ordered, and the medicine continued.

20th day. The glands feemed to advance flowly to fuppuration; fhe was feeble; and exceedingly reftlefs at night. Still fome desquamation of the cuticle.

The abfcels did not burft till the 28th day of the difease; and even then some of the lymphatic glands of the neck continued tumefied. She was ordered mercurial purges at proper intervals; and was difcharged on the 20th of August, being the 45th day from the beginning of the difeafe. She was then free of all complaints, and had almost recovered her usual strength.

CASE

CASE II.

John Sadler, aged nine years, brother to the former patient, on the 20th of July was feized with fickness and fever, and foon complained of pain and foreness of his throat.

3d day of the difeafe. He was admitted to the Difpenfary. I found him complaining of ficknefs. His pulfe very quick; his fkin dry and hot, and univerfally tinged with the fcarlet rafh; the *fauces* red and fwollen, with fome fpecks upon the tonfils. The volatile liniment and common gargle were ordered, and two grains of the *pulv. antimonial.* every hour till it produced the ufual evacuations.

4th day. Vomited feveral times, and had one ftool. This day the throat eafier, fkin moift, and fever moderate. The antimonial powders were ordered to be repeated every three hours.

5th day. The efflorefcence was dull, the fwelling of the *fauces* had fubfided, and S 3 the

the floughs were removed. Being coffive, a dofe of rhubarb was prefcribed.

6th day. Skin rough, and began to peel.

7th day. He complained of cough. On the 8th the cough became very diffreffing. He was hoarfe, and complained of a flitch in his fide; pulfe very quick, but weak; belly coflive. Ten grains of the *pulv*. mercurial. were prefcribed at bed-time, and a fpoonful of the following mixture * when the cough was troublefome.

10th day. The cough almost gone; skin peeling off; no fever; but now complains of pain in his belly. The mercurial powder was repeated at bed-time, and an ounce and a half of the *infu/. fennæ*. ordered to be taken in the morning.

From this time he daily recovered, and was reftored to perfect health by the 5th of August, being the 15th day from the commencement of the disease.

CASE

* R. Milt. Oleos. unc. v. Elixir. Paregoric. drach. ii. M.

262

CASE III.

Barbara Hall, in the Caftle-garth, aged twenty four, was admitted to the Difpenfary on the 9th of July, being the 4th day after she was feized with the common fymptoms of the Scarlet Fever. Her throat was much fwelled and inflamed; an afh-coloured flough was obferved on each tonfil; and fhe fwallowed every thing with the utmost difficulty. Her pulse was very quick, feeble, and hard; her fkin was univerfally covered with the efflorefcence, and irregular blotches of a higher colour were observed upon her arms. The fubmaxillary glands were enlarged; her belly coffive; fhe was very reftlefs; and had been generally delirious at night. 'The pediluvium and common gargle were directed; a blifter was prefcribed to the nape of the neck, and two table fpoonfuls of a folution of manna and foluble tartar every hour till it operated.

5th day. She was very delirious last night. At noon she swallowed very little better. Pulse 130; very dispirited; the blister dif-S4 charged

charged much ferum, but the purgative did not operate. A folution of the *fal. cathartic*. with *crem. tartar* was directed to be given by fpoonfuls.

6th day. As foon as the purge operated fhe found relief. At noon the fwelling of the throat was confiderably lefs. One of the tonfils ftill appeared much enlarged; fhe however fwallowed with eafe. The efflorefcence was very plentiful and florid. Four table fpoonfuls of the following preparation of the bark * were prefcribed every two hours.

On the 7th day I did not vifit her. On the 8th day her fever was moderate; but fhe faid fhe had paffed a reftlefs night. She was very feeble, and a large flough was obferved on the tumefied tonfil. The antifeptic gargle was preferibed, and four fpoonfuls of the *decost. peruvian.* with a few drops of the weak fpirit of vitriol, were directed to be taken every two hours.

She continued these medicines with uncommon regularity till the 13th day, when I found

* R. Decoct. Peruvian. Julep. Salin. ana unc. vi. M.

I found her quite free from fever, though very feeble. Her fkin was peeling off in large fhreds; her throat was free from ulceration, but remained relaxed. One drachm of the bark was prefcribed every three hours, and a gargle with *tinct. rofar.* and a little allum.

19th day. She was now able to go about the houfe, but continued very feeble, although fhe had taken the bark regularly.

20th day. One of the glands of the neck began to fwell: the fkin kept peeling off. The bark was continued.

23d day. The fwelling of the neck was very large, but as it fhewed no tendency to fuppurate, it was directed to be rubbed with the volatile liniment; and a purging ptifan was prefcribed.

30th day. The tumor totally difappeared. She now began to recover. The defquamation of the body was completed, but the cuticle ftill peeled off in large pieces from her hands and feet.

266

On the 6th of August, being the 36th day from the commencement of the disease, she returned thanks for her cure.

CASE IV.

Jane Campbell, of the *Caftle-garth*, aged eleven years, was admitted to the Difpenfary on the 30th of July. She had only been ill for 24 hours. Her pulfe beat 120 pulfations in a minute; her fkin was hot and dry; the throat much tumefied and inflamed, with fome fpecks upon the tonfils; and her whole body was covered with the fcarlet rafh. A fpoonful of the *julep. emetic.* was prefcribed every two hours : the *pediluvium*, volatile liniment, and a gargle were alfo directed.

3d day. She vomited and purged feveral times with the antimonial. The action of the veffels still continued strong, and the skin was red, with some tumefaction. The emetic julep was continued in smaller doses.

5th day. The ftrength of her pulfe had abated, and I was told fhe had been delirious in

in the night. The fwelling of the throat had fubfided, but fome floughs were obferved on the tonfils. Efflorefcence dull. The infufion of the bark was ordered.

6th day. Little alteration. She continued the medicines.

7th day. The cuticle began to peel off; fhe was feeble, complained of cough, and had nocturnal exacerbations of fever.

8th day. The floughs on the tonfils fpread; and fhe had more fever. An antifeptic gargle was directed, and half a drachm of the bark was prefcribed every three hours.

In three days the floughs totally difappeared; but the nocturnal exacerbation of fever continued, although fhe took the bark regularly.

On the 11th day, being coffive, a dofe of the pulv. eccoprotic. was given.

On the 14th day, a large fwelling was obferved under each ear. The volatile liniment was directed; the bark was continued;

nued. In a few days the fwellings difappeared. The cuticle kept peeling off in large fcales till the 19th day of the difeafe; and on the 21ft fhe was difcharged perfectly cured.

A child in the fame room had the fever and fcarlet efflorefcence, with fwelling of the maxillary glands, but without any affection of the throat.

CASE V.

Richard Gow, who lived in the *Caftle*garth, aged five years, was feized with the Scarlet Fever on the 15th of August, and on the 18th was admitted to the Dispenfary. I was told he had been very delirious in the night, and that his whole body became red this morning. Upon examination, indeed, I observed his skin both red and tumessied. The tonsils and velum pendulum palati were swelled, and of a crimson colour, but no floughs could be observed. His pulse beat 120, was hard and contracted, and the maxillary glands were enlarged. The pediluvium, the common gargle, and antimonial powders were prescribed.

5th day. He vomited feveral times yefterday; he, however, paffed a very reftlefs night, and was delirious. The efflorefcence, this morning, was of a high colour, and clufters of red pimples, fcattered here and there, were obferved upon his fkin. His pulfe was feeble, and the tonfils were covered with foul floughs. Alarmed at thefe appearances, the antimonials were laid afide, and the infufion of bark, mildly acidulated with fpirit of vitriol, was ordered to be given in as large dofes as the ftomach would bear.

6th day. Little alteration: being coffive, a clyfter was directed, and eight grains of the pulv. eccoproticus at bed-time.

7th day. The cuticle began to peel off, but he was ftill feverifh. The bark was continued.

8th day. The fever continued, but the floughs on the tonfils had difappeared. Being ftill coftive, an ounce and a half of the infufion of fenna was ordered to be taken in the morning.

9th

9th day. He was free from fever, and in a gentle moifture. The bark was continued.

On the 12th day, his belly being much fwollen, fix grains of the mercurial powder were directed at bed-time, and the infufion of fenna was ordered to be taken on the following morning.

Thefe medicines were repeated at proper intervals. The cuticle kept peeling off, in large thick fcales, till the 18th day of the difeafe. On the 20th day, being free from every complaint, he was difcharged.

*CASE VI.

Mifs ——, aged fourteen years, on the 27th of August was seized with sickness and chilness, succeeded by heat and pain in her throat. On the following morning the scarlet efflorescence appeared.

3d day of the difease. I was defired to attend her along with Mr Leighton. The rash was

* The cafes felected from private practice are, in this effay, diftinguished from those which occurred at the Difpensary, by having an afterisk prefixed.

was univerfally diffufed over her body; the tonfils and velum pendulum palati were tumefied, and covered with fpecks; and the maxillary glands on the right fide much enlarged. Her pulfe beat 130 ftrokes in a minute; her fkin was dry, and very hot: fhe complained of violent pain in her throat when fhe attempted to fwallow; her head ached, and fhe was giddy when fhe fat up in bed. Her feet and legs were ordered to be immerfed in warm water, the volatile liniment, a gargle, and a decoction of tamarinds with tartar emetic, were prefcribed.

4th day. She vomited feveral times with the antimonial, and flept fome in the night. When I vifited her in the morning, fhe was in a gentle moifture. The efflorefcence was full and florid; fhe was coftive, complained of faintnefs, and was not able to fit up. A clyfter was directed, and two table fpoonfuls of the following * every two hours.

5th day. She was delirious laft night. At noon more floughs appeared on the tonfils.

> * R. Infuf. Peruvian. unc. viii. Syr. e Succ. Limon. unc. i. M.

fils. Her pulle 104 pulfations in a minute. A mealy defquamation was observed on her face; but the efflorescence continued florid on the rest of her body.

6th day. The fever was moderate; the efflorefcence brown, and rough upon her body, but high-coloured on her legs. She continued to take the prefcribed quantity of the infufion of the bark daily.

7th day. She was very feverifh laft night, but had a remiffion in the morning, and at noon was in a gentle fweat. The ulcerations of the tonfils had almost healed. Half a drachm of the bark was ordered every two hours. And as oranges and other ripe fruit did not keep her belly open, a fcruple of *pulv. eccoprotic.* was directed at bed-time.

8th day. She was free from fever, but complained of a tickling cough. The cuticle kept peeling off in thick fcales. The bark was continued.

9th day. The cuticle feparated in long fhreds from her hands and legs. She continued the bark for fome days longer, and was foon reftored to perfect health.

CASE

CASE VII.

Robert Douglas, a child of nine months old, living in *Pandon*, was admitted to the Difpenfary on the 9th of September. He had laboured under the Scarlet Fever for fix days. His pulfe was exceedingly quick and feeble; his throat was fwelled prodigioufly, and covered with white matter, and he fwallowed with the utmost difficulty. His refpiration was fonorous, and he had given over the breast. Thinking his cafe defperate, I prefcribed no internal medicine, but ordered him to be fupported with wine whey, which could only be got over in tea fpoonfuls; and a large blifter was applied on each fide of the neck, under the ear.

7th day. The fwelling of the throat had fubfided, and he could fwallow better; but his countenance was ghaftly, and he was extremely weak. A fpoonful of the infufion of bark was defired to be given every hour.

8th day. The maxillary glands were much enlarged; his countenance was pale T and

274 CASES OF THE and puffy; and thin matter issued from

his ears.

On the 9th he was able to take the breaft.

On the 11th purulent matter was difcharged from both ears, and he had a purging, which, however, was foon removed by a few drops of the *tinct. thebaic*.

This child took four ounces of the infufion of the bark daily from the time it was first prescribed. He gradually recovered his strength, and was discharged on the 24th of September.

* C A S E VIII.

Master —, aged about fix years, on the 14th of September complained of a pain and stiffness of his throat. On the following day he continued very feverish; and at night breathed with difficulty, and became delirious. A volatile camphorated liniment was preferibed by Mr Leighton, the family surgeon, and emetic tartar was given, but it produced no evacuation.

4th day. I was defired to vifit him. I found his face flushed; his eyes watery, prominent and ftaring. A fharp ichor iffued from his nostrils, which inflamed the parts it touched. His breathing was quick, laborious, and rattling, and he kept his mouth conftantly open. The fauces were loaded with vifcid flime, and he could not articulate. His fkin was exceedingly hot and dry; his pulse was feeble, and beat 130 pulsations in a minute. The uvula, velum pendulum palati and tonfils were much tumefied, and of a crimfon colour; but no floughs or ulcerations could be obferved. The maxillary glands were very much enlarged, and every effort to fwallow threatened fuffocation. In this alarming fituation, he feemed too feeble to fuffer any evacuation . by bleeding; but as he was coffive, a clyfter was injected; he was ordered to be put into the warm bath, and to have a fyringe-full of a tepid gargle injected into the fauces frequently; a blifter was applied to the nape of the neck, and a warm poultice with oatmeal, oil, and vinegar, round the throat. In the evening I found him confiderably T 2 eafier;

eafier; another clyfter was ordered, as the former had produced no effect.

5th day. In the night he was alternately delirious and comatofe; and the mode of his refpiration was threatening; but it was obferved to be always eafier after the ufe of the gargle, which brought away much tenacious flime. At nine in the morning his fkin was moift. The blifter had difcharged much ferum. He was fenfible, and could fpeak. His pulfe was 112; he could fwallow with freedom, but breathed with difficulty. The *fauces* were ftill confiderably tumefied, and covered with vifcid mucus. A dofe of the *pulv. eccoprotic.* was prefcribed, and the gargle was ordered to be ufed frequently.

He had two large ftools at night, and breathed with eafe. Currant jelly, oranges and ripe fruit of all kinds were allowed, and as his fkin was hot, his feet and legs were ordered to be immerfed in warm water.

6th day. In the beginning of the night, he was reftlefs, and a little infenfible; but flept for feveral hours in the morning, although

though his breathing was rattling, from the accumulation of mucus. In the morning he was in a gentle moifture; the fwelling of the throat had fubfided, but the maxillary glands remained tumid. The blifter difcharged well, and the poultice had occafioned feveral painful pimples where it had been applied. An emollient cataplafm was ordered in its ftead, and two table fpoonfuls of the infufion of bark were prefcribed every two hours. He had three ftools, and when I vifited him in the evening he was in a found fleep.

In two days more the fwelling of the throat totally difappeared, and he was fpeedily reftored to perfect health.

This patient had no rafh, but a flight defquamation of the cuticle took place. His ' younger fifter was taken ill as he recovered, but in her the difeafe was perfectly mild.

CASE IX.

Mary Thomfon, in the Caftle-garth, aged two years, after being exhausted with a diarrhoea, was feized with the Fever and T 3 Sore-

Sore-Throat. On the 2d day of the difeafe fhe was admitted to the Difpenfary. I found her very feverifh. She had a reaching to vomit; the tonfils and velum pendulum palati were tumefied and inflamed. The diarrhoea had difappeared for fome days paft. The pediluvium was directed, an antimonial emetic was prefcribed, and a dofe of rhubarb and magnefia to be taken in the morning.

3*d day.* The maxillary glands were enlarged, her pulfe was very frequent, and floughs were obferved on the tonfils. Two table fpoonfuls of the infufion of the bark, fweetened with the extract of liquorice, were prefcribed every two hours, and the common gargle was ordered to be injected into the *fauces* frequently.

5th day. Her face was pale and puffy, the maxillary glands more fwelled, and the tongue and cheeks covered with aphthous ulcers.

7th day. The tonfils were more ulcerated; fhe fwallowed with great difficulty, and part of what fhe drank returned by the nofe. Her belly was loofe, and her ftools black and SCARLET FEVER, &c. 279 and fetid. As fhe did not refuse the bark, it was continued, and a blifter was applied to the nape of the neck.

9th day. The velum pendulum palati and tonfils were very much fwelled, and full of white floughs. The maxillary glands were more enlarged; her breathing was quick and rattling; and her pulfe ftrong, firm, and about 140 in a minute. Finding that her difeafe became daily more and more alarming, and that nothing could be expected from internal medicines, as her drinks were rejected by the nofe, I directed her to be put into the *tepid bath*, and to continue in it as long as fhe feemed to bear it with advantage.

10th day. She remained in the bath for about a quarter of an hour, and after its ufe flept calmly for fome hours. This morning an eryfipelatous efflorefcence, not very unlike the nettle rafh, was obferved upon her breaft, thighs, and legs. The *fauces*, both internally and externally, were much fwelled, and part of what fhe drank ftill returned by the nofe. On the 11th day of the difeafe the ulcers of the throat were of a dark-brown colour. On the 12th the fwelling of the tonfils fubfided, and the *uvula* was covered with an aphthous flough. On the 13th fhe fwallowed with eafe; purulent matter ran from the left ear, and the blifter ftill difcharged much ferous matter.

For five evenings the *tepid bath* was continued; and my little patient paffed her time in it with much pleafure, and always got fome refrefhing fleep after its ufe.

On the 19th day no ulcerations could be obferved in the throat, the maxillary glands, however, were ftill indurated, and when fhe drank, fome of the liquid returned by the nofe. The angles of her lips were ulcerated; and notwithftanding the ufe of the bark, fhe had exacerbations of fever at night.

The cuticle kept peeling off her arms, hands and feet till the 39th day of the difeafe, and the purulent difcharge from her ear continued. Her health gradually returned,

turned, and she was dismissed on the 43d day from the commencement of her diseafe*.

CASE X.

Margaret Blair, in the High-Bridge, aged twenty-four, was feized, on the 19th of November, with the ufual fymptoms of the Scarlet Fever. On the 20th fhe was admitted to the Difpenfary. I found her pulfe very quick and finall, but hard; the fauces were much fwelled, and of a crimfon colour; and her neck and fhoulders covered with the fcarlet rafh. She became worfe at night, and was frequently delirious. Her belly from the beginning was coffive. A dofe of manna and foluble tartar was directed to be taken immediately. The frequent use of the pediluvium and tepid gargles was enjoined; and fhe was ordered to breathe frequently over the steams of warm water and vinegar.

34

* The fubject of this cafe afforded the only inflance, during the courfe of the epidemic, of a patient having the difeafe twice: for in the end of June fhe had the Scarlet Fever and Ulcerated Sore-Throat, and fix months afterwards was feized in the manner above deferibed. It muft however be obferved, that the efflorefcence which appeared on the 10th day, after the fecond attack, had not the leaft appearance of the *fearlet* eruption. 3d day. She had two ftools; and the gargle difcharged much vifcid flime. Her pulfe was feeble, and beat 136 in a minute. The tonfils and maxillary glands were exceedingly fwollen, and every effort to fwallow was attended with violent pain. The rafh was very full, and fome red blotches were obferved on her arms. Four table fpoonfuls of the following * were directed every two hours, and a warm poultice was ordered to be applied round the throat.

4th day. Her arms were red, tumefied to the finger ends, and painful when touched; pulfe 120. Her throat was eafier, and the fwelling of the *fauces* lefs.

5th day. The tumefaction of the throat quite gone, but the maxillary glands continued fwollen, and fhe complained of great pain whenever fhe attempted to fwallow. As fhe vomited every dofe of her medicine fince laft night, two table fpoonfuls of the following † were ordered every two hours.

6th

- * R. Infuf. Peruvian. unc. viii. Sal. Abfynth. drach. i. Sp. Vitriol. ten. q. s. ad plenam faturat.
 † R. Julep. Salin. unc. viii.
 - Sp. Nitr. Dulc. unc. fs. M.

6th day. The vomiting had difappeared; fhe was in a gentle fweat, and almost entirely free from fever.

On the 7th day a flight defquamation of the cuticle took place. From this time fhe daily recovered; and on the 30th of September, being the 12th day from the commencement of her difeafe, fhe returned thanks for her cure.

CASE XI.

Jane Henry, of *Pandon*, aged nineteen, frequently vifited the patient whofe cafe has been above related, and was feized with the fame difeafe on the 25th day of November. The attack was fudden and violent, and was attended with faintnefs and vomiting. Having procured a letter for the Difpenfary, I vifited her on the morning of the 2d day. She had been very delirious in the night: her pulfe was feeble, and beat 130 pulfations in a minute; her eyes dull and watery; and the fcarlet efflorefcence was univerfally diffufed over her body. She complained of head-ach, and was fick in an erect pofture. Belly

Belly coftive. The tonfils were much fwelled, and covered with afh-coloured floughs, but fhe fwallowed with eafe. The fymptoms of debility prevailing fo much, I did not venture to prefcribe *emetic tartar*. A gargle was ordered, and imperial for common drink; and four fpoonfuls of the following mixture * were given every two hours.

3d day. Her face and neck were bloated and œdematous; her arms and hands fwelled, and tinged with red ftreaks. She was at times delirious, and her belly continued coftive. An emollient clyfter was ordered in the evening, and the mixture was repeated, with double the quantity of the bark.

4th day. She had two ftools after the clyfter: in every other refpect as yesterday. Her medicines were continued.

5th day. The fwelling of the throat much fubfided, but the ulcerations on the tonfils were

> * R. Infuf. Peruvian, lib. i. Pulv. Cort. Peruv. unc. fs. Tinct. Cort. Peruv. unc. i. M.

284

were of a dark colour. She was hoarfe, coughed frequently, and rattled in her breathing: the laft fymptom, however, was relieved by injecting the gargle, which occafioned a great fecretion of vifcid flime. As fhe vomited every dofe of her medicine, three spoonfuls of the infusion of bark were prefcribed every two hours, and fhe was ordered barley water with fimple oxymel for her common drink.

6th day. The ulcerations in the throat looked better; her face, neck, and breaft were œdematous; and her hands red, fwollen, and painful when touched. Her eyes were exceedingly dull; fhe returned anfwers when spoke to, but was, in general, either delirious or comatofe. The hoarfenefs and cough the fame.

7th day. The floughs feparated from the tonfils fince my last visit. The efflorescence looked dull, and her whole body was inflated : the hoarfenefs had encreafed, and her pulfe was exceedingly quick. The fame medicines were continued.

8th day. Her throat was almost well. Her pulfe 130. Her breathing fonorous and rattling. Her face, eye-lids and whole body were prodigioufly fwollen and bloated, and fhe lay in a comatofe flate. A blifter was ordered betwixt her fhoulders: a fpoonful of the fquill julep was directed every two hours, and wine whey with fimple oxymel for common drink.

9th day. The blifter difcharged much ferum. She had feveral watery ftools in the night; and in the morning breathed with more freedom. A few drops of *tinct*. *thebaic*. were added to the fquill julep, to moderate the purging; and fhe was ordered to be fupported with wine whey.

10th day. The watery ftools ftill continued; and the blifter difcharged much ferum: the dropfical fwelling had almost difappeared, and her respiration was free and eafy.

11th day. Her eyes began to brighten. She was now perfectly fenfible; but complained much of the cough, and was still hoarfe.

hoarfe. A fpermaceti draught with 60 drops of the *elixir. paregoric.* was ordered every four hours; and fhe continued the barley water with fimple *oxymel.* which fhe preferred to every other drink.

From this time fhe began to recover: the cough, however, continued troublefome in fpite of every remedy till the 21ft day of the difeafe; and the cuticle kept peeling off in large pieces till the 24th. On the 23d one of the lymphatic glands of the neck fwelled to the fize of a pigeon's egg, but it foon fubfided. After this fhe had a moderate *diarrhoea*, for which fome dofes of rhubarb were prefcribed. Having recovered her health, and being able to go about, fhe was difcharged on the 29th of December; being the 54th day from the commencement of her difeafe.

II. CASES OF THE SCARLET FEVER AT-TENDED WITH GANGRENOUS ULCERS OF THE THROAT.

CASE I.

MARY INNES, aged fifteen years, who lived in the Caftle-garth, was admitted to the

the Difpenfary on the 23d of June. I was informed that on the 19th fhe was feized with rigors, giddinefs and vomiting, fucceeded by heat, head-ach, ftiffnefs of the neck, difficulty of fwallowing, and purging; and that on the 2d day her whole body was red; and that fhe had been delirious every night.

On the 5th day of the difeafe I first visited her: her countenance was bloated, the maxillary glands fwelled, and both tonfils were covered with foul deep ulcers. She still complained of nausea, vomited at intervals, had a putrid *diarrhoea*, and her pulse was quick and feeble. Mint tea with port wine was ordered for her drink. An antifeptic gargle was directed, and three table spoonfuls of the decoction of bark, warmed with spirit of lavender, to be taken every two hours.

6th day. 'The purging ftill continued. Other fymptoms as yesterday. An anodyne draught was prefcribed, and her former medicines were continued.

7th day. She refted well in the night. Purging gone; fever moderate; and the ulcerations began to fill up. The

The ulcers difappeared next day; and on the 29th of June she was so well, as to require no further attendance.

CASE II.

Mafter —, about five years old, was feized with vomiting; foon became hot and reftlefs, and complained of his throat. The fcarlet efflorefcence appeared on the 2d day; and at night he had been commonly delirious.

On the 7th of August I was defired to visit him. His pulse beat 130 strokes in a minute. His skin was hot. His face, arms, thighs, hands and legs were covered with the scarlet efflorescence, which selt rough to the touch; and the whole skin was fensibly tumessed. The maxillary glands and parotids were much enlarged, and the tonsils were covered with floughs. Mr Hawdon, the family furgeon, who attended him had prescribed a gargle; and a mixture of bark. But as he now vomited the medicine, and took it with great reluctance, the fol-U lowing

lowing infufion * was prefcribed; and wine whey with lemon juice, and *fp. nitri. dulc.* was ordered for common drink. A gargle, with *mel. rofac.* and *fp. fal. marin.* was alfo directed to be injected into the throat, with a fyringe; and a volatile camphorated liniment was applied externally. The windows were kept open in the day-time.

August 8th. He was a little delirious in the night. In the morning his skin was fost and moist, and several white miliary cruptions were observed on his breast. Being costive, oranges, and ripe fruit of all kinds were allowed. The infusion of bark was continued.

9th and 10th days. Little alteration could be observed.

11th day. A fresh crop of miliary eruptions appeared on his fides, breast and neck. He complained much of itching; and

> * R. Pulv. Cort. Peruvian. unc. i. Aq. Cinnamom. Sp. drach. vi. Bullient. unc. viii. Infunde per 6. horas et colaturæ adde Sp. Vitriol. ten. gutt. xx. Syr. e Cort. Aurant. unc. i. M.

and the floughs still continued on the tonfils. The windows were kept open, and he took fruit with pleasure, and had one stool daily.

12th day. He was delirious in the night. The floughs began to feparate, and a flight defquamation of the cuticle to take place. The maxillary glands were still tumefied.

The ulcerations of the tonfils continued till the 20th of August, notwithstanding the constant use of gargling, and a regular perfeverance in the bark; and his recovery was protracted by painful swellings in the lymphatic glands of the neck, which at last came to suppuration. After taking a dose or two of physic, he was advised to go to the country, and, in a few weeks, he returned in perfect health.

* C A S E III.

Mifs ——, aged about two years, the fifter of the former patient, on the evening of the 12th of August, became feverish, U 2 vomi-

vomited, and paffed a reftlefs night. On the morning of the 13th I vifited her. The *fauces* were of a crimfon colour; the tonfils fwelled and ulcerated, and deglutition was painful and difficult. Her pulfe was ftrong and firm, and beat 140. The *pediluvium* was directed, and a julep with emetic tartar prefcribed. The medicine vomited twice; but at night I found her very little relieved.

3d day. The fcarlet efflorefcence appeared, but neither the fever, nor other fymptoms were mitigated. Her pulfe still continuing strong, the julep was ordered to be persisted in. She, however, took too simall a quantity of it to produce any effect. Being costive, a clyster was directed to be given in the evening.

4th day. The parotids, and maxillary glands were much fwelled; her face was puffy, and the ulcerations were deeper. The infufion of bark, prefcribed for her brother, was tried; but fhe refufed to take it.

5th day. The uvula and tonfils, were fo much fwelled as almost to close up the paffage

292

fage to the gullet. Belly coftive. Pulfe ftrong. A julep with tartar emetic was again prefcribed; and this day I gave her three dofes, which vomited her. At night fhe rather appeared eafier.

6th day. Every thing that fhe attempted to fwallow returning by the nofe, a large blifter was applied round the throat.

7th day. The uvula and tonfils were furrounded with floughs. The parotids, the maxillary glands, and the whole neck were prodigioufly fwollen. Her hands were œdematous to the ends of the fingers, and tinged of a red colour. The blifter difcharged well, but afforded no relief.

From this time the difeafe daily increafed in malignity. Thin acrid matter was difcharged from her nofe, which excoriated the lips; and on the 13th day of the difeafe a purging came on, which alfo excoriated the anus and neighbouring parts.

On the 15th day, her teeth, tongue, and whole internal *fauces* became black; and U 3 her

her face was fo much inflated that fhe could not open her eyes. The tumor of the neck was large, and the part where the blifter had been applied became livid. From this time fhe lay comatofe, infenfible, rattled in her breathing, and could fwallow little or nothing. She expired on the 17th day of the difeafe, and immediately after death the back and whole neck became livid.

The bark was given in this cafe, in infufion; in decoction, with cordial confection; and in other forms: but as there was no poffibility of obliging her to take it in fufficient quantities, it was likewife injected in clyfters. Antifeptic gargles were affiduoufly employed, and poultices with the bark applied externally; and fhe had every advantage of nurfing and regimen.

CASE IV.

vin malignity.

Ann Donaldfon, in the Butcher bank, aged feven, on the 4th of August was feized with fickness, fever, and pain in the throat. On the following morning the scarlet efflorescence appeared, and on the 7th of August she

294

fhe was admitted to the Difpenfary. The tonfils were much fwelled, and covered with broad floughs, but fhe fwallowed with tolerable eafe. Her eyes were dull, and heavy, and fhe was comatofe. The efflorefcence was fcattered over all her body; her pulfe was exceedingly quick and feeble; fhe was infenfible at times, and had always been delirious at night. Belly coftive. Oranges and other fruit were allowed; a gargle was ordered to be frequently injected; and two table fpoonfuls of the infufion of the bark were prefcribed every two hours, with wine whey, acidulated with lemon juice, for common drink.

5th day of the difeafe. She paffed a very reftlefs night, and was delirious; the floughs increafed; and the maxillary and parotid glands began to fwell.

For the two following days the was either delirious or comatofe, but never refufed her medicine when offered. The maxillary glands being very much fwelled, and the neck puffy, a warm cataplatm, with oatmeal, oil, and vinegar, was applied round U 4 the

the throat, and ordered to be repeated before it became cold.

8th day. The external fwelling had fubfided; the floughs on the tonfils were livid; her face œdematous; and fhe had a running from the nofe, with flight fneezing. Her pulfe was very quick and feeble. She had taken eight ounces of the infufion of bark daily, which was now ordered to be acidulated with the *Jp. fal. marin.* She could not be prevailed upon to take the bark in fubftance.

On the two following days I could obferve no material alteration. On the 11th day, the cuticle began to peel off in large fcales; the floughs however continued on the tonfils, and her feet were fwelled. On the 12th, the floughs feparated, and her fever was moderate.

On the 15th day, the ulcerations in her throat had totally difappeared, but fhe was feeble, and had hot and reftlefs nights. The fwelling of her feet was removed, but the glands of her neck remained enlarged. She continued to take eight ounces of the infufion of the bark daily.

The

The glandular fwelling became of a large fize, extending from the left ear to the clavicle, and her recovery was protracted by fymptomatic fever. On the 34th day of the difeafe, the tumor being much inflamed, emollient cataplafms were ordered to be applied. From this time, however, it began to fubfide, and totally difappeared by the 42d day of the difeafe. She ftill continued the infufion of the bark, and gentle cathartics were prefcribed at proper intervals.

The cuticle peeled off in large and thick pieces to the 34th day of the difeafe; and the defquamation was fo complete, that the nails of her fingers caft off. On the 26th of October, being the 53d day from the commencement of her difeafe, I thought it unneceffary to continue my vifits. She went daily out, and was reftored in a little time to perfect health.

*CASE V.

J-R-, aged feven years, on Thurfday the 10th of September, was feized with naufea

naufea and fever. On the following morning his whole fkin was intenfely red. In the day-time he generally had fome remiffions, but at night was reftlefs and delirious.

5th day of the difease. I visited him at night: his whole fkin was covered with the fcarlet efflorescence; the tonfils were much tumefied, and full of deep afh-coloured ulcers; the parotid and maxillary glands were much enlarged, and his neck was fwollen. His eyes were dull and watery; he was exceedingly reftlefs; his fkin hot, the fauces covered with vifcid flime; he rattled in his breathing, and his pulfe was fluttering, and beat 130 pulfations in a minute. Mr Leighton had prefcribed a decoction of bark in the morning, and a gargle, which were defired to be regularly continued. The pediluvium was also directed, and an anodyne draught at bed-time.

6th day. He paffed a very reftlefs night, but in the morning got fome fleep. His fkin was moift, but he was comatofe; and the ulcers had fpread to the *uvula*. Two table fpoonfuls of the infufion of bark were ordered

ordered every two hours; and a gargle with the *fp. fal. marin.* and *mel. rofac.* was ordered to be injected frequently with a fyringe.

7th day. He was very delirious in the night; his teeth were covered with black fordes, and his face fwelled and bloated. His pulfe was very frequent; he moaned and dofed alternately; and his refpiration was rattling.

8th day. The fwelling of the tonfils had fubfided, but the ulcerations continued. His voice was hoarfe, and he coughed much.

9th day. The cuticle began to peel off in large pieces; his fever was more moderate, but the cough and hoarfenefs increafed. He had taken eight ounces of the infufion of bark daily. As he was coffive, notwithftanding the ufe of fruit, an emollient clyfter was directed in the evening.

10th day. The ulcers looked better, but he continued very hoarfe and feverish. 11th day. The cough being inceffant, and his voice exceedingly hoarfe, the following emulfion * was ordered.

12th day. The ulcerations began to heal, but the maxillary and parotid glands continued indurated.

From this time to the 22d day of the difeafe, the cuticle kept peeling off from almost every part of the body. He continued hectic for fome time, but recovered by a milk diet and change of air.

CASE VI.

James Johnston, in the Long Stairs, aged four years, on the 12th of September was feized with fickness and vomiting, pain in the throat, and next morning his skin was covered with the scarlet rash.

30

 * R. Ol. Amygdal. Dulc. Mel. Optim. ana unc. i, Mucilag. Gum Arab. drach. iii.
 Bene fubactis admifce Aq. Hordeat. unc. iv. Cinnamom. Simp. unc. i. M.
 Cap. Cochl. i. urgent. tuffi.

3d day. He was admitted to the Difpenfary. The velum pendulum palati, uvula, and tonfils were covered with floughs; the parotid and maxillary glands were hard and tumefied; his mouth was full of vifcid mucus; he rattled in his breathing, and fwallowed with great difficulty. The efflorefcence was pimply, and of a red colour, and attended with great itching. His pulfe was exceedingly quick, but ftrong. I therefore ventured to prefcribe an antimonial emetic, and after its operation directed the ufe of the bark. The volatile liniment was alfo prefcribed, and a gargle to be injected milk-warm into the fauces.

4th day. He vomited once, and had three ftools in the night. The maxillary glands were more fwollen, the appearance of the internal *fauces* the fame; but his breath was offenfive. The infufion of the bark was continued in as large dofes as his ftomach would bear, and notwithftanding the fwelling of his throat, he took it with great refolution.

5th day. The throat more fwelled. He was very infenfible and refufed his medicine laft night; but he took it, and portnegus during the day, notwithstanding every effort to fwallow was very painful, and forced the tears from his eyes.

6th day. The external fwelling of the neck encreafed, and he rattled much in his breathing. Pulfe quick and feeble. The infufion of the bark was continued.

7th day. His eyes were watery, prominent, and ftaring; and fome of his medicine and drinks returned by the nofe. Pulfe 120, and ftronger than formerly; a blifter was applied to the nape of the neck; and being coftive, in fpite of clyfters, a laxative was ordered in the morning, which procured two ftools. At night he appeared to be relieved. His feet were ordered to be bathed in warm water.

8th day. The parotids, and maxillary glands were fo much fwelled that he could not open his mouth. Pulfe 140. Belly much inflated.

10th day. A bilious diarrhoea came on with great explosion of *flatus*, in the night, which feemed to relieve him. His pulfe in the morning beat 130, and he breathed better. His face, however, was more bloated; his eyes blood-fhot, and the tears ran off involuntarily. As the matter he purged was fo acrid as to excoriate the anus; Chicken water was ordered to be injected, in the form of a clyfter; and a few drops of *tinct. thebaic.* were added to the infusion of bark.

11th day. The diarrhoea was moderate.

12th day. The fwelling had fubfided fo much that I could infpect his throat, which now appeared in a gangrenous ftate. The purging recurred in the evening, and he died on the morning following. Immediately after death, his whole body became livid; but in particular the neck and back.

In this cafe the cortex in ftrong infusion had the faireft trial; I even administered it myself twice, nay fometimes thrice a day; and

and the greatest attention was observed with regard to cleanlines, cool air, and regimen.

The fifter of this patient who was received upon the Difpenfary for dentition with fever, caught the difeafe from her brother; but in her the anginofe fymptoms were milder, and fhe recovered.

CASE VII.

William Fraser, aged four years, from being frequently in the room with the above patients, caught the contagion. He was feized with rigors, fickness and vomiting. His eyes were watery as in the measles; and he complained of a pain in his throat. I vifited him foon after the attack, and prefcribed emetic tartar in fuch dofes as vomited him brifkly. Next morning his fever was moderate, and the bark was ordered both in powder and in infusion; and in the evening the fcarlet efflorefcence made its appearance. On the morning of the 3d his throat was still fore and inflamed; but there was no appearance of floughs. On the 6th the eruption went off in a mealy defquamation ;

mation; and the fever totally difappeared. His face being puffy, and his legs œdematous, a gentle purge was ordered to be repeated at proper intervals. The bark was continued on the intermediate days, and he was fpeedily reftored to health.

CASE VIII.

Joseph Sheriff, in *Pandon*, aged fifteen, was feized, on the 29th of September, with vomiting, head-ach, pain in his throat, and in the night became delirious.

On the 5th day of the difeafe he was admitted to the Difpenfary. His whole body was covered with the fcarlet rafh; his hands were fwelled to the finger ends, and tinged of a high colour. The maxillary and parotid glands were hard, and much enlarged; the tonfils red, tumefied, and covered with foul floughs; his breath was fetid; his mouth full of vifcid mucus; and his refpiration quick and fonorous. His pulfe was feeble and beat 120. A gargle was ordered, wine whey allowed; and two table fpoonfuls of the infufion of bark, with half a drachm

of

305

of the powder, were directed to be given every two hours.

6th day. Little alteration; he continued his medicines regularly.

7th day. The efflorefcence was still of a high colour. He took, from the time I vifited him, three drachms of the bark and eight ounces of the infusion daily.

8th day. The fever was moderate; the ulcers began to heal up; the efflorefcence was brown, and he had a gentle moifture on the fkin.

A plentiful defquamation of the cuticle took place; his appetite returned; and on the 14th day, from the commencement of the difeafe, being free from every complaint, he was difmiffed.

CASE IX.

Christopher Waters, in the *Close*, aged fix years, was feized, on the 27th of September, with shivering, head-ach, and vomiting

ing. He complained much of his throat, and the fcarlet efflorefcence appeared in the evening.

On the 3d day of the difeafe he was received upon the Difpenfary. His pulfe was feeble, fluttering, and beat 130 ftrokes in a minute. His face was bloated, and the parotid glands much fwelled. The tonfils, and *uvula* were covered with livid floughs, and his breath was intolerably fetid. For two days paft, he had been in a comatofe, and ftupid ftate; but he was now exceedingly reftlefs. Wine was ordered: the bark was prefcribed, both in infufion and fubftance; and his mother was defired to oblige him to take it regularly; and alfo frequently to inject an antifeptic gargle.

4th day. He was very delirious in the night: his neck œdematous; his countenance bloated and fhining; and refpiration quick and rattling. Clyfters of the bark were ordered.

5th day. The whole body, but particularly the face and neck were much tume-X 2 fied;

fied; and the rafh here and there was livid. The ulcerations of the tonfils became quite black, and he died at two o'clock in the afternoon.

On the set car of the

On the 3d and 4th days, he took his medicines freely. The room was kept clean, and every direction I gave punctually followed. Nothing however appeared to have the leaft effect in retarding the malignity of the difeafe.

CASE X.

Jane Mills, in Sandgate, aged nineteen, was admitted to the Difpenfary on the 8th of October, and on the 5th day of the difeafe. Her whole body was covered with the fcarlet rafh; her tonfils were fwelled, and deeply ulcerated; and the parotid and maxillary glands much enlarged. Her pulfe was very feeble, and beat 130 pulfations in a minute; her mouth was full of vifcid flime, and in the night fhe had been delirious. An antifeptic gargle was ordered, and a mixture, containing an ounce of the bark, was directed to be taken in 24 hours.

6th

6th day. She refted well in the night, but as the bark brought on a loofenefs, a few drops of laudanum were added to each dofe.

7th day. The fever was moderate, and the ulcerations looked better.

8th day. Her throat was almost well. The efflorescence on the arms (which were tumefied) was of the colour of rasp-berries. Her skin felt rough, and she complained of intolerable itching. Belly regular. The bark was continued.

From this time the daily recovered; the defquamation of the cuticle continued till the 23d day of the difeafe, and was more complete than in any other patient I attended. The whole fkin peeled off from the elbows to the finger ends, and from the knees to the toes, in large thick pieces. The cuticle of fome of the fingers came off entire; and had it not been for her impatience in tearing it off, I fhould have been poffeffed of a complete cuticular glove. She recovered her ufual health, and returned thanks for her cure on the 28th day of October.

X 3

CASE

CASE XI.

Dorothy Smith, in a narrow lane by the Quay, aged twelve years, on the 25th of November was fuddenly feized with vomiting and faintnefs, which were foon fucceeded by delirium, and on the following morning the efflorefcence appeared.

On the 5th day of the difeafe fhe was admitted to the Difpenfary. Her pulse was feeble, and beat 140 ftrokes in a minute. Her face was fwollen and bloated, and the maxillary and parotid glands tumefied. She had a profuse rash, was delirious, had fubfultus tendinum, and fnatched at every thing that was offered to her. The tonfils were covered with floughs of a livid caft; and her breath was fetid. Being costive an emollient clyfter was ordered. Her recommender generoufly fupplied her with wine. An antifeptic gargle was directed to be injected into the fauces frequently; and two table fpoonfuls of the following * were prefcribed every two hours.

6th

* R. Infuf. Peruvian. unc. vi. Pulv. Cort. Peruv. drach. iii. Tinct. Cort. Peruv. unc. i. M.

6th day. She took her medicine, and every thing with greedinefs; and was ftill delirious. The mixture was repeated.

7th day. The fwelling of the tonfils had fubfided, and the ulcerations looked cleaner. She was more fenfible; the cuticle began to peel off; but her feet were œdematous. The mixture was repeated.

8th day. She was perfectly fenfible, and in a gentle fweat.

In two days more the ulcerations difappeared; but having an encreafe of fever at night, the bark was continued regularly to the 15th day of the difeafe. The cuticle kept peeling off till the 20th day. On the 24th fhe was able to go abroad, and was foon reftored to perfect health.

A brother of this patient, who laid in the fame bed, had the Scarlet Fever and Sore-Throat fix days before ; but the difeafe was of a much milder nature; and he was able to go about by the 8th day from the attack. X 4

Her

Her fifter, feven years of age, who was feized the day after, had a plentiful fcarlet eruption; and fome fpecks on the tonfils, which foon difappeared, and fhe recovered on the 7th day of the difeafe.

From these three cases it would appear, that some diversity in constitution renders the disease mild or malignant; for there can be no doubt that the source of contagion was the same in all these patients. Many other instances of this nature might be adduced.

CASE XII.

Hannah Robertfon, in the Long-flairs, aged fourteen months, was admitted to the Difpenfary on the 6th day of the difeafe. I was told fhe had been feized with vomiting, and that on the 3d day her whole fkin was of a fcarlet colour. The efflorefcence was now very dull, and her trunk and thighs were variegated with purple fpots. Her pulfe was feeble, and beat 120 pulfations in a minute; fhe breathed with difficulty;

culty; but her throat appeared to be little affected. She had paffed four green ftools daily fince the commencement of the difeafe, and was now very comatofe. A vomit with *ipecacuanba* was prefcribed, and a fpoonful of the infufion of bark fweetened with extract of liquorice every hour.

7th day. The purple fpots were more numerous; fhe could take little or no medicine. She was ordered to be fupported with wine whey, and a drachm of the bark was directed to be given in a little mutton broth, in the form of clyfter, every two hours, during the day.

On the 8th day fhe was eafier, and could fwallow fome of the infusion. On the 9th the purple spots looked better; but her right eye was a little swollen, she coughed much, wheezed in her breathing, and was very feverish. An emetic was preferibed, which operated once. The infusion, and bark clysters were continued.

On the 10th day fhe breathed better, but her lips and edges of her tongue were full of aphthæ;

aphthæ; the following* was ordered to be frequently applied by means of a pencil.

On the 13th, the cuticle began to peel off. On the 15th, the fever abated; the aphthæ were almost healed; but she was weak, hoarfe, and coughed much. The infusion of bark was still continued. She was carried out into the open air, and in about a fortnight was restored to her usual health.

III. CASES OF THE DROPSICAL SWELLINGS CONSEQUENT ON THE SCARLET FEVER.

CASE I.

MARY MALCOLM, in the Caftle-garth, aged three years, living in the fame houfe with a child who died of the Scarlet Fever and Ulcerated Sore-Throat, was feized on the 22d of June with the ufual fymptoms of this diftemper.

On the 2d day of the difeafe fhe was admitted to the Difpenfary. The tonfils and *velum pendulum* were inflamed, and the maxillary glands enlarged. On the 3d day, the fcarlet

> * R. Mel. Rofac. unc. i. Borac. fcrup. i. M.

fcarlet rafh appeared; her fever increafed, and floughs were obferved on the tonfils. On the 5th, the efflorefcence turned brown, and her face was covered with mealy fcales. On the 6th, fome floughs were obferved on the *pharynx*. The fever continued with little abatement till the 14th day of the difeafe, and the maxillary glands remained enlarged. From the time I vifited her, fhe was treated in the way already recommended.

17th day. The cuticle began to peel off the breaft, fides, and thighs, in thick fcales. One of the glands of the neck was much fwelled, and feemed to advance flowly to fuppuration. Poultices were applied, and, as fhe had a febrile exacerbation every night, the bark was continued.

Little alteration happened till the 23d day. The fwelling of the neck had difappeared, but fhe had a tumor under the other ear, which fhewed no tendency to fuppurate. Six grains of the mercurial powder were directed at bed time, and an ounce of the *infufum fenne* next morning.

After

After this the fwelling of the neck increafed. She continued feeble, coughed much, and, notwithstanding the use of the bark, became daily more and more emaciated. On the 18th of July fhe was directed to the country, for the benefit of the air, and a milk diet.

Sandet rath appeared ; her fever increated,

On the 2d of August, being the 42d day from the commencement of the difeafe, fhe returned: the glandular fwelling of the neck had almost disappeared; but I was told she had been fwollen all over the body for ten days past. Her face, hands, legs, abdomen, and pudendum were now prodigioufly inflated, and the integuments every where bore the impression of the fingers. Her urine was in fmall quantity, refembled the washings of flefh, and deposited a black fediment. The mercurial powder * was prefcribed at bedtime; and a purging mixture, † to be taken by fpoonfuls in the morning, till it operated.

43d

* R. Pulv. Mercurial. gran. vi. Antimonial. gran. ii. M. + R. Infus. Sennæ unc. i. fs. Acet. Scillit, drach. i. M.

the was treated

43d day. The medicines operated brifkly; and in the evening the dropfical fwellings fubfided.

The powder and purge were repeated at proper intervals; and the infufion of the bark, with *fal. diuretic.* was given on the intermediate days.

By thefe means, affiduoufly purfued, fhe voided her urine in great quantities; and by the 53d day of the difeafe every dropfical fymptom was removed, and fhe foon recovered a confirmed ftate of health.

CASE II.

Jane Haftings, aged four years, living in the houfe with the former patient, was received upon the Difpenfary on the 29th of June. I was informed that fhe had been feized with the fcarlet fever twelve days before, but in a flight manner. Her appetite, however did not return, and fhe remained weak and languid.

12th day. For five days paft fhe had been confined to her bed; and had been fick, vomited

mited frequently, and made little urine. The parotid and maxillary glands were fliff, and fwollen; her face was pale, and fo much inflated that fhe could not open her eye-lids; and her whole body was leucophlegmatic. Her fkin was hot, her pulfe quick, and refpiration frequent and laborious. A fpoonful of the *julep. emetic.* with *fp. nitri dulc.* was preferibed every two hours.

13th day. She vomited much bile with the julep. It was ordered to be continued in fmaller dofes.

14th day. She fwet much in the night; voided her urine in good quantities; and the fwelling fubfided. Belly bound. A gentle purge was prefcribed.

15th day. She had a fevere paroxyfm laft night, and was delirious for fome time. Two table fpoonfuls of the infufion of the bark, with *fp. nitri dulc.* were prefcribed every two hours.

17th day. The dropfical fwelling difappeared; but the feverifh paroxyfm returned at night, and fhe had a troublefome cough. 20th

20th day. She fwet much, and the feverifh paroxyfm ftill returned notwithftanding the ufe of the bark. Her breaft was full of white miliary eruptions, and her face puffy; but the cough was almost removed.

22d day. She had feveral watery ftools for two days paft, her fever was moderate, and the fwelling of the face had difappeared.

24th day. The purging still continuing, a dose of rhubarb was prescribed.

On the 26th day fhe was again feized with a very troublefome cough, for which fhe was ordered the fpermaceti mixture with *elixir. paregoric.* But being likely to become hectic, fhe was advifed to the country. Having regained a tolerable ftate of health, fhe returned her letter at the Difpenfary on the 25th of July.

Soon after this fhe became afthmatic, the cough returned, and fhe was troubled with ftrong palpitations of the heart. These fymptoms encreasing, application was again made

made to the Difpenfary. I vifited her on the 12th of February 1779. Her refpiration was quick and laborious; her pulfe finall and oppreffed ; her countenance pale and leucophlegmatic, and her ancles œdematous. She made little urine, and the palpitation of her heart was fo ftrong that it moved her cloaths. Thefe fymptoms all encreafed at night, and were fo threatening, that for fome time past her death had been expected. Judging her complaints, in a great measure, to depend upon a dropfical state of the cellular fubstance of the lungs, a blifter was applied betwixt the fhoulders, and one of the following pills was prefcribed every night and morning *.

February 16th. She had four watery ftools daily with the pills. The palpitation of the heart was not fo ftrong; and fhe breathed with freedom. The blifter was ordered to be kept open, and the pills were continued.

She

* R. Sapon. Hifpanic. drach. fs. Pulv. Scillarum gran. x. Calomel. p. gran. iv. Syr. Simp. q. s. f. Pil. x.

320

She perfevered in the ufe of the pills regularly till the 2d of March, when fhe had almost recovered her ufual state of health, only her countenance remained pale. The pills were repeated without the *calomel*; and she took two table spoonfuls of the decoction of the bark, thrice a day till the 20th of March: being then restored to perfect health, she was dismissed.

CASE III.

Robert Horfley, in Vine-lane, aged eight years, was admitted to the Difpenfary on the 3d of July. I was informed that, about three weeks before, he had laboured under the Scarlet Fever, which only confined him for a few days. He however recovered flowly, and at the end of a fortnight became dropfical.

21*ft day of the difeafe*. His pulfe was frequent, his countenance pale, and leucophlegmatic. His whole body, but more particularly his legs, thighs, abdomen and fcrotum were dropfical. He was very Y breath-

breathlefs, and made little urine. Two ounces of the *infufum fennæ*, with one drachm of fquill vinegar, were ordered to be taken in the morning.

22*d day.* The medicine vomited once, and operated three times by ftool. The fwellings however were nothing diminifhed, and he continued very feeble, feverifh, and breathed quick. A fpoonful of the following julep * was ordered to be taken every three hours.

24th day. He made much urine fince he began the julep; the dropfical fwellings had fubfided in every part, except in the fcrotum. The purge was ordered to be repeated; and the diuretic julep was continued on the intermediate days.

By the regular ufe of thefe medicines, his refpiration became free, and the dropfical fwellings were totally reduced in five days. On the 29th day of the difeafe, he had a hæmorrhage from the nofe; and being feeble

> * R. Aq. Menthæ Vulg. Simp. unc. iv. Sal. Diuretic. drach. i. Acet. Scillit. drach. iii. M.

feeble and feverish, the decoction of bark with the *fal. diuretic.* was ordered instead of the fquill julep.

SCARLET FEVER, &c.

323

Her

On the 33d day of the difeafe, as the anafarcous fwellings had recurred, the purges were ordered at proper intervals. On the 39th day, every fymptom unlefs weaknefs was removed; the bark and gentle exercife were enjoined. He gradually recovered his health and ftrength; and on the 13th of August was difmissed, being the 63d day from the commencement of the fcarlet eruption,

CASE III.

Ann Walter, in the *Caftle-garth*, aged eight years, was admitted to the Difpenfary on the 24th of August. She had laboured under the Scarlet Fever and Sore-Throat three weeks before. After the ceffation of the fever, she continued languid, and about the 14th day from the commencement of her difease, her face began to swell, and afterwards her whole body. When I visited her, she was univerfally anasarcous, and the abdomen afcitical.

Her refpiration was quick. She was exceedingly feverifh; made little urine; vomited almost every thing she drank, and was costive. A mercurial bolus * was directed at bed-time; and a spoonful of an antiemetic julep † to be taken frequently.

23d day of the difease. The vomiting abated, and she had three stools from the bolus.

24th day. The vomiting recurred with violence; her face was more ædematous, and the maxillary glands enlarged. Mint tea, with fpirit of nitre, was ordered for common drink, and the julep was repeated.

25th day. The vomiting difappeared; but the dropfical fwellings continued. The mercurial bolus was repeated.

26th day. The vomiting recurred, but in a flight degree. She had three ftools; the cuticle

> * R. Calomel. p. gran. iii. Conferv. Rofar. q. s. f. Bol.
> † R. Julep. Salin. unc. iv. Sp. Nitri Dulc. drach. ii.

Tinct. Thebaic, gutt. xii. M.

SCARLET FEVER, &c. 325 cuticle kept peeling off in thick fcales; and the fwelling of the belly had abated.

27th day. Little alteration; the mercurial was ordered to be given at bed-time, and the *infuſum ſennæ* in the morning.

28th day. The vomiting recurred with fo much violence, that the purging infusion was not given. She was very feverish and feeble. A spoonful of the decoction of the bark, with a faline draught, was prescribed every two hours.

29th day. She refufed to take the medicine; the vomiting continued; the dropfical fwelling increased; she had more fever, and breathed with the utmost difficulty. A blifter was directed betwixt the shoulders; a plaster with theriac and campbor was applied to the pit of the stomach; and the saline julep, formerly prefcribed, was repeated.

30th day. The vomiting had abated; the blifter difcharged much ferum; her refpiration was better; but her pulfe was 128, and the whole body continued anafarcous.

32d

32d day. She was feized with a moft violent orthopnæa, and troublefome fhort cough. The dropfical fwellings increafed; fhe made little or no urine; and fhe was frequently delirious. Being coftive, a clyfter was injected; and a fpoonful of the faline julep, with acctum fcilliticum, was directed to be given as often as fhe could be prevailed upon to take it.

34th day. The fever, difficulty of breathing, and cough continued: fhe made more urine; the blifter difcharged much ferum; but the dropfical fwellings feemed to increafe. As the parts where the blifter had been applied had a bad afpect, the bark, joined with *fp. nitri dulc.* and cordials, was prefcribed. — For the three following days her refpiration was eafier; the blifter continued to difcharge much ferum, and fhe took her medicine better than could have been expected.

On the 39th, the vomiting recurred; her refpiration became rattling; and many purple fpots appeared on her body, which was uni-

univerfally ædematous and bloated. On the following morning fhe was relieved from her fufferings; and immediately after death, the whole back, neck, and thighs, turned of a deep violet colour.

After the above detail of the fymptoms of putrefaction, which took place in her habit in general, it is almost unneceffary to mention, that the fore, occasioned by the blifter, became gangrenous the day before death, notwithstanding the humane attention of Mr Anderson, Surgeon to the Difpensary, who gave her every affistance that his art could afford.

CASE IV.

Thomas Wood, aged four years, who lived in a lane by the Quay, was admitted to the Difpenfary on the 24th of August. He had laboured under the Scarlet Fever and Sore-Throat for eight days. The tonfils were still inflamed and ulcerated, and the whole neck was ædematous. His pulse was feeble, and very frequent; his eye-lids were fwelled; and the cuticle kept peeling off in Ya thick

328 CASES OF THE

thick fcales. His belly was moderately loofe from the beginning. Two table fpoonfuls of the decoction of bark were prefcribed every three hours.

9th day. His face, arms, hands, and the cellular fubftance over all his body much tumefied. He coughed frequently; rattled in his breathing; made no urine; and was coftive. The infufion of fenna, with acet. fcillit. was ordered to be given in fpoonfuls till it operated.

10th day. The ulcerations on the tonfils were almost gone. The dropfical fwelling had abated; but he was feeble, leucophlegmatic, and still made very little urine. Two table spoonfuls of the following were ordered every three hours*.

On the 13th, the fever was removed, but he was more anafarcous; the purging infufion was therefore ordered at fuch diftances as his ftrength could bear; and the preparation

> * R. Infuf. Peruvian. unc. vi. Acet. Scillit. Extract. Glycyrrhizæ ana drach. ii. M.

SCARLET FEVER, &c. 329 ration of the bark was continued on the intermediate days.

On the 14th of September, being the 28th day from the commencement of his difeafe, he was difmiffed perfectly cured.

CASE V.

Adam Ewart, in the *Caftle-garth*, aged five years, was admitted on the 15th of August, being the 3d day of his difease. His throat was inflamed, and he swallowed with difficulty; but no floughs could be observed. His skin was hot and dry, and his pulse very quick. The *pediluvium* was directed, and a spoonful of the emetic julep prescribed every three hours.

4th day. Some fpecks were obferved upon the toufils; but as the action of the veffels was ftrong, the julep was continued.

5th day. The throat was almost well; but as he was still feverish, the cortex was prescribed in powder, and in infusion. 8th day. The fever continued, and his face, legs, and arms were anafarcous. The following purgative* was ordered, at feparate dofes, in the morning.

On the 11th day, the anafarcous fwellings ftill continuing, the purge was repeated, which vomited him feveral times. His ftrength feemed to be upon the decline, notwithftanding the ufe of the bark; and the fwellings rather increafed, and he made little urine. A table fpoonful of the *julep*. *fcillitic*. with *fal. diuretic*. was prefcribed every two hours.

From this time, he voided his urine in large quantities; the fwellings gradually diminished; and by the 23d day, he was restored to health.

CASE VI.

Sarah Wilfon, in Sandgate, aged eight years, was admitted to the Difpenfary on the 30th of September. She had been feized

> * R. Infus. Sennæ unc. i. Tartar. Emet. gran. fs. M.

SCARLET FEVER, &c. 331

feized with the Scarlet Fever and Sore-Throat three weeks before. After the efflorefcence difappeared, fhe continued peevifh, and weak; difcharged thin matter from her ears, and at laft became leucophlegmatic. When I faw her fhe was alfo deaf, and had fwellings under each ear, which I was told, had diminifhed in fize fince the difcharge took place. She was feeble; became feverifh at nights, and the runnings from her ears were purulent. A purge was directed, and the bark to be taken, in fubftance, on the intermediate days.

On the 8th of October the dropfical fymptoms were removed; and on the following day the fwellings under the ears were fcarce perceptible; but fhe was ftill deaf, and the purulent difcharge continued; milk and water was ordered to be frequently injected into the auditory paffages, and the cortex continued.

On the 26th of October, one of the auditory bones of the right ear came away; and on the morning her mother brought it to the Difpenfary, where it was examined in

332 CASES, &c.

in the prefence of Mr Anderfon, furgeon, and Mr Stuart, apothecary to the inftitution.

On the 9th of November, the purulent difcharge from the ears had almost ceased; and I was pleased to find that she had not entirely lost her hearing.

On the 16th of November, much purulent matter being still discharged from the right ear, an injection with *aq. calcis* and *tinct. myrrbæ* was prescribed; and the cortex was continued thrice a day.

Her health being reftored, and having no complaints unlefs the difcharge from the ear, I thought it unneceffary to continue my vifits; fhe was therefore difmiffed.

I called upon my little patient in the end of February following: the right ear ftill difcharged purulent matter; but fhe heard pretty diftinctly, and returned proper anfwers, even when placed at a diftance, and when the left ear was filled with cotton. Other patients however were not fo fortunate; for at prefent two children in this town

town remain quite deaf, from fimilar affections, the confequence of the Scarlet Fever.

From this cafe, it may be concluded, that the *membrana tympani* is not abfolutely effential to hearing; and that found may be communicated externally to the auditory nerve, when this membrane is deftroyed.

SECT. V.

AN ACCOUNT OF THE SUCCESS OF THE PRACTICE WHICH HAS BEEN RECOM-MENDED IN THE SCARLET FEVER, &c.

Having illustrated the method of cure which has been proposed, by the narration of particular histories, I shall now proceed to give a faithful account of the event of the disease of each patient whom I attended, labouring under the Scarlet Fever and Ulcerated Sore-Throat.

Of thirty-fix* patients whom I attended in private practice, thirty-two were reftored to

* I attended, in autumn 1779, fix patients, in private practice, labouring under the Scarlet Fever and Sore-Throat, whose cases terminated fuccessfully; but they are not included in the above number.

to health, and *four* died: And of *ninety-five* who came under my care at the Difpenfary, *eighty-one* returned thanks for their cure; *one* was difcharged for irregularity; and in *thirteen* the difeafe terminated fatally.

It has been remarked, that the affiftance of a phyfician was feldom afked, unlefs the difeafe affumed a dangerous appearance; and from the cafes which have been related, it will appear, that a great proportion of those recovered, who were in this fituation.

But many applied when the difeafe had been neglected, the ftrength exhaufted, and when few refources could be found from medicine. Some, however, who could be brought to follow directions, recovered contrary to expectation; but in moft inftances of this kind, the patients were incapable of taking medicine, and it was my lot to be the unfortunate fpectator of irremediable diftrefs. It will not be improper to give a fhort account of fuch cafes, as they will tend further to explain the malignant nature of the epidemic, and afford the medical reader an opportunity of judging of the merits SUCCESS OF THE PRACTICE. 335 merits of the plan of treatment which has been recommended.

* I. A girl, aged nine years, caught the contagion from her brother, whofe cafe has been related, No. V. p. 297. She was feized with fhivering, pain in the throat, fucceeded by ficknefs, vomiting, and delirium. On the following morning her pulfe beat 130 pulfations in a minute; the tonfils were inflamed and covered with floughs; the maxillary glands were enlarged, and fhe was infenfible. A vomit was prefcribed, a gargle was ordered to be injected frequently, and immediate recourfe was had to the bark; but fhe could never be prevailed upon to take the last medicine, in any form, in fufficient dofes. On the 4th day, fhe was comatofe, and had a diarrhoea. On the 5th day, her eyes loft their luftre; the ulceration of the throat had a bad afpect; the purging difappeared, but her respiration was very frequent and rattling, and the was alternately comatofe and delirious. On the 6th day, her neck was œdematous; her countenance bloated; the maxillary glands very much fwollen; her pulse small, and

and feeble; and her breath fetid. Her voice was hoarfe, and thin acrid matter was difcharged from her nofe. On the 7th day, her countenance looked greafy; the glands were more fwollen, and refpiration very threatening. Next day, her mouth and throat became black; her eyes were fwollen; her hands and feet remarkably tinged, and her body was interfperfed with livid ftreaks. She died on the evening of the 9th, and foon after death the corpfe became livid.

* II. A young man, aged about fixteen, was feized in the morning with giddinefs. head-ach, vomiting and pain of his throat. and inftantly became delirious. At night his whole fkin was covered with the fcarlet rash. On the morning of the 2d day his apothecary prefcribed a laxative. He paffed his ftools and urine involuntarily through the day, and lay in a comatofe state. At night his respiration became rattling; his relations were alarmed, and I was fent for. He lay fpeechlefs; and his pulfe was fo obfcure, that it could not be reckoned. His face was clammy and bloated, and his extremities cold. The rafh was livid,

livid, he breathed as if he had been ftrangling, and could not fwallow. Some warm wine was injected into his throat with a fyringe, part of which he got over with much gulping. He was fupported in this manner during the night, and died on the morning following.

* III. A boy about four years old, was feized in the morning with ficknefs, vomiting and diarrhoea, and complained of forenefs in his throat. In the evening his fkin was covered with the fcarlet efflorefcence. On the morning of the 4th day I first visited him with Mr Leighton. The purging still continued, and was very offenfive. The parotids, the maxillary glands, and the whole neck were much fwollen. The tonfils were covered with foul afhcoloured floughs, and almost touched each other, however he fwallowed with tolerable eafe. He had alfo' a running of fharp matter from the nofe which excoriated the upper lip. His voice became hoarfe, and every fymptom increafed in malignity, notwithstanding the use of the bark, which was exhibited liberally; and which he took Z with

with great perfeverance. He died on the morning of the 9th day.

IV. John Leech, in the Caftle-garth, aged two years, was admitted to the Difpenfary on the 10th of June, being the 6th day of the difeafe. He laboured under fymptoms of dentition, and two of the molares began to protrude. He was covered with the fcarlet rafh, the tonfils were much fwelled, and a little ulcerated. After the exhibition of an emetic, a gargle and the infufion of bark were ordered. On the 10th day, the affection of the throat was almost removed; but the maxillary glands fwelled more, and though the fever was moderate, he did not feem to recover. On the 13th day his tongue and fauces became black, the angles of the lips ulcerated, his countenance was pale and puffed up, and purulent bloody matter iffued from the throat, when his tongue was preffed. His refpiration became rattling, he coughed much, and died on the 15th day of the difease.

V. Elizabeth Watson, in the Castle-garth, aged seven years, was admitted to the Dispensary

penfary on the 25th of September, being the 3d day of the difeafe. She had a plentiful rafh, vomited much bile, the tonfils were deeply ulcerated, and fhe was delirious. After the operation of an emetic, the bark was prefcribed, but fhe could not be prevailed upon to take it in any form. On the 6th day, the ulcerations became livid; the rafh was interfperfed with purple ftreaks, and fhe expired in the evening.

VI. Jane Robfon, in Sandgate, aged fifteen months, was admitted to the Difpenfary on the 3d of October, being the 9th day of the difeafe. Her throat was much ulcerated, and part of what fhe drank returned by the nofe. She was very feverifh, much exhaufted, hoarfe, wheezed in her breathing, and coughed almost inceffantly. She had a large fwelling below the right ear, and purged frequently. On the 13th day, purulent matter was discharged from the right ear, and the fwelling fubfided. The catarrhal fymptoms increased; she refused every kind of aliment, and died on the 19th day of the difeafe. VII. Mary Williamfon, in Sandgate, aged eight years, was admitted to the Difpenfary on the 5th of October, being the 6th day of the difeafe. The efflorefcence was ftill full; her hands were red and tumefied, and her countenance bloated. The parotid and maxillary glands were fwollen, and her whole neck was cedematous. Her throat was much tumefied, and of a livid colour. Her pulfe was feeble, and funk; fhe was delirious, and troubled with great inquietude; her ftools were intolerably offenfive, and fhe voided them without giving notice. She refufed both wine and medicine, and died on the following morning.

VIII. Alexander Dryburgh, in Sandgate, aged two years, was admitted to the Difpenfary on the 24th of October, and on the 7th day of the difeafe. The velum pendulum and tonfils were much fwelled, and fome ulcerations were obferved on the uvula. His face was œdematous, the maxillary glands hard, and much enlarged, and his pulfe was very quick and feeble. No rafh. On the 9th day, the whole throat was covered

vered with aphthous ulcers. His face was fo much fwelled, that he could not open his eyes; his pulfe was fcarcely perceptible, and he died in the evening. Next morning his back and extremities were livid.

IX. Jane Taws, in Sandgate, aged two years, was admitted to the Difpenfary on the 24th of November, being the 14th day of the difeafe. In the beginning fhe had a plentiful rafh, which continued for four days. She was now reduced to a mere skeleton. The velum pendulum palati was perforated by ulcers in two places; fhe was hoarfe, coughed inceffantly, rattled in her breathing, and died on the morning of the 16th day.

X. Thomas Gilchrift, in Gallowgate, aged three years, was admitted to the Difpenfary on the 27th of February, 1779, being the 8th day of the difeafe. He had a purging from the beginning. The maxillary glands were much fwelled, and the uvula and the angles of his lips ulcerated. His face was pale and puffy, and thin acrid matter was difcharged from his eyes, ears and nofe. He was 23 hoarfe;

hoarfe; every attempt to fwallow brought on coughing, and part of what he drank returned by the nofe. On the 9th, his eyelids were much fwollen and livid, and the *tunica albuginea* blood-fhot. Circular purple fpots, of the fize of a fhilling, were obferved upon his elbows, and his fkin was covered with livid ftreaks. His breathing was laborious and rattling, and he died in the evening. Next morning, when I examined his body, his arms, to the finger ends, were tinged of a purple colour, which difappeared on preffure; and the corpfe was very livid about the neck and on the back.

XI. John Hewit, in the *Caftle-garth*, aged three years, was admitted to the Difpenfary on the 8th of August, being the 14th day of the difease. He was exceedingly feeble; his face and legs were anafarcous, and he was very feverish and delirious in the night. To these fymptoms were added sickness and vomiting. On the 19th day, he fell into convulsions; his breathing became laborious and rattling, and he expired in the afternoon.

XII. Peggy Foster, aged two years, three weeks after the commencement of the Scarlet Fever, became anafarcous. But as fhe was able to go abroad, thefe complaints were not much regarded by her parents. She was admitted to the Difpenfary on the 21ft of August. For two days before I visited her, fhe had been confined to her bed, and was exceedingly feverifh and afthmatic. She now laboured under the most violent orthopnoea, her whole body was leucophlegmatic, and fhe made little or no urine. A blifter was applied betwixt the fhoulders, and a diuretic mixture with fquills was prefcribed. The difficulty of breathing however increafed, and fhe died eleven hours after her admiffion to the Difpenfary.

XIII. Thomas Slater, in the Caftle-garth, aged two years, was admitted on the 22d of September, being the 10th day of the difeafe. He was very feverifh and exceedingly debilitated. His face and legs were fwelled, the maxillary glands enlarged, he breathed with great difficulty, and coughed much. These complaints were relieved by a vomit, Z4

344 CONCLUSON.

a vomit, and an expectorating mixture, with diuretics. On the 17th day the difficulty of breathing returned, he refused every medicine, his face became exceedingly œdematous, and he died on the 19th.

The four remaining cafes which terminated unfortunately, have already been related in the former fection, under No. III. p. 291; VI. p. 300; IX. p. 306; and III. p. 323.

CONCLUSION.

Having given a full account of the Scarlet Fever and Sore-Throat, both as it came under my obfervation, and as it has been defcribed by fome of the moft approved authors; having illustrated the method of cure which was found most fuccefsful, by a great variety of cafes, and having related the event of the difease, in each patient, I shall conclude with the following inferences.

I. The Scarlet Fever is a contagious difeafe, and almost always attended with a Sore-

CONCLUSION.

Sore-Throat, which is fometimes eryfipelatous, fometime ulcerated, and fometimes of a putrid and gangrenous nature. On the 1ft, 2d, 3d, or 4th day, a red eruption appears upon the fkin, and after continuing for three, four or more days, goes off in branny or thick broad fcales; and after the ceffation of fever, the difeafe frequently terminates in dropfy*.

II. The Scarlet Fever may appear at any time of the year; but most commonly begins in the fummer or autumn, and generally continues throughout the winter.

III. Altho' great diverfity obtains in the Scarlet Fever, yet the most important distinctions

* The character given of the Scarlet Fever, in our nofological fystems, conveys no idea of the difeafe, except the mild species observed by Sydenham. But De Haen, has defined it very properly in the following words. "Est febris acuta, exanthematica, rubras, easdemque la-"tas, maculas proferens, organa deglutitionis non raro impetens, Epidermidis in desquammationem abeuns, & "infamis præcipue periodo fua altera, unius, alterius, "tertiæ, & ultra septimanæ, qua tumore corporis vario, "anxietate, debilitate, hominem non raro in longe majus diferimen, quam in periodo priore, conjicit. Infantilis morbus appellatur, quemadmodum Variolæ: ut vero "hæ, fic & ille, haud infrequenter adoritur adultos." Rat. Medend. Continuat. p. 60.

346 CONCLUSION.

tions in practice are to afcertain, 1. When the difeafe is of an inflammatory nature; and 2. When it is attended with a difpofition in the throat, in particular, and in the fyftem in general to putrefaction.

IV. In the treatment of the mild fpecies of Scarlet Fever, as defcribed by Sydenham, little more is neceffary than a proper attention to regimen.

V. In the Scarlet Fever attended with eryfipelatous inflammation of the throat, without floughs or ulcerations, antimonials given in fuch dofes, as to prove gently emetic, an antiphlogiftic regimen, and detergent gargles, are the chief remedies to be depended on *.

VI. In the Scarlet Fever attended with a mild Ulcerated Sore-Throat, in the beginning, and while the action of the blood veffels is ftrong, the fame remedies as above are indifpenfably requifite; and as foon as the action of the veffels is abated, the chief dependance ought to be placed in the bark. VII.

* The Scarlet Fever of *Plenciz* feems to be of this kind. See Sect. II. p. VII. When the Scarlet Fever is attended with gangrenous ulcers in the throat, and a difpofition to putrefaction in the fystem, the bark ought to be prefcribed in large dofes, and an antifeptic cordial regimen purfued from the beginning.

VIII. Though the above general rules, (IV. V. VI. VII.) with refpect to the method of cure, are the refult of experience, yet, in a difeafe, which affumes fuch a variety of fymptoms, and appearances, the proper method of treating particular cafes must depend upon the fagacity and judgment of the physician; and a careful attention to the nature of the epidemic.

POSTSCRIPT.

SINCE the preceding pages were prepared for the prefs, I have with much pleafure perufed An Account of the Scarlet Fever and Sore-Throat by Dr Withering, and a chapter on the fame fubject by Dr Cullen, in his First Lines of the Practice of Physic. A fhort comparison of the Scarlet Fever, as obferved by these authors, with our epidemic, may not be improper; as it will shew the great variety which obtained in this difease, in different fituations of this is fland, and nearly at the same period of time.

The Scarlet Fever first appeared at Birmingham about the middle of May, 1778; and prevailed to the end of November following. From the defcription with which we are favoured*, it feems to have had a greater analogy to the Scarlet Fever of Plenciz + than to our epidemic. The fkin was fmooth, without pimples or pufiles, and was fo intenfely red on the 3d day, that the face, body, and limbs of the patient resembled a boiled lobster in colour, and were evidently fwollen. The eyes alfo partook more or lefs of the general rednefs. The velum pendulum palati, the uvula, the tonfils and gullet were red and tumefied. No real ulcerations were observed on these parts; but sometimes collections of

* See Dr Withering's Account of the Scarlet Fever and Sore-Throat, &c.

† See p. 233.

of thick mucus were perceivable, efpecially on the back of the *afophagus*, greatly refembling the floughs in the Putrid Sore-Throat; but thefe were eafily wafhed away by any common gargle. During the whole courfe of the fever, the pulfe was quick, fmall, and uncommonly feeble; the urine in fmall quantity, but fcarcely differing in appearance from that of a perfon in health. The fubmaxillary glands were enlarged, and rather painful when preffed with the fingers. —And after the ceffation of fever, abfceffes were not uncommon, on one or both fides of the neck, under the ears.

In October, when the air became colder, the fcarlet colour was lefs frequent. Many patients had no appearance of it at all; whilft others, efpecially adults, had a few minute red pimples, crowned with white pellucid heads*; but thefe appeared only in parts

* During the prevalence of the Scarlet Fever and Ulcerated Sore-Throat at Newcastle in 1778, no such fymptom as the above was observed. But in the winter of the following year, I attended a patient in the neighbourhood, who received the infection from his children; and in whom the fcarlet eruption was of a very high colour, and the pimples crowned with white heads. As his case varied very much

350

parts where the fkin is most tender. The affection of the throat, in fome patients, feemed to extend down the gullet to the ftomach;

much from those which have been related in the 3d fection, I shall introduce it in this place.

Mr J. aged thirty-five, after being indifpofed for fome days, on the evening of the 4th of December, 1779, was feized with laffitude and chilnefs, fucceeded by violent head-ach, pain in his throat, intenfe thirft, and a burning heat all over his body. He went to bed, drank plentifully of warm diluents, and fell into a profufe fweat, which relieved the head-ach and fore-throat. In the morning he obferved an eruption on his arms and breaft, and through the day had 15 loofe ftools. At bed-time he took an opiate, by the advice of Mr Leighton, which checked the purging: in the night the febrile complaints ran high; his fkin was intenfely hot, and itched much; and his ideas were confufed.

On the morning of the 3d, he had a remiffion, as ufual; but through the day had an uncommon wearinefs, and was chilly, notwithstanding he complained of a burning heat in his skin. In the evening he took an emetic; but had a restless night from the intolerable heat and itching over all his body.

On the 7th of December, being the 4th day of his difeafe, I vifited him with Mr Leighton. He was lying in bed with his cloaths on, and his pulfe beat 112, pretty firm; he fighed much, and complained of oppreffion about the breaft. When he got up, and attempted to walk, he became inftantly fick and faint, and his pulfe very feeble. His face and arms appeared puffed; the rafh was univerfal over his body, and upon his arms and breaft ran into blotches, which confifted of red pimples; but here and there it was of a dull colour. His fkin was very hot; his tongue clean and moift; his throat of a natural appearance,

ftomach; in others it fpread itfelf down the windpipe to the lungs, occasioning cough and peripneumonic fymptoms; and in

ance, and not the leaft fwollen : he was thirfty, very anxious, and dreaded the return of the night. Two table fpoonfuls of the following were ordered every three hours : R. Julep. Salin. unc. viii. Tart. Emet. gr. i. Conf. Cardiac. drach. i. M. In the beginning of the night, the heat and itching of the fkin were more intolerable than ever, and his ideas very much confused. The julep purged him very feverely, which he faid removed the itching, and towards the morning he fell into a refreshing fleep.

On the 5th day, I was informed that the efflorefcence over all his body was of a full fcarlet colour; and that he had continued a fpoonful of the julep, which now did not purge him: an opiate was ordered at bed-time; but he had no fleep; the heat, itching, and pricking pains of the fkin were very diffreffing; his ideas were more confused, and at times he fpoke incoherently.

On the 6th day I vifited him. The efflorefcence was now very plentiful; in fome places of a full fcarlet colour; in others of a dull crimfon hue; in fome parts puffular, and in others fmooth. The fkin of his whole body was evidently fwollen, particularly his arms, thighs, and legs, which were very painful when preffed with the fingers. The fcarlet pimples on every part of his body, except the face, were crowned with white heads, which contained a *milky fluid*. His pulfe beat 120, his tongue was clean, the colour of his eyes, the noftrils, and *fauces* natural. He had made little urine from the beginning of his complaints, and continued feeble and much difpirited. Two ounces of the decoction of the bark, with *fal. diuret*. and *fp. nitri dulc*. were prefcribed every two hours.

These medicines he continued regularly till the 16th day of the disease, which promoted a flow of urine, and improved his appetite.

in others its progrefs along the *Euflachian* tube was indicated by fharp pains in the ear.

These were the most usual fymptoms which attended this epidemic; but for a more particular description, I must refer the reader to the work itself, which contains much useful information.

The diftemper frequently affumed a more fatal form: In children, the delirium commenced a few hours after the feizure; the fcarlet colour appeared on the 1ft or 2d day, and they died early on the 3d. In adults, the rapidity

On the 7th day, the efflorefcence became brown, and fcaled off on the fuperior parts of his body. A defire for food returned; he flept well at nights, but a hoarfenefs came on every afternoon till the 12th day of the difeafe, which difappeared in the morning.

After this he was able to go abroad; the defquamation over his body was not completed till about the 6th day of January, 1780: And I was informed by a letter, dated on the 11th of the fame month, that he was in perfect health, and that the cuticle was ftill peeling off from his feet.

Four of his children, who were recovering when I vifited him, in the beginning had great inflammation of the tonfils, and much fwelling of the maxillary glands. His brother had the difeafe, attended with as high a coloured efflorefcence, and many red pimples with white heads: in him the difeafe was equally violent, but without a Sore-Throat; and he alfo recovered.

Postscript.

rapidity of the fever and delirium was fuch, that they died on the 4th or 5th day, effecially if a purging fupervened. Some furvived to the 8th or to the 11th: in all these cases the throat was but little affected, and the eyes had an uncommon equable, shining redness, refembling that which is remarked in the eye of a ferret.

The difeafe was frequently fucceeded by dropfical fwellings, of the *anafarcous* kind; fometimes by an *afcites*. In fome the dropfy affected the brain, producing coma-vigil, delirium, and blindnefs. In others it fell upon the lungs, and produced every fymptom of the true hydrops pectoris.

The ingenious author confidered the difeafe to be of an inflammatory nature. He however found bleeding to be of no fervice, and purgatives pernicious. Sweating was attended with no advantage, and the bark and cordials did harm. He therefore placed his chief confidence in repeated vomits of *ipecacuanba* combined with *tartar emetic*, and in diuretics, efpecially the *Seneka* root, and diluted folutions of the fixed alcaline falts.

Dr

Dr Cullen, in the 2d volume of the First Lines of the Practice of Phylic*, just published, informs us, that in the course of 40 years, he has feen the Scarlet Fever five or fix times prevailing as an epidemic in Scotland, and attended with an Ulcerous Sore-Throat, in almost all the patients affected. " That even in fome inftances, the ulcers " of the throat were of a putrid gangre-" nous kind, and at the fame time the dif-" ease, in all its fymptoms, resembled very " exactly the Cynanche Maligna." The Doctor however is perfuaded that they are contagions specifically different; and he has formed this opinion from the following confiderations.

"There is a fcarlet fever entirely free from any affection of the throat, which fometimes prevails as an epidemic; and, therefore, that there is a fpecific contagion producing a fcarlet eruption without any determination to the throat.

"Even the Scarlatina, which, from its "matter being generally determined to the "throat,

* Chap. vi. p. 89.

" throat, may be properly termed Anginofa, " has, in many cafes of the fame epidemic, " been without any affection of the throat; " and, therefore, the contagion may be fup-" pofed to be more efpecially determined to " produce the eruption only.

"Though in all the epidemics which I "could alledge were those of the Scarlatina "Anginosa, there have been some cases "which, in the nature of the ulcers, and "in other circumstances, exactly refembled "the cases of the Cynanche Maligna; yet, "I have as constantly observed, that these "cases have not been above one or two in "a hundred, while the rest have all of them "been with ulcers of a benign kind, and "with circumstances hereaster to be de-"foribed, somewhat different from those "of the Cynanche Maligna.

"On the other hand, as I have two or three times feen the Cynanche Maligna epidemically prevailing, fo, among the perfons affected, I have feen inftances of cafes as mild as the cafes of the Scarlatina Anginofa commonly are; but here the A a 2 " pro-

356

" proportion was reverfed; and thefe mild " cafes were not one fifth of the whole, " while the reft were of the putrid and ma-" lignant kind.

"It applies to the fame purpofe to obferve, that, of the Cynanche Maligna, most of the instances prove fatal, and, of the Scarlatina Anginofa, a very few of the cafes prove fo."

The opinions of fo eminent a phyfician, I am fenfible deferve the greateft refpect; but the arguments brought in fupport of them, however ingenious, are, in this inftance, far from being conclusive; they have therefore produced no alteration in the fentiments which I delivered, towards the end of the fecond fection of this effay: for by a parity of reafoning, the diftinct fmall-pox might be proved to be a contagion, fpecifically different from the confluent; or the putrid meafles * from those which partake of an inflammatory nature.

But

* See Dr Watson's paper on the measles. Lond. Med. Obf. vol. iv. art. xi. But the Scarlet Fever and Sore-Throat which Dr Cullen has fo often obferved epidemic in Scotland, feems to have been, in general, of a very benign nature, and probably in this refpect differed very little from the Scarlet Fever which was prevalent in Roxburghfhire *.

The difeafe began with chilnefs, and feldom with any degree of anxiety or vomiting. Early in the diftemper fome uneafinefs was felt in the throat, and deglutition became difficult. On looking into the fauces, a rednefs and fwelling appeared, approaching to the state of these symptoms in the Angina Tonfilaris; but in the Scarlet Fever, there was always more or lefs floughs. On the 3d or 4th day, the fcarlet eruption appeared on the skin, in the same form as in the Angina Maligna, and, after four days, ended in a mealy defquamation. At this time the fever commonly fubfided, and fome degree of fweat came on. The floughs continued for fome days, but falling off, difcovered the fwelling abated, and an ulcer formed on Aa3 one

* See note, fect. ii. p. 247.

one or both tonfils; and foon after the fever had fubfided, thefe ulcers healed up entirely.

When the eruption difappeared, it frequently happened, that, a few days after, the whole body was affected with an anafarcous fwelling, which we are told foon fubfided, and feldom required any medicine.

During the time that the Scarlet Fever and Sore-Throat was epidemic, efpecially on its first fetting in, we are informed that there were always a few cases, in which the disease approached very nearly to the nature of the *angina maligna*, and it was only in fuch circumstances that it was attended with any danger.

With refpect to the cure of the diftemper, when the fymptoms are nearly the fame with those of the angina maligna, Dr Cullen recommends the fame treatment, which he directed in the later difease.

In the ordinary state of the Scarlet Fever and Sore-Throat, which the Doctor observed,

an

an antiphlogiftic regimen was commonly all that was neceffary, avoiding on the one hand the application of cold air, and on the other any increase of external heat. But when the fever was confiderable, with much fwelling of the tonfils, he recommends bleeding, especially in adults. He however puts the greatest dependance in emetics in nauseating doses, in keeping the belly open, and the frequent use of detergent gargles.

SINCE the preceding fheets were printed, I have perufed Doctor Cotton's letter to Doctor Mead on a particular kind of Scarlet Fever prevalent at St Alban's near London, in the year 1748, which I procured with great difficulty. This will be a fufficient apology for what I have advanced at page 239; and for this author's accurate account not being inferted in its proper place.

*

The difease made its appearance about the latter end of September; at first chil-A a 3 dren

dren were only feized; but it afterwards attacked adults. In general the first fymptoms were ficknefs, vomiting and purging. A Sore-Throat either attended these discharges, or immediately followed. The tonfils, parotids, and maxillary glands haftily fwelled to a confiderable degree : and upon looking into the mouth, there were frequently feen, especially after the difease was a little advanced, ulcuscula fcattered up and down the fauces, which were pretty broad upon and about the tonfils, fuperficial, and covered with a whitish flough. The eyes appeared watery, and the countenance, particularly the eye-lids were puffed up, as in the meafles. In many the arms, hands, and neck were puffed up and likewife fwelled. In fome alfo a cough accompanied the preceding fymptoms.

The fcarlet efflorefcence, in fome appeared immediately on the attack of the difeafe; not always gradually as in other eruptive difeafes; but in fome it was fudden, univerfal, and of an intenfe red. In fome there intervened one or more days between the first fickening and the fcarlet efflo-

Postscript.

efflorescence; and in some it was partial and gradual in its advances. The legs and thighs were fpotted up and down with fpots of various dimensions, some as large, or larger than a fix-pence, while the trunk of the body was covered with fuch an infinite number of them, and fo clofely fet together that no interstices appearing, the body was in fome perfons as red almost as if it had been dipped in blood. In others the fcarlet efflorefcence was trifling as to the degree of colour; and fo very flightly was the fkin tinged, that the difeafe was known more from the collateral fymptoms, than from the efflorescence. all complained of fudden lois of firength,

The fcarlet efflorefcence not only differed as to degree in different perfons, but even in the fame patient; appearing on the face, neck and breaft, even with the fuperficies of the fkin (*eryfipelas*-like) at leaft fo far as the eye could difcover; while in other parts, the eruptions were prominent, and the cuticle felt rough with all the afperity of *fifb-fkin*, that fpectacle-cafes are made off.

mitated, in tomo measure, on the still of

The

in forme it was parti

The pulse in general was very quick and fmall; the thirst intense; and the greater part of those who laboured under the difeafe, had a fenfation of burning heat upon the fkin. But even with all this heat, and increased celerity of the blood's motion, the tongue was commonly moift, and but flightly furred. Some underwent extreme anxiety; fome were delirious for four or more days together. Others were comatofe, and when awaked to drink, immediately relapsed again. Several on the contrary were fleepless whole days and nights fucceffively without any delirium. Almost all complained of fudden lofs of ftrength, and great dejection of fpirits.

The cuticle peeled off as in other Scarlet Fevers; and many for a long time complained, that their bodies were as fore within, as without. Such a fenfibility indeed they fuffered, as rendered them quite unhappy.

When the difeafe was very violent, it terminated, in fome measure, on the 4th or 5th

Postscript.

5th day; that is, at that period it had arrived to its height and was on the decline. In few or none did the fever leave the patient fo totally, but it recurred, once, twice, or more the evenings following; and grew fo mild at each return, as to be little more than barely noticed : at which time too, all the glandulous swellings commonly vanished. In some, although the fever evidently remitted of its feverity on the 4th, or 5th day, its returns were of more hours duration and higher in degree; and a large fhare of inquietude continued, even to the 8th or 9th day. In one perfon the delirium continued after the fever was off, the fkin cool, the pulfe flow and regular, and the efflorescence dying away. In another, when the fever was past the height, the parotids began to fwell for the first time, and continued to enlarge for three days fucceffively; when fuddenly they fubfided, in a night's time, one half of their increased magnitude. In two perfons after the ceffation of fever, the tumor of the parotids continued; and, a fortnight or three weeks afterwards, fuppurated largely.

sch day; that is, at that, period it had

In fome the dejection of fpirits, which had accompanied the difeafe through all its ftages, ftill continued, when the diftemper was over; and the patients dreaded the approach of the evening with an unufual kind of horror; and the fhadows which were confequent upon the lighting of candles, affected their minds with extravagant terrors and perturbations.

or 5th day, its returns were of more hours

This judicious author being one of the first physicians in England, who made and published observations on the Scarlet Fever attended with Ulcerated Sore-Throat*, I have introduced the above account with particular pleasure, as it contains some variety in the symptoms of the difease; and because his sentiments perfectly coincide with mine, concerning the impropriety of altering the name of this distemper, as

* The Ulcerous Sore-Throat, frequent in London in 1747 and 1748, and fo well defcribed by Doctor Fothergill, feems to have been effentially the fame epidemic. Doctor Cotton's letter to Doctor Mead is dated the 12th of February 1749; as he takes no notice of Doctor Fothergill's Treatife, and mentions his own fubject as being novel, we may conclude that his own obfervations were completed, before the publication of the former.

POSTSCRIPT.

as will appear from the following quotation, with which I shall conclude.

"From this diverfity of fymptoms, I " have found fome practitioners inclined to " think, that this difeafe could not with " propriety be called a Scarlet Fever." But "I imagine, that fuch difputes are about " words only. For although there is a con-" fiderable difference between the prefent " Scarlet Fever, and that milder one, which " Sydenham describes; yet if an increased " number of fymptoms, and a more ex-" afperated degree thereof, would authorife " a phyfician to alter the name of the dif-"eafe, I fear, that confusion would be the " confequence of fuch a liberty. For the " fame reafons, the fmall pox might fuffer " a change in its name; becaufe there is not. " fo great, or a greater difference between " a former, and the prefent Scarlet Fever, " than there is between fmall pox and fmall " pox; more especially if the comparison " be made between the mildeft degree of " the distinct, and the most violent degree " of the confluent fort."

The Scalet offored une not being misent in wry case of this Disco


a think haven

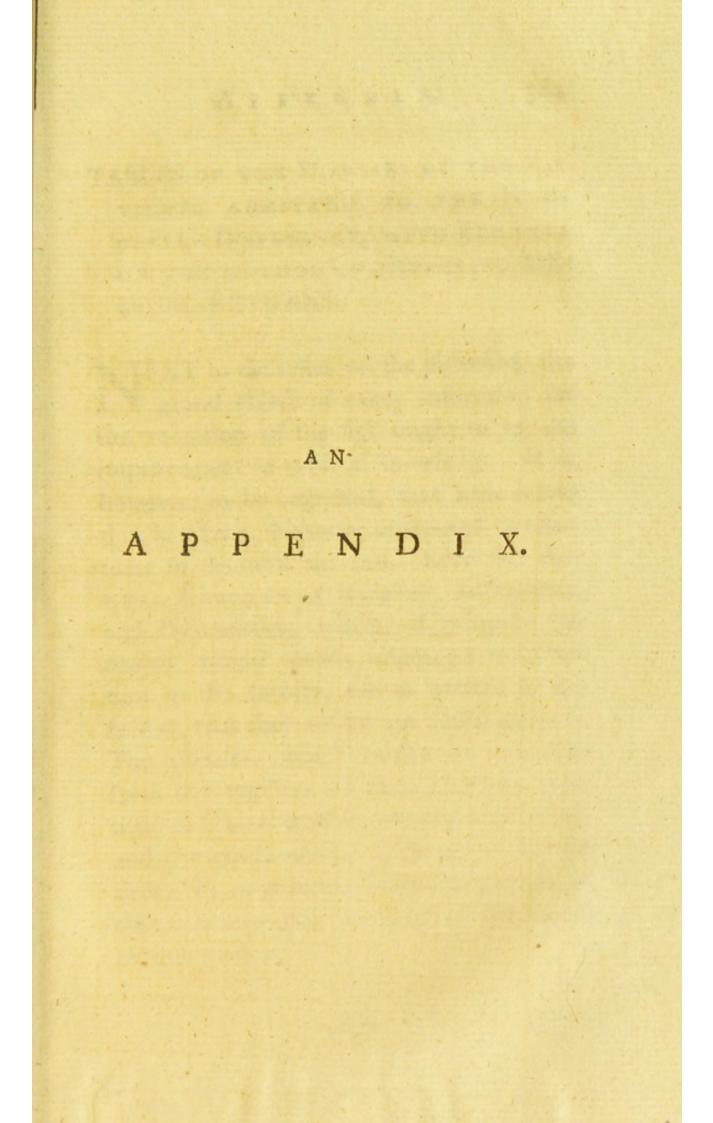
365


The gaingress crie

0

mette a







TABLES OF THE DISEASES OF THE PA-TIENTS ADMITTED TO THE NEW-CASTLE DISPENSARY, WITH REMARKS ON THE METHOD OF IMPROVING ME-DICAL RETURNS.

EXT to the relief of the diftreffed, the grand object of every inflitution for the reception of the fick ought to be the improvement of medical knowledge. It is, however, to be regretted, that little attention has been, hitherto, employed to effectuate fo defirable an end. Even the An-NUAL REPORTS of Hospitals, Infirmaries, and Difpenfaries, which, if properly executed, would convey important information to the faculty, are at prefent fo defective, that they answer no useful purpose. The difeases, which might be extracted from the registers of these charities with little additional trouble, are not mentioned; and the mode of the difcharge of the patients, is, in general, fo exceedingly vague, that it is impossible to judge of the fuccess of the practice.

Several

Several eminent philofophers and phyficians have pointed out the great advantages which would refult to medicine, from the general eftablifhment of accurate bills of mortality. Thefe, indeed, anfwer many important purpofes, both political and medical; and the public has been much indebted to Drs Price, Percival, Haygarth, and others*, for improvements in thefe registers, which it is to be hoped will be adopted, and, in time, carried into execution in every town and parifh in the kingdom.

But, in a medical view, I cannot help being of opinion, that accurate and fatisfactory RETURNS OF THE SICK admitted to the benefits of the various eftablifhments in the kingdom, but more efpecially to Difpenfaries, would be productive of greater advantages. If properly executed, in a tabular method, they would, at one view, thew the rife and declenfion of epidemics; the comparative degrees of mortality occafioned by different difeafes; the difference of

* See Price on Reversionary Payments, 3d Edit. p. 210, 211, 279. Percival's Effays, Vol. II. Philof. Transactions, London. Med. Obf. and Inquiries, Vol. III.

A liven the Ast

of feafons with refpect to healthfulnefs; the ftages of life at which mankind are moft fubject to particular diftempers; and other circumftances of equal importance. And if, after a few years, thefe returns were collected into a volume by the phyficians of each refpective charity, together with a fhort account of the ftate of the weather, and of the moft remarkable epidemics, and the general method of cure which was adopted, nothing would have a greater tendency to advance the fcience of medicine.

The improvements which I would propofe in the *Returns of the Sick*, which may be publifhed along with the annual Reports of the refpective charities, will be better underftood by the fubfequent tables, than by verbal defcription; but before I introduce them, it will be neceffary to premife the following particulars.

1. The difeafes, in the following tables, are divided into four general claffes, according to Dr Cullen's Nofology: but in the arrangement of the genera, I have chiefly followed the method which was adopted by the late celebrated Dr Gregory in his Lec-

tures,

tures, in order, as much as possible, to bring under each class those diffempers, which have the greatest affinity to each other.

2. Dentition and Worms, in young fubjects, produce difeafes extremely different: fuch as, irregular fever; vomiting; diarrhoea; convultions, and other fpafmodic complaints. How proper foever, in a fyftem of Nofology, it may be to refer thefe difeafes to their genera, yet, as they fo frequently change into each other, and are fo often complicated in the fame patient, to have inferted them in any other manner, than in general terms, would have occafioned many alterations in the register of the Difpenfary.

3. The practice of the Difpenfary being principally limited to Fevers and other diftempers which require immediate affiftance, and to thofe which are excluded from the benefits of the Infirmary, by its regulations, the tables do not fhew the exact comparative proportion of difeafes in general. For example, Intermittent Fevers, Confumptions, Rheumatifm, &c. amongst the clafs of febrile difeafes, are admitted to the Infirmary, either

either as out or in-patients, and therefore are not received at the Difpenfary, when the fituation of the patients will allow them to make application to the Infirmary. The Small-pox too, though it conftantly rages with fatality in the town, bears a fmall proportion, becaufe the lower clafs of people never apply for affiftance in this difeafe, unlefs their children are apparently in the utmost danger. Many of the genera of nervous diseases, cachexies, and local difeases, are particularly the proper objects of the Infirmary practice; and therefore the diftempers belonging to thefe claffes, which are admitted to the Difpenfary, bear a much fmaller proportion to Fevers, than would otherwife be the cafe.

4. The patients, admitted to the benefits of the Difpenfary, are vifited at their own houfes, and, in order to prevent any interference with the Infirmary, none are received who are able to attend as out-patients. This will account for the mode of the difcharge of the patients being more accurately afcertained, efpecially with refpect to deaths, than in any other charity, which has an eftablifhment for out as well as in-patients.

373

TABLE

TABLE I.

A GENERAL RETURN of the Patients admitted to the Newcastle Dispensary, under the Author's care, from its commencement, October 1st, 1777, to October ift, 1779. An Aussel company

Anti-				-		
DISEASES.	Admitted	Cured	Relicved	Wenttothe Infirmary	Irregular	Incurable Dead
Cl. I. Febrile Difeases.	1.13	1 3	toa	Raip	1.0	1.5506
Intermittent Fevers	11	8	15	1 2	I	Color !!
Continued Fevers	203	196	Last	1 200	1	1 1 0
Small-pox	30	23	1	1	1	1 1 6
Meafles	27	25	pib,	303	110	2
Scarlet Fever and Ulce- rated Sore-Throat	95	81	+	buly	I	13
Eryfipelas	1 7	1 7	1	F TR	P.G.	1.4422
External Inflammations	IO	10	low/	asd	1.1	Feren
Quinfey	8	8				
Catarrh .	.3	2	1.			
Hoopingcough	3	2	1	111	1	I I
Pleurify & Peripneumony	43	38	1321	12mgli	11	1 5
Phthifis Pulmonalis; & }	27	12	13	I	I	aupa
Inflammation of the Liver	4]	4	12.9	in th	27.21	Souther 1
Nephritis; and Gravel	9	6	3	alda	51	1 all you
Rheumatifm	45	40	2-	2	1	1
Dentition with Fever	10	9	1		1	1
Hæmoptoe; vomiting, & }	6	5		AUG I		I
Uterine Hæmorrhage	6	6	, 1		1	1
Cholera Morbus	5	5	196	1 2		_
Dyfentery Carried over	34 586	28 515	2 21	5	2 8	37

TABLE I. continued.

DISE ASES.	Admitted	Cured	Relieved	Went to the Infirmary	Irregular	Incurable	Dead
Brought over	586	515	21	5	8		37
Cl. II. Nervous Diseases.					1.		
Apoplexy	I						I
Palfy	4	I	I	I	I	DE	
Stomach-Complaints	16	IO	4	I	I		
Convulfions	6	4	I	1 1 1 1 1 1 1 1 1 1 1 1 1 1 1 1 1 1 1			I
Epilepfy	3	2	I				
A fingular Spafmodic }	I	1		21.5			I
Althma	28	16	9	I	I.	in th	I
Colic	24	23.					1
Hylterics	14	8	5	R. Land	I	150	1
Melancholy	I	I		ar Tab		620	
Periodic Head-ach	3	I	2				
Cl. III. Cachexies.	Ci di		ne	a nation			
Anafarca : and Afcites	14	II	I	1	I		1
Hydrops Pectoris	I						II
Hydrocephalus internus	4	I				- 19	3
Scrophula	5	4	II	1.100			
Herpes	2	2	1000	p denors		1019	12
Lues Venerea	7	6	1321	(Freese	I		1
Jaundice	4	2	I	a contraction		I	-
Worms	8	8	1	1002 200	1	1	
Cl. IV. Local Difeases.			1	pill som	1	1	
Incontinence of Urine	2	I			II		1
Suppression of the Menfes	3	2	1	ala mai	I	1	
Scirrhus of the Gullet }	2	I	I	ST.			
Cancer of the Eye-the Uterus-and Bladder }	3			I		I	I
Opacity of the Eyes	II		II		1		
Total	743	619	49	9	16	2	48

TABLE II.

The DISEASES of the Patients admitted each Month to the Difpenfary, under the Author's care, from Oct. 1st, 1777, to Oct. 1st, 1779.

DISEASES.	October	November	December	January	February	March	April	May	June	July	Auguft	September	Total
Cl. I. Febrile Diseafes.			9										
Intermittent Fevers	J	3	I		I	3						2	11
Continued Fevers	24	23	27	32	15	II	5	8	5	8	II	34	203
Small-pox		3	3	5	6	2			2	3	3	3	30
Meafles				I		12	8	2	3			I	27
Scarlet Fever and Ul-) cerated Sore-Throat 5	26	6	11	I	I	4	I		11	5	12	17	95
Eryfipelas	I	r	2					I		14	2		7
External Inflammation				I		3	I	2	2	I	I		II
Quinfey			2	2			2	I		I			8
Catarrh		I		I	I								3
Hoopingcough	1		2	I									3
Pleurify & Peripneumon.	3	4	2	5	3	5	6	7		2	2	4	43
Phthifis Pulmonalis; } and Hectic Fever }	3	2		4	2	2	2	3	2	I	3	3	27
Inflammation of the Liver		I			2					-	I		4
Nephritis; and Gravel				2	2	I	2		I		1		9
Rheumatifm		7	5	6	5	3	3	I	3	8	I	3	45
Dentition with Fever	I	I				I	2		I		I	3	10
Hæmoptoe; vomiting, & Purging of Blood }	I		I				0		I			3	6
Uterine Hæmorrhage							2	I	I	1	1	T	5
Cholera Morbus							I			1	4	1	5
Dyfentery		6	2	I	6	3	4	I	2	I	3	5	34
Carried over	60	58	58	62	44	50	39	27	34	30	45	79	586

Stomach - Complaints 2 2 2 3 1 1 2 16 Convultions 1 1 1 1 1 3 16 Epileply 1 1 1 1 1 3 16 Difeate 1 1 1 1 1 3 16 A fingular Spafmodic Difeate 1 1 1 1 1 1 1 3 Atthma 1 2 8 2 1 3 2 1 1 1 1 1 1 1 1 1 1 1 1 1 1 1	TABL	E		II			c	or	nti	in	ue	d.			
Brought over 60 58 58 62 44 50 39 27 33 30 45 79 585 Cl. II. Nervous Difeafes. I <thi< th=""> I<!--</td--><td>DISEASES.</td><td>ct.</td><td>·</td><td></td><td>0.</td><td>1</td><td>1</td><td>-</td><td>E</td><td>AV</td><td>ne</td><td>Iy .</td><td>.gr</td><td>pt.</td><td>tal</td></thi<>	DISEASES.	ct.	·		0.	1	1	-	E	AV	ne	Iy .	.gr	pt.	tal
Cl. II. Nervous Difeafes.Apoplex yIIIIIIPalfyIIIIIIIIPalfyIIIIIIIIIPalfyIIIIIIIIIIPalfyIIIIIIIIIIIPalfyIIIIIIIIIIIIConvultionsIIIIIIIIIIIIIA fingular Spafmodic DifeafeII	hit was a start of the start of		-								1.1				-
Apoplexy I<	the second property of the party of the second	60	58	58	62	4	4 5	0	39	27	33	30	45	79	585
Palfy I I 2 I I 2 I I 4 Stomach-Complaints 2 2 2 3 I I 2 16 Convulfions I I I I I I 3 I 2 16 Convulfions I I I I I I I 3 I 1 2 16 Difeafe I<	the second secon														_
Stomach - Complaints 2 2 2 3 1 1 2 16 Convultions 1 1 1 1 1 3 16 Epileply 1 1 1 1 1 3 16 Difeate 1 1 1 1 1 3 16 A fingular Spafmodic Difeate 1 1 1 1 1 1 1 3 Atthma 1 2 8 2 1 3 2 1 1 1 1 1 1 1 1 1 1 1 1 1 1 1	Apoplexy				1]							I	1	I
Convultions 1 1 1 1 3 1 6 Epilepfy 1 1 1 1 1 1 1 3 1 6 Difeafe 1 <td< td=""><td>Palfy</td><td>t</td><td>-</td><td></td><td>1</td><td></td><td>I</td><td></td><td>2</td><td>Ĩ</td><td></td><td></td><td></td><td></td><td>4</td></td<>	Palfy	t	-		1		I		2	Ĩ					4
Epilepfy I<	Stomach-Complaints			1 2	-		2	2	3	. 3	I	I		2	16
A fingular Spafmodic } I <td>Convultions</td> <td>1</td> <td>1</td> <td></td> <td></td> <td></td> <td>1</td> <td>I</td> <td></td> <td></td> <td></td> <td></td> <td>3</td> <td>I</td> <td>. 6</td>	Convultions	1	1				1	I					3	I	. 6
Difeafe 5 1 1 1 1 1 1 Althma I 2 3 8 2 I 4 3 I 2 I 2 2 I 4 3 I 2 I 2 3 3 2 3 2 3 2 3 2 3 3 2 3 2 3 3 2 3 3 2 3 3 2 3 3 2 3 3 2 3 3 2 3 3 2 3 3 2 3 3 2 3 3 2 3 3 2 3 3 2 3 3 2 3 3 2 3 3 2 3 3 2 3 3 1	Epilepfy	1	1		1	4	1		I		9)	3
Colic I 4 4 I I 2 3 3 2 3 2 3 3 2 3 3 2 3 3 2 3 3 2 3 3 2 3 3 1 <th1< th=""> <th1< th=""> <th1< th=""> <th1< th=""></th1<></th1<></th1<></th1<>	A fingular Spafmodic } Difeafe	1				1		1			I		5	-	I
Hyfterics 2 2 1 1 1 2 1	Aithma	1	1 2		3	8	2	I	4	3	I		2	I	28
Melancholy I	Colic	T	4	4	T.	I	I	2	3		3		2	3	24
Periodic Head-ach I	Hylterics	İ	2	1	Ì	I	I	-	I		2	I	2	2	14
Cl. III. Cachexies. I	Melancholy	Ť	Í	T	Î	T	1		I			H	1		I
Anafarca: and Afcites 3 I I I 2 I I I 3 I4 Hydrops Pectoris I I 2 I <	Periodic Head-ach	Ì	Í	T	1	Ì	1	I	I	I	-	1			3
Hydrops Pectoris I	Cl. III. Cachexies.	1	1	T	T	1				100	F	Ī			
Hydrocephalus Internus I I 2 I 4 Scrophula I I 2 I I 5 Herpes I I 2 I I 5 Herpes I I I I 2 I I 5 Herpes I I I I I 1 1 2 Lues Venerea I 2 2 I I 7 Jaundice I I I I I 8 Cl. IV. Local Difeafés. I I I I 8 Cl. IV. Local Difeafés. I I I 2 Supprefhon of the Menfes 2 I I I 2 Cancer of the Eye—the I I I	Anafarca: and Afcites	1	3	1	T	I	I	2		I	1	11		3	14
Scrophula I 2 I I 5 Herpes I I 2 I I 5 Herpes I I I I 2 I I 5 Lues Venerea I 2 2 I I 2 2 I I 2 Lues Venerea I 2 2 I I I I 1 I 2 Jaundice I <thi< th=""> I <thi< th=""> <thi< th=""></thi<></thi<></thi<>	Hydrops Pectoris	T	T	1	1	1	1					1		I	II
Herpes I I I I Lues Venerea I 2 2 I I Jaundice I I I I I Jaundice I I I I I Jaundice I I I I I Worms I I I I I Cl. IV. Local Difeafes. I I I I Incontinence of Urine I I I I Supprefinon of the Menfes 2 I I I Scirrhus of the Gullet I I I I Cancer of the Eye—the I I I I Uterus—and Bladder I I	Hydrocephalus Internus	T	T	+	T	Ī	1	2	I	T	1	1	0		4
Lues Venerea 1 2 2 1 1 7 Jaundice 1 1 1 1 1 1 1 7 Jaundice 1 1 1 1 1 1 1 7 Jaundice 1 1 1 1 1 1 1 7 Worms 1 1 1 1 1 1 1 4 Worms 1 1 1 1 1 1 8 Cl. IV. Local Difeafes. 1 1 1 1 8 Incontinence of Urine 1 1 1 2 Supprefion of the Menfes 2 1 1 2 Scirrhus of the Gullet } 1 1 1 2 —of the Liver 1 1 1 3 Cancer of the Eye—the 1 1 1 3 Uterus—and Bladder 1 1 1 3	Scrophula	Ť	E	r	T	Î	Ì		2	I	1	T	1	I	5
Jaundice I I I I I I Worms I I I I I I I I I Worms I I I I I I I I I Cl. IV. Local Difeafes. I I I I I I I Incontinence of Urine I I I I I I Supprefion of the Menfes 2 I I I I Scirrhus of the Gullet } I I I I I Cancer of the Liver I I I I I Cancer of the Eye—the I I I I I	Herpes	Ť	Í	Í	T	İ				I	I	11	İ	1	2
Worms I <thi< th=""> I I I</thi<>	Lues Venerea	T	1	T	2	1		2	1	1	1	1	1	11	17
Cl. IV. Local Difeafes. Incontinence of Urine I	Jaundice	T	T	1	1		1	I	1	1		1		Í	4
Incontinence of Urine I I I I I Supprefion of the Menfes 2 I I I I Scirrhus of the Gullet } I I I I I —of the Liver I I I I I Cancer of the Eye—the I I I I I Uterus—and Bladder I I I I I	Worms	Í	Í	I	1	I		I	II	1	1	1	1	Í	8
Suppression of the Menfes 2 I I A Scirrhus of the Gullet } I I I I of the Liver I I I I Cancer of the Eye—the I I I I Uterus—and Bladder I I I I	Cl. IV. Local Difeafes.	Ì	1	Ť	Í	1			1	1	L	I	1	1	1
Scirrhus of the Gullet } I I I I of the Liver I I I I Cancer of the Eye—the Uterus—and Bladder I I I I	Incontinence of Urine	1	T	T	T	I		I	1	1	T	T	-	1	1 2
of the Liver 5 IIIIII Cancer of the Eyethe Uterusand Bladder IIIIIIIIIIIIIIIIIIIIIIIIIIIIIIIIIII	Suppression of the Menfe	s	1	2		.1			I		1	1	1	-] 4
Uterus-and Bladder	Scirrhus of the Gullet }										1		1		2
	Cancer of the Eye-the Uterus-and Bladder	-							I]]	1			3
opacity of the Lyes 11 11111111111	Opacity of the Eyes	1		1	1						1	1			1 1
Total (68/70/72/76/55/66/61/40/48/36/57/94/743	Total	16	8/70	77	17	613	55	66	61	40	48	136	57	194	743

377

Cc

AP NDIX. P E

II 203 30 27 95 5 IO 00 5 Total TOO 10 II 52 4 5 . t .mog 91 3 5 94 II 43 5 н = Males 70 80 80 50 60 to to 60 70 ci ci 67 H mr HH H 50 to 4 -SIS H d H H 30 40, 12 He H - -H 1 H in the feveral Divisions of Life. 20 20 10 30 н н 00 5 8 H H IO IS to to IS 20 4 0 H Hen H 20 61 H 0 0 13 to H 5 50 d d 5 0 H H 4 0 ~ 5 e нн 0 00 t 5 w 50 HH H 00 er • m 2 m s co 4 0 HO C H Un- I der to I 2 50 45 50 00 (m m) 4 4 00 H Males Males Male Females Females Females Males Females Females Females Males Males Males Males Males Cl. I. Febrile Difeafes. DISEASES. Scarlet Fever and Ulcerated External Inflammations Intermittent Fevers Continued Fevers Sore-Throat Small-pox Eryfipelas Quinfey Meafles Catarrh

.10]	L	43	27	4	10	10	F	10	ľ	2	34	586
•ə:	I	0	48	01	-	S	22	-	3		9	293
.lsW	1 ~	34	6	3	4	23	6	3		3	19	293
80		H			I	I	64					S
70		∞ ⊢	н		6	H	5	H	-		4 6	30
60		4 ~	H		н ,	1 6	2			67	6	41
50	-	0	6 4	4 F3	1	63 0	4	HC		-	~~~	63
40	_	1 0	- 6		,	10.	2		. en	-	4 1	64
30		0-	00 19	H		4 H 4		н н	I I	-	H er	1 78
20	-	6	H			9 0	-	-		-		1 28
I S	-	-	d			-			-		4.4	40
IO	-	4	н	1	_	-	-	_	-			161
5	I -	-		-		-			-	-		0 22
4	-						-	-	-			2 29
3	-	-		-		-	3	-	-	12		3
1	I	-					5 3	-	-	-	3	3 40
	-				0	0	-		-	00		23
	Males	{ Males Females	Males Females	E Female	{ Males Females	Males	Males	{ Males Females		{ Males Females	Males Females	Ver
	M	{ Fe	Ee N	{ Fe	S Fe	A M Fe	S Fe	~N		Fee Ste	S Fe	ied o
			lectic					pa				Carried over
		nony	& H	Liver	rel			g, a)	1			
		neur	alis;	the]	Grav		Fever	lood	hage			
	hguo	Perij	Imon	on of	and	E	vith 1	emoptoe; vomitir Purging of Blood	mort	orbus		
	Dg-co	fy &	is Pu er	mati	itis;	natifi	ion	optoe	e Hæ	a M	tery	
	Hooping-cough	Pleurify & Peripneumony	Phthifis Pulmonalis; & Hectic { Males Fever ? Female	Inflammation of the Liver	Nephritis; and Gravel	Rheumatifm	Dentition with Fever	Hæmoptoe; vomiting, and Purging of Blood	Uterine Hæmorrhage	Cholera Morbus	Dyfentery	
	Cc2											

380

APPENDIX.

-			_	-		10			1			-		-
	Total	586	2	-	4	16	0	3	I	2.8	24	14		
	Fema.	293			R	H			I	19	13	1.4	-	(0)
	səleM	293		H	R	S	9	3		6	H			
	70 t0 80	15			н			_	_	m m	H			H
	60 10 70	30			н	н			_	4 (3	1			
	50 to 60	41	-	H		99				4	60	5		
	40 to 50	63			-	4				00	64	3		
	30 10 40	64		T		et en		H	-	d d	2 2	R	-	
.p	20 1 30 30	78			-	н.			H		ez ==	S		61
continued	15 to 20	28	T	T	-		17		-	T		-	4	
ntij	to to	40	T	T	-	н	-	-		T				
CO	to	116	T		H			H			-	T		
	4 to 5	22	T	T	-					T		T		
III	4 to	29	T	-	-		7	_	-			T		
E	00 E 59	32	-		-		-		-		н			
Ч	10H	40	-	-	H		31	-	-					
B	Jn- der I	23	T	-	-	-	I	-	-		T			-
TA		-	-	-	es	es	-	-	e	les	les	les l	le	les
H	13)	Ver		Male	{ Males { Females	{ Males { Females	Males	Males	Female	{ Males { Females	{ Males { Females	Females	Female	Females
		Brought over	es.	A	2 M	2N	A	A	H	A P	SH S	I	-	
		roug	ifeal											
	ES.	B	U D						feafe					
	DISEASES.		rvou			UN			C Di		104			
	ISE		Ne			laint		0	ibou		1			ach
	A		Cl. II. Nervous Difeafes.			dute			pafr		1			ead-
	13		0	xy		h-C	lons	A	lar S			CS	holy	ic H
	1		-	Apoplexy	Palfy	Stomach-Complaints	Convultions	Epilepfy	A fingular Spafmodic Difeafe	Afthma	Colic	Hylterics	Melancholy	Periodic Head-ach
	1.8		1	Ap	Pal	Ste	0	Ep	A	Aß	0 U	H	M	Pe

CI.III. Chardbexie. $ x ^2 a 5 (x) x ^2 a 5 (x) x ^2 a 2 4 2 2 2 2 2 2 2 2 2 2 2 2 2 $	i	14	H	4	43	et	5	4	00 1	1	150	5	15	3	H	43
achevier. $ \mathbf{r} $			_	L.V	1	_	1	ul .	8	1	_	1	_			174
achevier. $ \mathbf{r} $		5	I	63	H	3	5	3	4			3	5	3		88
achewies. $ \mathbf{r} $	240		2	2020	000	4	28	101	122.0		-	2	ш.	11.2	14	-
achewies. $ \mathbf{x} ^2 \mathbf{z} ^2$	X	6	ho	4	Stod	1	10	-	4	Set	64	22	in	liC	H	5
achewier. $ x $	-		-			-	TOO		11-	A	-	-	-	They a	-	-
achewies. $\mathbf{r} \mathbf{z} \mathbf{z} \mathbf{x} \mathbf{r} \mathbf{z} $	00		_		-				1000		_	_	_			
aclexicl. $ x \ge 3 4 5 x 5 20 30 40 50 10 10 10 10 10 10 1$	20	9	2.0	vale.		1			T		H					43
aclexicl. $ x \ge 3 4 5 x 5 20 30 40 50 10 10 10 10 10 10 1$	0	4 1	-		334	-	-		1	-	*	T	T		33	-00
actentist. $ $	-		-			-			-	-	-		-		_	16
achexiei. I I 2 3 4 5 IO IS 20 30 Rates I	50	- 5				н	. 4			-	0	1.	-			87
achexiei. I I 2 3 4 5 IO IS 20 30 Rates I	40				н		1.31	н		-					-	I
achevier. $ \mathbf{x} \ge 3 + 5 10 5 \ge 0$ $\begin{cases} Males \\ Females \\ Females \\ Females \\ \end{bmatrix} \mathbf{x} \\ Females \\ Females \\ Females \\ Females \\ Females \\ Females \\ Females \\ \end{bmatrix} \mathbf{x} \\ Females \\ Females \\ Females \\ Females \\ \end{bmatrix} \mathbf{x} \\ Females \\ Female \\ $	-		-			-			170	-	-	-	-	-	-	-
achexies. $ \mathbf{r} ^2 3 ^2 1 ^2 2 $	13	<u> </u>	_		1.20	1	Ha	H	1.731	1	201	215	-	н	-	
achexics. $ \mathbf{x} $	5	2.1	- 0		20		· H		13	54						10
achexics. $ \mathbf{x} $		1	-		1	-	- 10			572	-	11.	1.1.1	100	1	4
achexies. $ \mathbf{x} $	-		-		-	-				-	-	-	-	-	-	-
achexies. achexies. { Females	H			н	S H		y.		нн		REDA	.it		n		0
achexies. achexies. { Females	5		- 2		1		1		нн		XDX		1110	1		24
achewies. I 2 3 Achewies. I 2 3 Females Females I Females I Females I Females I Females I Females I Males I Difendes I Difendes I Difendes I Difendes Of the Liver. Females Of the Liver. Females	-	1	-	-	-	-	-			-	100	T	The	+	-	-
achexies. I 2 2 2 2 2 2 2 2 2	P		-	-		-	111	-		_	_	4	-		-	
achexies. I I achexies. I I Females	3	-		нн					F	131	-51				1	27
achexies. I I achexies. I I Females	e	1			the second		H	1	H	Te	16	noi l	2		-	9
achexies. Achevies. Remales Females	1		-			-			1 2 3	101	-	4	-	+	-	-
achexies.	12		-	н	- 2 -	-	194	1	1000	127	14	-				10
achexies.	13	les	e	es	e	les	es l	es	es.				les	es	1	R
achexies.		ales	sma	ales	ales	ma	ales	le	ales	121	ales		ma	mal	le	
Cl. IIL. Chachexies. Anafarca; and Afcites Hydrops Pechoris Hydrocephalus internus Hydrocephalus internus Scrophula Herpes Lues Venerea Jaundice Cl. IV. Local Difee/es. Cl. IV. Local Difee/es. Cl. IV. Local Difee/es. Cl. IV. Local Difee/es. Cl. IV. Local Difee/es. Corrinence of Urine Supprefion of the Menfes Scirrhus of the Gullet-of the Liver Cancer of the Eye-the Uterus { Opacity of the Eye-the Uterus { Opacity of the Eyes		E	H	Ma	Fe	Fe	Ni	Ma	M	123	M	fes	.Fe	Fe	M	010
Cl. III. Chachexies. Anafarca; and Afcites Hydrops Pechoris Hydrocephalus internus Scrophula Herpes Lues Venerea Jaundice Jaundice Cl. IV. Local Difeufes. Cl. cer of the Gullet-of the Li Cancer of the Eye-the Uterus -and Bladder Opacity of the Eye-the Vterus				1-	T		m	m	m				ver	m	1	F
Cl. III. Chachex Anafarca; and Afcites Hydrops Pectoris Hydrocephalus internus Scrophula Herpes Lues Venerea Lues Venerea Jaundice Cl. IV. Local Dife Orms Cl. IV. Local Dife Cl. IV. Local Dife Cl. IV. Local Dife Corrinence of the Menfes Scirrhus of the Gullet-of the Cancer of the Eye-the Uter -and Bladder Opacity of the Eye-the Ver	ies.		10		100		100		Fast	Jes.	51	rate	F	SIL		
Cl.III. <i>Chac</i> Anafarca; and Afcites Hydrops Pectoris Hydrocephalus internus Scrophula Herpes Lues Venerea Lues Venerea Jaundice Cues Venerea Cues Venerea Jaundice Cl. IV. <i>Local D</i> Cl. IV. <i>Local D</i> Cl. IV. <i>Local D</i> Crirrhus of the Gulletof Scirrhus of the Gulletof Scirrhus of the Gulletof Cancer of the Eyethe U -and Bladder	bex		4				1		1-78	ifea		Ce.	the	Iter		1
Cl. IIL. C Anafarca; and Afcite Hydrops Pechoris Hydrocephalus intern Scrophula Herpes Lues Venerea Jaundice Uues Venerea Cl. IV. Local Morms Cl. IV. Local Cl. IV. Local Incontinence of the M Scirrhus of the Cullet- Cancer of the Eye-th Cancer of the Eye-th	bac	0		ns			1	1.5	1.1	P	1	enf	fo	e		
Cl. III. Anafarca; and Afd Hydrops Pechoris Hydrocephalus int Scrophula Herpes Lues Venerea Jaundice Worms Cl. IV. Lo Cl. IV. Lo Incontinence of U Supprefilon of the Scirrhus of the Eye- and Bladder Cancer of the Eye- and Bladder	0	ite	-	ern	100		-	13-1	1	cal	Line	M	-t-	17	0	
Cl. Anafarca; and Hydrops Pechon Hydrocephalus Scrophula Herpes Lues Venerea Jaundice Vorms Cl. IV. Cl. IV. Cl. IV. Cl. IV. Clr. IV. Clance of Scirrhus of the E Cancer of the E Cancer of the E	E	Af	18.	in.	18				1.	Lo	D	the	The	Ne-	du 5	-
Anafarca; a Hydrops Pe Hydrocepha Scrophula Herpes Lues Venere Jaundice Worms Cl. J Cl. J Cl. J Cl. d Cl. d	CI.	pu	Pot	lus	100		69		1	N.	lo	Jo	e l	E	and a	
Anafarca Hydrops Hydrocej Scrophul Herpes Lues Ven Jaundice Worms Worms Cancer of Cancer of			Pe	oha	-	1	ere			1.	nce	UC	fth	the state	t t	
Anafa Hydre Hydre Scropl Herpe Lues Uorm Worm Worm Suppre Scirrhu Scirrhu Opacit		rca	sde	lao	Int	0	Ven	ice	s	10	ine	Billi	15 0	to -		2
An HHy HHy HHe HHe NW Car Sci Sci		afa	dr	dro	ldo	rbe	SS .	put	Drm		ont	pro	rrhi	ice	dine	aL
		An	Hy	Hy	Scr	He	Lu	Jau	M		Inc	Sul	Scit	Car	1	3

TABLE IV.

Containing a particular Account of the Diseases, Sex, &c. of those who died under the Author's care.

Monțhs	DISEASES.	No	Sex	Age	Day of Difeafe admitted	Difeafe
	Febrile Diseases.		1.1.			1212
Nov.	Continued Fever	I	Wife	55	3	17
Nov.	Continued Fever	I	Batchelor	35		17
May	Continued Fever	I	Hufband	53	56	12
Sept.	Continued Fever	I	Widow	55	5	8
Jan.	Continued Fever	1	Wife	22	IO	II
March	Continued Fever	I	Girl	9	6	18
Feb.	Small-pox	I	Boy	9	14	30
Feb.	Small-pox	I	Girl	4	9	16
Auguft	Small-pox	I	Boy	3	15	18
Sept.	Small-pox	1	Boy	1	2	7
Dec.	Small-pox	I	Boy	22	4	7
Dec.	Small-pox	I	Boy	2	14	14
March	Meafles	I	Girl	2	IO	II
June	Meafles	I	Boy	3	9	13
	Scarlet Fever & ?	I	Boy			
Sept.	Ulcerated Sore-Throat	1	boy	4	3	13
08.	Scarlet Fever, &c.	I	Boy	6	3	5
Sept.	Scarlet Fever, &c.	I	Girl		3 3 6	5
BOA	Scarlet Fever, &c.	I	Girl	7 8	6	
08.	Scarlet Fever, &c.	1000	Boy	2	7	7 9
Nov.	Scarlet Fever, &c.	1.000	Girl	2	14	16
March	Scarlet Fever, &c.	I	Boy	3	8	9
08.	Scarlet Fever, &c.	I	Girl	15m.	9	19
lune	Scarlet Fever, &c.	I	Boy	2 y.	5	15
Sept.	Scarlet Fever, &c.	I	Boy	2	IO	19
Sept.	Scarlet Fever, &c.	I	Girl	8	22	39
Auguft	Scarlet Fever, &c.	I	Boy	21	. 14	19
August	Scarlet Fever, &c.	I	Girl	2	22	22
July	Pleurify		Hufband	64	4	6
August	Pleurify		Hufband	45	6	IO
08.	Pleurify	I	Hufband	50	8	17
March	Pleurify	I	Hufband	60	.14	18
Nov.	Pleurify		Wife	32	8	II
Jan.	Hooping-cough		Boy	31	14	18
Oa.	Dyfentery		Wife	63	IO	44
Sept.	Dyfentery	I	Hufband	48	12	18
	Carried over	35		1		

Months	Diseases.	No.	Sex	Age	Day of Difeafe admitted	Difeafe
history	Brought over	35	and the second		and a	ache
	Febrile Diseases.			6-18		
oa.	Vomiting and Purging of Blood	I.	Hufband	60	14	18
June	Teething with Fever and Diarrhoea	I	Boy	2	w sta	LOW61
Oct. Sept.	Nervous Difeafes Althma Apoplexy	-	Widower Hufband	70 59	STILL 2	r.dg
Oct. Nov.	Convultions	I	Boy Wife	6m.		10 8
DATIN	Colic f. Rupture Spafmodic Dif-)	I	1.	40	3	BLEST
July	eafe }	I	Wife	26	21	30
June	Cachexies. Afcites	I	Maiden	48		
Oct.	Hydrops Pectoris	I	Maiden	13		1.14
April	Hydrocephalus }	I	Girl	9		
March	Hydrocephalus }	I	Girl	21	ant rong	ALTE A
Feb.	Hydrocephalus }	I	Boy	21	111811-	-
Мау	Local Difease. Cancer of the Bladder }	I	Maiden	58	April 10	
. 0	Total	48		5.1	(y a)	

D E A T October, Novem January, Februa April, May, Jur July, August, S	ary, March	I I I	2
and the state state	MARKE STORE	4	2
Of whom were,	Males under ten years Females under ten years Batchelors Hufbands Widowers Maidens Wives Widows	I	2
	4	Fotal a	5

In every large and populous town, difeafes frequently prevail in one diffrict, when others are, in a great meafure, exempted from ficknefs. In order therefore to give a more extensive view, I have added the following table, containing the deaths of the patients who died under the care of all the Phyficians of the Difpenfary; and alfo an account of the BURIALS in the different feafons, as registered in the four parifh churches of Newcaftle*.

TABLE V.

and the second second	and the second	And the second second	
DEATHS at in each fe to 1779.			BURIALS, as registered in the parish churches from 1777 to 1779.
October	10	30	October 61
November	9		November 87
December	11		December 83 } 231
January	10	33	January 86
February	11		February 63
March	12		March 81 330
April	13	30	April 84
May	8		May 97
June	9		June 83 264
July	8	31	July 75
Auguft	11		August 67
September	12		September 108 250
	Total	124	Total 975

This

* The borough of Gatefhead being out of the limits of the Newcastle Dispensary, and no register being kept at the Ballast Hills, where 300 are supposed to be buried annually, the burials at those places are not included in the table. This table, I am fenfible, does not comprehend a fufficient term of years, to deduce any certain conclusions, with regard to the feafons most productive of fickness: But it would have been an uninteresting and fruitless task, to have examined the registers of *Burials* for a longer period, as they neither specify the ages or difeases of those who die.

In a large and populous town like NEW-CASTLE, it is aftonifhing, that fo material a defect in the registers should have been fo long overlooked: But as a plan for establishing more accurate and comprehensive *Bills of Mortality*, has been submitted to the consideration of some perfons of influence, it is to be hoped, that it will be carried into execution.

When the former parts of the work were fent to the prefs, it was my intention to have added a third, containing felect hiftories of fome of the difeafes mentioned in the tables: but as I have already exceeded my intended limits, they must be referred to fome other opportunity.

Dd

FOR-

386

FORMULÆ MEDICAMENTORUM.

DECOCTUM PERUVIANUM.

R. Pulveris corticis Peruviani uncias duas, Aquæ libras duas, Gummi Arabici drachmas tres.

Coque aquam cum cortice Peruviano, leni igne, ad libram; deinde adjice gummi, et decoctum turbidum cola.

GARGARISMA COMMUNE.

R. Infusi Salviæ uncias fex, Aceti unciam, Mellis drachmas fex. MISCE.

Comprehented

INFUSUM PERUVIANUM.

R. Pulveris corticis Peruviani unciam, Specierum aromaticarum drachmam dimidiam, Aquæ bullientis uncias duodecim. MACERA, MACERA, leni calore, per sex horas, et cola*.

JULEPUM ACIDUM.

R. Aquæ puræ uncias octo, Spiritus Vitrioli dulcis fefquidrachmam tenuis guttas xxx. MISCE.

JULEPUM EMETICUM.

R. Aquæ ferventis uncias octo, Tartari emetici grana quatuor. MISCE.

JULEPUM SALINUM †.

R. Salis abfinthii drachmas duas, Aquæ tepidæ libram. D d 2

* In order to render the medicine stronger, in the fucceeding preparations, the water is boiled with the refiduum of the former infusion, and strained, before it be added to the fresh bark. This is the usual formula of the Dispensary; but in private practice, it is prepared as directed p. 252.

+ The faline julep is much more effectual, efpecially against nausea and vomiting, when given in an effervescent state. At the Dispensary, therefore, I usually prescribe an alkaline mixture, with the above proportion of the falt; and order the patient to take four table spoonfuls, with a tea spoonful of Spiritus Vitrioli Tenuis (see the formula) during the ebullition.

DES-

DESPUMA; deinde paulatim inftilla Spiritus Vitrioli fortis q. s. ad faturationem, et adde

Aquæ Menthæ piperitidis,

Sacchari albi, utriusque unciam. MISCE.

JULEPUM SCILLITICUM.

R. Aquæ puræ,

Menthæ piperitidis, utriufque uncias duas, Syrupi fcillitici unciam. MISCE.

MISTURA OLEOSA.

R. Olei Olivarum fescunciam, Aquæ fluvialis uncias octo, Syrupi Simplicis unciam dimidiam, Lixivii Tartari guttas triginta.
AGITENTUR in phiala donec albescant.

MISTURA PERUVIANA.

R. Pulveris corticis Peruviani unciam, Aquæ Menthæ piperitidis uncias duas, Aquæ puræ uncias fex. MISCE; et adde pro re nata

Extracti Glycyrrhizæ drachmas duas. MISTURA

MISTURA SPERMATIS CETI.

R. Spermatis Ceti drachmas duas, Mucilaginis Gummi Arabici unciam, Aquæ puræ uncias Octo, Sacchari albi drachmam.

TERANTUR sperma ceti et saccharum cum mucilagine; hisque bene subactis paulatim affundatur Aqua.

PULVIS ANTIMONIALIS.

R. Magnefiæ albæ drachmas undecim, Tartari emetici drachmam, TERANTUR fimul in Pulverem tenuem.

PULVIS DOVERI.

R. Tartari Vitriolati uncias quatuor cum femisse

Pulveris Ipecacuanhæ,

Opii, utriusque semunciam.

MISCEANTUR et terantur fimul accurate, donec fiat pulvis fubtillissimus.

PULVIS ECCOPROTICUS.

R. Salis polychrefti, Pulveris Rhei, utriufque uncias quatuor. MISCE, SPI-

SPIRITUS VITRIOLI TENUIS.

R. Spiritus Vitrioli Fortis pondere uncias duas, Aquæ pondere uncias quatuordecim. MISCE.

cum mucilagine; hifque bene fibadis paril-

PULVIS ANTIMONIALIS

TERINTOR Sperme celi at faceborin

A GE-

GENERAL

INDEX.

Page ACETUM Scilliticum, joined with the Bark, proper in the dropfical state of the Scarlet Fever. 256 Air, cold, when proper in Fevers. 27 ----- free admiffion of, ufeful in the Scarlet Fever. 255 Anafarcous fwellings in the Scarlet Fever; fee dropfy. Angina maxillaris, or mumps, inftances of it, during the prevalence of the Scarlet Fever. 211 Angina Maligna, description of. 24I ----- the caufe of the difagreement of Authors concerning the method of treating it. 245 _____ cure of it. ib. _____ confidered as a fpecies of the Scarlet Fever. 246, 365 Antimonials; fee Emetic Tartar. Afa fatida, its use in hiccups. 97 Ascites; fee dropfy.

B

Bark, Peruvian, its efficacy in intermittent and re-	
mittent Fevers.	18
the manner of giving it in the diffe-	
rent states of continued Fevers.	21
ought to be given in large dofes,	
without waiting for remiffions.	22
obviates the caufes of death in fevers.	25
	~3
fever.	37
its effects in the fevers in 1775, and	51
1777. 37,	133
its good effects in a cafe of fever at-	- 3 3
tended with remarkable nervous fymptoms.	69
in a dangerous cafe of continued	
fever, in very large doses.	91
	Bark

	Page
Bark, Peruvian, a pleafant infusion of	105
given in fevers attended with cough	,
and peripneumonic fymptoms.	135
not to be given indifcriminately at	
every period of fevers.	197
its remarkable fuccefs in every va-	-91
riety of continued fever; fee cafes.	
the manner of giving it in the fcarlet	
fever.	and the second s
THE CONTRACT PROPERTY STATES AND ADDRESS AND ADDRESS AND ADDRESS ADDRES	251
	ding
of clyfter, in the fearlet fever.	312
	279
Bed, taking the patients out of it, recommended in	
fevers.	28
Bills of mortality, accurate, their great importance	370
in Newcastle, exceedingly imperfect	385
Bleeding, feldom necessary in continued fevers	23
pernicious in the fever in 1777.	134
cautions against its liberal use in the fcar-	
let fever.	249
Blisters, when useful in fevers.	28
in the fcarlet fever. 254	, 256
Blood, observations on its buffy coat.	13
often fizy in putrid fevers.	14
Bodies, their appearance in the fcarlet fever, after	
death. death and an an an an an an an an an an an an an	210
Boerhaave, Dr. his opinion of the effence of fever	4
Bones, auditory, discharged in the scarlet fever	331
in thates of conclused Previre.	33
country of the second of the second of the second s	
et	ive .
Calomel, combined with fquills, its use in the drop-	
fical state of the scarlet fever.	256
Character of fevers.	3
of the fcarlet fever.	344
Cases of continued fevers; 30, 38, 42, 47, 48, 50, 52	, 55,
58, 62, 65, 68, 73, 76, 78, 81, 91, 97, 101, 104,	
111, 113, 116, 118, 119, 122, 125.	
of the continued fever in the year 1777; 135,	138,
141, 142, 145, 147, 140, 151, 153, 155, 160, 163,	

141, 142, 145, 147, 149, 151, 153, 155, 160, 163, 166, 168, 170, 172, 175, 178, 185.

Cafes,

Page

Cafes of the fcarlet fever with mild ulcerations of the throat; 257, 261, 263, 266, 268, 270, 273, 274, 277, 281, 283.

with gangrenous ulcers of the throat; 287, 289, 291, 294, 297, 300, 304, 305, 306, 308, 310, 312.
 of the dropfical fwelling confequent on the fcarlet

fever; 314, 317, 321, 323, 327, 329, 330. Cold drinks, when proper in fevers. 29 Goma, attending a dangerous continued fever, how treated. 107 Contagion, human, the chief caufe of continued fevers. 10 fpecific, the caufe of the fearlet fever. 214 Gotton, Dr. his account of the fearlet fever. 359 Cough, a common fymptom of the continued fever of 1777. 130 ----- cattarrhal, frequent towards the end of the fcarlet fever. 210 Cullen, Dr. his account of the fcarlet fever. 354

D

Death, the principal caufes of, in fevers.	26
Deaths at the Difpenfary compared with the church	
registers of mortality in Newcastle.	384
De Haen, Dr. his account of the scarlet fever.	224
Diseases, at the Dispensary, tables of.	374
Dispensary, medical practice of, how conducted.	190
Dropfy, the confequence of the fearlet fever, how to	E
be treated.	255

E

Efforescence, scarlet, diftinguished from the measle	
Effluvia, marshy, the cause of intermittents and	re
mittents.	. 10
human, increase the malignity of the sca	rlet
fever. fever.	216
noxious, the best method of correcting	255
Ee	Emetic

I	N	D	E	Χ,

Page Emetic Tartar, the manner of employing it in fevers. 21, 133 and fore-throat. 250

F

Febris Nova of Sydenham.	133
Anginofa of Huxham.	239
Fevers, the difference of.	11 5
confift only of one genus.	6
referred to three species.	ib.
intermittent and remittent, description of.	7
continued, the defcription of.	8
the diffinctions and flates neceffary	
to be observed in practice.	19
	21
cafes of ; fee cafes.	
	189
Fever, continued, which prevailed in 1777, defcrip-	109
tion of.	129
cure of.	
cafes of; fee cafes.	133
Fever, catarrhal, epidemic in 1775.	65
Fomentations to the feet prevent delirium in fevers.	
Formulæ of medicines.	27
Fothergill, Dr. fuspected the angina maligna to be of	386
a putrid nature.	241
Fruit, a powerful corrector of putrescency.	25
ufeful in the fcarlet fever.	254

G

Gargles, antifeptic, the manner of using them in the
fcarlet fever.253Glands, maxillary and parotid, fwell in the fcarlet
fever.209Gregory, Dr. his arrangement of difeases.371

Hydrops

INDIX.

Page Hydrops pulmonis, the confequence of the fcarlet fever. 209, &c. Huxham, Dr. his account of the fever and fore-throat. 239

I

Inflammatory fever, remarks on.

L

m, its ufe in conti Med fevere.

Malt Liquors, when proper in fevers.	30
Mania, remaining after fevers, how to be treated.	116
Martianus, Prosper, his account of the scarlet fever.	219
Matter, purulent, discharged from the ears in the	
fcarlet fever. 274, 280,	293
Measles, fometimes attended with an ulcerated fore-	
throat.	211
Medical Returns, how to be improved.	369
Miliary Eruptions, common in the fever of 1777.	131
not always to be prevented by a	-9-
cool regimen.	188
not observed to be critical.	189
fometimes attend the fcarlet fever.	290
Morton, Dr. his account of the fcarlet fever.	220
	220

N

Nails cast off in the scarlet fever.	08, 297
Nervous Fever; see fever.	
Newcastle, the Faculty there prefcribe the bark li	be-
rally in fevers.	73
Difpenfary, tables of the difeafes of	the
patients.	374
bills of mortality there very defective.	385
Ec2	Opium,

Opium, when proper in continued fevers.	rage 28
ufeful in the fever of 1777.	.1970133
Orthopnaa confequent on the fearlet fever.	326

0

P

Palpitation of the heart, the consequence of the fcan	F-
let fever, how treated.	319
Paregoric Elixir useful in the fever of 1777; fee cafe	
Paroxy fins of intermittent and remittent fevers describ	
of continued fevers often return twice in th	
24 hours.	37
Pediluvium, its use in continued fevers.	27
in the fcarlet fever.	254
Petechiæ; fee cafes of fevers.	Mait .
Physicians, antient, made a distinction betwixt pr	inter i
mary and fymptomatic fevers.	
believed heat to conftitute th	
effence of fever.	
Plenciz, Dr. his account of the fcarlet fever.	
Pulse, its state in continued fevers.	19
in the fearlet fever. woll	207
Purges, what kind useful in the dropfical flate of th	
fcaulet fever	256
Putrid Fever: see fever.	000

Quinfey, fome instances of, during the prevalence of the fcarlet fever. 211

Morten; Dr. his account of the souther fever. 200

Nails cast off in the fearlet iner.

Remarks on the proper method of improving med	dical
returns.	369
Remissions, the danger of waiting for, in fevers.	18
Respiration, how effected in the fearlet fever.	207, 210

Scarlet

208, 203

1

I	age
Scarlet Fever, peculiar to children and young perfons	203
neared at Newcaille.	
peared at Newcassle	206
its different states.	ib.
its caufe.	214
comparative view of it and the angina	
Santation, his character of fever	217
as it appeared at Edinburgh.	239
in Roxburghfhire. 191001	247
its cure.	249
cafes of, attended with mild ulcerations	
of the throat.	257
only one inftance of a patient having it	10-
twice with gangrenous ulcers of the throat.	281
the dropfical flate of.	287
the fuccess of the practice in.	333
the practical inferences.	344
a particular variety of.	349
Scrotum, dropfy of, the confequence of the fcarlet	
fever.	321
Small-pox, attended with ulcerated fore-throat.	211
Sal Diureticus conjoined with the bark in the fcarlet	5.7
fever.	256
Sauvages, Dr. his account of the fcarlet fever and	
fore-throat. Suppurations in the Eustachian tube the confequence	237
of the fcarlet fever. 209,	201
Sydenham, Dr. the first Physician who gave the bark	531
in large dofes.	134
his opinion concerning the bad effects	34
of the bark in epidemic fevers ill founded.	135
his account of the fcarlet fever.	218

Table

	uge
Table of the patients ages and fex in the scarlet fever. 2	105
	74
Tonsils, how affected in the scarlet fever.	207
Trachea, how affected in the fearlet fever. 2	10

v

Van Swieten, his character of fever. Velum pendulum palati, perforated by ulcers, in a cafe of fcarlet fever. 210

- cafes of, attentw with mild nicerations

Weather, state of, in 1777, 1778, & 1779. 1	29, 201
Wine, when proper in fevers.	29
when proper in the fcarlet fever.	255
Winter in 1779, remarkably mild.	202
Withering, Dr. his account of the fcarlet fever a	nd
fore-throat.	347
Worm fever, observations on.	121

Small-par, attended athat a HTT throat. Sal Diaretien conjoined with the bart in the feurles

Scretum. dropfy of, the confequence of the fearlet

faver. 256 Sauvager, Dr. his account of the fearlet fever and fore-throat.

Supparations in the Euflachian tube the confequence of the fearlet fever, 231

Sydenkary, Dr. the first Physician who gave the back in large defes. his opinion concerning the bad effects

of the hark in epidemic fevere ill founded. 135

214

ISP

II?

ERRATA,

Page. Line.

9 26 for exardascentia read exardescentia.

15 16 for be read been.

117 26 for Sp. Vitr. Tin. read Sp. Vitr. Ten.

251 6 for tumified read tumefied.

Ib. 19 for mixillary read maxillary.

254 for Curr, in the title, read Cure.

In various places, for furr read fur.

In the table, page 376, opposite to External Inflammation, for 2 in June read 1; for 11 read 10; and correct the total, in the corresponding columns, at the bottom of the page.

AND PARTECULARLY

On theie which provail in the Ever Ispites.

TOMN CLARK, M. D.

VOVAGES 10

Published by Order of the COURT of DI-RECTORS of the Honourable EAST INDIA COMPANY.

(Price Five Shillings in Boards.) OBSERVATIONS ONTHE DISEASES

IN

LONG VOYAGES tO HOT COUNTRIES, AND PARTICULARLY On those which prevail in the East Indies. By JOHN CLARK, M.D.







