The modern practice of physic : exhibiting the characters, causes, symptoms, prognostics, morbid appearances, and improved method of treating the diseases of all climates / by Robert Thomas.

Contributors

Thomas, Robert, 1753-1835. Hosack, David, 1769-1835. Observations on croup or hives. Hosack, David, 1769-1835. Observations on the laws governing the communication of contagious diseases. Hosack, David, 1769-1835. Observations on the peripneumonia typhodes. Hosack, David, 1769-1835. Remarks on the treatment of the typhoid state of fever. National Library of Medicine (U.S.)

Publication/Creation

New-York : Printed and sold by Collins & Co. ..., 1817.

Persistent URL

https://wellcomecollection.org/works/gdht9f5v

License and attribution

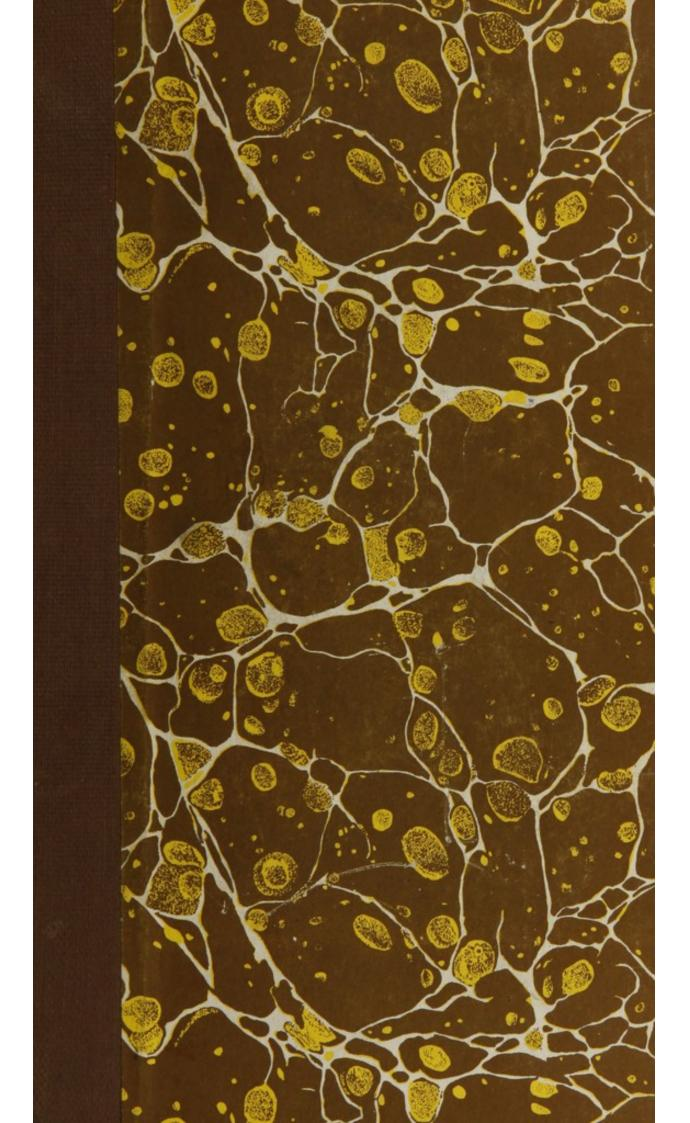
This material has been provided by This material has been provided by the National Library of Medicine (U.S.), through the Medical Heritage Library. The original may be consulted at the National Library of Medicine (U.S.) where the originals may be consulted.


This work has been identified as being free of known restrictions under copyright law, including all related and neighbouring rights and is being made available under the Creative Commons, Public Domain Mark.

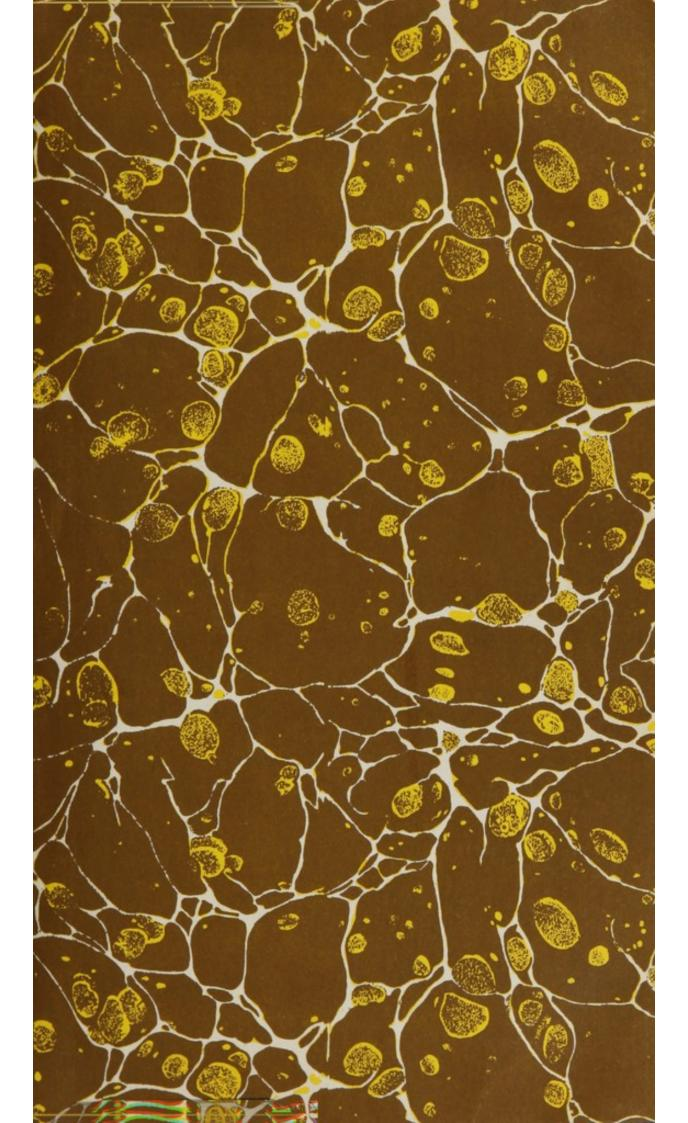
You can copy, modify, distribute and perform the work, even for commercial purposes, without asking permission.



Wellcome Collection 183 Euston Road London NW1 2BE UK T +44 (0)20 7611 8722 E library@wellcomecollection.org https://wellcomecollection.org









MODERN

THE

PRACTICE OF PHYSIC,

EXHIBITING THE

CHARACTERS, CAUSES, SYMPTOMS,

PROGNOSTICS, MORBID APPEARANCES,

AND

IMPROVED METHOD OF TREATING

THE

Diseases of all Climates.

BY ROBERT THOMAS

OF SALISBURY, ENGLAND

THE FOURTH AMERICAN FROM THE FIFTH LONDON EDITION, REVISED, AND CONSIDERABLY ENLARGED, BY THE AUTHOR.

WITH AN APPENDIX,

BY DAVID HOSACK, M. D. F. R. S.

Professor of the Theory and Practice of Physic, and of Obstetrics, and the Diseases of Women and Children, in the University of the State of New-York.

NEW-YORK:

-0+0-

PRINTED AND SOLD BY COLLINS & CO. 189, PEARL-STREET.

1817.

DISTRICT OF NEW-YORK, ss.

BE IT REMEMBERED, That on the twenty-seventh day of November, in the forty-first year of the independence of the United States of America, COLLINS & Co. of the said district, have deposited in this office the title of a book, the right whereof they claim as proprietors, in the words and figures following, to wit:

"The Modern Practice of Physic, exhibiting the Characters, Causes, Symptoms, Prognostics, Morbid Appearances, and Improved Method of Treating the Diseases of all Climates. By Robert Thomas, M. D. of Salisbury, England. The fourth American, from the fifth London edition, revised and considerably enlarged by the author. With an Appendix, by by David Hosack, M. D. F. R. S. Professor of the Theory and Practice of Physic, and of Obstetrics, and the Diseases of Women and Children, in the University of the State of New-York."

In conformity to the act of the Congress of the United States, entitled "An act for the encouragement of learning, by securing the copies of maps, charts, and books, to the authors and proprietors of such copies, during the time therein mentioned," and also to an act, entitled "An act, supplementary to an act, entitled an act for the encouragement of learning, by securing the copies of maps, charts, and books, to the authors and proprietors of such copies, during the times therein mentioned, and extending the benefits thereof to the arts of designing, engraving, and etching historical and other prints."

> THERON RUDD, Clerk of the Southern District of New-York

TO THE

STUDENTS OF MEDICINE

IN THE

UNIVERSITY OF NEW-YORK

GENTLEMEN,

THE estimation in which the work of Dr. Thomas is held, both in Europe and in this country, is apparent from the numerous editions it has passed through within the few years that have elapsed since its first publication.

Another edition is now presented to your attention.— In this you will perceive that the learned author has made many and very important additions, derived from his own experience, at the same time that he has availed himself of every improvement that his extensive and laborious researches have enabled him to obtain from the writings of others.

As it contains a greater mass of information relative to the present state of the Practice of Medicine than any other work now extant, I beg leave to recommend it to your notice. I have subjoined in the form of an Appendix, a series of observations more immediately relative to the treatment of those diseases which are of frequent occurrence in the United States. These remarks, as they are chiefly of a practical nature, I hope will prove not an unimportant addition to the work to which they are annexed.

With the most earnest desire to aid you in the prosecution of your studies, and thereby to advance the interests of our profession, I am, gentlemen, very respectfully

> Your sincere friend, DAVID HOSACK.

New-York, November, 1816.

DR. HOSACK'S

CLASSIFICATION OF DISEASES.

CLASS I.-FEBRES.

ORD. I .--- INTERMITTENTES.

1. Quotidiana. 2. Tertiana.

3. Quartana.

Pestis Orientalis.
 Pestis Tropicus.

ORD. II .- REMITTENTES.

4. Remittens.

ORD. III .--- CONTINUE.

- Synocha.
 Typhus vel Synochus
 Dysenteria.

CLASS II.-PHLEGMASIÆ.

10	Phlogosis.			Peritonitis.
		2	8.	Gastritis.
	Phrenitis.			Enteritis.
12.	Ophthalmia.			
13.	Otitis.		<i>.</i> 0	Hepatitis.
	Odontitis.	3	1.	Splenitis.
14.	Categolius.	3	2	Pancreatitis.
15.	Catarrhus			Nephritis.
16.	Cynanche Tonsillaris.			
17.	Cynanche Maligna.	-	\$4.	Cystitis.
19	Cynanche Trachealis.	3	5.	Urethritis.
10.	Cynanche Parotidœa.	3	6.	Orchitis.
19.	Cynanche I arothuca.		7.	
20.	Mastitis.			Delarmatia dolona
21.	Pertussis.		.04	Phlegmatia dolens.
22	Pneumonia.	- :	39.	Rheumatismus.
02	Phthisis Pulmonalis.	4	0.	Arthritis.
20.	Thursday it		1	Arthropuosis.
24.	Œsophagitis.		0	Undorthrus
25.	Carditis.	4	2.	Hydarthrus.
26	Dianhragmitis.	4	13.	Paronychia.

26. Diaphragmitis.

CLASS III.-CUTANEL.*

ORD. I .- PAPULE.

44. Strophulus.	46. Prurigo.
45. Lichen.	
ORD. II	SQUAMÆ.
47. Lepra.	49. Pityriasis.
48. Psoriasis.	50. Icthyosis.
A STATISTICS STATISTICS	
ORD. III	EXANTHEMATA.
51. Rubeola.	54. Roseola.
52. Scarlatina.	55. Purpura.
53. Urticaria.	56. Erythema.
ORD. IV.	BULLÆ.
57. Erysipelas.	59. Pompholyx
58. Pemphigus.	-
ORD. V.	PUSTULÆ.
22 T (63. Scabies.
60. Impetigo.	64. Porrigo.
61. Ecthyma.	04. 1011.50
62. Variola.	
ORD. VI.	-VESICULÆ.
65. Herpes.	68. Miliaria.
66. Varicella.	69. Eczema.
67. Vaccinia.	70. Aphthæ.

* In this class, Dr. Willan's arrangement of cutaneous diseases is adopted.

ORD. VII.-TUBERCULA.

72.	Phyma. Verruca. Molluscum. Vitiligo.	76. 77.	Acne. Lupus. E.lephantiasis. Frambæsia.
	ORD.	VIIIMACULE.	

79. Ephelis.
 80. Nævus.

81. Spilus.

CLASS. IV.-PROFLUVIA.

ORD. I .--- HEMORRHAGIE.

83. 84.	Epistaxis. Hæmoptysis. Hæmatemesis. Hepatirrhæa.	87.	Hæmaturia. Hæmorrhois. Menorrhagia.
0.0.	repaintmoon		

ORD. II.-APOCENOSES.

Epiphora. Otirrhœa. Ptyalismus. Galactirrhœa.	95. Diarrhœa. 96. Diabetes. 97. Enuresis. 98. Leucorrhœa. 99. Gonorrhœa.
Cholera.	
	Ephidrosis. Epiphora. Otirrhœa. Ptyalismus. Galactirrhœa. Cholera.

CLASS. V. -SUPPRESSIONES.

00. Ic	terus.	105 Amenorrhœa.
	bstipatio.	106. Dysmenorrhœa.
02. Is	churia.	107. Suppressio mensium.
	ysuria.	108. Dyslochia,
104. D	yspermatismus.	109. Agalactia.

CLASS. VI.-NEUROSES.

ORD. I .- PARALYSES.

110. Asphyxia.	118. Paracusis.
111. Apoplexia.	119. Anosmia.
112. Paralysis.	120. Agheustia.
113. Amaurosis.	121. Aphonia.
114. Dysopia.	122. Paraphonia.
115. Pseudoblepsis.	123. Psellismus.
116. Strabismus.	124. Dysphagia.
117. Dysecœa.	125. Anæsthesia.

ORD. I.-ADYNAMIÆ.

126. Syncope. 127. Dyspepsia. 128. Pyrosis. 129. Bulimia.	 Satyriasis. Nymphomania. Anaphrodisia.
ORD. IIISPASI	MI.
a. In functionibus Animalibus. 133. Tetanus. 134. Trismus.	b. In functionibus 139. Angina pectori 140. Asthma.

functionibus Animalibus.	b. In function
etanus.	139. Angina pe
rismus,	140. Asthma.
euralgia.	c. In functio

135. Neuralgia.
 136. Convulsio.
 137. Chorea.
 138. Epilepsia.

ibus Vitalibus. ectoris. onibus Naturalibus. 141. Colica. 142. Nephralgia.
 143. Hysteralgia.
 144. Hysteria.
 145. Hydrophobia.

ORD. IV .---- VESANIÆ.

146. Amentia.147. Melancholia.148. Hypochondriasis.

149. Mania. 150. Oneirodynia.

CLASS. VII.-CACHEXIÆ.

ORD. I.-INTUMESCENTIÆ.

152. 153. 154. 155. 156.	a. Adiposa. Polysarcia. b. Flatuosa. Pneumatosis. Tympanites. Physometra. c. Aquosa. Anasarca. Hydrocephalus. Hydrorachitis.		159. 160. 161. 162. 163. 163. 164.	Hydrothorax. Hydrops pericardii. Ascites. Hydrops ovarii. Hydrometra. Hydrocele. Hydrops articali. d. Solidæ. Physconia.
	OBD	TT TTTTTA		

ORD. II.-VITIA.

66.	Rachitis.
67.	Mollities ossium.
68.	Lithiasis.
	Scrophula.
170.	Syphilis.

172.	Laanda	Africana
173.	Scorbuft	18.
174.	Plica Po	lonica.

171. Sibbens.

CLASS. VIII.-LOCALES.

ORD. I-TUMORES.

175. Aneurisma.	181. Bronchocele.	
176. Fungus hæmatodes.	182. Sarcoma.	
177. Varix.	183. Polypus.	
178. Ecchymoma.	184. Lupia.	
179. Scirrhus.	185. Ganglion.	
180. Carcinoma.	186. Exostosis.	
ORD. IIECTOPLE.		

187. Hernia. 188. Prolapsus.


189. Luxatio.

ORD. III .--- DIALYSES.

190. Vulnus.

191. Ulcus.

ORD. IV .--- DEFORMITATES.



PREFACE.

0+0

HE Observations which are contained in the succeeding Pages, on the Nature and Treatment of the various Diseases to which the human Frame is liable, from the Period of Birth to a very advanced Age, are grounded on a Practice and Experience of upwards of Forty Years, in different Climates, after a regular classical Education under a dignified Clergyman of the established Church in Ireland; a study of several years at the University of Edinburgh during the Period of its highest Celebrity, when three of the Professorships were held by Dr. Cullen, Dr. Black, and Dr. Gregory, senior, also a long Pupillage under the late Dr. George Fordyce, then Physician to St Thomas's Hospital.

Having had such Opportunities of acquiring medical Knowledge, asnisted by daily Observations at the Bedsides of the Sick; an attentive Perusal of the Works of the best modern Writers of every Nation; and an Insight obtained into the Practice of the Physicians of both Russia and Sweden, during a Residence of some Months in the Capitals of those Empires, the author trusts he will not be deemed presumptuous in having undertaken this very important Task; nor be thought defective in Judgment, by not having properly discriminated between Matters of Fact and those grounded on vague Hypothesis.

The Four former Editions of this Work having met with a very favourable Reception from the different Branches of the Profession throughout the British Dominions, both at home and abroad, as also in North America, where several Editions of the Work have also been printed, the Author is induced to hope that the present one will prove equally acceptable, particularly as it has been carefully revised, and much new and important Matter added under the Heads of several Diseases. The great Variety of the Subjects which pass under Discussion throughout the Work, and the Obligation he was under of limiting it to a single Volume, are pleaded in Apology for what to some may appear Conciseness on a few Topics.

As in the former Editions, the Diseases are divided into the following Classes, viz. Pyrexiæ, or Febrile Diseases; Neuroses, or Nervous Diseases; Cachexiæ, or diseases connected with a general bad Habit of Body; Locales, or Diseases only affecting Parts; those not referrible to any particular Class; the Diseases of the Pregnant and Parturient States, and those of Infancy, and although this Arrangement is by no means perfect or unobjectionable, still it may be sufficient to answer all useful Purposes.

The different Prescriptions are conformable to the new Nomenclature, and that the Work might be of general Utility, a Table of the Synonyms of the Colleges of London, Edinburgh, and Dublin, has been annexed to it.

It must ever be a desirable object to be able to arrest the progress of contagious Diseases, and therefore the most effectual Means for doing

PREFACE.

this, and for totally annihilating Contagion of every Kind, have been pointed out under the several Heads of Typhus, Scarlatina, Cynanche Maligna, Variola, Pestis, and Dysenteria. The best Means for preserving the Health of Europeans in warm Climates, and of Sailors on Shipboard, have also been noticed; and as both cold and warm bathing, as well as many Mineral Waters, may be regarded as useful Auxiliaries in the Cure of some diseases, their different Qualities and Virtues have been specified.

Such is the Nature of this Work, and the Author trusts it will be deemed a concise but accurate Compendium of the present State of Medical Practice, from which the inexperienced may derive much Information and Instruction, while it may also prove a serviceable Reference occasionally to those of longer standing in the Profession. In Cases of Emergency, it may likewise serve as a safe Guide to the Clergy, and other Country Gentlemen, who, on any sudden and violent Attack of Illness, either in their own Families, or those of the neighbouring Poor, might find it necessary to administer some appropriate Remedy in the Interval of their being able to obtain Professional Assistance, and for more effectually answering this Purpose, a Table of the Weights and Measures used in the compounding of Medicines is placed at the Commencement.

The Author begs leave to observe, that the Doses advised in the various Prescriptions, or Formulæ, are intended for Adults, except where particularly specified for Infants or Children; and that in general, Women require a smaller Quantity of Medicine to produce a desired Effect than Men, and those of a Sanguine Temperament less than those of the Melancholic. In regulating the doses, due Consideration ought therefore to be paid to the Sex, Temperament, Habit, Idio-syncracy, and Disease of the Patient, as no correct general Rule can be laid down.

Salisbury, May 1st, 1816.

X

A SYSTEMATIC ARRANGEMENT

OF

THE DISEASES

INTO

CLASSES AND ORDERS; TOGETHER WITH

AN EXPLANATION AND DERIVATION OF THEIR NAMES.

CLASS I.

PYREXLÆ (FEBRILE DISEASES,) from wup, fire, and egis, habit.

ORDER I.

FEBRES OF FEVERS

Febris Intermittens (Intermittent Fever)

Febris Remittens (Remittent Fever)

Synochus (Simple Continued Fever,) from oureza, to continue

Synocha (Inflammatory Fever,) from ditto

Typhus Mitior (Low or Nervous Fever,) from Todas, stupor ------Gravior (Malignant or Putrid Fever.) from ditto

----- Icterodes (Yellow Fever,) from Tupos and Integos, icterus.

ORDER II.

PHLEGMASIÆ (Inflammations,) from prove, to burn

Phlegmon (Phlegmonous Inflammation,)

Erysipelas (Erysipelatous dillo,) from equal, to draw, and werkas, adjoining; named from the neighbouring parts being affected by the eruption '

Phrenitis (Inflammation of the Brain and its Membranes,) from Operation, a frenzy or distraction

Ophthalmia (Ditto of the Eye,) from openhuos, the eye

Otitis (----Ear,) from s₅, the ear

Cynanche Tonsillaris (Inflammatory Sore Throat,) from zvar a dog, and avza, to suffocate.

Pleuritis (*Pleurisy*,) from $\pi \lambda \varepsilon \nu \rho \alpha$, the membrane which lines the lungs

Pneumonia (Peripneumony,) from TVEUMOV, the lungs

----- Notha (Spurious Peripneumony)

Gastritis (Inflammation of the Stomach,) from yasne, the stomach

Splenitis (______Spleen,) from σπλην, the spleen Nephritis (______Kidney,) from νεφρος, the kidney Cystitis (______Bladder,) from κυσις, a bag or bladder

Podagra (Gout,) from way, the foot, and ayea, a seizure

Rheumatismus (Rheumatism,) from promatica, to be affected with defluxions.

ORDER III.

EXANTHEMATA (Eruplive Fevers,) from EZavdew, to effloresce Variola, (the Small pox,) from varius, changing colour, and the skin being disfigured

Variolæ Vaccinæ (Cow pox)

SYSTEMATIC ARRANGEMENT OF DISEASES.

Varicella (Chicken-pox,) The word being a diminutive of varia Rubeola (the Measles,) from rubeo to become red Scarlatina (Scarlet Fever) Pestis (Plague) Miliaris (Miliary Fever) Pemphigus (Vesicular Eruption,) from $\pi \epsilon \mu \phi \xi$, a pustule Urticaria (Netlle Rash,) from urlica, a nettle.

ORDER IV.

HEMORRHAGIE, (Involuntary Discharges of Blood,) from augegaves, to throw out blood, from auge, blood, and jew, to flow

Epistaxis, (Hemorrhage from the Nose,) from επισαζω, to distil from Hæmoptysis (Spitting of Blood,) from αιμα, blood, and πλυω, to spit Hæmatemesis, (Vomiting of Blood,) from αιμα, blood, and εμεω, to vomit Hæmaturia, (Bloody Urine,) from αιμα, blood, and εμεω, to vomit Menorrhagia, (Immoderate Flow of the Menses,) from μηνια, the menses,

and pryvous, to break out

Hæmorrhois (Piles,) from aqua, blood, and pew, to flow.

ORDER V.

PROFLUVIA (Fluxes with Pyrexia,) from profluo, to run down
 Catarrhus (Catarrh,) from καταφέεω, to flow down
 Dysenteria, (Dysentery,) from δυς, bad, εντεgor, the intestine, and, έεω, to flow.

CLASS II.

NEUROSES (NERVOUS DISEASES,) from yever, a nerve.

ORDER I.

COMATA, (Soporose Diseases,) from χωμα, a propensity to sleep Apoplexia, (Apoplexy,) from απο, and πλησοω, to strike down Paralysis, (Falsy,) from παgαλυω, to loose.

ORDER II.

ADYNAMIÆ (Defect of Vital Powers,) from a privative, and Surapus, power

Syncope (Fainting,) from our, with, and xon7w, to strike down Vertigo (Giddness)

Dyspepsia (Indigestion,) from Sus, bad, and minta, to concoct

Hypochondriasis (Hypochondriac Affections,) from uno xovderanos, one who is hipped.

ORDER III.

SPASMI (Spasmodic Diseases,) from on actuos, the cramp

Hysteria (Hysteric Disease,) from issea, the womb

Epilepsia (Epilepsy,) from επιλαμβανω, to seize upon, so named from the suddenness of its attack

Chorea Sancti Viti (St. Vitus's Dance,) from Zogena, a dance

Risus Sardonicus (Sardonic or convulsive Laughter)

Tetanus (Cramp,) from TENW, to stretch

Singultus (Hiccup, or convulsive Motion of the Diaphragm and Stomach)

Pertussis (Whooping Cough,) from per much, and tussis, cough

Pyrosis (Water Brash,) from πυgωσις, a burning

Angina Pectoris, vel Syncope Anginosa

Palpitatio (Palpitation of the Heart)

Asthma (Asthma,) from arouaça, to breathe with difficulty

Hydrophobia (Canine Madness,) from wowe, water, and police, to fear

xii

SYSTEMATIC ARRANGEMENT. OF DISEASES.

Colica (Colic,) from 2020, the colon, one of the large intestines Colica Pictonum (Dry Belly Ache, or Devonshire Colic) Cholera Morbus (Vomiting and Purging) from 2027, bile, and ico, to flow

Diarrhea (Purging,) from diappea, to flow through

Diabetes (Excessive Discharge of Urine,) from dia, through, and Baira, to pass.

ORDER IV.

VESANIE (Mental Disease,) from vesania, madness Mania (Madness,) from paropar, to rage Incubus (Night-Mare.)

CLASS III.

CACHEXIÆ (Cachectic Diseases,) from zazos, ill, egis, a habit.

ORDER I.

MARCORES (Universal Emaciation) Atrophia (Atrophy.) from α priv. and τζοφη, nutrition Phthisis (Pulmonary Consumption.) from φθια, to consume Cachexia Africana (Negro Cachexy) Aphtha Chronica (Chronic Thrush.) from απτω, to inflame.

ORDER II.

INTUMESCENTIÆ (General Swellings)

Polysarchia (Corpulency,) from modus, much, and onez, flesh

Emphysema (Emphysema,) from emporaw, to inflate

Tympanites (Tympany,) from rounandw, to sound like a drum

Hydrops (Dropsy,) from idwe, water

Anasarca (Dropsy of the Cellular Membrane,) from and, along, and vagz, flesh

Ascites (Dropsy of the Belly) from arzos, a sack

----- Ovarii (Dropsy of the Ovarium)

Hydatids (Water contained in membranous Bags,) from idatis, a bladder

Hydrocele, (Dropsy of the Tunica Vaginalis Testis,) from vdap, water, and xnAn, a swelling

Hydrocephalus (Dropsy in the Head,) from idwe, water, and zequily, the head

Hydro-thorax (Dropsy of the Chest,) from idwg, water, and Swgaz, the chest Rachitis (Rickets,) from gazis, the spine of the back.

ORDER III.

IMPETIGINES (Cutaneous Diseases,) from in, and petigo, a scab

Scrofula (Scrofula, or King's Evil,) from scrofula, a swine, because this animal is said to be subject to a similar disorder

Mesenterii Glandulæ Morbosæ (Diseased Mesenteric Glands)

Syphilis (Venereal Disease,) from $\sigma_1 \varphi_{\lambda 05}$, filthy

Sibbens, or Sivvens

Frambæsia (Yans,) from framboise, the French for a raspberry Elephantiasis (Leg swelled like an Elephant's) from $\epsilon \lambda \epsilon \varphi \alpha \varsigma$, an elephant Lepra (Leprosy,) from $\lambda \epsilon \pi \iota \varsigma$, a scale

Plica Polonica (*Plaited Hair*,) from plico, to entangle Scorbutus (Scurvy,)

Icterus (Jaundice,) from extegos, the jaundice.

CLASS IV.

LOCALES (Local Diseases.)

ORDER I.

DYSESTHESIE (Diseases of the Senses,) from dus, bad, and authoris, feeling

Nyctalopia (Night Blindness,) from voz, the night, and $\omega \psi$, an eye Amaurosis, or Gutta Serena, from anavework, obscurity Paracusis (Deafness,) from $\pi \alpha e \alpha$, wrong, and area, to hear.

ORDER II.

Increased Appetite.

DYSOREXLE (Depraved Appetites,) from dos, bad, and ogežus, appetite Bulimia (Canine Appetite,) from dos, an ox, and dupos, hunger Furce Uterinus, or Nymphomania (Uncontrollable desire of Venery in

Women,) from vouqa, a nymph, and uavia, madness.

Defective Appetites.

Anorexia (Loss of Appetite,) from a priv. and opezic, appetite Anaphrodisia (Impotence) from a priv. and appedicua, venery.

ORDER III.

Dyscinesiæ (Motion impeded or depraved from an Imperfection of the Organ,) from dus, bad, and zivew, to move

Strabismus (Squinting,) from seabila, to squint.

ORDER IV.

APOCENOSES (Increased Discharges,) from aworines, to move from

Ephidrosis (Violent and morbid Perspiration,) from equileow, to perspire

Encuresis (Incontinence of Urine,) from evegew, to be unable to retain urine

Gonorrhea Dormientium (Involuntary Emission of Semen during Sleep,) from yorn, semen, and ico, to flow

Leucorrheea (Whiles,) from AEUROS, white, and pEw, to flow.

ORDER V.

EPISCHESES (Obstructions,) from existeris, a suppression, or retention Obstipatio (Constipation or Costiveness,) from obstipo, to stop up

Ischuria (Suppression of Urine,) from 10 xw, to restrain, 8900, the urine

Dysuria (Difficulty of voiding Urine,) from dus, difficulty, and seen, the urine

Amenorrhea (Partial or total Obstruction of the Menses from other Causes than Pregnancy,) from & priv. μημαιος, monthly, and jew, to flow

Chlorosis (Retention of the Menses, or Green Sickness,) from zhagičow, to look green

Mensium Suppressio (Suppressed Menses)

Menorrhagia Difficilis (Difficult and painful Menstruation.)

ORDER VI.

TUMORES (Tumours)

Carcinoma (Cancer)

Fungus Hæmatodes (Medullary Sarcoma) from fungus, and aspertadors, from

Bronchocele (Derbyshire Neck,) from Bporzos, the windpipe, and znan, a tumour

Dracunculus (Guinea Worm.)

ORDER VII.

DOLOROSI (Painful Affections, unaccompanied by Pyrexia)
Cephalalgia (Head-ach.) from xεφαλη, the head, and αλγος, pain
Odontalgia (Tooth-ach.) from odss, a tooth, and αλγος, pain
Faciei Morbus Nervorum Crucians (Tic Douloureux, or painful Affection of the Nerves of the Face)
Gastrodynia (Pain in the Stomach.) from γαςηρ, the stomach, and odorn,

pain pain

Luxatio (Sprain)

Calculus (Stone in the Bladder and Gravel.)

ORDER VIII.

DIALYSES (Solutions, or Discontinuity of Parts,) from διαλυω, to dissolve Ulcus (Ulcer) Vulnus ex Ustione factum (Scalds and Burns) Herpes (Tetters,) from έρπω, to creep

Tinea Capitis (Scald Head,) from teneo, to hold

Psora (*Itch*,) from ψ aga, the itch

Impetigo (Ring-worm)

Acne (Blotched and pimpled Face)

Chigre (an Insect resembling a Flea)

Pernio (Chilblain.)

DISEASES NOT REFERRIBLE TO ANY FARTICULAR CLASS.

VERMES (Worms) Venena (Poisons) Animatio Suspensa (Suspended Animation) Gelatus (Frost-bitten.)

DISEASES OF THE PREGNANT STATE.

CONVULSIONES (Convulsions) Abortio (Abortions and Floodings.)

DISEASES OF THE PUERPERAL STATE.

Lochia (Discharge after labour), from $\lambda_{\sigma\chi\epsilon\nu\omega}$, to bring forth Febris Lactea (Milk Fever) Inflammatio Mammæ (Tumour and inflammation of the Breast) Papillæ Excoriatæ (Excoriated Nipples) Eruptiones Miliariæ (Miliary Eruptions) Phlegmatia Dolens (Painful Intumescence of the lower Extremity) Hysteritis (Inflammation of the Womb,) from $\dot{v}_{5\epsilon\varphi\alpha}$, the womb Peritonitis (Inflammation of the Peritonæum,) from $\pi_{\epsilon\rho\iota\tau\epsilon\iota\nu\omega}$, to stretch round Febris Puerperarum (Puerperal or Child bed Fever) Prolapsus Uteri. DISEASES OF INFANTS. Asphyxna (Apparent Cessation of Life,) from α priv. and $\sigma\varphi\nu\xi\iota_5$ the pulse

Infantum Color Lividus (Black and livid Colour of new-born Children) Meconii Retentio (Retention of the Meconium)

Icterus Infantum (Yellow gum)

Excoriationes et Ulcerationes (Excoriations and Ulcerations)

Singultus (Hiccups)

Erysipelas Infantile (Infantile Erysipelas) Eruptiones (Eruptions)

SYSTEMATIC ARRANGEMENT OF DIESEASES

Tormina (Gripes from Acidities and Flatulency) Vomitus (Vomiting) Diarrhea (Purging) Trismus (Locked Jaw) Febris Remittens (Remittent Fever) Aphthæ (Thrush) Prolapsus Ani (Falling of the Fundament) Atrophia Ablactatorum (Weaning Brash) Ophthalmia Purulenta (Purulent Inflammation of the Eyes) Dentitio (Teething) Convulsiones Syphilis.

TABLE OF THE WEIGHTS AND MEASURES

0+0

USED BY APOTHECARIES.

Weights.

The Pound -	the Twelve Ounces.
Ounce -	37 g (Eight Drachms.
- Drachm -	Z > Z < I hree Scruples.
Scruple -	B Twenty Grains.
- Grain -	gr. J C

These, and the Signs by which they are denoted are the same in all the British Pharmacopœiæ.

Measure of Fluids.

The Gallon, Cong.	Eight Pints.
Pint. (Octarius)	0.) Sixteen fluid ounces.
Fluid Ounce -	f3 m f3 m Eight fluid Drachms. Sixty Minims.
Fluid Drachm -	f3 E Sixty Minims.
Minim	mJoc

The Value of these Measures is the same in all the Pharmacopœias, but the Signs by which they are denoted are peculiar to the London. The Edinburgh and Dublin retain the old Signs, which are for the Gallon, Cong. the pint H5. the Ounce \tilde{z} , the Drachm \tilde{z} , and the Drop gt. which should be equal to the Minim.

N. B. The Signs of the London Pharmacopæia have been adopted in the different Formulæ in this Work, with an exception to the f. expressive of fluid Measure, which has been omitted, but is nevertheless implied.

xvi

PRACTICE OF PHYSIC.

CLASS I.

-0+0-

PYREXIÆ OR FEBRILE DISEASES.

THE character assigned to this class of diseases is, increased heat and frequency of the pulse, after a shivering, accompanied with a disturbance in many of the functions, and diminution of strength, especially in the limbs.

ORDER I.

FEBRES OR FEVERS.

IT is impossible to give a concise and proper definition of the disease known by the name of fever, as it has no symptom invariably attendant on it, which can point out its real nature or essence. The pulse is exceedingly various in such cases: it may be small, weak, slow, contracted, and unequal; or it may be strong, quick, full, and regular; hard or soft, according as the fever is at the commencement, increase, height, or in the remission and termination; or as the genus and nature of the fever may chance to differ. So. also, the heat may be equally diffused, or confined to particular parts : sometimes the external parts are cold, with a sense of internal heat; at others, there is general heat or cold over the body; and sometimes the heat is not greater than what is natural. Sometimes the face is pale, and at others it is red or swelled; now it has the natural look, and now the reverse of this. The eyes are heavy, languid, and sad; or red, and impatient of light; they are prominent, distorted, or wild; shining, dull, or ghastly; sometimes bedewed with tears, and deprived of their usual lustre. The tongue is generally dry, chapped, scabrous, red, white, or variegated; often covered with mucus; but not unfrequently moist and natural, without any thirst. The breathing is frequent, hot, unequal, or impeded; the breath is often offensive. The appetite is usually extinct; but in a few instances some desire for food remains. Sometimes the urine is crude and watery; at others, red and thin; or often thick, soon becoming turbid, and depositing a sediment : sometimes it is of a natural appearance. To these symptoms are added pains in different parts of the body; depression of strength, and watchfulness; or, on the other hand, heaviness, stu-

ELASS I.

por, or imbecility of mind, delirium, diarrhœa, or constipation, vomiting, tension of the hypochondria, subsultus tendinum, emaciation, and other affections arising with the fever itself, or gradually supervening to it.

Besides the ordinary febrile symptoms of hot skin, irritated circulation, foulness of the tongue, thirst, and deficient or irregular secretions, preceded by lassitude, heaviness, listlessness, and rigors, there are pains in the head, generally of the throbbing kind, and extending along the continuation of that portion of the brain which is lodged in the channel of the spine: increased heat of the head (easily perceived on compressing it with the hands,) even though the body and extremities be cold; unusual throbbing of the arteries in the temples and neck ; suffusion of the eyes, and an altered expression of features, easily observed, but difficult to be described, together with disturbance of all the functions immediately belonging to the brain. If to these be added irregularity in regard to sleep, and watching, which, though common to many diseases, belongs in a peculiar manner to the one under our investigation, we shall have characters always sufficient to enable us to detect the presence of fever in the system, and affording at the same time the clearest indications of its nature.

It is only from a diligent examination of these appearances conjoined together, that we are enabled to judge of the presence or absence of fever; not from any of them taken singly. By making a general assemblage of the symptoms, we may venture to call it a disease which affects the whole system, the head, trunk of the body, and extremities; the skin, muscular fibres, and membranes, the circulation, absorption, and nervous system, the body, and likewise the mind. It does not, however, affect the various parts of the system uniformly and equally; but, on the contrary, one part is much more affected than another.*

Fevers are usually divided into intermittents, remittents, and continued, on account of their taking up different times in their natural duration: some being compounded of a number of paroxysms, following each other in a regular succession, at some distance of time, as happens in intermittents: in others, a fresh paroxysm comes on, immediately on the crisis of the former, so as hardly to leave the patient entirely free of fever, as happens in remittents; and in others, there is such a quick succession of paroxysms, that the one comes on before there is any visible abatement of the febrile symptoms, as in continued fevers.

In some instances of the last-mentioned fever, the remissions and exacerbations are so inconsiderable as not easily to be perceived, which has induced a few practitioners to conclude, that there is a species of fever which subsists for several days together, and which is composed only of a single paroxysm; but we may safely presume that no such fever ever existed: on the contrary, we may be well

* See Dissertation on Fever by Dr. George Fordyce.

assured, that every continued fever consists of a repetition of paroxysms, in the manner just mentioned.

Now and then we meet with a fever consisting of only a single paroxysm, and which goes through its course in a few hours, as in the ephemera simplex; but this does not very frequently occur.

Continued fevers usually last nearly of the same violence for several days, there being commonly an exacerbation in the evening, and a remission towards morning. The fevers of this species have been noticed to be of great diversity, by ancient nosologists; but modern ones have limited them, very properly, either as they show an inflammatory irritation, or as they point out an affection of the nervous system, and in which the powers of sense and motion are particularly impaired. The distinctions of inflammatory and nervous fevers are therefore those now generally made use of; the former being known by the title of Synocha, and the latter by that of Typhus. A combination of these two genera seems, however, to be that form of continued fever which is most prevalent in this climate, and this I shall treat of under the appellation of Simple Continued Fever, or Synochus.

A variety of continued fever has been noticed by some physicians under the title of Synochus Biliosa, where, in addition to the other febrile symptoms, we meet with a redundant secretion and vitiated state of the bile, giving rise to a vomiting of dark green matter, or diarrhœa, and excited by an exposure to extreme heat of weather. In some cases, however, the bowels are very torpid, and the motions procured even by purgatives, are of a hard consistence, and dark as pitch; but as this variety of fever seldom appears under a continued type, and rather assumes a remittent form, it ought, undoubtedly, to be considered as a remittent.

Several species are comprehended under the head of Typhus: they do not, however, imply any specific difference, but seem to arise either from a different degree of power in the cause; from different circumstances of the climate or season in which they happen; from some peculiarity in the constitution of the person affected; or from a peculiar state of the fluids predisposing to putrescency.

As Hectic Fever cannot be considered as an idiophathic disease, but merely as a symptom of some other, and of phthisis in particular, it is not noticed under a distinct head, but under that of Pulmonary Consumption.

FEBRES INTERMITTENTES OR INTERMITTENT FEVERS.

THE title of Intermittent is applied to that kind of fever which consists of a succession of paroxysms, between each of which there is a distinct and perfect intermission from febrile symptoms, or an apyrexial period.

Different names have been applied to this fever, according to the distance of time observed between the periods of its return. When it comes on within the space of every twenty-four hours, it is called

PYREXIÆ OR FEBRILE DISEASES.

CLASS I.

a quotidian; when it returns every other day, or there is a space of forty-eight hours between its attacks, it is called a tertian; and when it attends on the first and fourth day, with an interval of seventy-two hours, it is named a quartan. That under the tertian type is most apt to prevail in the spring, and is, indeed, the most frequent form of the disease. The quartan is the most obstinate and dangerous, being chiefly prevalent in autumn. The quotidian is more likely than the others to assume the continued type.

Of the quotidian, tertian, and quartan intermittents, there are several varieties and forms; as the double tertian, having a paroxysm every day with the alternate paroxysms similar to one another. The double tertian, with two paroxysms on one day, and another on the next. The double quartan, with two paroxysms on the first day, none on the second and third, and two again on the fourth day. The double quartan, with a paroxysm on the first day, another on the second, but none on the third. The triple quartan, with three paroxysms every fourth day. The triple quartan, with a paroxysm every day, every fourth paroxysm being similar.

When these fevers arise in the spring of the year, they are called vernal; and when in autumn, they are known by the name of autumnal. Intermittents often prove obstinate, and are of long duration, in warm climates; and they not unfrequently resist every mode of cure, so as to become very distressing to the patient, and often give rise to other chronic complaints, but more particularly anasarcous swellings, and an enlargement of the liver or spleen.

It seems so be pretty generally acknowledged, that marsh miasmata or the effluvia arising from stagnant water or marshy ground, when acted upon by heat, are the most frequent exciting cause of this fever. In marshes, the putrefaction of both vegetable and animal matter is always going forward, it is to be presumed; and hence it has been generally conjectured, that vegetable or animal putrefaction imparted a peculiar quality to the watery particles of the effluvia arising from thence. We are not yet acquainted with all the circumstances which are requisite to render marsh miasmata productive of intermittents. According to the observations made in the fenny districts of this kingdom, it has been ascertained that marsh miasma, when much diluted with aqueous exhalation, as in summers where an unusual quantity of rain has fallen, are nearly inert; but when arising from stagnant waters of a concentrated foulness, in consequence of great drought and heat in the latter end of summer and the early part of autumn, they act with great violence and malignancy.

In admitting the powers of marsh effluvia to produce intermittents, we ought not at the same time to look on them as their universal cause, since it is found that persons residing constantly in the most healthy parts of cities, and far remote from marshes, are sometimes attacked by them.

By some physicians, the heavenly bodies have been supposed to have a considerable influence on intermittent fevers, particularly in warm climates. Dr. Lind mentions, that eight seamen were

INTERMITTENT FEVERS.

ORDER I.

seized with a return of their fevers exactly at the moment of the beginning of an eclipse; and others have cited cases where people have been seized with intermittents at the full and change of the moon. Many of these observations have, however, on a more particular scrutiny, been referred to the tides, which in warm climates, sometimes rise to a prodigious height at the new and full moon, and leave a great extent of marshy ground, the exhalations from which produce the disease, and it has been found, that by removing to a proper distance from these, the disorder was prevented, although the influence of the moon remained the same.

People in warm climates, usually take their exercise in the evening, being prevented in the day by the excessive heat: the cool and damp air, to which they are thereby exposed, often produces fevers, which have absurdly been attributed to the influence of the moon. A similar explanation may be given of the influence which the winds are said to have on fevers. In some marshy countries they produce intermittents, when they blow over the marshes, and cease to spread when the wind changes its direction.

A watery poor diet, great fatigue, long watching, intemperance, grief, much anxiety, debility, exposure to cold, lying in damp rooms or beds, wearing damp linen, a warm, moist, or cold damp atmosphere, the suppression of some long-accustomed evacuation, the recession of eruptions and preceding disease, have been ranked among the exciting causes of intermittents; but it is more reasonable to suppose that these circumstances act only by inducing that state of the body which predisposes to these complaints. By some, it has been imagined that an intermittent fever may be communicated by contagion; but this supposition is by no means consistent with general observation.

One peculiarity in this fever is, its great susceptibility of a renewal from very slight causes, as from the prevalence of an easterly wind, or from the repetition of the original exciting cause. It would appear likewise, that a predisposition is left in the habit, which favours the recurrence of the complaint. In this circumstance, intermittents differ from most other fevers, as it is well known, that after a continued fever has once occurred, and been completely removed, the person so affected is by no means so liable to a fresh attack of the disorder, as one in whom it had never taken place.

We have not yet attained a certain knowledge of the proximate cause of an intermittent fever; but a deranged state of the stomach and primæ viæ is that which is most generally ascribed.

Each paroxysm of an intermittent fever is divided into three different stages, which are called the cold, the hot, and the sweating stages, or fits.

The cold stage commences with langour, a sense of debility, and sluggishness in motion, frequent yawning and stretching, and an aversion to food. The face and extremities become pale, the features shrink, the bulk of every external part is diminished, and the skin over the whole body appears constricted, as if cold had

CLASS L.

been applied to it. At length the patient feels very cold, and universal rigors come on; the respiration is small, frequent, and anxious; the urine is almost colourless; sensibility is greatly impaired; and the pulse is small, frequent, and often irregular. In a few instances, drowsiness and stupor have prevailed in so high a degree, as to resemble coma or apoplexy; bus this is by no means usual.

These symptoms abating after a short time, the second stage commences with an increase of heat over the whole body, redness of the face, dryness of the skin, thirst, pain in the head, throbbing in the temples, anxiety, and restlessness; the respiration is fuller and more free, but still frequent; the tongue is furred, and the pulse has become regular, hard, and full. If the attack has been very severe, then perhaps delirium will arise.

When these symptoms have continued for some time, a moisture breaks out on the forehead, and by degrees becomes a sweat, and this, at length, extends over the whole body. As this sweat continues to flow, the heat of the body abates, the thirst ceases, the urine deposits a sediment, respiration is free and full, and most of the functions are restored to their ordinary state; the patient is, however, left in a weak and wearied condition. This constitutes the third stage.

Having pointed out the phenomena usually attendant on a paroxysm of intermittent fever, and likewise their mode of succession, it may not be unworthy of observation to notice, that in different cases they may prevail in different degrees; that the series of them may be more or less complete; and that the several stages, in the time they occupy, may be in different proportions to one another.

After a specific interval according to the species of ague, a fresh paroxysm commences in the manner above described.

Such a depression of strength has been known to take place on the attack of an intermittent fever, as to cut off the patient at once; but an occurrence of this kind is very uncommon. Patients are seldom destroyed in intermittents from general inflammation, or from a fullness of the vessels either of the brain or of the thoracic viscera, as happens sometimes in a continued fever; but when their duration is of any length, they are apt to induce other complaints, such as loss of appetite, flatulency, scirrhus of the liver and spleen, dropsical swellings, and general debility, which in the end now and then prove fatal. In warm climates particularly, intermittents are very apt to terminate in this manner if not speedily removed; and in some cases they degenerate into continued fevers.

When the paroxysms are of short duration, regular in their recurrence, and leave the intervals quite free, we may expect a speedy recovery; but when they are long, violent, and attended with much anxiety and delirium, the event may be doubtful. Other unfavourable symptoms are, great prostration of strength, vertigo, fetid excretions, the presence of dysentery, cholera morbus, en-

6

ORDER I.

largements of the liver and spleen, inducing dropsy or jaundice, and convulsions occurring during the paroxysm preceded by coma. Relapses are very common to this fever at the distance even of five or six months, or even a year; and autumnal intermittents are more difficult to remove than vernal ones.

Dissections of those who have died of an intermittent, show a morbid state of many of the viscera of the thorax and abdomen; but the liver, and organs concerned in the formation of bile, as likewise the spleen and mesentery, are those which are usually most affected.

The indications of cure in the treatment of intermittents, are, first, to put as speedy a stop as possible to the fit, when it has taken place, and, secondly, during the intermission to prevent its return, at the usual, or any after period, both by exciting a new action in the system, by administering certain remedies at the commencement or immediately before the accession of the cold fit, thereby destroying the morbid concatenation induced by the cause of the disease and by invigorating the body.

To effect the first of these intentions, it is proper to have recourse to warm diluent liquids, artificial warmth, the pediluvium, or fomentations to the feet, and cordial diarphoretics.* These often failing, however, to put a stop to the fit, has induced modern practitioners to search after more powerful and certain remedies .--Doctor Trotter mentions, in his Medicina Nautica, that finding intermittents became very frequent on board the Vengeance, one of the channel fleet under Earl Howe, he was resolved to try the full effects of opium in preventing the fit. He reports, the moment the sick felt the first approach of an attack, they were sure to run to the cockpit for relief. A dose of tinctura opii was then administered; if the first dose did not bring on some warmth in the space of ten or fifteen minutes, from twelve to twenty drops more were given. He never gave less than thirty drops the first time, and never had ocasion to go beyond sixty in the space of an hour, for in no case did the remedy fail, we are informed, to give relief in this time.

He further reports, that in a few minutes from the exhibition of the opiate an exhilaration of spirits was perceived, which was quickly followed by a relaxation of the surface, the countenance looked cheerful, and a flush was spread on the cheek. The pulse, from being weak, quick, and sometimes irregular, became less frequent, full, and equal; an agreeable warmth was diffused over the whole frame, and every unpleasant feeling vanished sometimes

 ^{*} B. Misturæ Camphoræ 3 xij. Ammoniæ Carbon. gr. iij. Vini Antimon. M. xij. Syrup. Simpl. 3 j. M.
 ft. Haustus secunda quaque hora sumen-

- dus.
- R. Potassæ Subcarbon. Dj.
 Succi Limon. q. s. ad staturationem.
 Aq. Cinnam. Zij.
 Puræ Zj.
 Antimon. Tartarisat. gr. 1-6th.
 Syrup. Cort. Awrant. Zj. M.
 ft. Hatstus.

CLASS I.

in a quarter of an hour. Sleep now and then followed a large dose: but this did not in general happen.

As soon as any symptoms indicated another paroxysm, whether on the following day or not, till the tertian interval, the tinctura opii was repeated in the same manner as in the former fit, and always with equal success; so that the patient seldom experienced much trembling or shaking. He adds, the second paroxysm was commonly an hour or two later in the day than the preceding one, and but few instances occurred where any indisposition indicated a third attack at the expected period of accession. The very patients themselves, he observes, were not a little surprised at the sudden change in their sensations, by so small a quantity of medicine, and that they were certainly the completest cures which ever came under his observation.

A late writer tells us,* that he gave five grains of the subcarbonate of ammonia with an equal quantity of camphor, and a scruple of aromatic confection in cases of Walcheren intermittents with greater success than any other medicines. The confectio opii no doubt would have been preferable to the other confection. Indeed he acknowledges that he found it much superior to opium, or its tincture.

In the Medical Commentaries for the years 1794 and 1797, published by Doctor Duncan, we are informed by Mr. George Kellie, an ingenious navy surgeon, of the good effects of compression by the tourniquet, in stopping the cold fits of intermittents, and several instances are related of this curious fact. The plan pursued by him was to apply the instrument on one thigh and on one arm of opposite sides, at the same time. In two minutes after the application of the tourniquets, the shaking and other symptoms of the cold stage entirely ceased, a mild hot stage was immediately induced, and the patient found himself quite relieved. After suffering the instruments to remain on for about fifteen minutes, they were removed, and the cold symptoms did not return.

From various trials which Mr. Kellie made, he concludes, first, that if at any time during the cold fit of an intermittent, tourniquets be so applied as to obstruct the circulation in two of the extremities (for example, one on the subclavian, and the other on the iliac of opposite sides, the hot fit will be induced in about three minutes afterwards: secondly, that if the tourniquets be applied previous to the accession of the paroxysm, the cold stage will be entirely prevented; and thirdly, that where the cold stage of an ague is either thus shortened, or altogether prevented, the following hot stage will be rendered both milder and of shorter duration.

Sulphuric æther administered in the quantity of a drachm for a dose, on the approach of the cold fit of an intermittent, has been found in some instances to prevent the accession of the hot one. In the fifth volume of Medical Facts and Observations, two cases are recorded by Mr. Davidson of the efficacy of this remedy, where

* See Observations on the Diseases of Walcheren, by G. Dawson.

8

ORDER I.

the bark and other medicines which were previously used had failed. The first dose is not to be expected to remove the disease at once, and therefore on the approach of the next fit it ought to be repeated. During the intervals, the bark and other tonics are to be taken.

By administering an emetic immediately before the accession of the cold stage, we may sometimes be enabled to destroy the morbid concatenation induced by the cause of the disease, and thereby prevent a return of the paroxysm.

Might not the affusion of cold water be employed with some prospect of success, two or three hours before the expected accession of the paroxysm, or immediately after the hot fit is completely formed? Indeed I have tried it, and with some advantage, in the former instance.

On the authorities I have mentioned, we are induced to presume that we have a knowledge of powerful remedies for cutting short the cold fit of an intermittent; or, should the hot fit succeed, that it will certainly be rendered both milder and of shorter duration each time of its return. Should we however be disappointed in our expectations, and the febrile symptoms run high, we may then advise the use of gentle diaphoretics, in small and frequently repeated doses, as prescribed under the head of Simple Continued Fever, or below;* and to increase their effect, the patient must be directed to drink frequently of tepid diluting liquors. If there is any inflammatory diathesis, nitre may be added to these medicines. Where there is much nausea with vomiting, the stomach may be washed out with one or two basons full of chamomile tea.

If incommoded by a cough, attended with a pain in the side affecting the breathing, we may recommend the application of a blister; and should these affections not be relieved by the remedy, it may not be improper to take away a small quantity of blood. If the head becomes much affected either during the paroxysms or the intermissions, the application of a blister to the back, and of leeches to the temples, will be advisable, laying opiates aside.

Should there be great coldness of the legs, with a sinking of the pulse, cataplasms of mustard may be applied to the soles of the feet.

* B. Succ. Limon. 3 ss.	I CONTRACTOR OF THE REAL PROPERTY OF
Potassæ Subcarbon. Ai.	Vel
Aq. Menth. Zj.	And the second second second second
Antimon. Tartar. gr. 1-6th.	R. Pulv. Antimonial. gr. ij.
Syrup. Zij. M.	Contrayerv. gr. x. M.
ft. Haustus 2da quaq. hora repetendus,	ft. Pulv. 4tis horis sumendus.
Vel	
R. Liquor. Ammon. Acetat. Ziij	Vel
Aq. Cinnam. Zij.	
Purz Zv.	R. Pulv. Ipecac. C. gr. x.
Vin. Antimon. M. x.	Capiat secunda quaque hora.
Syrup. Cort. Aurant. 3j. M.	a land a state of the second state of the second
ft. Haustus.	

2

CLASS I.

In Dr. Lind we find an advocate for the exhibition of opium likewise in the hot fit. He tells us he has observed, that, if taken during the intermissions, it had not the least effect either in preventing or mitigating the succeeding paroxysm; when given in the cold fit, it once or twice seemed to remove it; but that when administered half an hour after the commencement of the hot fit, it generally afforded immediate relief. When given in the hot fit, he observed the following effects to ensue: 1st, It shortened and abated the fit; and this with more certainty than an ounce of the bark was found to affect the disease. 2d, It generally gave a sensible relief to the head, took off the burning heat of the fever, and occasioned a profuse sweat. This sweat was attended with an agreeable softness of the skin, instead of the burning sensation which affects patients sweating in the hot fit, and was always more copious than in those who had not taken opium. 3d, It often produced a soft and refreshing sleep to a patient tortured in the agonies of the fever, from which he awaked bathed in sweat, and in a great measure free from all complaints.

The Doctor has always observed, that the effects of opium are more uniform and constant in intermitting fevers, than in any other disease, and are there more quick and sensible than those of any other medicine. An opiate thus given soon after the commencement of the hot fit, by abating the violence, and lessening the duration of the fever, preserves the constitution so entirely uninjured, that, since he used opium in agues, a dropsy or jaundice has seldom attacked any of his patients in those diseases. When opium did not immediately abate the symptoms of the fever, it never increased their violence: on the contrary, most patients reaped some benefit from an opiate given in the hot fit, and many of them bore a larger dose at that time than they could at any other. Dr. Lind offers it as his opinion, that opium in this disease, is the best preparative for the bark; as it not only produces a complete intermission, in which case alone that remedy can be safely administered, but occasions such a salutary and copious evacuation by sweat, as generally to render a much less quantity of bark requisite.

When we obtain an intermission, the cinchona bark is to be given during the intervals, in large doses. One or two drachms of the powder may be taken every hour, if the stomach will bear so much, as the benefits to be expected from this medicine greatly depend on a large quantity being administered in a short space of time; for five or six ounces of bark taken in a few days, will be attended with a much better effect than perhaps as many pounds taken in the course of some weeks. If it will not sit easy on the stomach in substance, we must be content to substitute a decoction or infusion of it, or we may give the extract,* joining a few drops of sulphuric acid.

> ^{*} B. Extract. Cinchon. gr. xv. Decoct. Ejusdem Z jss. Tinct. Cort. Aurant. Z j. M.
> ft. Haustus alternis horis sumendus.

ORDER I.

Where the intermissions between the paroxysms are long, as in the tertian and quartan types, we should delay giving the bark until within eight hours or so, of the accession of the cold fit.

If all the forms which have been mentioned are nauseated and rejected by the stomach, we may advise the bark to be given in clysters, in which form it likewise proves very efficacious. For this purpose about a drachm of its extract, dissolved in a sufficient quantity of water, with the addition of a few drops of tinctura opii, in order to its being longer retained, will be most proper. With children who cannot be prevailed on to take the bark, we may administer it with much efficacy in this way, repeating the clyster every four hours. For the cure of intermittents in children, the bark has sometimes proved effectual when applied externally, by putting the powder of it into a quilted waistcoat.

In most intermittents it would perhaps be the best practice to unite opium with the Cinchona bark, as it would enable the stomach to bear much larger doses of the latter, and likewise add very considerably to its good effects.

Various substances of either an astringent, stimulant, or aromatic nature, such as alum, the various preparations of iron, &c. nutmeg, and snake-root, have been joined to the cinchona bark, with a view of increasing its powers; but as these lessen its dose by their bulk, it will be best to give it by itself, unless it occasions a purging, and then about eight or ten drops of tinct. opii, or about a drachm of the tinct. e kino, may be added to each dose. On the contrary, should it produce costiveness, some gentle laxative may be taken occasionally, such as a few grains of rhubarb.

In intermittents of long continuance, where the person is advanced in years, and weak, the habit phlegmatic, the season rainy, and the situation damp, it will be proper to make an addition of snakeroot and some warm aromatic* to the cinchona bark, and when the symptoms have more of an inflammatory tendency, it may be given with a small portion of the potassæ subcarbonas.[†]

In cold climates, it will in general be advisable to wait for a perfect and regular intermission before we give the bark : but in warm ones, where intermittents are apt to degenerate into continued fevers or remittents, and in which the habit is more irritable and weak, it will be right to administer it, even on the most imperfect intermission, or slightest remission.

In all cases of intermittents, it will not be sufficient that the recurrence of paroxysms be stopped for once or twice by a use of the bark; a relapse is commonly to be expected, and it should there-

 * R. Pulv. Cort. Cinchon. Z j Coq. in Aq. Font. O j.—O ss. Colat. adde Tinct. Serpent. Rad. —- Card. C. äā Z vj. M. Capiat Cochl. ij. magna pro dos. + R. Decoct. Cort. Cinchonæ 3 jss.

Potassæ Subcarbon. gr. x. ad xv.

Syrup. Althaz 3 ij. M.

ft. Haustus.

CLASS I.

fore be prevented by a continued exhibition of the medicine at proper intervals; even for some weeks after the disease appears to be removed, it may be advisable to take a little of it occasionally, particularly in damp weather, or during the prevalence of an easterly wind.

Various species of the bark are now to be met with among the venders of this medicine, and we have been favoured with the report of several gentlemen* of eminence in their profession, giving a decided preference to the yellow (Cinchonæ cordifoliæ cortex,) as possessing virtues far superior to the red, or any other species yet introduced into use.

From various trials made with it, these physicians report, that it is bitterer to the taste, and more astringent, than the other sorts; that a decoction and infusion of it are less liable to undergo termentation; and that in every instance in which it was used by them, it invariably proved successful. Half a drachm of the yellow bark in powder, given every two hours, has in general been found sufficient for the cure of an intermittent; heuce they have presumed that it possesses nearly a double febrifuge power to that of common bark. Of its good effects I can myself bear testimony, having used it with the most decisive success.

During my residence in the West Indies I met with many cases that resisted the powers of cinchona, and that gave way to a use of quassia. Indeed, so sovereign a remedy was this found in intermittents, and so easy was it to be obtained, that it was pretty generally substituted by all practitioners for the cinchona in common cases on the plantations. The best way of administering it, is in the form of infusion or decoction, as below.[†] The Angustura bark (cortex cuspariæ) is another remedy which I have often used with success.

Other substitutes for cinchona have been mentioned and advised. In the sixth volume of Medical Facts and Observations, published in the year 1795, we are favoured by Dr. Roxburgh with an account of a new species of the Swietenia (mahogany,) which from repeated trials, and experience of its effects, he proposes as a substitute for the cinchona. He calls it the Swietenia febrifuga, and says, its astringent and bitter qualities are more intense than those of the Peruvian bark, and that its active parts are much more soluble than those of the other, particularly in watery menstruums. He adds, that it contains a much larger share of active (bitter and astringent) powers than cinchona oblongi folia or red bark; that watery preparations of it remain good much longer than similar ones of the latter; that spirituous and watery * Dr. Relph, Dr. Saunders, and Dr. Babington, physicians to Guy's Hospital; Dr. Lind, of Haslar Hospital; and the late Dr. Woodville.

i R. Quassiæ 3 ij. Coq. ex.
Aq. Fontan. O j. add O ss.
Colat. adde
Tinct. Card. C. 3 j. M.
Sumat Cochl. iij. 3tia quaque hora.VelR. Quassiæ 3 ij.
Aq. Bullient. 3 viij.
unam Col. et adde
Tinct. Cascaril. 3 j. M.

12

ORDER I.

preparations of it bear being mixed in any proportion without decomposition; and that its antiseptic powers are stronger.

A great variety of other barks, such as the cinchona Jamaicensis discovered by Dr. Wright; the cinchona Charibbæa or St. Lucia bark, the Tellicheri bark, &c. have been substituted for the Peruvian with a very good effect when this could not be obtained. As a tonic and febrifuge, the willow bark has of late years been much employed with considerable success both in England and on the Continent. The varieties of the willow which have been noticed by botanical writers are very numerous; but the salix latifolia or caprea (broad-leafed willow bark) seems to possess virtues greatly superior to the others. A late writer* has endeavoured indeed to convince us, that it has a superior efficacy above the cinchona in various diseases, more particularly that branch of the healing art termed medical surgery. The decoction is the form to which this practitioner gives the preference: one ounce and a half of the dried and pounded park boiled for a quarter of an hour in two pints of soft water. Of this, the ordinary dose is two or three large spoonfuls, given three or four times a day.

A cheap substitute for the bark of cinchona and which has proved very successful, consists of equal parts of bistort and calamus aromaticus, with the addition of a little ginger. This remedy may be given in the same doses as the former.

The radix rhataniæ is another substitute, which has lately been proposed for the cinchena; but from a few trials I have made of it in intermittents, I am convinced that it is by no means deserving of the encomiums which have been lavished on it by Dr. Rees. Twenty grains of the powder may be considered as a moderate dose; and it may also be employed either in the form of extract, decoction, or tincture.

All these barks, probably, owe their efficacy to one common principle; but what this is, it may be difficult to ascertain. Their febrifuge power has been attributed by some principally to the tannin, which they all contain in a greater or less quantity; but this opinion must be erroneous, as it appears from Mr. Davy's experiments that very little tannin is contained in the cinchona, or in the other barks supposed to be possessed of febrifuge properties.

Charcoal is a remedy much employed by physicians in Sicily in the cure of intermittent fevers, and apparently with much success.[†] It is administered in doses of one scruple, or half a drachm, three or four times a day.

In intermittents, where, from flatulency, distention of the abdomen, or a retention of fæces, it becomes necessary to have recourse to laxatives, we may employ something of a warm aromatic nature[†]

> * See Wilkinson's Experiments on the broad-leafed Willow Bark. † Edinburgh Medical Journal for October 1814.

t R. Pulv. Rhei g. xv. — Cinnam. Compos. gr. v. ft. Pulvis. Vel B. Infus. Sennæ Zjss. Tinct. Rhei Zjj. Lav. C. Zj. M. ft. Haustus. which should be taken during the intermissions, so that its operation shall have ceased before the accession of the next paroxysm.

It often happens, when intermittents have continued a long time, that scirrhosities of the liver or spleen take place, which are vulgarly denominated ague-cakes. These complaints have been attributed to an improper use of the cinchona bark; but they evidently arise from the great quantity of blood, which is thrown on these parts during the cold fit, which distends them, and so produces a scirrhosity in them, and which we often find it difficult to remove, although a stop is put to the fever. In such cases it may be proper to join deobstruents with cinchona, as below.* If these do not answer, we must have recourse to mercury.† A small dose should be given every night, so as just to affect the mouth, but the tonic medicines are to be continued. If the patient cannot take this remedy internally, he must substitute its external use in the form of unction, rubbing into the groins about a scruple, if an adult, of the unguentum hydrargyri fortius every night at bed-time.

In warm climates particularly, these swellings are often to be met with as the consequence of long-continued intermittents; but of these, more particular mention is made under the head of Chronic Inflammation of the Liver.

These tumours, by pressing on the ramifications of the vena portarum, which passes into the liver, and branches in the manner of an artery, prevent the blood from returning from the abdominal viscera with the same facility that it commonly does. The passage of the blood being thus retarded, occasions a greater extravasation of lymph in the cavity of the abdomen, so that the ordinary exertion of the absorbents is not sufficient to take up the whole lymph. Thus an ascites takes place; and in this case we must have recourse to the means advised under that head.

Dropsy likewise arises sometimes from mere weakness, without any tumour of the abdominal viscera, and occasioned by the long continuance of the disease. In these instances, it may be removed by exhibiting the bark of the cinchona together with stomachic bitters, diuretics, and chalybeates. As the strength returns, and the patient recovers his health, the dropsical appearances will diminish by degrees.

When tumours are formed in any of the abdominal viscera, it not uncommonly happens, that they press on the ductus communis choledochus, the duct of the gall-bladder, the hepatic duct, or the pori biliarii, by which means the bile is prevented in part or wholly

* R. Pulv. Cinchon. 3j.	 † B. Hydrargyr. Submuriat. gr. j.
— Rhei 3jss.	Confect. Opii gr. iij. M.
Sodæ Subcarbon. 3jj.	fiat Pilula omni nocte sumenda.
Syrup. Zingib. q. s. M. ft. Elect.	<i>Vel.</i> R. Pilul. Hydrargyri gr. iij.
Cujus sumat Cochl. min. ter quaterve	Opiat. gr. ij. M.
in dic.	ft. Pilula.

from getting into the duodenum; it is therefore absorbed, and produces jaundice of itself, without any concomitant dropsical symptom, or along with it, ascites. When this happens the disease is generally fatal.

The blood, by being determined from the blood-vessels upon the abdominal viscera, when the patient becomes weak after an intermittent has continued for some months, sometimes occasions an increased secretion from the glands of the intestines, and thus gives rise to a diarrhœa. This affection usually proves more severe during the remissions and intermissions; and less severe, or ceases altogether, at the time of the accession and during the time of the paroxysm. Such diarrhea tends to increase the weakness considerably, and not unfrequently occasions dropsical appearances. At first, ædematous swellings appear in the lower extremities; these increase, rising up to the thighs, and then to the integuments of the abdomen. Ascites also takes place. If astringent remedies be employed, so as to put a stop to the diarrhœa, the dropsical appearances usually increase, and the intermittent continues to recur, although often very obscurely and very irregularly. If the diarrheea be permitted to go on, or if it has been stopped, and is allowed to return by leaving off the astringents, the weakness increases in such a degree as to destroy the patient. If the bark of cinchona be exhibited, it often increases the diarrhea without having the effect of preventing irregular returns of the attacks or exacerbations. In this case Dr. Fordyce* says it will be best to clear the prime viæ, by employing about twenty-five grains of rhubarb; after its operation is over, to exhibit cinchona in pretty considerable quantity, such as a drachm every three hours, and to give at the same time a grain of ipecacuana, with fifteen drops of tinctura opii, together with a moderate quantity of any warm spice every four hours.

In some cases of intermittents, which have continued a great length of time, owing to their having been entirely neglected in their beginning, or where the cinchona has failed to procure the desired effect, preparations of iron and copper have been administered with success. The oxydum zinci given in the dose of two grains thrice a day, has removed obstinate intermittents, when the usual remedies have failed.

The sulphas zinci has likewise been administered with much success. The sulphate of copper given in doses of a quarter or half a grain every four or six hours, is also said to have proved very efficacious in some cases of obstinate intermittents. As a tonic, the cuprum ammoniatum; has been given with advantage. All these may be employed along with a decoction of the cinchona, or any of the other tonic bitters which have been mentioned.

* See his Fourth Dissertation on Fever.

[†] R. Cupr. Ammoniat. Jj. Mic. Panis Zij.

Syrup. Cort. Aurant. q. s. M. fiant pilul. xxiv. Capiat j. vel ij.-iij. (sensim augendo dosem) hora decubitus quotidie.

Arsenic has been strongly recommended as a remedy in intermittents, and it is undoubtedly a very powerful medicine, for I have found it to remove obstinate intermittents which had long resisted all other means. The inhabitants of a considerable portion of the country which surrounds Salisbury (the place of my residence) are very subject to these fevers, but I have never yet been disappointed in removing even those of an obstinate nature, by a proper use of the arsenical solution; it is however my constant practice to conjoin four of five drops of tinctura opii with each dose of it.

The late Dr. Fowler seems to have been the first physician to advise this medicine in agues, and on his recommendation many practitioners have used it, agreeably to his directions, with the most pointed success. The preparation he advised is now introduced into the London Pharmacopœia, under the name of Liquor Arsenicalis. The dose is from two to twelve drops, once, twice, or oftener in the day, according to the age, strength, &c. of the patient. Eight days administration of the medicine, in the manner just mentioned, will generally be found sufficient for the radical cure of an intermittent.

Vomitings, gripings, swellings, and the loathing of food, are the troublesome symptoms now and then produced by an improper use of the arsenical solution. They however disappear generally on a discontinuation of the drops, or only require the exhibition of gentle opiates, or some warm cathartic, such as the tincture of rhubarb.

From the observations which have been made on the use of arsenic in agues, there seem just grounds for believing it to be the most powerful of all the medicines which have been recommended in these complaints. In Lincolnshire, which is a fenny country, where agues are very prevalent, it is universally used, and with the most uniform success. Military and navy surgeons will find the arsenical solution a valuable substitute for the bark of cinchona, when their store of this is small or exhausted. Arsenic has long been administered by empirics with the greatest success in intermittents, under the appellation of the ague-drop.

The manner in which arsenic acts in curing intermittent fevers, Dr. Darwin thinks, cannot be by its general stimulus, because no intoxication or heat follows the use of it; nor by its peculiar stimulus on any part of the secreting system, since it is not in small doses succeeded by any increased evacuation or heat, and must therefore exert its power on the absorbent system. He suspects its success in the cure of intermittents to depend on its stimulating the stomach into stronger action, and thus by the association of this viscus with the heart and arteries prevents the torpor of any part of the sanguiferous system.

A combination of the arsenical solution with cinchona* in sub-

*	R.	Liquoris Arsenical. M. iij xij.
		Decoct. Cinchon. 3x.
		Tinct. Cort. Aurant. 3ij.
		Opii M. v. M.
	Se	Hauerne ter in die enmender

ft. Haustus ter in die sumendus.

ORDER I.

stance, decoction, or infusion, is likely, I think, to prove a valuable remedy in cases of obstinate intermittents, and where either of these medicines administered singly might fail.

During the fits of an intermittent the patient's strength is to be supported by food of a light nutritive nature, such as preparations of barley, sago, panado, and the like; but when the fit is off, he may be allowed animal food, and a moderate use of wine. A change of air and situation has sometimes a happy effect in removing an intermittent, particularly if from a low marshy country to an elevated one. In autumnal intermittents it has been found, that the air of a city or large town is more favourable than that of the country, owing most likely to the great number of fires that are always burning. When none of the viscera are affected, cold bathing may be used with advantage.

As intermittents are very apt to return, the patient should carefully avoid all such causes as might produce a fresh attack. Should he be incommoded by a giddiness of the head, which is not uncommonly the case even after a slight attack of this fever, it may generally be relieved by volatiles* and the bark in wine.

The chief malady which prevailed among the British troops on the island of Walcheren, and which swept off so many of them in a short space of time, was evidently the endemic fever of marshy countries. It made its appearance towards the close of summer, and became very prevalent during autumn, particularly in the months of August and September, showing itself at first under the quotidian, tertian, double tertian, quartan, and even remitting type (but of all these the double tertian was the most common,) afterwards degenerating in many instances into a continued fever of the typhoid nature, accompanied with considerable malignancy.

The disease apparently, was not contagious in itself, but assumed this new form and character of fever wherever ventilation was defective, the patients much crowded together, or where other local causes of impurity prevailed. This was particularly noticed at Flushing, where the accommodations for the sick were very confined and crowded, and where the ditches were foul and obstructed from the consequences of the siege, and the streets filthy from an imperfect police. Among those whose constitutions had not been habituated to the climate, who had been much exposed to wet and damp, who had undergone great military fatigues, and who were accommodated in close confined quarters, the disease assumed a character of much malignity, corresponding with the degrees of combinations of all the predisposing causes.

On the approach of winter, the disease subsided, but was only

Ro. Infus. Rad. Columb. 3xj. Liquor. Arsenical. M. v. Tinct. Opii M. viij. Cinchonæ C. 3j. M.

ft. Haustus 4ta vel 6ta quaque hora capiendus.

. R. Aq. Menth. Zinjss.

Spirit Ammon. Aromat. M. xxx .- L. Syrup. Cort. Aurant. 38. M.

Capiat Cochl. larg. j. ter quaterve in die.

put a stop to by removing the convalescents as speedily as possible to England, previous to the entire evacuation of Walcheren.

The treatment was varied as the fever assumed an intermittent, remittent, or continued type, and the appropriate remedies noticed under each of these heads, were resorted to accordingly. Most of the cases which did not terminate fatally, were tedious and subdued with difficultly, and when overcome, left behind them great debility, as well as a strong disposition to relapse : perfect recoveries were rare, convalescence never secure, and where the recurrences of fever did not destroy life, they laid quickly the foundations for visceral obstructions, thereby rendering a large portion of the sufferers unfit for after military purposes. Chronic diarrhœa, dysentery, and dropsy, were frequent consequences. The deaths were numerous, and often sudden.

Had several large hospital ships been moored in convenient situations at a little distance from the land, and the convalescents been quickly removed to them on their recovering from the first attack of the fever, several of the fatal relapses which took place among those who continued to be exposed to the local exhalations might have been prevented, and many valuable lives have been saved.

REMITTENT FEVER.

Br a remittent is to be understood where the fever abates, but does not go off entirely before a fresh attack ensues; or, in other words, where one paroxysm succeeds the other so quickly, that the patient is never without some degree of fever. It is to be observed, moreover, that the remissions happen at very irregular periods, and are of uncertain duration, being sometimes longer and sometimes shorter.

This fever is principally induced, as well as the intermittent, by marsh miasma, and is most apt to arise when calm, close, and sultry weather quickly succeeds heavy rains or great inundations. In warm climates, particularly as we approach the tropics, where great heat and moisture rapidly succeed each other, the remittent is a very prevalent type of fever, and often appears under a highly aggravated and violent form, prevailing epidemically. It is likewise often met with in low marshy situations abounding with wood and water, from which miasma are consequently evolved, and is most apt to attack those of a relaxed habit, those who undergo great fatigue, and those who breathe an impure air, and make use of a poor and unwholesome diet.

Although this fever is produced originally by marsh miasma, and in its simple state is not of an infectious nature, still, under bad management, such as crowding too many sick together, and neglecting proper cleanliness and a free ventilation, there cannot be a doubt that it may, in its course, engender a matter capable of occasioning a highly contagious fever.

Preceding an attack of a remittent fever, the patient is usually heavy and languid, and is troubled with anxiety, listlessness, sighing, yawning, and alternate fits of heat and cold. On its accession,

REMITTENT FEVER.

he experiences severe pains in the head and back, intense heat over the whole body, with thirst, difficulty of breathing, and great dejection of spirits; the tongue is white; the eyes and skin appear yellow; there is pain and a sense of swelling about the region of the stomach; nausea, and a vomiting of bilious matter, ensue; and the pulse is frequent and small.

After a continuance of these symptoms for a time, the fever abates considerably, or goes off imperfectly by a gentle moisture diffused partially over the body; but, in a few hours, it returns with the same appearances as before. In this manner, with exacerbations and remissions, it proceeds at last to a crisis, or is changed into a fever of a different type. In warm climates, the remission often occurs so early as the second day; but in cold ones, it frequently does not take place until from the fourth to the sixth or eighth day.

The accession of fever, which has just been described, is however the mildest form under which it ever makes its appearance; for sometimes a severe delirium arises, and carries off the patient during the first paroxysm; or the remission, perhaps, is scarcely perceptible, and is immediately followed by another paroxysm, wherein there is a considerable aggravation of all the symptoms. The heat of the body is greatly increased, the face is highly flushed, the thirst is excessive, the tongue is covered with a dark brown fur, respiration is laborious, the pulse is quick, throbbing, and tremulous, and a delirium arises. At the distance of some time, perhaps another short or imperfect remission again takes place; but the symptoms return once more with redoubled violence, and at length destroy the patient.

The symptoms which attend a remittent fever are apt to vary according to the situation and constitution of the patient, and likewise the season of the year, and therefore it is impossible to give a certain detail of them; for sometimes those pointing out a redundancy of the bile predominate; sometimes the nervous are most prevalent: and at other times the putrid.

A remittent fever is always attended with some hazard, particularly in warm climates, in which it usually goes through its course in the space of five or six days; but in cold ones, its crisis is not usually effected until the twelfth or fourteenth. The shorter and more obscure the remissions are, the greater will be the danger, and each succeeding paroxysm is attended with more risk than the former. On the contrary, the milder the attack, and the nearer the fever approaches to an intermittent, the fairer will be the prospect for a recovery.

The usual appearances on dissection are, congestions of blood in the liver, inflammations in the alimentary tube, and a morbid state of the brain.

From the determinations to particular organs, which take place in a remittent fever, and the marks of inflammation which are to be observed on dissection in the stomach and biliary organs, it would seem that bleeding is a necessary operation. In cold climates, and in a very early stage of the disease, it may be proper to have recourse to it, where the patient is young and of a full plethoric habit, the pulse full and hard, the heat intense, the breathing difficult, or the head much affected with stupor or delirium; but in warm climates, when few or none of these symptoms are present, it might prove injurious, especially if the person has been an inhabitant therein for any length of time, and not lately arrived from Europe.

To assist in allaying the violence of the fever, it will be prudent carefully to remove and avoid every thing that might in the least contribute to increase it, such as too strong a light falling on the eyes, all noise and motion, and likewise any excess of heat. The patient is therefore to be kept perfectly quiet; the covering of his bed is to be light, and his chamber of a moderate temperature, by allowing a free admission of cool air into it. To assist these means, he should be presented from time to time with some cooling acidulated liquor, such as lemonade, tamarind beverage, or a solution of the crystals of tartar, or even cold water. Throughout the whole course of the disease, it will be advisable to change his body-linen, as well as that of the bed, frequently: to sprinkle his chamber often with vinegar; and to remove immediately whatever he voids by stool. As in most cases, there is a determination to the brain, the patient's head should be kept rather elevated, and being shaved, numerous folds of linen, moistened with vinegar and water (artificially cooled) may be kept constantly applied to it : his feet may be immersed occasionally in warm water.

As nausea usually prevails at the commencement of the disease, it will, in all cases, be right to cleanse the stomach by giving a gentle emetic of ipecacuanha, or a solution of tartarized antimony, which perhaps may be preferable: the operation of this being over, the bowels may then be emptied by some gentle laxative, which will seldom fail in bringing off a considerable quantity of dark bilious matter. Drastic purges, by determining inwardly and increasing the irritability of the stomach, would be prejudicial; and therefore, if it is necessary to obviate costiveness in the course of the disease, it will be most advisable to do it by the laxative medicines here prescribed,* assisted now and then with aperient clysters.

The necessity of carefully inspecting the alvine discharges in remittent fever cannot be too strongly inculcated, as it affords the best or principal index as to the regulation of our employing purgative medicines.

In this fever, as well as typhus icterodes, the submuriate of mer-

 R. Potassæ Tartrat. Zij Infus. Sennæ Zjss. Tinct. Jalape M. xx. M. ft. Haustus.
 Vel

 B. Pulv. Rhei gr. x.—xv. Hydrargyr. Submuriat. gr. v. Syrup. q. s. M.
 Fiant Pilul. iv. pro dos.

Vel

R. Hydrargyr. Submur. gr. v. Pulv. Jalap. gr. xv. M. ft. Pulvis.

cury combined with rhubarb or jalap may be regarded as a valuable remedy, where we wish to carry off putrid feculent matter from the bowels, and there is at the same time any degree of nausea or vomiting present; as, from the smallness of its bulk, it may possibly be retained on the stomach, when every other purgative might be rejected.

After these evacuations, and where there is no delirium present, an opiate will be found of great service in quieting the commotions induced either by the spontaneous or artificial discharges, and in enabling the patient to retain on his stomach both nourishment and medicines.

In the remittent fevers of warm climates, as well as of temperate countries in the hotter seasons of the year, the best effects are to be derived from cold affusion, or throwing cold water over the patient; but it is to be understood that the height of the paroxysm is the proper time for the application of the remedy. The sensations of heat are then strong; the head-ache is violent, and delirium frequently runs high. By employing the remedy at an early period, we may be able either to arrest the disease precipitately, or bring about an early solution of the paroxysm, but at the least we may for the most part so ameliorate its aspect as that from an obscure remittent it will soon become an intermittent of a distinct and regular type. Where signs of congestion, or irregular action, present themselves in the abdominal or biliary system, and the disease is recent, it will be advisable, previous to having recourse to affusion, to premise proper evacuations.

In the progress of the disease, where much debility has arisen, aspersion, or sponging the body over with cold water and vinegar, together with an internal use of wine, may be substituted for affusion or immersion.

The general effects to be observed from affusion, where it can be practised with propriety, are a diminution of heat and anxiety, greater cheerfulness of countenance, improved recollection, tendency to sleep, the pulse becoming fuller and more uniform, and the skin moist, with now and then a distinct remission.

To alter the type of the fever, and bring the remission into perfect intermissions, if possible, by promoting a gentle diaphoresis, it will be proper to give antimonials in small and frequently repeated doses. They may be prescribed as mentioned under the head of Simple Continued Fever, or as below;* and to assist their effect, the patient should take frequent small draughts of some tepid diluting liquor.

Where frequent vomitings prevail, antimonials will not be proper. In their stead, we may direct the saline medicine to be administered so as that the effervescence shall take place in the stomach, with the addition of about ten drops of tinct. opii to each

^{*} R. Pulv. Jacob. Ver. gr. iv. Camphor. gr. iij. Confect. Rosæ q. s. M.

ft. Bolus, 3tia vel 4ta hora sumendus.

dose. Moreover, we may direct flannel cloths wrung out in a warm decoction of chamomile-flowers and bruised poppy-heads, with an addition of rectified spirits, to be kept constantly applied over the region of this organ.

Should these means fail in procuring the desired effect, a large blister may be put immediately over the part, which will be found, in general, a very effectual remedy. The early application of a blister, even in cases where no great irritability of the stomach prevails, might in most instances be proper, as it will tend to prevent the determination to that organ. Blisters likewise prove highly serviceable in the latter stages of a remittent fever, when the spirits flag and the pulse is low and fluttering, with insensibility or a disposition to coma. In such cases they may be applied between the shoulders, or to the legs. Sinapisms of mustard may also be put to the soles of the feet.

When a severe vomiting has arisen, the patient ought to swallow as little drink as possible, and should only now and then just moisten his mouth and throat; for whatever reaches the stomach is sure to be rejected shortly with considerable violence; and each time it is thrown into these convulsive motions, the disease is strengthened and the person exhausted. Under such circumstances, it will be better to support the strength by administering clysters composed of broths and other nutritious liquids, than to attempt it by giving any thing by the mouth.

When the stomach is not in an irritable state, and every thing is retained readily, the patient is to be supported by food of a light generous nature. During the remissions a little wine may be mixed with it.

As soon as the fever shows a disposition to yield, and a perfect remission takes place, we ought to give the bark of cinchona in substance, and in such doses as the stomach will easily bear: and if about twenty drops of the acidum sulphuricum dilutum are added to each dose, the effect will be increased. Should the cinchona in powder prove either disagreeable to the patient, or excite nausea, then a decoction or infusion of it must be substituted. If any of its preparations should occasion a purging, about ten drops of the tinctura opii, or a drachm of the tinct. catechu, may be added to each dose.

In cold climates we may wait for a perfect and complete remission before we give the cinchona; but in warm climates we ought to administer it even on the most imperfect and short remission; and although it may not prove sufficiently efficacious to prevent a fresh attack at first, yet it will seldom fail to mitigate the subsequent returns of the fever, and will at last bring about a regular and perfect intermission.

By neglecting to give the cinchona in the West Indies and other warm climates upon the first remission, the fever is apt to assume a continued form. Where danger is to be apprehended with every return of the paroxysm, and where the interval is likely to be short, we should give at least half an ounce of this bark at once immediately on the commencement of the intermission. During the rest of the intermission or remission we may administer it in doses of about two drachms repeated at such distances as that the patient shall take an ounce, or an ounce and a half, if possible, previous to the next accession. When the interval is pretty long, the remedy may be divided into smaller doses.

To guard againt a relapse, the cinchona should be continued for some days after a cessation of the attacks, and not to be too hastily left off, as is sometimes the case.

The late Dr. Fowler, found the most beneficial effects from the use of arsenic in the form of solution in this fever, as well as in intermittents. From his report, published in the ninth volume of the Medical Commentaries, it appears, that he experienced its virtues from repeated trials made of it on himself, having been visited by several attacks of a remittent, between the years 1786 and 1791. He took the solution as directed to be prepared under the title of liquor arsenicalis, in doses of from eight to ten drops twice a day, and always experienced the curative effects of the medicine, during each period of its administration, to be very pointed and successful.

We are also informed by Dr. Ferriar,* that he has employed it in some very dangerous and tedious remittents, and always found it a safe and certain remedy. He observed that it generally lessened, if it did not suspend, the second paroxysm after its being exhibited, and it effected the purpose without producing the slightest disturbance in the habit. To an adult, he usually gave five drops of the saturated solution every four hours, and seldom found it necessary to exceed this dose. The only sensible effects produced by it, Dr. Ferriar tells us, are the removal of the crust on the tongue; the appearance of a sediment in the urine; and increased firmness of the pulse.

Probably it might be best to administer this solution combined with the cinchona, either in substance, decoction, or infusion. See Intermittents.

Every thing that may have a tendency to bring on a fresh attack of fever is carefully to be avoided during a state of convalescence. A change of air and situation (particularly if it has been low and damp) may have a good effect in expediting the patient's recovery; and if the appetite does not return readily, he may take stomachic bitters with advantage. See Dyspepsia for these.

Gestation in the open air in wheel-carriages is a remedy which has been strongly recommended by Dr. Jackson,[†] towards the close of the bilious remittent fever of warm climates, as well as of all others which have arisen from infection; and he cites many instances which fell under his treatment and immediate observation, whilst he officiated as physician to the army, both on foreign stations and

* See the new Edition of his Medical Histories and Reflections.

+ See his Exposition on applying cold Water in Fever, p. 398.

CLASS I.

at home, in which it was employed not only with safety, but with the highest efficacy, particularly so in those where the diseased action had ceased, but where the healthy movement was slow. He observes, that although the good effects of gestation be in themselves conspicuous, they are at the same time much increased by ablutions; by an entire change of clothes; and by frictions, both before the journey is undertaken, and after it is finished.

In seasons and places where this fever is prevalent, it will be advisable, by way of preventive, to take a proper dose of the tinc. cinchonæ composita about twice a day, but more particularly on an empty stomach in the morning.

CONTINUED FEVERS.

FEVERS of this nature continue for several days with nearly the same violence, having evident exacerbations and remissions daily.

SYNOCHUS OR SIMPLE CONTINUED FEVER.

SYNOCHA and Typhus, blended together in a slight degree, seem to constitute this species of fever, as has before been observed; the former being apt to preponderate at its commencement, and the latter towards its termination. It is contagious, and is of more frequent occurrence in this country than any other kind of fever.

Every thing which has a tendency to enervate the body, may be looked upon as a remote cause of fever; and accordingly, we find it often arising from great bodily fatigue, too great an indulgence in sensual pleasures, violent exertions, intemperance in drinking, and errors in diet; and now and then likewise, from the suppression of some long-accustomed discharge. Certain passions of the mind (such as grief, fear, anxiety, and joy,) have been enumerated among the causes of fever, and in a few instances it is probable they may have given rise to it; but the concurrence of some other power seems generally necessary to produce this effect. The most usual and universal cause of this fever is the application of cold to the body, giving a check to perspiration; and its morbid effects seem to depend partly upon certain circumstances of the person to whom it is applied.

The circumstances which seem to give the application of cold a due effect, are its degree of intensity : the length of time which it is applied; its being applied generally, or only in a current of air; its having a degree of moisture accompanying it, and its being a considerable or sudden change from heat to cold.

The circumstances of persons rendering them more liable to be affected by cold, seem to be debility, induced either by great fatigue or violent exertions; by long fasting; by the want of natural rest; by severe evacuations; by preceding disease; by errors in diet; by intemperance in drinking; by great sensuality; by too close an ap-

25

plication to study, or giving way to grief, fear, or great anxiety; by depriving the body of a part of its accustomed clothing; by exposing any one particular part of it while the rest is kept of its usual warmth; or by exposing it generally or suddenly to cold when heated much beyond its usual temperature: these we may therefore look upon as so many causes giving an effect to cold, which it otherwise might not have produced.

Another frequent cause of fever seems to be, the breathing air contaminated by the vapour arising either directly or originally from the body of a person labouring under the disease. A peculiar matter is supposed to be generated in the body of a person affected with fever, and this floating in the atmosphere, and being applied to one in health, will no doubt often cause fever to take place in him, which has induced many to suppose, that this infectious matter is produced in all fevers whatever, and that they are all more or less contagious.

The effluvia arising from the human body, if long confined to one place without being diffused in the atmosphere, will, it is well known, acquire a singular virulence, and will, if applied to the bodies of men, become a cause of fever.

Exhalations, arising from animal or vegetable substances in a state of putrefaction, have been looked upon as another general cause of fever; marshy or moist grounds, acted upon by heat for any length of time, usually send forth exhalations which prove a never-failing source of fever.

Marsh miasma, as these exhalations are usually termed, have uudoubtedly the peculiar effect of inducing fever on human bodies, exposed under certain conditions to their influence. From their denomination it is too commonly understood, that marshes are the only sources whence these exhalations arise; but they also proceed from moist earth, slime, mire or mud, in a great variety of situations and climates of inhabited, as well as unfrequented and uncultivated tracts of country, in almost every quarter of the globe. They are more powerful, concentrated, and virulent in hot climates and in warm seasons, than in temperate ones. It further appears that the types, or periodical evolutions of fever which they excite, are chiefly governed by the degrees of concentration which these exhalations possess; the type being more continued and less intermittent or remittent, in proportion to the power of the exhalation.

Numerous are the writers, who, for upwards of a century, have successively exerted their talents in pointing out what each conceived to be the proximate cause, or essential nature of fever; some supposing it to consist in a noxious matter, introduced into, or generated in the body, the increased action of the heart and arteries being an effort of nature to expel this morbific matter; others offering it as their opinion, that it consisted in an increased secretion of bile; and others again, that it is to be attributed to a spasmodic constriction of the extreme vessels on the surface of the body, which, indeed, was the doctrine taught by the late Dr. Cullen. A modern

writer,* however tells us, that the local and primary seat of idiopathic fever is in the brain, and that it is nothing more or less than a species of phrenitis, or topical inflamation of the brain.

Dr. Currie supposes debility of a peculiar kind to be the first operation of the remote cause producing fever; the necessary consequence or concomitant effect, is, he thinks, a spasm or contraction of the arteries, but more especially of the extreme vessels and capillaries of the surface; hence follows an accumulation of blood in the heart and lungs, the re-action of these organs, the separation of morbid heat, and morbid association. The ground of this theory is indeed nearly the same with that of Dr. Cullen, resting, however, more fully on morbid heat, and admitting into the chain of operation an appendage of morbid association.

To investigate these different hypotheses, would lead me into a train of theoretical and vague reasoning, inconsistent with the plan of this publication; I shall therefore proceed to point out the manner in which fevers usually come on, barely observing, that the proximate cause of fever is by no means, as yet, satisfactorily ascertained, and that it is a disease, the whole of the appearances of which have not been accounted for.[†]

An attack of synochus is generally marked by the patient's being seized with a considerable degree of languor or sense of debility, together with sluggishness in motion, and frequent yawning and stretching; the face and extremities at the same time become pale, and the skin over the whole surface of the body appears constricted : he then perceives a sensation of cold in his back, passing from thence over his whole frame; and this sense of cold continuing to increase, tremors in the limbs and rigors of the body succeed. With these, there is a loss of appetite, want of taste in the mouth, slight pains in the head, back and loins, and a small and frequent respiration.

The sense of cold and its effects, after a little time, become less violent, and are alternated with flushings, and at last, going off altogether, they are succeeded by great heat diffused generally over the whole body; the face looks flushed: the skin is dry, as likewise the tongue; universal restlessness prevails, with a violent pain in the head, oppression at the chest, sickness at the stomach, and an inclination to vomit. There is likewise great thirst and costiveness, and the pulse is full and frequent, beating perhaps 90, 100, or 120 strokes in a minute. When the symptoms run very high, and there is a considerable determination of blood to the head, delirium will arise. In this fever, as well as most others of the continued kind, there is generally an increase of the symptoms towards evening.

If the disease is likely to prove fatal, either by its long duration, or by the severity of its symptoms, then a starting of the tendons, picking at the bed-clothes, involuntary discharges by urine and stool, coldness of the extremities, and hiccups, will be observed:

* See Enquiry into the Seat and Nature of Fever, by H. Clutterbuck, M. D.

† See Dissertation on Fever by Dr. George Fordyce.

where no such appearances take place, the disease will go through its course, and at length cease.

As a fever once produced will go on, although its cause be entirely removed, there can be no certainty as to its duration; and it is only by attending to certain appearances or changes, which usually take place on the approach of a crisis, that we can form any opinion or decision on this head. It has moreover been asserted by some of our eminent teachers of medicine, but more particularly by Dr. Cullen and Dr. George Fordyce,* that the continued, or fresh cause of fever, neither will increase that which is already produced, nor occasion a new one; but the soundness of this doctrine I am much inclined to doubt, for although a fever will run its course notwithstanding the cause which gave rise to it has ceased to exist, still the reiterated application of the cause, or continuance within the range of its influence may, I think, signally exasperate the fever in its progress.

The symptoms pointing out the approach of a crisis, are, the pulse becoming soft, moderate, and near its natural speed; the tongue losing its fur and becoming clean, with an abatement of thirst; the skin being covered with a gentle moisture, and feeling soft to the touch; the secretory organs performing their several offices, and the urine depositing flaky crystals of a dirty red colour, and becoming turbid on being allowed to stand any time.

Many physicians have been of opinion, that there is something in the nature of all acute diseases, except those of a putrid kind, which usually determines them to be of a certain duration; and therefore that these terminations, when salutary, happen at certain periods of the disease rather than at others, unless disturbed in their progress by an improper mode of treatment, or the arising of some accidental circumstances.

These periods are known by the appellation of critical days, and from the time of Hippocrates down to the present, have been pretty generally admitted. The truth of them, I think, can hardly be disputed, however they may be interrupted by various causes. A great number of phenomena show us, that, both in the sound state and the diseased, nature has a tendency to observe certain periods: for instance, the vicissitudes of sleeping and watching, occurring with such regularity to every one; the accurate periods that the menstrual flux observes, and the exact time of pregnancy in all vivaparous animals, and many other such instances that might be adduced, all prove this law.

With respect to diseases, every one must have observed the definite periods which take place in regular intermittents, as well those universal as topical, in the course of true inflammation, which at the fourth, or at the farthest the seventh day, is resolved, or after this period changes into either abcess, gangrene, or scirrhus: in exanthematous eruptions, which, if they are favourable and regular, show themselves on a certain and definite day; for example, the small-pox about the fourth day. All these appear to be founded on * See his Treatise on Simple Fever. immutable laws, according to which the motions of the body in health and in disease are governed.

The days on which it is supposed the termination of continued fevers principally happens, are the third, fifth, seventh, ninth, eleventh, fourteenth, seventeenth, and twentieth.

A simple continued fever terminates always by a regular crisis in the manner before mentioned; or from the febrile matter falling on some particular parts, it excites inflammation, abscess, eruption, or destroys the patient.

Great anxiety, loss of strength, intense heat, stupor, delirium, irregularity in the pulse, twitchings in the fingers and hands, picking at the bed-clothes, startings of the tendons, hiccups, involuntary evacuations by urine and stool, and such-like symptoms, point out the certain approach of death. On the contrary, when the senses remain clear and distinct, the febrile heat abates, the skin is soft and moist, the pulse becomes moderate and is regular, and the urine deposites flaky cryrtals, we may then expect a speedy and happy termination of the disease.

It sometimes happens that the fever does not affect every part of the system equally; the symptoms being less severe in one part of it, than in another. This, which the young and inexperienced practitioner, and the by-standers in a much greater degree, are apt to think fortunate for the patient, is in fact the very reverse, as has been very judiciously observed by Dr. Fordyce;* there being nothing more dangerous in fever, than its not affecting every part of the system in an equal degree.

The usual appearances which are to be observed on dissection of those who die of this fever, are an effusion within the cranium, and topical affections, perhaps of some of the viscera.

In fever, all motion of the body should be avoided, especially that which requires the exercise of the muscles; the patient ought therefore to be confined to his bed. The exercise of the mind proving a stimulus to the body, all impressions which lead to thought, especially those which may excite emotion or passion, are to be carefully shunned. A person labouring under a fever, ought therefore to be kept as composed and quiet as possible, and his chamber should not be close and warm, as is too usually the case, but, on the contrary, perfectly cool and sufficiently ventilated, taking care, however, that the air does not come in a direct stream or current upon him. He is likewise to be lightly covered with bed-clothes.

The strict pursuance of an antiphlogistic regimen will be highly necessary to be observed in this fever, as well as in some others of the continued kind. That sort of aliment which gives the least stimulus, will be the most proper: the food should be light, nourishing, and easy of digestion, consisting of preparations of barley, oat-meal, sago, vermicelli, tapioca, and the meal of Indian arrowroot, varying them now and then for panado, roasted apples, &c. Animal broths produce an increase of heat in the body, and are therefore improper, unless the patient is in a state of convalescence. For

* See his fifth Dissertation on Fever.

ORDER I.

drink, he may take barley-water, linseed-tea, toast and water, milkwhey, thin gruel, and lemonade, which may be varied now and then for an infusion of balm, and such other herbs, carefully shunning the use of any kind of spirituous or fermented liquor.

In fever it is no uncommon occurrence for peculiar longings to arise, and when they do, should always be gratified in moderation, although they may seem not altogether proper.

The stomach and rest of the alimentary canal are manifestly affected in many cases of fever in a higher degree than other parts of the body, and therefore emetics and purgatives are usually the first means which present themselves to the notice of the physician. In fever it will therefore be necessary to pay an early attention to the state of the stomach, and if there are any crudities or corrupted humours, producing nausea or vomiting, to dislodge them by administering a gentle emetic.* To assist its operation, the patient should drink freely of lukewarm water, or an infusion of chamomile-flowers.

To remove the feculent contents of the bowels, some gentle laxative† may be taken; and throughout the remainder of the disease, the body should be kept open, if necessary, by a repetition of some such medicine, administered as the occasion may require, or by means of aperient clysters.[†] Where the disorder seems to have arisen from, or to be kept up by a redundant secretion of bile. mild purgatives will still be more highly necessary, and perhaps the submuriate of mercury joined with a few grains of jalap or cathartic extract may best answer our purpose. Purgative medicines are sometimes combined with antimonials.

In the simple continued fever it will seldom be necessary to have recourse to the lancet, particularly in warm climates : but should the disease have arisen in a young person or a plethoric habit, and the attack of fever have been severe, with considerable flushing of the face, redness of the eyes, delirium, and a full, hard, and obstructed pulse, we may then advise the taking away eight or ten ounces of blood. This quantity should be drawn off at once from a large orifice, and not by repeated bleedings; as by the former mode there will be greater temporary, but less permanent weakness induced by the evacuation. Under no other circumstances will it be advisable to resort to this operation, as we might thereby occasion a slower recovery by inducing a state of extreme debility.

By bleeding unnecessarily at the commencement of this fever, such a degree of weakness may be induced as, added to the depres-

* R. Pulv. Ipecac. gr. xv. Antimon. Tartarizat. gr. j. Aq. Menth. Virid. Zjss. M. ft. Haustus.

- Solutio cujus sumat dimidium, et repetatur dos. post horas duas niși alvus prius respondeaf.
- ‡ R. Sodæ Sulph, 3ss. Decoct. Malvæ Composit. Zxij. Olei Olivæ Zss. M.

ft. Enema.

§ R. Hydrargyri Submuriat. gr. v. Pulv. Antimonial. gr. j .--- ij. M.

ft. Pulvis.

CLASS I.

sion of strength, which arises in its progress, might produce symptoms of putrefaction in the second or third week of the disease, so as to prove fatal. By neglecting to bleed, however, when the pulse is full, hard, and quick, the respiration hurried, breath hot, skin dry, and the head highly painful, we shall commit a dangerous error, and endanger the life of the patient.

Bleeding in fevers is strongly recommended by a late writer,* and he seems to value it far more highly than any of his cotemporaries. In malignant fevers, it has generally been considered as nearly inadmissible; but even in these, as well as the fevers of tropical climates, he deems it on many occasions to be an essential part of the preparation for his curative means. It is necessary, however, to observe, that he by no means considers bleeding as a debilita-Its effects, he says, are stimulative, relatively acting process. cording to the circumstances of the subject, and they are extensive, for they are felt in all parts of the circulating system, and consequently through the whole extent of the animated machine. The abstraction of blood, by its express effect, diminishes the quantity of a body to be moved, and therefore increases the power of the mover: it thus facilitates motion; but this, we are told, is not all. The diminution of the quantity of blood, and change of movement in consequence of such diminution, is in some manner productive of a change of condition at the sources of life : motion is effected, changed, even suspended; diseased motions are arrested; an opportunity is thereby furnished for the more effective action of those powers, which are provided and expressly calculated for the stimulation of the due action of health. Bleeding, as it is the most manageable power, so it possesses the most absolute influence over animal movement, either as directly effective of a final purpose, or as preparatory to the action of other means necessary to insure the final purpose.

Such is Dr. Jackson's mode of reasoning, and, although plausible, still I conceive there will be found few among our modern physicians who will be ready to adopt his practice, but particularly those whose patients compose the higher classes in life, and whose enervated frames are ill calculated to bear copious depletion by venesection. The stout, robust, and hardy British soldier may undergo such a discipline with less injurious effects, and in cases of severe attacks may undoubtedly require a free use of the lancet; but surely the remedy in question cannot be so universally necessary as Dr. Jackson supposes. He moreover tells ust that a certain condition of susceptibility is necessary to insure the action of whatever means we may employ in fever, and that where this does not exist naturally, it must be excited artificially, which is to be accomplished in some degree by applying fomentations to the legs and feet; or by immersing the lower parts, and even the whole of the body, in a warm bath, but principally by subtracting blood from a vein, the quantity of which is to be measured according to the circumstances

* See Dr. Jackson's Appendix to his Remarks on the Constitution of the Medical Department of the British Army.

+ See his exposition on the Practice of applying Cold in Fevers.

ORDER I.

of the case, and the effect which arises in the course of the progress, and not by any pre-conceived opinion of what may be sufficient; for few, he observes, can be supposed to possess such a knowledge of the nature of things, as to be capable of measuring it with exactness in the prescription-book. The effect to be looked for, and which is to decide the measure of the quantity, he notices, implies a remission of pains of all denominations, relaxation of the skin, freedom in all the secretory functions, and change in the condition of the pulse, which, instead of being hard, tense, and tumultuously agitated, becomes free, open, and regular. Dr. Jackson is at the same time ready to admit, however, that many instances occur where the action of the fever is not principally manifested in the circulating system, either by increase or defect of action; consequently, where bleeding is not the remedy of chief dependence.

If great heat, with much thirst, prevails, refrigerant medicines may be taken with advantage, and the most useful of this class is the nitrate of potass, which may either be joined with others,* or be added to whatever the patient uses for common drink.[†]

Acids of all kinds, when sufficiently diluted, are refrigerant remedies well adapted to continued fevers. Those most in use are the sulphuric, muriatic, and vegetable, but more particularly the latter, such as the acid of tamarinds, oranges, lemons, mulberies, &c. As a refrigerent, cold water may likewise be drank.

For the purpose of arresting the febrile course, and moderating or abstracting the morbid excess of heat, and restoring a healthy action, cold bathing has of late years been much employed in fevers. The practice of bathing in fevers appears indeed to be of great antiquity, for its use and management were well known to Galen, and are well defined by him. It farther appears, by the relation of travellers, to have been long used by several of the Eastern nations. We have likewise indisputable proof that cold affusion had long ago been employed by Dr. Wright, of Jamaica, and some other physicians in the West Indies, particularly by Dr. Jackson. The notice which this remedy has attracted, in England, has certainly, however, been owing to the popular manner in which the subject has been treated by the late Dr. Currie, of Liverpool. For the safest time, and most advantageous mode of employing cold affusion in fevers, I beg leave to refer the reader to the admonitions given under the heads of Typhus Mitior and Typhus Gravior. Under the present, I will only observe, that affusion with cold water, either by means of a large watering-pot, so as to allow the streams to pour on the head and shoulders with some force, or by dashing it out of a pail, may be boldly and fearlessly resorted to at the commencement of the greater number of fevers of every climate, where no catarrhal symp-

R. Succi Limon. 3ss.
 Potassæ Subcarbon. Jj. vel q. s.
 Aq. Fontan. 3j.
 Syrup. Violæ 3j. M.
 ft. Haustus 3tia quaq. hora sumendus.

+ R. Decoct. Hordei Oij.

Potassæ Nitrat. Zij.

ft. Potus.

CLASS I.

toms of inflammatory affection of the lungs are present; but in the advanced stages, or latter periods of most, and where there is much debility, this remedy should be adopted with due caution, and a careful consideration of the attendant circumstances.

With a view to determine the circulation to the surface of the body, it will be right to resort to an early use of such medicines as possess this peculiar power. To excite a perspiration, it will in many cases be sufficient only to make the patient lie abed, and drink plentifully of diluting liquors; but should these simple means not prove efficacious, it then will be necessary to resort to more powerful agents.

Neutral salts,* when taken into the stomach, soon produce a sense of heat on the surface of the body; and if it be covered close, and kept moderately warm, a gentle sweat is often readily brought on. These, therefore, being possessed of the power of determining to the surface, are highly useful in fever, and may be prescribed as in the undermentioned forms.

Emetic medicines, and particularly antimonials, given in small nauseating doses, have likewise a similar power of determining the circulation to the surface of the body, and of producing symptoms similar to those which take place in the crisis of fever: these are therefore advisable. They may either be combined with those of the before-mentioned class, or be given by themselves.[†] From the uncertainty with which Dr. James's powder and the pulvis antimonialis act, the tartarized antimony may be considered as preferable in many cases.

To increase the diaphoretic effect of these medicines, the patient should take frequent small draughts of some tepid liquor.

Warm bathing, or fomenting the lower extremities, are remedies sometimes employed in fever to produce moderate sweating.

R. Ammon. Carbonat. gr. x. Succi Limon. Zss.	+ B. Pulv. Antim. gr. j. ad iij.
Aq. Menth. Virid. Zj.	Confect. Rosæ gr. x. M. ft. Bolus 4tis horis sumendus.
Tinct. Lav. Comp. M. x.	it. Doius quis noris sunicidus.
Syr. Althææ Zij. M.	Vel
ft. Haustus.	
Vel. R. Succi Limon. Zjss.	R. Pulv. Jacob. Ver. gr. v. pro dos.
Potassæ Subcarbon. Zj. vel q. s. Aq. Menth. Zj.	Vel
Antini. Tartarizat. gr. jss. ad ij.	R. Pulv. Ipecacuanhæ gr. iij.
Syrup. Caryoph. Zij. M. ft. Mistura cujus capiat Cochl. ij.	Confect Cort. Aurant. gr. x. M. ft. Bolus.
Magna secunda quaque hora.	Vd
P Liquer Ammen Autoria	10
R. Liquor. Ammon. Acetatis Aquæ Cinnam. ää Zss.	D Ani m
Fontan. Zvi.	R. Antim. Tartarizat. gr. jss.
Vini Antimon. M. xv.	Aq. Fontan. Zvj.
Spirit. Ætheris Nitrici 3ss. M.	Syrup. Caryoph. 3ij. M.
ft. Haustus 3tia quaq. hora sumendus.	ft. Mistura cujus sumat Cochl. ij.
Jen Junde Dem Junde nota sumendus.	magna 2da vel 3tia hora.

ORDER I.

Where these relieve delirium, induce sleep and are easily borne by the patient, we may be assured of their propriety. Sweating, however, when excited in fevers, by stimulant, heating, and inflammatory medicines, is almost sure to prove hurtful. It likewise proves injurious, when excited by much external heat: as also where, instead of relieving, it rather increases the frequency and hardness of the pulse, the anxiety and difficulty of breathing, the head ach and delirium. When sweating is partial, and confined to the superior parts of the body, it will be more likely to prove hurtful than salutary.

If a cough accompanies the fever, and a rawness and soreness in the fauces, together with a tightness at the chest, are present, then, besides pursuing the antiphlogistic plan before advised, we may give demulcents* in frequent repeated doses.

Should a vomiting arise in the course of this fever, and the irritation prove considerable, a saline draught may be taken in the act of effervescence, or it may be administered, so as that this shall take place in the stomach. The manner of doing it, is by giving the patient about half an ounce of lemon juice mixt up with a little mint-water and syrup, and immediately afterwards, about a scruple of the potassæ subcarbonas dissolved in an ounce of common water. If the irritation at the stomach is not abated by this mean, we may add a few drops of tinetura opii with a little aqua cinnamomi.

In this fever, partial evacuations, such as purging and sweating, which have no tendency to prove critical, often arise. When these happen, we should, by all means, put a stop to them. The former may be checked by astringents as below, † or as advised under the head of Diarrhœa; and the latter, by keeping the patient cool, by washing his body frequently with a sponge dipped in cold water, and giving him refrigerants.

We may distinguish critical evacuations from those which are not so, by attending to the appearances which take place in other parts of the system. For instance, if a purging should arise, and the tongue continue foul, and the skin dry, without any abatement of heat and thirst, then we may regard it as by no means critical; but if on its taking place, the tongue becomes clean and moist, the

R. Cetacei 3ij. Vitel. Ovi q. s. ad solut.	† R. Confect. Aromat, Zij.
Aquæ Pulegii Ziv. Aceti Scil. Zij.	Aq. Cinnam. Zj.
Syrup Tolutan. Ziij. ft. Mistura.	Fontan. Ziij.
R. Mucil. G. Acaciæ	Tinct. Catechu Zij. M.
Aq. Fontan. ää Žiij. Potassæ Nitrat. Zj.	ft. Mistura cujus sumat Cochl. ij. magna
Vin. Antimon. M. LX. Syrup. Limon. Zss. M. ft. Mistura. Cochl. ij, pro dos. tusse ur-	post singulas sedes liquidas.
genti sumçnda.	and the second of the second s

pulse moderates, the febrile symptoms abate, and the skin has a gentle breathing sweat universally diffused over it, then a crisis may be expected.

In the progress of this fever, it sometimes happens that particular parts of the body are much affected, and that there prevails either great oppression of breathing, or that violent pains in the head, stupor, or delirium ensue. In all such cases, the application of a blister near the part affected will be proper, and relief will often be quickly procured by it. Where there is any unusual coldness of the extremities, with a sinking pulse, blisters to the inside of the legs will likewise prove highly serviceable. Their efficacy in such cases may be increased by the application of stimulating cataplasms* to the soles of the feet and palms of the hands. Camphor, ammonia, musk, and æther, are remedies which may be used at the same time, either separately or combined together ; and the patient should be allowed a liberal use of wine, both in a diluted and undiluted state.

When we administer camphor in this or any other disease in a liquid form, in order to render it properly diffusive in water, and obtain its full effect, we should (instead of trusting to the mistura camphoræ of the London dispensatory, which contains but a small proportion of the resin) dissolve it in a little rectified spirit, or expressed oil, and then triturate it well with mucilage of gum acaciæ, previous to adding the water. By triturating camphor with milk, it is nearly as readily dissolved as with rectified spirit. The emulsio camphorata may be prepared agreeable to the annexed prescription,† and none of the camphor will be lost by precipitation.

Severe pains in the head accompanied with a throbbing of the arteries, or any degree of delirium, may possibly be relieved by the application of a few leeches to each temple; after which, linen rags moistened in cold water, or even æther, may be laid on.

In synochus, there is often a great interruption to sleep; and the more violent the fever, the greater in general is the interruption. It is unfortunate, however, that it cannot be procured with safety to the patient, as opium proves generally prejudicial in all fevers, except those of the typhus kind. To procure rest, therefore, in that which I am treating of, we must be contented in directing him to be kept as still and quiet as possible. If necessity obliges us to a use of sedatives, the spiritus ætheris nitrici, and Hoffman's liquor, will be the least exceptionable.

Where this fever is kept up merely by weakness and irritability, opium given in small doses may be proper. If it is found to procure refreshing sleep, the dose may be repeated the ensuing night; but if the rest has been much disturbed, its use ought to be discontinued.

By introducing opium into the system by means of friction, as advised under the head of Cholera Morbus, it possibly might not be

R. Seminum Sinapeos Crass.	11	Ro. Camphoræ 3ss.
Medullæ Panis ää Hoss. Aceti quantum satis sit.	M. et fiat	Lactis Vaccinæ Zj. Aq. Puræ Zvi. M.
Cataplasma.	1	ft. Emulsio.

ORDER I

attended with any injurious effect. In this fever, as well as in all others where we wish to procure sleep, and cannot have recourse to opium, on account of delirium being present, we may recommend a pillow filled with hops to be laid under the patient's head in the same manner as in mania, in which disease this remedy is known to have been used with singular advantage; or we may employ some of its preparations, such as its extract or tincture. Hyoscyamus is said to have been given under similar circumstances with much benefit.

This fever is, in some instances, continued and kept up solely by debility, as has been just mentioned. In such cases, if the symptoms are mild, we may venture to prescribe a use of the cinchona bark; and as it will be more likely to sit easy on the stomach, in the form of decoction* or infusion,[†] these preparations of it will here be preferable to giving it in substance. If, on a trial, the patient sleeps well, breathes easily, and does not find any increased heat, we may then venture to go on with it; but if, on the contrary, it produces restlessness, difficulty of breathing, &c. its use should be omitted.

In the continued fevers of warm climates, we should by no means wait for a complete crisis, in order to administer the bark of cinchona. In these, it will be prudent to embrace even the least remission, let it be ever so imperfect, or of short duration, as likewise to give it in as large doses as the stomach will bear, and to repeat these frequently. The same attention must, however, be paid to the effects it produces, as have been mentioned, or may hereafter be noticed.

In cold climates, it is usual to wait for a regular intermission before the cinchona is given. As a tonic, this medicine has acquired the greatest celebrity in all febrile cases, and is therefore usually preferred to all others; its effects are evidently more obvious when given in substance, than in any other form. About a drachm of the powder is a common dose, and this may be repeated every two or three hours, according to the exigency of the case. Ten or twelve drops of the acidum sulphuricum dilutum may be added to each dose. The bark of cinchona is apt, at first taking it, to affect the bowels, and pass off by stool, with many people. When this happens, five or six drops of the tinctura opii, or about half a drachm of the tinctura catechu, may be added to each dose.

With some persons, the cinchona bark will not sit easy on the stomach, almost in any shape. In such cases, we may substitute the use of quassia, \ddagger or any of the other astringent bitters noticed under the head of Intermittents.

 [*] R. Pulv. Cinchonæ Ži. Aq. Fontan. Ojss. Coque ad Oj. et Col. dein adde Tinct. Columbæ Žj. M. ft. Decoctum. 	† R. Cort. Cinchonæ in pulv. trit. Zss. Aq. Bullient. Zvj. Colat. adde Tinct. Cort. Aurant. Zij. M. ft. Infusum.
‡ R. Quassiæ Zij. Aq. Bullient, Zvj. Co	olat. adde
Tinct. Columb.	
Card. Com. ä	ā Zss, M.
ft. Mistura cujus capiat Cochl. ij. tertiis horis. cum Acidi Sulphur. Diluti M. xv.	

CLASS I.

On a recovery from fever, the patient should cautiously avoid any fatigue, exposure to cold, or improper food. As restoratives, a generous diet with a moderate use of wine will be serviceable; and if the season of the year will admit of cold bathing, it will likewise be advisable. A change of air, with moderate daily exercise, either in a carriage or on horseback, will prove powerful auxiliaries in enabling the convalescent to regain his strength. Where the appetite is defective, we may prescribe stomachic bitters. See Dyspepsia.

SYNOCHA OR INFLAMMATORY FEVER.

SYNOCHA is a fever with much increased heat; a frequent, strong, and hard pulse; the urine red; the animal functions but little disturbed, although at an advanced stage the sensorium is apt to become much affected. We may readily distinguish synocha from either typhus mitior or typhus gravior, by its being attended with symptoms of an inflammatory nature. It makes its attack at all seasons of the year, but is most prevalent in the spring; and it seizes persons of all ages and habits, but more particularly those in the vigour of life, with strong elastic fibres, and of a plethoric constitution. It is a species of fever almost peculiar to cold and temperate climates, being rarely met with in very warm ones, except among Europeans lately arrived; and even then, the inflammatory stage is of short duration, as it soon assumes the typhoid type.

The exciting causes are, sudden transitions from heat to cold, the application of cold to the body when warm, swallowing cold liquors when much heated by exercise, too free a use of various and spirituous liquors, great intemperance, violent passions of the mind, exposure to the rays of the sun, topical inflammation, the suppression of habitual evacuations, the drying up of old ulcers, and the sudden repulsion of eruptions. It may be doubted if this fever ever originates from personal infection; but it is possible for it to appear prety generally among such as are of a robust habit, from a peculiar state of the atmosphere.

It comes on with a sense of lassitude and inactivity, succeeded by vertigo, rigors, and pains over the whole body, but more particularly in the head and back ; which symptoms are shortly followed by redness of the face, throbbing of the temples, great restlessness, intense heat, and unquenchable thirst, orpression of breathing, and nausea. The skin is dry and parched; the eyes appear inflamed, and are incapable of bearing the light; the tongue is of a scarlet colour at the sides, and furred with white in the centre; the urine is red and scanty, the body is costive, and there is a quickness, with a fulness and hardness in the pulse, not much affected by any pressure made on the artery. Its pulsations are from 90 to 130 in a minute, and when blood is drawn, it exhibits a yellowish or buffy crust on its surface, which is the coagulable lymph or fibrine. If the febrile symptoms run very high, and proper means are not used at an early period, stupor and delirium come on at a more advanced stage; the imagination becomes much disturbed and hurried, and the patient raves violently.

The disease usually goes through its course in about fourteen days, and terminates critically, either by a diaphoresis, diarthœa, hemorrhage from the nose, or the deposit of a copious sediment in the urine; which crisis is usually preceded by some variation in the pulse. In some instances, it, however, terminates fatally.

Our judgment as to the termination of the disease must be formed from the violence of the attack, and the nature of the symptoms. If the fever runs high, or continues many days with great action of the heart and arteries, flushed turgid face, red eyes, intolerance of light, with vertigo or early stupor and delirium, the event may be doubtful; but if to these are added, picking at the bed-clothes, startings of the tendons, involuntary discharges by stool and urine, and hiccups, it will then certainly be fatal. On the contrary, if the febrile heat abates, and the other symptoms moderate, and there is a tendency to a crisis, which is marked by an universal and natural perspiration on the body; by the urine depositing a lateritious sediment, and by the pulse becoming more slow or soft; or by a hemorrhage from the nose; diarrhœa supervening; or the formation of abscesses; we may then expect a recovery. In a few cases, this fever has been succeeded by mania.

On opening those who die of an inflammatory fever, an effusion is often perceived within the cranium; and now and then, topical affections of some of the viscera are to be observed.

From the symptoms which attend this disease, it is evident our endeavours should be early exerted to avoid the mischief that may ensue from general inflammation : and as evacuation by bleeding is the chief mean we can confide in, it should be resorted to on the first of its attack; and one large bleeding at this period will have a much better effect than repeated small ones afterwards. If the symptoms run high, therefore, and the person is young and plethoric, twelve or fourteen ounces may be drawn off at once from the arm through a large orifice. In repeating the operation, we are to be governed by the effect it produces on the pulse, and by the appearance the blood puts on after standing some time. If the former continues full, strong, and tense, and the latter exhibits a buffy sizy coat on its surface, the bleeding should be repeated by all means, but in smaller quantity than before. Blood-letting relaxes the vascular system, diminishes its action and takes off plethora. The pulse in this fever, is apt, however, to become fuller and stronger after bleeding, which may easily be explained; for the plethora may be so great as to distend the vessels beyond their proper tone: in such cases the vessels cannot act fully, and the pulse is contracted : but when the plethora is taken off by copious bleeding, and the vessels are allowed to contract properly, the pulse becomes fuller, which shows that the remedy has been proper, and should induce us to repeat the operation if the case requires it.

It may be difficult to determine whether drawing blood from the temporal artery, ought not to be preferred in severe attacks, to venesection at the arm. Both, indeed, will relieve the head-ach, giddiness, and stupor; but I conceive that a more permanent benefit will be derived from the former.

When the fever has been of several days standing, and the head is much affected either with severe pain or delirium, topical bleeding, by the application of three or four leeches to each temple, may be preferable to any other mode of drawing blood.

Applying linen cloths wetted in cold water or æther to the forehead and temples, may be attended with some advantage in such cases.

With a view of diminishing inflammation and general excitement, digitalis has been proposed as a remedy in this disease, after having employed proper venesection, and probably may prove serviceable.

If any nausea prevails at the commencement of the disease, the stomach may be relieved by making the patient drink one or two cupfulls of an infusion of the flores anthemidis; but should these simple means not be attended with the desired effect, he may then take a table-spoonful of an emetic solution,* every quarter of an hour, until sufficiently eased.

To obviate costiveness, one or two motions should be procured daily, by means either of some aperient medicine,[†] or by laxative clysters.[‡] In synocha, cathartics, particularly the saline ones, will prove singularly useful. If the stomach is in an irritable state, we can substitute a few grains of the hydrargyri submurias, made up into pills, with a small quantity of cathartic extract, instead of the other laxative medicines.

To abate thirst, the patient should be directed to drink frequently of diluting liquors, acidulated with lemon-juice or potassæ super tartras. He may likewise take small and frequently repeated doses of the nitrate of potass: or as a refrigerant, he may be allowed to drink freely of cold water. For the purpose of moderating or extracting the morbid excess of heat, various parts of the body should be sponged frequently with cold water. Cool air may be freely admitted also, as it has been found that a person in fever may be kept

* R. Antimon.	Tartarizat. gr. ij.
Aq. Fonta	inæ Ziij.
Svr. Carv	ophil. zij. M.
Potassæ Supertartrat, zij	‡ R. Fol. Sennæ Ziij.
Aq. Bullientis Zv. Colat. adde	Aq. Fontanæ Zxvj.
Aq. Cinnam. Zj. Antimon. Tartarizat. gr. j. M.	Coque leniter ad Zxij. et.
Sumat Cochl. iv. et repetatur dos. post hora duas nisi alvus prius respondeat.	s Colat. adde
Vel	Magnes. Sulphat. 3j.
R. Infus. Sennæ Zjss. Magnes. Sulphat. Zvj. Mannæ Optim. Zij. M.	Ol. Olivæ Zss. M.
ft. Haustus aperiens.	ft. Enema.
§ R. Potassæ	Nitrat. zij.
	Supertart. Zij.

ft. Pulvis dividend. in Chart. vj. Sumat j. tertia hora.

much cooler than one in health without uneasiness or harm. The acid fruits, such as oranges, &c. will be very proper.

Sudorifics do not appear to be advisable in this fever, as they might bring on profuse sweating; and it is not possible to keep the body warm without producing a considerable increase of heat. The neutral salts may be given in any of the forms advised under the head of Simple Fever, every two or three hours, joined with small nauseating doses of tartarized antimony, or the like. A pediluvium at night may assist their effect.

Should the breathing be oppressed, or should stupor or delirium arise, it will then be right to apply a blister in the neighbourhood of the part so affected. If the pulse sinks, and the extremities become cold, the application of sinapisms to the soles of the feet will be proper. Camphor, ather, ammonia, and cordials, will be proper remedies on such occasions.

In this fever, as in most others, sleep is much interrupted, and from a want of this, delirium often arises; opium here would be an uncertain medicine, for, should it fail to procure rest, the delirium would be greatly increased by it. It should therefore be given only in cases of imminent danger, and even then, only in small doses frequently repeated, paying a strict attention to the effect it produces. In other instances, we should be contented with giving directions for the patient to be kept as quiet as possible.

Probably, we might employ some of the preparations of the humulus lupulus (hop,) or hyoscyamus, in this fever with benefit, in lieu of opium. In cases of severe delirium threatening phrenitis, might not a use of the circular swing, noticed under the head of Mania, produce a good effect?

Throughout the whole course of the disease, the patient is to abstain from solid food and animal broths, supporting nature with gruel, and preparations of barley, sago, tapioca, &c.

His chamber is by no means to be kept warm, either by fires or by being closely shut up, as is too generally the case; on the contrary, it should be of a proper temperature, by allowing the admission of cool air into it from time to time. His bed ought to be lightly covered with clothes.

On his recovery, a strict attention should be paid to regimen, scrupulously avoiding to overload the stomach, and partaking only of such things as are light, nutritive, and easy of digestion: all other causes likely to induce a relapse, are also to be carefully shunned.

Fresh air, gentle exercise on horseback or in a carriage, agreeable company, and a moderate use of wine, will greatly contribute to the recovery of convalescents. Should the appetite not readily return, or the digestion prove weak, stomachic bitters,* conjoined with the bark, may be advised. See Dyspepsia.

> * R. Infus. Gentian. C. Zv. Tinct. Cort. Cinchonæ C. Zss. Columbæ Ziij. M. Capiat Cochl. iij ter in die. Adde pro re nata. Acid. Sulph, Dilut. M. xv. ad xx.

TYPHUS MITIOR OR NERVOUS FEVER.

THIS fever is so named from the effects it produces on the nervous system, typhus being derived from $\tau u \phi \sigma s$, stupor. It does not affect the habit so universally as the one last described; neither do the exacerbations produce a hot fit, in order to bring about a crisis. It may be distinguished from typhus gravior at its commencement, by the attack being more gradual, and the symptoms much milder: in the progress of the disease, by the abscence of those symptoms of putrescence enumerated in typhus gravior; and by its being accompanied with less heat and thirst, less frequency of the pulse, and no bilious vomitings.

It principally attacks those of weak lax fibres; those who lead a sedentary life, and neglect proper exercise; those who study much; and those who indulge freely in enervating liquors. It likewise is apt to attack those who are weakened from not using a quantity of nutritive food, proportionable to the exercise and fatigue they daily undergo; hence it is very prevalent among the poor. Owing to the relaxed habits of those who reside in warm climates, this type of fever frequently occurs, and all other continued fevers are apt to degenerate into this, or typhus gravior.

It is often generated in jails, hospitals, transport and prison ships, ill-constructed and crowded barracks, work-houses, and the ill-ventilated apartments of the poor. It is also to be met with very frequently in the damp and dirty cellars of the poorer class of manufacturers in large towns.

The most general cause of typhus mitior is contagion, but whatever debilitates the system or depresses the mind may induce a state of predisposition more readily to be influenced by the operation thereof. Thus, perhaps, we may explain the fact of the ready spreading of an epedemic fever among an army which has for some time suffered great fatigue and exhaustion, as happened with that under the command of Sir John More on his retreat to Corunna, or among a people who are ill supplied with nutritive food; whence war, famine, and pestilence, have been observed to succeed each other, or to occur together from the earliest periods of history. A season of continued heat and particularly when combined with moisture, appears also to predispose the human constitution to receive the impression of contagion: for contagious diseases more generally become epidemic in the autumnal period of the year.

Dr. Haygarth* has employed much attention for many years to ascertain by numerous facts which had occurred to himself and to other practitioners with whom he had professional intercourse, in what manner the contagion of Typhus is propagated, in order to discover how it may be prevented. The conclusions which he has deduced from these facts are of very great importance, for the pre-

* See his Letter to Dr. Percival on the Prevention of infectious Fevers.

vention of misery and preservation of life. They may be briefly comprised, he thinks, in the following natural laws of Typhous Contagion.

I. Miasms, (or contagious vapours) issuing from patients ill of typhus, or from the poison contained in their dirty clothes, utensils, &c., are diffused or dissolved in air, and thus infect persons who are exposed to them.

II. These miasms render the air infectious but to a little distance from the patient, or the poison. They never extend so far as to infect persons in an adjoining street, nor an adjoining house, nor in an adjoining room of the same house, nor even in the patient's own chamber, if large, airy, and clean.*

III. Not more than one person in 23 is naturally exempted from typhus, for when 188 men, women, and children, were exposed fully to the typhous contagion for days and nights together, in small, close, and dirty rooms, all of them except eight were infected with this fever.†

IV. The miasms of variolous, scarlet, typhous, and other contagions, do not render clothes, &c. exposed to them contagious.1

V. Hence, it follows, that the only way by which typhus can be conveyed from the patient's room, so as to infect others out of it, is in the form of contagious dirt, as dirty clothes, utensils, &c. and consequently that the contagion may be completely destroyed by washing them clean.

VI. The typhous poison remains in the body in a latent state from about the 10th to the 72d day, & reckoning between the time of exposure to the contagion and the commencement of the fever. This law of nature was discovered by Dr. Haygarth in 1781, from observations on 72 cases. It was fully confirmed by Dr. Bancroft in 1809, from observations on 99 cases, who as orderlies and nurses attended the army which had arrived at Plymouth from Corunna infected with typhus: they had not been previously exposed to contagion. He observed that the latent period of typhus varied from the 13th to the 68th day.

From these laws of contagion observed by nature, Dr. Haygarth concludes that typhus may be easily and certainly prevented by ventilation in large, airy, and clean rooms;) or, by separation (into an hospital, or, into an adjoining room of the same house, where practicable ;) or, especially by cleanliness, T which entirely destroys the poison, wherever it can be completely accomplished.

On these principles, the Fever Wards of the Chester Infirmary

* See his Letter to Dr. Percival, p. 76. 38.

+ See Letter, page 31.

^{- 54,} and his Inquiry, p. 67, 86, and his Sketch, p. 217, 369, 384, 386, 404, 542, and the Cases related under Scarlet Fever, where 65 young ladies were not infected, though approached by clothes exposed to contagious miasms.

See Letter, p. 64, 69. || See his Essay on Yellow and Typhous Fevers, p. 515.
 See Dr. Haygarth's Letter to Dr. Percival, p. 72, 89.

were established in 1783, the House of Recovery at Manchester in 1796, and since that time, Fever Hospitals at Liverpool, London, Edinburgh, Dublin, and most of the large towns in Great Britain and Ireland. It is highly probable, that typhus always proceeds from a specific poison, like the small-pox, measles, &c. The opinion that typhus is generated by putrefaction, filth, bad diet, or accumulated human exhalations from many persons crowded together in a close room, has been completely refuted by Dr. Bancroft,* as Dr. Haygarth alleges, from numerous well authenticated facts.

On the whole, it is manifest that typhus might be exterminated from any town or district by easy and practicable regulations. This conclusion Dr. Haygarth thinks is not conjectural. It is established on far stronger and more positive evidence than most other kinds of medical knowledge. Ever since 1783, being 32 years, the physicians of Chester have preserved their fellow citizens from typhus, by requiring the lodgings of the patients, generally strangers, to be completely cleansed on their removal into the Fever Wards of the Infirmary.[†] Other towns have established Fever Hospitals, but to very little purpose; because they have[†] neglected, what is incomparably of most importance, to cleanse thoroughly from all contagious dirt the houses whence infectious patients had been removed.

Typhus mitior generally comes on with a remarkable mildness in all its symptoms; and although the patient experiences some trifling indisposition for several days, still he has no reason to suspect the approach of any severe disease. At first, no rigors are perceived, there being only a slight chilliness, which is not succeeded by any increase of heat, or redness of the face; on the contrary, it is unusually pale and sunk. He perceives, however, some degree of lassitude and debility, with anxiety, dejection of spirits, sighing, and a loathing of food; and towards evening these affections are somewhat increased.

In the course of a few days and as the disease advances, there arise a difficulty of breathing, oppression at the chest, pains in the head, accompanied with a confusion of ideas; there is great depression of strength, even to fainting, whenever the patient attempts to sit up; the tongue becomes dry, and is covered with a dark brown fur; the teeth are thickly incrusted with the same; the pulse is small, low, and frequent, and now and then intermits; cold clammy sweats break out on the forehead and backs of the hands, while the palms glow with heat; the urine is pale and watery, like whey; the whole nervous system is much affected with tremors and twitchings; involuntary motions of the muscles and tendons arise; the patient picks at the bed-clothes almost incessantly, and either mutters to himself or talks incoherently. There is seldom, however,

* See his Essay on the Yellow Fever, &c. p. 37-156.

+ See Dr. Haygarth's Letters to the Physicians of the Fever Hospital in Dublin, printed by the Society for bettering the Condition of the Poor in Ireland. any high degree of delirium, nor is this fever ever attended with violent ravings, or with any fulness of the vessels of the head; but there is usually a dilatation in the pupils of the eyes.

In the progress of the disease, the system is unequally affected; for sometimes head-ach, restlessness, and uneasiness, prevail in a high degree, while at the same time the tongue is clean and moist: and at other times, while there is no head-ach or restlessness, the tongue, will be dry and foul, and profuse sweats will break out. This fever, moreover, is not only thus irregular in affecting various parts of the body differently, but it is also irregular in its exacerbations; and these, instead of taking place in the evening, will arise often in the morning. Again, sometimes the fever is very violent for the first three or four days; it then diminishes for a time, and then perhaps increases again. Evacuations, such as sweating, and purging, are very apt to ensue in the course of the disease, which never fail to exhaust the patient.

In typhus fever, a great discharge of saliva sometimes occurs, but as it now and then continues for a considerable time without affording any relief to the patient, it may be concluded to arise from some accidental circumstance, perhaps not unlike to the ptyalism that sometimes takes place in hysteria. In many instances, the spitting is so viscid and ropy as to inconvenience the patient very much, and by clogging up the fauces, greatly to impede both deglutition and respiration. In such cases, moreover, the tongue and whole of the mouth are frequently beset with aphthous ulcerations.

Typhus mitior frequently runs on for some weeks, and produces such a state of debility as to destroy the person from that cause alone, or it degenerates into typhus gravior; but when it terminates favourably, it usually goes off about the fourteenth or twentieth day, perhaps, either by diarrhœa, or by a gentle moisture diffused equally over the whole body: but often it exceeds a month in duration, and terminates at last without any evident crisis.

Profuse evacuations by sweating or purging, much watchfulness, sinking of the pulse, great incoherency of ideas, mutterings, picking at the bed-clothes, considerable dilatation of the pupils of the eyes, involuntary discharges by urine and stool, starting of the tendons, and hiccups, point out the near approach of death; whereas on the contrary, the pulse becoming fuller and more slow, the tongue moist, respiration free, a gentle moisture coming on about the fourteenth day, deafness ensuing, tumours appearing behind the ears, or miliary eruptions, unattended by profuse sweats, being perceived on the body, promise a favourable termination.

The usual appearances on dissection are, a softness and flaccidity in the solids; a dissolved state of the fluids, particularly of the blood; collections of sanious matter in the different cavities; turgescence and inflammation of the thoracic and abdominal viscera; and in the interior parts of the brain, collections of a serous fluid.

From the very gradual manner in which this fever comes on, the great mildness of the symptoms at its commencement, and the time

CLASS I.

that usually elapses previous to absolute confinement, it is seldom that practitioners have it in their power to cut short its progress by a timely exhibition of proper remedies.

If there is any nausea or vomiting at the time of applying for advice, it will be right to recommend a gentle emetic of about fourteen or sixteen grains of ipecacuanha, to be immediately taken ; or should any costiveness prevail, we may prescribe some laxative medicine, to carry off the feculent matter; and to ensure and keep up a regular alvine evacuation in the further course of the disease, it will be proper to repeat this from time to time, or to have recourse to emollient lazative clysters. In many instances, however, the stimulus of the latter being limited merely to the rectum, may not be adequate to procure so complete an evacuation as may be necessary; and therefore, in these cases, we ought to employ aperient medicines that will dislodge, and bring off whatever feculent matter may be contained in the bowels, which by retention might be likely to prove highly offensive, as well as irritating. In administering purgatives, we ought, at the same time, to guard against employing them in such doses, as to excite unusual secretion into the intestines, or watery stools, as we should thereby induce great debility. Small doses of hydrargyri submurias, and jalap,* or a solution of some mild neutral salt, will be the most proper medicines of this class. With these we may evacuate the contents of the bowels with safety and advantage in typhus, from the commencement to the termination of the fever.

Bleeding is a remedy not to be resorted to in typhus.

In temperate and cold latitudes, and in the winter season of the year, it is by no means an uncommon occurrence to meet with typhus complicated with more or less of topical inflammation of the thoracic viscera, constituting pneumonia typhodes. In such cases, I have known venesection to have been employed; but even in these, it has appeared to me to be detrimental, and in two instances which lately fell under my observation, seemed indeed to have destroyed the patients. Instead, therefore, of having recourse to the lancet, where topical inflammation of the viscera of the thorax attends on typhus, I would recommend drawing blood from the chest, either by means of a few leeches, or by the application of a scarificator and cupping-glass. See Pneumonia Typhodes.

Affusing the body with cold water, is one of the most powerful and efficacious means which we can make use of in typhus fever; but its effects will be more salutary in proportion as it is adopted early, or during the first stage of the disease. Such being an indisputable fact, established upon the firmest basis, we ought always to employ it very soon after we have evacuated the contents of the alimentary tube in the manner just mentioned.

> * R. Hydrargyr. Submur. gr. iij. Pulv. Jalapæ gr. x. Syrup. Rhamni q. s. M. Fiant pilulæ, iij.

We are informed by Dr. Currie,* that the safest and most advantageous time for using cold water, either in aspersion or affusion, (but he gives a preference to the latter,) is when the exacerbation is at its height, which is marked by increased flushing, thirst, and restlessness; or immediately after its declination has begun, which induced him to direct its being employed from six to nine o'clock in the evening; but he thinks that it may be used at any time of the day, when there is no sense of chilliness present; when the heat is steadily above what is natural, and where there is no general or profuse perspiration. During the cold stage of the paroxysm of fever, while there is any considerable sense of chilliness present, or where the body is under profuse sensible perspiration, this remedy ought never to be employed, as we might extinguish life by it.

When cold affusion is used in the advanced stage of typhus, where the heat is reduced, and the debility great, some cordial, such as wine warmed with an addition of spice, or even brandy, should be given immediately after it. In the early stage of the disease, cold affusion appears to cut short the progress of the disease. At more advanced periods, when the strength of the patient, and other circumstances, will admit of its application, it will seldom fail to moderate the symptoms, and materially contribute to a favourable termination.

Whilst cold water dashed forcibly from a pail, or falling from a height in considerable quantity from a garden watering-pot, is decisively impressive, and ordinarily safe, when employed in an early stage of this, and other typhoid fevers; so aspersion, or ablution of the body by means of a sponge, will be more eligible and safe in the advanced periods. The effects produced by both modes are grateful and refreshing to the patient, and they usually bring about an abatement of fever, followed by more, or less, of a diaphoresis, and this again by a refreshing sleep.

We have been gratified with an ingenious publication from the pen of Dr. Jackson, on the subject of cold affusion ;[†] and although he agrees with Dr. Currie as to its utility and propriety in the milder forms of fever, (whether infectious, and such as is usually called typhus, or endemic, such as arise from the action of common causes in a diffused form,) in the early stages of fever, still he differs from this gentleman on other important points.

Dr. Currie had employed the affusion of cold water in the mild and open forms of fever, without any previous preparation, and likewise in those which are violent, concentrated, and complicated, provided the temperature of the body, on being measured by a thermometer, was higher than the natural standard; but when lower than this, he advises us to abstain from its application. Dr. Jackson, in resorting to it, is guided by what he terms the evidences of a susceptible condition of the system, connected witht he simple condition of the disease being obvious, of the presence of which, he

· See his Medical Reports on the Effects of Water in Fevers, &c.

+ See his Exposition on the Practice of applying Cold in Fevers.

CLASS I.

judges by the sensations communicated to his hand in touching the patient's body. Where he finds this deficient in any degree, or where it is unusually distributed on the surface, and unaccompanied by any primary mark of local inflammation, or congestion of any one of the internal organs being discernible, he endeavours to restore the susceptibility of impression, by conducting the patient into an apartment where the air is of a high temperature; by applying warm fomentations to the extremities; by purifying the skin by warm water, soap and brushes, and then by immersing the whole body in a warm bath, or by affusing warm water generally over its surface. Where there is either a violent or rapid action, or a sluggish circulation, he does not consider these as proper conditions for the cold affusion, but to make them so, he recommends a preparatory process of general bleeding, and other evacuations; whereas Dr. Currie considered venesection unnecessary to a previous use of cold affusion, except in cases of idiopathic inflammation.

The affusion of cold water on the surface of the body, is considered by Dr. Jackson as a power which makes a strong and general impression on the system, and which arrests the disease, or changes its condition in virtue of that impression; but not by subtracting increased heat, as supposed by Dr. Currie. Indeed, the good effects of the remedy in question, cannot, I think, be wholly owing to the mere subtraction of heat; for it has been used with great advantage in many cases of fever, where there has been no perceptible increase of temperature, and where, by affusion, ablution, or aspersion with cold water, the disease has been cut short abruptly, as well as in those where it had risen to a high point. I think we may safely infer that cold affusion, or the suddenly pouring cold water over the whole surface of the body, operates as a powerful stimulant, although its effects probably are of short duration unless frequently repeated ; they are produced by the suddenness of the application affecting the nervous energy, and by the shock rousing the dormant susceptibility, so as to induce a new action, as it were, of the nervous system, removing spasmodic contraction of the extreme vessels on the surface, carrying off a large portion of morbid heat by general evaporation, and the remainder by insensible perspiration; thence restoring the healthy action of the exhalants and capillaries.

Although medicines, which might excite profuse sweating, would be highly improper in this fever, still we may venture to give those possessed of a mild diaphoretic power.* Antimonials do not seem very advisable in the true typhus.

In the progress of the disease, it has been usual, when particular

* R. Succi Limon. 355. Potassæ Subcarbonat. Dj. Aq. Cinnam. 3j. Confect. Aromat. gr. xv. Syrup. Zingib. 3j. ft, Haustus 4tis horis sumendus.

NERVOUS FEVER.

ORDER I.

affections arise, such as either a difficulty of breathing, violent pains in the head, delirium, or stupor, to excite an inflammation in the neighbourhood of the part affected by the application of a blister, and not unfrequently the poor patient has been tortured with half a dozen at a time in the advanced stage of the disorder. This practice is certainly very reprehensible. The application of even a single blister to the back and head in this fever, with the view of relieving stupor and coma, is much disapproved of by many physicians, and Dr. Darwin mentions* that he has seldom seen any beneficial effect derived from it, but on the contrary a prejudicial one. The observation is perfectly just, and therefore I cannot advise the remedy.

Where stupor, coma, or delirium prevail, the pediluvium, together with frequent washings of the temples, and whole of the head (having had it properly shaved,) with cold water and vinegar, or applying linen cloths dipped in æther to these parts, may be substituted.

If a purging arises, it is to be stopped by having recourse to astringents,[†] as advised below: but in the progress of the disease, if a gentle diarrhœa takes place, and seems likely to prove critical, it should by no means be checked.

Profuse sweats are to be obviated by the person being lightly covered with bed-clothes; by keeping his hands and arms uncovered; by admitting fresh air freely into his chamber, and by giving him whatever he drinks, cool, and properly acidulated with lemon or orange juice.

Much rambling and low delirium are apt to arise in typhus from a want of sleep, and make it necessary to have recourse to opium in order to procure it. The most advisable way of using it in such

* See his Zoonomia.

Vel

 B. Misturæ Camphoræ 3x. Liquor. Ammon. Acetat. 3iij. Spirit. Æther. Nitrici 3ss.
 ft. Haustus 3tia hora capiendus.

Vel

 R. Camphoræ gr. iv. Pulv. Contrayerv. C. gr. x. — Ipecac. gr. ij. Confect. Rosæ q. s. M. ft. Bolus 6tis horis sumendus. † R. Misturæ Cretæ Živ. Extract. Lign. Camp. Zj. Tinct. Catechu Zij. Aq. Cinnam. Spirit. Pimentæ. ää Zj. Tinct. Opii M. xl. M.

ft. Mistura cujus sumat Cochl. ij-Magna 3tia quaq. hora. Vel

R. Pulv. e Cret. cum Opio gr. xij. Gum Kino gr. v. Confect. Aromat. gr. x. Syrup. Zingib. q. s. M.

ft. Bolus ter quaterve die sumendus.

CLASS I.

cases, is to combine it with some gentle diaphoretic.* By giving it in this manner early in the evening, we shall in general experience the most beneficial effects from it.

Opiates are indeed more admissible in this species of fever than in any other; and it seems now to be nearly the universal practice to give one every night during its whole continuance. The best effects have been obtained from this mode of proceeding, as I have witnessed in innumerable instances, and therefore I usually recommend it.

To support the patient's strength, it will be necessary to allow a liberal use of wine, which is preferable to all other cordials. Sago, gruel, panado, arrow-root, and the like, mixed with a due proportion of it, must be given to him as food; and wine-whey or small negus, sharpened with the juice of orange, will be most proper for ordinary drink. Wonderful, indeed, are the effects produced by wine in typhus fever, as we often see persons recover by a free use of it, under the most unpromising circumstances.

A late physician[†] of great celebrity, recommends wine and opium, in small quantities, repeated every three hours alternately, and this with a view of rousing the system from a state of torpor and debility.

In advising a free use of wine with opium, I must at the same time caution the practitioner not to run into excess, and over stimulate the patient, as this might destroy him. Wine, although a very grateful and convenient stimulus, is very liable to be abused by being given in too great a quantity. In ordinary cases a very good effect may be obtained by half a bottle in a day, and this may be regarded as a moderate quantity for an adult; but in some cases, a whole bottle may be necessary, and in some a little more; but it should always be given with an equal part of water. The best rule is to proportion the quantity to the degree of debility present, the age of the patient, and the effect produced on him by it. When we are certain of the nature of the disease, wine may be given even before any symptoms of debility, coma, or delirium come on, perhaps from the second, or third day.

Spirits have sometimes been recommended as a substitute for wine, in cases where the latter cannot be afforded, or procured: but they do not answer so well. When given, they should be administered much diluted, as in the form of punch. Cyder has been considered by some physicians, particularly Dr. Gregory of Edinburgh, as the best substitute for wine. Where wine dis-

+ Dr. Darwin.

* R. Liquor. Ammon. Acetat. 3iij Aquæ Cinnam. 3j. Tinct. Opii M. xl. Syrup. Singib. 3ij. M. ft. Haustus.

Vel R. Mistur. Camphoræ Zj. Vin. Antim. M. xx. Syrup. Papav. Somnif. Ziij. M. ft. Haustus.

agrees with the patient, these may be employed, together with aromatics.

Throughout the whole course of the disease he should be kept perfectly quiet, and none but those whose business it is to attend on him ought to go near him, except in those cases where the symptoms are very mild, and where there is little or no affection of the head. In such cases the presence of a friend may soothe the mind and help to dispel gloomy ideas. The chamber should be kept freely ventilated and cool, and his bed be lightly covered with clothes; he should be solaced and comforted with the hope of a speedy recovery, and his thoughts be diverted from that anxiety and dread of danger which invariably attend the complaint.

Many practitioners are in the habit of giving the cinchona bark in this fever, without waiting for even the most imperfect crisis; some having in view its supposed febrifuge qualities, and others, its tonic powers. In mild cases, where there prevails hardly any stupor, or other affection of the head, and where the remissions are regular, it may perhaps be of service; but in a state of convalescence it will prove highly beneficial, and may therefore be given either in substance, decoction, or infusion, as may be found to sit best on the stomach, combined with a few drops of sulphuric or muriatic acid. Where the skin and the tongue are dry, where the remissions are irregular, and where the fever abates for a day or two, and then returns with violence, I have always found it prove prejudicial. In all such cases, an infusion of cascarilla will be a better vehicle to administer the acids in, and I am of opinion that the muriatic is entitled to the preference.

Miliary eruptions sometimes appear as the crisis to this fever ; they ought therefore by no means to be checked by any kind of evacuation, nor should the patient, on the contrary, be kept too warm in order to force them out.

Where there prevails any unusual coldness in the lower extremities, the application of a couple of small blisters to the inside of the legs, or of stimulating cataplasms to the soles of the feet, will be proper.

In the last stage of typhus, when neither cinchona, wine, or brandy, cold bathing or even occasional doses of Cayenne pepper, had the effect of rousing the powers of life, or of lessening the thick crust which covered the tongue, it appears by Dr. Ferriar's report, that the most singular advantages were obtained by giving the arsenical solution. He found that it did not operate as a general stimulant, but merely as an active tonic, and therefore that neither the concomitancy of cough or dyspnœa, prohibits its use in typhus. As soon as the febrile paroxysms are stopped, he thinks it will be best to suspend the use of the arsenical solution, and to support the patient with bark and different cordials. A very severe case of typhus lately fell under my care, the patient having suffered two relapses of the fever, and her life despaired of, when I was induced to make trial of the mineral solution. Its effects ex-

CLASS T.

ceeded my expectations, for the woman's life was apparently preserved by it. It was administered in an infusion of cascarilla, with an equal quantity of camphorated mixture.

In bad cases, where startings of the tendons and hiccups arise, besides making use of the means advised, it may be necessary to have recourse to antispasmodics,* such as musk, ammonia, æther, camphor, and opium.

If this fever is likely, or threatens in its progress to degenerate into typhus gravior, we should administer the mineral acids, but more particularly the muriatic, in such doses as the patient is capable of bearing. To prevent its affecting the stomach and bowels, a few drops of tinctura opii may be added to each dose. An infusion of cinchona, cascarilla, or columbo may be employed as the vehicle, or we may give the acid in a little wine and water. See Typhus Gravior.

In an advanced stage of this disease, it sometimes happens that in addition to a profuse secretion of viscid saliva, little white ulcers or aphthæ appear in the inside of the mouth and fauces. In such cases, a gargle composed of borax, honey, and an infusion of roses, should be used three or four times a day.

When the fever goes off, and the patient has somewhat regained his strength, he may take daily exercise on horseback or in a carriage; and in order to remove the irritability and weakness which are left behind, he should enter on a course of the cinchona bark and other tonics. After a little time, the cold bath will be a proper remedy, if the season of the year is such as to admit of it. If the appetite does not readily return on the cessation of the fever, stomachic bitters[†] will be proper. See Dyspepsia.

A degree of mania, or temporary alienation of the mind, sometimes arises at the close of typhus. All that can be done in such a case is, to support the patient with a generous nutritive diet; to keep him as quiet and tranquil as possible; and to put him under a course of tonics, carefully avoiding all evacuations.

As this fever is of an infectious nature, every endeavour should be exerted for suppressing its further propagation, and for wholly

Ŗ.	Mosch. gr. x. Aq. Cinnam. Zjss. Spt. Æther. Sulphuric. M. xx.	† R. Infus. Gentian. Comp. Ziv. Tinct. Card. C.
-	Tinct. Opii M. xv. M.	Columb. āā 3ss. M.
10.	Haustus ter in die sumendus.	Capiat Cochl. ij. ampla mane, hora
R.	Ammoniæ gr. v.	meridiana, et vespere.
74.	Camphor. gr. iv.	Adde pro re nata.
	Opii gr. ss.	Acid. Sulphur. Dilut. M. xxv.
2	Confect. Aromat. q. s. M.	Vd
10.	Bolus 6ta quaq. hora sumendus.	
R.	Misturæ Moschi	Ro. Infus. Cort. Cascaril. 3x.
7%.	Camphoræ äā Ziij.	Tinct. Gentian. C.
	Spirit. Æther. Sulphuric Zij. M.	Cinnam. C. āā 3j.
ft.	Mistura de qua. capiat Cochl. ij. mag-	Acid. Sulph. Dilut. M. xv. M.
	na tertia quaque hora,	ft. Haustus ter in die sumendus.
		Add the set of the set

PUTRID FEVER.

destroying its contagion by a strict attention to cleanliness, free ventilation and fumigations, as recommended under the following head.

As circumstances may occur for rendering it necessary to remove patients labouring under typhus fever to some distance, it is important to know that this may be effected without subjecting them to any risk. Indeed considerable benefit has been derived on such occasions by conveying the sick in open carriages, or spring wagons,* for several miles, freely exposed to the air.

TYPHUS GRAVIOR OR PUTRID AND MALIGNANT FEVER.

This fever takes its name from the malignancy of its nature, and the evident symptoms of putrefaction which are to be observed, after a continuance of some days. It is to be readily distinguished from the inflammatory, by the smallness of the pulse, the sudden and great debility which ensues on its first attack, the brown, or black tongue, the dark and fetid sordes about the teeth, the livid flush of the countenance, and the acrid and more intense heat of the skin: and, in its more advanced stage, by the petechiæ, or purple spots, which come out on various parts of the body, and the fetid stools which are discharged; and it may be distinguished from typhus mitior, by the great violence of all the symptoms on its first coming on.

The most general cause which gives rise to this disease is contagion, applied either immediately from the body of a person labouring under it, or conveyed in clothes or merchandize, &c.; but possibly it may be occasioned by the effluvia arising either from animal or vegetable substances in a decayed or putrid state. A want of proper cleanliness, accumulated human exhalations, and contaminated air, may also, I think, prove causes of this fever; hence it prevails in the houses of the poor, in hospitals, jails, camps, and on board of ships, especially when such places are much crowded, and the strictest attention is not paid to a free ventilation and due cleanliness.

Those of lax fibres, and who have been weakened by any previous debilitating cause, such as poor diet, long fasting, hard labour, continued want of sleep, &c. are most liable to attacks of it. We are, therefore, to look on these as so many causes which induce that state of predisposition readily to be influenced by the operation of contagious miasms.

It has been denied by some physicians of the present time, that either the plague, yellow fever, or typhus, are contagious diseases; and it is true, indeed, that we cannot, in every case, ascertain that the complaint originated from a communication with diseased persons; nor will the actual communication always produce fever: many predisposing causes are requisite, and moreover, the human constitution is evidently less susceptible of disease at one time,

* See Outlines of the History and Cure of Fever, by J. Jackson, M. D.-Also, Remarks on the Constitution of the Medical Department of the Army, by the same.

than at another. Whoever has paid proper attention to the symptoms of typhus, may, however, be induced readily to conclude that the surrounding atmosphere, to an extent more or less great, particularly in small, close rooms, may become sufficiently impregnated with the particles continually exhaling from the diseased body, to infect other persons with a similar disease.

Some writers have supposed infants to be as liable to fevers as adults, and from the same causes, but I cannot agree with them; for I have observed that infants do not readily take fevers, although exposed for a long time to that contagion which has appeared to affect adults round them; and every physician who attends lying-in hospitals, must not only have known many infants suckled without injury, through the whole stage of bad fevers from which their mothers have recovered; but also in other instances, sucking greedily within an hour or two of their mother's death.

On the first coming on of typhus gravior, the person is seized with languor; dejection of spirits; amazing depression and loss of muscular strength; universal weariness and soreness; pains in the head, back, and extremities, and rigors; the eyes appear full, heavy, yellowish, and often a little inflamed; the temporal arteries throb violently; the tongue is dry and parched; respiration is commonly laborious, and interrupted with deep sighing; the breath is hot and offensive; the urine is crude and pale; the body is costive, and the pulse is usually quick, small, and hard, and now and then fluttering and unequal. Sometimes a great heat, load, and pain, are felt at the pit of the stomach, and a vomiting of billious matter ensues.

As the disease advances, the pulse increases in frequency (beating often from 100 to 130 in a minute :) there is vast debility; great heat and dryness in the skin; oppression at the breast, with anxiety, sighing, and moaning; the thirst is greatly increased; the tongue, mouth, lips, and teeth, are covered over with a brown or black tenacious fur; the speech is inarticulate, and scarcely intelligible; the patient mutters much, and delirium arises. The fever continuing to increase still more in violence, symptoms of putrefaction show themselves; the breath becomes highly offensive; the urine deposits a black and fetid sediment; the stools are dark, disagreeable, and pass off insensibly; hemorrhages issue from the gums, nostrils, mouth, and other parts of the body; livid spots or petechiæ appear on its surface; the pulse intermits and sinks; the extremities grow cold; hiccups ensue; and death at last closes the tragic scene.

When this fever does not terminate fatally, it generally begins, in cold climates, to diminish about the commencement of the third week, and goes off gradually towards the end of the fourth, without any very evident crisis; but in warm climates it seldom continues above a week or ten days, if so long. Our opinion as to the event, is to be formed by the degree of violence in the symptoms, particularly after the appearance of petechiæ, although, in some instances, recoveries have been effected under the most unpromising appearances. An abatement of febrile heat and thirst: the tongue becoming moist and clean; a gentle moisture diffused equally over the whole surface of the body; loose stools; turbid urine; the pulse being stronger, but less frequent, a free secretion of saliva; tumor and suppuration of the parotid, axillary, or inguinal glands; a scabby eruption about the mouth, and the delirium and stupor, abating or going off, may be regarded in a favourable light. On the contrary, great muscular debility, very laborious respiration, difficulty of deglutition, stupidity and listlessness of the eyes, perpetual writhing of the body, petechiæ of a livid colour, with dark, offensive, and involuntarily discharges by urine and stool, fetid and cadaverous sweats, hemorrhages, subsultus tendinum, and hiccups, denote the almost certain dissolution of the patient.

The appearances, usually perceived on dissection are, inflammations of the brain and viscera, but more particularly of the stomach and intestines, which are now and then found in a gangrenous state. In the muscular fibres there seems likewise a strong tendency to gangrene.

On the very first taking place of any of the symptoms of this fever we should immediately attend to them, and endeavour to prevent any bad consequences from ensuing, as they will never go off of themselves, but will continue to increase, until a disease of a most dangerous nature takes place. This being the case, we should resort to proper remedies at the first onset, and not wait until the body is enervated. The most proper remedy at first, will be an emetic of about fifteen grains of ipecacuanha with one grain of tartarized antimony, which may be worked off with an infusion of the flores anthemidis. An emetic at the commencement of the disease, is a very important article, and the clearing of the stomach is not the only good effect to be expected from this remedy. After its operation is over, the bowels may be opened with some gentle purgative.* Possibly, a few grains of hydrargyri submurias combined with jalap, or the extract of colocynth, may be preferable to any other. Should the desired effect not be produced by these medicines, an aperient clyster may be administered.† Throughout the course of the disease the patient in no case should be more than two days without a stool, for a great deal of fæces are produced in fever although little food is taken, and costiveness is apt to induce an increase of heat, and affections of the head, as delirium, &c.

* B. Mann. Optim. 3iij. Potassæ Supertartrat. 3ij. Infus. Sennæ 3ij. M.
ft. Solutio pro dos. Vel
R. Potassæ Tartrat. 3iij. Mann. Optim. 3ij. Aq. Fervent. 3iij. Cinnam. 3ss. M.
Capiat dimidium pro dos.

R. Hydrargyr. Submur. gr. v. Extract. Colocynth. C. gr. x. Fiant pilulæ iij. pro dos.

Vel

† R. Decoct. Malvæ compos. Zxij. Magnes. Sulphat. Zss.. Ol. Olivæ Zj. M. It. Enema.

These steps being pursued, and the nature of the disease clearly ascertained, I would advise the ablution of the patient with cold water, or rather a general affusion, provided the heat of the body is steadily above the temperature of health. The good effects of this mode of practice I have often experienced.

The late Dr. Currie, of Liverpool, reports, that this fever having made its appearance in a regiment quartered in that town, he had the men drawn up and examined, seventeen of whom were found with symptoms of it upon them: these he subjected to the cold affusion once, or sometimes, twice a day. In fifteen of this number, the contagion was extinguished, and in the remaining two, the fever went through its course. The healthy part of the regiment bathed in the sea daily, and by these means he effectually destroyed the contagion. He further relates, that of thirty-two who went through the disease, by its being too confirmed to be removed at the time of his first seeing them, only two died; and with these, the cold affusion was not had recourse to.

This gentleman's report, with the authorities of other practitioners of eminence, clearly prove the application of cold water by affusion on the first attack of the complaint to be, under certain restrictions, an efficacious remedy for stopping its progress, as likewise that of other low contagious fevers.

Doctor Currie found, that the most advantageous time for using the cold affusion is, when the exacerbation is at its height, or immediately after it is begun, which is generally from six to nine in the evening; but he observes it may be used with safety at any time of the day, when there is no great sense of chilliness present; when the heat of the surface is steadily above what is natural; and when there is no general or profuse perspiration.

The same remedy has likewise been successfully employed by him, myself, and many others in the more advanced stage of the fever, so as seldom to fail of procuring a safe termination. He relates the case of a soldier who was in the ninth day of the disease when he first saw him: his pulse was 100 and feeble, his heat was 104, his thirst very great, his tongue foul and black, his mind much confused, and at times he was delirious, and petech æ were dispersed over his whole body.—The mode of treatment was as follows: his strength was directed to be supported by administering a bottle of wine a day, with an equal quantity of gruel; every night he took an opiate draught, and his body was kept open by laxative clysters, and when these failed, by a few grains of calomel. A bucket-full of salt water was directed to be thrown over him immediately, which was to be repeated according to circumstances.

The effect was, that, in a few minutes after the affusion, the heat lessened to 98, the pulse moderated to 96, and his mind became more calm and collected. Two hours afterwards he had relapsed nearly into his former state, but the night was passed with greater tranquillity. The whole of this practice was continued with nearly the same result, until the twelfth day of the disease, the affusion having been performed in the evening, and occasionally at noon. The fever continued its usual period; but on the twelfth day, the heat having sunk to its natural standard, the cold affusion was thenceforth omitted, and instead of it, the body was sponged all over once or twice a day with vinegar.

In those cases where the fever had been of eleven, twelve, or thirteen days standing, and the heat of the body was inconsiderable, he thought it prudent to make the degree of cold very moderate, and in some instances he substituted tepid ablution, or sponged the body over with vinegar by itself or diluted with water.

Some communications to Dr. Currie from Mr. Marshall, surgeon of the Cheshire regiment, bear further testimony of the good effects of this remedy in typhus fever. In sixty cases out of sixty-four, in which it was employed at an early period, the disease was arrested by having recourse to it three or four times, and in the other four which were advanced in their progress, although the disease was not stopped from going through its natural course, still all the patients recovered. Mr. Marshall mentions, that from the time he began the cold affusion he used little or no wine, no opium, nor indeed scarcely any other remedy in any one case in which the cold affusion was employed; which report is of itself sufficient to establish its decided superiority over every other mode of treatment.

It is, however, in the early stages of low contagious fevers, that we can employ it with most advantage. It has indeed been used by many practitioners in some instances so late as the twelfth or even the fourteenth day with safety and success; but it can only be employed at this advanced period, in the instances in which the heat keeps up steadily above the natural standard, and the respiration continues free. In such cases it has been observed to appease agitation and restlessness, dissipate delirium, and, as it were, snatch the patient from impending dissolution. When the remedy is to be had recourse to, every arrangement should be made for the affusion before the patient is moved at all, and fatigue as well as disquiet should be avoided as much as possible. In those cases where the delicacy of the system, or the apprehensions of the patient or of the by-standers, may prevent cold affusion from being employed, we may substitute tepid affusion for the more powerful remedy, or we may recommend either ablution or aspersion.

A memorable instance of the good effects of cold affusion came under my immediate knowledge some years ago, whilst I practised in the West Indies. A professional gentleman of my acquaintance, residing in the island of Nevis, was attacked with this fever, and it proceeded with such violence, that in a few days petechiæ appeared on different parts of his body, and a hemorrhage of blood issued from his nostrils, mouth, and other places. Under these unfavourable circumstances he was freely exposed to the open air, and one or two buckets of cold water were thrown over him; he was then wiped perfectly dry, and replaced in his bed; which plan of proceeding was repeated twice and sometimes thrice a day. By means of this application, the administration of an opiate at night, and a liberal allowance of wine, his life was preserved to the great, but pleasing astonishment of all his friends.

Of late years I have been much in the habit of recommending cold affusion or ablution in most cases of typhus fever, and with very beneficial effects. The same practice has been adopted in the London house of recovery, and apparently with the most decided success. Obvious, however, as are the advantages to be derived from the remedy in question, still there are many practitioners who look on it as an innovation, and are therefore averse to it. This prejudice, I hope, will soon subside.

In the early stage of typhus, the superior efficacy of affusion over ablution is unquestionable; its operation extends beyond the mere abstraction of heat from the surface ; it acts powerfully on the nervous system. Besides its effectually removing the uneasy sensation of heat in the beginning of febrile diseases, and thus indirectly recruiting the animal powers, it induces sleep. We well know that when any disagreeable sensation is removed, sleep soon follows; and it happens so in this instance. After the fourth or fifth day of fever, the influence of both affusion and ablution is greatly diminished, and not sufficient to interrupt the morbid actions; at a still more advanced stage the heat is removed nearly in the same degree by washing the surface of the body with a wetted sponge, or cloths dipped in water, as by pouring cold water on the naked body; and the patient is relieved nearly the same by one mode of treatment, as by the other. Thus much for the comparative merits of affusion and ablution.

In the advanced stages of typhus gravior as well as of typhus mitior, where either the affusion of water of a low temperature, the immersion of the patient, or even the sprinkling his body with cold water, might in the least endanger our arresting the movements of life, we should always take the precaution of giving a glass of warm wine, or some other powerful cordial, immediately after employing the remedy.

It is no uncommon occurrence for the symptoms to run very high at the commencement of this fever, so as to give it rather an inflammatory appearance, which has induced practitioners, at times, to draw off blood, by opening a vein; but sad experience has fully evinced the impropriety of so doing. Contagion certainly weakens the force of the solids; for which reason, whenever we suspect a fever to have arisen from this cause, we should proceed with the greatest caution in drawing blood, even although the symptoms may run pretty high at the beginning, and may seem actually to demand the taking away a considerable quantity.

Instead, therefore, of bleeding, or using any other evacuation than keeping the body open with mild laxative medicines, in such cases as are purely typhus, and proceed from contagion or depressing passions, we should support the patient by allowing a liberal use of wine. It may be given in panado, gruel, or whatever he takes for food, and likewise in his drink, observing to dilute it properly, and to add some grateful acid, such as the juice of oranges. The drink should be all cold.

The mineral acids likewise are, beyond all doubt, better remedies in this and other malignant diseases, than we have been accustomed to regard them; and from having employed them, but more particularly the muriatic, for several years with very great success in typhus gravior, I can vouch for their efficacy. My usual plan of proceeding is as follows: Having relieved the stomach by a gentle emetic where nausea prevails, cleared the bowels of their feculent contents by a proper dose of hydrargyri submurias joined with a few grains of the extract colocynth. c., and subjected the patient to cold affusion when the circumstances already noticed have admitted of it, I prescribe for adults, ten or twelve drops of the muriatic acid guarded with five drops of tinctura opii, and as a vehicle I employ about an ounce and a half of an infusion of cascarilla or columbo. This draught I direct to be repeated every four hours, gradually increasing the quantity of the acid in each, to eighteen or twenty drops or more. When the fever begins to decline, or to show remissions, I substitute a decoction of cinchona instead of the infusion of columbo or cascarilla.

The effects of the muriatic acid in all febrile diseases of a malignant nature are truly great; and from using it in all such cases, my practice has been attended with the most decided success. As a confirmation of its utility, it is proper to mention that a considerable pension has been granted by the King of Prussia to Dr. Reich, professor of medicine at the university of Erling in Franconia, for making known a remedy by the use of which, all danger was removed in acute diseases of a malignant nature, and that, on a disclosure of the secret, it proved to be the acids containing oxygen, but particularly the muriatic. In cases of extreme danger, we are told by him,* that one or two drachms of the acid may be given at once.. The discovery, however, cannot be claimed by the Prussian professor, as it is well known that the late Sir William Fordyce highly recommended the muriatic acid to be given internally in diseases of a putrid or malignant nature, and likewise to be applied in form of gargle to the sloughs of the throat which often accompany such fevers.

In typhus gravior, as well as in scarlatina, the internal use of the oxygenated muriatic acid is a powerful and highly efficacious medicine.

A material circumstance to be attended to, not only at the commencement of this fever, but through its whole course, is to cover the patient lightly with bed-clothes, and to keep his apartment cool and properly ventilated, by allowing a regular and free admission of fresh air into it; and in order to render it pleasant both to himself and his attendants, it ought to be sprinkled several times a day with warm vinegar and camphorated spirits. Fumigations in the manner herein after noticed will also be advisable. Cleanliness in

* See a translation of his German work, by Dr. Parry, of Bath.

the strictest sense of the word is to be most carefully attended to: and therefore not only the bed and body linen should be changed frequently, but whenever a motion takes place, it ought immediately to be removed.

The viscid phlegm which collects about the tongue and teeth should be coagulated by some austere acid, and then it may be scraped off by a knife: or be wiped away with a bit of flannel dipped in vinegar or salt and water.

Although there is not usually any regular crisis to this fever, still nature sometimes endeavours to throw it off by a gentle moisture diffused equally over the whole surface of the body: to promote this, we may advise some gentle diaphoretic; * but we are carefully to guard against exciting profuse sweats, which would certainly prove highly prejudicial. A physician of some eminence, speaks highly of the effects of the spiritus ætheris sulphurici in this fever, when given with antimonials, as having an advantage over most cordials in not increasing the heat of the body or quickening the pulse: but, on the contrary, rendering the action of the heart more regular and slow, and, moreover, proving serviceable in promoting a diaphoresis, and lessening anxiety and tremors.

In the first stage of the disease, where there arises any violent affection of the head, or any great difficulty of breathing, it has been usual so apply a blister to the neighbourhood of the part affected; but blistering seems a doubtful remedy in typhus gravior, as well as in the mild species of the disorder. Where stupor prevails, with little or no delirium, we need not employ it; but where the delirium is violent and accompanied with great wildness of the eyes, so as to threaten a phrenitis, we may recommend it. After symptoms of putrescency have become obvious, the application of a blister would be highly improper.

When hemorrhages ensue and petechiæ have appeared on the body, we should have recourse to the most powerful antiseptics, such as vegetable and mineral acids, carbonic acid in every form, liquors in a state of fermentation, oxygen gas, oxygenated muriate of potass,† aerata waters, wine, cold affusion, and cinchona. 1

§ Dr. Carmichael Sniyth.

* B. Champhoræ gr. iv.	secundo quaque hora cum Acid Ni-
Pulv. Ipecac. gr. iij.	trici m. xxv.
Confect. Aromat. Aj. M.	Vel
ft. Bolus 6ta hora sumendus.	R. Pulv. Cinchon. 3ss3j.
+ B. Muriat. Potassæ Oxygenat. Dj. 355.	Tinct. Ejusdem zij.
Tinct. Cinnam. Comp. 3ij.	Aq. Cinnams Ziss.
Aq. Cinnam. Zjss.	Tinct. Opii M. viij.
Syrup. Cort. Aurant. 3j. M.	Acid. Muriat. M. viij xv. M.
ft. Haustus 2da vel 3tia hora capien-	Pro haustu secunda vel tertia quaque hora
dus.	sumendo.
R. Cort. Cinchonæ Crass. 35s.	Vel
Rad. Serp. Contus. Ziij.	R. Decoct. Cinchon. Ziss.
Coque in Aq. Fontan Oj. ad Oss.	Tinct. Ejusdem Ziij.
Colat. adde	Acid. Muriat. Oxygenat. M. xv
Tinct. Cinnam. 3j. M.	xx. M.
ft. Decoctum, cujus sumat uncias duas	ft. Haustus 3tiis horis capiendus.

58

We may also administer clysters of diluted vinegar,* or crystallized acid of lemons in moderate quantities, that they may remain in the rectum, and thereby be likely to be absorbed.

The exhibition of fixed air has been recommended in this fever. The Rev. Edward Cartwright, having read of the power of fixed air in preserving meat from purifying, was induced to make trial of it on a boy of fourteen years of age who had been ill several days of a putrid fever, for which bark and wine had been exhibited without any apparent advantage, and where there was but little hope of a recovery. He directed two table spoonfuls of yeast to be taken every three hours, which having been complied with, the boy found almost immediate relief, and recovered very quickly. Mr. Cartwright reports, that he gave the same remedy to above fifty patients in this fever, without losing one.

With respect to the use of yeast internally in this fever, some practitioners have looked upon it rather as a doubtful remedy, although they readily subscribe to its good effects as an external application in fetid putrid ulcers. I have made trial of it, and, as I conceive, with some advantage; nor did it in a single instance excite any commotion or disorder, either in the stomach or bowels of my patients, as some have reported to have happened with them on making use of it. As the good effects of yeast seem to depend on the fixed air which it contains, it is probable that we might substitute water impregnated with the gas to great advantage, as we should thereby avoid the disagreeable consequences attributed to it. The mode in which I administered yeast was by adding one or two table spoonfuls of it to a quart of an infusion of malt or mild porter, of which the patient took a wine-glassful very frequently.

Whatever may be the mode of action of yeast in typhus, the fact appears to be indisputable that fixed air takes off that extreme debility of the stomach so conspicuously marked in disorders of this nature; and in proportion as that subsides, the pulse rises, becomes slower and fuller, the burning heat on the skin disappears, and a truce is gained for the reception of nourishing supplies.

For the healing of ulcers in the mouth we may employ a solution of alum in water (an ounce of the former to a pint of the latter,) as a gargle, which will quickly take away the stench that arises from them, or we may substitute that which has been recommended in typhus mitior.

In typhus gravior it is of the utmost consequence to procure rest, and therefore, where there is no great delirium, we may give an opiate towards bed-time. Combining it with some diaphoretic† will

Aceti Communis Žij. M. Aqu Pro Enemate. Vel Tino	uor Ammon. Acet. 3iij. aæ Cinnam. 3j. ct. Opii M. xl. ap. Zingib. 3ij. M. stus.
---	---

prevent any deleterious effects from it, and therefore it will be best to give in this way.

A slight purging, attended with a gentle moisture on the skin, not unfrequently arises towards the close of this fever, and now and then assists in carrying it off: but where it does not seem to produce a critical effect, it ought to be stopped as quickly as possible by astringents.*

When we succeed in removing the symptoms entirely, by the means which have been pointed out, or in procuring a cessation of the fever, we are to endeavour to prevent its return by a free use of cinchona bark, the cortex cuspariæ, infusions of gentian and orange-peel, and other stomachic tonics; and in order to recruit the strength, the patient should be directed to use a nourishing diet, with wine in moderation; and he should take such gentle exercise as his state of convalescence will admit.

Having pointed out the mode of treatment to be adopted when the disease actually takes place, it seems proper likewise to mention the precaution it may be necessary to pursue, in order to prevent its contagion from being communicated to others.

When the disease arises, the sick ought to be removed to a clean and well aired room in the most remote part of the house, and as much separated from the rest of the family as possible: his bedlinen should be changed frequently; his body be kept clean; whatever comes from him, be immediately removed and emptied; and his chamber be well ventilated by allowing a free admission of fresh air into it; it may likewise be sprinkled frequently with warm vinegar, in which some of the aromatic herbs have been infused. No fire should be kept in the room. In summer the patient should be covered only with a sheet, and in winter with a single blanket above the sheet. The good effects which arise from removing patients in this fever from contaminated air are particularly remarkable among the poor; for a great many of them will recover when brought to an hospital or ward of recovery, although they take little or nothing; whilst those who remain at their own houses and have the best medicines and attendance will sink rapidly. None but the necessary attendants should have any communication with the sick, and these, to guard against contagion, should avoid sitting down on the patient's bed; and they must likewise carefully avoid inhaling the vapour arising immediately from his body. When near him, they may keep a sponge or handkerchief, moistened in camphorated spirits or vinegar, to the nose and mouth.

> R. Confect. Aromat. 3ss. Aq. Cinnam.
> — Pimentæ ää Žjss.
> — Fontan. 3ij.
> — Tinct. Kino 3ij.
> — Opii m. L. M.
> ft. Mistura cujus sumat Cochl. ij. magna 4tis horis.

In hospitals, camps, and on board of ships, where a number are unavoidably crowded together, so as to render it impossible to cut off the communication between the healthy and the diseased, these simple means will not prove sufficiently powerful for destroying the contagion, and therefore others must be adopted. In all such instances, besides well fumigating the apartments, clothes, beds, bedding, and hammocks of the sick, as hereafter advised, changing them frequently for fresh ones, paying the strictest attention to cleanliness in every respect, well ventilating every place where they are lodged by a constant and free admission of fresh air, we should oblige those in health, as well as those tainted by the contagion, to undergo daily ablution with cold water.

Nitric acid has been used by Dr. Carmichael Smyth, as a fumigation, with the greatest success in this fever. In the year 1730, the disease broke out among the Spanish prisoners confined in Winchester castle; he embraced the opportunity of giving the remedy a fair trial, and obtaining the most decisive evidence of its happy power in preventing the spreading or farther communication of the infection. He found he could use it without risk or inconvenience to respiration, and therefore thought it the most proper antidote to be applied, where persons are unavoidably obliged to be present.

The Doctor's mode of obtaining nitric acid is by decomposing nitre by means of heated sulphuric acid, which may be done as follows: Put half an ounce of this acid into a crucible, glass, china cup or saucer, and warm this over a lamp, or in heated sand, adding to it, from time to time, some nitre: these vessels he directs to be placed at 20 or 30 feet distance from each other, according to the height of the ceiling, and the virulence of the contagion. In hospitals and prisons he advises the lamps or vessels containing heated sand to be placed on the floor; but on board of ships, he recommends to hang them to the beams by waxed silk cords.

From the well known efficacy of the sulphuric acid in destroying contagion, he advises it to be employed as a fumigation for clothes and furniture, &c.; but for purifying empty prisons, hospital wards, and ships, he gives the preference to the nitric, its vapour being more volatile and penetrating, and not leaving the disagreeable smell which the sulphuric does, and thinking it at the same time equally efficacious.

Monsieur Guyton Morveau, in his Treatise on the Means of purifying infected Air, claims the merit of being the discoverer of the power of the mineral acids to destroy contagion, and endeavours to establish the superiority of the muriatic acid over all others. Upon a full investigation of the matter, it appears, however, that the power of the mineral acids to destroy contagion, was known to Sir John Pringle as early as the year 1750, and their utility for that purpose was mentioned by Dr. Johnstone in his pamphlet published in 1753, in which we are told that the vapour of muriatic acid was success-

fully employed by him in correcting the contagion of a very malignant fever, which had raged at Kidderminster two years before that period.

Dr. Smyth has also claimed the having been the first who used the mineral acid gases in the apartments of the sick, and has alleged that they never had been employed by Dr. Johnstone, but in places where no one was present, or whence the sick were removed. This opinion has been refuted by Dr. Johnstone's son, and the invention of his father most incontestibly established.* What Dr. Smyth seems therefore entitled to, is the merit of having brought the discovery into public notice, and of having applied and extended it to general use.

It seems of little consequence whether we employ the nitric acid or the muriatic in the form of gas for the purpose of destroying contagion and purifying infected air as the powers of both are extensive and certain. The muriatic is however thought to be more diffusible than the other. When we give it the preference, it may be used in the following manner: Put one pound of common salt into an earthen vessel, and pour over it from time to time a small quantity of sulphuric acid, till the whole salt is moistened. If the air is foul and peculiarly offensive, apply a gentle heat under the vessel, to extricate a larger quantity of vapour; but, in general, the simple addition of the acid to the salt will be found sufficient, unless the apartment is very large.

The most effectual, however, of all fumigations, is perhaps the following, but it requires some nicety. Take of manganese in powder two parts, the same of common salt, of sulphuric acid three parts, and of water one part. Put an ounce of the mixed manganese and salt into a basin, add of water a large tea-spoonful, then drop in half a tea-spoonful of sulphuric acid, and repeat this till you have used a tea-spoonful and a half of the acid. In this manner keep up a sensible extrication of the fumes.

On the appearance of typhus or any infectious disorder, in a jail, hospital, work-house, garrison, transport-ship, or any other place where many persons are crowded together, we should not fail to advise one of these gaseous fumigations in every room, in addition to a free ventilation and the greatest cleanliness. The same steps should be adopted in academies, boarding-schools, and even our dwelling-houses.

OF THE YELLOW FEVER, OR TYPHUS ICTERODES.

THIS disease takes its name (improperly however) from one particular symptom, but which, although pretty general, is by no means universal, nor even essential to its existence. By Sauvages, it has been denominated typhus icterodes; by Cullen, typhus cum flavidine

* See Dr. John Johnstone's reply to Dr. Smyth.

62

cutis; by the French la maladie de Siam, and fievre des Matellotes, and by the Spaniards, vomito prieto.

With respect to the origin of the yellow fever in America, there has prevailed a great difference of opinion; some supposing it to have been introduced from the West Indies; and others, that it took its rise from the exposure of putrid animal and vegetable substances on the public wharves of the city of Philadelphia; which opinion is strongly supported by Dr. Rush, as he found that the streets adjoining to these wharves were the first in which the disease made its appearance, and that in several instances it could clearly be traced from thence to other parts of the city. Let this be as it may, it is evident, from the report of Dr. Chisholme, and others, who have written on the disease, that the fever which prevailed in Philadelphia, was exactly the same with that which raged in the West India colonies.

Dr. Clarke informs us, that there appears to have been such an extensive and very peculiar deranged state of the atmosphere in the towns of the West Indies and in North America, that it is more probable the disease was produced by this general cause breaking out nearly at the same time in these different places, than that it was carried from the one to the other, either by persons or in any kind of goods or merchandise.

We are informed by Dr. Miller, of New York, that the yellow fever in America always begins in the lowest part of a populous mercantile town near the water, and continues there without much affecting the higher parts. It rages most where large quantities of new ground have been made by banking out the rivers, for the purpose of constructing wharves. The appearance and prevalence of the vellow; fever in low situations, have led to the belief, he tells us, that the disease was imported by ships from the West Indies. But a person seized with this fever in an affected part of the town, and conveyed to one that is healthy, or carried into the country, does not comunicate it, he asserts, to the neighbourhood, nor to those immediately around him. He therefore is of opinion that the yellow fever is generated by the impure air or vapour which issues from the new-made earth or ground raised on the muddy and filthy bottom of rivers, and which deteriorate the air above it, in like manner as air becomes offensive and injurious when it approaches or passes over a body of vegetable or animal matter in a state of putrefaction.

It appears that the shores of the rivers of New York and Philadelphia have undergone great and rapid alterations from their natural state within a few years, on account of the vast increase of commerce, and for the sake of making wharves; and Dr. Miller mentions, it is only in such parts where these alterations have taken place, that the yellow fever has been produced. The parts where little or no alteration has taken place on the East and North river, and which continue nearly in their natural state, do not produce the yellow fever. He adds, eighty new wharves have been made

since the war, the consequence of which has been, that great quantities of filth and corruptible matter, deposited in the muddy bottom of the river, contiguous to the shore, and which produced no ill effect while exposed to the air and washed twice every four-andtwenty hours, have been covered over several feet deep with new earth, and closely pent up so as to exclude the tide. It is in these places, and these only, that the yellow fever is produced, we are told.

Dr. Bancroft* is of opinion that the only existing cause of yellow fever is the application of marsh miasmata to the human body, and that the disease is really a marsh remittent fever. He thinks himself justified from repeated observations, in concluding that the joint influence of marsh miasmata, and of an atmosphere unusually and sufficiently heated, upon persons habituated to a cold or temperate climate, is, of itself, fully capable of causing an epidemic yellow fever, resembling that which has committed such ravages in the West Indies, the United States of America, and the South of Europe. We are told by him that the common bilious remittent of hot climates, which is universally admitted to be the effect of miasmata, differs from the yellow fever only by being less violent; that at the utmost their symptoms only vary in degree, and consequently the danger being greater in the latter than the former, for the yellow colour appears in both.

Some have imagined, that the fever, which has for some years occasioned such havoc and devastation, is totally of a different nature from the yellow fever formerly met with in the West Indies and other tropical climates; but in my opinion, it seems to be the same, and that its only difference consists in its having prevailed as an epidemic, from the subsisting vitiated state of the atmosphere, and from its having, from other concurring circumstances, acquired a degree of malignancy and virulence unknown before.

During a residence of nine years in the West Indies, from 1776 to 1785, I had frequent opportunities of meeting with the yellow fever among seamen and such new-comers as were imprudent on their first arrival; and although the disease never prevailed during that period epidemically, still I looked upon it as capable under certain circumstances of being communicated from one person to another. We ought to be aware that a fever, not contagious at its commencement, may acquire that character from confined air, filth, and accumulation; then why deny that the same may take place during the prevalence of typhus icterodes. I think it ought to be admitted that the fever which has prevailed of late years both in America, the West Indies and Spain, is a contagious or communicable disease in an impure atmosphere; but where great cleanliness is observed, and the air preserved pure and free from noxious particles, and materials, its contagion may be counteracted. The admission of this doctrine will readily account for the apparently

* See his Essay on the Disease called Yellow Fever.

64

contradictory facts which have been brought forward by the advocates of the two opposing opinions.

It is probable that marsh exhalations, and the effluvia arising from putrid vegetable and animal substances, under a concurring vitiated state of the atmosphere, were the causes which gave rise to this fever, and that afterwards it was kept up by contagion, heightened by various accidental circumstances, to a pestilential degree of violence. Very hot and sultry weather, with a long drought will greatly predispose to the prevalence of this fever as an epidemic, in all tropical climates; and it may have a similar effect in America, where the summer months are intensely warm.

Dr. Rush and a few others are of opinion, that the yellow fever is not contagious in its simple state, and that it spreads exclusively by means of exhalations from putrid matters, which are diffused in the air; and Dr. Bancroft tells us that of the many thousands, who, in the West Indies, as well as at Charleston, Norfolk, Baltimore, Philadelphia, New-York, &c. were removed beyond the reach of marsh miasmata, whilst labouring under the disease or after having imbibed the poison, though in many of these, the disorder appeared under its worst forms and proved fatal, still it has never been communicated to others. This point, however, has by no means been satisfactorily established, and some facts which have been brought forward by Mr. M'Gregor,* and others, which are inserted in the American Medical and Philosophical Register,† very clearly show that this fever may be communicated by contagion. Moreover, the reports of Sir James Fellowes, lately published, tend completely to refute the very mischievous doctrine, that the pestilential fever of America and Spain, &c. is not contagious. No doubt ought now, in my opinion, to be entertained upon this point, so interesting to mankind.

It is an important question, whether or not the yellow fever is ever developed in places at a distance from the sea. In Spain, as well as in the United States of America, the disease when prevailing epidemically, has always been observed to follow the sea coast, and the course of the great rivers.

The persons most liable to be attacked by it in the West India islands, were the Europeans who had lately arrived; and hence it was, that the troops sent out to recruit our armies, and the seamen to strengthen our fleet, fell its earliest victims. Women were observed to be less liable to its attacks than men, and children still less so than these; and the people of colour were by no means so apt to be seized with it as the whites. When the disease did appear among them, it was always much milder, owing most likely to their necessary temperance. Those of a full plethoric habit, and that were intemperate in their mode of living, were much greater sufferers by it than those of a lax fibre, and who were guilty of no irregularity. Young people born in the West Indies, and educated in Great Britain, and persons having

* See his Medical Sketches.

+ Volume II. page 22.

resided some years in England, after they had passed a great part of their lives between the tropics, were observed to be liable to an attack of this fever on their return to the West Indies.

There is evidently something peculiar to the constitution of people from a cold country, which renders them more obnoxious to fever in a warm climate than either the natives or those who have been assimilated to it by a long residence. Accordingly we find, that the same exposure to the causes, predisponent and occasional, will produce fever in a stranger, while the native or old inhabitant remains in good health; and the symptoms will be tenfold more urgent in the one than the other, supposing both are attacked. Hence, it happens, that long residents, and natives in general, are not liable to the yellow fever; but when they are attacked with the remittent of the country, the symptoms partake more or less of the malignancy of the prevailing epidemic.

The heat of the body of new-comers in the West Indies has been noticed by Dr. M'Cittrick to be between three and four degrees above that of the temperature of the natives, and to this he ascribes in part the predisposition of new-comers to the yellow fever. A disposition to take on an inflammatory action has been assigned, therefore, as the reason why Europeans, within the first few months after their arrival in the West Indies, are so obnoxious to this fever. This disposition is excited into action by a variety of causes; the chief of which are, intemperance, excessive fatigue in the sun, checked perspiration by being exposed to a current of air, or sleeping exposed to the dews, costiveness, &c. In fact, whatever proves an exciting cause of fever in any country, is equally so in the West Indies, but it is not the same species of fever that is induced.

Dr. Pinckard, late a physician to the army in the West Indies, from having observed this fever exhibited such instability, and varied so incessantly in its character, that he could not discover any one symptom to be decidedly diagnostic, has been induced to offer it as his opinion (see Vol. V. of Dr. Rush's Medical Observations of the University of Pennsylvania) that the yellow fever so called is not a distinct or specific disease, but merely an aggravated degree of the common remittent or bilious fever of hot climates, rendered irregular in form, and augmented in malignity, from appearing in subjects unaccustomed to the climate.

The yellow fever usually attacks with lassitude and weariness, chilly fits, listlessness of every thing around, faintness, giddiness, flushing of the face, redness of the eyes, pains in the eye-balls and lower part of the forehead, as likewise in the back, debility and sighing, thirst, and a tendency to coma: the urine is high-coloured, small in quantity, and turbid; the perspiration is irregular, interrupted, and greatly diminished; the saliva is viscid; the tongue is covered over with a dark fur; the bile is secreted in unusual quantities, and thrown into the stomach, from which it is again speedily ejected; and the skin is hot, dry and hard.

The disease continuing to advance, the eyes become of a deep

yellow, the face and breast are tinged with the same hue: an incessant retching and vomiting of frothy bile ensues; great costiveness prevails, and a peculiar delirium arises, which is attended with a permanent dilatation of the pupils of the eyes.

There is hardly ever an evident remission until the fever has entirely gone through its first stage, which is generally in thirty-six or forty-eight hours; when there is often such an abatement of the symptoms as to induce the patient to think himself tolerably well; but an early recurrence of the symptoms in an aggravated form, accompanied with extreme debility, soon convinces him of the contrary.

In the last stage of the disease, the greatest debility prevails, and symptoms of universal putrefaction arise; large patches of livid spots are to be observed on different parts, the tongue becomes dry, and black, the teeth are incrusted with a dark fur, the breath is highly offensive, the whole body exhibits a livid yellow in many cases, but not in all, hemorrhages break forth from the mouth, ears, and nostrils, dark and fetid stools are discharged, hiccups ensue, the pulse sinks, and death follows very quickly.

These are the usual appearances to be met with; but great irregularities have been observed by different practitioners. Dr. Chisholme mentions, that he often found patients, without any previous complaint, suddenly become giddy, lose their sight, fall down almost insensible, and remain in that state for half an hour or upwards; the body then became overspread with a cold sweat, and this was succeeded by intense heat, a quick, small, hard pulse, violent pain of the head, particularly in the forehead, great anxiety about the præcordia; the eyes were much inflamed, watery, protruded, and wildly rolling: the face was much flushed; there was great heat at the pit of the stomach, with nausea, frequent retching and vomiting, as also severe pains in the small of the back and calves of the legs.

During 12, 18, 24, or 36 hours, he found all these symptoms continue to increase, except the quickness and hardness of the pulse, which were not materially changed, and that they were then succeeded by general coldness, clammy sweats, and a greater or less degree of coma or delirium. Life, in this case, was lengthened out to sixty or ninety hours from the attack. A short interval of reason perhaps took place, the patient considered himself better, and flattered himself for the moment with the hope of recovery; but a fit, as sudden and unexpected as the first, came on, during which he rolled his eyes dreadfully, foamed at the mouth, and threw out and pulled back his extremities in violent and quick alternate succession. Dr. Chisholme observed, that, in general, the patient expired in this fit; but in a few instances he recovered from it, and continued rational for a short time, when another has ensued and carried him off.

He noticed, that, in a few instances, the patient complained of violent pains in the testicles, and on examination, he perceived them much lessened in size and retracted, with an excoriation of the scrotum: now and then he found a remarkable change in the voice, and that it became weak and shrill; in a few instances he could discover little or no yellowness of the skin.

Dr. Rush says, the disease appeared with different symptoms in different people: he observed the premonitory signs of it were, costiveness, a dull pain in the right side, defect of appetite, flatulency, perverted taste, heat in the stomach, giddiness or pain in the head, a dull, watery, brilliant yellow or red eye, dim and imperfect vision, a hoarseness, or slight sore throat, low spirits, a disposition to sweat at nights or after moderate exercise, or a sudden suppression of night sweats. More or less of these symptoms frequently continued for two or three days before the patients were confined, and in some they continued during the whole time of the prevalence of the fever in the city of Philadelphia, without producing the disease. Many went to bed in good health, and awoke in the night with a chilly fit; many rose in the morning after natural and regular sleep, and were seized at their work, or after a walk, with a sudden and unexpected attack.

He observes, that it frequently came on with a weak pulse, and often without any preternatural frequency or quickness; and that, in some instances, it was so low as not to be perceived without pressing hard on the artery; in some cases the pulse intermitted, and these intermissions occurred in several persons who were infected, but who were not confined by fever; in others there was a more than ordinary slowness of the pulse, which was now and then accompanied with a dilated pupil of the eye. Hemorrhages happened at the commencement of the disorder, chiefly of the nose and uterus; and as it advanced, the discharge of blood became more universal and then issued from the gums, ears, stomach, bowels, and urinary passage.

Many complained of a dull pain in the region of the liver, but few felt any soreness to the touch or pain at the pit of the stomach: in some, a determination of blood took place to the lungs, but the brain was chiefly affected with morbid congestion, which was indicated by the suffusion of blood in the face, redness of the eyes, dilatation of the pupils, pain in the head, hemorrhages from the nose and ears, by sickness or vomiting, and by an almost universal costive state of the bowels.

With respect to the secretions and excretions, there appeared to be a preternatural secretion of bile, which was discharged from the stomach and bowels in large quantities, and of very different qualities and colours, being in some cases yellow and in others black. The urine was sometimes plentiful and of a high colour; sometimes it was pale, and at others it was small in quantity and turbid: moreover, sweats of a yellow colour, and highly offensive to the smell, often broke out. On the first and second day, the tongue was invariably moist and white; but as the disease advanced, it became red, and put on a smooth shining appearance; towards the close. ORDER I.

a dry black streak appeared in its middle, which gradually extended to every part of it.

The effects produced on the nervous system were different, according as the fever affected the brain, the muscles, the nerves, or the mind. In a few instances, apoplexy was induced, which usually proved fatal; tremors of the limbs and twitching of the tendons were common; delirium was a frequent symptom, but many passed through the disease without the least derangement of ideas; in some cases, the pain in the head was acute and distressing, and the stomach, towards the close, was affected with burning or spasmodic pain of the most severe nature.

The senses and appetites exhibited several marks of the ravages of this fever upon the body. Deafness and dimness of sight sometimes took place. Thirst, and want of appetite, were present, as in most other fevers. The convalescence was marked by a sudden renewal of the propensity to venery.* Swellings in the inguinal and parotid glands took place in a few instances, which did not proceed to suppuration. In some cases, the skin was preternaturally warm; in others, it was cooler than in health. The yellow colour was by no means universal; when it took place, it was seldom to be observed before the third day, but more frequently about the fifth or seventh from the first attack. The eyes seldom escaped a yellow tinge. There were eruptions of various kinds on the skin, and, in the latter stage, petechiæ were common: carbuncles also took place in a few cases.

The disease ended in death in various ways. In some, it was sudden; in others, it came on gradually. The last hours of some were marked with great pain and strong convulsions; but, in many, death seemed to insinuate itself into the system with all the gentleness of natural sleep.

In every case that came under Dr. Rush's care, there were evident remissions or intermissions of the fever, or of such symptoms as were substituted for it. The disease continued for 15, 20, or 30 days in some people. He observed, that all were affected by it; but persons in the prime of life were most liable to it. Men were more subject to its attacks than women. He likewise observed, that the refugees from the West Indies universally escaped it; whereas the natives of France, who were settled in the city of Philadelphia, were much annoyed by it; and he found, that the people of colour took the disease in common with the white people, but in them it was usually much milder.

Critical days were hardly ever distinguishable in this fever, nor was the crisis often very evident. Sometimes a copious perspiration put an end to it; and at others, the return of sleep, an hemorrhage from the nose, or sudden diarrhœa, carried it off.

Dr. Fordyce is of opinion⁺ that typhus icterodes ought to be

^{*} The same is frequently noticed on recovering from the plague.

⁺ See his Fourth Dissertation on Fever.

regarded rather as an irregular semi-tertian than as a continued fever; for it often happens, that a patient becomes greatly relieved, and appears to be recovering, when all at once a fresh attack takes place and carries him off. He thinks that the dark brown colour of the skin in this fever arises rather from a greater secretion of the matter secreted by the sebaceous glands of the skin, than owing to a quantity of bile getting into the blood-vessels. In support of this opinion, he observes, that the colour is very different from that which takes place in jaundice. The evacuations from the intestines have not that clay-like appearance which is common in jaundice. The secretion from the kidneys has not that dark yellowish brown, nor that thick sediment, which have almost always been noticed in those persons in whom bile has got into the blood-vessels.

The dark brown matter which the patient throws up by vomiting, he thinks, has the appearance of the matter observed upon the tongue in very violent fevers, and that probably it is formed on the surface of the stomach, and perhaps of the duodenum, or even on the beginning of the jejunum. The force of the exertions in vomiting, often occasions a greater quantity of bile to be secreted, and so to be thrown back into the stomach, and be brought up with the dark brown matter. When this happens, it gives to the matter thrown up, he observes, the taste and appearance of bile. At other times, however, there is no appearance of bile at all, but only of this dark brown matter.

Dr. Bancroft, is of opinion,* that the black matter thrown up in this fever is merely blood which has been effused from some of the small arteries, ruptured in consequence of the suppuration of certain portions of the villous coat, and has coagulated within the cavity of the stomach, or on the surface over which it was effused, and having been afterwards detached and triturated by the violent and frequent contractions of that organ in the efforts to vomit, has had its appearance as a coagulum of blood altered, and its colour darkened by the gastric juice, or by some chemical decomposition, either spontaneous or produced by the action of the air, or other matters contained in the stomach.

Concerning the nature of the black vomit, various opinions have indeed been entertained. Some have considered it as consisting of putrid bile; some as composed of a mixture of blood and bile; some of the villous coat of the stomach dissolved in the progress of inflammation, terminating in sphacelus, and others, of bile mixed with the septic acid contained in the alimentary canal. Dr. Cathrall of Philadelphia,[†] considers all these opinions as erroneous, and offers it as his, that the black vomit is an altered secretion from the liver. We are informed by him, that the black vomit, or matter so called, appears to be of two kinds: one consisting of a number of

^{*} See his Dissertation on the Yellow Fever.

[†] See the New-York Repository of 1800, for his Memoir on the Analysis of the black Vomit, ejected in the last stage of this fever.

flaky particles, resembling the grounds of coffee: the other, of a dark coloured inspissated mucus. From various and repeated experiments, he concludes, that the black vomit, besides a considerable proportion of water tinctured with resinous and mucilaginous substances, contains a predominant acid, which is neither the carbonic, phosphoric, or sulphuric, but hints it may be the muriatic.

It appears from Dr. Cathrall's experiments, that the black vomit, when applied to the most sensible parts of the body, produced little or no effect. It likewise appears that large quantities of this fluid, may pass through the stomach and bowels of quadrupeds and other animals, without apparently disturbing digestion or affecting the health. This fact incontestibly proves the inactivity of this fluid, and renders it probable that the speedy death which ensues after this discharge in yellow fever, is not from any destructive effect of this matter on the stomach and bowels, but most likely from the degree of direct and indirect debility, which had been previously induced. Another fact which has been proved by this gentleman's experiments is, that an atmosphere highly impregnated with the odour of the black vomit recently obtained, would not produce fever, apparently under the most favourable circumstances.

The yellow fever differs from typhus in the following circumstances, viz. it usually prevails only during, or immediately after very hot seasons, in which typhus is soon extinguished, and it is in its turn completely annihilated upon the accession of cold weather, in which typhus is commonly most prevalent, particularly if accompanied with humidity of the atmosphere. It attacks most readily and violently the young and robust, over whom typhus is allowed to have the least power; it begins with much greater exertions of the living power than typhus, is attended with many symptoms of a different nature, and it frequently changes into a regular remittent, and sometimes even to an intermittent fever, which true typhus is never observed to do.

It differs from the plague, in that it prevails only in those countries, and in those seasons in which the heat is, or has recently been so great as to destroy or stop the progress of the plague; in the inter tropical climates therefore so favourable to the existence of the yellow fever, the plague is unknown. The glandular and cutaneous affections called buboes and carbuncles so constantly accompanying the plague are not met with in the yellow fever. A violent febrile paroxysm is essential to the character of yellow fever, whilst according to the best authorities, persons have been attacked by the plague without having the least febrile affection.

In forming an opinion as to the event of the yellow fever, we must have in view the nature of the symptoms, the mode of attack, and the age and habit of the patient. Youth and a plethoric state, are invariably circumstances of danger. A sudden oppression of all the functions at once; great debility; weak irregular pulse; sighing; severe vomiting of dark matter; tremors of the body when moved, with a tendency to faint on the slightest exertion; pensive sadness in the countenance; and a dilatation of the pupils of the eyes, with coma: are signs of great danger. Very few recover from that stage in which a black vomiting is the prominent symptom. Black and fetid discharges by urine and stool, the breath being highly offensive, and the appearance of petechiæ, portend almost certain death.

The symptoms that we may regard as favourable are, a settled state of the stomach, lessened head-ach, eyes lively, appearance of an eruption on the skin, (known in tropical climates, by the name of prickly heat,) free perspiration, copious and high coloured urine, bilious flux, and sound sleep. No disease, however, exhibits a greater variety of symptoms, and often less to be depended upon, than this; for sometimes it goes on with favourable appearances, then suddenly changes to the worst, and sometimes patients apparently almost in a state of convalescence, expire in a few hours.

Dissections of the bodies of those who have died of the yellow fever have shown the coats of the cosophagus corroded; the stomach and intestines loaded with a black fetid matter, or both to be often much inflated, inflamed, and sphacelated; the liver, in many cases, to be shrunk to less than half its natural size, very flaccid, and of a colour approaching to buff; and the gall-bladder to be flaccid and grevish, having but little bile contained in it. In some instances, the lungs have been found inflamed; and the bladder has been observed to be much thickened, and to contain a considerable quantity of urine. In those cases where there has been a discharge by vomiting of a black coagulated matter resembling the grounds of coffee, the gall-bladder and biliary ducts have been found distended with the like substance. Where an affection of the head has formed a prominent feature of the disorder, the integuments of the brain have been observed more or less inflamed, the vessels of the dura and pia mater to be very turgid with blood, and occasionally there has been extravasation. Sometimes the volume of the brain has been found increased, and the substance of it more firm than usual.

The same difference of opinion which arose among the professional gentlemen of Philadelphia, with regard to the origin of the disease seems likewise to have subsisted between them, as to the mode of treatment to be pursued; some recommending and adopting the antiphlogistic plan, by bleeding, purging, and a low diet; some, the stimulant plan, with a liberal use of the bark, wine, opium, and the cold affusion; and others, again, either purged moderately with calomel, or bled on the first or second day of the fever, and then resorted to a free use of bark, wine, laudanum, and aromatic tonics; and this practice they adopted on the supposition that the disease was inflammatory in its first stage, and putrid in its last. According to the report of Dr. Rush, this last mode of treatment was scarcely more successful than the tonic and stimulant one; and that which he found to succeed best was the antiphlogistic, pursued even to a degree of extreme rigour; for we are given to understand, that although in some instances he allows of one or two moderate bleedings being sufficient, still, in most cases, he was in the habit of repeating the operation much oftener, and of drawing off a considerable quantity each time, even from the poor who resorted to his house for advice.

Whether or not bleeding may be practised with advantage to the patient in America, or to what length it may be carried, I am not capable of determining, never having been on that continent; but being well acquainted with the climate of the West Indies, from a long residence there, and having often met with the disease (although not under its very malignant form,) I must concur with the objectors, who contend that bleeding cannot there be resorted to with advantage. If ever it is advisable, it can only be where the fever has made its attack on a newly arrived European of a full plethoric habit and vigorous constitution, and on the very first appearance of indisposition.

Even here it is probable that it may be more likely to do harm than good. By the communications of Dr. M'Larty, of Jamaica, inserted in the Medical and Physical Journal,* we are to understand that the principal practitioners of Kingston consider bleeding as a remedy, which in no case of the fever of new-comers is productive of advantage; but in most instances of much evil. The case of a seaman who was bled the same morning that he was taken ill, is reported by this gentleman. The patient was a remarkably stout young man, nineteen years of age, and laboured under a violent head-ach, flushings in the face, redness of the eyes, and general uneasiness. A vein was opened in the arm while sitting; but no sooner had he lost three or four ounces of blood, than surprising syncope compelled him to lie down. In this posture, when about eight ounces more were taken away, he became so extremely languid as to make it advisable to tie up the arm. He never again got up; from that moment he continued feeble, and debility advanced progressively in spite of every thing given to obviate it, till the third day, when he died. It seemed, indeed, as if the powers of life had been so exhausted by the loss of blood, as to be incapable of being again roused into action.

Dr. Clarke, in his treatise on this disease, mentions, that no native recovered when the lancet had been used; and Dr. Chisholme observes, that although the blood drawn, in the cases where this remedy was employed, appeared remarkably florid, and always threw up an inflammatory crust of greater or less thickness, and although the pains seemed to undergo a temporary mitigation, yet the consequence, at the expiration of a few hours, was always fatal, notwith-

See vol. ix. page 37.

standing the patients were remarkably robust, florid, and generally in the vigour of life.

These observations fully justify the remarks which I thought it necessary to make under the head of Typhus gravior, and which I beg leave again to repeat, viz. that the contagion certainly weakens the force of the solids; for which reason, whenever we suspect a fever to have arisen from this cause, we should proceed with the greatest caution in drawing off blood, even although the symptoms may run high at the beginning, and may seem actually to demand the taking away a considerable quantity.

Dr. Hector M'Lean, who has likewise published on this fever, is one of the few West India practitioners who approves of bleeding.— He observes, that the determinations to particular organs, which take place in the disease, and which constitute its greatest danger; the marks of inflammation, which dissections have shown in the stomach and biliary organs, evidently point out the pr priety of this evacuation. He adds, that experience confirmed its utility; for his practice was much more successful, after he had adopted bloodletting, than before. By way of caution he mentions, however, that it is only in the very early stages he thinks it advisable to have recourse to the operation, and that if it is not performed as early as the second, or at farthest the third day, he apprehends it will not be successful.

Dr. Jackson, in his Exposition of affusing cold water in the Cure of Fever, tells us, that he holds a subtraction of blood in large quantity to be a most decisive process in the more intense and concentrated forms of the endemic fever of the West Indies, and that the remedy produces a condition, susceptible of being more readily acted upon afterwards by cold affusion, and the other means we may employ. He adds, that whatever may be the precise quantity necessary to produce the effect, it must always be supposed to stand high, and seldom lower than thirty ounces; in strong athletic European soldiers, recently transported to a tropical climate, sometimes far above it.

Dr. Bancroft (who is the latest writer on the yellow fever) is of opinion that bleeding may be resorted to in certain cases not only with safety but advantage, and he quotes himself as an example; but he says that the propriety of the operation, and the quantity of blood to be taken away, must be determined by the circumstances of the patient.

To obviate the inflammatory diathesis which prevails during the first stage of the disease, and to take off the determination from the head, as well as to cleanse the primæ viæ of acrid and offending humours, we may employ gentle purging, so as to procure one or two evacuations daily during the continuance of the fever; but as the stomach is seldom in such a state as to be capable of retaining those purgatives which are in common use, besides a triple dose being generally necessary, it has been found best to administer the hy-

74

drargyri submurias, either by itself or combined with jalap or extract colocynth. c. as below.* If the first dose does not operate in due time, it is to be repeated. At the end of six hours or so, if the purgative has not yet been attended with the desired effect, it ought to be assisted by an enema, giving at the same time by the mouth about an ounce of magnesiæ sulphas dissolved in a little mint water.

In no stage of typhus icterodes can emetics be administered with safety, owing to the disposition to vomit which usually prevails, and which it is often difficult to allay. Instead of prescribing emetics, we are to endeavour by every possible means to calm and allay the irritation of the stomach.

As there appears to be a morbid determination of febrile or inflammatory action in this disease upon the intestines, we may endeavour to counteract this disposition and produce an opposite determination by suitable diaphoretics, combined with opium in small doses, assisted in urgent cases by the warm bath, warm fomentations and a blister on the belly, taking care at the same time, to promote sufficient evacuations by stool, in order to relieve the intestines as much as possible from all iritation and uneasiness which they might suffer by a retention of hardened faces and other matters.

Mercury being known to be a kind of specific in local inflammations of the liver, and there being evidently a great determination of blood to this viscus in the yellow fever, practitioners have been induced to employ it likewise with the view of exciting a degree of salivation; and where an incessant vomiting has prevented their using the submuriate of mercury in sufficient doses to effect this, they have substituted mercurial frictions. In some of the cases, where the hydrargyri submurias was administered with this view, its quantity was obliged to be increased to an almost incredible extent. Dr. Chisholme mentions a case, where 400 grains were given before the salivary glands were affected; and in the Medical Commentaries for the year 1795, Dr. Duncan, of Edinburgh, takes notice that a correspondent in Jamaica had reported an instance, where, within the space of a few days, the patient had taken 270 grains of it, and had rubbed in twenty drachms of the strongest mercurial ointment, from which the happiest effects were at last produced.

On such authorities, and from the well-known efficacy of mercury in inflammations of the liver, it may, probably, be a proper and valuable remedy in typhus icterodes. To ensure its success, it should, however, be employed at the very commencement of the disease, and be so conducted as to effect the mouth before the dangerous symptoms of the second stage of the fever make their ap-

* R. Hydrargyri Submur. gr. iv. Pulv. Jalap. gr. viij.—xvj. Syrup. Zingib. q. s. M. ft. Massa in Pilulas iij. pro dos. dividenda. *Vel* **R.** Hydrargr. Submur. gr. vi. Extract. Colocynth. C. gr x. M. Fiant pilul, iij. pearance. Dr. Currie, of Philadelphia, informs us* that in every case in which he has seen mercury employed after the distressing and dangerous symptoms of the second stage had come on, it aggravated them and increased the danger; and that when resorted to after signs of what is called putrescency have made their appearance, it has invariably accelerated the fatal event, notwithstanding the declaration of Dr. Chisholme to the contrary.

These restrictions apply, however, only to the internal use of mercury: for it may be employed externally at any period of the disease, so long as the extremities continue warm, and the absorbents preserve their power. In having recourse to mercury, we may direct half a drachm or even a drachm of the strongest ointment to be rubbed into the thighs, hams, legs, and arms, every four hours, and we may give hydrargyri submurias internally, either by itself, or combined with opium,† according to the state of the bowels. When a gentle pytalism takes place, its use ought immediately to be omitted, and only nourishment and wine be given.

That many more patients have recovered by a mercurial treatment, if early adopted, than by bleeding, or any other mode, appears from Dr. Chisholme's excellent work, as well as from the practice of the naval and military hospitals in the different West India islands, and the reports given in by various private practitioners. In typhus icterodes, possibly, there may be congestions of the liver, both from an accumulated and imperfect secretion of bile; and mercury certainly possesses very stimulating and deobstruent qualities.

We are told by Dr. Bancroft, however, that mercury administered so as to produce a salivation, appeared to him to be extremely equivocal in its operation. He is of opinion that the good effects of the mercurial treatment have been greatly exaggerated; that many persons have died of this fever, although mercury administered externally or internally had produced a copious salivary discharge, and that in many others who have recovered, the discharge did not begin, until after a solution or great mitigation, and therefore could not have been the effect of the salivation. He, however, deems the use of mercury as a purgative highly beneficial, and into this quality, he is strongly disposed to believe its reported efficacy in all fevers is to be resolved.

At the first commencement of typhus icterodes, it is not unusual for a frequent vomiting to prevail. In such cases, it may be advisable to wash out the stomach with an infusion of the flores anthemidis; but should it continue, stupes, wrung in a decoction of

* See vol. ix. page 102, of the Med. and Phys. Journal.

† R. Hydrargyri Submuriat. gr. ij.—iv. Opii gr. ss. Confec. Rosæ q. s. M. ft. Pilula 4tis horis repetenda. bruised poppy-heads, with an addition of one-third part of camphorated spirits, may be kept constantly applied to the region of the stomach, and the saline medicine may be administered (so as that the effervescence shall take place in the stomach) with an addition of about ten or twelve drops of tinctura opii to each dose. Sulphuric æther has been given, and even ardent spirits are sometimes administered with partial relief, as the heat and vascular action subside.

Warm clysters made of mucilaginous and aromatic vegetables infused in boiling water, with an addition of sixty or eighty drops of the tincture of opium, have been attended with the most immediate and sensible benefit in cases where vomiting, oppression about the præcordia, and great irritability appeared to be owing to exhaustion from too copious depletion.

In cases of great irritability of the stomach where excessive vomiting prevails, the early application of a blister immediately over the part may be attended with the best effect: but this remedy is in general applied too late, and a determination to that important organ is suffered to take place before any attempt is made to counteract it, which at last proves too powerful to be removed.

In some instances, the vomiting has been known to cease upon the application of a large poultice of mustard-flour to the stomach and feet, which occasioned a very extensive and painful inflammation of the skin.

By employing cold affusion on the first onset of typhus icterodes, we may, probably, in some instances, arrest its progress, and interrupt the morbid actions, and even in cases of some days' continuance we shall be able, by means of it, to abstract heat, induce sleep, and recruit the animal powers. In an advanced stage, it will be best to substitute aspersion, or ablution with a wet sponge. In all cases where there may be the smallest danger of arresting the movements of life by either affusion or aspersion, a glass of wine, or some other more powerful cordial, should to be taken immediately after using the remedy.

Cold water is certainly a very efficacious remedy in this fever, and when applied externally, affords very great relief to the feelings of the patient, who is frequently distressed with a sensation of burning heat, the temperature of the skin, at the same time being actually raised some degrees of Fahrenheit's thermometer above the natural standard. It is, however, only when the heat of the body is above the natural standard that cold water should be applied externally; and the period of its application and the frequency of its repitition must be determined by the feelings of the patient; for should he become chilled by it much mischief might ensue. To avoid any fatigue to the sick, which the usual mode of applying this remedy is apt to induce, a late writer * on this fever recom-

* See Dr. Brancroft's Essay on the Yellow Fever.

mends as an useful substitute, that the patient should be covered as he lies in bed, with a single sheet wetted with cold water, which by evaporation, will gradually reduce the temperature of his body to a proper standard.

Dr. M'Lean has seen the best effects to arise from cold affusion in this fever, and tells us, in order to heighten its power, that he often premised the warm bath, and while the patient was sitting in it, he dashed two or three buckets of cold water suddenly on him. In those cases where the remedy was happily applied, the general effects observed from it were, an improved recollection, greater cheerfulness of aspect, a diminution of heat and anxiety, the pulse becoming more full and equable, a tendency to sleep, and sometimes a distinct remission.

Some communications of Dr. O'Leary's, through the medium of the London Medical Journal,* further establish the good effects of the affusion of cold water in typhus icterodes. We are told by him, that he was ordered, soon after his arrival at Barbadoes, from Europe, to attend the sick of the 70th regiment at Antigua, where on his arrival he found they amounted to about an hundred. They were chiefly affected with the yellow fever, and the mortality had been very great; but on his employing cold affusion judiciously, agreeable to the rules advised by Dr. Currie (see Typhus Mitior and Gravior,) very few died afterwards. He mentions, that so sensible were the men of its efficacy being superior to any other remedy, and of the relief obtained from it, that in his absence they frequently entreated the officers, when duty led them to visit the hospital, to have it repeated on them.

In a short history of the yellow fever which prevailed at Norfolk in America, and communicated by Drs. Selden and Whitehead to Dr. Miller of New York,[†] further testimony in favour of an early use of the cold affusion is produced. From the great benefit which these physicians experienced in their two or three first trials of it, they proceeded to recommend it afterwards with confidence. They have reported, that of all those patients to whom they had an opportunity of exhibiting this remedy, on or before the second day of the attack, they had the good fortune not to lose one; but after this period, when the fever had begun to subside, without symptoms of amendment, the affusion of cold water seemed to hasten the fatal catastrophe. In no instance did they employ the remedy in question without the exhibition of calomel at the same time. No disagreeable effect was produced by combining the use of calomel with the affusion of cold water; nor did the mercury occasion a salivation in a single instance, although the discharge from the bowels was scarcely as great as when it was used alone in the cure of the disease.

In temperate and cold climates where we employ affusion, it will

* See vol. xvi. page 490.

+ See vol. x. page 266, Med. and Phys. Journal:

be sufficient to take the water fresh from the spring, pump, or the sea; but in warm climates, in order to command the full and expected effect, it will be necessary that its temperature be reduced to a low degree (as about 40 of Fahrenheit's thermometer) by exposing it to the night air previously, or by adding some salt to it.

Much benefit will probably be derived from cold water taken internally as drink, small quantities of which, frequently repeated, have been observed to moderate the excessive heat of the body, as well as the violence of general febrile action and thirst: It is likewise efficacious in disposing the skin to perspire gently, and in preventing inflammation and irritation of the stomach.

For reducing the temperature of the body to its natural and healthy standard, and for producing a refrigerant effect in this and other fevers of the typhoid type, we have been informed by Dr. Cumming* that he has derived the highest benefits from either sprinkling or sponging the bodies of the sick with ardent or rectified spirits, and that he considers these to be in every respect superior to cold water. The effect, no doubt, will be quicker from using spirit, as the evaporation will be more rapid; but it has been questioned, and very properly, whether or not the great advantages which are derived from the cold affusion or washings, are to be attributed solely to the abstraction of heat in fever.

Should proper means not have been adopted sufficiently early, or should they have failed in procuring the desired effect, and symptoms of putrefaction have made their appearance, our endeavours must be directed towards stopping the putrid disposition of the fluids, by the most powerful antiseptics. West India practitioners have of late administered the capsicum, in the form of pills, as a stimulant, and with a very good effect. Spirituous baths have likewise been employed. The cinchona bark must be given in as large doses as the stomach will bear: and if it will not retain any quantity, either in substance, decoction, or infusion, it may then be given in the form of clyster. A pint of decoction, made by boiling an ounce of the powder in a quart of water, until one half is evaporated, may be injected every three or four hours. Acid fruits may likewise be given liberally, and the ordinary drink should be wine sufficiently diluted with water, and acidulated with lemon or orange juice.

The mineral acids might likewise be serviceable in this fever, as well as in typhus gravior and scarlatina anginosa, and I much wish that a fair trial may be made of them, but more particularly the muriatic, in an early stage of the disease. The sooner it is administered, the more likely will it be to prove efficacious. Its wonderful effects in other malignant disorders I have often witnessed; and typhus icterodes being evidently of this nature, is it not reasonable to suppose that its use might prove highly serviceable in this also?

See Med. and Phys. Journal, vol. zviii. p. 197.

Throughout the whole course of the disease, but more particularly under the above circumstances, the strictest attention ought to be paid to cleanliness, by not only changing the patient's linen frequently, and immediately removing and emptying whatever comes from him, but likewise by sprinkling his chamber every now and then with warm vinegar, and allowing a perfect and free ventilation of air through it. To destroy contagion, and assist in correcting the fetor, the gaseous fumigations recommended under the head of Typhus Gravior ought to be employed.

The patient's strength is to be supported throughout the disease with preparations of barley, sago, tapioca, Indian arrow-root, &c. mixed with wine, and his thirst allayed by a liberal use of barley water, common water or any other grateful beverage.

Dr. M'Lean observes, that he always found opium to be injurious in the beginning of this fever, although restless nights and anxiety often tempted him to prescribe it in large doses. It procured no settled rest; for a time, the delirium was increased, to which stupor rather than sleep succeeded: and the next day, langour, irritability, and weakness prevailed. When remissions had commenced, and where a return was apprehended, he gave opium freely, and apparently with a good effect. It was likewise useful when convulsions took place, and to procure sleep towards the decline of the disease.

When a severe head-ach with great depression of spirits is complained of, camphor and æther may probably be administered with some advantage. In cases where violent delirium prevails, the application of a blister to the neck or shoulders may be advisable; but were there is only coma, this remedy will not be necessary.

When remissions are obtained, and the disease shows a disposition to yield, the cinchona bark, joined with sulphuric acid, may be taken with advantage, and its use should be continued during the whole stage of convalescence, which is often tedious and long, owing to the great debility that is always left behind, and from which the patient cannot readily recover, unless by a change of climate.

Quassia in a cold infusion is a valuable medicine during convalescence; and here the cold bath may also be serviceable.

The cortex cuspariæ has likewise been found an useful medicine towards the close of this fever, when debility is the chief symptom. An infusion of it* sits easy on the stomach, and is attended with the most beneficial effects in restoring the strength and appetite. Other tonics may be used at the same time : for these, see Dyspepsia.

> R. Infus. Cort. Cuspariæ Zv. <u>Tinct. Cinchon.</u> <u>Columb. ăā Zss M.</u> Capiat Cochl. magna ij. ter quaterve in die, cum Acid. Sulph. Dilut. M. xv.

80

The fever which lately committed such havoc and devastation at Gibraltar and Malaga, appears to have been no other than the typhus icterodes: and of all the calamities with which mankind are afflicted, it seems the greatest, the plague excepted. As we may justly consider its contagion as one of the most subtle and powerful vapours of the putrid kind, every possible endeavour should be exerted as soon as possible to overcome and destroy it. We are, therefore, to have recourse to the fumigations and other means, which have been noticed under the head of Typhus Gravior.

Where the disease breaks out in a garrison, the healthy should immediately be separated from the sick, and, if possible, be encamped at a considerable distance. Subjecting the former to cold ablution daily, might possibly enable them to resist the powers of contagion the better.

Mr. Jackson in his account of the empire of Morocco, states it as his opinion, that the epidemic fever which made its appearance at Cadiz, and afterwards spread all along the southern shores of Spain was really the plague, imported from the Barbary States, and suffering, after its passage to a christian country, some variation, originating from the different modes of living, and other circumstances.

Having pointed out the most approved method of treating the yellow fever, it seems advisable to offer a few hints, by an attention to which Europeans may often be enabled to withstand its attack, or, if seized, to go through it with the least danger. The plethoric and robust being the subjects most liable to this malignant disease, all such on their approach to the warm latitudes, ought to be bled in proportion to their strength; but should this have been neglected during the voyage, it may be done immediately on their arrival on shore. It will easily be understood here, that bleeding, as a preparative, will have a very different effect from what it would have in a curative intention: for in the former, it prevents morbid action and gives time for assimilation; whereas in the latter, it induces debility, and morbid associations, very dangerous to life.

After bleeding, if the patient is of a full and plethoric habit, the bowels are to be opened by some cooling purgative; and if he is naturally of a bilious habit, it may be advisable to premise a gentle emetic. Having adopted these steps, he may then begin a slight course of mercury, taking from two to four grains of hydrargyri submurias, according to his age and other circumstances, every other night, either in form of a pill, or that of a powder mixed in some thick vehicle, until the gums become somewhat affected. Should the medicine run through the bowels, a grain of opium, or a few drops of tinctura opii, may be added to each dose. When the mouth shows the mercurial action, a dose of cooling physic ought to be administered after one or two days' intermission of the medicine. In some constitutions not easily affected by mercury, it will be necessary to persevere with steadiness, until the system be thoroughly impregnated, for thereon depends the safety of the patient.

On his voyage being completed, and his landing, he must observe the greatest temperance in his diet, and carefully guard against any exposure to the sun in the middle of the day, and to the cool air of the night, until he becomes somewhat habituated to the climate. The effects of temperance as a prophylactic are strikingly demonstrated by Dr. Chisholme, who observes, that while the yellow fever raged at the island of Grenada, the utility of this was remarkably illustrated by the almost total exemption of the French inhabitants from the disease, whose mode of living, compared with that of the English, is temperate and regular in an uncommon degree.

Dr. Clarke tells us that new settlers, who could be prevailed upon to undergo a gentle course of mercury, taking a few laxative medicines, afterwards confining themselves to a moderate use of wine, and living chiefly on vegetables and fruits for the first two or three months, may rely almost to a certainty on escaping this fever. The remark is, I think, well founded, excepting that, notwithstanding all these precautions, it may arise from contagion, and in this case its virulence in all probability will be greatly diminished.

Such are the means which have been recommended for enabling Europeans to withstand an attack of the yellow fever; and by paying a strict attention to the following precautions, which I offer on my own knowledge of the subject, they possibly may be enabled to enjoy a long and uninterrupted state of good health in warm climates unassailed by any other disease whatever. Men who exshange their native for a distant climate, may be considered in a light somewhat analogous to that of plants removed into a foreign soil, where the utmost care and attention are required to inure them to their new situation, and keep them healthy.

Every European, in changing his own climate for a warm one, should, if possible, avoid arriving in his new situation during the rainy season of the year. This, with some small variation, commences in the month of August, and terminates in October. If he has it in his power to choose the place of his residence, he ought to prefer that situation which is somewhat elevated, dry, open to the air and sun, and remote from woods, stagnant waters, or marshy Most of the towns in the West Indies, as likewise the grounds. factories of the coast of Africa, with some of our settlements in the East Indies, are, for the convenience of trade, situated on low grounds, either contiguous to the sea, or on the banks of some large river. Swamps and marshes therefore exist in their neighbourhood, and when acted upon by a powerful sun, particularly after heavy rains, they send forth noxious vapours and exhalations, which prove a never-failing source of intermittent and remittent fevers, fluxes, &c. to all descriptions of inhabitants, but more particularly to Europeans lately arrived.

Persons of this description ought therefore to pass as little of their time as possible in such a situation, and, where obliged by business to resort there by day, they should retire early in the evening, to one that is elevated, and that has the advantages before described. If no such situation is to be procured without great inconvenience, sleeping on board a vessel in an open road or healthy harbour, will then be preferable to passing the night on shore. Where unfavourable circumstances do not admit of either of these advantages, and new-comers are obliged to remain constantly in an unhealthy spot, they will act prudently in adopting such means as will tend in some measure to lessen the danger to which they are exposed. The highest apartment in the house should be chosen to sleep in; if furnished with a stove, a small fire should be kept in it; and the windows that front the swampy ground, if the house is to the leeward of this, are to be kept shut, admitting the light and air by the others. About half an ounce of the compound tincture of bark may be taken every morning on an empty stomach, repeating the dose again in the evening. Smoking tobacco might also be serviceable in such a situation. A propensity to smoking is, however, too general among Europeans and natives. in tropical climates, but it ought to be considered not only as a degrading but an injurious habit, as during the process, the grog glass is in constant circulation. In particular places, where marshy or other deleterious exhalations abound, or during very moist damp weather at certain seasons of the year, it may be useful and allowable.

The diet of Europeans newly arrived in a warm climate, should consist of a greater proportion of vegetable food than of animal, avoiding such articles of the latter as are either salted, or very highly seasoned. To all such, a free use of ripe sub-acid fruits will be highly proper, as they will not only assuage thirst, but serve to correct any tendency in the fluids to putretaction. In the West Indies it is usual to take weak punch in the forenoon daily: sherbet, or an infusion of preserved tamarinds, in water, will be found however a grateful and more salutary beverage to allay thirst. The danger of drinking cold fluids of any kind when the body is much heated by exercise, and the perspiration profuse, cannot but be obvious to every person.

The unbounded hospitality of the islanders in the West Indies, frequently proves a source of much evil and danger to new-comers; for they are no sooner arrived, than they are engaged by invitation in a daily round of visiting and feasting, committing therein excesses, which, together with an unavoidable exposure to the dews of the evening, are not unfrequently productive of a severe attack of illness. To all new settlers I beg leave therefore to recommend a very moderate indulgence in the delicacies of the table; a spare and temperate use of all kinds of vinous and spirituous liquors, giving wine the preference to spirits; a proper self-command in sensual gratifications; the carefully avoiding any exposure to a

PYREXIE OR FEBRILE DISEASES.

CLASS I.

current of air, or moisture, particularly when the body is heated by exercise; their avoiding this in the heat of the day, taking it early in the morning and cool of the evening; their return early to their respective homes so as to avoid the night dews; their refraining from dancing and such other active amusements; and their cautiously obviating a costive habit, by taking from time to time some gentle cooling laxative, until they are able to establish a proper regularity in this point, by visiting the temple of Cloacina at certain hours every day, and soliciting natural evacuations.

The custom of going early to bed, and rising betimes in the morning, is conducive to health every where, but more especially so in hot countries. If gentle exercise, either on foot or horseback, be added in the morning, it will prove highly salutary; and should cold bathing be first used, the body would thereby be much invigorated, and rendered less susceptible of external impressions. Where the convenience of a proper bath is not to be procured, water properly cooled, by having been exposed all night to the air in pots, or a tub, may be thrown over the body. Minor ablutions at other periods in the day, may also have a good effect. Cold bathing is one of the most powerful means we possess for counteracting the injurious influence of a hot climate, and it connects the most grateful sensations with the most salutary effects, but it should be used in the mornings. The practice would, however, be injurious to those who labour under any visceral derangement; for such, a slight tepid bath may be substituted with advantage.

The dress of new-comers should consist of coats made of thin woolen cloth, with waistcoats and breeches of dimity or nankeen, and they should clothe in proportion to the exposure. What is worn next to the skin should be made of cotton in preference to linen, as this last, when moistened with perspiration, in consequence of any severe exercise, is very apt to convey a sense of chilliness, when the body becomes inactive again. Calico shirts will therefore be preferable to linen ones. Those who are afflicted with rheumatic pains may substitute a waistcoat of thin flannel next to the skin. New settlers should observe the greatest precaution in changing their clothes of every kind as soon as possible after getting wet, a circumstance too frequently made light of and neglected, and which often, therefore, proves the cause of an attack of some severe disease.

The rules to be observed for preserving the health of seamen in warm climates, are inserted under the head of Scurvy.

ORDER II.

PHLEGMASIE OR INFLAMMATIONS.

L HE character of this order of diseases is Synocha fever, with inflammation or topical pain; the function of an internal part being

84

at the same time injured; the blood upon venesection exhibiting a buffy surface.

Before I proceed to speak of the different inflammatory diseases to which the human frame is liable, it seems proper to make a few observations on inflammation in general, and likewise to point out the different species of it which are to be met with in practice.

In every inflammation there is an increased action of the bloodvessels, propelling forward a greater quantity of blood than usual into the part affected, by which means its sensibility and irritability are increased, its vessels distended beyond their natural tone, and the circulation of blood through them rendered more rapid.

A variety of opinions have however been entertained with respect to the nature of inflammation. Hoffman, and Dr. Cullen, supposed the proximate cause to consist in an increased action of the blood-vessels, with a spasmodic stricture of their extremities; but as the beginning veins are in a state of over-distention in an inflamed part, as well as the arteries, it is evident that no such spasmodic stricture can exist. Dr. M'Bride's hypothesis on the nature of inflammation, is, that besides the action of the blood-vessels being increased, the resistance to the course of the blood is diminished; and a third doctrine has lately been advanced, which teaches, that instead of an increase of action in the vessels of the part, as is commonly supposed, the direct contrary takes place, and that there is a deficiency of action and paralysis of the vessels affected, instead of spasm. The principal argument in favour of this hypothesis is drawn by its founder. Mr. Latta,* from the swelling of the inflamed part, which he attributes to a partial stagnation of blood; but the great heat of the part, the throbbing pain, and, in many cases, the accelerated action of the whole sanguiferous system, clearly point out an increase of action in the vessels.

When the inflammation is confined to one particular part, without producing any general affection in the system, it is called local or topical; but when it produces effects on the whole system, it is known by the name of general inflammation.

Inflammation is properly of two kinds; viz. the phlegmonous and erysipelatous. By the phlegmonous is to be understood, an inflammatory circumscribed affection of the skin and cellular membrane, with a swelling rather prominent in the centre and of a bright red colour, attended with pain and distention, and in which any effusion that happens to take place, is usually converted into pus. By the erysipelatous is implied an inflammatory affection confined principally to the skin, when seated outwardly, and to the mucous membrane when internally, with hardly any evident swelling, being of a mixed red colour, readily disappearing upon pressure, but quickly returning again, the redness being of no regular circumscription; but spreading unequally, with a pain like to that of burning, which gives rise to a number of small blisters, and ter-

[®] See his System of Surgery.

minating usually in a disquammation of the scarf-skin, and now and then in gangrene, but never in a suppuration, unless combined with phlegmon.

Besides these differences in the circumstances of these two kinds of inflammation, there is another very evident one, which is, that a phlegmon, when considerable, is generally accompanied with more or less of the symptoms of general inflammation; whereas erysipelas is usually attended with symptoms of irritation when perfectly pure, from which circumstance it will be necessary to adopt a different mode of treatment in each of them.

Of the erysipelas there are two cases: one, when it is merely an affection of the skin alone with very little of the whole system, which is called erythema; the other, when it is an affection of the system, and is named erysipelas.

Persons in the prime of life, and in full health and vigour, and of a plethoric habit of body, are most liable to the attacks of phlegmonous inflammation : whereas, those advanced in years, and those of a weak, irritable, and spare habit, are most apt to be attacked with erysipelatous or erythematic inflammation.

The more moderate the different symptoms are, the better is the chance of the inflammation terminating by resolution; when it does not readily yield to proper remedies, and is unusually obstinate or deep-seated, there is reason to believe that it will terminate by suppuration. When the symptoms are very violent, especially if the inflammation is of the erythematic kind, there will be reason to fear gangrene.

Resolution is always a favourable termination; suppuration is also favourable, if the inflammation be external and the habit good, but in internal inflammations we shall find it is generally to be dreaded. Internal gangrene is always fatal. It is only when the gangrene is external that medicine can avail, and then it often fails.

PHLEGMON.

THIS species of inflammation is occasioned by the application of stimulants, such as fire or burning; by external injuries, either bruising, wounding, over-stretching, or compressing the parts; by extraneous substances which have lodged, and either by their form, bulk, or quality, produce irritation; by the application of cold; and by any thing that determines an increased impetus of blood to the part.

The chief seat of phlegmonous inflammation is the inner surface of the true skin and the cellular substance contiguous to it, from which it extends to the adjoining parts of the cellular membrane and skin; so that the surface soon assumes a florid colour, the tumour at the same time extending both in depth and circumference.

36

PHLEGMON.

It comes on with an itching, dryness, redness, and increased heat and circulation in the affected part; which symptoms are shortly succeeded by a circumscribed tumour, through which shooting and throbbing pains extend. If the inflammation runs high, and is of considerable extent, then an increased action of the heart and arteries takes place; the pulse becomes full, hard, and quick; the skin dry and hot; great thirst arises, and a feverish disposition ensues.

Phlegmonous inflammation usually terminates either by resolution, suppuration, adhesion, or gangrene. By resolution we are to understand the natural cure or going off of the inflammation by a gradual cessation of all the symptoms, the state and texture of the part remaining entire. By suppuration is implied the conversion into matter or pus of the lymph and blood which have been effused in the adjoining cellular substance, in consequence of which a cavity. termed an abscess, is formed. When effusion takes place without terminating in suppuration, the matter exuded is frequently viscid and unites the neighbouring parts together, often in twenty-four or thirty hours. In some cases this takes place from a slow degree of inflammation, such as is not noticed at the time; hence on opening bodies, adhesions between the pleura and lungs, or among the abdominal viscera, are often found. By gangrene is meant a mortification not yet actually formed, but approaching, being the intermediate state between the height of inflammation and sphacelus. Sphacelation implies the total loss of life in the part, an absolute derangement of its structure, the abolition of all its functions, and an utter incapacity of its being restored to any service in the animal economy. Many of the phenomena of gangrene seem to depend on a great violence in the action of the vessels, followed by a relaxation or loss of tone in them, this in many cases being so compleat that the action canot be restored, which occasions the part to become perfectly dead or sphacelated.

Such are the most common terminations of this species of inflammation, but in the schools a fourth has been noticed, which is in a scirrhus, implying an indolent, knotty hardness of the part, unattended by any discolouration, but accompanied with lancinating pains, the tumour after a time ulcerating and becoming cancerous. This termination of inflammation is, however, confined to glandular parts.

When the patient is seized with reiterated shiverings; when the fever and inflammatory appearance cease quickly without any perceptible reason; when a heavy, cold, and dull uneasiness is experienced in the part affected, instead of acute pain; when the most elevated portion of the tumour appears soft and white, while the rest has its redness increased; and when at the same time the surgeon can feel the fluctuation of a fluid, we may be assured that a termination in suppuration has ensued. The latter symptom, however, occurs only where the matter lies superficially; but a man endued with great nicety of touch may be able, in many cases, to

perceive the undulations of matter, even when deeply lodged. In most instances, indeed, of this nature, the quick subsidence of all the inflammatory symptoms, the repeated rigors, and the sense of weight and coldness in the part, are the only obvious appearances; but the patient being afterwards attacked with emaciation, nocturnal sweats, and other hectic signs, very clearly point out that there is a hidden collection of matter.

The symptoms which denote the termination of inflammation in incipient mortification are; first, a sudden diminution of the pain and sympathetic fever: secondly, a livid discolouration of the part, and which, from being yellowish, becomes of a green hue: thirdly, a detachment of the cuticle, under which a turbid fluid is effused: and fourthly, the swelling, tension, and hardness subsiding, while, at the same time, a crepitus is perceived on touching the part, owing to a generation of air in the cellular membrane. The term gangrene has been applied to the disease in this stage; but when the part has become black and fibrous, and destitute of natural heat, sensation, and motion, it is denominated sphacelus.

In phlegmon, our prognostic should be drawn from the symptoms which are present, as well as from the seat of the inflammation. If the inflammatory appearances cease suddenly, and blisters discharging a thin ichorous matter arise, together with the part affected losing its sensibility and becoming of a livid colour, then a gangrene will certainly ensue. On the contrary, a gradual abatement of the inflammatory symptoms by a termination, either in resolution, or a suppuration where proper pus is formed, may be regarded as prognosticating a favourable event. This remark holds good, however, only with respect to external suppurations, as internal ones are always dangerous, and not unfrequently fatal.

In the incipient state of a phlegmon, it will always be proper to attempt the cure by procuring a resolution of the tumour, if possible; and therefore an early attention should be paid to the removal of the cause which has excited it, as likewise to obviate the phlogistic diathesis, either of the whole system or of the particular part which is affected.

If the inflammation has proceeded from a lodgment of some extraneous body, such as a bullet discharged from any kind of fire-arms, or has been occasioned by a thorn or splinter of wood, it ought immediately to be removed, and, if necessary, the wound must be dilated to such a size as to admit of its being readily got at.

In cases of local inflammation, the phlogistic diathesis may be obviated by drawing a proper quantity of blood immediately from the neighbourhood of the part affected, either by scarifications with the aid of cupping-glasses, or by the application of several leeches, which will be the preferable way if they can be procured; promoting the flow of blood by cloths dipped in warm water, and renewing them as soon as they cool: but in internal inflammations, it will be advisable to draw blood from the system, by opening a vein or artery, taking care to proportion the quantity drawn off to the age and strength of the patient, as well as to the severity of the symptoms.

With a view of obviating the phlogistic diathesis, we may likewise have recourse to purgative medicines. In inflammations of any of the external parts of the body, as likewise in those of the head and chest, a frequent use of purgatives will be attended with a good effect; but in a similar affection of the bowels, active purgatives should be administered with due caution. Those of a mild nature, together with emollient laxative clysters, deserve a preference.

To assist these means, and terminate the inflammation by reso-Iution, if possible, it will be right to make use of some discutient application, as remedies of this nature are, in some mild cases, of themselves sufficient to disperse an incipient phlegmon. In cases of violent contusion or fracture, where a considerable degree of tension prevails, a poultice of rye-meal or crumbs of bread moistened with the liquor plumbi acetatis, properly diluted with water (viz. about 80 drops of the former to about a pint of the latter,) will be a very proper application, and this may be renewed twice or thrice a day, until the swelling and inflammation subside; but in a common phlegmon, or where the part is so tender and painful as not to be able to bear the weight of a poultice, we must be content to apply pieces of soft linen moistened in some sedative application.* It is to be understood, however, that these remedies are to be applied cold, whether we use poultices or wet pledgets, and that they are to be renewed as often as they become stiff, hard, or warm.

The application of cold is indeed one of the most powerful means which we possess for abstracting heat and subduing inflammation, and it has been carried so far in some instances, that pounded ice and snow have been employed for the purpose. When these are not to be obtained, we may substitute as a refrigerant, pieces of soft linen moistened in a solution of the nitrate of potass and muriated ammonia in water, or even in simple cold water; but they are to be renewed frequently.

In some cases of phlegmonous inflammation particularly that which attends compound fractures, swelled testicle, &c. the pain is often so violent as to deprive the patient of his natural rest. When this happens, we may give opiates both with advantage and safety, provided sufficient evacuations have been premised, and that we afterwards obviate the costiveness produced by them by gentle aperients. The dose, however, should be considerable; otherwise

12

* B. Liquor. Ammon. Acetatis Aquæ Distillat. Spirit. Rectific. ää Zij. M. R. Ammon. Muriat 3j. Acid. Acetic. Zjj. Spirit. Camphoræ Zj. Liquor. Plumbi Acetat. M. xx. M. ft. Lotio. opium, instead of proving serviceable, will have a contrary effect. About fifty or sixty drops of tinctura opii may be given to an adult, an hour or two before bed-time, and in a like proportion to those of a younger age. Children at the breast may take a small quantity of the syrup. papaveris, instead of the tinct. opii.

When the inflammatory symptoms run so high as to affect the system, it is not unusual for a febrile disposition to prevail. In such cases we may order some febrifuge medicine to be taken every three or four hours, combined with the nitrate of potass.*

If, notwithstanding these means, the tumour should show an evident tendency to suppurate, we are then to accelerate its progress by the application of warm emollient cataplasms, which ought to be renewed three or four times a day. If linseed can be procured, a poultice made of this, slightly bruised and boiled up with milk and water, will be preferable, on account of its emollient quality; but when it is not to be obtained, the white bread poultice, with a small addition of oil, may be used; previous, however, to the application of the poultice, the part affected should be well fomented with flannels wrung out of a warm decoction or infusion of emollient herbs.[†]

In inflammatory tumours which are slow in suppurating, stimulating poultices composed of onion, garlic, galbanum, or ceratum resinæ mixed with the white of an egg, and the common poultice, may possibly forward the suppuration. Warm plasters of galbanum or pix arida applied to slow suppurating tumours, sometimes prove useful, and they have this advantage over poultices, that they do not prevent people from doing their ordinary business.

When the suppuration is completed, and the tumour is become very soft to the touch, and is near the surface, it is to be opened, either with a lancet or a trocar, in the part which is most dependent, taking care to press the matter perfectly out; after which the wound is to be dressed with dry lint, and a pledget spread with the ceratum resinæ to be laid over all. If the wound does not heal readily, the cinchona with other tonics should be used, till the patient is restored to health. To support the vis vitæ, a full diet with a moderate allowance of wine will be requisite.

* R. Potassæ Nitrat. 3ss.—3j. Aq. Fervent. 3viij. Antimon. Tartarizat. gr. ij. Syr. Violæ 3ij. M. Mistura cujus sumat Cochl. magna ij. pro dos. Vel

B. Haust. Salin. Zjss.
Potassæ Nitrat. gr. x.--xv.
Vini Antimon. M. xij.
Syrup. Simpl. Zj. M.
ft. Haustus 3tia quaque hora sumendus.

† R. Flor. Anthemidis

Fol. Althææ ää 3j.

Papav. Somnif. Exsiccat. 3ss.

Aq. Ferventis. Oiv. M.

ft. Fomentum.

In very large abscesses, particularly in that of the psoas muscle, it has been found a judicious practice to evacuate the matter by means of a seton, or by a flat trocar in a canula, which is to be insinuated between the skin and cellular membrane for some space, and then to be plunged in a slanting direction down into the abscess, leaving the canula, and withdrawing the trocar. The orifice in the skin and deep-seated parts by this mean will not be in a direct line, and the severe constitutional symptoms which are apt to arise from the exposure of an extensive cavity to the air, are thereby avoided. In the like cases, it will also be proper to direct the patient to take at least an ounce of cinchona bark a day, in order to promote the production of proper pus; and to support his strength under the discharge, a nutritive diet, with a moderate use of wine, should be allowed.

Good pus is of the consistence of cream, and of much the same colour; it has no smell, scarcely any taste, and six parts in seven appear to be water, but it is in general rather heavier than water. In the common heat of the atmosphere, it does not unite with this liquid, but does so when exposed to heat. It contains in it some volatile matter, the peculiar properties of which have not been fully explained: when examined by the microscope, it commonly appears to be flaky. Pus when examined chemically, has the same general properties as the blood.

The matter of an abscess is either absorbed or discharged, but more generally the latter; and in either case, if it is well conditioned, the cavity is generally filled up by an operation of nature, which is termed granulation, from the new parts appearing in the form of small red grains. When this process goes on favourably, the granulations are of a florid red colour, and proceed in a regular manner till the cavity is accurately filled, its edges (if the matter of the abscess has been discharged externally) being even, or nearly so, with the sound skin.

When the granulation is too languid, it is to be forwarded by the same means which promote a favourable secretion of pus. It is however sometimes too luxuriant, forming irregular masses, which project beyond the lips of the wound. In such cases it will be necessary to check the granulating process, and destroy the projecting parts by escharotics; but for more particular information on this head, I must refer to the works on surgery.

Should phlegmonous inflammation threaten to terminate in gangrene, or already have shown symptoms denoting such a termination, we are then to stop the progress of the mischief, and promote the speedy separation of the dead parts from the living. To effect this, it was formerly customary to make slight scarifications, and afterwards to apply warm antiseptic fomentations, and poultices; but modern practitioners, particularly Mr. Bell, and the late Mr. John Hunter, have highly disapproved of this mode of proceeding, and recommend a reliance to be placed on a liberal use of the bark of cinchona, together with a nutritive diet, and such a quantity of wine as will be sufficient to keep up the pulse, and induce the necessary slight degree of inflammation. To give energy to the system, to restore vitality to the affected parts, and to lessen the morbid irritability in them, are the objects which we should keep in view in all cases of gangrene.

In cases of gangrene arising from external injury, and exposing the life of the patient to danger, Monsr. Larry* strongly advises that amputation should be performed, without waiting the appearance of the line of separation between the living and dead parts.

Where gangrene arises from debility, opium frequently proves useful: and as it by no means counteracts the effects of the cinchona bark, it may be given along with it: indeed opium will prove generally beneficial, and particularly in that variety of the complaint in which no previous inflammation existed, but which is accompanied by violent pain.

The efficacy of the bark of cinchona is in every instance indeed much increased by its junction with opium in these affections, and therefore they cannot be too early employed in the curative plan of treatment conjoined together.

In cases of gangrene, accompanied with convulsive spasms, or arising from any local injury, such as a fracture, &c. producing irritation, a combination of musk with ammonia has been found by Mr. White of Manchester, and other practitioners on his recommendations, to have been attended with a happy effect in abating subsultus tendinum, stopping the progress of mortification, and occasioning the dead parts to separate from the living. A bolus consisting of ten grains of musk, and the same quantity of ammonia, repeated every three hours, is what is advised on such occasions.

Musk combined with the volatile salt of amber, might probably prove a still more powerful remedy for checking the progress of gangrene arising from any local injury producing irritation.

By modern practitioners we are instructed to keep the parts cool, and that all applications to them ought to be cold, instead of warm, as was formerly practised. As an application to parts in a gangrenous state, there can be none better than a poultice made by stirring into an infusion of malt, (such as may be readily obtained from the ale or porter brewers) as much oat-meal as is required to make it of a proper thickness, and afterwards adding about a spoonful of yeast.[†] In applying it, due care must be taken not to bind it on too closely, as the fermentation, a short time after its application, will be considerable, and its bulk of course, so increased, as to put the cloths and bandages which confine it, very much on the stretch.

The cataplasma carbonis (which is prepared by mixing two ounces of wood charcoal, reduced to a very fine powder, with half

† This is the Cataplasma Effervescens of the Pharmacopæia Chirurgica.

CLASS I.

^{*} See his Memoirs de Chirurgie Militaire.

PHLEGMON.

a pound of the common farinaceous poultice) is another application which has lately been much used in gangrenous cases, as well as in sweetening fetid ulcers, and disposing them to granulate favourably.

By some communications through the medium of the Medical and Physical Journal,* we are given to understand that the progress of mortification has been checked, and the offensive stench issuing from the wound entirely removed in a very short space of time, by sprinkling the diseased parts thickly over with the nitrate of potass, pulverized very fine. In the instances alluded to, the dressing was renewed twice or thrice a day.

When the diseased parts separate and slough off, dry lint is to be laid on the wound with a pledget, spread with some digestive ointment, applied over all.

In the second volume of the Transactions of a Society for the Improvemant of medical and chirurgical Knowledge, is inserted a paper from Dr. Harness, at that time a Physician to the Fleet, on the good effects of the application of the gastric fluid of graminivorous animals to parts in a gangrenous state. By this gentleman we are informed, that he found its application to succeed in more than a hundred cases of sphacelus in entirely removing the sloughs, and occasioning healthy granulations.

As a gentle stimulus to parts in a state of gangrene, where any is thought proper, and in preference to warm gums, balsams, or rectified spirit, Mr. B. Bell advisest the use of a weak solution of + ammonia muriata in vinegar and water. We are informed by him that a drachm of the salt, to two ounces of vinegar, and six of water, form a mixture of a proper strength for every purpose of this kind; but the degree of stimulus can be easily either increased or diminished, by using a larger or smaller proportion of the salt.

In similar affections of the toes and feet, Mr. Pott very much disapproves of all stimulating applications, and in their stead recommends soothing and emollient ones, 1 and this with a view to avoid exciting pain. A case which some time ago came under my inspection has, in my opinion, decidedly established the superiority of the latter mode of treatment over the former. On meeting, in consultation, the professional gentlemen who had the management of it, I strongly urged the necessity of soothing and emollient applications (the good effects of which I had before witnessed on other similar occasions;) and these were adopted for a time with the greatest relief to the sufferings of the patient, as likewise arresting the progress of the mortification. Not happening to call again for three or four days, this prudential mode of proceeding was discontinued by the chief surgeon, and a stimulant one was substituted, to

• See vol. xi. p. 206.

- + See his System of Surgery, vol. i. p. 112. See his Chirurgical Works, p. 799 and 800.

× Theerps Lotation

which plan, as a disciple of the old school, he was strongly bigoted.

The consequences were, that the pains, which had before been much alleviated, became highly aggravated, and the mortification, which had been arrested in its progress, spread so considerably as to threaten the greatest danger. Being now thoroughly convinced of this error, he was glad once more to have recourse to the soothing and emollient plan; by a strict pursuance of which; by administering opium to the amount of six or eight grains a day, so as to keep up a constant effect; by allowing a liberal use of wine; and by giving the cinchona bark in substance, in the quantity of about an ounce a day, joined with camphor (which combination seems to possess strong antiseptic powers,) the patient appeared for many weeks to have a great chance of recovering. The prospect, however, proved delusive; for he soon afterwards paid the debt of nature. From his having been withdrawn from under my care during the last six weeks, I cannot speak as to the mode of treatment which was latterly pursued.

It seems almost superfluous to observe, that it was found necessary to obviate the effect of the opium on the intestines, by a frequent use of some mild laxative or emollient clyster, so as to procure one or two evacuations daily. In the early stage of the disease, the cataplasma effervescens was employed, and seemingly with a most happy effect.

In this species of mortification, Mr. Pott reports, he found the cinchona bark had little or no influence, but that opium in large doses, frequently repeated, proved an effectual remedy in many cases. To give the patient every possible chance of recovering, it will be best, I think, to administer both.

It sometimes happens, particularly in military hospitals, when the wards are much crowded, and the air contaminated to a high degree with putrid miasma, that sudden and rapid mortification is apt to attack all the wounded who are lodged in such wards, and that several individuals die, notwithstanding the application of the curative means and treatment successfully resorted to in the other species of gangrene. The term Hospital Gangrene has, therefore, been applied to this species of the disease.

By an examination of its symptoms, it would appear that this gangrene is the effect of a general state of the system, which produces a local affection on wounds or ulcers; an affection, which after having passed through different stages or periods, degenerates into mortification or gangrene, assuming all the symptoms of slow fever, and terminating very frequently by destroying the life of the patient.

In most cases there is reason to suppose the contagion is spread through the atmosphere, and that the miasma, most probably, are applied immediately to the wound or ulcer; but there are some grounds, at the same time, for believing that hospital gangrene may also be produced by the inspiration of the deleterious matter. All

1.1

244.23

who have described the disease, say, that it is communicable by the pus of ulcers which are affected with it, and particularly by whatever may be impregnated by this pus, such as lint, linen, mattresses, sheets, blankets, &c. and it has been thought by some of the German and French surgeons, as well as a few of the English ones, that the usual washing and bleaching of linen is not sufficient to annihilate the power of the contagious matter, as lint made from the old sheets of hospitals wherein this species of gangrene had existed, was found to give rise to the disease among those labouring under recent wounds or ulcers in other establishments wholly free from it.

Carbuncle is an inflammatory tumour which seldom suppurates perfectly, but discharges a thin acrid humour as is usual in erysipelatous inflammation, and exhibits symptoms of approaching sphacelus. A generous diet, with a liberal use of wine and bark, together with opiates to alleviate pain and procure rest, will be the best internal remedies in this complaint; fomentations with bruised poppy heads and a cataplasm of bark and yeast, (which ought to be renewed every four hours) are the best external applications we can employ.

The termination of inflammation in a scirrhus is (as was before observed) confined to glands. Upon a gland becoming scirrhous, we should disperse it, if possible; and if we cannot effect this, then we should endeavour to keep it stationary, and prevent its ulcerating and degenerating into a cancer. The means best calculated to answer these intentions are pointed out under the particular heads of scirrhus and cancer.

If the tumour, on a fair trial of these means, should not disperse, but, on the contrary, show an evident tendency to ulcerate, and degenerate into a cancer, then, in my opinion, the sooner it is extirpated, the better will it be for the patient, as it is more than probable that the affection is not originally connected with the system, but is merely local, and that the constitution or habit does not become tainted, until ulceration takes place.

ERYSIPELAS.

THIS disease is an inflammatory affection, accompanied usually with drowsiness, often however with delirium, when the face is affected, and with a fever of a few days' continuance.

When the inflammation is principally confined to the skin, and is unattended by any affection of the system, it is called Erythema; but when the system is affected, it is named Erysipelas.*

It sometimes happens that the inflammation extends to the cellular membrane beneath the skin, whence a real phlegmon and collection of matter become joined to the erysipelas; but this is

^{*} In Dr. Cullen's nosological arrangement of diseases, erysipelas is placed among the exanthemata, but I have thought it best not to separate it from crythema, that the two species may thereby be seen at one view.

mostly the case where there has been a previous scratch or injury of the skin.

Every part of the body is equally liable to erysipelatous inflammation, but it more frequently appears on the face, legs, and feet, than any where else when seated externally; and it occurs oftener in warm climates than phlegmonous inflammation.

Erysipelas does not often attack persons before the age of puberty; it is a disease of advanced life, met with more frequently among women than men, particularly those of a sanguine irritable habit. In many people there seems to exist a predisposition to the disease. Sometimes it returns periodically, attacking patients once or twice in the year, and in some instances much oftener, greatly exhausting the strength thereby.

It is brought on by the several causes that are apt to excite inflammation; such as injuries of all kinds, the external application of stimulant acrid matters to the skin, exposure to cold, particularly during a course of mercury, obstructed perspiration, suppressed evacuations, or other causes inducing plethora, the presence of irritating matter in the primæ viæ, &c.; and it may likewise be occasioned, perhaps by a certain matter generated within the body and thrown out on its surface. A particular state of the atmosphere seems sometimes to render it epidemical, as we often find the angina scarlatina, which is a species of internal erysipelas prevail as such.

It seems connected likewise with that peculiar state of the atmosphere which occurs in hospitals, and crowded ships of war, occasioning the slightest wound to produce erythema. By the generality of practitioners, erysipelas has not been considered as a contagious disease, but I have had cases under my care which appeared to have arisen from contagion.

In slight cases, where it attacks the extremities, it makes its appearance with a roughness, heat, pain, and redness of the skin, which becomes pale when the finger is pressed upon it, and again returns to its former colour, when it is removed. There prevails likewise a small febrile disposition, and the patient is rather hot and thirsty. If the attack is mild, these symptoms will continue only for a few days, the surface of the part affected will become yellow, the cuticle or scarf-skin will fall off in scales, and no further inconvenience will perhaps be experienced ; but if the attack has been severe, and the inflammatory symptoms have run high, then there will ensue pains in the head and back, great heat, thirst, and restlessness; the part affected will slightly swell; the pulse will become small and frequent; and about the fourth day, a number of little vesicles, containing a limpid, and in some cases a yellowish fluid, will arise. In some instances, the fluid is viscid, and instead of running out, as generally happens when the blister is broken, it adheres to, and dries upon the skin.

In unfavourable cases, these blisters sometimes degenerate into obstinate ulcers, which now and then become gangrenous. This,

ERYSIPELAS.

however, does not happen frequently! for although it is not uncommon for the surface of the skin, and the blistered places, to appear livid, or even blackish, yet this usually disappears with the other symptoms of the complaint, as I have frequently witnessed.

The period at which the vesicles show themselves is very uncertain. The same may be said of the duration of the eruption. In mild cases it often disappears gradually, or is carried off by spontaneous sweating. In some cases it continues without showing any disposition to decline for twelve or fourteen days, or longer.

The trunk of the body is sometimes attacked with erysipelatous inflammation, but less frequently so than the extremities. It is not uncommon, however, for infants to be attacked in this manner a few days after birth; and in these it makes its appearance about the genitals. The inflamed skin is hard, and apparently very painful to the touch. The belly often becomes uniformly tense, and sphacelated spots sometimes are to be observed. From dissections made by Dr. Underwood, it appears, that in this form of the disease the inflammation frequently spreads to the abdominal viscera.—See Infantile Erysipelas.

Another species of erysipelatous inflammation which most usually attacks the trunk of the body, is that vulgarly known by the name of Shingles, being a corruption of the French word ceingle, which implies a belt. Instead of appearing an uniform inflamed surface, it consists of a number of small pustules, extending round the body a little above the umbilicus, which have vesicles formed on them in a short time. Little or no danger attends this species of erysipelas.

When erysipelas attacks the face, it comes on with chilliness, succeeded by heat, restlessness, thirst, and other febrile symptoms, with a drowsiness or tendency to coma or delirium, and the pulse is very frequent and full. At the end of two or three days, a fiery redness appears on some part of the face, and this at length extends to the scalp, and then gradually down the neck, leaving a tumefaction in every part the redness has occupied. The whole face at length becomes turgid, and the eyelids are so much swelled, as to deprive the patient of sight. When the redness and swelling have continued for some time, blisters of different sizes, containing a thin colourless acrid liquor, arise on different parts of the face : the skin puts on a livid appearance in the blistered places; but in those not affected with blisters, the cuticle, towards the close of the disease, falls off in scales.

No remission of the fever takes place on the appearance of the inflammation in the face; but on the contrary, it is increased as the latter extends, and both will continue probably for the space of eight or ten days. In the course of the inflammation, the disposition to coma and delirium is sometimes so increased, as to destroy the patient between the seventh and eleventh days of the disease. When the complaint is mild, and not marked by a fatal event, the inflammation and fever generally cease gradually without any evident crisis.

If the disease arises in a gross habit of body, occupies a part possessed of great sensibility, is accompanied with much inflammation, fever and delirium, and these occur at an early period, we may suppose the patient is exposed to imminent danger. The fever assuming the typhoid form : the inflammation becoming of a purple colour ; its suddenly receding from the surface, and attacking an internal part; livid vesications ; great prostration of strength ; and a weak, rapid, irregular pulse, are to be viewed in a very unfavourable light. Erysipelas never terminates in suppuration, unless combined with a considerable degree of phlegmonous inflammation, which is however sometimes the case ; but in a gross habit, the vesications are apt to sphacelate, in which case there will also be great danger. When the febrile symptoms are mild, and unaccompanied by delirium or coma, is not combined with typhus, and the inflammation does not run high, we need not be apprehensive of danger.

Where the disease has occupied the face, and proves fatal, inflammation of the brain, and its consequences, are to be met with in dissection.

Great diversity of opinion has prevailed among the practitioners in medicine, concerning the mode of treatment to be adopted in erysipelas; some pursuing the same antiphlogistic plan advised in phlegmonous inflammation; others again, disapproving of all evacuations, and treating it as a disease dependent on irritability.

To reconcile these jarring opinions, I shall consider the complaint as sometimes combined with phlegmonous inflammation, as now and then happens, when it arises in a full plethoric habit. In such a case, if the skin is hot and dry, the pulse full, strong, hard, and frequent, and the head affected with severe pain, stupor or delirium, it will undoubtedly be proper to have recourse to bleeding, cooling purgatives, diaphoretic and refrigerant medicines, and the strict observance of an antiphlogistic regimen, as recommended in phlegmon. Topical bleeding, however, by means of leeches, which proves so useful in other varieties of inflammatton, is not admissible in erysipelas, as the orifices by which it is drawn, are very apt to become gangrenous or to degenerate into those troublesome ulcers which the disease when it terminates in effusion, sometimes produces. When we have occasion, therefore, to draw off blood, in order to counteract the inflammatory diathesis, we must do it by opening a vein; and where the head is the part diseased, the jugular will be the most proper. As to the quantity to be taken away, we are to be regulated in this, by the violence of the inflammatory symptoms, the appearance of the blood when drawn, and the strength of the patient. If the disease is perfectly pure or local, does not affect the head, is unaccompanied with symptoms of general inflammation, and has arisen in a weak irritable habit, or is accompanied with a fever of the typhoid kind, bleeding will be highly improper.

The same observation will likewise apply to the making use of strong purgatives; but although I disapprove of such medicines in the latter instance, still it will be right to keep the body open by gentle saline aperients, so as to procure one or two motions daily. Where the inflammation is of a phlegmonous nature, and the head is much affected, a liberal use of active purgatives will undoubtedly be advisable.

In those cases where the fever and inflammation run high, diaphoretic medicines will be proper, and they may be given conjoined with the nitrate of potass, as advised in phlegmon, or as directed under the head of Inflammatory Fever. As erysipelatous fevers often terminate by sweat, mild diaphoretics,* with plentiful dilution, become a necessary part of the treatment, and should never be neglected.

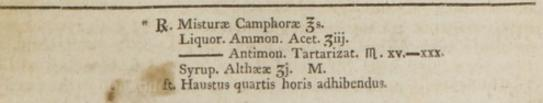
In those cases where the head and face are affected, and coma prevails, the semicupium, together with sinapisms applied to the feet, will be highly advisable. The application of a blister between the shoulders may assist in affording relief towards the close of the disease.

It has been observed, that when the disease has made some progress, vesicles of various sizes usually arise. The most proper application will be some dry mealy powder, such as starch, wheatflour, oat-meal, or chalk; but oat-meal may perhaps be preferable to the rest, on account of its not being likely to cake and become hard by the humour which weeps from the parts affected. Probably external applications that reduce the heat of the skin, might be employed with advantage.

Some prejudices have indeed long existed against the use of cold applications in erysipelas. Cooling lotions have nevertheless been employed in this disease with great advantage.[†] I have myself frequently recommended linen cloths wetted with a cooling lotion of equal parts of the liquor ammon. acetatis, or of muriated ammonia dissolved in water, with the addition of a little vinegar and comphorated spirit in erysipelatous inflammation with much benefit and relief to the feelings of the patient, when the application of farinaceous powders has seemed indeed rather to aggravate, than soothe his sufferings. No solution either of lead, copper, or alum, should be employed, as these would be injurious.

When effusion is found to have occurred in any considerable quantity, it ought to be discharged by making a small opening in the most dependent part. It has been usual to employ emollient

+ See Cooper's Dictionary of Practical Surgery, and also his first lines of the Practice of Surgery.



fomentations and poultices in this state of the complaint, in order to bring on a proper suppuration; but the effusion which sometimes happens in erysipelas, not being of a nature to be converted into pus, as in the case of a pure phlegmon, they certainly cannot prove serviceable. The ceratum plumbi compositum, or ceratum plumbi superacetatis will be the best applications.

These are the means to be employed when erysipelas happens to be combined with phlegmonous inflammation. When it arises in a weak delicate babit, assumes the typhoid character, and is accompanied with symptoms of irritation, such as depression of strength, a quick small pulse, &c.; to take off the irritability, and guard against a termination in gangrene, which sometimes ensues, we should give the bark of cinchona, mineral acids, snake-root, camphor, aromatic confection, and wine. In those cases where the disease is confined to the trunk and extremities, and where there is considerable pain and irritation, the employment of opium seems advisable; indeed I have used it on such occasions seemingly with much advantage. In erysipelas of the face, even without coma or delirium, from the tendency of this form of the disease to affect the brain, opium is to be regarded as a more doubtful remedy.

Where a tendency to mortification becomes apparent, the above medicines, with wine and other antiseptics, will be the more necessary. (See Phlegmonous Inflammation terminating in gangrene.) Ammonia joined with aromatic confection may be given internally, with some probability of advantage, in all cases of erysipelatous inflammation of the extremities, or other parts, which threaten to terminate in gangrene. When erysipelas is accompanied with a tendency to the worst kind of hemorrhagy, from being of a malignant nature, alum and the sulphuric acid are particularly indicated.

If the disease is mild, and unaccompanied with febrile symptoms, it will we sufficient to keep the patient within doors, without confining him to his bed.

In those cases where the inflammatory symptoms run high, the diet should consist of light nourishing things, such as preparations of barley, sago, tapioca, rice, Indian arrow-root, panado, and the like; and his drink should be lemonade, tamarind-beverage, or barley-water, acidulated with some vegetable acid; but in those cases where symptoms of irritation prevail, a more generous diet, such as animal broths, and a moderate use of wine, ought to be allowed.

For the treatment of the erysipelas with which infants are liable to be attacked, see the diseases peculiar to them at the end of this work.

PHRENITIS, OR INFLAMMATION OF THE BRAIN AND ITS MEMBRANES.

PHRENITIS is an inflammation of the parts contained in the cavity of the cranium, and may affect either the membranes of the brain, or the brain itself. It is called primary, or idiopathic, when it exists independent of any other disorder: and symptomatic, when it arises in consequence of some other disease, as fevers and inflammatory affections; which species is that most universally met with, the other occurring but very seldom, at least in this country. In warm climates, it appears to be sometimes produced by exposure to the intense rays of the sun, and often proves quickly fatal.

Its characteristics are vehement pyrexia, severe pain in the head, reduess of the face and eyes, intolerance of light and sound, watchfulness, and violent delirium.

The causes which give rise to idiopathic phrensy are such as directly stimulate the membranes, or substance of the brain, or increase the impetus of the blood in its vessels: hence violent fits of passion, intense study, excessive venery, severe exercise, external violence of any kind, such as blows on the head, concussion, fissure or fracture, an immoderate use of vinous and spirituous liquors, a long-continued exposure to the heat of the sun, and the suppression of accustomed evacuations, as hæmorrhois, menses, issues, milk drying up, &c. may be regarded as the remote causes. Many acute diseases, and a long want of sleep, may give rise to symptomatic phrensy.

The idiopathic is usually preceded by long-continued, and almost constant watching, or frightful dreams, acute pains at first in the neck and occiput, afterwards extending to the head, deep respiration, inability to recollect circumstances which have lately happened, suppression of urine, and irregular pulse. As the disease advances, the eyes sparkle, and are violently agitated; there is a ferocity in the contenance, with universal restlessness, deafness, great confusion of ideas, violent ravings, intolerance of light, evident pulsation in the temporal and carotid arteries, and the most furious delirium. The tongue is dry, rough, and of a yellow or black colour, the face is of a deep red, and the pulse is small, quick, and hard.

The symptomatic phrensy is constantly preceded by acute fever, or some inflammatory complaint, and is usually accompanied with inability to sleep, constant watching, delirium, picking at the bedclothes, redness and fierceness of the eyes, wild look, and deep breathing.

Phrenitis is distinguished from mania, by the quickness of the pulse, and the attendant fever and pain in the head; and from that species of delirium which occurs in low fevers, unaccompanied with inflammation, by the appearance of the countenance and eyes; for in true phrensy the face is red, the features are rather enlarged than shrunk, and the eyes protuberate, and sparkle; whereas in the delirium supervening to low fever, the face is pallid, the features are shrunk, and the eyes pearly. It is to be distinguished from synocha by the state of the pulse, as in the latter it is strong and full; whereas in the former it is small, hard, and more rapid. In phrenitis, the delirium is the primary affection; but in synocha, it is consequent upon the general fever. Phrenitis, whether idiopathic or symptomatic, may always be regarded as a dangerous and alarming complaint; it often proves fatal between the third and seventh day; and if long protracted, is apt to terminate in mania, or great prostration of strength: it often terminates in stupor and insensibility. Grinding of the teeth, white or ash-coloured faces, suppression of urine, startings of the tendons, with convulsions, cold sweats, a fluttering pulse, and coma supervening on delirium, denote a fatal termination : on the contrary, when there is a copious hemorrhage from the nose, mouth, or lungs, or even from the urinary passages or hemorrhoidal vessels; or when diarrhœa ensues: when the delirium is relieved by sleep, and the patient remembers his dreams; when the perspiration is free and general; the deafness diminished or removed; the pulse less frequent, but fuller and soft; and the febrile symptoms become milder, there are hopes of a recovery.

Dissections of persons who have died of phrenitis have shown the brain and membranes red and inflamed, the membranes considerably thickened and hardened, and in a few instances the pia mater has been found as thick as the dura mater. In some cases, abscesses in the ventricles and adhesions of the dura mater to the skull have been perceived.

On the first coming on of idiopathic phrensy, immediate recourse should be had to bleeding, proportioning the quantity that is drawn off, to the age and constitution of the patient, and the severity of the symptoms. The orifice which is made with the lancet should be large, and the patient if possible, ought to be placed in an erect posture. Opening the jugular vein, or temporal artery, will be preferable to drawing blood from the arm; and taking away a considerable quantity at once, will certainly be better than drawing off only a little at a time, and repeating the operation frequently. If the patient is perceived to be much reduced by the largeness of the evacuation, and the disease should nevertheless still continue with violence, the application of .several leeches to each temple will be more advisable than any repetition of bleeding from the system. When leeches are not to be procured, blood may be abstracted by means of a cupping-glass and scarificator.

The next proper step to be taken, will be to direct the head to be shaved, and to apply a large blister over it. Linen cloths wetted with vinegar and water, diluted æther, or iced water, may likewise be kept constantly to the temples.

With a view of obviating the inflammatory diathesis, and of diverting the humours from the head, a strong purge* may be ordered; and this ought to be repeated every second or third day, during the continuance of the complaint. Purgatives of the saline kind

R. Pulv. Jalapæ gr. xv.-Di. Hydrargyr. Submur. gr. vj. M.

ft. Pulvis catharticus.

^{*} R. Hydrargyri Submur. gr. viij.—x. Extract. Colocynth. gr. vj. M. fiant pilulæ iij. pro dos.

ORDER II.

PHRENITIS.

are good antiphlogistics, and may be prescribed instead of others. When we cannot employ purgatives, laxative clysters may be used. In all inflammatory affections of the head, a copious discharge from the intestines will be found highly beneficial, and experience has indeed ascertained that venesection itself is often less powerful. To assist in diminishing the determination of blood to the head, the patient should be kept as near the erect posture as can easily be borne.

Warm bathing of the lower extremities, and the application of rubefacients to them, for the purpose of revulsion, have been very generally employed in idiopathic phrenitis. By some physicians, and particularly by Dr. Cullen, they have, however, been regarded as ambiguous remedies; and it is probable that they will be likely to do harm if employed before the excitement has been sufficiently reduced.

From the well known power of digitalis in lessening the action of the heart and arteries, it is probable that small doses of it administered from time to time might prove beneficial.

Opiates have not been thought advisable remedies in this disease. Hyoscyamus might however be serviceable, if we, at the same time, employ copious evacuations, and a low diet.

In symptomatic phrenitis, particular attention should be paid to the primary disease which has given rise to it, and the treatment ought to be varied according to the nature and progress of the disorder which has occasioned it. If it is in its first stage, and inflammatory, copious bleeding from the system will be necessary; but if it has been of some continuance, drawing blood from the temples, by means of leeches or cupping with scarifications will be preferable.

Symptomatic phrenitis will not require our using active purgatives; on the contrary, we should keep the body open only with gentle aperients, or laxative clysters, administered from time to time, as the occasion may require. In most cases, the application of a blister to the neck, or between the shoulders, will be proper. As a medicine, the patient may take in both species of phrenitis a diaphoretic bolus* every three hours, washing it down with two or three table-spoonfuls of some febrifuge mixture.[†]

If phrenitis arises in consequence of some suppressed evacuation, or eruption, we must endeavour to restore it by the proper means, which will be understood from the nature of the former

this & improper ask asmore discharge. Dagetalis a faiting the Hice I than Opium smankoute

* R. Camphoræ gr. iv.

Pulv. Antimon. gr. ijss.

Confect. Rosæ q. s. M.

ft. Bolus,

During the whole course of the disease, the patient ought to be kept cool and as quiet and undisturbed as possible, excluding light from him, and his food should be light and nourishing, consisting of preparations of barley, sago, gruel, &c. Cold acidulated liquors should be allowed with freedom. In idiopathic phrenitis, every part of the antiphlogistic regimen will be necessary.

OPHTHALMIA, OR INFLAMMATION OF THE EYE.

OPHTHALMIA is of two kinds, viz. the idiopathic and symptomatic; the latter proceeding either from diseases of the eye, or parts in its neighbourhood, or from diseases of the system; and the former from the causes assigned below.

In ophthalmia, the inflammation is seated either in the membranes of the eye, its deep-seated parts, muscles, and the lachrymal gland, or in the sebaceous glands placed in the edges of the eye-lids; but sometimes all these parts are affected in consequence of sympathy, and indeed it rarely happens, that any of these suffer in a considerable degree without the inflammation extending further. It readily spreads along the conjunctiva, from the tarsi to the eye, or in the contrary direction. When the conjunctiva is much inflamed, the adnata soon partakes of the inflammation; and if the complaint increases, it gradually spreads to the deep-seated parts.

With some people there is a great tendency to recurrence of the disease, and in many cases it has been observed to renew its attacks, or to have regular exacerbations at a particular time of the day.

The causes producing ophthalmia are, external injuries, such as blows, contusions, and wounds on the eyes; extraneous bodies, of an irritating nature, introduced under the eyelids; exposure to bleak winds and cold; little inflammatory humours called styes, which rise on the eyelids; various acrid fumes acting as chemical stimuli, such as the smoke of pit coal, that of wood, turf, &c.; too free a use of vinous and spirituous liquors; the suppression of accustomed discharges: the long application of a strong light, or fixed attention to minute objects; and an acrimony prevailing in the mass of blood. To these causes we may, perhaps, add with some propriety the bare inspection of the eyes of a person when in an highly inflamed state; for although practical writers have not enumerated this among the causes of ophthalmia, yet I have occasionally met with cases which appeared to arise from this, as previous to inspecting the diseased eyes, the person made not the least complaint, but very soon afterwards complained of uneasiness in his own. The occurrence once happened indeed to myself, and the inflammation that ensued was very violent. Ophthalmia is sometimes symptomatic of other diseases, such as measles, smallpox, scurvy, scrofula, and syphilis.

A very obstinate and dangerous species of ophthalmia of the

20/0

OPHTHALMIA.

ORDER II.

purulent nature is now and then produced by the accidental application of gonorrhæal matter to the eye, or eyes. A distressing case of this nature, wherein the patient, a very stout man, was for ever totally deprived of sight by imprudently washing his eyes with his urine, whilst labouring under gonorrhœa, lately came under my observation.

Mons. Sonnini, in his travels through Egypt, mentions, that ophthalmia is a complaint which is endemial in that country, and that eyes perfectly sound, or which are not swelled, are rarely to to be seen. This he attributes to the excessive heat, the air being impregnated with noxious particles, and the acrid and burning dust which the winds scatter in the atmosphere. Another cause of the cecity so general at Cairo, he says, is the frequent watering of the streets and houses. Water, thrown abundantly and frequently upon a burning soil, containing a great many saline particles, produces, he observes, acrid vapours, which may be considered as one of the principle causes of blindness in Egypt.

Sir Robert Wilson mentions* that the Egyptian ophthalmia is supposed to originate in the nitrous particles emitted from the ground by the force of the sun, which are of a quality so pungent and penetrating as to injure the fine vessels of the eye. The acrid and burning dust flying continually in the atmosphere, irritates still more the already affected part; while the reflection of the soil, the heat of the air, and vivid light of the sky, tend to weaken the sight, at last occasioning excessive inflammation.

According to the best information which we have received, this species of ophthalmia arises in the first instance soon after the overflowing of the Nile, or rather on its recession, when a vast quantity of slimy mud is deposited on its banks and other places which were overflowed, and which being acted upon by a powerful sun, send forth miasma, or effluvia, that excite inflammation in the eyes of this peculiar nature. The custom in Egypt of sleeping in the open air, possibly, may increase the power of the cause.

Ophthalmia has not been considered in Great Britain as a contagious disease, although it has often been known to appear as a prevailing epidemic at different times; but it is an undoubted fact, that the Egyptian species is highly contagious. During the campaign in Egypt our troops were dreadfully afflicted with it, and many returned with a total loss of sight; whilst others, still labouring under the disease, propagated it at Malta and Gibraltar, where they first landed; and from which places it was at length brought into this country.

It seems to be established, I think, on the most indispuatable evidence, that the Egyptian ophthalmia may be propagated by contagion, and that in this way it has been introduced into our united kingdom, and has spread in the same manner as in its native soil. The influence of climate and other local circumstances, on the

^{*} See his History of the Expedition to Egypt.

general character and progress of the disease, cannot, however, be denied. In most of the instances in which this species of ophthalmia has prevailed in this country, it has appeared with mitigated symptoms, in comparison with the disorder, as it occurs in Egypt; but it has nevertheless been observed, that where the patients were exposed to the influence of a marshy soil, it equalled in the severity of its symptoms the Egyptian ophthalmia. A modern writer* assures us, that its spreading is not owing to contagion in the ordinary sense of the word (that is, to any infectious matter thrown off from the system of those labouring under the disease, and operating at a greater or less distance from its source,) but to the actual conveyance of the purulent matter from the inflamed organ to the eve of a person in health. Dr. Edmonston has also pointed out, + that the sphere of action of this contagion is very limited, and that most of the cases which came under his observation, arose from the direct application of virus from diseased to sound eyes.

It has been indeed ascertained as a fact, that many soldiers, with the hope and view of obtaining a discharge from their regiments, absolutely inoculated their eyes with the contagious matter, thereby inducing the loss of sight in one or both.

Mr. Ware is of opinion,[‡] that the disease which has appeared as a prevailing epidemic among soldiers since the return of our troops from Egypt, ought to be denominated the purulent ophthalmia instead of the Egyptian, since one of its chief symptoms, and that which distinguishes it from any other, is the profuse discharge of a purulent coloured fluid, closely resembling the pus or matter that issues from an ulcerated surface. He also thinks, that it greatly resembles, in many respects, a disorder, which he has described with minuteness in his Observations relative to the Eye (see vol. i. p. 129 and 309,) under the title of the Purulent Eye of new-born Children, and in which, no less than in that under consideration, the discharge of matter is always profuse.

The common ophthalmia usually comes on with a sensation, as if some gritty particles had insinuated themselves under the eyelids, accompanied with great heat, redness, and pricking, darting pains. As it increases, the parts swell, and the vessels of the eye become not only increased in size, and turgid, but appear more numerous than in the natural state. Great pain is excited upon the least motion of the ball of the eye; the patient cannot bear the light, and an affusion of tears from the lachrymal gland ensues, which is of so acrid a nature as to excoriate every part on which it happens to fall. When the inflammation runs high, a slight febrile dispo-

* See an Account of the Ophthalmia which has appeared in England since the Return of the British Army, by J. Vetch, M. D.

+ See Edmonston's Account of an Ophthalmia which appeared in the 2d Regiment of Argyleshire Fencibles in 1802, with Observations on Egyptian Ophthalmia.

* See his Remarks on Purulent Ophthalmy.

106

sition often attends. These appearances, after some days continuance, gradually abate, and at length entirely cease; but in some cases, a discharge of thick glutinous matter ensues, which collects in considerable quantities about the angles of the eye, particularly during sleep. Where only one eye has been affected, it is often succeeded by an inflammation of the other, particularly in a scrofulous habit.

In the Egyptian ophthalmia, the symptoms which present themselves are somewhat different from those of common opthalmia. In the early stage of the former, the conjunctiva is red, swelled, and turgid; the secretion of tears is copious, the patient complains of excessive pain, and roughness of the ball of his eye, and he cannot bear even a feeble light. The eyelids are red at their edges, and swelled, and there is often a sense of weight and scalding of the eye. Sometimes there is a soreness of the integuments of the forehead and temples, which rigors, a quick hard pulse, head-ach, and other febrile symptoms. In a very short time, ædematous swelling and tension of the eyelids, and prodigious tumefaction and turgescence of the conjunctiva, with a feeling as if the eye was to burst out of the head, succeed to the other symptoms. The least ray of light falling on the retina, gives acute pain, and excites in the patient, the feeling as if some sharp instrument was thrust into his eye.

In some cases the under eyelids are turned somewhat outwards; in others both eyelids are closed and swollen, and the skin of these parts has an efflorescent shining appearance. It is not unusual to see the eyelids open, and the conjunctiva so swelled and turgid, as to protrude from the eye in the form of two or three folds. When the tumefaction of the conjunctiva is not very great, and the eye can be brought fully into view, the cornea sometimes appears pellucid; the pupil is contracted, and the iris discoloured, or as it were full of spots.

As the inflammation proceeds, a secretion of purulent-like matter takes place from the surface of the conjunctiva and glands of the tarsi. This matter is pent up for some time within the eyelids in those cases in which the tarsi come in contact, but in others where they remain separated, it flows from the eye mixed with tears. It is so acrid as to irritate the eye exceedingly, and to excoriate the palpebræ and cheeks in passing over them. In this stage of the disease, the sufferings of the patient are excessive. He is hot and feverish, cannot remain long in one posture or situation, gets no sleep either by night or day, and describes his feelings, as if boiling water was poured into his eyes.

If a sight of the ball of the eye can now be obtained, it is found bathed with the purulent matter; the cornea is muddy in a part or the whole of its extent, or its surface is studded with small white spots. These appearances denote the commencement of a suppuration of the cornea. Sometimes the whole of the cornea is included in the suppuration, and destroyed, the iris is laid bare, the lens and vitreous humour are forced on the iris, or entirely evacuated, and even

the form of the eye does not remain. At other times only a portion of the cornea suppurates, and the sight is more or less affected afterwards, according to the point at which the suppuration has taken place, and the extent to which it has gone. If the abscess be situated before the pupil, and if it penetrate the whole depth of the cornea, the aqueous humour in escaping, will carry with it a portion of the iris through the aperture in the cornea; and the pupil will be in general totally obliterated by the protrusion of the iris and its subsequent adhesion to the sides of the ruptured cornea.

During some violent paroxysm of pain, from the excessive increased volume of the whole compages of the eye, locked within the orbit, the coats of the eye at length give way. By this circumstance, the tension in the parts is considerably diminished, the inflammation gradually subsides, and the state of the eye begins to improve, unless in the melancholy instances in which the iris continues to protrude.

Such is the most violent form of the disease, but even in slighter cases, where no rupture of the cornea takes place, on the discharge of pus ceasing, a number of granulations are sometimes perceived to arise, on an inspection of the eye, from the interior of the eyelids, and to present a shocking spectacle.

With some, the Egyptian ophthalmia lasts only nine or ten days; in others, the patients have suffered for months: and unfortunately there is no security, we are informed, against a new attack, even after a perfect recovery.

The common ophthalmia when slight, and not symptomatic of any other disease, will readily give way to proper means; but if it is very violent, or has continued for any length of time, it is apt to occasion specks, or to terminate in a dimness of sight or opacity of the crystaline lens. In some cases, the inflammation terminates in suppuration of the cornea and deep-seated parts. When it arises in a scrofulous habit, or is symptomatic of syphilis, the cure is often tedious.

In the treatment of ophthalmia, its varieties of idiopathic and symptomatic, and of acute and chronic, ought duly to be considered, and to form the basis of our practice. Our object therefore should be, to determine with precision, how far each particular case is to be referred to one or other of these kinds, and to adopt our plan accordingly.

Those who are engaged in an extensive practice, now and then meet with cases of idiopathic and acute ophthalmia, accompanied not only with a high degree of organic inflammation, but likewise with much systematic derangement, such as thirst, great heat of the body, fulness and frequency of the pulse, severe pains in the head, and violent throbbings of the temporal arteries. Such instances are, however, rare; but when they do occur, general bleeding or venesection ought not to be neglected; and we should take care to proportion the quantity we draw off to the existing circumstances.

108

OPHTHALMIA.

and quickly to repeat it, if necessary. In the very worst cases, where there may be some danger of phrenitis ensuing, the blood ought to be drawn from the jugular vein or temporal artery, in preference to taking it from the arm.

In general, however, ophthalmia is only a local affection, accompanied with little or no fever, except what is excited by the irritation or pain in the organ, and this but trifling; and therefore it will not often be necessary to resort to general bleeding : the preferable way will be to draw blood from the neighbourhood of the affected part, by applying several leeches round the eye; which process we may repeat again and again, as long as the inflammation continues. They ought not however to be applied on the upper, but on the under lid. Where leeches cannot be procured, blood must be drawn from the temples by scarifying and cupping. If the inflammation runs high, so as to endanger vision, by producing an opacity, it will be advisable to make scarifications daily with the edge of a lancet, on the turgid vessels of the adnata itself; which, if done by a steady hand, will be attended with no kind of danger, but, on the contrary, with infinite advantage. Its effects in diminishing inflammation are very great, even though no more than a few drops of blood be obtained, and the relief is frequently so considerable as to induce patients after once undergoing the operation, to request its repetition.

It is almost unnecessary to observe, that when ophthalmia has arisen from any extraneous body getting into the eye, as particles of sand, dust, lime or metal, small flies, the hairs of the eyelids, &c. the irritating cause ought immediately to be removed, and the part be defended from the light by the patient's wearing a deep shade of green silk, and sitting in a darkened room.

Having adopted topical bleeding, we may then order some active purgative to be taken; and this should be repeated every third or fourth day, as long as may be found necessary.

A few grains of hydrargyri submurias, with a sufficient quantity of jalap, or a solution of any of the neutral salts, will best answer the intention.

Where the complaint has arisen from exposure to cold, or other causes suppressing the perspiration, it is probable that the patient may receive benefit from small doses of some antimonial preparation given so as to excite a proper diaphoresis. (See Synochus.) The pediluvium may also be employed with the same intention.

It was a common practice of the late Mr. Saunders, who was esteemed a very eminent oculist, to employ emetics, particularly a solution of tartarised antimony in the early stage of every variety of acute ophthalmia, so as to produce nausea or full vomiting, and the same practice has been adopted by Sir William Adams with the greatest success, especially in that species of it which has been denominated the Egyptian.

To abate the inflammation and irritation, it is customary to have

recourse to the frequent application of some cooling and astringent wash. Such remedies applied to the eye by means of an eye-cup, or by wet pledgets, prove, beyond a doubt, highly serviceable. Any of the undermentioned* may be used. Where the pain is very acute, forty or fifty drops of the vinous tincture of opium may be added to any of the foregoing applications, or the eyes may be bathed frequently with a decoction of bruised poppy-heads. In such cases, an internal use of opium will also be advisable, and it may therefore be taken in doses of a quarter of a grain, repeated every four or six hours.

For the purpose of appeasing heat and inflammation in the eyes, some practitioners prefer warm collyriums to cold ones; and among this number, I think, is Mr. Ware. The fact is, that inflammation of the eyes sometimes yields to cold applications, and at others, it resists them. In instances of the latter nature, the application of warm fomentations may be used. The alternate use of cold and hot applications has sometimes succeeded when neither of them singly, appeared capable of putting an end to the diseased action.

In inveterate cases of ophthalmia, where inflammation prevails in a high degree, it probably might be advantageous to drop into the eye a strong infusion of digitalis, or the extract of belladonna dissolved in water. The former, I understand, is much employed by an eminent veterinary surgeon for the purpose of subduing violent inflammation in the eyes of horses, and with a very good effect.

When ophthalmia is found not to yield to bleeding both general and topical duly repeated, purging, emetics, fomentations, and the other means which have been pointed out, it will be proper to put a blisterat the back of the neck, or behind the ear on the side with the eye which is affected, supposing only one to be diseased, and to promote a proper discharge, it ought to be dressed with some stimulating ointment.[†] In those cases where the disorder appears to be constitutional, or to be kept up by any acrimonious humour in the

" R. Zinc. Sulphat. Vel Plumbi Superacet. ää gr. viij. R. Alumnis Purif. 3ss. Aq. Distallat. Zvj. M. Aq. Rosæ Zvj. M. ft. Collyrium. Vel Vel Ro. Aq. Rosæ Ziij. R. Liquor. Ammon. Acetatis Liquor. Plumbi Acetat. M. xv. M. Aquæ Rosæ singul. Zij. M. Vel Vel R. Zinc. Sulph. gr. x. R. Collyrii Ammon. Acet. Aq. Rosæ. Misturæ Camphoræ ää Zij. M. Mistur. Camphor. aa Ziij. M. + R. Cerat. Resina Zi. Unguent. Lyttæ 3iij. M. ft. Unguentum. Vel R. Cerati Sabinæ.

110

habit, issues between the scapulæ, or the insertion of a seton in the neck, will be advisable.

Errhines have been recommended in instances of habitual ophthalmia, and probably may sometimes prove good auxiliary remedies. The pulvis asari compositus may be used on the occasion. The pulvis digitalis will likewise excite a copious excretion from the membrane which lines the nostrils, although not generally known to possess such a power.

In chronic and strumous ophthalmia, the vinous tincture of opium is one of the best applications we can employ, and was much used by Mr. Ware in such cases.

It has been mentioned, that in ophthalmia the eyelids are apt to be glued together (particularly during sleep) by a thick glutinous matter which is secreted. To prevent this inconvenience, their edges should be anointed with a little soft ointment* every night, or every night and morning. In the ophthalmia tarsi, arising from a scrofulous habit, the unguentem hydrargyri nitrico-oxydi mixed with an equal quantity of adeps præparata to render it milder, is one of the most powerful remedies we can employ. Red precipitate mixed with lard is sometimes used, and it seems to be serviceable by destroying the small ulcers that now and then appear on the edges of the eye-lids. About fifteen grains of it to an ounce of adeps præparata seems to be the strongest proportion that can be used with safety. It will seldom be necessary to use poultices for an inflammation of the eye, except it is of the purulent kind, in which case we may apply with advantage one made by stirring a lump of alum in the whites of two eggs until they form a coagulum, and this is to be laid to the eye between two pieces of thin linen or muslin. Cold poultices of rasped potatoes and turnips are often used on such occasions.

Mr. Ware is of opinion that the purulent is very similar to the gonorrhœal ophthalmia. He found the purulent eye, we are told, most commonly occur in the children of those women who have had an acrimonious discharge from the vagina at the time of delivery; and the purulent ophthalmia of adults, he thinks, is very generally found connected with some gonorrhœal affection. In public schools, he noticed the disease to spread obviously in consequence of the indiscriminate use of basons and towels among the children. Hence, he believes that the purulent ophthalmia arises from the direct application of some poisonous matter to the eyes.

+ See his Remarks on the Purulent Ophthalmia.

 ^a R. Tutiæ Præparat. 3j. Unguent. Cetachei 3j. M. Vel
 R. Unguent. Adipis Præparat. 3. Zinc. Sulphat. 3ss. M. Vel
 R. Ceratum Plumbi Superacetatis. Two or three cases of purulent ophthalmia in infants, and evidently arising from their mothers being afflicted with leucorrhœa at the time of delivery, have lately been under my care, and I am apt to think that the reason why more children are not affected in the like manner, is owing to the careful ablution they usually undergo immediately after birth, and before they are dressed. The disease is found to prevail mostly among the lower classes of society, who, we may naturally suppose, are not so attentive to cleanliness as those in a higher sphere of life.

Mr. Gibson of Manchester seems to have been the first to attribute this disease in new-born infants to the cause just assigned, and he thinks it highly probable, from the frequent coincidence of fluor albus in the mother, and the puriform ophthalmia in the child, that these disorders stand in the relation of cause and effect to each other; but at the same time he by no means wishes it to be understood, as supposing leucorrhœa to be the only cause of a puriform discharge from the eyes of an infant. In some cases, it possibly may arise from exposure to cold, or from a peculiar constitution of the atmosphere.

Mr. Ware appears to have described and treated one of the symptoms of purulent ophthalmia, as if constituting it, and seems to have overlooked the relation between the inflammation and the discharge, of cause and effect .- He states the first stage of the disease to be an increased discharge from the minute pores of the conjunctiva; and attributes the subsequent affection of the cornea to the eroding quality of the retained matter, joined to the pressure of the swollen eyelids. In conformity to this hypothesis, he thinks the indication of cure consists in immediately constringing the relaxed vessels by strong styptic injections. The late Mr. Saunders* has stated the disease to consist in an inflammation of the conjunctiva, which is affected much in the same way as the membrane of the urethra in gonorrhœa: he therefore advises that a strict antiphlogistic plan should precede the use of injections, and that when the activity of the inflammation has subsided, the injections should be of a mild nature.

If ophthalmia is dependent on a venereal taint, mercury is the remedy we must rely on to remove it. When it arises in a scrofulous habit, affecting chiefly the tarsi, and is attended with ulcerations, as is often the case, cinchona bark, with alteratives, mineral waters, and sea-bathing, will be the most proper remedies. In these cases hemlock, combined with cinchona bark, has sometimes proved serviceable. Cinchona, with the subcarbonate of soda, may also have a good effect. At the same time that we are employing these remedies, we ought not to neglect topical applications. The edges of the eyelids may be smeared every morning and night

* See his Treatise on some Practical Points relating to the Diseases of the Eye.

ORDER 11.

OPHTHALMIA.

with a little ointment* composed of mercury or the sulphate of zinc.

When a speck has ensued in consequence of previous inflammation which has destroyed some part of the transparency of the cornea, it may be touched with some gentle escharotic on the point of a fine camel's hair pencil twice a day. In employing escharotics for the removal of opacities of the cornea, much care and attention will, however, be requisite, otherwise they may prove more injurious than serviceable.

That species of opacity which is seated on the external surface of the cornea, and accompanied with some growth, may sometimes be removed by the knife in a steady hand, or by dividing the bloodvessels going to it, but not always, as it is sometimes so much diffused, as to render the operation impracticable. A case of opacity, which arose from a local injury, and which extended nearly over the whole lucid cornea, lately fell under my observation, and was entirely removed by having a few drops of the liquor cupri ammoniati admitted into the eye every day.

In opacities of the cornea, the application of animal gall to the part has been found to be efficacious, when other remedies have failed. Being a stimulant, it ought never to be applied while the inflammatory action is increasing, but should not be delayed one minute after the inflammation is at a stand, as an indolent unhealthy state is apt to take place, which too often terminates in opacities, that no applications can afterwards remove. It may either be used pure, or diluted; perhaps the latter may be most advisable at first, as it is apt to occasion a painful sensation; but this, however, soon goes off. Its effects seem to be similar to those of a weak solution of the argenti nitras.

We are informed by Mr. Ware,[†] that he has had occasion to attend a considerable number of cases, in which an opacity of the crystalline humour was produced by some violence done to the eye, and in most of these, the opacity was dissipated, and the sight restored, during the external application of æther.

He says, "In using this remedy, I have sometimes diluted it with a third or fourth of a weak solution of hydrargyri oxymurias; but in general, I have used the æther alone, which has been applied by means of a camel's hair pencil to the eye itself. The application of the remedy occasions a very pungent pain in the eye, with considerable redness in the tunica conjunctiva; but these go aff in a few minutes, and leave the eye as easy, and the conjunctiva as pale, as they were before the æther was used."

In all cases of ophthalmia, it will be requisite to avoid every thing

+ See his second edition of Observations on the Cataract, &c.

R. Urgent. Hydrarg. Nitratis. Adipis Præparatæ ää Zss. M. ft. Unguentum. *Vel* B. Zinci Sulphat. Jj. Adipis Præparat. Jj. M. 15

which might occasion irritation; for which reason the patient ought to be confined to a dark chamber, or, at least, he should wear a blind of great silk over the eye, to prevent a great glare of light; and he ought likewise to abstain from reading, writing, and from all food of a heating or stimulating nature, and a use of vinous or spirituous liquors.

In severe cases the diet should be very spare and light, and the drink consist chiefly of some mild farinaceous decoction, which, while it allays thirst and supplies sufficient nourishment, tends both to moderate excitement and promote perspiration.

After the removal of ophthalmia, it may sometimes be necessary to employ means to prevent its return, by continuing the use of blisters behind the ears, or the insertion of an issue. In some instances, however, it may be connected with a debilitated habit, and then the best means of preventing its return are those which tend to strengthen the vessels of the eye, or the system in general; and these will sometimes remove habitual ophthalmia when all others have failed.

One of the most powerful of these means is the cold bath, which may be employed either by immersing the whole body, or by washing the head in cold water once or twice a day. The application of cold water to the eyes themselves, or of any astringent collyrium, by means of an eye-cup, twice or thrice a day, may likewise be serviceable in preventing the return of ophthalmia, or removing it after it has become habitual. Cinchona and other tonics have also been resorted to with a good effect.

In that species of the disease which has been denominated the Egyptian ophthalmia, a favourable termination will uniformly depend on our being able to moderate the inflammatory affection during its first stage, and therefore the first and great object of the surgeon should be directed to this end; for if this is not affected, the structure of the visual organ will be destroyed, or be so altered as to impede or annihilate its functions.

Bleeding to the amount of sixteen or twenty ounces or more, according to the urgency of the case and the strength of the patient, is the first step to be adopted, and perhaps it may be preferable to draw off this quantity of blood from one or both of the temporal arteries, as one or both eyes may be affected, in preference to taking it from the arm. Should the inflammation of the organ not be greatly moderated in six or eight hours after this bleeding, it will then be necessary to take away more blood in the same manner as before, again regulating the quantity according to the severity of the complaint. If our attempts to subdue the inflammation still prove ineffectual at the expiration of eight hours more, and the symptoms seem to require it, the operation ought to be repeated a third time in sufficient quantity.

We are told by Dr. Vetch* that the principal remedy which has been productive of any good effect in the ophthalmia that has

* See his Treatise on the Egyptian Ophthalmia.

114

son

prevailed among the British soldiers since their return from Egypt, and to which the name of Egyptian ophthalmia has been applied, is bleeding; but, in order to insure its full power, that it has been found necessary to carry this evacuation to a great extent, and with a freedom far beyond what we have been accustomed to recommend. In short, he informs us that he found it absolutely necessary to draw off upwards of twenty ounces at a time, or rather to bleed the patient ad deliquium animi, and to repeat the operation pretty frequently to this extent.

Immediately after the first bleeding in the Egyptian ophthalmia, a large dose of purgative salts is to be administered, and this should be repeated every second or third morning. A large blister is to be applied at the same time, either over the whole of the head, or behind the ears and nape of the neck. The patient is to be lodged in a dark but well-ventilated room, and to be confined to a spare and antiphlogistic diet.

In this species of ophthalmia, as well as in severe cases of the common kind, it may be advisable to make frequent scarifications on the ball of the eye, but perhaps it may be the better way to carry the lancet along the inside of the lower lid, parallel to its edge, and not far distant from it. Scarifications made in this way will be far preferable to pricking the eyelid repeatedly in quick succession, as is sometimes practised. The issue of blood from the scarifications may be assisted by gently everting the lid with the end of the finger, and it will be more useful to take off the finger occasionally, and then to apply it again, and thus renew the eversion, than to continue the finger steadily on the lid.

Whilst by large and sudden evacuations of blood from the system, as well as from the affected eye, we lessen the violence of the disease, and prevent either an opacity of the crystaline lens, or a rupture of the cornea from ensuing; we are, at the same time, to moderate the external symptoms and lessen the secretion by local applications—linen cloths dipped in some cooling lotion (see those before prescribed) should therefore be kept constantly to the eye, or eyes, if both are affected, and such applications as experience seems to have accommodated to the different stages of the disease ought to be carefully dropt into the eye. The best appear to be the liquor plumbi acetatis properly diluted, solutions of alum, or sulphate of zinc, or the camphorated collyrium prescribed in the succeeding page, or before mentioned.

When we consider, however, that the morbid mucus is confined between the swelled conjunctiva that lines the eyelids and that part of it which covers the globe of the eye, it must be evident that in order to bring the matter effectually away, the lotion must be propelled over the eye with some degree of force, and this cannot be better effected than by the use of a small blunt-pointed syringe, by means of which the medicated liquor may be conveyed over the

whole surface of the eye, and the retained matter be each time entirely cleared away. The injection* ought to be repeated at least once an hour during the height of the disease ; but when the violence of the inflammation has abated, and the quantity of the discharge is decreased, a longer period may be allowed to intervene between the times of applying it.

In those cases where the pain of the eye and tumefaction of the conjunctiva are very considerable, it may be advisable not only to make the lotion of a weak standard, and to leave longer intervals between the times of employing it, but occasionally to interpose the injection of merely tepid water. Under the like circumstances the frequent application of hot water also, or of a warm decoction of poppy heads, by means either of a flannel or of a large sponge, may likewise prove serviceable. During the inflammatory stage of the disease, and when the irritation is great, a warm poultice of bread and milk may be applied to the eye, renewing it frequently throughout the day. Possibly it might be of service to shave the head and keep cloths wetted with vinegar to it, the forehead and temples.

The introduction of the vinous tincture of opium by a few drops at a time into the eye will have a very good effect when employed in the early stage of the disease.

In the intermittent form of this and the other species of ophthalmia, where the pain observes periodical paroxysms, probably, the administration of cinchona during the intervals, may be attended with a very good effect.

Such are the means to be adopted in the treatment of this variety of ophthalmia. It sometimes happens, however, that, in spite of our utmost endeavours to subdue the inflammation, we cannot succeed, and that there is great danger of a rupture of the cornea taking place, and discoverable by the cornea losing its transparency, and a white ring forming round its circumference. In such cases, it will be highly advisable to evacuate the aqueous humour, by making a puncture with a common lancet into the anterior chamber of the eye.

This operation, it appears, has been performed in several instances with perfect safety and the highest advantage by Mr. Wardrop,† of Edinburgh, under the like circumstances; and he thinks it probable that the great and immediate relief afforded by it, arises chiefly from the sudden removal of tension.

+ See vol. iii. of the Edinburgh Journal, p. 56.

* R. Cupri Sulphat.

Bol. Armen. ää gr. viij. Camphoræ gr. ij. Misce, et affunde Aq. Bullientis Zviij. Cum lotio sit frigida effundatur liquor limpidus et sæpissime injiciatur paululum inter oculum et palpebras omni hora.

CLASS I.

116

ORDER II.

Mr. Ware* coincides with Mr. Wardrop on the propriety of puncturing the cornea to evacuate the aqueous humour when a rupture of it is threatened, and he very properly observes, that by suffering this to happen spontaneously, it may take place in such a part of it as afterwards to impede the passage of light, but that when the opening is made by a surgeon, it may be done in such a place as to obviate any impediment of the kind.

OTITIS, OR INFLAMMATION OF THE EAR.

INFLAMMATIONS of the ear are for the most part unaccompanied by pyrexia, although the sufferings of the patient are sometimes very great; but in some instances they are attended with fever, assume a formidable appearance, coma, delirium, and convulsions supervene, and even a fatal termination has been the consequence.

Otitis is produced by the same causes with other inflammations, but by none more readily than a partial exposure to cold.

In the treatment of this complaint we should proceed on the same principles as in that of ophthalmia. While it is merely a local affection, local remedies alone are necessary, if we except cathartics for the purpose of dislodging the contents of the primæ viæ. Local blood-letting, the application of a blister behind the ear, and of warmth, are the means chiefly to be relied on.

If the pain does not abate, but, on the contrary, should continue to increase, we may expect a suppuration to ensue. This we may then encourage by the application of emollient poultices and warm vapour: and when the abscess bursts, or is opened, we may syringe the ear from time to time with some mucilaginous and gently astringent decoction.

When otitis is accompanied with universal pain diffused over the whole head, fever, delirium, or coma, the most powerful general means are to be combined with the local ones, as recommended in Phrenitis.

Suppuration is generally the consequence of these violent forms of the disease, and then the structure of the whole internal ear is often destroyed, the bones being discharged through the meatus auditorius with much purulent and fetid matter. In such cases the sense of hearing in the ear affected is wholly lost of course.

Fistulous ulcers of the internal ear are now and then the consequence of suppuration, and prove very troublesome.

Ear-ach sometimes continues many days without any apparent inflammation, and is then frequently removed by filling the ear with cotton or wool wetted with tincture of opium or æther, or even with warm oil, or warm water. Sometimes a pain in the ear is the consequence of association with a diseased tooth, in which casethe æther should be applied to the cheek over the suspected tooth, or a grain of opium with a little camphor, be applied to the tooth itself.

* See his Remarks on purulent Ophthalmia.

CYNANCHE TONSILLARIS, OR INFLAMMATORY SORE THROAT.

In this complaint the inflammation principally occupies the glands, such as the tonsils; but it often extends through the whole mucous membrane of the fauces, so as essentially to interrupt the speech, respiration, and deglutition of the patient.

It is readily to be distinguished from cynanche maligna by the strength of the pulse, the greater difficulty of deglutition, the absence of ulcers in the throat, and the accompanying fever being Synocha.

The causes which usually give rise to it are, exposure to cold. either from sudden vicissitudes of weather, from being placed in a partial current of air, wearing damp linen, sitting in wet rooms, or getting wet in the feet, or coming out of a heated and crowded room suddenly into the open and cool air; all of which may give a sudden check to perspiration. It may also be occasioned by violent exertions of the voice, blowing wind instruments, acrid substances irritating the fauces, and by the suppression of accustomed evacuations. It principally attacks the youthful, and those of a full and plethoric habit, and is chiefly confined to cold climates, occurring usually in the spring and autumn; whereas the cynanche maligna chiefly attacks those of a weak irritable habit, and is most prevalent in warm climates. The former differs from the latter, likewise, in not being contagious. In many people there seems to be a particular tendency to this disease, as from every considerable application of cold it is readily induced.

An inflammatory sore throat discovers itself by a difficulty of swallowing and breathing, accompanied by a redness and tumour in one or both tonsils, dryness of the throat, foulness of the tongue, lancinating pains in the parts affected, hoarseness of the voice, a frequent but difficult excretion of mucus, and some small degree of fever. As the disease advances, the difficulty of swallowing and breathing becomes greater, the speech is very indistinct, the dryness of the throat and the thirst increase, the tongue swells, and is incrusted with a dark fur, and the pulse is full, hard, and frequent, beating from 100 to 140 in a minute. In a few cases, small white sloughy spots are to be observed on the tonsils, and in very violent ones there is complete deafness. When the symptoms of cynanche are considerable, the whole face partakes of it, the eyes are inflamed, and the cheeks florid and swelled, respiration is performed with difficulty, and the patient is obliged to be supported in nearly an erect posture to prevent suffocation. Even delirium and coma sometimes supervene. If the inflammation proceeds to such a height as to put a total stop to respiration, the face will become livid, the pulse will sink, and the patient will quickly be destroyed.

The chief danger arising from this species of quinsy is, the in-

flammation occupying both tonsils, and proceeding to such a degree as to prevent a sufficient quantity of nourishment for the support of nature from being taken; or its wholly impeding respiration; but this seldom happens, and its usual termination is either in resolution or suppuration. When proper steps are adopted early, it will in general readily go off by the former. Cynanche tonsillaris rarely terminates either in gangrene or scirrhus.

Little fever, free respiration, deglutition not much impeded, the inflammation being of a vivid red colour, universal but gentle diaphoresis, and a copious ptyalism or moderate diarrhœa coming on about the fifth day, are to be regarded as symptoms which denote a termination of the disease in resolution.

When suppuration is likely to ensue, the parts affected become more pale and less painful, a sense of pulsation is felt in them, and there are slight rigors. The suppuration sometimes takes place at the lower part of the tonsils, and then the matter is discharged into the œsophagus, and passes into the stomach, and it is only known to have happened by the immediate relief which the patient experiences. Sometimes, however, it is brought up, and discharged by the mouth, being of a very clotted appearance, often mixed with blood, of a nauseating bitter taste, and fetid smell. The relief experienced by the discharge is often very remarkable from its suddenness; for the person who a few minutes before was not able to swallow the smallest quantity of any thing, and who breathed with great difficulty, now feels perfect ease, and is able to eat and drink heartily. Sometimes however the disease does not terminate by a proper suppuration, but in several small abscesses, which produce trifling superficial ulcers, being of a white or grey colour, similar to apthæ; whereas those in cynanche maligna, are of a dark brown, or black colour. If gangrene is to take place, the parts affected lose their red and shining colour, and from being tense and tumid, they become flaccid, brown, and livid; the pulse, from being strong, becomes small, weak, and irregular; the face assumes a cadaverous appearance; cold clammy sweats break out; the extremities are cold; coma, and symptoms of debility, make their appearance, and destroy the patient.

Where cynanche tonsillaris has proved fatal by suffocation, little more than a highly inflamed state of the parts affected, with some morbid phenomena in the head, have been observed on dissection.

In the treatment of this complaint, our first and chief endeavour should be to carry off the inflammation; for which reason an antiphlogistic plan must be pursued. If the inflammatory symptoms run high, the pulse be quick and hard and the breathing somewhat difficult, twelve or fourteen ounces of blood (supposing the patient to be an adult) ought to be drawn from the jugular vein, in preference to the arm; but if they do not, it will be sufficient to draw blood by the application of several leeches under the ears, particularly on the side most affected. Drawing blood from the tonsils by internal scarifications, is likewise a powerful remedy in

this species of quinsy, and when employed with freedom on its first appearance, will greatly tend to abate the inflammation, and prevent a suppuration from ensuing.

At the commencement of cynanche tonsillaris, and before the febrile symptoms are any way violent, the timely exhibition of an emetic often proves extremely useful, and now and then checks its complete formation.

To assist in removing the inflammatory diathesis, gentle evacuation from the intestines, by means of laxative medicines, should be advised occasionally. Saline cathartics such as the potassæ tartras, sodæ sulphas, or hydrargyri submurias with jalap, may be most proper.

In those cases where the inflammation is considerable, the early application of a blister or cataplasm of mustard round the throat, or to the back of the neck, will most probably be attended with a good effect; but in slight cases, will be sufficient to have these parts rubbed twice or thrice a day with some stimulating embrocation, such as the linimentum camphoræ vel ammoniæ, putting a piece of flannel round them afterwards.

In this complaint it is found of service to wash the mouth and fauces frequently with mild astringent gargles * somewhat acidulated and likewise to scrape and cleanse the tongue from the fur which is apt to collect on it. Gargles composed of a few grains of the plumbi superacetas have sometimes proved highly serviceable in abating the inflammation, when other remedies have failed; but from the general prejudice against the use of this preparation in the form of gargle, lest any of it should happen to be swallowed, it is seldom prescribed.

When white sloughy specks are observed on the tonsils, we may substitute the gargles advised in cynanche maligna for those mentioned here. If a tendency to gangrene should appear, we should immediately have recourse to those of an antiseptic nature, the best of which are composed of cinchona bark, myrrh, and Port wine, or of capsicum and vinegar. See Cynanche maligna.

Gargling is the best means of washing the internal fauces; but its motion is sometimes so painful or irksome, as to prevent the patient from having recourse to it. In such cases, the medicine may be thrown into the fauces by means of a syringe.

Frequently inhaling the vapour arising from warm water mixed with a little vinegar throughout the course of the day, will greatly assist the effects of gargles; and where Mudge's inhaler cannot be

* R. Confect. Ros. Gallic. Zjss. Aq. Bu'lient. Oss. Acid. Sulphuric. Zj. M. ft. Gargarisma.

R. Decoet. Hordei Zvj. Mel. Rosæ Zj. Acid. Sulphuric. M. xxxv. M. R. Aluminis Puri. 3j. Decoct. Hordei Oss. Mellis Rosæ 3j. M. Vel

R. Infus. Rosæ Zvj. Tinct. Myrrh. Zss. Mellis Sodæ Borac. Zjss. M.

Vel

procured for the purpose, we must be content to substitute a bason with an inverted funnel over it.

When a febrile disposition prevails, it will be proper to employ diaphoretic medicines with the view of determining to the surface of the body. Any of those advised under the head of Simple Continued Fever may be used; and to increase their effect, the patient should take frequent small draughts of whey, barley-water, or any other diluting liquor. Neutral salts, as recommended under the same head, will likewise be proper medicines, and therefore the saline mixture combined with tartarised antimony will answer the purpose.

Where the symptoms run high, the patient ought to be confined to bed. Probably a pediluvium in the evening might have a good effect.

If our endeavours to resolve the inflammation have proved fruitless, and it seems likely to terminate in a suppuration, we ought then to hasten it by the frequent application of warm fomentations and emollient poultices to the throat, and by directing the patient to receive the vapour arising from warm milk and water into the fauces several times a day, in the manner before recommended.

Warm gargles composed of a decoction of figs and barley-water may also be employed, and the best way of using them will be to permit as large a quantity as can conveniently be retained to lie on the part till it cools to the temperature of the mouth. When the matter is formed, if the tumour does not break readily, a lancet may be applied to it.

During this stage of the disease, the passages to the stomach and lungs are sometimes so closed by the size and pressure of the tumour, as to endanger the life of the patient, either by suffocation, or the want of nourishment. In the first case, recourse should be had in proper time to the operation of bronchotomy, in order to keep up respiration; and in the last, the strength must be supported by nutritive and mucilaginous clysters, consisting of animal broths, thick gruel, arrow-root, barley-water, or a solution of starch, which should be thrown up the intestines in a small quantity each time, as they will thereby be absorbed the more readily, and will not be so apt to pass off again, without affording any benefit.

Before we resort, however, to bronchotomy, it may be worthy of a trial to endeavour to break the tumour, either by exciting vomiting, or by making the patient receive through an inhaler, the steams arising from warm water, to which a sufficient quantity of æther has been added. The stimulus will prove so great, as to succeed in many cases, particularly where the suppuration is nearly completed.

In cynanche tonsillaris every part of the antiphlogistic regimen is necessary, and should be more or less strictly enjoined according to the degree of general excitement. Even where this is not very considerable, all kinds of animal food and fermented liquors must

be avoided, and the diet should be light and diluent, consisting of mild vegetable matters, such as roasted apples, boiled turnips, and subacid fruits. Any fresh exposure to cold even in the slightest cases, ought carefully to be avoided, otherwise the disease may be lengthened out to a great degree, and perhaps terminate in pneumonia.

The tonsils sometimes become affected with permanent swelling and induration in consequence of an attack of cynanche, giving a good deal of uneasiness to the patient. In some cases the complaint will yield to astringents; but when it does not, and impedes his respiration or deglutition there can be no impropriety in removing the diseased parts by a piece of wire with a noose at the end of it, or even by a pair of scissars.

CYNANCHE PAROTIDÆA, OR THE MUMPS.

THIS disease chiefly affects children, but particularly among the lower class of people; is often epidemic, and manifestly contagious.

It is distinguished by an external moveable swelling that arises most commonly on both sides of the neck, but in some instances it is confined to one. These tumours occupy the maxillary and parotid glands; are large, hard, and somewhat painful; and sometimes they attain to such a considerable size, as greatly to impede the powers of respiration and deglutition, giving rise thereby to pyrexia. The swelling usually continues to increase till the fourth day; but from that period it declines, and in a few days more goes off entirely, and then the febrile disposition likewise ceases. As the swelling of the fauces subsides, it not unfrequently happens, that some tumours affect the testicles in the male sex, or the breasts in the female, but this generally goes away in a few days. Sometimes the tumour in the fauces becomes suddenly suppressed, and is not accompanied with the last-mentioned symptom, or if so, this is quickly repressed; in which case the fever becomes very considerable, is attended with delirium, and at length proves fatal. In a few instances where the swelling has been very great, suppuration has taken place in the cellular membrane, and occasioned prodigious deformity, or by bursting inwardly, and discharging its contents into the larynx, has suffocated the patient.

There is, however, seldom much danger from this disease, except when symptoms of congestion in the brain or its membranes arise.

The mumps do not often require the assistance of medicine; and all that is in general requisite, is to keep the head and face warm, to avoid taking cold, and to open the bowels by the mildest cooling laxatives; but should the tumour in the neck suddenly disappear, and the febrile symptoms increase, so as to induce an apprehension that the brain will be affected, it will be advisable to promote and reproduce the swelling by warm fomentations and stimulating lini-

122

ments;* and to obviate the fatal consequences that might ensue from its suddenly receding, by means of venesection, nauseating doses of emetic medicines,† cathartics and blisters, according to the violence of the disease.

When the testicles become affected and are much swelled, every endeavour should be exerted to prevent suppuration from ensuing, and we are therefore to have recourse to bleeding, both general and topical, cathartics, cooling and discutient applications, and a suspensory bag. Much the same means are to be adopted, when, on a retrocession of the tumour in the neck, the female breast becomes indurated and swelled.

CYNANCHE MALIGNA, OR PUTRID SORE THROAT.

THE putrid sore throat is readily to be distinguished from the inflammatory quinsy by the soreness and white specks or apthæ covering ulcers which appear in the fauces, together with the great debility of the system, a small fluttering pulse, and an eruption on the skin of the same nature of that of scarlatina, which are to be observed in the former; whereas in the latter there is always great difficulty of breathing, a considerable degree of tumour, with a tendency in the parts affected to suppurate, and a hard full pulse. Moreover, in the former disease, the inflammation is seated principally in the mucous membrane of the mouth and throat, and the accompanying fever is of the typhoid type; whereas in the latter, it chiefly occupies the glandular parts, and the fever is of the inflammatory kind.

The putrid sore throat often arises from a peculiar or humid state of the atmosphere, and so becomes epidemical, making its attacks chiefly on children, and those of a weak lax habit, principally about autumn and the beginning of winter. It is produced likewise by contagion, as it is found to run through a family, when it has once seized any person in it: and it proves often fatal, particularly to those in an infantile state. In some instances the symptoms of scarlatina and cynanche maligna are so blended together, that it is difficult to say of which disease they partake most; in a practical view, this is however of no importance, as both disorders require a similar treatment.

By some physicians scarlatina and cynanche maligna have how-

· Liniment.	Ammoniæ	Fort.	21.
Transference a	ATTIMUTICE	4	21.

Vel

- R. Spirit. Camphoræ Zj. Liquor. Ammoniæ Carbonat. Zij. Tinct. Lyttæ Zes. M. fr. Linimentum.
- † B. Potassæ Nitrat. Zj. Antim. Tartarizat. gr. iss. M. et in Chartulas vj. divid. quarum unam sumat 4tis horis. Vel
 B. Haust. Salin. Zjss.

Vini Antimon. M. xv.-xxv. Syrup. Cort. Aurant. Zj. ft. Haustus 3tia quaque hora capien-

dus.

CLASS I.

ever been considered as distinct in their nature, but from the observations which I have made, I am induced to look on them merely as modifications of the same disease, for I have noticed it under all its different forms in the same epidemic, and even in the same family from the same contagion.

The putrid sore throat sometimes attends on measles which are of a malignant nature.

Cynanche maligna usually makes its attack with cold shiverings, anxiety, nausea and vomiting, succeeded by heat, restlessness, thirst, debility, and oppression at the chest; the face looks flushed, the eyes are red, and a stiffness is perceived in the neck, with a hurried respiration, hoarseness of voice, and soreness in the throat; and upon viewing the internal fauces, there appears a fiery redness in every part, with some slight degree of swelling in the tonsils, which, however, is by no means so great as to impede either respiration or deglutition.

The inflammation, after a short time, takes a peculiar termination; for, upon a further inspection into the throat, a number of sloughs of a shade between a light ash colour and a dark brown are to be observed on the tonsils, velum pendulum palati, and uvula; the breath is highly offensive; the tongue is covered with a thick brown fur; and the inside of the lips is beset with vesicles, containing an acrid matter, which falling on the corners of the mouth and other parts, occasions excoriations. With these symptoms there is likewise a coryza, which pours out a thin acrid matter, excoriating the nostrils. A purging often attends also, particularly in infants, and a thin acrid matter flows from the anus, excoriating this and the neighbouring parts.

From the first attack of the complaint there is a considerable degree of fever, with a small, frequent, and irregular pulse; and every evening there appears a manifest exacerbation, and in the morning some slight remission, together with debility and general loss of strength. In some cases the brain is affected with delirium of the low muttering kind or coma.

About the second or third day, large patches of a dark red colour make their appearance about the face and neck, which by degrees become dispersed over every part of the body, even to the extremities of the fingers, which feel swelled and stiff. These eruptions, after continuing for about four days, depart without producing any remission of the symptoms.

The inflammation, as in the cynanche tonsillaris, sometimes spreads along the Eustachian tube to the internal ear, occasioning ulceration, and sometimes wholly destroying its structure. In other cases it extends to the parotid, maxillary, and other glands of the fauces, which become swelled and painful. The whole neck indeed, sometimes swells, and assumes a dark red colour.

As the sloughs spread, thy generally become of a darker colour, the interstices at the same time assuming a purple hue; new specks arise, and the whole internal fauces are at length covered with ORDER II.

thick sloughs, which, when they fall off, discover ulcers sometimes very deeply seated.

In the worst cases, the fauces appear quite black, the sloughs corrode deeper and deeper, and spread throughout the whole of the alimentary tube, so as to terminate at last in gangrene; and the symptoms of irritation continuing to increase, together with a severe purging coming on, the patient is cut off: which event happens usually before the seventh day, and, in some cases, so early as on the third.

Where there is a great increase of the evening poroxysm of fever, with vast debility, depression or irregularity in the pulse, early delirium, coma, much vomiting, diarrheea or subsultus tendinum, and these are accompanied with considerable swelling of the throat, and dark coloured spreading ulcers, with great fetor of breath, petechiæ, or hemorrhage, the disease will certainly terminate fatally; but where the pulse becomes more moderate and stronger, the respiration freer, the skin soft and moist, the efflorescence copious on the surface of the body, the florid colour begins to return to the fauces, and a better matter to be discharged from the ulcers, with less acrimony in that which flows from the nares, we may expect a favourable termination. In slight cases, where the fever is of a less putrid nature, and the symptoms are moderate, and where the appearance of the efflorescence is succeeded by a remission, and this remission of the fever increased daily in the progress of the disease, we need not apprehend danger.

Cynanche maligna generally arrives at its height about the fifth or sixth day, and in cases which terminate favourably declines in five or six days. It has, however, been observed to run through its course more slowly in adults than in children. Twenty or thirty of the latter for one of the former are destroyed by this disease, owing most likely to their not being able to wash off the acrid ichorous matter from the throat and fauces by gargling as adults do, and which by passing down the æsophagus, produces affections of the stomach and bowels, as likewise excoriations about the anus.

It sometimes happens that cynanche maligna appears without any affection or efflorescence of the skin, in the same manner as we meet with the scarlatina without any ulceration in the throat; in general, however, the affections of the throat and skin are combined, and seem wonderfully influenced by the state of each other. But while the absence of the sore throat in scarlatina always denotes a favourable prognosis, that of the eruption in cynanche maligna generally affords an unfavourable one.

The eruption in cynanche maligna is seldom uniformly diffused, but comes out in blotches or small points scattered over the trunk and extremities, which are rarely of a florid red, but of a dark purplish or livid hue, and which terminate in but a very scanty desquamation. As in other eruptive fevers, the eruption in this some-

CLASS I,

times suddenly recedes, and an alarming train of symptoms arise. The patient becomes dropsical, the countenance assumes a cadaverous appearance, and convulsions sepervene, which terminate in death. The same consequence has ensued on the eruption suddenly assuming a very pale or livid appearance. A florid colour of the eruption, with a uniform diffusion of it over the body, and a copious desquamation, afford a favourable prognosis.

From dissections, it appears that in this disease the fauces are inflamed, suppurated, and gangrenous; and that the trachea and larynx are likewise in a state of inflammation, and lined with a viscid fetid matter. In many instances, the inflammatory affection extends to the lungs themselves. Large swellings of the lymphatic glands about the neck, occasioned by an absorption of the acrid matter poured out in the fauces, are now and then to be found. The same morbid appearances which are to be met with in typhus gravior present themselves in other parts of the body.

Cynanche maligna, as it differs very much in its nature and appearance from cynanche tonsillaris, differs also very much in its treatment, and this difference depends upon the former being attended with a fever of the typhoid nature, and a strong disposition to gangrene in the ulcerated parts, which prohibit the employment of those antiphlogistic remedies which we find proper and necessary in the latter, and call for others of a very opposite nature.

In the treatment of cynanche maligna, we should abstain from all kinds of bleeding, either topical or general, as it would infallibly prove injurious by increasing the irritability, and likewise the debility, which naturally are very great. The same precaution is necessary with respect to the employment of active purgatives, and we are sufficiently deterred indeed from the use of them, by observing that a diarrhœa arising even spontaneously, always does harm, and often proves fatal. The regular expulsion of the fæces is therefore to be solicited by gentle aperients and clysters, and even these are only to be had recourse to when nature is defective. It has often happened in this complaint, that from a want of due attention to this precaution, a cathartic has been followed by a retrocession of the eruption, and a train of the most alarming symptoms. If active cathartics are ever admissible in cynanche maligna, they can only be so at its very commencement, or at the termination of those cases, where, although there is a healthy appearance in the throat, with an abatement of all the febrile symptoms, still the abdomen becomes swelled from a collection of putrid colluvies: or glandular obstructions are formed. In such instances, a few grains of hydrargyri submurias with rhubarb may be administered with caution.

It has been proposed by Dr. Currie to extinguish the disease in the beginning (as in the first twelve or sixteen hours of its attack) by the copious affusion of cold water, and in some cases this plan may be adopted with success, equally as in scarlatina. After the affusion, it was Dr. Currie's practice to put the patient into bed, and

to give him about eight ounces of wine, if an adult, and so in proportion to children, which plan it appears was very successful, for in fifty, out of fifty-two cases where he had adopted it very early in the disease, he succeeded.

At the commencement of cynanche maligna it has been found of service to give a gentle emetic; wherefore a few grains of ipecacuanha may be taken. It will not fail to bring off a considerable quantity of acrid matter, which, by getting into the bowels, might induce a diarrhœa; an affection to be avoided by every possible means, as always adding to debility, and endangering the life of the patient. During the first four-and-twenty hours, an emetic will in some cases cut short the progress of the disease, and in all, it will be likely to break the force of it. At an advanced stage of the disorder, if we still wish, or think it proper to evacuate the contents of the stomach, it may be done by an infusion of chamomile flowers in preference to ipecacuanha.

The grand objects to be kept in view in this malignant disease, should be, to check or counteract the septic tendency which prevails; to wash off from time to time the acrid matter from the fauces, and to obviate debility. Should any particular symptoms arise during its progress which may tend to aggravate it, such as diarrhœa, hemorrhage, &c. they ought to be immediately attended to.

In the year 1785, at which period I was in the West Indies, this disease prevailed in the island of Saint Christopher's, as an universal epidemic among children, and a vast number of them fell martyrs to it, in spite of the utmost endeavours of the profession to save them, when at last the most happy effects were derived from the use of a remedy, the basis of which was Cayenne pepper. The medicine was prepared by infusing two table-spoonfuls of this pepper and a tea-spoonful of salt, in half a pint of boiling water, adding thereto the same quantity of warm vinegar. After standing for about an hour, the liquor was strained through a fine cloth, and two tablespoonfuls were given every half hour.

The speedy and good effect produced by the use of this medicine in every case in which it was tried, evidently points out the utility of giving warm aromatics, which will bring on a timely separation of the sloughs, as well as other antiseptics, to correct the tendency in the parts to gangrene.

Since the period above mentioned, many practitioners in the United Kingdom have become vouchers for the very beneficial effects which were derived in various instances of cynanche maligna from this medicine. My own experience induces me to speak well of it also.

To assist the effect of the pepper remedy, it will be highly advisable to give the bark of cinchona at the same time in doses of from two scruples to a drachm, every two hours; and if the inflammatory symptoms do not run high, it may be mixed in a little Port wine. Should the stomach not be able to retain the powder, we may then substitute the extract or strong decoction or infusion

Ver.

of it, adding to each dose about two drachms of the tincture. If the least degree of diarrhœa is produced by the use of the bark, a few drops of the tincture of opium may be added to each dose.

With many children it may be impossible to prevail on them to take the cinchona bark in any form. In such cases, it ought to be administered in a clyster. Two drachms of the fine powder may be given in four or five ounces of barley-water, every three or four hours, to young children; and about half an ounce, in a proportionate quantity of the liquid, to those of eight or ten years of age. Should the first clyster come away too soon, from five to ten or fifteen drops of the tincture of opium may be added to the subsequent ones. The extract of cinchona may be employed in the same way.

In cynanche maligna, a junction of the muriatic acid with the bark of cinchona, as advised under the head of Typhus Gravior, or of the oxygenated muriatic acid, as noticed under that of Scarlatina, will be very proper. Where we give these acids in considerable doses, it may be necessary to add a few drops of tinctura opii to each, in order to prevent any disagreeable effect on the stomach and bowels from ensuing.

To check the septic tendency in the parts, as well as to remove the acrid matter which is secreted, it will be necessary to wash out the fauces with some proper gargle,* making frequent use of the pepper remedy in the same manner; but as young children cannot be prevailed on to gargle, it ought to be injected into the mouth and throat with a syringe. After washing the parts in this manner, the steams arising from warm vinegar and water may be received into the fauces by means of an inhaler. Oxygen gas may also be inhaled by adults.

Where there is any difficulty in inducing the patient to sit up in bed to inhale this gas, or we are not furnished with the necessary apparatus, we may substitute the following method, which perhaps may answer equally well. Cause the windows and doors of the person's apartment to be closed, and then taking a chafing-dish with some live coals, throw into it half an ounce of purified nitre in powder, which will fill the room with a thick white cloud, that will continue for a considerable time. This process ought frequently to be repeated in the course of the day.

R. Mel. Rosæ Žj. Decoct. Hordei Zx. Tinct. Myrrh. Žss. Acet. Optim. Žj. M. ft. Gargarisma. Vel

B. Decoct. Cinchonæ Zvj.
 Acid. Muriat. zj.
 Tinct. Cinnam. Compos. Zss.
 Myrrh. Zj. M.
 Vel

B. Decoct. Hordei Compos. Zxij. cui inter coquendum adde
 Rad. Contrayerv. Contus. Zss.
 Liquori colato admisce
 Acid. Acetic. Zij.
 Tinct. Myrrh. Zj.
 Mel. Rosæ Zss. M.
 Vel

R. Extract. Cinchon. 3j. Nini Rubr. Generos. 3vj. Acid. Sulphur. dilut. 3j. M.

Many judicious practitioners have thought that the greater fatality among children than adults, in such as have laboured under cynanche maligna, is in a great measure to be attributed to their swallowing the morbid secretion from the throat. This, beyond all doubt induces vomiting, griping pains, and a purging of the worst kind, by causing the complaint to spread along the alimentary tube; and it is very frequently by these affections that children are destroyed. Possibly they might be prevented by removing the acrid matter from time to time by a small sponge fastened to the end of a quill or piece of wood; and by means of another sponge at the other end, the ulcerated fauces may be touched with the remedies best calculated to promote their healing. This mode of proceeding will be the more necessary when gargling is not freely employed.

No force whatever is to be used for occasioning a separation of the sloughs; and if after a continuation of the gargles for some time, the sloughs should not begin to separate, all that can be done with safety is to touch them with a little alum, or the muriatic acid mixed with honey, &c. applied with a small piece of soft rag or hair pencil.

When any considerable degree of fever attends, and the skin is very dry, it may be advisable to give small and frequently repeated doses of some diaphoretic medicine; but as antimonials are apt to act downwards, and produce a purging, some caution will be necessary in administering them. To prevent this tendency, they may be combined with a small quantity of the aromatic confection.* Small doses of the pulv. ipecac. comp. will however be preferable to any antimonial. They may be given with the mistura camphoræ.

Where cynanche maligna is conjoined with scarlatina, we may probably employ a solution of ammoniæ subcarbonas in the proportion of two drachms to five ounces of water with some advantage, giving two tea-spoonfuls every three or four hours, according to the urgency of the symptoms.

For the purpose of promoting perspiration, the pediluvium has frequently been used in this disease; but at an advanced stage its effects would be too debilitating; and at all periods, if the symptoms run high, the trouble attending its use would not be compensated by any good effect it might have. The pediluvium seems therefore advisable only in those cases where the efflorescence becomes very pale, or suddenly recedes.

Should a diarrhœa arise in the progress of the disease, imme-

 * R. Pulv. Antimonial. gr. ss.—j. Confect. Aromat. Jss. M.
 ft. Bolus tertia hora sumendus. Vel
 B. Pulv. Ipecac. C. gr. iij.—vj. Vel R. Mistur. Camphoræ Zij. Confect. Aromat. 388. Vin. Antim. M. xv.—xxv. Aq. Cinnam. Ziij. M. Capiat. Cochl. magnum 3tia quaque hora.

CLASS I.

diate recourse must be had to some powerful astringent,* to which may be added a use of wine or brandy mulled up with spice. Every possible endeavour should be exerted to put an immediate stop to it, as in every period of the disease diarrhœa is a very dangerous symptom.

Violent vomiting arising in the course of the disease is to be appeased by the saline medicine in the effervescing state; by opiates joined with camphor, and by applying linen cloths wetted with tinctura opii to the region of the stomach.

It has been usual to apply blisters to the throat in this complaint, particularly when there is any considerable degree of tumour; but they are attended with some danger, as in a few instances where blisters were applied, I have observed white specks shortly to arise on the part, which, from the prevailing disposition to putrefaction, have soon degenerated into ulcerations, that have become gangrenous, and at length have destroyed the patient.

It may, however, be attended with a good effect to excite a slight degree of inflammation externally, by applying a cataplasm of mustard moistened with a small quantity of camphorated spirits, or by rubbing the parts with rubefacients, as in cynanche tonsillaris.

A suppression of urine sometimes arises in cynanche maligna, and then it is frequently a symptom of debility. In such cases the necessity of pushing as far as possible the invigorating plan is strongly indicated. Emollient fomentations, or cold applications over the region of the bladder, are the most advisable means for removing this affection; and where the patient has been long costive, some mild clyster may be expedient. When the suppression continues obstinate, the assistance of a surgeon will be necessary to draw off the water with a catheter.

In the last or putrid state of this complaint, it is not uncommon for a hæmorrhage to break forth from the nose, mouth, or ears, which never proving critical, but, on the contrary, threatening the greatest danger, ought always to be immediately stopped, if possible, by administering strong antiseptics internally, as advised umder the head of Malignant Fever, and by the external application of tents dipped in some powerful styptic, such as a solution of cupri sulphas.[†]

Through the whole course of the disease the patient is to be supported with a sufficient quantity of hquid vegetable nutriment, such as gruel, barley water, and preparations of tapioca, Indian arrowroot, rice, sago, and panado; and his ordinary drink may consist of

* R. Confect. Aromat. 3j.	† R. Cupri Sulphat. 3jss.
Mistur. Cretæ Zij.	Aluminis 3ss.
Aq. Cinnam. Žijss.	Aq. Puræ žvij.
Tinct. Opii. III xxx.—L.	Spirit. Rectificat. 3j. M.
G + 1 - 1 - 1 - 1	lit. Solutio.

wine-whey, or Port wine negus acidulated with orange-juice, or some other acid, either vegetable or mineral.

The quantity of wine allowed, must be in proportion to the age of the sick, the violence of the febrile symptoms, the degree of debility that exists, or the tendency that there is to putrescency.

The chamber should be kept sufficiently ventilated, and of a proper temperature, so as not to be too hot, nor at the same time to be so cool as to give any check to the perspiration, or efflorescence; and it may be sprinkled several times a day with warm vinegar, in which rosemary or some other aromatic herb has been infused. The greatest cleanliness is moreover to be observed in removing, as soon as possible, whatever is voided by stool; the linen ought frequently to be changed, and the mouth and throat be repeatedly washed and kept clean.

The putrid sore throat being highly contagious, especially among children, it will be prudent on the first appearance of the disease to separate the sick from the rest of the family: and in order to destroy the contagion, and render the attendants less susceptible of being infected, it may be advisable to fumigate with the nitric or muriatic acid, as advised under the head of Malignant Fever.

The capsicum medicine before mentioned, has not only been used in the cure of cynanche maligna, but it has likewise been advised for the prevention of it. By giving the attendants of the sick, and others who may unavoidably be exposed to infection, a tea-spoonful or two every three hours, using it at the same time as a gargle, the preventive effect of the remedy is said to have proved certain. It seems to act by producing and keeping up a regular excitement in the tonsils, uvula, and fauces, and thereby enabling them to resist the sedative effects of the poison which is inhaled.

CYNANCHE TRACHEALIS, OR CROUP.

THE croup is an inflammatory affection of the mucous membrane of the trachea and larynx, which in some instances extends, however, even to the bronchiæ and over the surface of the lungs, to which children are peculiarly subject, producing an exudation that appears partly in a membranous coating, and partly in a fluid resembling pus, and is attended with a peculiar wheezing sonorous inspiration, compared by some to the crowing of a cock, a similar or stridulous sound in coughing and speaking, great difficulty of breathing, thirst, and other febrile symptoms, as likewise by some degree of spasmodic affection.

Some physicians have judged it proper to divide croup into two species, viz. idiopathic where the disease is primarily and extensively seated in the trachea, bronchiæ and surface of the lungs; and symptomatic, where it appears as the consequence of some previous disorder, such as the measles, scarlatina, or cynanche maligna. The distinctions into spasmodic and inflammatory must be objected to, as the disease is always to be considered as arising from inflammation.

The croup may be distinguished from acute asthma by the following diagnostics. In the former, the cough is frequently ringing in our ears, whereas in the latter there is little or no cough. In croup there is seldom any remission, whereas in the acute asthma it is one of the most striking phenomena of the disease, and it is attended with some evacuation, such as belching, vomiting, or purging. In croup, the pulse is strong, with much frebrile heat; the urine high coloured, and the voice shrill and small : in acute asthma, the pulse, although perhaps equally quick, is less full, the urine is limpid, and the voice is croaking and deep.

The inflammation in the croup appears of a very peculiar and singular nature. If it was like that met with in common, we might expect to find the same kind of concretion on the surface of the trachea every day, as its mucous membrane is so frequently the seat of inflammation, attended with an increased secretion. The matter, however, of which this substance is formed, possesses different properties from those of the mucus which is thrown out upon the membrane of the nose, or of the trachea, in common catarrhal affections. Some practitioners from thence have been induced to suppose, that the film which we find in the croup, is not formed by a secretion from the mucous glands, but is an exudation from the exhalant arteries, and that it is analogous to the inflammatory exudation from the inflammation of other internal membranes, first described by the late Dr. Hunter. Upon this principle, we can indeed more easily account for such a film not being found in common catarrhal affections, in which the mucous glands are, perhaps, more the seat of the disease.

The croup does not appear to be contagious, but it sometimes prevails epidemically. It seems, however, peculiar to some families; and a child having been once attacked, is very liable to its returns, from any slight exposure to cold, but then its attacks are less severe. It is likewise peculiar to children from the age of a year, to eight or ten, particularly the ruddy and robust, and has rarely been known to attack a person arrived at the age of puberty.

The application of cold seems to be the general cause which produces this disorder, and therefore it occurs more frequently in the winter and spring, when the weather is stormy and blowing, than in the other seasons. It has been observed to be most prevalent near the sea-coast, where the air is loaded with moisture, and the changes of the weather are sensibly experienced; but it is frequently met with in inland situations, and particularly those which are marshy. It is less known it the temperate than in the northern regions of Europe.

A day or two previous to an attack of the disease, the child appears drowsy, inactive, and fretful; the eyes are somewhat suffused and heavy, and there is a cough, which from the first has a peculiar shrill sound; this, in the course of two days, becomes more violent

ORDER II.

and troublesome, and likewise more shrill. Every fit of coughing agitates the patient very much; the face is flushed and swelled, the eyes are protuberant, a general tremor takes place, and there is a kind of convulsive endeavour to renew respiration at the close of each fit. As the disease advances, great difficulty of breathing prevails, accompanied with a swelling and inflammation in the tonsils, uvula, and velum pendulum palati, and the head is thrown back in the agony of attempting to escape sufficient. There is not only an unusual sound produced by the cough, but respiration is performed with a hissing noise, as if the trachea was closed up by some light spongy substance, and thought by some to resemble the sound of a piston forced up a dry pump, or the crowing of a cock. The cough is generally dry; but if any thing is spit up, it has either a purulent appearance, or seems to consist of films resembling portions of a membrane. Where great nausea and frequent retching prevail, coagulated matter of the same nature is brought up. With these symptoms there is much thirst, an uneasy sense of heat over the whole body, a continual inclination to change from place to place, great restlessness, and frequency of the pulse. Very often the symptoms suffer considerable and sudden remissions and exacerbations.

In an advanced stage of the disease respiration becomes more stridulous, and is performed with still greater difficulty and some degree of spasmodic affection, being repeated at longer periods, and with greater exertions, until at last it ceases entirely.

The croup is to be considered as a very dangerous disease, and which sometimes will destroy the child quickly by suffocation, induced either by spasm affecting the glottis, or by a quantity of matter blocking up the bronchiæ; but when it terminates in health, it is by a resolution of the inflammation, by a cessation of the spasms, by relief of the dyspnæa, and the voice becoming natural, with a copious and free expectoration of the matter exuding from the trachea, or of the membrane formed there. The unfavourable symptoms are, considerable difficulty of breathing, great anxiety, violent fever, frequent fits of coughing, no expectoration, the voice becoming more shrill, and the pulse irregular and intermitting.

The disease has, in a few instances, terminated fatally within twenty-four or thirty hours after its attack; but it more usually happens, that where it proves fatal, it runs on to the fourth or fifth day. Where portions of the membranous film, formed on the surface of the trachea, are thrown up, life is sometimes protracted for a day or two longer than would otherwise have happened. More than one half of the cases of eroup terminate fatally. The younger the patient, the greater will be the danger,

On opening the bodies of children who have died of the croup, it is not unusual to find the lungs in a healthy state; but in some instances, the lungs are inflamed on particular points of their surface, and in others, adhesions to the pleura are discovered: occasionally they are found full of dark-coloured blood and serum, and some-

CLASS I.

times a quantity of pus is met with. In tracing the bronchiæ throughout their minute ramifications, they are usually found filled with mucus, but which is of a firmer consistence in the trachea, and as it were pasted on the surface of the tube, forming a membranouslike concretion of variable colour and texture. The upper part of the trachea is the most usual seat of deviation from the natural structure: but this is sometimes observed also in the lungs, and extending to the smallest ramifications of the bronchiæ.

It has been, and I believe still is, in a great measure the common opinion, that the inflammatory affection in croup is chiefly confined to the trachea, and bronchiæ; but Dr. Bailie,* as well as Dr. Cheyne, + have asserted the contrary, and have given a minute account of several dissections of this disease, wherein the lungs were affected with deep-seated inflammation, and obvious from the firmness of these organs, from their not collapsing when the chest was exposed, and from a kind of purulent matter found within their cells.

From the appearances on dissection, and the symptoms which attend the disease, there can be no doubt, but that it is an inflammatory affection of the mucous membrane of the trachea, larynx, and other parts immediately connected therewith, attended by a spasmodic contraction of the muscles in consequence thereof; the treatment ought therefore to be managed accordingly. In the first or incipient stage of croup, our best and most strenuous endeavours should be exerted to lessen the increased action which prevails all over the mucous membrane of the trachea, larynx, and bronchia, and therefore bleeding, emetics, purgatives, and blistering are to be resorted to. The first thing to be done should be, to take away blood, either from the jugular vein or arm, but a preference is due to the former, proportioning the quantity to the age and habit of the child, and continuing it so as nearly to produce fainting, where the difficulty of breathing is great. Should the symptoms not mitigate from the bleeding, or should they return after a little time, more blood ought to be drawn, by applying several leeches immediately over the trachea; but previous general bleeding should never be omitted in any case. In those which are urgent, active depletion will be necessary.

The use of the lancet has indeed been deprecated by a few practitioners; and the tinctura opii, in doses proportionate to the violence of the symptoms, recommended as being likely to give relief as speedily as venesection, or any other remedy. I think bleeding, with other antiphlogistic remedies, ought never to be neglected in the first stage of the disease.

The prompt abstraction of blood at the commencement of croup, in such a quantity as effectually to lower vascular action upon the tracheal surface, before it has continued long enough to produce any exudation, or effusion of coagulable lymph, or whatever it may

* See his Morbid Anatomy, p. 91.

+ See Pathology of the Membrane of the Larynx, by J. Cheyne, M. D.

be that constitutes the adventitious membrane, is in my opinion the principal remedy from which any relief is to be derived; and it is only at this period most probable that bleeding can be useful.

Immediately after bleeding, it will be proper to apply a large blister all across the throat from ear to ear, keeping up a discharging surface after it is removed, by dressing it with a little of the ceratum sabinæ.

Having adopted these steps, we ought to give a gentle emetic of ipecacuanha, or tartarised antimony, in a dose proportioned to the age of the child, so as to produce sufficient vomiting. Great relief will be afforded by the remedy, in consequence of a considerable quantity of ropy mucus being brought off.

In all cases of the croup, the child should be kept nearly upright in bed, to guard against suffocation.

Throughout the whole course of the disease, an antiphlogistic regimen will be necessary; and the body should be kept open by the frequent administration of some purgative. Brisk purgatives (in which the submuriate of mercury* may be an ingredient,) when the bowels are inactive, are obviously proper. Their operation may be solicited by occasionally administering clysters.

To assist the expectoration, and promote a determination to the surface of the body, we may employ diaphoretics, such as a few drops of Vinum Ipecac., or the solution of tartarised antimony. I usually give a preference to the latter, administered every two or three hours in such doses as to excite nausea. To increase the effect of this medicine, a warm bath of between 90 and 100 of Fahrenheit, may be used. Possibly moderate doses of the pulvis antimonalis, combined with a small quantity of the submuriate of mercury, might prove very serviceable.

By promptly resorting to the means which have been pointed out, the progress of croup may be frequently averted; but by neglecting these during the first day or two of the disease, and trusting to trifling remedies, thereby suffering the inflammatory action to proceed, the practitioner will be constrained to witness that distress and loss of his patient which promptitude and energy might have prevented.

In the course of the disease, there is always a lodgment of lymph or mucus in the trachea, and therefore it will be advisable to excite vomiting[†] once or twice a day, in order that the effused fluid, or adventitious membrane formed thereby, may be dislodged if possible, and brought off.

B. Hydrargyri Submur. gr. iij. Pulv. Jalapæ gr. iv.—viij. M.
ft. Pulvis catharticus. *Vel*R. Pulv. Rhei gr. ij. Hydrargyr. Submur. gr. ij. M.
ft. Pulvis. † R. Antimon. Tartarizat. gr. ij. Aq. Puræ Zij. Oxymel. Scillæ Zss. M.
 Capiat. Cochl. minimum subinde ad vomitum promovendum. Inhaling the vapour arising from warm water with a small addition of æther, may possibly prove a good auxiliary, both in lessening the violence of the spasms, and assisting expectoration.

Some cases of this disorder have been successfully treated with the digitalis.* In these, the tincture was employed in the dose of five drops, repeated every four hours. Its good effects would appear to depend partly upon its operating quickly and powerfully on the arterial system, and thereby stopping the rapidity of the inflammatory symptoms, and partly on its allaying the spasmodic irritation. I have myself employed it in two or three cases of croup, and with much seeming advantage, but I always premised general as well as local bleedings.

After copious depletion by bleeding both general and topical, vomiting, puring and blisters, when the inflammatory symptoms have subsided, and the disease seems almost entirely spasmodic, we may venture to give a few drops of the tincture of opium every two or three hours, combined with the wine of ipe cacuanha, or solution of tartarised antimony, for the purpose of procuring rest and a remission of the spasms. Musk and assafœtida have been recommended as antispasmodics in this disease, but here they are not entitled to our confidence.

From the report of some authors we should be induced to suppose, that the croup was a disease of long duration and easy management; as by one we are informed that mercury, employed so as to produce a salivation, effectually cures it; another is confident of the success of a lotion made with spiritus ætheris sulphurici compositus; and a third places his reliance on a decoction of seneka: but such is the celerity of the dangerous symptoms, that few practitioners have, I think, witnessed a recovery from the croup, where an extravasation of coagulable lymph within the trachea and bronchial tubes had taken place in a high degree.

In one or two mild cases of the disease, hydrargyri submurias has been indeed employed on the recommendation of Dr. Rush, with some seeming advantage; but as the belief we obtain is always in proportion to the quantity of mucus brought up, it would appear that we should never neglect exciting frequent vomiting, by means of tinctura scillæ, vin. ipecacuanchæ, or a solution of tartarised antimony, in order to have recourse to mercury.

Dr. Hamilton, Professor of Midwifery in the university of Edinburgh, is a strong advocate for the use of the submuriate of mercury in the croup. He tells us[†] that in every case where he has administered it previous to the occurrence of lividness of the lips and other mortal symptoms, he has completely succeeded in curing the disease. His mode of employing it, is having previously put the child into a tub of hot water heated to the ninety-sixth degree of Fahrenheit's thermometer, or wrapt it up in a blanket wrung out of hot water, to give it a dose of from one to five grains, according

* See Med. and Phys. Journ. vol. iv. p. 20.

+ See his Treatise on the management of Children in early Infancy.

to the age, every hour, till the breathing is evidently relieved; when it is gradually discontinued, allowing at first two, then three, and finally, four or five hours to intervene between each dose, according to the state of the symptoms.

The submuriate of mercury in moderate doses may be a good remedy in the croup, and by establishing its mercurial influence, may, possibly supplant that of the disease, but the Professor's mode of using it to the exclusion of other remedies such as bleeding, emetics, &c. (with which it is not incompatible) I cannot recommend.

The operation of bronchotomy has been proposed as a last resource, in those cases which threaten suffocation; but from the appearances on dissection, it does not seem that success would attend it; for although the upper part of the hardened membranous substance might be extracted by the forceps, still we should not be able to remove the fluid portion which fills the lower part of the trachea and bronchiæ, and which is one of the chief obstacles to respiration.

CYNANCHE LARYNGÆA, OR INFLAMMATION OF THE LARYNX.

CYNANCHE laryngæa is of a local nature, is acute and of short duration, and affects the mucous membrane, in which there exists a high degree of inflammatory action. It is only of late that this fatal variety of sore throat has attracted the notice of practitioners, having commonly been confounded with croup. In many cases there may, indeed, arise some difficulty of forming a just diagnosis, but the following peculiarities will greatly assist us.

In cynanche laryngæa, the symptoms are an uneasy sensation in the larynx, difficult and painful deglutition, partial swelling of the fauces, a supervening and perpetual increasing difficulty of breathing, attended by inflammatory fever. In cynanche trachealis, there is a difficulty of respiration without any swelling of the fauces, or painful deglutition: the expirations, especially in coughing are very shrill, but the fever in this is also inflammatory.

Cynanche laryngæa comes on with a slight tumefaction in the tonsils, painful and difficult deglutition; the respiration is performed with convulsive efforts, the muscles being thrown into violent action: the pulse is from 100 to 130 strokes in a minute. If the symptoms are not promptly subdued by proper and timely means, the patient is infallibly destroyed by suffocation.

The morbid appearances to be observed on dissection of those who die of cynanche laryngæa are as follow: the mucous membrane investing the epiglottis and margin of the glottis, is inflamed, serum is effused under it, or coagulable lymph on its external surface, by which the rima glottidis is narrowed, or actually closed. Sometimes there has been perceived an accumulation of mucus in the cells of the lungs, with a slight effusion of serum into their reticular texture. In some instances, the pleura has been found partially adhered, with more fluid in the cavities than is natural.

To control and manage the disease with success, a timely and active employment of an appropriate treatment is obviously necessary. In the first stage of the inflammation, (or first four and twenty or thirty hours of its commencement,) when the patient feels uneasiness in the larynx, with difficult and painful deglutition, we should have recourse to copious blood-letting, repeating the operation on the same day, as may seem requisite. After this, some active purgative, such as the submuriate of mercury, joined with jalap or the extract. colocynth. comp. ought to be administered. Free local blood-letting by means of several leeches applied to the throat may also be employed, or the application of a blister from ear to ear be substituted. The frequent use of an inhaler may afford some relief, as may also a warm bath.

At an advanced stage, or where the disease resists our best endeavours, bronchotomy affords the only chance of escape from suffocation, by enabling the patient to breathe, till the inflammation narrowing the aperture of the glottis may have time to subside.

CYNANCHE PHARYNGÆA, OR INFLAMMATION OF THE PHARYNX.

THIS differs from Cynanche Tonsillaris only in the seat of the inflammation.

It is of the same nature, is produced by the same causes, and requires a similar treatment.

PLEURITIS, OR PLEURISY.

PLEURISY is an inflammation of the membrane lining and enveloping the lungs, attended with an acute pain in the side, impeded respiration, fever, and a full, quick, and hard pulse. In some instances the inflammation is partial, or affects one place in particular, which is commonly on the right side; but in general a morbid affection is communicated throughout its whole extent.

The disease is occasioned by exposure to cold, and by all the causes which usually give rise to other inflammatory complaints; and it attacks chiefly those of a vigorous constitution and plethoric habit. In consequence of the previous inflammation, it is apt, at its departure, to leave behind a thickening of the pleura, or adhesions to the ribs and intercostal muscles, which either lay the foundation of future pneumonic complaints, or render the patient more susceptible of the changes in the state of the atmosphere, than before.

It comes on with an acute pain in the side, which is much aggravated on making a full inspiration, and is accompanied by flushing in the face, increased heat over the whole body, rigors, difficulty of lying on the side affected, together with a cough and nausea; and the pulse is hard, strong, and frequent, and vibrates under the finger when pressed upon, not unlike the tense string of a musical instrument. If blood is drawn, and allowed to stand for a short time, it will exhibit a thick sizy or buffy coat on its surface, consisting of the coagulable lymph or fibrin.

If the disease is neglected at its onset, and the inflammation proceeds with great violence and rapidity, the lungs themselves become affected, the passage of the blood through them is stopped, and the patient is suffocated; or, from a combination of the two affections, the inflammation proceeds on to suppuration, and an abscess is formed.

The prognostic in pleurisy must be drawn from the severity of the symptoms. If the fever and inflammation have ran high, and the pain should cease suddenly, with a change of countenance and a sinking of the pulse, great danger may be apprehended; but if the heat and other febrile symptoms abate gradually, if respiration is performed with greater ease and less pain and a free and copious expectoration ensues, a speedy recovery may be expected. Empyema or a collection of pus in the cavity of the thorax, is occasionally one of the terminations of pleuritis.

The appearances on dissection are much the same as those mentioned under the head of Peripneumony; viz. an inflamed state of the pleura connected with the lungs, having its surface crowded with red vessels, and a layer of coagulable lymph lying upon it; adhesions also of the substance of the lungs to the pleura. Besides these, the lungs themselves are often found in an inflamed state, with an extravasation either of blood or coagulable lymph in their substance. Tubercles and abscesses are likewise frequently met with.

In the treatment of pleurisy our chief attention must be directed to the removal of the inflammation, by copious bleedings from the system at an early period of the complaint, taking the pulse for a guide, and giving the age and constitution of the patient proper consideration. While the pulse remains full, hard, and obstructed, the pain in the side acute, the breathing difficult, and the blood continues to exhibit a sizy crust on its surface when cool, so long ought we to repeat the operation, with this exception, that, after a free expectoration has commenced, it will be injurious.

Here it is proper to mention that physicians have been struck at all times with the effect produced, by taking the blood from a large orifice* in inflammatory diseases; and it is certainly a step which cannot be too strongly urged, but more particularly in pleuritis and pneumonia. It is true, that from a small orifice an equal quantity of blood may be taken, as from a large one; but the time of its flowing is so long, that the topical inflammation, which demands

* See Dr. Fordyce's Fourth Dissertation on Fever, p. 59.

CLASS I.

for its relief a sudden effect upon the system, is not much influenced by it, though the general strength is greatly reduced, which is an occurrence to be avoided as much as possible, in a disease that requires repeated evacuations.

From the well-known power which the digitalis possesses of diminishing the action of the heart and arteries, it possibly may be employed in pleuritis with some advantage after copious general bleedings.

To allay the pain in the side, and take off the inflammation internally, it will likewise be advisable to apply a large blister immediately over the part affected; and to prevent the coming on of a strangury, the patient should be directed to drink plentifully of barley-water, in which a small quantity of gum acacia has been dissolved. If it heals up too quickly, and the pain is not relieved by the first, a fresh one ought to be applied as near to the former as possible.

Where the pain is trifling, or the patient cannot be persuaded to submit to the application of a blister, flannel cloths wrung out in a warm decoction of emollient herbs, or bladders containing warm water, may be applied in its stead.

In pleurisy the application of cold on or near the part affected has occasionally been used with a salutary effect. Nitre, as being a powerful refrigerant, is likely to be a useful medicine in pleurisy as well as in peripneumony. It may be given in doses of ten grains, repeated every three or four hours.

As strong purgatives are found to determine the flow of blood to internal parts, they are improper remedies to be used in pleurisy; and therefore when it is found necessary to obviate costiveness on the first attack of the disease, it will be best to do it by means of gentle laxatives, such as the neutral salts and manna, in an infusion of senna, and the body may afterwards be kept open by emollient clysters, administered so as to procure one or two stools daily.

An early use of diaphoretics, particularly those of the antimonial class (as prescribed under the head of Simple Continued Fever,) will be very proper in the cure of pleurisy; as they not only determine the circulation to the surface of the body, but will likewise greatly assist in promoting an expectoration. They ought, however, to be given in such small doses as not to excite vomiting (which might be attended with bad consequences,) and to be repeated every two or three hours. To assist their operation, the patient should take frequent small draughts of some tepid liquor, such as barley-water, or herb-tea.

The pediluvium, or semicupium, frequently repeated, might prove a good auxiliary.

A free expectoration being the mean which nature usually adopts to relieve herself of this inflammation, it ought therefore to be encouraged by every possible method, such as inhaling the steams arising from warm water and milk, or from a decoction of emollient

PERIPNEUMONY.

ORDER II.

herbs, and giving mucilaginous* and oily† medicines frequently throughout the course of the day, as here advised, or recommended under the head of Peripneumony. These will likewise serve to sheathe the throat, and other parts from the acrimonious mucus, which is thrown out, and which provokes frequent fits of coughing.

As opiates evidently tend to give a check to expectoration, they ought, if possible, to be avoided; but if it is absolutely necessary to have recourse to them, by the patient being exhausted from the want of sleep, they may then be given, joined with some diaphoretic. \ddagger

Throughout the whole course of the disease the patient is to abstain from animal food, and from all kinds of fermented and spirituous liquors, supporting his strength with gruel, sago, preparations of barley, and such-like vegetable productions. On his recovery, he is carefully to guard against any fresh exposure to cold, as a return of the complaint might be attended with worse consequences than the first attack.

It has been mentioned that empyema, or a collection of pus, is one of the terminations of pleuritis: where this happens, and a fluctuation can be perceived, the thorax must be punctured to evacuate the matter. For the mode of performing the operation, see Bell's, or any other work on Surgery.

PNEUMONIA, OR PERIPNEUMONY.

A PERIPNEUMONY, or inflammation of the lungs, is denoted by a difficulty of breathing, obtuse pain in some part of the chest, cough, a frequent, full pulse, vibrating under the finger, like the tense string of a musical instrument, white tongue, high-

 R. Mucilag. Gum. Acaciæ 31
--

Aq. Fontan. Zij.

Potassæ Nitrat. 3j.

Vin. Antimon. M. xxx.

Syrup. Limon. 3j. M.

ft. Mistura cujus sumat paululum subinde

vel tusse urgenti.

+ B. Ol. Oliv. Optim. Zj. Mucil. Gum. Acaciæ Ziv. Oxymel. Scillæ Ziij. Ammoniæ Subscarbonat. J j. Aq. Pulegii Zij. M.
ft. Mistura. *Vel*R. Ol. Amygdal. Dulc. Zj. Syrup. Althææ Zij. Mucilag. G. Acaciæ Zj. Aq. Fontan. Ziij.

Liquor Ammon. Carbonat. 3ss. M. ft. Mistura.

‡ R. Liquor. Ammon. Acetat. 358. Aquæ Menth. viridis 3j. Vin. Antimon. M. xx. Spirit Æther. Nitrici M. xxx. Tinct. Opii M. xl. Syrup. Althææ 3j. M. ft. Haustus hora decubitus sumendus.

CLASS I.

coloured urine, and other symptoms of inflammatory fever. The disease is divided into the true and spurious peripneumony. When it arises from sizy blood obstructing the vessels of the lungs, it is called by the former appellation; and when it proceeds from a thick viscid matter, producing a similar effect, it is known by the name of the latter. Pneumonia is sometimes met with combined with typhus gravior, and then appears under a different character from its usual one.

The most general cause of peripneumony is, the application of cold to the body, which gives a check to the perspiration, and determines a great flow of blood to the lungs. It attacks principally those of robust constitution and plethoric habit, hence it is more frequently met with in men than women, and occurs most frequently in the winter season and spring of the year; but it may arise in either of the other seasons, when there are sudden vicissitudes from heat or cold.

Other causes, such as violent exertions in singing, speaking, or playing on wind instruments, by producing an increased action of the lungs, have been known to occasion peripneumony. Severe exercise, external injuries, a free indulgence in the use of fermented liquors, intemperance, repelled eruptions, suppressed evacuations, and metastasis from other diseases, such as gout, rheumatism, &c. may also give rise to it. Those who have laboured under a former attack of this complaint, are much predisposed to returns of it. Pneumonia appears as a symptomatic affection in several diseases, as measles, catarrh, &c.

The true perineumony comes on with an obtuse pain in the chest or side, great difficulty of breathing (particularly in a recumbent position, or when lying on the side affected,) together with a cough, dryness of the skin, heat, anxiety, flushing of the face, and thirst. The pain is prodigiously increased on coughing or making a full inspiration. At the first commencement of the disease, the pulse is usually full, strong, hard, and frequent; but in an advanced stage it is commonly weak, soft and often irregular. In the beginning the cough is frequently dry, and without expectoration; but in some cases it is moist even from the first, and the matter spit up is various both in colour and consistence, being often streaked with blood, but at which we need not be alarmed.

If relief is not afforded in time, and the inflammation proceeds with such violence as to endanger suffocation, the vessels of the neck will become turgid and swelled; the face will alter to a purple colour; an effusion of blood will take place into the cellular substance of the lungs, so as to impede the circulation through that organ, and the patient will soon be deprived of life.

Should these violent symptoms not arise, and the proper means for carrying off the inflammation have either been neglected, or have proved ineffectual, although adopted at an early period of the disease, a suppuration may ensue, which event may happen in a few cases during the first week, but more usually in the second, when

the disease continues, and is to be known by frequent slight shiverings; by an abatement of the pain, and sense of fulness in the part; by the patient being able to lie with greater ease on the side which was affected; by a remission of the previous febrile symptoms and accession of hectic, and by the respiration being less painful but more oppressed. When the collection of matter has come to maturity, it sometimes bursts into the air vessels and occasions instant suffocation : in some cases, it will be spit up. I have known a patient spit up a considerable quantity in this way. This spitting often continues long, and the person falls into a state similar as in phthisis pulmonalis. Sometimes the collection bursts into the cavity of the thorax and produces empyema-rather a hopeless case. Sometimes lymph is effused into the air vessels, which by filling up the cells of the lungs produces suffocation, or being effused into the cavity of the chest, gives rise to hydrothorax; at others, adhesions to the ribs are formed.

Tubercles, or a hardened state of the lungs have been said to occur in consequence of pneumonia, and in some cases it undoubtedly may be so, but not so often, I believe, as has been imagined. In my opinion, they are more frequently the cause of it, having previously existed in a scrofulous habit. In such cases, they give great irritation to the lungs, produce dyspnœa, cough, and congestions, and upon the application of any additional stimulus, pneumonia is apt to be induced.

When peripneumony proves fatal, it is generally by an effusion of blood or lymph into the cellular texture of the lungs, so as to occasion suffocation, which usually happens between the third and seventh day; but it may likewise prove fatal, by terminating either in suppuration or gangrene. The latter is a very rare occurrence.

In those cases where it goes off by resolution, some very evident evacuation always attends it, such as a great flow of urine, with a copious sediment, diarrhœa, mild sweats diffused over the whole body, or a hemorrhage from the nose; but the evacuation which most frequently terminates the complaint, and which does it with the greatest effect, is a free and copious expectoration of a thick white or yellow mucus; and by this the disease is carried off in the course of twelve or fourteen days, the pulse gradually abating in its frequency, and the heat of the body, with the other febrile symptoms disappearing. Cases of pneumonia terminating in health without expectoration are very rare.

Our opinion as to the event is to be drawn from the symptoms which are present. A high degree of fever, attended with delirium, much difficulty of breathing, acute pain, a dry cough, or an expectoration of a dark black colour, sudden cessation of pain, or of the expectoration, followed by a change or lividness of the lips and of the countenance, and sinking or irregularity of the pulse, denote great danger; on the contrary, an abatement of the febrile symptoms, and of the difficulty of breathing, and pain, taking place on the coming on of a free expectoration, or the happening of any

CLASS 1.

other critical evacuation, such as a hemorrhage from the nose, diarrhœa, or free diaphoresis, the urine at the same time depositing a copious sediment, promise fair for the recovery of the patient. When the inflammation terminates either in suppuration, or an effusion of lymph into the cellular substance of the lungs, or cavity of the thorax, it is always to be considered as highly dangerous.

On dissection, the lungs usually appear inflamed, and there is often found an extravasation either of blood or of coagulable lymph in their cellular substance. The same appearances likewise present themselves in the cavity of the thorax, and within the pericardium. The pleura, connected with the lungs, is also in an inflamed state, having its surface every where crowded with red vessels. Besides these, abscesses are frequently found in the substance of the lungs, as likewise tubercles and adhesions to the ribs are formed. A quantity of purulent matter is often discovered also in the bronchiæ.

As in many cases of peripneumony the patient is destroyed in the course of a few days by the passage of the blood through the lungs being obstructed, effusion taking place, hemorrhage of blood ensuing, or the inflammation proceeding on rapidly to a suppuration, the antiphlogistic plan, in its most rigorous extent, ought to be adopted on the very first attack of the disease. A quantity of blood proportioned to the state of the pulse, the violence of the symptoms, and the vigour of the person, (for there is no fixing on the definite quantity) should be drawn from the arm, taking care to make the orifice large (see Pleurisy ;) and if the difficulty of breathing and pain are not releived while it flows, the bleeding should be continued until the patient turns pale and seems likely to faint, as one copious evacuation will be far preferable to repeated small bleedings.

It has often distressed me during the course of my practice when called upon for advice in severe cases of pneumonia to have observed many a life endangered, nay sometimes sacrificed, by a trifling abstraction of blood at the onset of the disease, and which most probably would not have happened, had the medical attendant on first seeing the patient, immediately drawn off a proper quantity.

If a powerful impression is produced by the abstraction of a large quantity at first, the disease is suddenly corrected, and will often, in the course of a few hours, be converted from a most violent pneumonia into a simple catarrh; or if the result is not so fortunate, the symptoms will become infinitely milder and more manageable, and may even not recur with such violence as to require a repetition of venesection. But the reverse of this picture deserves notice. If blood-letting has been too long deferred, or from timidity in the practitioner or the patient, not largely employed in the first instance, the disease generally proves violent, tedious, untractable and often fatal. It appears to be a matter of indifference

from which arm the blood is taken away, as the operation is resorted to with the view of removing a stimulus, and not any expectation of causing revulsion.

If the pain and difficulty of breathing continue violent, or return after a short interval, (which they are very apt to do when the loss of blood is only triffing,) the bleeding may be repeated the succeeding or even on the same day, and a proper quantity may again be drawn off; but when the inflammatory disposition is subdued, and the difficulty of breathing and pain are not very great, (the patient complaining perhaps only of a rawness and soreness in the throat.) it will not be necessary to have recourse to the operation a second or third time. It is according to the state of the symptoms, the effect produced, with respect to the cessation or mitigation of the most urgent, and the appearance which the blood puts on when allowed to cool, that bleedings are to be repeated, and the more early they are practised, the more effectual they will prove. They will, however, be highly serviceable at any period of the disease, previous to the taking place of the expectoration, should they have been neglected at first; but after this comes on in any considerable degree, it would be highly improper to bleed.

Where there has been a considerable lapse of time, and the patient is old or in a weak debilitated state, instead of repeating venesection a second or third time, we may apply several leeches or the scarificator and cupping glass to the chest immediately over the part which is most painful.

To diminish the action of the heart and arteries, it has been proposed in this disease, as well as in pleurisy, to administer the digitalis. In addition to early and copious bleeding, this remedy may, propably, have a good effect, but it ought never to be relied on alone. Where much systematic debility and pulmonic irritation prevail, with frequent coughing, difficult respiration, dry heated skin, and a rapid hard pulse, notwithstanding we have bled freely in the early stage of the disease, we may then give the foxglove, either in the form of powder or tincture. About half a grain of the former, or from fifteen to twenty drops of the latter, may be administered every four hours.

Inflaming the skin immediately over the part affected with pain, by the application of a large blister, is the next proper step to be adopted after bleeding; and should it show a disposition to heal up soon, a fresh one ought to be applied in the vicinity of the other so as to keep up a constant effect; which mode of proceeding will be far preferable to keeping the blistered parts open with any kind of stimulating ointment, as is often practised. Blisters may be used in any stage of the disease, and in many cases in which blood-letting cannot be carried far enough, or cannot be employed at all, as in the peripneumonia notha in old people, they prove very beneficial.

Emollient fomentations and cataplasms are sometimes made use of, but they evidently interfere with the application of a more pow-

CLASS I.

erful remedy, as a blister cannot be kept on at the same time that they are employed.

If the bowels require evacuation, strong purgatives ought not to be given, but gentle aperients of a cooling nature should be used, particularly at the commencement of the disease. It is a pretty general opinion that purgatives are not proper remedies in pneumonic affections: that drastic ones ought not to be administered, is obvious: but nevertheless we should not neglect giving those of a mild nature, such as a solution of the sulphate of magnesia, &c. as prescribed below.*

A free expectoration being the means which nature most usually adopts for carrying off the inflammation, we ought, therefore, to promote it as much as possible, by giving such medicines as are supposed to have a power of promoting a secretion from the glands of the throat, and bronchiæ; and likewise such as will serve to alleviate the cough, by sheathing the parts against that acrimony of the mucus which gives rise to it. It may be at the option of the practitioner to use any of the forms mentioned below,⁺ or to substitute those advised under the head of Pleurisy. To assist their effect, as well as to relax the vessels of the lungs, it will be right to recommend the steams arising from a warm infusion of emollient herbs, such as marshmallow, chamomile-flowers, &c. with an addition of vinegar, to be inhaled repeatedly throughout the course of the day. Few auxiliary remedies have proved more efficacious in this disease, than the steam of warm water impregnated with vinegar, and copiously inhaled by means of Dr. Mudge's machine.

A common objection made by patients to take medicines containing spermaceti, is, that in the usual way of preparing them, the mixture is not smooth and uniform. It has been found, that, by first melting the spermaceti, and pouring it into a mortar which had been previously warmed, then adding a sufficient quantity of the yolk of eggs, and afterwards the water, this inconvenience is

* R. Mannæ Optim. 355. Potassæ Tartrat. 3ij. Aq. Fervent. 3ij. M. ft. Haustus catharticus.

B. Ol. Ricini Zi.

R. Cetacei zij.
Vitell. Ovi. q. s. ad solut. et adde Aq. Pulegii živ. Potassæ Nitrat. Zj. Oxymel Scillæ Zij. M.
Mis ura. Cochl. j. pro dos. subinde vel tusse

urgenti sumendum. Vel

- R. Mucilag. Gum. Acaciæ zv. Syrup. Limon. Zj. Tinct. Tolutan. Zj. M. ft. Mistura.
- R. Gum. Ammon. 3j. Solve in Aq. Puleg. 3iv. et adde Acet. Scillæ 3ij. Syrup Tolutan. 3ss. M. ft. Mistura.
 - Vel
- R. Ol. Amygdal. Dulc. Syrup. Tolutan. āā Žj Cetacei (Gum. Acac. permixt.) Zij.
- Confect. Rosæ Canin. 3ss. M. ft. Linctus de quo sæpe lambat æger.

entirely avoided, and that much less time is required than in the usual way of preparing it.

With the view of assisting expectoration, and determining to the surface of the body, we may give antimonials in small nauseating doses, taking care, however, not to excite any vomiting. With these medicines,* it will be proper to direct the patient to take frequent small draughts of some mild diluent liquor, such as barleywater, or thin gruel, to which may be added a little lemon-juice, so as to give it a pleasing acidity.

Nitre, and some other neutral salts,[†] will likewise produce a good effect in peripneumony, as well as antimonials, and may therefore be given.

Making use of a pediluvium every evening, might probably be attended with much benefit.

After the expectoration has appeared copiously, we should be cautious in promoting purging, as this as well as blood-letting would be likely to check it. At this period of the disease it will be right, however, to remove costiveness, by gentle aperients or clysters.

At the commencement of pneumonic inflammation opiates would evidently prove injurious by interrupting expectoration, and therefore they should not be prescribed in this stage of the disease; at least, until previous bleeding and blistering have greatly relieved the difficulty of breathing and pain. In a more advanced stage of peripneumony, where a cough is the only urgent symptom, and proves the chief cause either of the continuance of the pain, or of the want of sleep, opiates will be highly useful, and may, therefore, be given, combined with the pectoral medicines before advised, or in the form of a draught[‡] to be taken about bed-time.

During the whole of the complaint the patient should be confined

+ B. Succ. Limon. 3jss.

Potassæ Subcarbonat. 3j.

Potassæ Nitrat. 3j. Syrup. Tolutan. 3ss. M.

ft. Mistura cujus sumat Cochl iij. pro

Aq. Menth. Virid. 3j. Fontan. 3iij.

dos. quartis horis. Vel

* R. Pulv. Antimonial. gr. iss. Confect. Rosæ gr. x. M. ft. Bolus 3tia hora sumendus.

Vel

R. Pulv. Jacob. Ver. gr. iv. pro dos.

Vel

R. Antimon. Tartarizat. gr. iss. Aq. Fontan. Zvijss. Syrup. Rosæ Zss. M.
ft. Mist. cujus sumat Cochl. magna ij. tertia vel quarta hora.
‡ R. Liquor. Ammon. Acet. Zij. Aq. Puræ Zx. Potassæ Nitrat. gr. vj.--x. Vini Antimon. M. x. Syrup. Althææ Zj. M. ft. Haustus quartis horis sumendus.
‡ R. Liquor. Ammon. Acet. Zij. Aquæ Menth. Virid. Zj. Tinct. Opii M. Lx. Syrup. Tolutan. Zij. Vin. Antimon. M. xx. M. ft. Haustus. to bed, lying with his head and shoulders as much elevated as possible; his chamber is to be kept of a proper temperature, neither below 50 nor above 60 degrees of heat, and his strength supported with food of a light nutritive nature, such as roasted or boiled apples, panado, &c. His drink should be thin gruel and barleywater sweetened with honey, or a decoction of liquorice, in which a small portion of currant-jelly is dissolved to give it a pleasing tartness. On recovering, he should carefully guard against any exposure to cold, or any irregularity which might occasion a relapse; for no inflammation is so apt to recur as the pneumonic, and a return of it might lay the foundation of phthisis pulmonalis.

If in consequence of the violence of the disease, an effusion of lymph takes place, and hydrothorax ensues, the means advised under this head must be employed. If suppuration or empyema is the termination, and we cannot evacuate the matter in any other way than by having recourse to the operation of paracentesis: this should be performed in due time. A severe and well-marked case of pneumonic inflammation terminating in suppuration, lately came under my observation, and in which the fluctuation was distinctly heard on any motion of the patient. The operation was performed with much skill and dexterity by Mr. Davis of Andover, with the common scalpel, and fifty-two ounces by admeasurement of good pus were drawn off. For upwards of five weeks there was a daily and free discharge of matter, and the prospect was pleasing; but at length the patient sunk under the disease. The body was not inspected; but as nearly a pint of pus had been thrown up from the mouth a few days prior to the performance of the operation, I have every reason to suppose the substance of the lungs had then suffered too material injury to have admitted of his recovery.

In pneumonia typhoides, the general plan of treatment should be a combination of that of typhus with the local treatment of pneumonia. Bleeding from the system might prove injurious; and where the debility has been great, there are instances on record, in which, even topical blood-letting by means of scarifications of the side, in this complaint has become so obstinate and profuse, as to baffle every attempt to stop it, till the patient expired. Dry cupping, together with fomentations, cataplasms, and rubefacient liniments applied over the part, will be far more advisable, the person at the same time drawing in with the breath watery vapours repeatedly throughout the day and night by means of an inhaler. When there is a tendency to gangrene and hæmorrhages, blisters would be improper, both on account of the evacuation which they occasion, and because they sometimes give rise to dangerous sores.

In this species of disease every thing that might derange the prime viæ should be guarded against. The presence of noxious matter in these passages often has, however, a share in producing pneumonia typhoides, and in such cases, clearing the alimentary canal ought to form an essential part of the treatment; but as the operation of

ORDER II.

cathartics would be too debilitating, and it seems very generally admitted that the chief cause of irritation is in most instances lodged in the stomach, it would appear that an emetic will be the best means of removing it. To avoid exciting purging, instead of vomiting, which would be certain to prove prejudicial, we should prescribe ipecacuanha in preference to any antimonial emetic.

When the skin is very dry and hot, saline draughts, or the liquor ammoniæ acetatis, may be administered with advantage. To allay pain, ease the cough, stop diarrhœa when it arises, or procure sleep, we may employ opium.

To support the vital powers, and resist the tendency to putrescency, it will be right in all cases of this species of pneumonia to allow a moderate use of wine, proportioning the quantity to the degree of debility which is present. If the inflammatory symptoms do not run high, and the fever shews any tendency to remit, we may add a joint use of a decoction of the bark of cinchona.

When we have succeded in removing the symptoms of pneumonia typhoides, it will be necessary to have recourse to bitters and aromatics, in order to strengthen the stomach and system in general.

PERIPNEUMONIA NOTHA, OR SPURIOUS PERIP-NEUMONY.

This disease commonly makes its attack on those who are somewhat advanced in life, especially such as are of a phlegmatic habit, or who have had frequent catarrhal affections; and, like the other species of peripneumony, is occasioned by cold, being most prevalent in the autumn and spring, or when there are frequent vicissitudes of the weather from heat to cold.

It comes on usually with alternate chills and heats, flushing in the face, pain and giddiness in the head, a sense of lassitude over the whole body, difficulty of breathing, great oppression at the chest, with obscure pains there, together with a cough, accompanied by some degree of expectoration, and often with a throwing up of a considerable quantity of viscid mucus.

Spurious peripneumony is sometimes so slight as to resemble only a violent catarrh, and, after the employment of a few proper remedies, goes off by a free and copious expectoration; but sometimes the symptoms run high, and an effusion of serum into the bronchiæ takes place, which destroys the patient.

If advice is applied for at an early period of the disease, and there is great difficulty of breathing, with much pain, it will be proper to bleed, in order to facilitate the circulation of the blood through the lungs; but where these do not prevail, we need not have recourse to the lancet, for much harm may be done by inducing a considerable degree of debility unnecessarily, as the disease principally attacks elderly people, and such as are of a phlegmatic habit.

CLASS I.

To relieve the difficulty of breathing, and oppression at the chest, it will be advisable to apply a large blister immediately over the part affected, after which, if there is any nausea present, we may prescribe a gentle emetic; but if there is not, we may be content with giving small doses of antimonials, as advised in the true peripneumony, to procure a perspiration: and in order to keep up a constant effect, they should be repeated every two or three hours; the patient drinking plentifully at the same time of tepid liquors.

These means having been adopted, we ought then to give pectoral medicines combined with squills, as recommended under the head just mentioned.

If costiveness arises in the course of the disease, it must be removed by emollient clysters, or gentle laxatives, such as manna, potassæ supertartras, magnesiæ sulphas, &c., taking care to avoid strong purgatives, which would be hurtful, by inducing a state of debility.

Through the whole course of the disease an antiphlogistic regimen will be most proper. Where great debility prevails, or the patient has long been accustomed to a free use of fermented liquors, a small quantity of wine will be admissible.

Considering Bronchitis as only a milder species of pneumonic inflammation, and requiring somewhat of a similar treatment, I have not thought it necessary to notice it under a distinct head; but a late writer* has looked upon it as deserving of a separate investigation.

With respect to Carditis, or inflammation of the heart; Pericarditis, or inflammation of the pericardium; and diaphragmitis, or inflammation of the diaphragm; they are on many occasions scarcely to be distinguished from pneumonia, and probably are usually combined with it. Happily the treatment which has been recommended in pneumonia, is equally suited to these inflammations, with this difference, however, that as the parts affected are immediately necessary to life, the means of cure must be employed with promptness and diligence.

GASTRITIS, OR INFLAMMATION OF THE STOMACH.

THIS disease is divided into two species; the phlegmonous, and erysipelatous: but it is the former which is here to be treated of, the latter arising chiefly towards the close of other diseases, marking the certain approach to dissolution, and being unaccompanied with any marks of general inflammation, or by any burning pain in the stomach.

Phlegmonous gastritis is produced by acrid substances of various kinds, such as arsenic, oxymuriate of mercury, alkalies, and the mineral acids, &c. taken into the stomach, as likewise by food of an

* See the Treatise on Bronchitis by Dr. Bradha-u

ORDER II. INFLAMMATION OF THE STOMACH.

improper nature, by potations of spirituous liquors, by taking large draughts of any cold liquor when the body is much heated by exercise, dancing, &c.; by external violence from wounds, blows, &c., and by repelled exanthemata and gout. Besides these, it may arise from an inflammation of some of the neighbouring parts, as the liver, intestines, &c. extending to the stomach.

Phlegmonous gastritis is readily to be distinguished from any other disease, by the burning pain, heat and tension in the region of the stomach; by the aggravation of that pain when any thing is swallowed, with the immediate rejection of it; and by the sudden and greater depression of strength in this than in any other infiammation. Indeed enteritis is the only disease it can be confounded with; and from this it may easily be discerned by the seat of pain or pressure with the hand. Gastritis is a rare disorder.

The symptoms which attend it are, a violent burning pain in the region of the stomach, with great soreness, distention, and flatulency, a severe vomiting, especially after any thing is swallowed, whether it be liquid or solid, most distressing thirst, restlessness, anxiety, and a continual tossing of the body, with great debility, constant watching, delirium, and a quick, hard, and contracted pulse. In some cases a severe purging attends.

If the disease increases in violence, symptoms of irritation then ensue; there is great loss of strength, with faintings, a short and interrupted respiration, cold clammy sweats, hiccups, coldness of the extremities, an intermitting pulse, and the patient is soon cut off.

The event of gastritis is seldom favourable, as the person is usually, either suddenly destroyed by the violence of the inflammation, or else it terminates quickly in suppuration, ulceration, or gangrene. Perhaps it may sometimes occasion scirrhosity of the pylorus.

If the symptoms are very mild, and proper medicines have been employed at an early period of the disease, it may, however, terminate in resolution, and that in the course of the first, or at farthest the second week. The pulse becoming more soft and full about the fourth day, and diminishing in frequency; the pain gradually ceasing; the urine depositing a sediment; or diarrhœa supervening; are to be regarded as favourable symptoms.

Its termination in suppuration may be known by the symptoms, although moderate, exceeding the continuance of eight or ten days, and a remission of pain occurring, whilst a sense of weight and anxiety still remain: and on the formation of an abscess, cold shiverings ensue, with marked exacerbations, in the evening, which are followed by night-sweats, and other symptoms of hectic fever; and these at length prove fatal, unless the pus is thrown up by vomiting, and the ulcer heals.

Its tendency to gangrene may be dreaded from the violence of its symptoms not yielding to proper remedies early in the disease, and when begun, it may be known by the sudden cessation of the pain; by the pulse continuing its frequency, but becoming weaker; and by delirium, with other marks of increasing debility, ensuing.

In consequence of previous inflammation, a schirrhosity of the pylorus is sometimes induced, but unfortunately we know of no symptoms which are characteristic of it. Nausea and vomiting soon after taking food, and very obstinate costiveness, are usually present. When it has ulcerated and formed what is called cancer, there is generally an eructation of very fetid air, and a frequent vomiting of dark-coloured mucus, which is offensive. The pain is constant, though varying in degree : it is increased by taking an acrid or acid substance into the stomach; whereas mild fluids, such as milk, gruel, &c., occasion little or no uneasiness; and this circumstance may help to distinguish it from that pain which is occasioned by mere distention, for there the pain equally follows, whatever is the food taken.

Sometimes adhesions are formed between the stomach and neighbouring viscera.

Fatal cases of this disease show, on dissection, a considerable redness on the inner coat of the stomach, having a layer of coagulable lymph lining its surface. They likewise exhibit a partial thickening of the substance of the organ at the inflamed part, the inflammation seldom extending over the whole of it. Where ulceration has taken place, the ulcers sometimes are found to penetrate through all its coats, and sometimes only through one or two of them.

The cure of gastritis is to be attempted by copious and repeated bleedings employed at an early period of the disease, not regarding, or being intimidated, by the smallness of the pulse, as it usually becomes softer and fuller after the operation, nor by extreme debility, syncope, or convulsions, for all these are the effects of the disease. Draw off blood therefore every four or six hours in such a quantity each time as the action of the heart will bear, and continue the practice as long as the characteristic symptoms of inflammatory disease remain. After venesection, topical bleeding by means of sevaral leeches over the stomach, or scarifying and cupping, may also be immediately adopted if necessary. A large blister may next be applied to the region of the stomach, and the cure be assisted by fomentations of the whole abdomen, as well as by the frequent administration of emollient and laxative clysters. A warm bath will prove highly beneficial. Pediluvia may also be used.

The irritable state of the stomach prevents any kind of medicine from being received into it: and it is only after the violence of pain and the frequency of vomiting are somewhat abated, that we can venture to administer opiates, even in the form of clysters. When the disease is in some measure subdued, opium may be given in this way.

To sheathe the stomach, particularly in those cases where the inflammation has been occasioned by any acrid matter received into it, we should advise the patient to take frequent small draughts of

ORDER 11. INFLAMMATION OF THE INTESTINES.

some mild diluent drink, such as chicken-broth, linseed tea, or barley water, in which may be dissolved a small quantity of gumacaciæ.

153

When we know the nature of the offending matter, specific correctors may be thrown in: thus when it is an alkali, vegetable acids, or the mineral ones properly diluted, should be given. When it is an acid, an alkali sufficiently diluted ought to be administered. If it is the oxymuriate of mercury, or arsenic, the subcarbonate of potash properly diluted, (see Mineral Poisons) will be advisable. When the poison is of the vegetable class, the remedies recommended under this particular head must be given.

In gastritis the antiphlogistic regimen should be observed with the greatest strictness respecting diet, both during the disease and for a considerable time afterwards: when the patient comes to be able to retain any kind of food, nothing must be given but what is of the lightest and most aperient nature. It should also be in small quantity at first, and every thing hard or acrid be avoided. The legs and feet ought at the same time to be kept warm, as the application of cold to them is apt to affect the stomach.

The tendency to suppuration is to be obviated by pursuing the steps which have been mentioned; and when it has actually taken place, must be left to nature, only avoiding all irritation. To allay pain and irritability of the stomach, opium may be administered in small doses.

A gangrene is likewise to be obviated by the means which have been advised. When it takes place, it admits of no relief from medicine.

Where either scirrhosity or cancerous ulceration of the pylorus has ensued, only a temporary relief can be expected. In the former, small doses of the submuriate of mercury, conjoined with hemlock, together with a milk diet, may be most proper : in the latter, opium, extractum conii, and hyosciamus, with a similar diet, may be tried.

ENTERITIS, OR INFLAMMATION OF THE INTESTINES.

THIS, as well as gastritis, is of two species, viz. the phlegmonous and erysipelatous, the latter of which, arising only in consequence of some other disease, is not here to be noticed.

Pungent pain in the abdomen, spreading and acute round the umbilicus, nausea, vomiting, obstinate costiveness, and pyrexia are the characteristics of enteritis.

The only disease with which enteritis can be confounded, is colic ; but from this it may readily be distinguished, as the former is accompanied with fever, and a quick and hard small pulse, and the pain is increased on pressure, which does not occur in colic.

The causes of enteritis are much the same with those of gastritis, being occasioned by acrid or irritating substances, indurated fæces,

CLASS 1.

acrid bile, long-continued and obstinate costiveness, spasmodic colic, intus-susception, and a strangulation of any part of the intestinal canal; but another very general cause is the application of cold to the lower extremities, or to the belly itself. It is a disease which is most apt to occur at an advanced period of life, and is very liable to a relapse.

It comes on with an acute pain, extending in general over the whole of the abdomen, but more especially round the navel, which is greatly aggravated on pressure: accompanied with eructations, sickness at the stomach, a vomiting of bilious matter, obstinate costiveness, thirst, heat, great anxiety, and a quick and hard small pulse. After a short time the pain becomes more severe, the bowels are affected with spasms, the whole region of the abdomen is highly painful to the touch, and seems drawn together in lumpy contractions; invincible costiveness prevails, and the urine is voided with great difficulty and pain.

The inflammation continuing to proceed with violence, terminates at last in ulceration, scirrhus, or gangrene; or it goes off by resolution.

Enteritis is always attended with considerable danger, as it often terminates in gangrene in the space of a few hours from its commencement : this event is marked by a sudden remission of pain, sinking and irregularity of the pulse, shrinking of the features, cold sweats, syncope, suppression of urine, hiccup, and distention of the belly, which sounds on being struck with the finger ; and it frequently proves fatal likewise, during the inflammatory stage. If the pains abate gradually, if natural stools be passed, if a universal diaphoresis, attended with a firm equal pulse, comes on, or if a copious discharge of loaded urine, with the same kind of pulse, takes place, a resolution and favourable termination may be expected.

Its termination in ulceration, which is not common, can only be known by the febrile symptoms remitting; by occasional pains and rigors; and by pus being mixed with the evacuations from the bowels.

Dissections of this disease show, that the inflammation pervades the intestinal tube to a very considerable extent; that adhesions of the diseased portion to contiguous parts are often formed; and that, in some cases, the intestines are in a gangrenous state, or that ulcerations have formed. They likewise show, that, besides obstinate obstructions, intus-susception, constrictions, and twistings, are often to be met with; and that, in most cases, the peritoneum is more or less affected, and is perceived, at times, to be covered with a layer of coagulable lymph. The mesentery and omentum are also found much inflamed.

The cure of enteritis, must be on the same general plan as in other cases of inflammation, being directed to lessen the impetus of the blood, and remove the obstruction from the intestines.

On the first coming on of the disease it will be necessary to have recourse to copious bleeding, which may be repeated according to

ORDER II. INFLAMMATION OF THE INTESTINES.

the severity and violence of the symptoms, and the age and strength of the patient. It may be necessary to repeat the operation three or four times within a short space, for the pulse, although apparently weak at first, will afterwards rise.

In enteritis, as well as in all other cases of visceral inflammation, there cannot be proposed a more useful rule than that of drawing blood every four or six hours, in such a quantity each time as the action of the heart will bear, and continuing the practice as long as the characteristic symptoms of inflammatory disease remain. In phrenitis, pleuritis, pneumonia, carditis, gastritis, hepatitis, and cystitis, the same practice will be advisable.

After plentiful venesection, topical bleeding, by means of many leeches applied to the abdomen, may be advisable in some cases, but particularly in those where we are afraid to adopt so much blood-letting as seems to be required. These steps being taken, the application of a large blister to the abdomen will be proper. In bowel complaints of the West Indies, it is often found that the most powerful purgatives will produce no effect until a blister be applied, and that as soon as it begins to rise, they then commence to operate.

To assist in relieving the pain and gripes, the semicupium may be used from time to time, and warm emollient clysters blended with aperients* be frequently injected. Clysters composed of a solution of soap may also be tried.

When the vomiting and nausea are abated, we may venture to give some cathartic medicine[†] by the mouth. In enteritis attended with constipation, the submuriate of mercury, given in the dose of ten or fifteen grains with a small quantity of cathartic extract, and made into little pills, may perhaps be the best purgative we can employ. To relax the spasms, and thereby remove one of the principal impediments to the cure, an emollient laxative clyster may at the same time be administered from time to time. Tobacco clysters are sometimes used, but they are very apt to produce nausea and vomiting, and if not cautiously employed, may wholly extinguish life.

In all cases of enteritis, purgative medicines are certainly essen-

* B. Infus. Sennæ Zxj. Sodæ Sulphatis Zj. Ol. Ricini Zss. M.
ft. Enema.
† B. Ol. Ricini Zj. Aq. Menth. Zss. Tinct. Jalap. Zss. M.
ft. Haustus. Vel
R. Mannæ Optim. Zij. Sodæ Sulphat. Zvj.

Sodæ Sulphat. 3 vj. Aq. Fervent. Zij. M. ft. Haustus. Vel R. Infus. Sennæ Žjss. Potassæ Tartrat. Ziij. Tinct. Rhei. Zj. M. ft. Haustus. Vel R. Magnes. Sulphat. Zj. Aq. Menth. Pip. Z

Capiat Cochl. larg. iij. omni hora donec alvus respondeat.

CLASS J.

tial to the plan of treatment; but bleeding, although considered as of the greatest importance, is not always employed so as to produce a powerful impression upon the system at large. Our attention should always be directed principally at first to the subduing of the inflammation by repeated large venesections on the very onset of the disease; by local bleedings; by the semicupium, and the application of a blister to the abdomen; and when we have effected this, we may then resort to purgatives, to remove the constipation. This latter being the effect, and not the cause of the disease, should not be the symptom first attended to.

It is, indeed, too much the custom to have recourse to active purgatives at the very commencement of enteritis, and this too in very considerable doses—a practice which cannot fail to prove highly prejudicial. The intention is to evacuate the bowels, but it should be considered that purgatives empty the intestinal canal by means of their specific stimulus, which increases the secretions, and quickens its peristaltic motion : let it also be recollected, that the bowels are already excited to the utmost; that they are in, or at least tending to, a state of high inflammation, and that no pathological fact is better ascertained, than that excessive excitement destroys secretion; that by applying stimulants to an inflamed membrane, every secretion which it was wont to pour out, is locked up.

Whatever is given to the patient as aliment, should be of the most mild diluent nature, such as barley-water, beef-tea, and chicken-broth; and these ought to be taken sparingly and only in small quantities at a time, until some evacuation has been procured; as much food forced against the obstruction must necessarily increase the irritation, and of course aggravate all the symptoms. The strictest adherence to the antiphlogistic regimen must be enjoined.

Opiates are used by many practioners in the early stage of this complaint, where the stomach is in a very irritable state, and much vomiting prevails; but it is obvious that they must prove injurious, and ought therefore not to be employed, at least not before sufficient evacuations by bleeding as well as by laxatives, or emollient clysters, have been premised. Until the obstruction is removed by evacuations, the stimulus of opium might be likely to increase the action of the vessels. When it is given by the mouth, it should always be joined with some cathartic.*

When the disease is combined with spasmodic colic, the means recommended under that head must be pursued.

The application of cold to the abdomen, either by means of pounded ice, linen cloths wetted in very cold water, or dashing this

> * R. Hydrargyri Submur. gr. v. Extract. Colocynth. C. gr. iv. Opii gr. ss.—j. Fiant Pilulæ ij. pro dos.

ORDER II. INFLAMMATION OF THE LIVER.

from a pail immediately over the belly has sometimes succeeded, when all other means have failed in removing the obstruction. Two severe cases of this nature have fallen under my care, but they were accompanied with considerable spasmodic affection. The advantages derived from the affusion of cold water, are owing to its producing an increased action of the intestines in consequence of sympathy with the external parts.

In severe obstructions of the intestinal tube, accompanied by obstinate constipation, and where purgatives fail in procuring motions, it has been a common practice to have recourse to quicksilver in considerable quantity, and no doubt it will find its way through the intestinal tube in most instances, merely by its gravity; but in cases of enteritis, where there is either intus-susceptio, or combined with hernia of any species, this remedy cannot fail to prove highly injurious.

As enteritis is very apt to recur from slight causes, the greatest circumspection will be requisite after recovery. Improper food and exposure to cold are therefore cautiously to be avoided, and costiveness to be immediately removed. If there be any appearance of suppuration and ulceration, particular attention becomes still more necessary, as it will give the ulcers a better chance of healing.

In the cure of strangulated hernia, the judicious surgeon will never place his patient on his head and toss him about in the manner sometimes adopted, as such a practice might increase instead of abate tumefaction; nor will he attempt to push the protruded parts by force through an aperture which bears no proportion to their dimension: No; he will enjoin composure, and strictly keep in view that, until the obstruction in the intestine, which is the effect of inflammation, is removed by copious and repeated venesections, its being replaced in its original situation ought not to be attempted. In a.word, bleeding to a great extent, and avoiding manual efforts, will be the most likely means to insure success in all cases of strangulated hernia. Where our endeavours fail, recourse should be had in due time to the proper operation for removing the stricture on the protruded parts, to guard against gangrene.

HEPATITIS, OR INFLAMMATION OF THE LIVER.

PYREXIA, tension, and pain of the right hypochondrium, often pungent as in pleuritis, but sometimes dull, pain in the clavicle and top of the right shoulder, uneasy lying on the left side, difficult respiration, dry cough and vomiting, are the characteristics of hepatitis: very frequently there is some degree of jaundice.

Hepatitis has generally been considered of two kinds; the one acute, the other chronic; the former showing the essential character of genuine inflammation: the latter exhibiting symptoms of less violence as to their inflammatory tendency, but an enlargement and hardness of the liver with an obtuse pain.

Besides the causes producing other inflammations, such as the application of cold, external injuries from contusions, blows, &c. this disease may be occasioned by violent exercise, by intense summer heats, by long-continued intermittent and remittent fevers, by high living, and an intemperate use of vinous and spirituous liquors, but more particularly the latter, and by various solid concretions in the substance of the liver. Derangement of the digestive organs, suppressed secretions, inflammations, compression, fevers, and mental solicitude, are very general causes of obstructions, and diseases of the liver.

In warm climates, this viscus is more apt to be affected with inflammation than any other part of the body, probably from the increased secretion of bile, which takes place when the blood is thrown on the internal parts by an exposure to cold; or from the bile becoming acrid, and thereby exciting an irritation in the part. An inflammation of the liver, and the diseases consequent thereon, are indeed affections more frequently to be met with in warm climates than in cold ones, particularly in the East and West Indies, where few Europeans can reside for any length of time without being attacked by them. The liver in warm climates seems to be the seat of disease, nearly in the same proportion that the lungs are in Great Britain. Both acute and chronic hepatitis are frequently met with in persons who come to Europe from the East and West Indies, and in those who have been affected when in those climates, they are very apt to recur by the application of causes which would be likely to have a different effect on any body else.

Between the hepatitis of India and that of Europe, there is no small dissimilarity in the symptoms. The flux, which may be termed the pathognomic of the former, is always wanting in the latter. That of India partakes more of inflammatory congestion and obstruction: the other of active inflammation, and if not early checked, frequently runs on to suppuration. Such an occurrence in India or the West Indies, is principally met with among those lately arrived from Europe, and may in most cases be traced to intemperance, violent exercise in the sun, or sudden exposure to cold when the body has been in a state of considerable perspiration. The hepatitis of India is generally allowed to be in all similar stages, a milder disease than the sporadic hepatitis of this country, the phlogistic symptoms being less violent.*

The acute species of hepatitis comes on with a sense of chilliness preceding pain in the right hypochondrium, sometimes dull, sometimes sharp, extending up to the clavicle and shoulder of that side most usually, which is much increased by pressing upon the part, and is accompanied with a cough, oppression of breathing,

* See Dr. Saunders's Treatise on the Liver.

---- Essay on the Influence of Tropical Climates on Europeans, by J. Johnson.

ORDER II. INFLAMMATION OF THE LIVER.

and difficulty of lying, except on the side affected; together with nausea and sickness, and often with a vomiting of bilious matter; the intestines are generally inactive, and the stools show a deficiency of biliary secretion, or at least of any intermixture of it with them; the urine is of a deep saffron colour, and small in quantity; there is loss of apetite, great thirst, and costiveness, with a strong, hard, and frequent pulse, of from 90 to 100 in a minute, and sometimes intermitting; the skin is hot and dry at the same time, and the tongue covered with a white, and sometimes a yellowish, fur; and when the disease has continued for some days, the skin and eyes become tinged of a deep yellow, particularly when the inflammation is produced by calculi in the parenchyma of the liver.

The appearance of the blood is somewhat remarkable just before it coagulates, when the red part falling to the bottom, and the buffy coat not yet being formed, it appears of a dull green colour. This is owing to the mixture of the yellow coloured bile with the purple coloured venous blood, as yellow and purple form green : the coagulable lymph contains none of the purple colour, therefore the buffy coat is not green but yellow. The same appearances are observed in the blood of a person labouring under jaundice.

In hepatitis as well as in other diseases we do not always find the symptoms of the same degree of violence as they are described in the definition: thus in some cases the fever is severe, in others it is searcely perceptible: in some instances the pain is very acute and violent; in others collections of pus have been found after death, when no pain was felt. When the pain is seated deep in the substance of the liver, as that possesses little sensibility, the pain is usually obtuse, but when the surface is affected, it is acute, and apt to spread to the diaphragm and lungs, producing cough.

Both ancient and modern nosologists have made a distinction between the symptoms that occur when the inflammation occupies the convex surface of the liver, and those that are present when the disease affects the concave. It is said when great difficulty of breathing, and cough, accompany the pain in the region of the liver, that these symptoms indicate the inflammation to be seated in the superior or convex part; but where the inflammation occupies the concave or inferior surface, which lies contiguous to the stomach and duodenum, there is more sickness and vomiting; and moreover, the pain is not so violent in the region of the organ as in the other instance.

My own observations during a practice of many years in the West Indies, (where hepatitis is a disease of frequent occurrence,) as well as in England, do not permit me to say that the symptoms which have just been pointed out, are so unequivocal as has been represented by nosologists.

It seems probable, says Dr. Cullen, that acute hepatitis is always an affection of the external membrane of the liver, and that the parenchymatic is of the chronic kind.

The chronic species is usually accompanied with a morbid com-

plexion, loss of appetite and flesh, costiveness, indigestion, flatulency, pains in the stomach, a yellow tinge of the skin and eyes, clay-coloured stools, high-coloured urine, depositing a red sediment, and ropy mucus; an obtuse pain in the region of the liver, extending to the shoulder, together with a sense of weight, unusual fulness, and some enlargement and hardness of the organ, and not unfrequently with a slight difficulty of breathing. In some cases of chronic inflammation of the liver, the pulse has been observed to intermit, and probably induced either by the blood through the hepatic artery being obstructed by the scirrhosity; by an accumulation of it in the branches of the vena portarum; or by bile in the hepatic ducts.

These symptoms are, however, often so mild and insignificant, as to pass almost unnoticed, as large abscesses have been found in the liver upon dissection, which in the person's life-time had created little or no inconvenience, and which we may presume to have been occasioned by some previous inflammation.

We may readily distinguish hepatitis from pneumonia by the pain in the former extending into the shoulder; by the sallowness of the countenance; by the cough being unaccompanied by expectoration; and by the less degree of dyspnœa. The heat and pain not being increased upon taking any thing into the stomach, its being able to retain whatever liquids or medicines are received into it, without the immediate rejection of them, and the less prostration of strength, will distinguish it from gastritis. Hepatitis may be discerned from spasm on the gall-ducts, by there being no nausea; by the pain being permanent; by the pulse being 100 and upwards in a minute; and by the patient always preferring to keep the body in a straight quiescent posture; whereas the greatest ease, when there is spasm on the gall-ducts, is obtained by bending the body forward on the knees.

Hepatitis, like other inflammations, may end in resolution, sup puration, gangrene, or scirrhus, in which the liver becomes swelled and hard; but its termination in gangrene is a rare occurrence. It is frequently accompanied with chronic obstruction. Its tendency to run into suppuration is not so great in this country as in warm climates. Indeed it is a rare occurrence here. The period of sup puration is influenced by the degree of inflammation, the season of the year, climate, and the remedies that have been employed. Scirrhus may exist in the liver without previous active inflammation, as in those who have long resided in the East or West Indies. Indeed a scirrhosity of the liver most generally arises from this cause, and by an abuse of ardent spirits.

The disease is seldom attended with fatal consequences of an immediate nature, and is sometimes carried off by an hemorrhage from the nose or hemorrhoidal vessels; and likewise by sweating, by a diarrhœa, or by an evacuation of urine, depositing a copious sediment. In a few instances it has been observed to cease on the appearance of erysipelas in some external part. The most favourable signs are a gradual abatement of the pyrexial symptoms; an improvement in the complexion, the strength not much reduced by the remedies, return of the appetite, and an increase in the bulk of the body. Intensity of pain in the region of the liver, a full and frequent pulse, considerable heat, thirst, dry skin, costiveness and frequent rigors denote approaching suppuration: a diminution of pain, weight in the organ, increase of the evening paroxysm of fever, flushings of the countenance, propensity to night sweats and other hectic symptoms, point out that it has absolutely taken place. Continual hiccups, cold extremities and a sinking pulse indicate gangrene.

When suppuration takes place, the matter is sometimes discharged by the abscess breaking outwardly, in consequence of an adhesion having been formed to the neighbouring parts, but in some cases, the contents of the abscess make their way into the stomach, or bowels, and then the patient voids very offensive matter, either by vomiting or stool. In others again, the discharge takes place through the diaphragm into the thorax, or directly into the abdomen, so as to prove quickly fatal.

On dissection, the liver is often found much enlarged and hard to the touch, its colour is more of a deep purple than what is natural, and its membranes are more or less affected by inflammation. Dissections likewise show that adhesions to the neighbouring parts often take place; and that large abscesses, containing a considerable quantity of pus, are often formed in its substance. Biliary calculi are now and then met with. In a few instances, the livers of those who have died of this disease have been found in a putrid state, resembling a honeycomb.

What constitutes great difficulty, in managing hepatitis is, that in many cases the symptoms which are primary and indicative of inflammatory affection, are but very slightly marked, even when it is in such a degree as to run with readiness into suppuration and particularly in the East and West Indies. The pain in the side is not constant or acute, the patient himself takes little notice of it, seldom mentions it unless he is asked about it, and when questioned concerning it, he only tells you, perhaps, that he has felt at times slight pains about the pit of the stomach, or in the right side. It is only by observing the secondary symptoms, such as a diarrhœa, or short dry cough, and pain felt at the top of the shoulder, or that there is a degree of fulness or tenderness on pressing on the organ a little hard, with some yellowness of the eyes and countenance, that the true state and nature of the disorder is to be ascertained in such cases.

During the inflammatory stage of acute hepatitis it will be proper to adopt bleeding, proportioning the quantity which is taken away to the severity of the pain, and the degree of fever that is present; and repeating the operation very soon again if the symptoms run high. By neglecting to bleed under such circumstances, there will be danger of suppuration quickly ensuing. In warm climates,

general bleeding may be used with greater moderation than in cold ones. After venesection in due quantity, we should give proper doses of hydrargyri submurias with jalap, or other cathartics.* These steps being taken, we may recommend warm fomentations to be applied over the part which is painful, renewing them as often as they become cold. In very severe cases, a warm bath may be advisable. The application of leeches or cupping will also be proper.

Some practitioners disaprove of bleeding from the system in this disorder, and recommend in its stead to draw blood from the neighbourhood of the part, by means either of leeches, or scarifications and cupping, which may be the preferable way in those cases which are unattended with much pain or pyrexia, or where the disease has followed a bad intermittent or remittent fever, and consequently the patient is in a cachectic state, but in those where the pain is acute, the pulse full and strong, and the febrile heat and thirst are considerable, copious and repeated venesection at an early period of the disease will be necessary. It will, however, be better to take away at once, a quantity proportioned to the age and temperament of the patient, and the degree and extent of the disease, than by repeated small bleedings. It will be proper also in bleeding, to make a large orifice, as physicians have been struck at all times with the effect produced by taking the blood from a large orifice[†] in inflammatory diseases.

If the symptoms do not abate in consequence of these means, a large blister applied over the region of the liver will be likely to prove serviceable. Should it be inclined to heal up too rapidly, or before the desired intention is obtained, a fresh one must be laid on. A succession of blisters will be far preferable to keeping open the first one with any kind of stimulating ointment. A saline draught[‡] with a little of the potassæ nitras taken every three or four hours, may have a very good effect.

In every case of acute hepatitis, the whole of the antiphlogistic plan is to be rigorously pursued, particularly where the febrile symptoms run high and endanger a termination in suppuration; and therefore it will be understood that the intestines are to be kept perfectly open with gentle purgatives, such as solutions of the neutral salts, or jalap with the submuriate of mercury administered from time to time. Fomentations both external and internal will be good auxiliaries, as also the general warm bath.

As in other inflammatory complaints, we may excite a diapho-

+. See Dr. George Fordyce's Fourth Dissertation, p. 50. Fifth ditto, p. 15.

* R. Infus. Scnnæ Zjss. Magnes. Sulphat. Ziij. Tinct. Sennæ. Syrup. Rosæ äå Zj. M. Haustus.

‡ R. Haust. Salin. Zjss. Potassæ Nitratis gr. x.—xv. Antimon. Tartarizat. gr. 1-6th. Syrup. Althææ Zij. M. ft. Haustus.

resis by means of nauseating doses of tartarised antimony, to which we may join the nitrate of potass. The pediluvium, with a plentiful use of mild diluent and cooling liquids, will also be proper.

In acute hepatitis, when after having strictly pursued the antiphlogistic course which has been pointed out for tour or five days, the disease is found not to give way, we should call in the aid of mercury. Some practitioners, particularly in the East and West Indies have recourse to it on the first attack, but the most judicious do not in general use it to effect a mercurial operation until the urgent inflammatory symptoms have been somewhat subdued by an antiphlogistic treatment. In every inflammatory affection of the liver, and where febrile excitement is present, but more particularly in northern climates; although it may be advisable to employ mercury as a purgative at the commencement of acute hepatitis, still I am of opinion that we should not then use it with the view of promoting salivation. The remedy in question when properly used is certainly attended with wonderful efficacy, but it appears improper on the first attack of acute hepatitis, which like other visceral inflammations, readily yields in Great Britain, to the ordinary plan of depletion.*

We may begin the mercurial course at the expiration of the fourth or fifth day of the disease. The most proper way of introducing mercury into the system will be, by rubbing in a small quantity of the ointment (perhaps about one drachm) in the neighbourhood of the part affected every night, until a slight degree of salivation is excited, or rather until some very obvious effect is produced on the constitution; by which means we shall in general be able to disperse the swelling and hardness. It will be advisable to rub the ointment on the side, in preference to any other part, because some advantage may possibly be derived from the mere friction.

If rubbing in the mercury in the neighbourhood of the part is attended with any pain or inconvenience to the patient, the unction may then be applied to the groins, taking care however not to carry it much beyond the point bordering on salivation. With the view of assisting the discussion of the inflammation, and obviating any severe effects from the use of mercury, some gentle purgative, such as a solution of any neutral salt in an infusion of senna, may be taken every third or fourth morning.

A modern writer mentions[†] that it is by no means sufficient to render the mouth sore by mercury; it must be carried to the extent of producing a copious salivation, as the disease never yields till the saliva flows freely. In this opinion I believe he is singular, but indeed the generality of the East India practitioners seem to carry the point too far.

Should we wish the mercurial action to be soon effected, we may

- * See Dr. Saunders's Treatise on Diseases of the Liver.
- + See Medical Sketches, by James M'Gregor, M. D.

employ mercury internally as well as externally, and to make its effect the more certain, we may join small doses of opium with it, administering them in the form of a pill.* If we find the submuriate of mercury not to answer our wishes, we should substitute the pilula hydrargyri, the patient taking one or two every night at bedtime, as may be judged necessary. In hepatic derangements, this remedy has of late years been very extensively and usefully employed in the United Kingdom.

If the disease yields readily, a short course of mercury will be sufficient; but if not, its use ought to be continued for, perhaps, five or six weeks.

When assistance has not been procured in due time, or the means which have been employed to carry off the inflammation in the liver have not been attended with the desired effect, and suppuration has ensued, we must endeavour to promote the formation of proper pus, and the discharge of the abscess externally.

To effect the first of these intentions, the patient should be directed to take a drachm of the powdered bark of cinchona every two or three hours, using at the same time a generous nutritive diet, with a moderate quantity of wine, which course ought to be continued until the suppuration is completed, and to promote the second intention, a large emollient poultice should be kept constantly over the part, well fomenting it twice a day, previous to the application thereof. When the tumour points outwardly, and has become somewhat soft, with evident fluctuation, we should open it in the most dependent part, taking care to prevent the wound from closing until all the matter is discharged. 'The opening may be made through the external integuments with a scalpel, and on reaching the abscess it may either be touched with a lancet, or be pierced with a trocar, which may be the preferable way, as we shall thereby have it in our power to evacuate the matter slowly, and gradually, which in large collections is a point of importance, and therefore deserving of attention. Suppuration of the liver is a disease of such frequent occurrence in the East Indies and other warm climates, that the practitioners there are become very expert at this operation, and frequently perform it with safety when the tumour does not point at all, judging merely by the preceding progress of the case, and the degree of fulness in the hypochondrium.

Abscesses in the liver, sooner heal when opened, than similar affections in other parts of the body, and perhaps with less inconvenience; and therefore, whenever we have good grounds for suspecting that matter has formed in this viscus, we may advise an

 * R. Hydrargyr. Submur. Opii
 Camphoræ āā 3j. Syrup. Simpl. q. s. M.
 ft. Massa in Pilulas æquales lx. distribuenda. Capiat j. vel ij pro dos.

Vel B. Hydrargyr. Submuriat. 3j. Opii Purif. 3ss. Antimon. Tartarizat. gr. v. Syrup. Simpl. q. s. M. ft. Massa in Pilul. Ix. divid. j. manne et nocte quotidie sumenda, opening to be made into the abscess, whether situated on the convex part of it or not, in preference to suffering it to break internally, by which its contents must be evacuated into the abdomen, to the almost certain destruction of the patient.

The common plan of cure in chronic hepatitis is by mercury, and it is certainly the most effectual practice. It should be given in small doses and slowly, so as to keep up a brassy taste in the mouth for a considerable time, as it promotes the secretion of bile, and excites the extreme vessels on the surface. To increase the latter effect, it has, however, been found useful to combine it with a small proportion of antimonial powder, as likewise of opium, to protect the bowels from irritation.

The next most salutary process is to keep up the regular peristaltic motion of the intestines, and excite the mouths of the excretory ducts of the liver. With this view one or two of the pills prescribed below* may be taken occasionally at bed time.

Our attention is at the same time to be directed to the cuticular discharge, which ought to be promoted by the most gentle means, such as moderate exercise and flannel next to the skin. When hepatic obstructions exist, with too great a determination to the bowels, keeping them in an irritable state, the utility of flannel is apparent. The assiduous and frequent application of the flesh brush, or friction with the hand over the hypochondriac region, will be found to excite the healthy action of the biliary organ in no slight degree. A tepid bath will be useful, but some caution will be requisite in avoiding subsequent chilliness. Warm mineral waters may also be taken internally.

When there is much local uneasiness, repeated blisters may be had recourse to with some advantage. General bleeding is never necessary in chronic hepatitis: in a few instances, topical may be serviceable.

In that species of diseased liver which arises from an immoderate use of vinous or spirituous liquors, a mercurial course has been objected to by Dr. Trotter. In the tubercular or scirrhous liver, he tells us,[†] it had seldom appeared to him to be of any service, beyond its action in keeping the bowels open, when costiveness was to be guarded against. My own experience, however, does not lead me implicitly to adopt this conclusion; on the contrary, in more than one instance of incipient scirrhous liver, slightly complicated with dropsy, I have seen mercury employed with advantage.

+ See his Essay on Drunkenness, and its Effects on the human Body.

* R. Extract. Colocynth. C. 3j. Hydrargyr. Submur. Jj. Antimon. Tartarizat. gr. iv. Ol. Carui gutt. v. Syrup. Simpl. q. s. M. ft. Pilulæ xxx.

Mercury, however, will not fail to prove injurious in those cases where the structure of this viscus is considerably destroyed.

We have been informed, that of late the nitric acid largely diluted with water and mucilage or syrup,* has been used in the East Indies in chronical affections of the liver, and it is said with much benefit.

As an auxiliary remedy, it certainly may be employed with safety and advantage. Where the disease arises in a person of a scorbutic habit, there is no doubt that the use of mercury would be highly improper, as it would infallibly increase the symptoms, and hasten the fatal termination thereof; and in such cases, the nitric acid may be given with much advantage, as it will not only relieve the hepatic affection, but may likewise, in some degree, amend the scorbutic tendency.

In the treatment of chronic inflammation of the liver, great commendation has been bestowed upon the taraxacum (dandelion) by a modern writer,[†] who tells us that he has seen the most decided advantage, both in incipient scirrhus of the liver, and also in several chonic derangements of the stomach, in the dose of half a drachm of the extract, twice a day. Either a strong decoction, or the fresh expressed juice, in doses from two ounces, to four, two or three times within the twenty-four hours, will, however, be found more active preparations.

The diet best adapted for persons labouring under hepatitis, is such as is attenuant, nutritive, and easy of digestion; avoiding salted meats and greasy substances. By degrees it may be improved by the addition of broths, light animal food, &c. until health is perfectly restored. He who labours under obstructed liver, and hopes to prolong his existence, must abandon what are called the pleasures of the table, and observe a rigid temperance with respect to diet. If wine is drank, it ought to be diluted with water, but in most cases this last alone will be the best beverage. Malt liquors will seldom agree, and spirituous ones ought to be shunned as poison. Late hours and night air ought to be cautiously avoided.

Such as labour under chronic affections of the liver in India, or the West Indies, should never return to Europe in the winter. Those of the former who cannot undertake the long and expensive voyage to Europe, ought to change a continental for an insular situation. The most proper places will be Prince of Wales's Island, which enjoys a milder air, and a lower range of temperature than any of the Presidencies, or St. Helena, which aproximates more to the climate of Europe than that of any other inter-tropical situation.

+ Dr. Robert Pemberton's Treatise on Diseases of the abdominaal Viscera. c. 42-

* R. Acid. Nitric. M. viij —x. Aq. Puræ 3xij. Syrup. Cort. aurant. 3ij. M. ft. Haustus ter quaterve die sumendus.

Those of the West Indies may go to America, and they will be likely to experience considerable benefit from the voyage and sea air.

The complicated diseases which are often brought on by a long residence in warm climates, affecting the secretion of bile, the functions of the stomach and alimentary canal, and which generally produce organic derangement in some part of the hepatic system, often receive much benefit from the Bath waters, if used at a time when suppurative inflammation is not actually present; and they will certainly prove a good auxiliary to other proper means.

Cheltenham water may also be taken with singular advantage by those who labour under any chronic affection of the liver, and this spring is indeed the resort of most of those who have had their biliary organs injured by a long residence in a warm climate. This water, besides containing salts of a purgative nature, is likewise a chalybeate, and the iron is suspended by carbonic acid, of which gas the water contains about an eighth. Its great efficacy, however, in chronic hepatitis, is owing to the gentle continued purging which it excites.

Persons of a bilious habit, and who are at the same time costive, will find much benefit by taking two or three of the aperient pills here* recommended, at night, or in the morning, as necessity may require.

SPLENITIS OR INFLAMMATION OF THE SPLEEN.

This disease comes on with rigors succeeded by heat, thirst, and other febrile symptoms; soon after which an acute pain is felt in the left hypochondrium, that is much increased when pressed upon. In its other symptoms, it much resembles hepatitis. Like the liver, the spleen is often attacked with chronic inflammation, and then becomes indurated and enlarged.

We know by experience that a turgid condition of this viscus may continue for many months, during which time the pain may possibly be acute, and the swelling perceptible under the spurious ribs, and yet no fever may attend.

The causes of the disease are most generally the same with those of other inflammatory diseases; but enlargements of the spleen are frequently the consequence of long-continued intermittents; and these, as well as inducations of the liver, are called ague-cakes,

> * R. Extract. Colocynth. C. Zi. Jalapæ 3ss. Antimon. Tartarizat. gr. iv. Sapon. Venet. 3j. Ol. Essent. Carui M. viij. Syrup. Rhamni q. s. M.

ft. Massa in pilulas xL, distribuenda

They arise, no doubt, from too great a determination of blood to these viscera during the several attacks of the cold fits.

With respect to the prognosis in splenitis, it need only be observed, that, like other inflammations, it may terminate either in resolution, suppuration, or scirrhus. Sometimes it is carried off by a vomiting of dark-coloured matter, resembling coffee-grounds; sometimes by a diarrhœa, and sometimes by a hemorrhage from the hemorrhoidal vessels. Where it terminates in suppuration, and the contents of the abscess are evacuated in the cavity of the abdomen, the event may prove fatal sooner or later; but a simple enlargement of the spleen is often supported for many years without any very great inconvenience or hazard to the patient.

During the acute stage of splenitis we must adopt the antiphlogistic plan by general and topical bleedings, by purging frequently with the submuriate of mercury combined with jajap, and by the repeated application of a blister over or near the part affected. If the inflammation should terminate in suppuration, the abscess is to be encouraged to discharge its contents externally, by fomentations and poultices. Where its termination is in enlargement and induration, or scirrhus, we must employ mercury at an early period, both as a purgative and deobstruent, in the manner advised for the removal of chronic inflammation of the liver. The nitric acid may also be tried.

NEPHRITIS OR INFLAMMATION OF THE KIDNEYS.

NEPHRITIS, properly considered, appears to be of two kinds; the one arising from the general causes of inflammation, and being seated principally in the external membrane of the kidney; the other occasioned by the stimulus of gravel or a stone in the pelvis of it, and the inflammation occupying the interior parts. It is, however, only the first of these that I mean here to investigate; the other will be noticed under the head of Calculus.

This species of inflammation may be distinguished from the colic, by the pain being seated very far back, and by the urine being of a deep red colour, voided frequently, and in small quantity at a time; and it may be known from rheumatism, as in nephritis the pain is not much increased by motion of the body.

It is to be distinguished from a calculus in the kidney or urelet, by the symptoms of fever accompanying, or immediately following, the attack of pain, and these continuing without any remarkable intermission; whereas in a calculus of the kidney or uterer, they do not occur until a considerable time after a violent pain has been felt. In the latter case too, a numbness of the thigh, and a retraction of the testicle, on the affected side, usually take place, together with a constant nausea and vomiting.

Nephritis is to be distinguished from lumbago by the seat of the complaint, discovered upon pressure, by the dysuria and micturition, by its being frequently attended with vomiting, and by the

pain extending along the course of the ureter, and not being much increased on motion, or by an erect posture.

The causes which give rise to this species of nephritis are, external contusions, strains of the back, acrids conveyed to the kidneys in the course of the circulation, violent and severe exercise either in riding or walking, exposure to cold, and sand or stone in the kidney. In some habits there is an evident predisposition to this complaint, particularly the gouty; and in these, there are often translations of the disease to the kidneys, which very much imitate nephritis. In plethoric and inflammatory habits, an immoderate use of spirituous liquors may give rise to nephritis.

An inflammation of the kidney is attended with a sharp pain on the affected side, extending along the course of the ureter, and there is a frequent desire to make urine, with much difficulty ... passing it; the body is costive, the skin is dry and hot, the patient feels great uneasiness when he endeavours to walk or is upright, he lies with most ease on the affected side, and is incornanced with nausea and vomiting, and there are often costiveness and colic pains.

In forming an opinion as to the event, we are to draw our conclusion from the severity of the symptoms, and 'rom the quantity and appearance of the urine which is voided. When the disease is protracted beyond the seventh or eight day, and the patient feels an obtuse pain in the part, has frequent returns of chilliness, and shiverings, there is reason to apprehend that matter is forming in the kidney, and that suppuration will ensue. Remission of pain, fever, and tension, followed by a copious secretion of high-coloured mucous urine, universal diaphoresis, or a flow of blood from the hemorrhoidal veins, are favourable symptoms.

The terminations of nephritis are of the same nature as other inflammations. In slight and favourable cases, resolution may be obtained; but where the disease has continued with considerable violence for upwards of a week, suppuration may be apprehended. It may happen, however, that when the disease has been kept down by proper remedies, resolution may take place as late as the fourteenth day. It is marked by the disappearance of the fever, and all the symptoms. Suppuration is marked by a remission of the pain, with rigors, throbbings, and hectic fever: in some cases, pus is discharged with the urine.

Nephritis has been known to terminate in gangrene; but this is very rare. The occurrence is characterized by sudden cessation of the pain, after it had long resisted every remedy; with sinking of the pulse, cold sweats, &c. as in other cases of gangrene.

Another termination of the disease is scirrhus, or enlargement and hardening of the kidney. Sometimes nephritis gives rise to gravellish complaints, probably from extravasated blood, or lumps forming a nucleus.

Dissections of nephritis show the usual effects of inflammation on the kidney, and they likewise often discover the formation of

CLASS 1.

abscesses, which have destroyed its whole substance. In a few instances the kidney has been found in a scirrhous state, and prodigiously enlarged; in others nearly wasted away.

On the first coming on of this complaint, a quantity of blood proportionable to the severity of the pain, and the age and habit of the patient, ought immediately to be taken away; and if the first bleeding does not afford considerable relief, the operation should be repeated on the same day, or on the next at farthest. Topical bleeding with several leeches will also be proper.

After bleeding, we may advise flannel cloths, wrung out of a warm decoction of emollient herbs, or a bladder filled with warm water, to be kept constantly applied over the part which is painful; and by way of internal fomentation, an emollient clyster may frequently be injected. The patient is at the same time to be directed to drink plentifully of mild diluents, such as barley-water, thin gruel, whey, linseed or marsh-mallow tea, &c.

The nitrate of potass is a good antiphlogistic medicine in most internal inflammations; but in nephritis its use has been supposed to be very doubtful, on account of its passing quickly by the kidneys, and irritating them.

The intestines are to be emptied by gentle purgatives,* employed as frequently as the occasion may require, in addition to emollient clysters.

Should these means have been adopted without affording relief to the patient, he ought then to be put frequently into a warm bath, continuing him in it for about ten minutes each time.

Mild diaphoretics, such as the saline medicine combined with nauseating doses of tartarised antimony, will at the same time be proper.

When the febrile symptoms do not run high, and the inflammation has been subdued by a vigorous adoption of antiphlogistic remedies, opiates may be used occasionally to soothe pain, and may be added to the clysters. In nephralgia, they are very important remedies, but not in pure nephritis.

In nephritis the application of blisters would be improper. They are apt to affect the urinary organs and vessels, and to occasion much irritation, and would consequently increase the inflammation. Sprinkling the surface of blisters with camphor is said to prevent any irritation of the kidneys; but never having observed such an

R. Mannæ Optim. 3ss. Potassæ Tart 3iij. Aq. Fervent 3iss. Tinct. Sennæ 3j. M. ft. Haustus.

R. Infus. Sennæ Ziss. Mannæ Ziij. Tinct Jalapæ Zi. M. ft. Haustus. Ro. Ol. Ricini Zj. Mucil. Gum. Acaciæ. Aquæ Fænicul. äā Zss. Tinct. Jalap. M. xxx. M. ft. Haustus.

ORDER II. INFAMMATION OF THE BLABDER.

effect, I will not pretend to attest its efficacy. Rubefacient liniments over the region of the kidney may perhaps be of some service.

It has been mentioned that a difficulty of making water is one of the symptoms attendant on this disease: to obviate it, some practitioners give heating diuretics, such as turpentine, balsams, &c. The practice seems very improper, and ought not to be followed, as it will be more advisable to apply warm fomentations over the region of the bladder and kidney, to inject emollient clysters with an addition of opium, and to make the patient drink frequently of warm diluents.

A decoction of the dried leaves of the peach-tree (Amygdala Persica Linn.) prepared as mentioned under the head of Hæmaturia, and drank in the quantity of a pint a day, has been found a very useful remedy in many cases of nephritis.

When the urine deposits a quantity of muco-purulent matter, showing that the inflammation has terminated in a suppuration, or that an ulcer has already formed in the kidney, balsamics and detergent medicines, with a long-continued course of chalybeate waters, but more particularly those of the Bristol Wells, will be very proper. The cinchona bark may also prove serviceable.

One of the best medicines, however, with which I am acquainted in such cases, is the uva ursi, which may be given in doses of half a drachm, or a drachm, three times a day. I have tried it in several instances, and in general with a happy effect.

Where an inflammation of the kidney has arisen from the stimulus of a stone or large piece of gravel lodged there, we should have recourse to the additional means advised under these particu lar heads.

In nephritis, every kind of food which is of a stimulating nature ought carefully to be avoided, and such only as is lenient and nutritive should be used; as every thing which is heating or acrid proves a stimulus to the kidneys. Emollient and thin liquors should be drank plentifully, and the patient should take frequently small draughts of them notwithstanding the vomiting, as nothing so safely abates the inflammation, after proper evacuation by bleeding, as copious dilution.

Those who are liable to frequent returns of the disease, or to obstructions in the kidneys, ought carefully to avoid getting wet in the feet, as likewise all exposures to cold; they ought to lie on a mattress in preference to a feather-bed; their exercise should be moderate, and they should use no kind of wine which abounds with tartar.

CYSTITIS, OR INFLAMMATION OF THE BLADDER.

TENSION and pain over the pubes, with a frequent desire of making water, difficulty in voiding it, or a total suppression, together with tenesmus and pyrexia, mark this disease.

It is seldom a primary affection, but arises in consequence of inflammation in the neighbouring parts. It is sometimes, however, occasioned by a suppression of urine and consequent over-distention of the bladder, or by a stone of considerable size lodged in it.

The treatment advised in nephritis, or in ischuria and dysuria, will be proper here, except that we should not give liquids in great quantities, lest we distend the bladder beyond what it is capable of bearing.

In consequence of previous inflammation from some exciting cause, the mucous membrane of the bladder now and then becomes thickened, indurated, or ulcerated; and a considerable quantity of mucus mixed with pus, passes off with the urine, giving to it the appearance of whey, and now and then blood is discharged.

In the treatment of such cases, we are to prevent any collection of fæces in the rectum by means of some cooling laxative taken from time to time; to allay irritation in the organ by injecting into it now and then some emollient decoction by means of a vesicæ lotura, and to abate pain by small doses of opium. Some of the detergent balsams, such as the copaiba, terebinthina Canadensis, &c. may likewise be advisable. Where we have reason to suspect scirrhosity, the extractum conii, or hyoscyami, will be more proper medicines in addition to the former.

PERITONITIS AND HYSTERITIS.

INFLAMMATION of the peritoneum, and also that of the uterus, as belonging to the class of pyrexiæ, ought properly to have succeeded cystitis; but as they occur most frequently to women after delivery, they have been placed among the diseases of the puerperal state.

PODAGRA, OR GOUT.

HEREDITARY, arising without any apparent external cause, but preceded generally by an unusual affection of the stomach; pyrexia, pain at a joint, particularly of the great toe, infesting the articulations of the feet and hands; returning at intervals, and often alternating with affections of the stomach, or other internal parts, are assigned by Dr. Cullen as the characteristics of gout.

A morbid action of a peculiar or specific nature seems to take place in the disease.

Of the gout there are four species or varieties: the regular, atonic, misplaced, and retrocedent.

The only disorder for which gout can possibly be mistaken is the rheumatism, and cases may occur wherein there may be some difficulty in making a just discrimination; but the most certain way of distinguishing them will be to give due consideration to the predisposition in the habit, the symptoms which have preceded, the parts affected, the recurrences of the disease, and its connection with the other parts of the system; which circumstances are usually different in the two diseases. In the gout, the pains generally attack the small joints, and are at the same time less inclined to shift; but when they do, they usually seize the corresponding limb, or some of the viscera; the parts are more red and swollen than in rheumatism, and the dyspeptic symptoms which rarely precede rheumatism, are present in a considerable degree for some days preceding the taking place of a fit of the gout.

Rheumatism and gout are, however, sometimes combined, in which cases, a diagnosis is neither necessary nor possible.

The attacks of gout are chiefly in the spring of the year, and the beginning of winter, and the disease seldom appears at an earlier period of life than from five and thirty to forty. When it does, it may be presumed to arise in general from an hereditary predisposition, susceptibility, or constitutional bias.

Gout chiefly attacks men, and particularly those who live well, and lead a sedentary life; those who are addicted to literary pursuits; those who keep late hours, or who are in the decline of life; but we meet with it now and then in females of a full and robust habit of body. Men who are employed in constant bodily labour, or who live much upon vegetable food, as well as those who make use of wine and other fermented liquors very sparingly, are not often afflicted with the gout. Eunuchs are seldom attacked by it.

The exciting causes of the gout may be divided into those which induce a plethoric state of the body, and those which occasion weakness of the body in general, or of the stomach in particular. Among the latter may be enumerated intemperance of every kind, late hours, intense application to study, long want of rest, much grief or anxiety of mind, great sensuality, long continued fatigue, exposure to cold, particularly by getting wet in the feet, too free a use of acidulated liquors, a sudden change from a full to a spare diet, excessive evacuations, violent passions of the mind, &c. A full diet of animal food, ragouts, and rich sauces, with a free use of spirituous and fermented liquors, particularly of wines abounding with tartar, together with indolence and inactivity, are the causes which give rise to corpulency, and a full habit of body; hence the frequency of gout among the rich.

Dr. Darwin mentions, it is a common opinion that this disease is as frequently owing to gluttony in eating, as to intemperance in drinking fermented or spirituous liquors; but that he has never seen any person afflicted with the gout who has not drank freely of fermented liquors, as beer or wine; though, as the disposition to all the diseases which have originated from intoxication is in some degree hereditary, a less quantity of spirituous potation will induce the gout in those who inherit the disposition or constitutional bias from their parents.

A fit of the gout is sometimes brought on by severe exercise or walking far; and sometimes by a sprain, and that the disease occasionally takes place from an hereditary predisposition or susceptibility is beyond doubt, as youths of a tender age, and females who have been remarked for their abstemiousness, have been attacked with it.

A peculiar saline acrimony existing in the blood, in such a proportion as to irritate and excite to morbid action the minute terminations of the arteries, in certain parts of the body, has been assigned by some physicians as the proximate cause of gout. Dr. Cullen supposed it to be a loss of tone in the extremities of the system while it is in a vigorous and plethoric state, and the energy of the brain still retains its vigour. Dr. Darwin thought that it arises from the irritability or defective irritation of some part of the system, the consequence of which is torpor and inflammation.

The opinion most generally entertained by modern physicians is, that the gout proceeds from an accumulation of humours in the relaxed vessels of the ligaments and tendons of the joints; but concerning the nature of those humours, different opinions are entertained, one looking on them as a morbid secretion, and others considering them to be mere blood.

The gout has appeared in some instances to be under the infuence of the imagination, for terror suddenly excited, such as by the house of the patient taking fire, has been known in a few minutes to restore the use of his limbs, and admit of his escape with great ease.

A paroxysm of regular gout sometimes comes on suddenly, without any warning; at other times it is preceded by an unusual coldness of the feet and legs, a suppression of perspiration in them, and numbness; or by a sense of pricking along the whole of the lower extremities; and with these symptoms the appetite is diminished, the stomach is troubled with flatulency and indigestion, a degree of torpor and langour is felt over the whole body, great lassitude and fatigue are experienced after the least exercise, the body is costive, and the urine pallid. Some previous affection of the stomach or dyspepsia is almost constantly met with.

On the night of the attack the patient perhaps goes to bed in tolerable health, and after a few hours is awakened by the severity of the pain, which has affected either the joint of the great toe, the heel, calf of the leg, or perhaps the whole of the foot; and this becoming at length still more violent, is succeeded by rigors, and other febrile symptoms, together with a severe throbbing and inflammation in the part. Sometimes both feet become swelled and inflamed, so that neither of them can be put to the ground, nor can the patient endure the least motion without suffering excruciating pain.

Towards morning he falls asleep, and a gentle sweat breaks out, and terminates the paroxysm, a number of which constitutes what is called a fit of the gout, the duration of which will be longer, or shorter, according to the disposition of the body to the disease, the season of the year, and the age and strength of the patient.

When the paroxysm has thus taken place, although there is an alleviation of pain at the expiration of some hours, still the patient

is not entirely relieved from it, and for some evenings successively he has a return both of pain and fever, which continue with more or less violence until morning.

In time the paroxysms, however, prove more mild every day, till at length the disease goes off either by perspiration, urine or some other evacuation; the parts which have been affected becoming itchy, the cuticle falling off in scales from them, and some slight degree of lameness remaining.

At first, an attack of gout occurs, perhaps, only once in two or three years; it then probably comes on every year, and at length it becomes more frequent, and is more severe and of longer duration each succeeding fit.

In the progress of the disease various parts of the body are affected, and translations take place from one joint or limb to another, and after frequent attacks the joints lose their strength and flexibility, and become so stiff as to be deprived of all motion. In some instances, little swellings of a very hard nature arise in the joints of the fingers, to which a late writer* has applied the title of nodosities. Nephritic affections of the kidneys arise also, calculi are produced, and concretions of a chalky nature are formed upon some of the joints, particularly on those of the fingers, owing to a deposit of the same kind of matter in them. The fluid which is so effused is at first white; by degrees the watery and serous particles are absorbed, leaving a substance which is soft and clayey, and that afterwards becomes hard and friable, and when put into acids, is perfectly soluble.

This effusion occurs not only during fits of gout, but likewise in the intervals, and as the extremeties, particularly the hands and feet, are the principal seat of gout, it is there that the greatest accumulations of chalk take place. Though this process is usually preceded by, and accompanied with inflammation, the chalk is never enclosed in a cyst like pus in an abscess. It lies usually in the cellular membrane, in the bursæ mucosæ, or in the cavities of the joint.

The chalky liquid when first secreted, gives to the finger upon pressure with it the feeling of a fluctuation, and cannot be distinguished from the ordinary serous effusion of gout, but unfortunately the absorbents do not take up the chalky particles. The consistence of the liquid, therefore, becomes thicker and thicker, till at last nothing remains but a hard mass. It requires, however, repeated effusions to form any gouty mass of chalk, and the consistence will depend upon its age, and the activity of the absorbents. By repeated paroxysms, the quantity at last accumulated becomes considerable, and seriously augments the sufferings of the patient, by its bulk greatly distends the surrounding parts, and obstructs the motion of the tendons and joints, often occasioning a complete anchylosis. The cutis, when distended to the utmost by frequent

* See Dr. Haygarth's Clinical History of Diseases.

deposits of chalk, sometimes gives way, and an opening is formed, through which a quantity of it is evacuated.

It sometimes happens, that although a gouty diathesis prevails in the system, yet from certain causes no inflammatory affection of the joints is produced; in which case, the stomach becomes partieularly affected, and the patient is troubled with flatulency, indigestion, violent pain, loss of appetite, eructations, nausea, vomiting, and a peculiar sense of cold in the epigastric region; and these affections are often accompanied with much dejection of spirits, and other hypochondriacal symptoms. In some cases the head is affected with pains and giddiness, and now and then with a tendency to apoplexy; and in other cases the viscera of the thorax suffer from the disease, and palpitations, faintings, cramps, and asthma arise. This is what is called atonic gout.

It likewise happens sometimes, that after the inflammation has occupied a joint, instead of its continuing the usual time, and so going off gradually, it ceases suddenly, and is translated to some internal part. The term of retrocedent gout is applied to occurrences of this nature. When it falls on the stomach, it occasions nausea, vomiting, anxiety, or great pain, with a sensation of coldness in the epigastric region; when on the heart, it brings on syncope; when on the lungs, it produces an affection resembling asthma; and when it occupies the head, it is apt to give rise to apoplexy or palsy.

In retrocedent or repelled gout, we generally find the disease on the stomach, producing violent pain, sickness, vomiting, &c., and patients have died in a few minutes after such an attack : indeed the symptoms are so violent, that they generally think themselves dying. It seems closely connected with a spasmodic affection of the stomach.

A third species of irregular gout is the misplaced, which implies where the gouty diathesis, instead of producing the inflammatory affection of the joints, occasions an inflammatory affection of some internal part, and which appears with the same symptoms that attend inflammations of those parts from other causes.

All occurrences of this nature, as well as of the two former, are to be regarded as attacks of irregular gout, and are to be guarded against as much as possible. Cases of misplaced gout are rare.

In a regular fit of the gout, there is seldom any imminent danger; it is only when the disease appears in its irregular or repelled form that danger arises, and in which the stomach, heart, lungs, or head, are affected. In some cases, the whole system becomes weak and languid, dyspepsia and syncope supervene, and the disease terminates in palsy, asthma, or dropsy, appearing most commonly in the form of hydro-thorax. In youth, the disease admits more readily of alleviation than in an advanced period of life, and its attacks may be rendered milder when acquired, than when it proceeds from an hereditary disposition ; moreover, the fit is generally shorter in proportion to the violence of the febrile symptoms and the length of intermission.

When the constitution has suffered great ravages from frequent and severe attacks of the gout, various morbid affections of the viscera are to be observed on dissection: calculi of different sizes and colour are to be found in the kidneys; and on examining the joints which have been rendered stiff and immoveable, it appears as if their motion had been destroyed by the formation of chalky concretions of a similar nature with those lodged in the kidneys. These calculous concretions, or chalk-stones, as they are called, are supposed to be the consequence of local diseased action, and not of systematic origin; or, in other words, that they are only the effects, and not causes, of gouty action.

In a paper read before the Royal Society June 22d, 1797, Dr. Wollaston demonstrated that the concretions which form on the joints of gouty persons are composed of the lithic acid and soda, forming a compound salt, the lithiate or urate of soda. Dr. G. Pearson likewise, in a paper read before the same Society in December 1797, in which he relates the result of the analysis of upwards of three hundred urinary calculi, particularly mentions the existence of this acid in arthritic concretions. The word lithic, borrowed from the term lithiasis, he recommends to be changed to that of uric. Fourcroy also about the same time discovered the uric acid in these concretions.

Notwithstanding the many remedies which have been highly extolled at different times for the cure of gout, it is a fact well established, that not one which has yet been offered possesses any such power; and all that can be done with safety to the patient, is to conduct him through the paroxysm when it has once commenced, afterwards by abstaining from the remote causes, such as full living, acescent food, strong liquors, &c., and making use of gentle daily exercise, to render recurrences of the disease less frequent and more mild than they otherwise might be. In short, temperance and exercise are the most likely means to prevent severe and frequent attacks.

During a paroxysm of the gout, if the attack is severe it may be necessary to confine the patient in bed, keeping the inflamed parts moderately warm, by wrapping them in flannel, wool or fleecyhosiery. He is at the same time to be kept as quiet and free from all irritation as possible, and as gouty people are generally captious from the severity of the pain which they suffer, they should be solaced, and not be thwarted. If the patient is young and plethoric, he should abstain from all sorts of animal food, aromatics and fermented liquors, living on water-gruel, panado, sago, arrow root, and other farinaceous substances. His drink should be some mild diluting beverage, such as barley water, toast and water, or tea. In elderly people, where the tone of the stomach is weak, or where the patient has been in the constant habit of using strong liquors, and of living principally on animal food, a more generous diet,

with a moderate use of wine, may be allowed; and as Madeira and Sherry wines are the least apt to become acid on the stomach, they ought therefore to be used in preference to any other kind.

The fostering of arthritic inflammation by the topical use of increased temperature, or covering the parts with flannel, &c., together with the internal employment of stimulant medicines, with a view to obviate its retrocession, and insure its final extinction on the part affected, is supposed by Dr. Kinglake* to be a very erroneous practice, and as repugnant to the indication of relief furnished by every constitutional feature of the disease.

He tells us, that observation and reflection have forced on his conviction the fact, that, however loose the analogy may be hetween the respective proximate causes of ordinary phlegmonous and arthritic inflammations, the resemblance is sufficiently close in the degree of concomitant temperature. In both, the vascular actions of the system and of the part affected, generate a morbid excess of heat, alike referrible to distempered conditions of motive power. Impressed with the persuasion, that with regard both to inordinate temperature, and to its general as well as topical manifestations, a radical similitude subsists between these nominally different inflammations, it has appeared to him strictly warrantable to institute a perfectly similar plan of cure, viz that of reducing heat by keeping cloths wetted with cold water constantly to the parts affected. In support of the efficacy of this plan he recites several cases which were successfully treated by topically abstracting the stimulus of heat from the parts by water, and such other cold media.

We are further told by him, that he thinks himself justifiable in drawing the following inferences, viz. that a high temperature, whether the cause or effect of the morbid conditions of vital power, which proximately constitute gout, is safely and speedily controllable by the simple application of cold water; that the prevailing opinion relative to the critical nature of that disease on the extremities is liable to much distrust; that the local deposite is not, as commonly supposed, a particular preponderance and detention of the constitutional disorder, but that it originates in the parts themselves, and is thence distributed by associated influence over the system; and lastly, that the longer the local affection endures, the greater probability there will be of morbid sympathies being generated and established on the vital organs, which may terminate in rapid and painful death.

Such is Dr. Kinglake's theory, and being somewhat vague, is not, I think, likely to make many proselytes. Popular prejudice is, moreover, very strong against the remedy recommended by him, and therefore the young practitioner, in particular, should be cautious in advising it.

The application of cold water in gouty paroxysms has not, how-

* See his Treatise on the Gout.

ever, originated with this physician, for it is a mode of treatment noticed by Hippocrates and Celsus, and even by some modern writers.* It is therefore only the revival of a practice which has frequently been brought forward, and again abandoned, from its being somewhat hazardous. If the cooling or refrigerant treatment is ever adopted, I think it should not be ventured upon until the stomach, and other viscera, have shown indubitable signs of performing their functions with their proper and accustomed energy, and till the local inflammation has existed for a day or two; and even then, no greater degree of cold should be applied, or be continued for a longer duration, than will be sufficient to subdue the local inflammation. If, notwithstanding this precaution, symptoms of constitutional disturbance should arise, we ought then immediately to remove the refrigerant application and endeavour to relieve the torpor by suitable stimulants. In no case should the application of cold to the extremities be resorted to without keeping the stomach all the time in a moderate state of activity.

Another physician[†] tells us, that, with regard to external applications in the gout, none out of the many which he had tried, proved so effectual as steam, and occasionally confining the inflamed part in a rarer atmosphere: for which purpose he recommends a steady use of the air pump vapour-bath every other or third day. This treatment, we are informed, has not only the happiest effects on the paroxysms while present, but renders subsequent ones more mild, protracting likewise the intervals between them.

Gout not being, however, a mere local complaint, as Dr. Kinglake and some others seem to imagine, but really a constitutional one, local applications, when resorted to, should, I think, always be joined with internal remedies. Of the two external applications just mentioned, the latter seems to be the safer, although it may not probably remove or carry off inflammation in the limb so quickly as the former.

Blistering, sinapisms, stinging with nettles, burning with moxa, as practised in the East Indies, rubbing the part with camphorated spirits, pediluvium of simple water, a tepid bath of water and muriatic acid, in the proportion of one ounce to a gallon of water, and covering the part with oil-skin, are remedies which have been proposed for bringing a fit of the gout sooner to a termination, when it has been very tedious, but they are all attended with some risk, and therefore ought to be avoided.

To lessen the violence of the inflammation in very severe paroxysms of the gout, topical bleeding has sometimes been employed, and in the young and plethoric, with occasional advantage no doubt, but we should never think of recommending it to the aged and infirm. With respect to drawing blood from the system, this, would only be justifiable in those cases where either the lungs or

^{*} See Mr. Rigby's Treatise on Animal Heat .- Medical Observations, vol. vi.

⁺ See Dr. Blegborough's Communications on Gout, vol. xii. p. 62, of the Medical and Physical Journal.

head are violently affected, from misplaced, or translated gout. Notwithstanding the prejudice which has prevailed against a use of the lancet in gout, some few physicians, (among whom is the late Dr. Heberden) have given it as their opinion, that bleeding is both necessary and advisable, where the inflammation is considerable, and the pains are very acute, and they seem to think that it will weaken the tone of the vessels less, and not be so likely to cause a relapse, as by suffering the violence of the inflammation to continue without a check. As gout seldom, however, occurs but in habits previously debilitated by intemperance, indolence, sensuality, or the like causes, the nicest judgment and strictest caution are requisite in carrying this portion of the antiphlogistic plan into execution.

In arthritic affections, gentle sudorifics* are sometimes of service: they should not however be selected from the stimulant, or aromatic kind; nor be given in a large dose, so as to excite profuse sweating, but only so as to promote and keep up a gentle diaphoresis. Antimonials, or ipecacuanha in small doses frequently repeated, or volatile salines, assisted by diluting liquors and temperate warmth may be employed. In habits not debilitated, the common saline draught with a small quantity of peppermint water, and about eight or ten drops of the liquor antimon. tartarizati may be substituted for the volatile saline.

In gouty paroxysms, where costiveness attends, it will be necessary to have recourse to gentle cathartics, but particularly at their accession, and the most proper, possibly, may be a solution of the sulphate of magnesia in peppermint water, or rhubarb conjoined with a grain or two of the submuriate of mercury. Ever since the days of Sydenham, physicians seem to have been afraid of prescribing purgatives in gout, under the idea of their being likely to prove injurious; but in arthritic complaints, attended by costiveness, as well as much febrile heat, I think the propriety and efficacy of those of a mild nature are very obvious. If the patient is incommoded by acidity in the stomach during a paroxysm of gout, a little magnesia, may be taken once or twice a day to correct it. However much the stomach may be oppressed with putrid sordes,

* R. Pulv. Antimonial. gr. ij. Ammoniæ Carbon. gr. viij. Confect. Rosæ q. s. M. ft. Bolus 3tiis vel 4tis horis sumendus.

Vel

 R. Succi Limon. 3ss. Ammoniæ Carbon. q. s. ad ejus staturationem. Aq. Puræ 3vj. Vini Antimonii M. xij.—xx. Syrup. Cort. Aurant. 3j. M. ft. Haustus 4ta vel 6ta hora adhibendes Vel
 R. Ammoniæ Carbon. gr. x. Succi Limon. q. s.

Succi Limon. q. s. Mistura Camphoræ 3xi. Syrup. Cort. Aurant. 3j. M. ft. Haustus

we should never venture to prescribe an emetic during the paroxysms.

From the severity of the pain in gout, opiates are sometimes resorted to; but when given in the beginning of gouty paroxysms, or where there is much inflammation, they often make them return with greater violence; but in those cases where the person is far advanced in life, has had frequent attacks, and where there is little or no inflammation, but merely restlessness, they may be given with safety and advantage. About two scruples or a drachm of the confectio opii, taken at bed time, may be preferable to the tinctura opii. Opium, taken in doses sufficiently large to ease pain and induce sleep, followed up by suitable and adequate purgatives, may, I think, be safely relied upon in all cases of gout, where there is no indication to forbid their use.

On the termination of a fit of the gout, a fresh paroxysm is to be delayed or rendered less violent by observing great temperance during the intervals; by avoiding the exciting causes of the disease; by moderate regular exercise every day; by avoiding cold, and by strengthening the body. In young persons, a cold bath with moderate exercise afterwards, might probably be used with advantage during the intervals, but in elderly people, or where there is any inflammation of the joints, this remedy should never be recommended. Drinking half a pint daily of the double acidulated soda water, possibly, may have a good effect during the intervals of the paroxysms.

When any swelling and stiffness remain in the joints after the proxysms have ceased, the stimulus of galvanism, or electricity, conjointly with the frequent use of the flesh-brush, may be attended with some benefit.

In consequence of frequent attacks of the gout, assisted, probably, by some peculiarity of the patient's constitution or habit of body, little swellings or nodosities arise on or near the joints of the fingers, for the removal of which we are told by a late writer* that the following indications should be observed, viz. first, to diminish the increased action of the vessels in the part by which the secretion of the morbid matter is performed; secondly, to promote a free perspiration of the part affected; and thirdly, to correct the prevailing disposition to acidity in the prime vie, and in the system in general. To accomplish the first of these indications, leeches are to be applied to the tumefied part, their number being determined by the extent of the tumour and degree of the disease. To obtain the object of the second indication, the part is to be surrounded by a plaster of equal parts of simple diachylon and white soap, the adhesion of which to the skin becomes in a few days so light as to admit the free exit of the perspirable matter through the skin, and which being hindered from escaping farther, condenses on the sur-

* See Observations on the Nature and Cure of the Gout, &c. by Mr. James Parkinson. face of the plaster. To fulfil the third indication, a due attention is to be paid to the mode of living, by avoiding acid and acescent matters, and particularly such fermented liquors as have begun to manifest marks of acescency. To neutralize that acidity which, being present in the stomach, would secure its increase by acting as a ferment, it may be advisable to give the soda in doses from five grains to ten or fifteen in the day.

From the combined influence of these measures it appears, by Mr. Parkinson's account, that the utmost success that hope could look for has been obtained. The gradual diminution, and finally, the complete removal of nodosities which had existed for several months, have been thus procured; while those which had existed for some years have been so much reduced as to allow of considerable motion in joints which had become nearly immoveable.

Dr. Bardsley, physician to the Manchester Infirmary, mentions, in his Medical Reports, that he looks on nodosities of the joints to be more nearly allied to chronic rheumatism that to gout. He has therein given the history of three cases of this nature, in the last of which, after a fair but unsuccessful trial of arsenic, cod-liver oil (a remedy much used in Lancashire,) cinchona, guaicum, and warm bathing, he had recourse to mercurial frictions, and by establishing and keeping up for some time a gentle salivation, with the assistance of tepid bathing, and topical bleedings by leeches, he effected a cure. From this instance he appears to think that mercury is capable of destroying the disease, when in its incipient state.

When gout attacks a part in which there is an accumulation of chalk, and that is highly inflamed, the best application will be an emollient poultice, having previously well fomented with flannels wrung out in the decoctum papaveris made warm. If the cutis opens, yet leaves the chalky effusion confined by the cuticle only, a small puncture may be made. This will permit some portion of the fluid to escape, and more will run out into the poultice, by which means the tension will be removed. When the inflammation has subsided, greater freedom may be used. Some portion of the cuticle may then be removed to facilitate the discharge, and gentle pressure be employed.

During violent paroxysms, if the inflamed part is threatened with gangrene, the cataplasma effervescence (see gangrene) may be substituted instead of the common emollient poultice, after well fomenting with a decoction of cinchona bark, and bruised poppy-heads. The cinchona with aromatics, ammonia, wine and opium, must be exhibited at the same time in doses proportioned to the danger, and the powers of the stomach.

Where ulceration remains behind with chalk at the bottom, after the violence of the fit has subsided in severe attacks, mild dressings only ought to be used; for as gouty habits are always irritable, stimulants, such as the hydrargyri nitrico oxydum or any caustic application might do mischief.

Masses of chalk are sometimes formed, however, on parts so in-

convenient, or occasioning such deformity, that the patient is anxious to get rid of them even at some risk. On favourable occasions of this nature where the constitution is sound and the means recommended by Dr. Bardsley and Mr. Parkinson have failed to produce the intended effect, this may be obtained by destroying the skin with the potassa fusa. After the opening is formed, the sore is to be treated in the common manner.

In irregular, or atonic gout, where no inflammation of the joints is produced, although the gouty diathesis prevails in the system, but the stomach is affected with indigestion, flatulency, acid eructations, and pain, the patient ought not only to avoid all debilitating causes, but should employ proper means for strengthening the system in general, and the stomach in particular.

To support the tone of the system, a proper quantity of animal food ought to be taken, and that which is most nutritive and plain should be preferred. Gout, when in the system, and not regularly formed, requires an excess of animal food to drive it to the extremities, though in some measure it may aggravate the disease should a paroxysm ensue. With the same view, a moderate allowance of wine will be proper; but all kinds of acescent wines, such as hock, claret, &c. ought to be avoided. Maderia and Sherry are those which will be most suitable. If the acidity in the stomach is perceived to be increased by a use even of these wines, weak brandy and water, without any addition of either sugar or lemon, may then be substituted.

To strengthen the stomach, aromatics, the cinchona bark,* and chalybeates, such as the ferri carbonas, ferri sulphas, &c. may be given. (See Dyspepsia.) Cinchona is not apt, when long continued, to produce atony in the stomach, like bitters, and therefore a preference should be given to it over all others, by persons of a gouty habit. Bitters and aromatics certainly give a transient relief; but if long persisted in, they usually produce a bad effect.

Some years ago the Portland powder, (a compound of bitter ingredients, viz. equal parts of the roots of round birthwort and gentian, of the leaves of germander and ground pine, and of the tops of the lesser centaury, all dried) was much used by gouty people, but from having proved pernicious in many instances is now laid aside. Dr. Cullen mentions in his practice of physic, that in every instance which he knew of the exhibition of the Portland

* B. Infus. Rad. Columb. Ziv. Tinct. Cort. Cinchonæ. — Cardam. C. áā Zss. M. ft. Mistura cujus sumat æger Cochl. ij. magna bis terve in die. *Vd*R. Carbonatis Ferri Zij. Pulv. Cort. Cinchonæ Zj. — Cinnam. Compos. Ziss. Syrup. Cort. Aurant. q. s. M.

ft. Electuarium de quo copiat quantitatem juglandis bis in die.

CLASS L.

powder being persevered in for any length of time, the persons who had taken it, were indeed, afterwards free from any inflammation of the joints, but they were soon affected with many symptoms of atonic gout, and all quickly after finishing their course of the medicine, were attacked by apoplexy, asthma, or dropsy, which proved fatal. Dr. Murray, professor at Gottingen, reports in his Apparatus Medicaminum, that he found the Portland powder produce in many instances, apoplexy, palsy, and acute disorders, to gether with difficulty of breathing, a dry cough, &c. which proved suddenly mortal. Dr. Darwin likewise tells us in his zoonomia, that two cases of a fatal termination from a long continued use of bitter medicines, fell under his observation. The daily use of hon in our malt liquors must, he thinks, add to the noxious quality of the spirit in them, and contribute to the production of apoplexy. or inflammation of the liver. It has indeed been observed by many other physicians of eminence, that a long continued and excessive use of bitter remedies, seldom fails to weaken the digestive power of the stomach, so as to produce a loss of appetite and impaired digestion, which has accelerated the death of those who had used them.

The Eau Medicinale d'Husson is a remedy much in vogue at present in gouty attacks, and in some cases it appears to have considerably alleviated the paroxysm, but in a few others, it has produced alarming effects, such as syncope, cold sweats, extreme prostration of strength, excessive evacuations from the stomach and bowels, accompanied with a pulse scarcely perceptible, and a degree of insensibility that indicated approaching dissolution. Such consequences have, however, only ensued, when an improper dose of the nostrum has been taken. Besides possessing the properties of an emetic and a cathartic, it appears also to be endowed with the virtues of a narcotic, as in some instances it seems to act as an anodyne, previous to any sensible evacuation taking place. The remedy consists of some vegetable of a bitter nauseous taste (supposed by some to be white hellebore, by others gratiola, or hedge-hyssop, and again by others to be colchicum* or the common meadow saffron) infused in Spanish white wine, with an addition of tinctura opii. If the veratrum, colchicum, or gratiola, are not the basis, probably the roots of betony (the taste of which is bitter and nauseous, and in a small dose will vomit and purge violently) may be the chief ingredient in the Eau Medicinale.

In the stomachs of gouty people, a morbid acidity, accompanied by heartburn and flatulence is usually to be met with, and even this has been thought to have the power of bringing on the disease. Antacids have therefore been found a useful and salutary class of

[•] Two ounces of the root of colchicum autumnale cut into slices, and macerated in four ounces of proof spirit, until the latter is fully imbued with the properties of the former, is said by Mr. Want, to be the exact composition of the Eau Medicinale.

medicines for gouty persons. Alkalies have been considered as of too acrid a nature, and therefore absorbents are preferred; that most commonly used is magnesia, which proves both absorbent and laxative. To quicken its operation, if found necessary, we may combine* it with a small portion of rhubarb.

Alkalies in various forms, such as the fixed alkali both mild and caustic, lime-water, and soap, have however been employed in gouty habits, and of late the alkaline aerated water has been much used. Since it became common to exhibit those medicines in nephritic calculous cases, it has often happened that they were given to those who were at the same time subject to the gout; and it has been observed, that under a use of these medicines, gouty persons have received relief, and been longer free from attacks of the disease than before.

As a gentle aperient, rhubarb may be employed when costiveness is to be removed. If it disagrees, aloes may be given in the quantity of five or six grains combined with any aromatic,[†] the intent being not to purge, but to keep the bowels regular.

In those cases where gout produces anomalous affections of the head, stomach, and bowels, the greatest benefit may be derived from the Bath water; and it is here a principal advantage to be able to bring by warmth that active local inflammation in any limb which relieves all the other troublesome and dangerous symptoms. Hence it is, that this water is commonly said to produce the gout, by which is meant only, that where persons have a gouty affection, shifting from place to place, and thereby much disordering the system, the internal and external use of the Bath water will soon bring on a general increase of action, indicated by a flushing in the face, fulness in the circulating vessels, and relief of the dyspeptic symptoms, and the disorder will at length terminate in a fit of the gout, which is the crisis to be wished for.

In various cases of gout, especially where the high inflammation of particular limbs has gone off, and where it has left either a number of dyspeptic symptoms, or a rigidity or impaired action in the seat of the disease, an internal use of Buxton water has been recommended. As an external application in gout, it has also been found serviceable in restoring the functions to parts so diseased.

In the sciatica or gout affecting the hip, we may recommend

24

* R. Magnesiæ Carbon. 3i. Pulv. Rhei gr. viij. — Aromat. gr. v. M. ft. Pulvis. — Vel

R. Magnesiz Carbon. 3ss.—3j. Pulv. Rhei gr. x. Aq. Menth. Pip. Ziss. ft. Haustus.

Val

B. Potassæ Aerati 3ss. Magnesiæ Carbon. 3i. Aq. Menth. Pip. 3vijss. Tinct. Gentian. 3ss. M. ft. Mistura. Sumantur Cochlearia duo media bis terve in die.
Pulv. Aloes Spicat. gr. vi. — Zingib. gr. iij. M. Syrup. Rhamni q. s. ft. Massa in pilulas duas dividenda.

frequent blistering along the course of the sciatic nerve, together with electricity.

In severe attacks of atonic gout, some practitioners have advised the application of blisters to the lower extremities; but they ought to be avoided in those cases which are attended with much pain in the parts. Sinapisms, pediluvium, together with wine and other stimulants have also been recommended in atonic gout for bringing the disease to the extremities.

The greatest attention should be paid to promote perspiration and avoid cold, and this is most effectually done by warm clothing, joined to moderate exercise. A flannel shirt, with a pair of stout shoes, and thick woolen or fleecy hoisery stockings, will be necessary articles of attire for those who cannot remove in the winter to a warmer climate.

When the stomach or intestines become affected in consequence of retrocedent gout, immediate relief ought to be attempted by making the patient drink freely of wine, or even brandy, joined with aromatics. In affections of this nature, strong spirits impregnated with assofætida or garlic may also be given with much advantage. Opiates* joined with aromatics, or with camphor, musk, or ammonia, may be of service. From one to four tea-spoonfuls of equal parts of camphorated tincture of opium, and ammoniated tincture of guaiacum, in any suitable vehicle, will be a proper medicine. Æther will likewise be a useful remedy. At the same time that we administer these medicines internally, warmth should be applied externally to the region of the stomach by hot cloths, fomentations, or a bladder filled with warm water, and hot bricks wrapped in flannel must be put to the feet. Frictions with brandy, or the linimentum ammoniæ fortius over the stomach, will also be proper. If nausea and vomiting come on, the stomach is to be relieved by taking a few draughts of wine, somewhat diluted with warm water, having recourse afterwards to opiates combined with camphor.

In retrocedent gout, where the heart becomes affected, the above means may be adopted.

If there is a translation of the disease from the extremities to the head, so as to threaten apoplexy or palsy, a large blister ought to

B. Opii gr. j. Camphoræ gr. vj. Ammoniæ Subcarbon. gr. vj. Confect. Aromat. gr. x. M. ft. Bolus pro re nata adhibendus. Vel
B. Misturæ Camphoræ žjss. Ammoniæ Subcarbon. gr. x. Tinct. opii M. xij. Spt. Æther, Sulph. M. xv. M. ft. Haustus tertia quaque hora sumendus.

R. Moschi gr. iv.

Misturæ Camphor. 3x.

Spirit. Ammon. Aromat. 3ss.

Syrup. Zingib. 3i.

Tinct. Opii M. xij. M.

ft. Haustus..

be applied to the back, as likewise small ones to the inside of the legs, with cataplasms to the soles of the feet, and the patient must take from twenty-five to forty drops of the spiritus ammoniæ aromaticus, every three or four hours, or a combination of volatile alkali, æther, and aromatics, as specified in the formulæ at the bottom of the preceding page, omitting the opium. About six drachms or an ounce of the tinctura aloes may also be taken as a gentle purgative.

When the gout attacks the lungs, and produces asthma, blisters should be applied to the breast or back, and stimulating cataplasms to the soles of the feet, and opiates and antispasmodics should be administered internally. From twenty to fifty drops of æther may be taken every two or three hours in a glass of wine, and an opiate* may be repeated as the necessity of the occasion requires.

In this particular retrocession of gout, where the attack is so severe as to threaten suffocation, as well as where there is a translation to the head, venesection might be resorted to with advantage.

Where the disease attacks the kidneys, and imitates a fit of the gravel, the patient ought to keep warm fomentations, or bladders filled with warm water, constantly applied over the parts affected; he should drink freely of tepid diluting liquors, and an emollient clyster, with an addition of a small quantity of tinctura opii, ought frequently to be injected. In order to alleviate the pain, thirty or forty drops of the same tincture may likewise be taken by the mouth in any kind of vehicle.

The gout imitates many diseases, as has just been observed; and by being mistaking for them and treated improperly, is often diverted from its regular course, to the great danger of the person's life; for which reason, those who have had the gout ought to pay particular attention to any complaint that may happen to take place about the time they may have reason to expect another attack of it. Those likewise who never had the gout, but who, from constitution or manner of living, have reason to expect it, ought also to be very circumspect with regard to its first approach, as by any wrong conduct or improper treatment it might be diverted from its right course, and be thrown upon some vital part.

To render the occurrences of gouty paroxysms less frequent, and their attacks less severe, we may rest assured that more is to be done by proper regimen and regular moderate exercise, than by any other means whatever, being at the same time attended with greater safety. The exercise must be suited to the condition of the patient. Walking will certainly be the best, but if he be unable to use it, he must employ some other kind, as riding on horseback,

> * R. Confect. Aromat. Zj. Aq Cinnam. Zjss. Tinct. Opii M. xxx. M. ft. Haustus.

or in a carriage. Although walking may probably be irksome at first, and the feet feel tender, yet by perseverance it will become more agreeable, and great advantage will be derived. Where no exercise can be taken, some benefit may possibly arise from frictions.

In those who have an hereditary disposition to gout, it is certain that it may often be prevented from taking place, by paying an early and strict attention to regimen, temperance and exercise, and even after it has shown itself by a regular attack, its returns may possibly be prevented for the remainder of life; but it is only those who have sufficient resolution to observe a steady perseverance in such a course, that can have any reason to expect a cure.

Exercise in persons disposed to the gout, not only strengthens the system, but tends likewise to prevent a plethora. To prove advantageous, it must, however, be constant, regular, and continued through life, and should only be moderate. In the beginning of the disease, when the disposition or tendency to it is not strong, exercise will often prevent an attack which might otherwise have taken place, and in the intervals it will always be proper as long as the patient retains the use of his limbs. In a more advanced stage of the disease, where there is an evident disposition to a paroxysm, much walking ought to be avoided, as it might tend to hasten its approach, by increasing the inflammatory disposition in the lower extremities.

While the vigour of the system still remains unimpaired, either by intemperance, or frequent attacks of the gout, an abstinence from animal food may be entered upon with safety, in order to prevent a recurrence of the disease; but if this abstinence shall not have been adopted until the constitution has been hurt by intemperance, frequent fits, or the decline of life, it certainly will prove injurious, and might tend to bring on an irregular attack. A sudden change from a full to a spare and low diet, will in all cases whatever be highly improper; and whenever an alteration is made in the mode of living, it ought to be done in gradual manner.

Where an abstinence from animal food is to be observed, a diet consisting of milk, and the farinaceous seeds, will be the most proper, and all kinds of spirituous and fermented liquors are to be avoided; but where custom or a declining state of the system has rendered them absolutely necessary along with a use of animal food, they are then to be used with moderation.

Besides regimen and exercise, it will be necessary for the patient to observe universal temperance; he is to shun night studies, and any excess in sensual gratifications; he should go to bed betimes, and rise early; and he should avoid all exposure to cold, but more particularly getting wet in the feet. In short, the common rules for preserving health should be attended to in a particular manner by gouty subjects.

Some persons much disposed to gout, who have been reduced to

RHEUMATISM.

poverty and obliged to work hard and use a low diet, have been cured by it, which clearly demonstrates the efficacy of exercise, temperance, and a spare regimen.

RHEUMATISMUS, OR RHEUMATISM.

THE characteristics of rheumatism as assigned by Dr. Cullen are pyrexia, pain about the parts following the tract of the muscles, attacking the knees and larger articulations, in preference to those of the feet or hands, increased by external heat.

The disease is distinguished into the chronic and the acute; being known by the former appellation, when there is no great degree either of inflammation or fever present, but merely pains; and by the latter, when both fever and inflammation exist in a high degree.

It may arise at all times of the year, when there are frequent vicissitudes of the weather from heat to cold: but the spring and autumn are the seasons in which it is most prevalent: and it attacks persons of all ages; but very young people are more exempt from it than adults. Those whose employments subject them to alternations of heat and cold, are particularly liable to rheumatism.

Although acute rheumatism somewhat resembles the gout, still in some respects it differs from it. It does not usually come on so suddenly as a fit of the gout, but for the most part gives the patient warning by a slow and gradual increase of pain. Neither is it fixed to one spot like the gout, but is distinguished by its frequent wanderings from place to place, accompanied by a sense of numbness. It seldom attacks the small joints, but is confined chiefly to the larger, as the hip, knees, and shoulders. Acute rheumatism is generally attended with a continued fever; whereas the gout has periodical remissions. Like most of the pyrexiae, it is preceded by rigors, and a sense of cold. A febrile, quick, and hard pulse supervenes: the veins near the part affected swell, and a throbbing pain is felt in the arteries. By degrees the pain increases, and the patient suffers cruel torture, which is increased on the least motion. The sense of pain resembles that of a slow dilaceration of the parts, and commonly goes off by a swelling of the joint or joints. The rheumatism moreover is not preceded by dyspeptic symptoms, as is usually the case with the gout; neither do chalky concretions form about the small joints and fingers, as in the latter.

Obstructed perspiration, occasioned either by wearing wet elothes, lying in damp linen, sleeping on the ground, or in damp rooms, or by being exposed to cool air when the body has been much heated by exercise, or by coming from a crowded public place into the cool air, is the cause which usually produces rheumatism. Those who are much afflicted with this complaint are very apt to be sensible of the approach of wet weather, by finding wandering pains about them at that period : in fact, some are living barometers. The proximate cause of the acute species of the disease, at least, is supposed to be an inflammation of the membranes and tendinous aponeuroses of the muscles.

Acute rheumatism usually comes on with lassitude and rigors, succeeded by heat, thirst, anxiety, restlessness, and a hard, full, and quick pulse; the blood when drawn from a vein, exhibits an inflammatory surface upon cooling, and the tongue preserves a steady whiteness; after a short time excruciating pains are felt in different parts of the body, but more particularly in the joints of the shoulders, wrists, knees, and ankles, or perhaps in the hip; and these keep shifting from one joint to another, leaving a redness and swelling in every part they have occupied, as likewise a great tenderness to the touch. Towards evening there is usually an exacerbation or increase of fever, and during the night the pains become more severe, and shift from one joint to another.

Sometimes the pain is confined to a few joints, in other cases it affects many at the same time. In no disease do we meet with such remarkable instances of metastasis, and no muscular part is exempted from the pain. The internal muscles, as the diaphragm and heart, have been said to be sometimes affected with metastasis. The pain is met with in every degree of violence, and is highly aggravated by pressure or motion. The face in general is not flushed, there is seldom much head-ache, and in most cases there seems to be little tendency to delirium. The stomach is not much affected, but the bowels are usually costive.

Early in the course of the disease some degree of sweating usually occurs; but it seldom removes the pains, or proves either salutary or critical, and it is somewhat singular that the pained limbs remain dry, when a sweat is on the rest of the body. In the beginning the urine is without any sediment: but as the disease advances in its progress, and the fever admits of considerable remissions, a lateritious sediment is deposited; but neither does this prove critical.

Chronic rheumatism is attended with pains in the head, shoulders, knees, and other large joints, which at times are confined to one particular part, and at others shift from one joint to another without occasioning any inflammation or fever, and in this manner the complaint continues often for a considerable time, and at length goes off, leaving the parts which have been affected in a state of debility, and very liable to fresh impressions on the approach of moist damp weather.

Little danger is attendant on chronic rheumatism; but a person having once been attacked with it, is ever afterwards more or less liable to returns of it, and an incurable anchylosis is sometimes formed in consequence of very frequent relapses. Neither is the acute rheumatism often accompanied with much danger, as it usually goes off spontaneously, or is removed by the timely employment of proper remedies, but in some instances the patient has been destroyed by general inflammation, and now and then by a metas-

RHEUMATISM.

tasis to some vital part, such as the head, heart, and lungs. Acute rheumatism, although accompanied with a considerable degree of inflammation in particular parts, has seldom been known to terminate in suppuration; but a serous or gelatinous effusion sometimes takes place.

A general, but not unnaturally profuse, perspiration; the deposit of a lateritious or furfuraceous sediment in the urine, eruptions on the skin, or moderate hemorrhage of blood from the nose or other parts, may be regarded as favourable symptoms; whereas the inflammation becoming erysipelatous, and assuming a dark red or rose colour, and this followed by vesications, metastasis of the inflammation to the head, chest, or abdominal viscera, producing the symptoms of the idiopathic diseases of these organs, are to be looked upon as unfavourable.

Rheumatism seldom proving fatal, very few oportunities have offered for dissections of the disease. In the few which have occurred, the same appearances have been observed, as those mentioned under the head Inflammatory Fever. In the joints, thickening of the membranes, adhesions, and gelatinous effusions, are the only phenomena to be met with.

The principal thing to be attended to in the treatment of acute rheumatism, is to obviate the general inflammation which prevails. and this is to be effected by strictly pursuing an antiphlogistic regimen, and by blood-letting in all cases where the vascular action is strong, the constitution robust, and the heat considerable, proportioning the quantity we take away to the violence of the symptoms, and the age, strength, and habit of the patient. If the pains continue very severe, and the pulse full, hard, and quick after bleeding, and the blood appears very sizy on becoming cool, we may with great propriety repeat the operation either on the same day or the next; but this mode of proceeding should be adopted only at an early period of the disease. The reduction of vascular action is, however, more particularly to regulate the repetition, than the buffy appearance of the blood, which in many cases continues to increase, notwithstanding the abstraction of blood, and is not diminished by bleeding. This circumstance should be attended to. To repeat bleeding until the pulse be reduced to 100 or a little below, may be a good rule.

In weak irritable habits, where no great degree of general inflammation prevails, and little or no fever attends, and where the inflammation is chiefly local, or the pain not violent, topical bleeding, by means of several leeches applied to the part affected, may be substituted instead of using the lancet, and will often be found to afford essential relief. They may likewise be used with benefit where much inflammation prevails in the system, as well as in particular parts, provided that some general bleeding has been premised or adopted. When leeches cannot be procured, scarifying and cupping may be employed in their stead.

It has been usual, in acute rheumatism, to rely principally on

large and repeated bleedings at an early period, joined with an antiphlogistic regimen; and no doubt this evacuant plan of treatment has in some cases been carried to excess, and produced an alarming degree of debility. Having reflected much on this circunstance, and well considered the wonderful power which the digitalis possesses of diminishing the action of the heart and arteries, I have employed it in some severe cases of acute rheumatism after one or two bleedings from the system, and with much apparent advantage; for I found that its use rendered any further repetition of venesection unnecessary. In the instances to which I allude, from ten to twenty drops of its tincture were given every four or six hours.

In cases of costiveness prevailing, one or two evacuations should be procured daily by making use of some gentle cooling purgative, such as the neutral salts, or by giving laxative clysters, which may be the preferable way when the disease is general and violent, as the motion occasioned by frequently getting up to stool, would prove irksome and painful to the patient.

Where the pain is chiefly confined to one part, and is unaccompanied by much inflammation, the application of a blister will be likely to prove serviceable, or we may rub it with some kind of rubefacient liniment;* but where the pains are wandering, and there are frequent translations from one joint to another, neither of these remedies will be of much use. In acute rheumatism, warm fomentations ought never to be employed, as they are found to aggravate the pains, instead of alleviating them.

When any of the joints of the extremities swell very much, and are highly painful, we may, besides drawing blood from the part by means of leeches, make use of attenuating cataplasms, such as the cataplasma farinæ compositum† of the Pharmacopæia Chirurgica, the ingredients of which being wrought into a paste with hot water, are to be wrapped round the part affected, and to be renewed morning and evening.

The reduction of heat by keeping linen cloths wetted in cold water, or in a solution of muriated amonia, with the nitrate of potass, constantly to the inflamed parts, may, I think, be adopted with safety and much advantage in acute rheumatism, although in

^{*} R. Spirit. Camphoræ 3ij. Liquor. Ammon. 3ss. Essent. Ol. Berg. M. x. M. ft. Linimentum.

Vel

- B. Ol. Olivæ Ziij. — Terebinth. Zj. Acid. Sulph. M. xij. M. Vel
- B. Ol. Olivæ Zij.
 Camphoræ Zij. Solv. et adde Tinct. Lyttæ Zj.
 Liquor. Ammon. Zss. M.

R. Liniment. Sapon. Zij. Liquor. Ammoniæ Zij. Tinct. Lyttæ Zj M.

Vel

† R. Farinæ Secalis Hoj. Fermenti Veteris Acris Ziv. Natri Muriati Zij. M. ft. Cataplasma,

gout the remedy ought certainly to be looked on as hazardous. During the summer of 1807, I visited Russia for a few months, and ' understood that the physicians there are in the habit of recommending the application of snow or pounded ice in cases of this nature, and often with a very good effect.

After the necessary evacuations have been made, diaphoretics may then be used, and either those of the antimonial kind, as advised under the head of Simple Fever, may be prescribed in small and frequently repeated doses, or from ten to fifteen grains of the pulvis ipecacuanhæ compositus* may be given every three or four hours. This indeed appears to be the best sudorific we can exhibit in acute rheumatism. Volatiles are employed by some practitioners in the cure of rheumatism, for the purpose of exciting a diaphoresis. With the same view, camphor has been likewise administered. They may be given separately, or be combined together, agreeable to the formulæ advised below, † should the remedies before recommended not prove sufficiently powerful. To increase the effect of all these medicines, the patient should at the same time be enveloped in flannel, every article of linen being removed, and as soon as he begins to sweat, and not before, lest vomiting be induced, he ought to drink freely of diluents, such as herb-tea, barley-water, and wine-whey.

As an auxiliary remedy, warmth applied to the extremities, especially to the affected parts, is of some consequence. It may be employed either in the form of fomentations, or in a dry one, by warm bottles, or bricks wrapped in flannel.

Sweating is an evacuation which is resorted to very generally both in the acute and chronic rheumatism, and in many instances with very essential benefit; but it has its inconveniences, for sometimes it comes out freely without producing any good effect, and when long continued it relaxes the skin, and makes the patient very susceptible of cold afterwards: to guard against which, it will be ne-

- * R. Pulv. Ipecac. C. gr. x. Confect. Rosæ gr. xij. Syrup. q. s. M. ft Bolus 3tia vel 4ta hora sumendus,
 - superbib. Cochl. iij. Misturæ scquentis.
 - R. Succ. Limon. Zjss. Ammoniæ Subcarbonat. 3j. Aq. Fontan. Zivss. Potassæ Nitrat. 358. Syrup. Althææ 355. M.
 - ft. Mistura.
- + B. Ammoniæ Carbon. gr. x .-- Aj. Pulv. Antimon. gr. ij. Confect. Rosæ q. s. M. ft. Bolus 4ta quaq. hora sumendus.

- Vel R. Comphoræ gr. iij. Ammoniæ Carbon. Ass. Antimon. Tartarizat. gr. 1-6th, Confect. Prun. Sylvest. q. s. M. ft. Bolus.
- Vel R. Seri Lactis Vinos. Zx. Liq. vol. Cornu. Cerv. M. xxx. M. Bibat æger hora decubitus. Vel
- R. Mistur. Camphoræ 3j. Liquor. Ammon. Acetat. 3iij. Vin. Antimon, M. xx. M.
- ft. Haustus 4ta vel 6ta quaque hora repctendus.

cessary for him to be confined to his chamber, and to wear a flannel shirt for some time.

In the early stage of the disease, it is desirable to procure perspiration by diaphoretics of the antimonial kind, or the compound powder of ipecacuanha joined to saline medicines, and in some cases material relief has been obtained thereby. If, however, obvious benefit does not ensue within forty-eight hours, we ought then to discontinue the use of diaphoretics, as being more likely to do injury than good. Every local means also to increase perspiration ought also after this period to be avoided, whether by a use of fiannels, hot applications to the painful parts, or the warm bath. Instead of them, linen cloths dipped in camphor mixture and cold water, may be applied.

Opiates combined with camphor are given by many practitioners in acute rheumatism; but such a compound is not likely to prove efficacious, and the best way of administering opium in this disease when the pain is considerable, is by using the pulvis ipecacuanhæ compositus as has just been mentioned, or by giving it combined with antimony.* Other narcotics, such as conium, hyosciamus, aconitum, and digitalis, are sometimes employed with seeming advantage after the bowels have been freely evacuated.

A new mode of treating every case of acute rheumatism by a liberal and early use of the bark of cinchona has been adopted, as well as recommended, by a late celebrated reader of lectures on the practice of physic.[†] He informs us, in his Third Dissertation on Fever, that for the last fifteen years he had entirely left off bleeding in this disease, and that he had not lost above two or three patients, although he treated several hundreds who laboured under it in this way; and he adds, that when he practised bleeding largely in acute rheumatism, metastases were very apt to take place, and to destroy the patient, which accident had rarely happened since he discontinued its use.

With due deference to so high an opinion, I am, however, induced to think, that where the inflammation of the system is great, the pulse quick and full, and the person young and of a robust constitution, early and copious venesection is not only necessary in attacks of acute rheumatism, but that those who fall victims to it, die frequently from its not having been adopted.

Another advocate for a very early use of the bark of cinchona in

+ Dr. George Fordyce.

* R. Pulv. Antimonial. gr. ij.—iij. Opii gr. ss. Confectionis Rosæ q. s. M. ft. Pilula 6ta quaq. hora sumenda cum haustu salino communi. *Vel* B. Liquor. Ammon. Acetat. 3ss. Aquæ Menth. Virid. 3j
Vin. Antimon. M. xl. Tinct. Opii M. xxx.—l. Syrup. Simpl. 3ij. M.
ft. Haustus hora somni adhibendus.

this disease is Dr. Haygarth, who tells us* that for several years his usual method of treating acute rheumatism has been to give either the antimonial powder or tartarised antimony, generally the former, till the stomach and bowels are sufficiently cleansed; without waiting for any other evacuation or abatement either of the inflammation or the fever, he then orders the cinchona bark at first in small doses, and if they succeed, gradually in larger; but if it disagrees in any respect or does not produce manifest relief of the symptoms, the bark is suspended, and the antimony again repeated, till it shall have produced sufficient evacuations. After cleansing the stomach and bowels a second time, he administers the bark again, at first sparingly, and then more freely. He never continues it longer nor in larger quantity than what perfectly agrees with the stomach, the fever, and the rheumatic inflammation. Dr. Haygarth cautiously adds, however, that if doubts occur on any of these points, it will be advisable to have recourse to bleeding by the lancet or leeches, or both, and to more evacuations by antimony. In such cases the cinchona is not to be again employed till the inflammatory symptoms are abated.

Our author assures us that, with the exception of a very few cases, this bark has uniformly produced the most salutary effects. The pains, swellings, sweats, and other symptoms of inflammatory fever, manifestly and speedily abated, and gradually ceased, till health was perfectly restored. The evidence adduced by him is much in favour of the cinchona as a remedy in acute rheumatism.

It appears that Dr. Haygarth began to administer cinchona in the acute rheumatism in 1772, at first cautiously, and, as it manifestly produced salutary effects, more freely, upon the recommendation and high authority of that very eminent physician Dr. John Fothergill, who had been taught this practice in consultation with Sir Edward Hulse, and who himself had received the same instruction in a consultation with Dr. Richard Morton in a case published by him in 1692. In the last edition of his Clinical History of Acute Rheumatism, Dr. Haygarth has adduced the most respectable testimony[†] in favour of this practice. The late Sir George Baker (who learned this method of treating the disease from Sir Edward Wilmot,) Dr. Heberden (who quotes the recommendation of his father,) Dr. Saunders, Dr. Willan, Sir Lucas Pepys, Dr. Lettsom, Sir Walter Farquhar, and Dr. Aikin, have all of them administered cinchona at an early period of acute rheumatism with very salutary effects. A late authory also confirms the utility of this practice from his own observations. But this mode of treatment, Dr. Haygarth observes, being directly contrary to medical theories, even successful experience by the most learned and sagacious phy-

^{*} See Dr. Haygarth's Clinical History of Acute Rheumatism.

⁺ Ibid. p. 59-72.

¹ Ibid. p. 141-155. 5 See Grainger's Medical and Surgical Remarks, p. 240-267.

CLASS I.

sicians has not yet prevailed against established doctrines, and the practice is but partially adopted.

By most physicians the use of cinchona bark during the inflammatory state of acute rheumatism has been disapproved of, and it is only after the inflammatory diathesis has been subdued by antiphlogistic remedies, and where at the same time the exacerbations of the disease are periodical, with considerable remissions interposed, that its use has been thought proper.

Since the first edition of this work appeared before the public, I have been much in the habit of administering the cinchona, joined with nitre,* in acute rheumatism, and generally with a very happy effect. I would therefore recommend this combination of medicine at an early stage of the disease, in preference to giving the bark separately; but I do not advise the use of it even in this way, until the inflammatory symptoms have been somewhat counteracted by the antiphlogistic remedies which have been pointed out. Where there are intermissions of pain, a clean and moist tongue, a perspiring skin, and a lateritious sediment in the urine, the use of this remedy is clearly indicated and should no longer be delayed. In some cases, I have of late employed it with much benefit combined with the oleum terebinthine.⁺

Dr. Hamilton, of Lynn Regis, informs us,[‡] that in those cases of acute rheumatism where blood-letting and sudorifics have been pushed as far as may be thought prudent, without being productive of the desired effect, and where a sufficient remission cannot be obtained so as to give the cinchona bark, very great benefit is often to be derived from the use of the submuriate of mercury combined with opium, which combination he has frequently employed in the proportion of from five grains to one of the former, and from one to one-fourth of the latter, according to the age and strength of the patient, and administered every six, eight, or twelve hours, as the degree of inflammation, or the threatening aspect of the disorder seemed to require. Along with this remedy, he enjoins a plentiful dilution with barley-water, or any other weak tepid beverage.

In acute rheumatism, the patient must be kept on a cool spare diet, as milk, whey, buttermilk, light vegetable matters, panado, ripe fruits, &c., but animal food and fermented liquors should be avoided.

A different mode of treatment from what has been advised in

‡ See vol. ix. of the Edinburgh Medical Commentaries.

* R. Pulv. Cinchonæ 3ss.—3j. Potassæ Nitratis gr. x. M. ft. Pulvis 4tis horis repetendus. Vel

R. Decoct. Cinchon. Zjss. Potassæ Nitratis gr. x. M. ft. Haustus. + R. Decoct. Cinchonæ Ziss.

Ol. Terebinth. M. xx.-xxv. M.

ft. Haustus quartis horis adhibendus.

196 .

acute rheumatism must be adopted in the chronic species. Here bleeding from the system will neither be necessary nor proper.

Where the ligaments and membranes of the joints are the peculiar seat of the disease, or an enlargement of the extremities of the bones has taken place, the first attempt at relief, especially in young and vigorous subjects, should be directed to local bleeding, either by leeches, or what is to be preferred, the operation of scarifying and cupping. When the pain and irritation are abated by repeated bleeding, no time should be lost in securing a drain from the part by the aid of issues, making them with caustic in preference to the knife. In hip cases of long standing, as well as in obstinase ones of sciatica, the same practice will be found highly beneficial.

In most cases, it will be advisable to rub the parts which are the seat of the disease, several times a day with some rubefacient liniment, as prescribed in acute rheumatism, after which they are to be enveloped in flannel. The regular use of a flesh brush, with electricity or galvanism, may be requisite in cases of long standing and where there is any rigidity in the parts.

Exercise either of the whole body or of particular limbs will be highly important. As an exercise for the arms, the dumb-bells answer very well. For the lower extremities, none will answer better than walking, and although it may prove a little irksome at first in some cases, still by perseverance much benefit will soon be experienced. The want of exercise is apt to induce stiffness in the limb.

Frictions with acetic æther on the painful parts have been employed in France with much benefit, particularly in cases of sciatica and lumbago. The remedy is reported* to possess the advantage of producing an agreeable heat on the skin, and a very useful perspiration, without augmenting the irritation or erethism in the parts.

Camphor dissolved in æther, and applied externally in painful affections of the joints, has likewise afforded singular relief in a great variety of instances.

The ointment and embrocation of tartarised antimony have the property of producing a crop of pustules wherever they are rubbed, and when this effect is procured, they ought of course to be discontinued.

Immersing the whole body in a warm bath, or applying it topically, by pouring warm water upon the limb from a kettle several times a day, has in many instances proved very useful, together with proper exercise, either of the part itself or of the whole body, if the patient is capable of taking it. A quarter of an hour, or twenty minutes, will be a sufficient time to remain in the bath, the temperature of which may at pleasure be varied from 90 degrees to 114. This scale appears sufficiently extensive in all cases to insure the beneficial effects to be expected from the use of a tepid, or hot bath.

* See Recuil Périodique de la Société de Médicine de Paris, No. xlviii."

CLASS I.

If the pains are of a recent date, and chiefly attack the muscles and thin membranous coverings, occasionally shifting from one part to another, and the strength is at the same time but little reduced, there can be no doubt that a moderate use of the warm bath may be serviceable; but where it proves unsuccessful after two or three trials it ought to be discontinued. In soothing pain, relaxing the stiffened joints and rigid fibres, particularly in elderly patients, whose strength has been much reduced by the length and violence of the disorder, a tepid bath, of from 84 to 90 will often prove a useful auxiliary to the other means we employ.

Both remedies, however, may, I think, be considered of inferior value in the cure of rheumatism, when compared with the topical, and sometimes general use of hot water in the form of vapour. Whenever the joints are very rigid, and the pain upon motion erquisitely severe, or where the muscles have become contracted and almost paralytic; and indeed, in all protracted cases of the disease of the hip-joint, lumbago, or sciatica, the vapour of hot water, locally and properly applied, will seldom fail, in conjunction with other proper topical applications, to prove a safe and successful remedy. The mode of applying it must be regulated according to circumstances. A large boiler, with a pipe affixed to it, forms a simple apparatus. With this, the parts affected may be steamed for about half an hour at a time, repeating the process two or three times a day.

A vapour bath constructed agreeable to the plan advised by the Honourable Basil Chochrane,* or in the Russian manner, would be a great acquisition in all infirmaries and hospitals. The latter is very simple. The building usually consists of a wooden house, situated whenever it is possible, by the side of a running stream. In the bath-room is a large vaulted oven, which when heated makes the paving stones lying upon the top of it red-hot, and adjoining to the room is a kettle fixed in masonry for the purpose of holding boiling water. Round about the sides of the room are a few rows of benches one above another, like the seats of an amphitheatre. Little light is admitted, but here and there are apertures for permitting the vapour to escape, the cold water which is wanted being let in by small channels.

The heat of the bath-room is usually from 32 to 40 degrees of Reaumur's thermometer, that is from about 114 to 132 of Fahrenheit's. Warm water is thrown every five minutes or so, upon the hot stones, by which means the heat is somewhat increased, especially in the upper parts of the building. The bathers recline on the benches in a state of nature, and they perspire more or less in proportion to the heat of the humid atmosphere in which they are enveloped. To promote perspiration the better, and completely to open the pores, they are at first well rubbed with the hands, and then gently flagellated with leafy bunches of birch. After remain-

* See his Pamphlet on Vapour Baths:

ing awhile, they quit the sweating bench, and wash the body with warm or cold water. During my stay at Petersburgh, I observed that many of the Russians threw themselves immediately from the bath room into the adjoining river. In the winter they roll themselves in snow, in a frost of ten or more degrees of Reaumur's thermometer.

In cases of chronic rheumatism, where great debility prevails, with deep-seated pain, the warm bath frequently renders the patient hot and restless, and seldom or never relieves, unless it induces sweat. Now the advantage of the vapour bath is, that perspiration takes place at a much lower temperature in it than the other: the vapour bath need not be heated above 96 degrees to produce a salutary perspiration, whereas a warm bath seldom produces this discharge at a lower temperature than 100 degrees, and from that it is used up to 112 in some of the hot springs at Bath. Besides this increased heat applied to the skin when the exhalants are ready to yield their contents, the surrounding medium presses upon the cuticle, and in some measure prevents the flow of perspiration which it had brought on the surface: on the contrary, in the vapour bath the heat being applied to the body in an aeriform state, unites with the insensible perspiration as it arises by the exhalants, condenses upon the surface, and drops from the body by its own weight, meeting with no resistance from the elastic vapour.*

After exposing the diseased parts for a due length of time to the action of vapour, and diligently rubbing in some rubefacient liniment during the operation, we may immedialely after employ electricity, either in slight shocks, or by drawing sparks. Perhaps the latter may be the preferable way. The process being completed, the parts are then to be enveloped in flannel.

Dr. Bardsley, in his Medical Reports, mentions, that he has seen at the Manchester Infirmary several hip cases of long standing, yield to the persevering use of topical bleeding by means of cupping and scarifying, with the aid of issues; but in order to remove the rigidity and want of tone which remained in the parts after the subsidence of the more violent symptoms, he was obliged to have recourse to the aid of vapour and electricity. In some very obstinate cases of sciatica, which resisted all other means of relief, he has also witnessed the happiest effects from issues; but he observes, that he often found it necessary to surround the joints with several of these drains, moderating the degree of irritation and discharge according to the obstinacy of the disease and the strength of the patient.

The chronic rheumatism in all its forms, succeeding to the acute, and where the inflammation has been chiefly seated in moving parts, is often wonderfully relieved by bathing in the Buxton waters, and the healthy action is soon so far restored as to enable the patient to use the more powerful remedy of sea-bathing, or the common cold bath. On account of the slightness of the shock of immersion, very

• See Treatise on Warm and Vapour Baths by Dr. Kentish.

delicate and irritable habits, and especially parts weakened by disease, can generally bear this degree of cold, and overcome it by a very small re-action; to produce which, appears to be often a most salutary effort of the constitution. Hence the Buxton bath is become almost a technical term for any bath heated to the highest degree that is compatible with giving some sensation of cold, when the body is first plunged into it.

The power of the Bath water is chiefly confined to that species of rheumatism which is unattended by inflammation, or in which the patient's pains are not increased by the warmth of his bed.

Cold bathing has been advised by some physicians; while others again have disapproved of it. In some instances it has certainly proved very beneficial. The cold bath is a stimulant and promotes perspiration, and by strengthening the body prevents a relapse. While there are any febrile symptoms it should not be used.

Blisters are sometimes employed in this complaint; but they seem to be most serviceable in those cases where the disease partakes of the nature of acute rheumatism, or where the pain is fixed in any particular joint. With respect to the mode of their application, it seems proper to observe, that a repetition of fresh blisters will be far preferable to keeping up a constant sore by stimulating the vesicated parts with the unguentum lyttæ; and in the former way, we shall likewise produce greater effect upon the disease. In some instances it will be found more beneficial to apply the remedy at a little distance from the seat of the disease, than to lay it immediately on the affected part. Indeed, whenever the complaint seizes upon any of the larger and deep seated muscles at their origin near the joints, applying blisters to the inferior extremities of such muscles, and near to the points of their insertion, will be found highly beneficial. Thus in recent and slight cases of sciatica, the application of a blister to the inferior extremity of the thighbone often proves speedily useful.

Compressing the large arteries by means of a tourniquet, as mentioned under the head of Intermittents, is another remedy which has been employed with advantage* in some instances of severe rheumatic pains.

Several cases of chronic rheumatism of great severity and long standing, and which had resisted all previous means, but which were promptly and effectually removed by bandages of flannel round the diseased limb, carried from below upwards are recorded by Dr. Balfour in the Edinburgh Medical & Surgical Journal.[†] In applying them, he found it necessary in some instances, especially at the beginning, to roll them tighter than they could well be borne for any length of time, and in such cases the frequent removal of the bandages, with frictions in the intervals, he says are indispensable. The practice of applying pressure by bandages, in his opinion, may

> * See Dr. Duncan's Annals of Medicine for 1801, † - No. XLII.

prove an useful adjuvant or auxiliary to the other means, particularly warm bathing, for the removal of this painful disease.

Where the knee or any other joint becomes enlarged from effusion, it ought to be diligently rubbed twice or thrice a day with about an ounce of the muriate of ammonia dissolved in twelve ounces of common vinegar.

The internal remedies which have been most generally recommended in chronic rheumatism are sudorifics and medicines of a stimulating nature, which abound in essential oils and resins; and therefore volatile alkaline salts, guaiacum, turpentine, and the like, may be administered as in the undermentioned formulæ.* In the most aggravated instances of this species of rheumatism, where great torpor and debility prevail, guaiacum, in as large doses as the stomach will bear, often proves a powerful remedy when aided by topical applications. The ammoniated tincture of this medicine, joined to a strong decoction of cinchona often proves serviceable in very obstinate cases. Internal medicines, however, without the aid of the external means before noticed, will seldom or never effect a cure in severe and obstinate cases.

Hydrargyri submurias and other preparations of mercury have been given in this disease along with the decoctum sarsaparillæ compositum; but they seem best adapted for those cases where we suspect it to be connected with a syphilitic taint. In palliating symptoms and allaying pain and irritation, small doses of the antimonial powder and opium combined with the submuriate of mercury, sometimes prove useful.

Some medicines of the narcotic class, as conium and aconitum, have also been administered in chronic rheumatism.

In chronic rheumatism it will be absolutely necessary to persevere for a considerable length of time in the use of whatever

* R. Ol. Terebinth. Zj. Vitell. Ovi q. s.	R. Tinct. Guaiac. Amr
Spirit. Junip. Comp. Zj. Aq. Fontan. Ziv. M.	pro dos. in quovis v
ft. Mistura cujus sumat Cochl. larg. ij.	R. Gum. Guaiac. Jj.
tertia vel quarta quaq. hora.	Ammoniæ Carbonat
Vel	Confect. Rosæ q. s.
R. Terebinth. de Chio gr. viij.	ft. Bolus mane et vesper
Guaiac. Pulv. gr. v. M.	Vel
ft. Bolus ter in die capiendus.	R. Gum. Guaiac. gr. xv
Vel	Pulv. Antimonial. g
R. Decoct. Cinchonæ Ziss.	Confect. Opii gr. x.
Ol. Terebinth. M. xxv. M.	Syrup. q. s. M.
ft. Haustus quartis horis adhibendus.	ft. Bolus.
Vel	Vel
B. Tinct. Guaiac. Ammoniat. 3ij.	B. Gum. Guaiac. Pulv.
Spirit. Cinnam. 3ss.	Pulv. Ipecac. Comp.
Aq. Fontan. 3j.	Confect. Rosæ q. s.
Vin. Antimon. M. xx. M. ft. Haustus ter die sumendus.	ft. Bolus, omni nocte ca

noniat, 3ij. rehiculo.

e adhibendus.

gr. x. M.

r. ij.

Diss. M. piendus.

CLASS 1.

medicines we employ, otherwise but very little benefit can be derived from them.

If in the course of the disease the patient's rest should be much disturbed throughout the night by the severity of the pains, an anodyne draught may be ordered for him to be taken at bedtime.*

Where the different combinations of guaiacum, opium, antimony, and mercury, have proved ineffectual, very speedy and good effects have been derived from a cautious exhibition of the arsenical solution as noticed under the head of intermittents. It may be given with an equal proportion of tinctura opii in doses of ten drops repeated twice or thrice a day in any convenient vehicle, and probably a decoction of the cinchona bark may be as good as any we can employ. It seems, however, to be pretty generally admitted, that it is chiefly in the protracted chronic rheumatism, where the vital powers are much diminished, and the ends of the bones, periosteum. capsules, or ligaments of the joints, are likewise partially affected, that the use of arsenic is likely to prove essentially serviceable, or successful.⁺ In such cases we can begin with the quantity before mentioned, and so increase the dose gradually according to the effect produced on the stomach and bowels. In some instances, a degree of erythema arises on different parts of the body in consequence of administering this remedy; and in others, a soreness of the mouth and ptyalism are excited. Costiveness generally ensues; and this we must obviate by some proper laxative taken from time to time. It may be sometimes necessary to intermit its use for a day or two, and then return to it again.

Arsenic will do little good in recent cases of rheumatism, and especially in young subjects; indeed it can rarely be persevered in where the patient is not much reduced in strength, owing to the greatness of its stimulating power; for which reason it succeeds best in old persons.

As a mean of relief in chronic rheumatism, particularly in protracted cases, the cinchona bark may be employed.

No change whatever will be necessary in the patient's ordinary mode of living in chronic rheumatism, unless it happens to be intermixed with the acute, and then the diet should be cooling, light, and nutritive. In chronic rheumatism, mustard, and horse-radish, may be taken freely in their natural state. Weak wine-whey, or barley-water, with a small quantity of the supertartrate of potass dissolved in it, may be used for common drink. Those who are

† Sce Dr. Bardsley's Medical Reports.

* R. Liquor. Ammon. Acet. Ziij. Aq. Cinnam. Zj. Tinct. Opii M. xl. Vin Antimon. M. xxxv. Syrup. Papav. Somniferi Zij. M. fiat Haustus.

subject to either kind of rheumatism should wear flannel next to the skin.

Where there are any suspicions of the disease being connected with a syphilitic taint, a long continued course of mercurial alteratives (See Syphilitis) must be entered upon.

Chronic rheumatism sometimes affects the lumbar region, with an acute pain shooting down into the os sacrum, so that the patient cannot stand upright without suffering great pain; neither can he enjoy ease when in bed. This affection is known by the name of Lumbago. The disease sometimes fixes likewise in the hip-joint, and is then called Sciatica. Both of these affections are to be treated nearly in the same manner as chronic rheumatism.

From a paper inserted in the sixth volume of the Memoirs of the Medical Society of London, by Dr. Wm. Falconer, it appears that the external application of the Bath waters has proved a most valuable and efficacious remedy in innumerable instances of ischias or the diseases of the hip-joint The following is the mode of proceeding which has been pursued.

When the patient is tolerably strong, and the symptoms moderate, he is directed to bathe in a hot bath of about 105 degrees of heat. The usual time of continuing in the bath is from fifteen to twenty-five minutes, and it is generally repeated twice or thrice a week. After a few times bathing, the dry pump, as it is quaintly called, or pumping on the affected part without bathing, is advised; and this is tried on the affected part on those days when the patient does not bathe. From fifty to two hundred strokes of the pump are usually given.

The first good effects of the application are to abate the stiffness and pain of the joint, and to afford a greater latitude and extent of motion, which are often perceived after using it three or four times. As the effects of the remedy proceed, the soreness and swelling diminish; the nocturnal pain, which is often very distressing, abates; the power of supporting the body on the lower limbs on the affected side increases; the legs, whether shorter or longer, approach towards their proper dimensions; and the muscles, that were let down and wasted, regain their natural shape, firmness, and plumpness. Where a use of the waters seems to succeed thus favourably, there is no other remedy employed.

It sometimes happens, however, that the waters will show their beneficial effects to a considerable extent for a time, and then the amendment seems to be at a stand, but still without any accession of new morbid symptoms, or without any aggravation of the old. In such cases it is found requisite to suspend the use of the waters for a short period, and to apply a blister upon the seat of the pain; after the healing of which, the application of the waters may be repeated with advantage.

Where it happens that the irritability of the nerves is much excited by a use of the bath, or that it causes profuse perspiration, much caution is required. In instances of the latter kind, unac-

companied by fever, a light infusion of cinchona with aromatics, is generally serviceable ; but the tendency to fever is most to be apprehended. If the spot where the uneasiness is felt, be extremely sore, and tender to the touch, and the swelling and pain are considerable, then it will be necessary to be on our guard. Cuppingglasses, with scarifications, are applied in such cases with advantage; or if the skin be too sore or tender to endure without much pain the suction of a cupping-glass, a large number of leeches have been substituted in the place of the other, and by being repeatedly applied, have proved of great service. In aid of these applications, saline cooling purgatives, and the common febrifuge draught, with antimonials, are administered with advantage. For the relief of the pain, which often subsists without fever, it is found necessary to employ opiates; and a preference is given by Dr. Falconer to the pulvis ipecac. compos. in the quantity of from five grains to twenty, once or twice in the course of the day and night.

If these means prove effectual in procuring an abatement of the symptoms, the bath is cautiously tried, and especially the Crossbath, which is cooler than the other, and this for a short time only. If it can be borne without aggravating the symptoms, but rather with a soothing effect, it is directed to be repeated after an interval of three or four days, interposing the purgative before mentioned occasionally. When the bath can be borne with ease, the use of the pump in the bath is recommended, as the impetus of the water thrown on the part affected is less than in the dry pump, by the stream being conducted to the part beneath the surface of the water of the bath.

By these means, together with the assistance of a blister on the part, the application of the waters is rendered safe, and often effectual, in cases, we are told, that seemed at first view not to allow their use. To reduce the swelling, and promote a re-absorption of the effused fluid, when that can be safely done, Dr. Falconer directs a trial to be made of the lime poultice, composed of one part of quick lime, fallen to powder in the air, and two parts of oat-meal, which being made into a poultice with hog's-lard, and spread thick on a cloth, is to be applied temparately warm to the part. This poultice is to be repeated every night, but to be removed in the morning. It generally produces some degree of moisture or exudation under it, though without raising a blister: and this gradual local discharge is often an effectual though gradual method of reducing tumours both of the hip and of the knee.

Those who are subject to rheumatic complaints ought carefully to avoid all exposure to cold and wet, and they should go warmly clothed, and wear flannel next the skin.

ORDER III.

OF EXANTHEMATA, OR ERUPTIVE FEVERS.

MOST of the diseases of this order are contagious and attack a person only once in his life: they begin with fever, and at a definite time, numerous and small eruptions are perceived scattered over the skin. In the nosology of Dr. Cullen, erysipelas is placed among this order, and although contagious, still as it often affects the same person repeatedly and in some becomes constitutional, it cannot be so arranged with propriety. In this volume it is placed with erythema among the preceding order of phlegmasiæ.

VARIOLA, OR SMALL-POX.

SMALL-POX is a disease of a very contagious nature, supposed to have been introduced into Europe from Arabia, and marked by a fever which is usually inflammatory, but now and then is of a typhoid nature, attended with vomiting, and upon pressure of the epigastrium, with pain, succeeded after a few days by an eruption of red pimples on different parts of the body, which in the course of time suppurate, and at length fall off, leaving frequently behind them little pits in the skin, and in severe cases, scars.

The small-pox attacks people of all ages; but the young of both sexes are more liable to it than those who are much advanced in life, and it may prevail at all seasons of the year; but in general is most prevalent in the spring and summer.

It rarely happens that any person is attacked a second time with this disease, however he may be afterwards exposed to its infection, or even be repeatedly inoculated with variolous matter. A few instances to the contrary have now and then occurred however, and with a high degree of severity. Dr. Jenner is of opinion, I believe, that the susceptibility to receive variolous contagion always remains through life, but under various modifications or gradations, from that point where it passes silently through the constitution, up to that where it appears in a confluent state, and with such violence as to destroy life.

The small-pox is distinguished into the distinct and confluent, implying, that in the former the eruptions are perfectly separate from each other, and that in the latter they run much into one another. The distinct may often be distinguished from the confluent before the eruption appears, by the mildness of its attack; by the synochal type of the fever, the late appearance of the eruption, and the absence of typhoid symptoms.

Both species are produced either by breathing air impregnated with the effluvia arising from the bodies of those who labour under the disease, or by the introduction of a small quantity of variolous matter into the habit by inoculation; and it is probable that the variety of the small-pox is not owing to any difference in the contagion, but depends on the state of the person to whom it is applied, or on certain circumstances concurring with the application of it.

Many physicians of eminence are of opinion that the variolous contagion is limited to a narrow sphere, and that it seldom, if ever, is conveyed by the wind to a distance, as some have imagined it capable of being. Dr. Haygarth, in his Sketch of a Plan to exterminate the casual Small-pox from Great Britain, informs us that certain facts appear to exhibit negative proofs that the open air is not contaminated to a great distance from the patient; not to one thousand five hundred feet, nor probably to one hundredth part of the space. He mentions, that very few cases have been adduced by those who have coresponded with him on the subject, in which clothes exposed to variolous miasma have been even suspected of conveying infection, and that several have given a negative testimony against this mode of communication. He further notices, that innumerable instances are to be produced where medical men, after exposing themselves to the miasms of an infectious chamber, in a very short time nearly approach persons liable to the distemper, who are yet not infected by the interview, and that inoculators are daily in this situation without communicating the casual smallpox. The period during which infection remains latent in the body, he observes, is terminated by the testimony of many to be, in the inoculated small-pox, from the fifth day to the sixteenth, seventeenth, and even the twenty-third: in the casual or natural smallpox, a little but not much longer than the common period in inoculation.

A variety of opinions have been entertained respecting the effect of the variolous infection on the foetus in utero; a sufficient number of instances, however, have been recorded, to ascertain that the disease may be communicated from the mother to the child. In some cases, the body of the child at its birth has been covered with pustules, and the nature of the disease has been most satisfactorily ascertained by inoculating with matter taken from the pustules. In other cases there has been no appearance of the disease at the time of the birth, but an eruption and other symptoms of the malady have appeared so early, as to ascertain, that the infection must have been received previously to the removal of the child from the uterus. Moreover, some cases reported in the first volume of the Medico Chirurgical Transactions of London,* by Dr. Jenner, point out the obvious infection of the fœtus before birth, and communicated through the mother, she being already secure from any visible occurrence of the disorder, which is indeed a very extraordinary occurrence.

Four different states or stages are to be observed in the small-

206

* See page 271.

ORDER III.

pox: First, the febrile; second, the eruptive; third, the maturative; and fourth, that of declination or scabbing, which is usually known by the name of secondary fever.

When the disease has arisen naturally, and is of the distinct kind, the eruption is commonly preceded by a redness in the eyes, soreness in the throat, pains in the head, back, and loins, weariness and faintness, alternate fits of chilliness and heat, thirst, nausea, inclination to vomit, and a quick pulse.

In some instances, these symptoms prevail in a high degree, and in others they are very moderate and trifling. In young children, startings and convulsions are apt to take place a short time previous to the appearance of the eruption, always giving great alarm to those not conversant with the frequency of the occurrence.

About the third or fourth day from the first seizure, the eruption shows itself in little red spots (similar to flea-bites) on the face, neck, and breast; and these continue to increase in number and size for three or four days longer; at the end of which time they are to be observed dispersed over several parts of the body.

If the pustules are not very numerous, the febrile symptoms will generally go off on the appearance of the eruption, or they will become very moderate. It sometimes happens, that a number of little spots of an erysipelatous nature are interspersed among the pustules; but these generally go in again as soon as the suppuration commences, which is usually about the fifth or sixth day; at which period, a small vesicle containing an almost colourless fluid, may be observed upon the top of each pimple.

Should the pustules be perfectly distinct and separate from each other, the suppuration will probably be completed about the eighth or ninth day, and they will then be filled with a thick yellow matter; but should they run much into each other, it will not be completed till some days later.

When the pustules are very thick and numerous on the face, it is apt about this time to become much swelled, and the eye-lids to be closed up; previous to which, there usually arise a hoarseness and difficulty of swallowing, accompanied with a considerable discharge of viscid saliva.

About the eleventh day the swelling of the face usually subsides, together with the affection of the fauces, and is succeeded by the same in the hands and feet; after which the pustules break, and discharge their contents, and then becoming dry, they fall off in crusts, leaving the skin which they covered, of a brown red colour, which appearance continues for many days. In those cases where the pustules are large, and are late in becoming dry and falling off, they are very apt to leave pits behind them; but where they are small, suppurate quickly, and are few in number, they neither leave any marks behind them, nor do they occasion much affection of the system.

In the confluent small-pox, the fever which precedes the eruption

CLASS I.

is much more violent than in the distinct, being attended usually with great anxiety, heat, thirst, nausea, vomiting, and a frequent and contracted pulse, and often with coma or delirium. In infants convulsive fits are apt to occur, which either prove fatal before any eruption appears, or they usher in a malignant species of the disease.

The eruption usually makes its appearance about the third day, being frequently preceded or attended with a rosy efflorescence, similar to what takes place in the measles; but the fever, although it suffers some slight remission on the coming out of the eruption, does not go off as in the distinct kind; on the contrary, it becomes increased after the fifth or sixth day, and continues considerable throughout the remainder of the disease.

As the eruption advances, the face being thickly beset with pustules, becomes very much swelled, the eye-lids are closed up, so as to deprive the patient of sight, and a gentle salivation ensues, which towards the eleventh day is so viscid, as to be spit up with very great difficulty. In children, a diarrhœa usually attends this stage of the disease instead of a salivation, which is to be met with only in adults.

The vesicles on the top of the pimples are to be perceived sooner in the confluent small-pox than in the distinct; but they never rise to an eminence, being usually flatted in; neither do they arrive to a proper suppuration, as the fluid contained in them, instead of becoming yellow, turns to a brown colour.

About the tenth or eleventh day the swelling of the face usually subsides, the hands and feet beginning then to puff up and swell, and about the same time the vesicles break, and pour out a liquor that forms into brown or black crusts, which upon falling off, leave deep pits behind them that continue for life; and where the pustules have run much into each other, they disfigure and scar the face very considerably.

Sometimes it happens that a putrescency of the fluids takes place at an early period of the disease, and shows itself in livid spots interspersed among the pustules, and by a discharge of blood by urine, stool, and from various parts of the body.

In the confluent small-pox, the fever, which, perhaps, had suffered some slight remission from the time the eruption made its appearance to that of maturation, is often renewed with considerable violence at this last-mentioned period, which is what is called the secondary fever; and this is the most dangerous stage of the disease.

It has been observed, even among the vulgar, that the small-pox is apt to appear immediately before or after the prevalence of the measles. Another curious observation has been made relating to the symptoms of these complaints, namely, that if, while a patient labours under the small-pox, he is seized with the measles, the course of the former is generally retarded till the eruption of the

measles is finished.* The measles appear, for instance, on the second day of the eruption of small-pox; the progress of this ceases, till the measles terminate by desquamation, and then it goes on in the usual way. Several cases are however recorded in the Medical and Physical Journal, as likewise in the third volume of the Medical Commentaries, in which a concurrence of the small-pox and measles took place without the progress of the former being retarded.

The only diagnosis that is necessary, is between small-pox and chicken-pox. In the latter, the pustules commonly go back without coming to proper suppuration. Their number, size, appearance, and course, differ very essentially. There is great reason to suppose, however, that the one disease is sometimes mistaken for the other, which may account for many of the supposed failures of the vaccine innoculation.

The distinct small-pox is not attended with danger, except when the eruptive fever is very violent, or when it attacks pregnant women, or approaches nearly in its nature to that of the confluent; but this last is always accompanied with considerable risk, the degree of which is ever in proportion to the violence and permanence of the fever, the number of pustules on the face, and the disposition to putrescency which prevails.

When there is a great tendency this way, the disease usually proves fatal between the eighth and eleventh day, but in some cases death is protracted till the fourteenth or sixteenth. The confluent small-pox, although it may not prove immediately mortal, is very apt to induce various morbid affections.

Both kinds of small-pox leave behind them a predisposition to inflammatory complaints, particularly to ophthalmia and pneumonia; and they not unfrequently excite scrofula into action which might otherwise have lain dormant in the system.

The regular swelling of the hands and feet upon that of the face subsiding, and its continuance for the due time, may be regarded in a favourable light. Violent eruptive fever, delirium, stupor, severe vomiting, dyspnœa, sudden disappearance of the eruption, subsidence of the swelling of the face or extremities, suppression of saliva, or depression of the pustules, followed by much prostration of strength, pallor of the skin, great anxiety, syncope, or convulsions, are appearances which denote the greatest danger. The disease in its progress assuming a malignant character and typhoid type, and the pustules becoming livid, or being interspersed with petechiæ, portend a fatal termination.

The dissections which have been made of confluent small-pox, have never discovered any pustules internally on the viscera. From them it also appears, that variolus pustules never attack the cavities of the body, except those to which the air has free access; as the nose, mouth, trachea, the larger branches of the bronchiæ, and

* See Dr. Duncan's Medical Commentaries, vol. i.

CLASS L.

the outermost part of the meatus auditorius. In cases of prolapsus ani, they likewise frequently attack that part of the gut which is exposed to the air. They have usually shown the same morbid appearances inwardly, as are met with in typhus gravior, where the disease has been of a very malignant nature. Where the febrile symptoms have run high, and the head has been much affected with coma or delirium, the vessels of the brain appear, on removing the cranium and dura mater, more turgid, and filled with a darker coloured blood than usual, and a greater quantity of serous fluid is found, particularly towards the base of the brain. Under similar circumstances, the lungs have often a darker appearance, and their moisture is more copious than usual.

When a person who has never had the small-pox, is attacked with febrile symptoms after having been exposed to infection, or in consequence of the disease prevailing epidemically, we ought immediately to advise a strict pursuance of the antiphlogistic plan, debarring him from animal food, impregnating his drink with cooling acids, keeping his body open with gentle laxatives, and above all, exposing him freely to cool air, as, beyond all doubt, there is not a more effectual remedy for moderating the febrile heat produced by this disease, than the application of cool air; and the more urgent the symptoms, the more will the patient stand in need of it; for where the ventilation is free, it is inconceivable how refreshing it proves, and how suddenly it is capable of reducing the pulse, and of moderating all the symptoms. The proper treatment of the patient from the very first attack of the disease will have great influence on the form which it assumes : if he be kept in a warm room, be loaded with bed clothes, and get warm drink, the fever will be severe and the eruption copious, while by an opposite treatment, the disease may be broken at the beginning.

In the early stage of small-pox, and during the eruptive fever, when the symptoms run high, we may, in addition to exposing the patient freely to cool air, recommend washing the body partially or generally with cold water. As the quantity, as well, perhaps, as the quality of the pustules depends greatly on the violence and duration of the eruptive fever, and as by mitigating the one we render the other more favourable, it would seem really advisable, as soon as a person is seized with variolous fever, wherein the febrile symptoms are any way high, to have cold water thrown over the body every four or six hours, which plan may be continued until the eruption is completed. The safety and utility of the remedy are recorded in the thirteenth number of the Edinburgh Medical Journal, and are confirmed by my own experience. When had recourse to on the attack of variolous fever, it usually mitigates the head-ach, pain in the back, and other febrile symptoms; a slow and gentle perspiration succeeds, and a mild eruption takes place. Where it is resorted to after the small-pox have made their appearance, and by their quantity and the duration of the fever, a confluent pock is expected, the cold bath seems not only to moderate

the febrile symptoms, but likewise to diminish the number of the pustules, and in doing so, greatly to lessen the danger of the disease.

The temperature of the patient's chamber should always be such that he may experience no disagreeable degree of heat, but rather a sensation of cold; and except he complains of being chilly, we need not be afraid of carrying the cool regimen too far.

He should lie on a mattress covered only with a few bed-clothes, a feather-bed being apt to occasion too great an accumulation of heat. If convenient, he should have an apartment to himself, as the heat of a crowded room would be sure to prove injurious; and his body-linen, as well as that of the bed, should be shifted frequently.

In many instances, little more will be requisite than to pursue the steps which have been advised; but sometimes the fever and general inflammation run so high (particularly in adults of a plethoric and robust habit) as to be accompanied with great heat and dryness of the skin, redness of the face and eyes, considerable difficulty of breathing, acute pain in the head, stupor, or delirium; in which case it may be necessary to take away a little blood; but in resorting to this operation, great prudence is necessary, for should a fever of a malignant nature, or putrid tendency, accompany the disease, bleeding might prove highly injurious. Indeed it might perhaps be the best practice to recommend it only in those cases where the effects expected from it cannot be procured by other remedies; and even in these, local blood-letting by scarification of the temples, or the application of leeches, ought to be preferred. Where the eyes look red and fiery, or coma prevails, topical bleeding may prove a valuable remedy.

The same caution should be observed with respect to a use of purgatives. For the purpose of diminishing excitement in the distinct small-pox, they may prove serviceable if administered in moderation; but if the accompanying fever is of the typhoid kind instead of synocha, then these and other antiphlogistic means are by no means warrantable. To dislodge the contents of the intestinal tube in such cases where costiveness prevails, we should only employ the most gentle laxatives, such as the neutral salts, with the occasional use of emollient clysters.

On the coming on of the fever, the stomach in some cases is much disordered, and a constant nausea, or frequent vomiting, is apt to arise; to obviate which, it will be proper to give a gentle emetic, working it off with a few draughts of camomile-tea.

It is no uncommon occurrence for convulsive fits to attack children some short time previous to the appearance of the eruption, which are apt to alarm those who are not conversant with the disease. In this instance, little more will be requisite in general, than to admit cool air freely to the child; but should they occur at a very early period of the disorder, and be repeated frequently with any violence, they then are attended with considerable danger, and ought to be removed, if possible, by giving opium in doses proportioned to the age of the child. About five drops of the tinctura opii will be sufficient for a child of a year old, about eight drops for one of two years old, and so on in a regular gradation.

Blisters are sometimes-used in cases of this nature; but from the great length of time which elapses previous to their producing any effect, they seldom prove serviceable.

In those instances where the eruption does not come out kindly, it has been advised to immerse the whole body for a short time in a warm bath; but perhaps it may be more proper only to put the feet and legs into warm water at first, using at the same time a more generous diet; and should these means fail, the other mode of proceeding may then be adopted.

If there be great irritability and restlessness, opium, in small quantities, either with the saline mixture or a grain or two of antimonial powder, will be serviceable.

Where the febrile symptoms run high after the appearance of the eruption, we should give small and frequently repeated doses of antimonials, as advised under the head of Simple Continued Fever.

With the same view of lessening febrile heat and excitement we may employ refrigerant medicines, such as nitre and saline draughts, administering the latter in the act of effervescence. Cold diluents, such as lemonade, imperial, &c., may be taken freely to allay thirst.

It will likewise be proper to avoid heat, and to expose the body to cool air. The cool regimen, in its fullest extent, is however by no means so necessary after the completion of the eruption, or where the fever has almost or wholly disappeared, as before. At the same time we must be careful to avoid the opposite and more dangerous extreme of relaxing too suddenly in the employment of the cool regimen. The use of laxative medicines or clysters, as far as is necessary to prevent costiveness, is to be continued; and with regard to the application of cold, it should at this period be regulated by the patient's feelings.

If, on the other hand, the febrile symptoms continue considerable, notwithstanding the appearance of the eruption, the plan of treatment must not be relaxed. The continued use of gentle cathartics and the cool regimen is then necessary; at an early period they are the best means of moderating the eruptive fever; they are now the most effectual for preventing the appearance of the secondary, which is always to be feared where the remission on the completion of the eruption is inconsiderable.

When a degree of cynanche is present, gargles and the inhalation of warm steam may be used.

In those cases where the pustules contain a thin watery fluid, and are accompanied with great soreness, uneasiness, loss of strength, and lowness of the pulse, the cinchona bark should be given in large doses, and be frequently repeated; and although it may perhaps

ORDER III.

SMALL-POX.

increase the difficulty of breathing, and render the expectoration a little more difficult, still its good effects in obviating the symptoms of irritation, and the tendency to putrescency, will greatly overbalance the former. To assist the effects of this bark, a free use of wine-whey ought to be allowed.

In the confluent small-pox, particularly where there is a putrid tendency, where the pustules are filled with a bloody water, or where petechiæ are interspersed among them, we must also have recourse to the bark of cinchona joined with wine, together with acids, all kinds of which have been much employed in this form of the disease, but more particularly the muriatic and sulphuric, as noticed under the head of Typhus Gravior. Where hemorrhages arise, we may give alum in addition to these remedies.

If the eruptions, after having made their appearance, strike in suddenly, or if the disease has arisen in a person of lax fibres, and is attended with a weak low pulse, and a sinking-in of the pustules, then, besides allowing a liberal use of wine-whey, we should apply cataplasms to the soles of the feet, and blisters successively to different parts of the body, paying no regard to their being covered with pustules. Camphor, ammonia, musk, and aromatics, will likewise be advisable medicines. The warm bath will also be proper.

Where the suppuration in the pustules does not go on kindly, owing to the want of rest, it will be proper to give opiates. About forty drops of tinctura opii may be administered to an adult every night at bed-time, and one or two tea-spoonfuls of the syrupus papaveris somniferi to young children. If opiates are given when the excitement is considerable, or if they are found to induce coma, their use will certainly be improper; but in all other cases, more particularly during the maturating stage, in the confluent smallpox, a quantity of opium sufficient to allay restlessness, provided care be taken, by administering gentle laxatives, to prevent its constipating effects, will be sure to prove beneficial.

The secretion from the glands of the mouth and throat in the confluent small-pox, usually goes on without the help of medicines, until near the time of the completion of the suppuration, so that it is only necessary to defend the parts from the matter secreted, by giving mucilaginous drinks, such as barley-water, linseed-tea, or a solution of gum. acaciæ; but towards the time of its being completed, the secretion is apt to become so thick and viscid, as to be expectorated with the greatest difficulty, and often even to endanger suffocation. In this case we should give an emetic,* after which the mouth and throat must be washed out very frequently with some proper gargle as below,† or as advised under the head of Inflammatory Quinsy. If the emetic does not afford a perma-

^a R. Antim. Tartarizat. gr. jss. Aq. Fontan. Zj. Oxymel. Scillæ Zss. M. ft. Haustus,

† R. Infus. Rosæ Gallic. Zvij. Mel. Optim. Zss. ft. Gargarismus. M.

CLASS I.

nent relief, we may then apply a blister to the external fauces with some prospect of advantage.

When the swelling of the face begins to subside, if we should find that the extremities do not become puffy and swelled, as they ought to do, cataplasms and blisters may be applied to them, to excite inflammation.

Determination to the head or chest, or other viscera, requires blisters, pediluvium, and sinapisms to the feet.

If a strangury or suppression of urine should ensue in the course of the disease, as sometimes happens, it possibly may be relieved by making the patient walk barefooted several times across the floor, and by giving him small doses of nitre at the same time. Dashing cold water on the legs, as is sometimes practised, to solicit the alvine discharge, may also be tried. Should these means fail in affording relief, we ought then to resort to the other remedies recommended under this particular head.

Obstinate vomiting, which, in this disease, often proves a very troublesome as well as dangerous symptom, is most effectually allayed by saline medicines, taken in the act of effervescence, and joined with opium.*

Profuse diarrhea is a troublesome occurrence in the confluent small-pox, particularly in children; but unless this symptom produces a dangerous degree of debility, we should be cautious in checking it, and even when it does occasion considerable debility, the satest plan will be to endeavour to moderate it by very gentle astringents and tonics. There is, perhaps, no instance, except towards the termination of the disorder, in which the diarrhea can be safely stopped by astringents, and then it is to be done cautiously; and when these medicines, either conjoined with opium, or of themselves, produce too sudden an effect, it must be counteracted by gentle laxatives.

In all cases where there is a propensity to sweating, after the eruptive fever has passed, a cool regimen will be particularly necessary.

In the distinct small-pox, there ensues little or no secondary fever; but it regularly attends on the confluent, and is always in proportion to the number of pustules, proceeding probably from an absorption of the matter. This being the case, it may be advisable to open every pustule as soon as the suppuration in it is completed; and in order to moderate the fever, as well as to prevent hectic symptoms and after-suppurations from arising, we ought to employ mild cathartics, so as to keep the bowels regularly open.

• R. Potassæ Aerati Ji. Aq. Cinnam. 3x. Tinct. Opii M. v.

Syrup. Cort. Aurant. 3j. M.

ft. Haustus quarta quaque hora adhibendus in actu effervescentiæ cum Cochleare uno magno succi limonis:

If at the approach of the secondary fever the pulse is quick, hard, and strong, the heat very great, the head much affected, and the breathing laborious, a quantity of blood proportioned to the urgency of the symptoms, may probably be taken away with safety, by means of scarifications or leeches applied to the part most affected; but a use of gentle cathartics, and other antiphlogistic means, seems much more advisable. If, on the contrary, the patient is faint, the pustules look pale and much indented, and the extremities feel cold, with other symptoms of irritation, the fever is then to be considered as of the typhoid kind; and the proper remedies to be employed are cinchona bark, in whatever form it is found to sit easiest on the stomach, conjoined with wine and aromatics, together with mineral acids, opium, and artificially prepared pure air, or oxygen gas.

To prevent the face from being marked after the confluent smallpox, it has been recommended to bathe it three or four times a day with warm milk and water, and on the seventh or eighth day to apply over its whole surface a mask made of fine cambrick, thinly spread with a soft liniment, composed of olive oil, white wax, and prepared lard, or with the unguentum cetacei, so as to exclude the external air; which application is to be renewed twice or thrice a day.

When the pustules are numerous on the face, it sometimes happens that the eyes become much affected, and that a loss of sight is the consequence. In those cases therefore, where the face is much beset with pustules, the use of mild and gently astringent collyria, as advised under the head of Ophthalmia, should never be neglected. To prevent the eyelids from adhering together in such cases, it may be necessary to bathe them from time to time with warm milk, and to besmear them frequently with a little emollient ointment of any kind.

The small-pox, particularly when it proves severe, is apt in habits disposed to scrofula to excite that disorder into action, when it otherwise might not have shown itself. Frequent instances of this nature occur in practice, and prove obstinate to the practitioner, as well as distressing to the patient. In all such cases we must resort to the means advised under that particular head.

In the confluent small-pox as well as the distinct, the patient's strength must be supported by food of a light nutritive nature, such as panado, bread-pudding, preparations of sago, arrow-root, roasted apples, &c.; and for common drink he may take thin gruel or barley-water gently acidulated, together with a little wine-whey now and then, when the febrile symptoms do not run high. If the accompanying fever is of a typhoid nature, a liberal use of wine will be proper.

OF INOCULATION.

EXPERIENCE has has taught us that by applying variolous matter to a scratch or wound, so as to occasion an absorption, we shall in general procure fewer pustules and a much milder disease than when the small-pox is taken in the natural way.

Notwithstanding these evident advantages, objections have been raised against inoculation on the score that it exposes the person to some risk, when it is possible he might have passed through life without being attacked by the disease in question; but in reply, it may be urged, that he will be exposed to much greater danger from the intercourse which he must have with his fellow-creatures, by taking the disorder in the natural way.

In objection to inoculation, instances have been adduced to support the probability of a person's being liable a second time to the small-pox, when produced at first by artificial means; but such instances are very rare indeed, besides not being sufficiently authentic; and we may safely conclude, that in most of these cases the matter used was not variolous; but that of some other eruptive disorder, such as the chicken-pox, which may be mistaken for the small-pox by those who are not very conversant with the difference between them.

It has been computed, that a third of the adults die, who take this disease in a natural way, and about one-seventh of the children; whereas of those who receive it by inoculation and who are properly treated afterwards, the proportion probably is not greater than one in five or six hundred.

Although inoculation for the small-pox may have been beneficial to individuals by greatly lessening the chance of death, yet it may safely be asserted that it has proved of no benefit to the community at large, but the reverse; which is evident by the bills of mortality, as they clearly prove that the disease of small-pox has increased in England, since the introduction of inoculation, in the proportion of 19 in every 160.

The practice of inoculating is generally supposed to have been introduced into Britain from Turkey, by lady Mary Wortly Montague, about the year 1721, whose son had been inoculated at Constantinople during her residence there, and whose infant daughter was the first that underwent the operation in this country. Some letters, however, of Dr. Williams, Mr. Owen, and Mr. Wright, which may be seen in the Philosophical Transactions for the year 1722, assert, that inoculation was well known in the south of Wales at that time, and had been of long standing. It seems likewise to have been practised in the Highlands of Scotland, before its introduction into England.

Mr. Mungo Park, in his Travels into the Interior of Africa, found that inoculation had been long practised by the negroes on the Guinea Coast, and nearly in the same manner, and at the same time of life, as in Europe.

Where inoculation really originated is a matter of doubt, although it has been ascribed to the Circassians, who employed it as a mean for preserving the beauty of their women. It is more than probable, that accident suggested the expedient among the different nations to whom the small-pox had long been known, independently of any intercourse they had with each other; and what greatly adds to the probability of this conjecture is, that in most places where inoculation can be traced back for a considerable length of time, it seems to have been practised chiefly by old women before it was adopted by regular practitioners.

Many physicians held the practice of inoculation in the greatest contempt at first, from its supposed origin; others again discredited the fact; while others, on the testimonies of its success in distant countries, believed in the advantages it afforded, but still did not think themselves warranted to recommend it to the families they attended; and it was not until after the experiment of it had been made, on six criminals (all of whom recovered from the disease and regained their liberty,) that it was practised in the year 1726 on the royal family, and afterwards adopted as a general thing.

To insure success from inoculation, the following cautions should strictly be attended to:

1st, That the person should be of a good habit of body, and free from any disease apparent or latent, in order that he may not have the distemper, and a bad constitution, or perhaps another disorder, to struggle with at the same time.

2dly, To enjoin a temperate diet and proper regimen; and where the body is plethoric, or gross, to make use of gentle purges, together with mercurial and antimonial medicines, as hereafter mentioned.

3dly, That the age of the person be as little advanced as possible, but not younger, if it can be avoided, than four months.

4thly, To choose a cool season of the year, and to avoid external heat, either by exposures to the sun, sitting by fires, or in warm chambers, or by going too warmly clothed, or being much in bed.

5thly, To take the matter from a young subject, who has the small-pox in a favourable way, and who is otherwise healthy and free from disease; and when fresh matter can be procured, to give it the preference.

Where matter of a benign kind cannot be procured, and the patient is evidently in danger of the casual small-pox, we should not however, hesitate a moment in recommending inoculation from any kind of matter that can be procured, as what has been taken in malignant kinds of small-pox, has been found to produce a very mild disease. The mildness or malignity of the small-pox appears, therefore, to depend little, if at all, on the inoculating matter. Variolous matter, as well as the vaccine, by being kept for any length of time, particularly in a warm place, is apt, however, to

undergo a decomposition by putrefaction, and then another kind of contagious material has been produced.

In inoculating, the operator is to make the slightest puncture or scratch imaginable in the arm of the person, rubbing that part of the lancet which is besmeared with the matter repeatedly over it, by way of insuring the absorption ; and in order to prevent its being wiped off, the shirt-sleeve ought not to be pulled down until the part is perfectly dry.

In preference to either puncturing the arm, or scratching it in a direct line, it has been recommended to introduce the lancet armed with the matter obliquely beneath the cuticle, so as to wound very slightly, and occasion little or no flow of blood. This mode may probably be preferable; but in withdrawing the point of the lancet, it will be right to press the wound with the finger, that the parts in contact with the matter may wipe it off the lancet, and thereby secure the success of the operation. When inoculation is performed in any of these ways, the application of plasters or bandages will be unnecessary.

The matter of small-pox must be applied to a wound, in order to induce the complaint. Dr. Rush informs us, he could not induce the small-pox by rubbing the matter on the entire skin; and he likewise mentions, that a negro girl took some variolous matter mixed with a dose of physic, which produced no sensible effect.

A singular circumstance attending inoculation is, that when this fails in producing the effect, the inoculated part nevertheless sometimes inflames and suppurates, as in cases where the complaint is about to follow; and the matter produced in such cases is as fit for inoculation as that taken from a person actually labouring under the disease. The same happens very frequently in inoculation for the cow-pox.

If on the fourth or fifth day after the operation no redness or inflammation is apparent on the edges of the wound, we ought then to inoculate in the other arm in the same manner as before; or, for greater certainty, we may do it in both.

Some constitutions are incapable of having the disease in any form. Others do not receive the disease at one time, however freely exposed to its contagion, even though repeatedly inoculated, and yet receive it afterwards by merely approaching those labouring under it. Dr. Huxham* makes mention of cases of this nature. His words are, "I know an old nurse, and one apothecary, who for many years attended persons, and a great number too, in the small-pox, and yet never had them; nay, many that have industriously endeavoured to catch the infection, by frequenting the chambers of the sick, have done it without effect, and yet some of these persons, some months or years after, have been seized with the small-pox."

On the coming on of the febrile symptoms, which is generally on the seventh day in the inoculated small-pox, the patient is by no

" See his Treatise on Fevers, Small-pox, &cc.

ORDER III. INOCULATION OF THE SMALL-POX.

means to be suffered to take to his bed: but, on the contrary, must be constrained to keep up, and to be as much in the cool air as possible: and if thirsty, he may partake freely of some cooling antiseptic drink. As the number of pustules would probably be much increased by lying with another person, the patient should always have a bed to himself.

From the time that the matter is introduced into the system to the appearance of the eruptions, it will be necessary to observe a total abstinence from all animal food, and to give some gentle purgative every second or third day, if the person is of a gross habit; and on the intervening ones he may take a dose of the following preparative powder: Mix a drachm of prepared chalk with twelve grains of hydrargyri submurias, and one grain of tartarised antimony, which for an adult may be divided into three doses, and for a child of a year old, into twelve.

Some late experiments might induce us to believe that preparation has little or no effect on the future eruption, and that the cause of its mildness in the inoculated small-pox is to be ascribed to the operation itself independent of any thing else. Mons. Dessarts, in the sitting of the French National Institute, is said, however, to have adduced a number of facts to prove that the natural small-pox is rendered much milder by the use of mercurial remedies, and probably the inoculated disease may likewise be influenced by them. Indeed it appears from the experiments of Van Woensel, that the submuriate of mercury, given as an alterative for some days before inoculation, and till the eruptive fever commences, does with certainty render the disease mild. A singular circumstance mentioned by the same author is, that this preparation of mercury, triturated with variolous matter, incapacitates it from conveying the disease by inoculation.

The mode of treating the small-pox being the same, whether it arises naturally, or from inoculation, a reference must be had to the plan which is laid down in the preceding pages; and as purging is not less necessary after the small-pox by inoculation than by the natural way, it ought by no means to be neglected.

Various plans have been proposed, with a view wholly to banish the casual small-pox. Dr. Haygarth* has bestowed much attention on this subject; and were the regulations pointed out by him to be rigidly enforced, there is reason to believe they would be found sufficient for the purpose. A surer and more effectual way, however, to eradicate the disease, is by inoculating with vaccine matter every adult who never has had the small-pox; as likewise every child soon after its birth.

It has frequently been attempted to communicate the small-pox and measles to quadrupeds by inoculation, but in vain.

* See the Sketch of a Plan to exterminate the casual Small-pox from Great Britain.

VARIOLÆ VACCINÆ OR COW-POX.

IN many of the dairy counties it has been long known that the cows are liable to an eruption on their paps or udders, which was occasionally communicated to the hands or arms of those who milked them, producing an ulcer, and some degree of fever; and it had been observed by the people of those counties, that those who had undergone this disease, known by the name of cow-pox, were not liable to the small-pox.

The disease had not, however, undergone any medical investigation until Dr. Jenner, then of Berkley in Gloucestershire, paid particular attention to it. He very satisfactorily ascertained that it was a much milder disease than the small-pox, and that the fact was true that it secured those who had been infected with it from afterwards being liable to variolous infection. He also observed that the vaccine pox is not infectious, but by inoculation; and that on this account it might be inoculated in a family without endangering others: a circumstance of the greatest importance. On the suggestions of Dr. Jenner many practitioners were induced to adopt the practice of substituting the one disease for the other, and its efficacy is now fully established.

With respect to the origin of the disease in the cow, we are in formed by Dr. Jenner, that he traced it to the diseased heels of horses which had been affected with the grease; and by the person appointed to apply the dressings to them, not paying a due attention to cleanliness, and incautiously bearing his part in milking the cows, with some particles of the infectious matter adhering to his fingers, he has communicated the disease to them. From numerous experiments made, however, at an early period by the late Dr. Woodville, and by Mr. Coleman, Professor at the Veterinary College, with the matter of grease, taken in the various stages of that complaint, no such effect has been produced upon cows. Neither were inoculations, with this matter, nor with several other morbid secretions in the horse, productive of any effects upon the human subject, which by no means accord with the facts adduced by Dr. Jenner on this point.

Some communications through the medium of the Medical and Physical Journal (see vol. iv. pages 381 and 466,) in consequence of still later experiments, seem however to give support to Dr. Jenner's opinion as to the origin of the disease.

On its first investigation, some circumstances led to the supposition that the cow-pox and small-pox were originally one and the same disease; the latter being derived from the animal at some remote period, and having undergone in the lapse of years, and by the influence of various constitutions, the changes we now experience. Subsequent facts have, however, invalidated this opinion.

From various experiments it appears that the vaccine disease and

ORDER 111.

the small-pox are not susceptible of intermixture, but that each preserves its distinct character under all circumstances. At the Small-pox Hospital it has been noticed, that when the vaccine and variolous fluids are mixed together, and thus inserted, sometimes the vaccine pustule, at others the variolous, has been produced, each of them retaining its characteristic marks throughout. Again, it has been found, that when the two fluids are inserted separately, and so near together, that the two pustules which follow spread into one, by inoculating with the fluid taken from one side of it, the vaccine pustule alone will be produced, while the fluid taken from the other excites the genuine variolous pustule, with the general eruption of small-pox on the body. Another point of dissimilarity between the variolous and vaccine diseases is this: the inoculation of the former we well know supercedes the natural disease many days after exposure to infection.

The effect produced by submitting persons to the influence of variolous and vaccine matter at the same time, is, that they both prove effective: for the vaccine vesicle proceeds to its acme in the usual number of days, and the maturation of the variolous pustules is attended with a pustular eruption on different parts of the body; but when variolous matter is not inserted until the ninth day after the inoculation with vaccine matter, the action of the variolous seems to be wholly precluded.

The variolous and vaccine fluids inoculated about the same time, restrain the action of each other. The vaccine vesicle, in this case, is smaller, and proceeds more slowly to its maturity, and the variolous pustules are small, hard, and shining, producing only a small particle of matter at their apices.

The nipples of the cow being once affected, the disorder is communicated to the dairy-maids, and other assistants employed in milking, and by them it is spread through the farm, until at last most of the cattle experiences its consequences.

The disease appears on the nipples of the cows in the form of irregular pustules, which on their first appearance are commonly of a colour somewhat approaching to livid, and are surrounded by an erysipelatous inflammation, according to the report of Dr. Jenner; but Dr. Woodville seems to think that it is rather an indurated tumefaction of the skin which surrounds the pustules, than an inflammation of an erysipelatous nature. Unless proper remedies are applied in time, these pustules soon degenerate into phagedenic ulcers, which prove extremely troublesome; the animals then become much indisposed, and the secretion of milk suffers considerable diminution.

Inflamed spots now begin to appear on different parts of the hands and wrists of the domestics employed in milking, which run on quickly to suppuration, assuming at first the appearance of small vesications produced by a burn. Most commonly they come out about the joints of the fingers, and at their extremities; but whatever parts are affected, if the situation will admit, these superficial

CLASS 1.

suppurations put on a circular form with their edges more elevated than their centre, and of a colour distinctly approaching to blue. In consequence of absorption, tumours appear in each axilla, the system becomes affected, the pulse is quickened, and rigors, with general lassitude and pains about the limbs and loins, with a vomiting come on. In some instances, the head is much affected, and a delirium arises.

These symptoms varying in their degrees of violence, usually continue for two or three days, leaving ulcerated sores about the hands, which from the sensibility of the parts are very troublesome, and commonly heal slowly, becoming not unfrequently phagedenic, like those from which they sprung.

The lips, nostrils, eye-lids, and other parts of the body, are likewise affected sometimes with sores, in consequence of being heedlessly rubbed or scratched with the patient's infected fingers.

Dr. Jenner informs us that he had never met with any case of the cow-pox, either taken naturally or produced artificially, which proved fatal; but by Dr. Woodville we are told, that out of five hundred cases of inoculated cow-pox under his care, one proved fatal, which was a child at the breast, on the eleventh day after the matter had been inserted in the arm.

From that occurrence, and a few cases in which the febrile symptoms ran high, this gentleman was at first very adverse to the vaccine inoculation; but from further trials he latterly gave it, with almost every other practitioner, the most decided preference.

The few instances of death which have occurred from vaccine inoculation, since it has been more generally practised, may probably be referred with much justice to some unknown peculiarities of the constitution; to intervening disorders independent of the vaccine, and to inflammation excited by accidental causes in young children, especially when they have been ill fed and badly nursed—circumstances not uncommon among very poor people.

When the pustules are numerous, as sometimes happens where the disease has been received immediately from the cow, a considerable degree of fever attends; but when it has arisen from inoculation few or no pustules are to be observed, except immediately round the wound in the arm; and little or no inconvenience is experienced.

A more general knowledge of the disease, than what we had at first, has ascertained it to be an undoubted fact that the vaccine virus is greatly modified, and rendered much milder, by passing through different habits; and that although the cow-pox has proved in many instances a severe disorder in those who received the infection immediately from the animal, still, in a few instances only, have the symptoms run high, or has the least inconvenience been experienced, where proper matter taken from the human subject was used for inoculation.

In the few cases which have been brought forward where a numerous eruption, preceded by a fiery redness, took place, we should attribute it to something wrong in the habit of body; to the intervening of some other eruptive disease; or possibly to the having inoculated with matter which had undergone a decomposition, in consequence of putrefaction, or some other cause not obvious.

A use of medicine seems wholly unnecessary in the cow-pox, except in those cases of the natural disease where much febrile heat attends; and then the antiphlogistic plan ought to be pursued.

The vaccine virus is certainly of a very singular nature, inasmuch as that a person who has been infected by it, is found to be for ever after secure from the infection of the small-pox; neither exposure to variolous effluvia, nor the insertion of the matter into the skin, being capable of producing the disease. Many direct experiments made by innumerable practitioners, prove that the susceptibility of the small-pox is totally destroyed by inoculating with the vaccine matter. The permanency of the effect was indeed a matter of some doubt, but that is now fully established. It appears from the report of the Small-pox Hospital in London, that up to December 1802, eleven thousand eight hundred patients and upwards had been vaccinated, of which number twenty-five hundred were afterwards proved to be secured from the natural small-pox, by receiving a further inoculation with small-pox matter, while they were at the same time exposed in an hospital full of its infection, without effect. It was said at first, that although the cow-pox destroyed the susceptibility of the small-pox, still it possessed not the same power with regard to itself, as a person might have the disease more than once. Instances certainly have been adduced of the cow-pox taking place a second time; but they are of very rare occurrence, and should be looked on as irregular. The same has happened with the small-pox.

In Dr. Jenner's first treatise he mentions that the small-pox is not always a security against the cow-pox, and that although the susceptibility of the virus of the cow-pox is for the most part lost in those who have had the small-pox, yet in some constitutions it is only partially destroyed, and in others it does not appear to be in the least diminished. A more intimate knowledge of the disease has convinced us of the fallacy of this opinion.

Soon after Dr. Jenner's first publication on the vaccine disease, a few instances were adduced, tending to invalidate his supposition of the preventive power of the cow-pox with regard to variolous infection; but these he considers to have been cases of a spurious disease, and therefore not affecting his general conclusion.

In using this term, he does not mean, however, to imply that there is a true and false cow-pox, but merely to express an irregularity or difference from that common form and progress of the vaccine pustule from which its efficacy is inferred. Those who perform vaccination ought therefore to be well instructed, and should have watched with the greatest care, the regular process of the pustule, and learnt the most proper time for taking the matter.

A few cases of still later occurrence have also been brought for-

CLASS 1.

ward by Mr. Goldson* of Portsmouth, and others, with the view of proving that the inoculated cow-pox is not a permanent security against the infection of the small-pox; but a failure in one or two cases out of more than thirty thousand, although ever so well substantiated, should be considered in no other light than as a casual irregularity, upon which no solid determination can, or ought to be grounded. Instances of the like nature have been known to occur likewise among persons inoculated with variolous matter, and when they are met with, ought to be looked on as anomalous.

There can be little doubt, however, that some of the failures are to be imputed to the inexperience of the early vaccinators, and it is by no means unreasonable to expect that further observation will yet suggest many improvements that will reduce the number of anomalous cases, and furnish the means of determining with greater precision, when the vaccine disease has been effectually received.

Persons who have been vaccinated and passed through the cowpox with all the usual accompanying symptoms, and who have afterwards taken the small-pox, of which a very few instances may have happened, have generally imperfect pustules, which die away in a few days, without exciting any constitutional complaint; but the matter taken from these pustules will communicate the small-pox. This circumstance has been brought forward by the anti-vaccinists as a proof that persons who have had the cow-pox, may afterwards take the small-pox by inoculation, and otherwise, not making the proper distinction between local and constitutional infection: or perhaps not understanding how any one can communicate a disease to others, with which he is not himself infected.

We are informed by Dr. Jenner that the sources of a spurious cow-pock are as follow:

1st, That arising from pustules on the nipples or udder of the cow, which pustules contain no specific virus.

2dly, From the matter (although originally possessing the specific virus) which has suffered a decomposition either from putrefaction or from any other cause less obvious to the senses.

3dly, When the matter is taken from an ulcer in an advanced stage, which ulcer arose from a true cow-pock : and,

4thly, He supposes a spurious disease to arise from matter produced on the human skin, from contact with some peculiar morbid matter generated by a horse.

The characteristics of the true cow-pox are as follow, viz. a circumscribed, circular, elevated eruption, surrounded by a red halo or efflorescence; smooth surface; brown, black, or mahogany and tamarind stone coloured, long adhering scab.

From a chymical analysis of vaccine matter by some French physicians, it was found to consist of water and albumen.

The succeeding arguments have been urged in favour of inoculation for the cow-pox over that for the small-pox.

* See his Cases of Small-pox subsequent to Vaccination.

1st, Of several thousand persons who have had the inoculated cow-pox, only one or two have died.

2dly, Very few well-attested instances have been produced out of many thousands of the above persons, known to have had the inoculated vaccine-pock, and who were subsequently inoculated for the small-pox, of this disease being afterwards taken; although many of these were also exposed to the infectious effluvia of the natural small-pox. And traditionally, this fact has been established time immemorial, with regard to the casual cow-pox.

3dly, It may safely be affirmed, that the inoculated cow-pock is generally a much slighter disease than the inoculated small-pox; and that the proportion of severe cases in the latter is to the former as at least ten to one.

4thly, It does not appear that the genuine vaccine-pock can be propagated like the small-pox, by effluvia from persons labouring under it. Hence, if the vaccine inoculation should be universally instituted in place of the small-pox, it is reasonable to conclude, that this most loathsome and fatal malady will be extinguished.

5thly, It does not appear that the vaccine poison, like that of the small-pox, can be conveyed so as to produce the diseases indirectly from diseased persons, by adhering to clothes, furniture, bedding, letters, &c. Hence no danger of its propagation in these channels is to be apprehended from the universal practice of inoculation of the cow-pock.

6thly, It has been found, that a person whose constitution has distinctly undergone the vaccine disease, is in future unsusceptible of the same disorder. Hence no objection can be made to the new inoculation, as was once urged, on account of its being believed, that by the commutation of the small-pox for the vaccine-pock, an eruptive disease would be introduced, to which the same person would be repeatedly liable.

7thly, It does not appear that those who have already gone through the small-pox, are susceptible of the vaccine disease, as was at first believed. Hence no objection can be urged on the score of persons who have already goue through the small pox, being liable to a new infectious disease, by the introduction of the vaccine inoculation.

8thly, Experience shows, that there is no reason to apprehend the smallest chance of deformities of the skin from the vaccine inoculation.

9thly, The extensive practice of the vaccine inoculation, and the accounts of the disease in the casual way, do not show that any other disease will be excited subsequently, which is peculiarly imputable to the new practice.

On a review of these arguments founded on facts, there can remain no doubt but that the vaccine inoculation will soon wholly supersede and do away the variolous. Could all parents be persuaded

CLASS 1,

to inoculate their children with vaccine matter soon after birth, the small-pox might be entirely eradicated in time. The introduction of this species of inoculation generally through both the army and navy, and its extension to France, Spain, Germany, and every part of the continent, as well as to both the Indies, fully stamp its value and efficacy, and give us reason to hope that it will shortly be adopted by every nation of the earth with whom we have the least communication. Vaccination has indeed penetrated to the remotest corners of the globe, and wherever it has been introduced, the increasing experience of every year has only served to confirm pretty generally a confidence in its efficacy. It has been recommended and adopted by far the greatest and most respectable part of the profession, every where; but by a few individuals, it has been obstinately opposed through interested motives.

In inoculating for the vaccine disease, we should carefully attend to the following circumstances :

1st, That the matter should not be taken later than the ninth day of the disease.

2dly, That the fluid should be perfectly transparent, as it is not to be depended upon, if it has become in any degree opaque.

3dly, That the matter if not used immediately, should be allowed to dry gradually and thoroughly before it is laid by for future use.

4thly, That the punctures can scarcely be made too superficial, and on no account should more than one be made on each arm.

5thly, That attention should be paid to repress, as soon as may be, any excess of inflammation that may happen to arise; and this is best done by cold and restringent applications.

From the report of the physicians of the Vaccine Pock Institution, it appears that the matter of a single pustule, being mixed with one quarter of an ounce measure of warm water, such diluted matter excited as distinct a vaccine pock by inoculation, as an equal quantity of undiluted matter. A pock so excited, was not attended with less inflammation, or constitutional affection, than that excited by a larger quantity of undiluted matter; which points out an easy method of inoculating several persons from a single vaccinepock—a great conveniency indeed, when the poor to be inoculated at one time, are very numerous.

VARICELLA OR CHICKEN-POX.

This disease, like the small-pox, seems to depend upon a specific contagion, and affects a person but once in his life.

The eruption is sometimes preceded by chilliness, succeeded by flushings and heat, pains in the head and back, thirst, restlessness, and a quick pulse; but at other times no such symptoms are perceptible. About the second or third day, the pustules become filled with a watery fluid, which is never converted into yellow matter, as in the small-pox (to the milder species of which it seems,

however to bear some affinity;) and about the fifth day they usually dry away, and are formed into crusts or scabs.

No danger ever attends the chicken-pox.

The small-pox and chicken-pox differ, in the eruption of the former being preceded by a fever of a certain duration, while that of the latter is either preceded by none, or one of uncertain continuance; in the vesicles appearing much earlier in the chicken-pox than in the small-pox, and about the second or third day being filled with serum; in the matter of the former never acquiring the purulent appearance, which it always does in the distinct small-pox, and in the crusts which cover the pustules being formed about the fifth day, at which time those of the small-pox are not at the height of their suppuration

These distinguishing marks it will be necessary to attend to, as there is great reason to suppose the chicken-pox has not only been sometimes mistaken for small-pox, but that its matter has been used for that of small-pox in inoculation, to which may be ascribed many of the supposed cases of small-pox having appeared a second time in the same person.

In general, it is only necessary to make use of a spare regimen on the first appearance of the eroption, and to give one or two cooling purgatives afterwards; but should the febrile symptoms run high, it may then be advisable to make the patient take frequent small doses of some antimonial, with saline draughts and nitre, as advised under the head of Simple Fever, or the distinct Small-pox, drinking plentifully at the same time of cold diluting liquors, and keeping the body open with gentle laxatives, or emollient clysters. The like treatment will also be proper in the swine-pox, which is indeed only a species of the varicella.

RUBEOLA, OR MEASLES.

This disease is an inflammatory infectious fever, attended by cough, sneezing, a defluxion of thin humours from the eyes and nose, and a determination of acrid matter to the surface of the body showing itself in red spots over every part of it, but which never come to any suppuration, as in the former disorders, but go away in a small mealy desquamation of the cuticle after a few days continuance.

In systems of nosology, several varieties of the measles are mentioned, but they may all be comprehended under two heads: the benign and malignant; the former attended with more or less of the symptoms of general inflammation: the latter accompanied by a putrid diathesis and typhoid fever.

Scarlatina sometimes resembles the measles so exactly as not to be easily distinguishable; though this is a matter of great importance, because the method of cure in the two diseases is extremely different. The redness of the scarlet fever is more equally diffused

CLASS J.

than in the measles, and is not in distinct spots with the natural colour of the skin interposed ; yet in a few cases it has been observed so. In the measles, the eruption rises more above the skin, and occasions a manifest roughness to the touch, which is hardly observable in the scarlet fever, except a very little roughness sometimes in the arms. In the scarlet fever there is seldom a severe cough; the eyes do not water much, and the eyelids are not red and swoln; all which rarely fail to attend the measles. The time of the eruption is-likewise different; for it appears in the scarlet fever both in the face and arms on the second day; but in the measles it begins only about the third day to be visible on the chin and breast, and does not come to the arms or hands till the fourth or fifth day.

The measles may prevail at all seasons of the year as an epidemic. but the middle of winter is the time they are usually most prevalent, and they attack persons of all ages, but children are most liable to them. They prove rather unfavourable to such as are of a plethoric or scrofulous habit. Like the small-pox, when genuine, they never affect persons but once, their contagion appearing to be of a specific nature.

From a number of cases lately observed at New-York, when the measles were very prevalent there, it appears, however, that spurious forms of the disease, insufficient to protect the system from subsequent attacks, occur in a manner very analogous to the spurious appearances of the small-pox and of the variolæ vaccinæ.* For many persons, who on former occasions of the measles prevailing, and after exposure to their contagion, had exhibited certain irregular appearances of febrile, catarrhal, and eruptive symptoms, mistaken for the true disease, were afterwards attacked with measles in an exquisitely genuine form. The fact is likewise noticed by Dr. Willan, † and he mentions that the rubeola sine catarrho appears to be an unusually mild form of the disorder, which does not destroy the susceptibility to an attack in future. Two instances of its recurrence happened among his own children, at an interval of two years. In a later publication the informs us, that he has since seen other cases of the same kind, wherein the efflorescence without fever or catarrhal symptoms having declined, there appeared, on the fourth day from its commencement, a new efflorescence, and violent disorder of the constitution.

The eruption of benign measles is usually preceded by a chilliness and shivering, succeded by heat, thirst, anxiety, pains in the head, back, and loins, heaviness, and redness of the face and eyes, with an effusion of tears, swelling of the eyelids, nausea, and probably a vomiting of bilious matter; and with these symptoms there are a dry cough, hoarseness, hurried respiration, difficulty of

^{*} See the New-York Medical Repository, vol. v. No. 3.

[†] See his Reports on the Diseases of London, 1799, p. 207.
‡ See his Description and Treatment of Cutaneous Diseases, Order iii. Part I.

breathing, frequent sneezing, and a discharge of acrid water from the nostrils. The pulse is at the same time frequent and strong.

In alarming cases, spasms of the limbs, subsultus tendinum, delirium, or coma supervene. This last symptom, however, so frequently attends the eruptive fever of measles, that by some practitioners it is regarded as one of its diagnostics.

In measles, as in other febrile diseases, the symptoms generally suffer some remission towards the morning, returning, however, in the evening with increased severity.

About the third or fourth day small red spots, somewhat similar to flea-bites, appear in clusters about the face, neck, and breast, and in a day or two more, the whole body is covered with them. They do not rise into visible pimples, but by the touch are perceived to be a little prominent.

The febrile symptoms do not, however, abate on the appearance of the eruption, as happens in the small-pox; but, on the contrary, are usually much increased, and they do not cease till after the desquamation takes place. The cough, hoarseness, difficulty of breathing, and defluxion from the eyes and nostrils, seem likewise greatly aggravated.

On the fifth or sixth day the spots from a vivid red are changed to a brownish hue, and they begin to dry away about the face, never having proceeded to any kind of suppuration; about the eighth or ninth day they disappear on the breast, and other parts of the body, with a mealy desquamation of the cuticle. About this period it is no uncommon occurrence for a diarrhœa to ensue.

The malignant form of the disease is accompanied with typhus fever, and with petechiæ and other signs of putrescency, as enumerated under that head. Moreover, the eruption appears more early and all the concomitant symptoms are in an aggravated form. The fauces not unfrequently assume the same appearance as in cynanche maligna, probably from a combination of the two diseases. Some cases of this nature have lately fallen under my care, two of which proved fatal.

The febrile and other symptoms being mild, a gentle diarrhœa, a free and copious expectoration, a moisture on the skin at the appearance of the eruption, and an early and free desquamation, denote a favourable termination of the disease; but a high degree of fever, hot and parched skin, hurried and difficult breathing, flushed countenance, unusually hard pulse, ulcerated fauces, severe diarrhœa, the vomiting continuing after the eruption, great pain in the head and eyes after it, considerable degree of coma or delirium, the eruption becoming of a livid hue, with great prostration of strength, small intermittent pulse, petechiæ, and other marks of putrescency, point out the highest degree of danger.

The consequences attendant on the measles are frequently more to be dreaded than the immediate disease: for although a person may get through it, and appear for a time to be recovered, still pul-

CLASS I.

monary consumption and hectic fever shall afterwards arise and destroy him, or an obstinate ophthalmia will ensue.

Measles, as well as the small-pox, not unfrequently call into action a disposition to scrofula, where such happens to exist in the habit.

Another bad consequence of the measles is, that the bowels are often left by them in a very weak state; a chronic diarrhœa remaining, which has sometimes proved fatal. Dropsy has also been known as a consequence of measles.

A singular circumstance attending the contagion of the measles is, that if it be taken a sufficient time before inoculation for the small-pox, so that the eruption may commence before the variolous fever comes on, it stops the progress of the small-pox in the inoculated wound, and delays it till the fever of the measles has finished its career.

The mordid appearances to be observed on dissections of those who die of the measles, are pretty much confined to the lungs and intestines; the former of which always shows strong marks of inflammation, with sometimes a tendency to sphacelus.

Where the patient dies under the eruption, the trachea, and larger branches of the bronchiæ, as in the small-pox, are often found covered with it; which may account for the increase of the cough after the appearance of the eruption.

In some instances, the measles make their attack in a mild manner, and go through their natural course without medical aid; but in others, the febrile symptoms run high, particularly after the appearance of the eruption, and are accompanied with a strong pulse, much coughing, great difficulty of breathing, and other symptoms of pneumonic inflammation; in which cases it will be proper to draw off a quantity of blood proportioned to the age and habit of the patient. We should, however, be careful never to draw blood unnecessarily, nor to take a greater quantity away, than what may really be requisite. Topical bleeding by means of leeches to the chest or head, when symptoms of local inflammation in either of these are apparent, may be more advisable than venesection. In those instances where the pulse is weak, and, from the nature of the epidemic, we may have strong reasons to apprehend an accompanying fever of the typhoid kind, or a disposition to putrescency, bleeding ought never to be adopted.

During the whole course of the disease it will be highly proper to keep the body open; and therefore, if costiveness prevails, it should be obviated by giving cooling laxatives, such as the neutral salts, and emollient clysters. Should the difficulty of breathing and oppression at the chest not be relieved by the bleeding, and other antiphlogistic means, a blister may then be applied in the neighbourhood of the part or between the shoulders. In removing local inflammation, the application of a blister often proves a valuable remedy.

The cough being usually very troublesome, it will be necessary

to make frequent use of some demulcent pectoral, either of an oily or mucilaginous nature, as advised under the heads of Catarrh, Pleurisy, and Peripneumony, which will sheath the throat, and obviate that rawness and soreness of it which are generally much felt. Besides using pectoral medicines, the patient may drink freely of barley-water, linseed-tea, or the decoctum hordei compositum gently acidulated with lemon-juice.

Where the cough proves very troublesome, and is attended with great difficulty of breathing, or soreness at the chest, inhaling the steam arising from warm water and vinegar, may prove serviceable. A pediluvium might be a good auxiliary.

If the febrile symptoms run high, and great heat, thirst, and restlessness prevail, small nauseating doses of antimonials may be given every two or three hours, as advised under the head of Simple Continued Fever, in order to determine to the surface of the body.

In this, as well as in other cases of excitement, it will be advisable to have recourse to nitre and saline draughts, along with antimonials, whenever the inflammatory symptoms run high.

When the cough harasses the patient much by night, so as to deprive him of rest, it may be necessary to give him an opiate about bed-time. The tinctura opii may be used for adults, combined with some diaphoretic;* but for children it will be better to substitute the syrupus papaveris somniferi. Opiates are, however, to be administered with great caution in this disease, as well as in all other inflammatory ones, and ought never to be employed where there is much fever present, with great difficulty of breathing. When these symptoms have been removed by timely bleeding, and the cough and watchfulness are those only which are urgent, opiates will prove both safe and efficacious.

In formidable cases of measles, when the urgency of the cough, the quick, difficult, anxious, or laborious respiration, with a high fever, denote a dangerous disease, but in which blood-letting, or the exhibition of opium, may be thought equivocal, we may recommend full doses of the tinctura digitalis. In such cases the fever is allayed, respiration relieved, and the bowels relaxed, by its means; whereas the very reverse is frequently the consequence of opium. Hence its superiority in many instances.

If a severe purging should arise, we may moderate it by giving astringents joined with opium, (See Diarrhœa;) but as an open

B. Liquor. Ammon. Acetat. 3ss. Aquæ Puræ 3j. Spirit. Æther. Nitrici M. xxx. Vin. Antimon. M. xx. Tinct. Opii M. xl. Syrup. Tolutan. 3j. M. ft. Haustus. Vel

R. Misturæ Camphoræ 3x.
 Spirit. Æther. Nitrici 3i.
 Syrup. Papav. Somniter. 3ij. M.
 ft. Haustus.

state of the bowels proves serviceable, it ought not to be suppressed, unless it is violent.

When the eruption of measles disappears before the proper period, and great anxiety, delirium, or convulsions take place, the indication will be to restore the eruption to the skin. To effect this, immediate recourse must be had to the warm bath, blisters to the chest and legs, and the administration of wine properly diluted with warm water: ammonia, camphor, æther, and antimonials, will be the best medicines.*

Should the symptoms manifest a malignant kind of the disease, and a putrid tendency prevail, we must then adopt a very different mode of treatment from what has been advised for the inflammatory. The cure must be conducted on the general tonic plan by cinchona, wine, acids, (particularly the mineral) and pure air, &c. See Typhus Gravior.

Throughout the whole course of the measles the patient ought to be confined to his bed, and to avoid any exposure to cold air, which might repel the eruption; but in observing this precaution, he is not to run into the opposite extreme, and excite external heat either by loading himself with bed-clothes, or by not allowing a sufficient ventilation through his chamber. The degree of temperature should be regulated by the patient's feelings. Rubeola does not either require or bear the free application of cold, which is so potent a remedy for the most distressing symptoms of scarlatina; but nevertheless the propriety of coolness in the apartment and bed, as also in the drink of the patient, must be obvious.

A diluent and antiphlogistic diet being one of the best means of obviating inflammatory complaints, we ought to recommend it in the early stages of measles; but in managing it properly, we should recollect its tendency to produce debility, and in weak habits be careful not to push it too far. Where the disease shows a malignant and putrid tendency, a diet of this nature would be highly improper. In such cases, a quantity of wine proportioned to the age of the patient, the urgency of the symptoms, and the effect it produces, ought to be allowed, in addition to the bark of cinchona, acids, and opiates.

After the disappearance of the eruption, it will be proper to give one or two doses of some cooling purgative. This practice, although disregarded by many, seems nevertheless worthy of atten-

 R. Putv. Antimon. gr. ij. Camphoræ gr. ij. Ammoniæ Carbonat. gr. iv. Confect. Cort. Aurant. q. s. M. ft. Bolus quarta vel sexta quaque hora adhibendus.

R. Liquor. Ammoniæ Acet. ži. Misturæ Camphoræ žv. Spirit. Æther. Sulph. C. Zij. Vini Antimon. Tartarizat. M. XXX. M.

ft. Mistura cujus sumantur Cochlearia duo magna secunda vel tertia quaque hora.

tion, as ophthalmia and other troublesome complaints may probably be prevented by conforming to it.

If a difficulty in breathing, pain in the side, and cough, should ensue in consequence of the measles, it will be advisable to take away a proper quantity of blood, in order to remove the inflammatory state of the system, which has been induced by the disease; besides which, the patient must pursue the other steps advised under the head of Incipient Phthisis Pulmonalis, making use of a milk and vegetable diet, breathing as pure an air as possible, and taking daily horse exercise; but he should carefully avoid cold.

As a weeping from the eyes and slight ophthalmia are apt to ensue after the measles, it may be right to wash them occasionally with a little rose-water, in which a few grains of the sulphate of zinc have been dissolved, and to avoid exposure to any glaring light.

Having gone through the treatment of measles, it only remains to be observed that the disease may be propagated by inoculation, as well as the small-pox. Dr. Home, of Edinburgh, appears to have been the first who actually made the experiment, and from not being able to collect either matter or a sufficient quantity of broken cuticle at the time of desquamation to produce the disease, he drew blood from the most superficial cutaneous vein, where the eruption was thickest. This received on cotton, he applied to a wound made on each arm of the person to be inoculated.

We are informed by him, that he inoculated twelve persons in this way, in all of whom the operation succeeded equal to his hopes. The eruptive fever generally commenced six days after inoculation, and the symptoms of the complaint were milder than they generally are in the casual measles. The fever was less severe, the cough either milder or wholly absent; the inflammation of the eyes was trifling: they watered, however, as much; and the sneezing was as frequent, as in the casual measles: nor did bad consequences follow any case of inoculated measles. No affection of the breast remained after it.

The chief difference between the casual and inoculated measles seemed to be the absence of any pulmonic affection at all periods of the latter.

It appears that Dr. Home tried another experiment. He put a piece of cotton, which had remained in the nose of a patient under the measles into that of a healthy child, making him breathe through the infected cotton; but the experiment, although repeated, did not succeed in inducing the disease.

Notwithstanding Dr. Home's success, still inoculation for the measles is seldom or never practised. The few who have been induced to attempt it, have not, I believe, made quite so favourable a report of it; on the contrary, it has been said to have produced an aggravated disease.

SCARLATINA, OR SCARLET FEVER.

THE characteristics of scarlatina are as follow. The fever is the contagious synocha. About the fourth day of the disease, the face is a little swelled: a fiorid redness in large spots, afterwards coalescing, spreads partially over the skin, and in three days more or so goes off in furfaceous scales, often succeeded by anasarca. The disease takes its name from the colour of the patient's skin.

It is divided into three kinds: when unaccompanied with an ulceration of the throat, it is named scarlatina mitis, or simplex: when attended with such an affection, it is called scarlatina anginosa; and when accompanied by symptoms of malignancy and putrescency, the term scarlatina maligna is applied to it. The two latter are, however, very frequently blended together.

It has been disputed, whether the scarlet fever and malignant sore throat ought to be esteemed different diseases, or only varieties of the same disease.

In my opinion they are the same in species, which is confirmed by our finding that they are both epidemical at the same time: even in the same family, where a number of children have been ill either together or immediately after one another, some have had the distinguishing symptoms of scarlet fever, and others of the malignant sore throat. Indeed it is now pretty generally admitted, that scarlatina in all its forms, as well as the cynanche maligna, is produced by the same specific contagion.*

There prevails much doubt amongst practitioners respecting the recurrence of scarlatina, some affirming that they have seen the disease recur in such manifest and unequivocal a form, as to leave no doubt on their minds as to its possibility, whilst others deny its ever affecting the same person a second time. Amongst the great number of persons who have been infected, a few may be admitted, I think, to have gone through it a second time; but persons who have once been attacked with it, are less susceptible than those who never have had it.

Scarlatina attacks persons of all ages, but children and young people are most subject to it, and it appears at all seasons of the year; but is more frequently met with towards the end of autumn, or beginning of winter, than at other periods, at which time it often becomes a very prevalent epidemic.

Sudden changes from heat to cold, rainy weather, and indigestion, may pre-dispose the body to be acted upon more readily by the infection.

As an epidemic, scarlatina does not always assume precisely the same appearance. This diversity depends probably, in part, upon the varying nature and constitution of scarlatina itself, indepen-

[®] See Dr. Willan on Cutaneous Diseases, Order iii.

dently of all extrinsic circumstances; in part, upon certain contingencies, which are common to all the inhabitants of a whole district of country, such as the season of the year, the temperature of the air, the mildness or inclemency of the weather, together with other unknown qualities of the atmosphere; and partly, upon circumstances which apply to individuals subjected to the disease, their general habit of body and constitution, their particular state of health at the time of the attack, and their situation with respect to lodging, ventilation, and cleanliness.

Beyond all doubt, scarlatina is of a very contagious nature. Simple contact, inoculation, and inhalation, are the different ways by which the infection not only of scarlet fever, but of other contagious disorders, may be introduced into the human body. It is the opinion, however, of Dr. Blackburne,* that the chief and only avenues to infection, in common, are the mouth and nostrils; and consequently that to guard against its communication through these channels, is the principal, or only, necessary precaution. He thinks that the introduction of infectious particles into the human body by simple contact is impossible; and to support this, he brings forward the testimony of the late philanthropic Mr. Howard, who made no scruple of going into the open air to the windward of a person ill of the plague, and feeling his pulse; as likewise that of Dr. Russell, who personally attended the sick in the plague, and felt the pulses of a great number. That infection by the simple contact of poisonous matter on the skin is far less ready to excite disease than when applied, in the subtile state of vapour, to the more irritable surface of the nostrils and bronchiæ, is indisputable ; but that it proves universally innocuous under every state and condition of the body, may be doubted.

The disorders to which scarlatina bears the greatest resemblance are the measles and cynanche maligna, but from the former it may be distinguished by attending to the following characteristic marks, in addition to those noticed under the head of Rubeola.

The efflorescence in scarlatina generally appears on the second day of the fever; in the measles, it is seldom very evident until the fourth. It is much more full and spreading in the former disease than in the latter, and consists of innumerable points and specks under the cuticle, intermixed with minute papulæ, in some cases forming continuous, irregular patches; in others, coalescing into an uniform flush over a considerable extent of surface. In the measles, the rash is composed of circular dots partly distinct, partly set in small clusters or patches, and a little elevated, so as to give the sensation of roughness when a finger is passed over them. These patches are seldom confluent, but form a number of crescents, with large intervening portions of cuticle, which retain their usual appearance. The colour of the rash is also different in the two diseases, being a vivid red in the scarlatina like that of a boiled lob-

* See his Observations on the Prevention and Cure of Scarlet Fever.

ster's shell; but in the measles, a dark red, with nearly the hue of a raspberry.

During their febrile stage, the measles are distinguished by an obstinate harsh cough, forcing up, in repeated paroxysms, a tough acrimonious phlegm: by an inflammation of the eyes and eyelids, with great sensibility to light; by an increased discharge from the lachrymal glands, sneezing, &c. Scarlatina is frequently attended with a cough, as also with a redness of the eyes; but on minute observation, it will generally be found that the cough in scarlatina is short and irritating, without expectoration; that the redness of the eyes is not attended with intolerance of light; that the ciliary glands are not affected; and that, although the eyes appear shining and watery, they never overflow. In scarlatina there is usually a peculiar sensation of anxiety, depression, and faintness in all cases which are attended with fever; whereas in the measles, symptoms of general inflammation are to be met with, except where the disease appears under a malignant form.

The following are the chief distinctions between scarlatina mitis and cynanche maligna. The fever in the former is somewhat of an inflammatory nature, and is unattended with sloughy ulcerations in the throat; in the latter these are always to be observed, the breath is very fetid, and the accompanying fever is of the typhoid kind. In scarlatina the skin is of a brighter scarlet, smooth, and always dry and hot; in angina maligna it is red and pimply, the pimples being redder than the interstices.

Scarlatina mitis, like all other fevers, begins with languor, lassitude, confusion of ideas, chills, and shiverings, alternated by fits of heat. The thirst after a little time becomes considerable, the skin dry, and the patient is often incommoded with anxiety, nausea, and vomiting.

The alvine evacuations are most commonly of the usual quantity, the urine is high-coloured and turbid; and the pulse is weak, and varying from 100 to 120 strokes in a minute. In a few cases, some slight affection of the fauces is perceived.

About the second or third day the scarlet efflorescence appears on the skin, which seldom produces, however, any remission of the fever. On the departure of the efflorescence, which usually continues out only for three or four days, a gentle sweat comes on, the fever subsides, the cuticle or scarf-skin falls off in small scales, and the patient gradually regains his former strength and health. Such is the disease in its mildest aspect.

In scarlatina anginosa the patient is seized not only with a coldness and shivering, but likewise with great languor, debility, and sickness, succeeded by heat, nausea, vomiting of bilious matter, soreness of the throat, inflammation and ulceration in the tonsils, uvula, and velum pendulum palati, a frequent and laborious breathing, and a quick, small, and depressed pulse. When the efflorescence appears, it brings no relief; on the contrary, the symptoms are much aggravated, and fresh ones arise. In the progress of the disease, one universal redness, unattended however by any pustular eruption, pervades the face, body, and limbs, which parts appear somewhat swollen. The eyes and nostrils partake likewise more or less of the redness; and in proportion as the former have an inflamed appearance, so does the tendency to delirium prevail. There is moreover an acrid discharge from the nostrils, which excoriates whatever part it falls upon.

On the first attack of scarlatina anginosa, the tonsils and uvula are much inflamed, but the inflammation is soon succeeded by darkcoloured sloughs from three to five lines in diameter, or under the surrounding surface, and which conceal beneath them spreading gangrenous ulcers. These occasion the breath to be highly fetid. The patient is often cut off in a few days.

Even if he recovers, it will be by slow degrees, and probably anasarcous swellings will ensue. In some instances, swellings of the submaxillary, parotid, or other small glands arise, and prove troublesome and tedious in suppurating.

The malignant form of the disease is characterized by the following appearances: its symptoms on the first day are nearly the same as in the scarlatina anginosa; but some of the following peculiarities are afterwards observable. The pulse is small, indistinct, and irregular; and the tongue, teeth, and lips, are covered with a brown or black incrustation. There is a dull redness of the eyes, with a dark red flushing of the cheeks, deafness, delirium, or coma. The breath is extremely fetid; the respiration rattling and laborious, occasioned partly by a viscid phlegm clogging the fauces; the deglutition is constricted and painful; and there is a fulness and livid colour of the neck, with a retraction of the head. Ulcerations are to be observed on the tonsils and adjoining parts, covered with dark sloughs, and surrounded by a livid base; and the tongue is often so tender as to be excoriated by the slightest touch. An acrid discharge flows from the nostrils, causing soreness, or chops, nay even blisters, about the nose and lips; the fluid discharged being at first thin, but afterwards thick and yellowish. The rash is usually faint, excepting in a few irregular patches; and all of it presently changes to a dark, or livid red colour. It appears late, is very uncertain in its duration, and often intermixed with petechiæ. In some instances, the rash disappears suddenly a few hours after it has formed, and comes out again at the expiration of two or three days. In an advanced stage of the disease, where petechiæ and other symptoms characteristic of putrescency are present, hemorrhages frequently break forth from the mouth and nose.

When scarlatina is to terminate in health, the fiery redness abates gradually, and is succeeded by a brown colour; and the skin becoming rough, peels off in small scales: the tumefaction subsides, and health is gradually restored. On the contrary, when it is to terminate fatally, the febrile symptoms run very high from the first of its attack, the skin is intensely hot and dry, the pulse is very frequent but small, great thirst prevails, the breath is very fetid, the efflorescence makes its appearance on the second day, or sooner, and about the third or fourth is probably interspersed with large livid spots; and a high degree of delirium ensuing, or hemorrhages breaking out, the patient is cut off about the sixth or eighth day. In some cases a severe purging arises, which seldom fails to prove fatal. Some again, where the symptoms do not run so high, instead of recovering, as is usual, about the time the skin begins to regain its natural colour, become anasarcous, or fall into an atrophy, and are carried off in the course of a few weeks.

Scarlatina in its mild state is not usually attended with danger; but when it partakes much of the nature of cynanche maligna, or discovers a putrid tendency, it often proves fatal. The discharge of a highly acrid matter from the nose, diarrhœa, the fauces of a dark red or purple colour, without swelling, ash-coloured or brown specks, soon becoming ulcerated, great prostration of strength, delirium, coma, anxious difficulty of breathing, petechiæ and hemorrhages, are very unfavourable symptoms.

When scarlet fever is very mild and wholly unattended by any inflammation or ulceration in the throat, little more will be requisite than to keep the apartment clean and open; to enforce a light diet without animal food; to direct cooling acidulated liquors for common drink, and to administer gentle medicines suitable to the symptoms that present themselves.

In more severe cases, where the skin is very hot and dry, the pulse much accelerated, the head very painful, and advice is called for at the onset of the disease, the best step we can adopt is to have recourse to affusion, or immersion in cold water, for the speediest and most effectual relief will be obtained by it. In private practice, where there often arises much difficulty in subduing prejudices, and we are prevented from making use of cold affusion, or immersion, we must be content to substitute simple ablution pretty generally over the whole body with a sponge dipped in equal quantities of cold water and vinegar.

Dr. Currie mentions in his Medical Reports, that he found the affusion of cold water to extinguish incipient scarlatina in repeated instances, so as to prevent either efflorescence or any affection of the throat from taking place. He says, the plan that I follow, if called in at this early period, where the patient feels steadily hot and the shivering having gone off, is to strip him quite naked, and dash four or five gallons of the coldest water over his naked body; the heat returning, it is sometimes necessary to use it ten or twelve times in twenty-four hours. During this time, he says, cold water and lemonade should be used as drinks, and the bowels opened, if necessary, by the submuriate of mercury. In a few cases he has thought it advisable to assist the affusion by the diaphoretic power of a solution of tartarised antimony. He adds, that in upwards of 150 cases, he uniformly followed the practice here detailed, and with a degree of success so nearly invariable, that he could not contemplate it without emotions of surprize, as well as of satisfaction.

We are also informed by Dr. Mosman,* that during the hot stage of scarlatina he has seen the most happy effects derived from sponging the body over with cold vinegar and water, and by allowing a free current of air through the patient's chamber. He very properly cautions us, however, against such a practice, when the least chilliness prevails, or where there is a tendency to perspiration. In such cases, tepid water and vinegar may be substituted.

Some communications from Dr. Reid,[†] physician to the Finsbury Dispensary, bear also ample testimony of the unequivocal efficacy and success which attended the use of cold and tepid ablution in many cases of scarlatina. He mentions, it ought to be kept in mind, that in an early stage of the disease, when the strength is not much reduced, when the skin is hot and dry, and where the febrile anxiety is considerable, cold washing is decidedly indicated. But when extreme debility has come on, after the fever has continued for several days; when the pulse is small and irregular and the skin more relaxed, then the re-action produced by cold washing might prove too violent, and of course, in such cases, tepid sponging is preferable.

The experience which I have had not only of the perfect safety, but likewise of the utility of both affusion and ablution with cold water at the onset of scarlatina, where there is great heat and dryness of the skin, with considerable febrile anxiety, and a rapid pulse, induces me to regard these remedies as means very likely to afford decided relief, and under such circumstances to recommend their being more generally adopted than what they are. In an advanced stage of the disease, tepid ablution will certainly be preferable.

On the first coming on of both scarlatina mitis and scarlatina anginosa, it would seem proper to administer an emetic of ipecacuanha. In the last more particularly, I am fully convinced, it ought never to be omitted; and probably a slight repetition of it might be the means of preventing any disposition to diarrhœa, which is so apt to arise, from a considerable quantity of acrid matter passing from the fauces into the stomach, and from thence to the intestines.

After vomiting, it will be proper to dislodge all feculent matter from the bowels by means of some gentle aperient;[†] and during the remainder of the disease, if costiveness arises, it must be obviated by laxative clysters administered from time to time, as the occasion may require. These, as inducing no debility, will be far

* See Dr. Duncan's Annals of Medicine for 1799. Article xii.

+ See Medical and Physical Journal, vol. xi. page 27.

‡ B. Hydrargyri Submuriat. gr. iiij. Pulv. Rhei gr. vj.—xij. M. ft. Pulvis aperiens ex melle sumendus.

CLASS I.

preferable to purgatives, when the disease has made some progress. Purgatives ought, indeed, carefully to be avoided, except on the first onset of scarlatina; and even then, whatever we employ, should be of the mildest nature, lest we should induce diarrhœa, which is apt to occur of itself.

This precaution, with respect to administering purgatives in scarlet fever, but more particularly in that species of it which has been denominated scarlatina anginosa, although sanctioned by the opinion of most of our eminent physicians, and ratified by my own experience, by no means accords with the directions of a modern writer;* for he tells us, that in treating scarlatina, he has confided much in the use of purgative medicines, and that no variety of the disease has prevented him from pursuing out this practice to the extent he judged necessary. He indeed somewhat qualifies this mode of treatment, by afterwards acknowledging that he wishes to limit their effects to the express purpose of unloading the bowels, and securing the complete expulsion of their contents, without inducing, what he calls, full purging.

Bleeding from the system will never be necessary in scarlatina mitis, even although a slight inflammatory diathesis may seem to prevail on its attack. In both scarlatina anginosa and scarlatina maligna, it should be cautiously avoided, as great depression of strength, faintness and sinking of the pulse would be the certain and immediate consequences. The physicians on the Continent have indeed recommended drawing blood from the arm, or, when the head is much affected, from the jugular veins; and it appears that Morton adopted the same practice in most of the cases he attended, even in London; but I think there will be found very few, if any, among our modern physicians who would advise it. In the few cases where I have known it resorted to, it proved either highly prejudicial or quickly fatal.

In those cases of scarlatina where the tonsils are so much inflamed and swelled as to impede deglutition, or considerably interfere with respiration, it will be much safer to apply a few leeches under each ear, and draw blood in this way from the neighbourhood of the parts immediately affected, than from the system by venesection. Where the eyes look red and fiery, and a high degree of delirium prevails in scarlatina, the application of a leech to each temple may be resorted to with safety, and possibly with some relief.

To determine gently to the surface of the body, it may be advisable to give the saline medicine from time to time with small doses of some antimonial.[†]

* See Observations on the Utility of Purgative Medicines, by Dr. Hamilton.

† R. Haust. Salin. Mistur. Camphoræ ää 3vj. Antimon. Tartarizat. gr. 1-6th. Syrup. Cort. Aurant. 3j. M. ft. Haustus 4tis horis sumendus.

Throughout the whole course of the disease if there is either inflammation or ulceration in the throat, it will be proper to make frequent use of some detergent gargle, as recommended under the heads of Cynanche Tonsillaris and Maligna, which in young children may be thrown into the fauces with a syringe, as they seldom can be prevailed on to gargle.

A little of the linimentum ammoniæ carbonatis, may at the same time be rubbed twice or thrice a day externally, covering the parts afterwards with flannel. Where the throat is much affected, a mustard poultice may be applied, and kept on, as long as it can be borne, without producing too great a degree of irritation. When the fauces are in a sloughing or gangrenous state, a warm fomentation of nitric acid largely diluted, together with the stimulating gargle of Cayenne pepper, as mentioned under the head of Cynanche Maligna, will be likely to prove highly serviceable.

Blisters have been employed by some practitioners in those cases where the deglutition is difficult, the head much affected, or a high degree of defirium has arisen; but they have too frequently been observed to prove detrimental, by rather increasing the irritation of the patient. Immersing the feet and legs in warm water, might probably be attended with a good effect. When blisters are applied under a tendency to patrefaction, they are apt to become gangrenous. In scarlatina maligna, they never therefore should be used.

To obviate inquietude and restlessness, opiates are sometimes resorted to; but where the head is much affected, or there is delirium, they would prove injurious. Æther and the spiritus ætheris compositus, or Hoffman's liquor, would be more suitable remedies on such occasions.

In those cases of scarlatina which show a disposition to malignancy or putrescency, it will be advisable to give the bark of cinchona in substance, decoction, or infusion (as shall be found to sit easiest on the patient's stomach,) along with the mineral acids, (particularly the muriatic,) wine, and other antiseptics, from the first commencement of the disorder. (See Typhus Gravior.)

As an antiseptic, carbonic acid gas has sometimes been used in this species of the disease with advantage. The best way of giving it, is by administering the neutralized medicines in such a manner as that the evolution of the gas may wholly take place in the stomach, which is to be done by the patient's taking the potassæ sub-carbonas and lemon-juice in separate draughts immediately after each other.

The oxygenated muriatic acid is a remedy which has been much employed of late in scarlatina anginosa, and in many instances with a very beneficial effect, even at an advanced stage of the disease. The proper quantity for persons from fourteen to twenty years of age will be about one drachm of it, in the course of twelve hours, divided into small doses and given at proper intervals. For younger patients, a less quanty will be sufficient. As a vehicle to

FYREXIÆ OR FEBRILE DISEASES.

CLASS L

administer the oxygenant remedy in, we may use common water or a weak infusion of columbo; and to prevent the disoxygenating influence of the light, the medicine should be placed in a dark situation, wrapped in paper. In administering it to the patient, it will be necessary to caution the nurse or other attendant not to employ a spoon, lest a poisonous fluid be thereby conveyed into the stomach, by the oxygen rapidly oxydating the metal of which it is composed. We may also employ the oxygenated muriatic acid in the form of gargle* in scarlatina anginosa.

It may not be improper to mention, that camphor is a medicine much employed in scarlatina, and often with a seeming good effect; but more particularly in those cases where the pulse is very low, or the efflorescence disappears suddenly. In these instances, ammonia, the aromatic confection, warm bathing, and wine, will likewise be advisable.

A solution of the subcarbonate of ammonia, in the proportion of two drachms to five ounces of water, of which two tea spoonfuls are to be taken every two, three, or four hours, according to the urgency of the symptoms, is another remedy which has been found highly beneficial in this disease †

My usual plan of proceeding in both scarlatina anginosa and scarlatina maligna, is to give a decoction of the bark of cinchona, with an equal quantity of wine and a few drops of oxygenated muriatic acid, and in two or three hours afterwards, the draught of camphor and ammonia, and so on alternately; which mode of proceeding I have found very successful.

If a purging arises in scarlatina anginosa, it ought to be suppressed as soon as possible, by astringents joined with aromatics, opium, and wine. See Diarrhœa.

The œdematous disposition which ensues after some cases of scarlatina anginosa is to be removed by diuretics, joined with tonics and a generous diet, as advised under the head of Anasarca, giving at the same time, some gentle laxative occasionally.

In all cases of scarlatina, when the fever has subsided, the cin-

† See Dr. Peart's Treatise on the Malignant Scarlet Fever and Sore Throat.

* **B.** Aq. Hordei Zvij. Mellis Rosæ Zi. Acid. Muriat. Oxygenat. Zi. Tinct. Myrrh. Zss. M. ft. Gargarisma.

 R. Piperis Indici Ji. Aq. Ferventis Zv. Macera et Colaturæ adde Decoct. Cinchon. Ziij. Acid Muriat. Oxygenat. Zi. M. ft. Gargarisma.

 ‡ R. Camphoræ gr. iv. Solve in Spirit. Rectif. 3ss. et adde Aq. Puræ

 Cinnam ää 3vj.
 Ammoniæ Subcarbonat. gr. xv.
 Syrup. Cort. Aurant. 3j. M.
 ft. Haustus 4tis horis capiendus.

chona, stomachic bitters, chalybeates, the mineral acids, wine, a nourishing diet, pure air, and gentle exercise, will greatly accelerate the recovery of the patient.

Scarlatina being of a very contagious nature, and never failing to excite the greatest consternation and anxiety when it breaks out in schools and families, it seems right to notice the means which have been recommended,* under such circumstances, for checking its progress, and attempting its total extinction.

So long ago as 1779, Dr. Haygarth⁺ preserved 37 boys from the scarlet fever in a boarding school at Chester, by confining a patient, ill of it to a violent degree in a separate room of the same house, and by attention to perfect cleanliness. In a boarding school at Bath, in 1805, two young ladies had a scarlet fever and a malignant ulcerated sore throat, one of them dangerously. The governess visited the patients, and assisted to syringe their throats frequently in the day: After washing her hands and with other strict attentions to perfect cleanliness, so as carefully to avoid conveying any contagious dirt out of the sick chamber, but without changing her garments, she went among 65 of her scholars in the adjoining rooms of the house to hear their lessons and examine their work; not one of these young ladies was infected with the fever, as Dr. Haygarth was informed by the physicians who attended these patients. The testimony of such numerous facts, proves, beyond all controversy, that contagious miasms, in his opinion, do not adhere to clothes so as to infect others closely exposed to them. Hence typhus, scarlatina, &c. are always caught either by miasms issuing from the patient, or by miasms issuing from the contagious poison in a solid or liquid form discharged from the patient; but not by miasms adhering to clothes, &c. It completely confirms the fourth law of contagion mentioned under the head of typhus, which is of very great importance, being highly conducive to the simplicity, facility, and certainty of the rules of prevention. If in future, a patient ill of either typhus or the scarlet fever be permitted to infect the family, where there is a room in the house for the separation of the sick, it will be justly imputed to the want of knowledge or the want of care in the attendants.

All masters and mistresses of boarding-schools ought for their own sakes, as well as for the interest of the children committed to their care, to be provided with one or more separate apartments, in proportion to the size of the establishment, for the reception of invalids. These should be so contrived that the communication between the rooms appropriated for the sick and the rest of the house may be speedily and completely cut off at any time. If the establishment be too small to admit of such appendages under the same roof, a proper lodging should be reserved in the neighbour-

* See Dr. Blackburne's Observations on Scarlet Fever.

+ See Haygarth's Sketch of a Plan to exterminate the Small Pox, p. 247.

hood, to be always in readiness, whenever the occasion might require to resort to it.

As soon as the fever manifests itself in one subject, the person so affected should be separated without delay from all the rest. The next essential step to be taken is to subdue unnecessary alarm and consternation; in the performance of which duty the parent or guardian must co-operate fully with the instructor. Where the scholars are numerous, and the extent and disposition of the premises admit of it, the best plan is not to disperse the school; for, by dismissing the children, those in whom the infection is latent, and to be afterwards produced, thereby convey it to their respective families, and so promote the further propagation of the disease, to the great injury of the junior branches in particular, who are more susceptible of the contagion than adults. Having ascertained and cut off the source of infection; having separated the originally tainted, as soon as they begin to sicken, and while they yet remain incapable of imparting disease; having disposed of them in proper apartments, and strictly enforced the rules of prevention; the evil may be crushed in its infancy. The extent and magnitude of the mischief will thus be accurately measured and totally obviated.

But if the accommodations of the establishment be too limited for the complete execution of this scheme, or parents be unwilling to commit their offspring to any other than their own inspection in the time of illness, it is a sacred duty imposed on them, not to admit even a suspected child, much less a diseased one, into family intercourse with themselves, their other children, or their servants. A separate apartment, where circumstances allow of such a convenience, ought to be in readiness, or in a state to be made ready, for accidental sickness. Here a strict quarantine should be performed, whether the subject be suspected or convalescent, the period of which may be regulated, partly by what is already known on the subject, and finally determined by future observation, and the result of aggregated facts. If the child be really infected, immediate separation, with a suitable regimen should be adopted.

To annihilate the powers of contagion, we may employ fumigations with manganese, salt, and sulphuric acid, as advised under the head of Dysentery; or we may have recourse to those of the muriatic or nitric acid, as noticed under that of Typhus Gravior.

In regard to prevention, it is obvious that an improvement of the diet in such as live low, moderate exercise in the open air, cold bathing, and, in short, every mode of strengthening the constitution, with great attention to cleanliness and ventilation, must have a tendency to ward off the disease. Those who are in attendance ought as much as possible to avoid inhaling the breath of the sick, as it is clear that scarlatina, as well as some other diseases, may be so received. By using a gargle of capsicum frequently, as noticed under the head of Cynanche Maligna, they probably may be enabled to resist contagion the better.

PESTIS, OR THE PLAGUE.

THE plague is a fever of a putrid and very contagious nature, in the progress of which, extreme debility, buboes, carbuncles, petechiæ, hemorrhages, colliquative diarrhœa, and such other symptoms arise. The contagion of the plague is of a specific nature, giving rise to febrile symptoms, and particularly affecting the nervous and glandular systems.

By some writers the disease has been divided into three species; that attended with buboes; that attended with carbuncles; and that accompanied with petechiæ. This division appears wholly superfluous. Dr. Russell, in his Treatise on the Plague, makes mention of many varieties; but when these have arisen, they seem to have depended in a great measure on the temperament and constitution of the air at the period the disease became epidemical, as likewise on the patient's habit of body at the time of his being attacked with it.

Mr. M'Gregor, in his Medical Sketches of the Expidition from India to Egypt, notices, that the plague is subject to considerable varieties in different seasons and circumstances. In the Indian army, he observed, that when the disease first broke out, the cases sent from the crowded hospitals of the 61st and 88th regiments were from the commencement attended with typhoid or low symptoms. Those which were sent from the Bengal volunteer battallion and from the other corps, when the army was encamped near the marshy ground at El-Hammed, were all of the intermittent and remittent type. The cases which occurred in the cold rainy months of December and January had much of the inflammatory diathesis; and in the end of the season, at Cairo, Ghiza, Boulac, and on crossing the isthmus of Suez, the disease wore the form of a mild continued fever.

The plague is by most writers considered as the consequence of pestilential contagion, which is propagated from one person to another by association, or by coming near infected materials.

Some, however, have doubted whether the disease is really contagious or not. The fact that it is evidently contagious is fully established in Mr. M'Gregor's opinion; but the laws of its transmission are not more accurately known than the specific nature of the contagion. Dead bodies, we are told, did not seem to convey it; the heated animal body, and still more with a febrile moisture on the skin, appeared to transmit it most readily. Among the most obvious causes which contribute to induce the plague besides contagion, may be enumerated the following, viz. corrupt or damaged grain, putrid fish or other animal substances, noxious exhalations arising from stagnant waters or slimy mud, a residence in confined situations where the current of air is obstructed, and the want of due cleanliness.

In some eastern countries, but more particularly Persia and

FYREXIÆ OR FEBRILE DISEASES.

GLASS 1,

Japan, this desase is wholly unknown. In those where it is prevalent, it rages most violently during the summer; its effects are somewhat diminished in autumn; and during the winter it is greatly reduced or totally suppressed, this is more particularly the case in European countries. It attacks persons of all ages and both sexes indiscriminately; but women, young people, and infants at the breast, have been observed in general to resist infection more than robust men. Those who were exposed to vicissitudes of heat and cold, such as bakers, cooks, and smiths, were noticed, during the campaign in Egypt, to be more particularly attacked with it.

The plague is said to be most prevalent in that country soon after the inundation of the Nile, or rather its recession; for a quantity of slimy mud being deposited on the banks of the river, and other places it has overflowed, occasion humid mephitic exhalations to arise, and which are supposed to produce the disease. From Sir Robert Wilson's account of the diseases of Egypt,* there is great reason to suppose that a humid state of the atmosphere is favourable to the production of the plague; for the English and Turkish armies, which marched to Cairo, escaped contagion, notwithstanding almost every village was infected; while the troops that remained stationary on the moist shore of Aboukir, were severely affected, and lost many men. A dry atmosphere appeared to him, not only to be a preventive of the plague in some degree, but likewise to act as a remedy; for we are told, that several men, confined with this disorder in the hospital at Jaffa, escaped into the desert, and endeavoured to reach the army : but finding the attempt impracticable, they returned in three days perfectly recovered.

It has been observed, that the plague generally appears as early as the fourth or fifth day after infection; but it has not yet been ascertained how long a person who has laboured under the disease is capable of infecting others; nor how long the contagion may lurk in an unfavourable habit without producing the disease, and may yet be communicated, and the disease excited, in habits more susceptible of the infection. It has generally been supposed, however, that a quarantine of forty days is much longer than is necessary for persons, and probably for goods also. Experience has not yet determined how much of this term may be abated. If I mistake not, the Board of Trade has however, under the sanction of the College of Physicians, somewhat abridged it.

It sometimes happens, that, after the application of the putrid vapour, the patient experiences only a considerable degree of languor and slight head-ach for a few days previous to a perfect attack of the disease; but it more usually comes to pass, that he is very soon seized with rigors succeeded by heat, great depression of spirits, prostration of strength, tremor of the limbs, anxiety, palpitations, syncope, stupor, giddiness, violent head-ach and delirium, the pulse becoming at the same time very weak and irregular.

* See his History of the Expedition to Egypt.

These symptoms are shortly succeeded by uncommon fetor of the breath, nausea, and a vomiting of dark bilious matter; in the further progress of the disease, carbuncles make their appearance; buboes arise in different glands, such as the parotid, maxillary, cervical, axillary, and inguinal; or petechiæ, hemorrhages, and a colliquative diarrhœa ensue, which denote a putrid tendency prevailing to a great degree in the mass of blood. The fever is generally of the continued type, but is sometimes remittent and sometimes intermittent. In favourable cases, it abates on the eruption of the buboes.

Such are the characteristic symptoms of this malignant disease, but it seldom happens that they are all to be met with in the same person. Some, in the advanced stage of the disease, labour under buboes, others under carbuncles, and others again are covered with petechiæ.

In no disease do patients bear motion worse than in this. The least motion has been known to induce syncope, and even death, particularly in the last stages of the complaint.

The plague is always to be considered as attended with imminent danger, and when it prevailed in this country about two hundred years ago, proved fatal to most of those who were attacked with it. It is probable, however, that many of them died from want of care and proper nourishment, the infected being forsaken by their nearest friends; because in Turkey and other countries, where attention is paid to the sick, a great many recover.

Of the French army that invaded Egypt, little more, however, than one third of all that were attacked with the plague recovered, as appears by the report made by M. Desgenettes,* who was the chief physician to that army.

The duration of the disease is various. In some instances, the effect of the pestilential contagion is the immediate extinction of life; and cases have occurred wherein the patient has survived but a few hours the first sensation of illness. In other instances again, he has lived till the thirteenth, and even the seventeenth day of the disease.

When the plague is unattended by buboes, it runs its course more rapidly, and is more generally fatal, than when accompanied by such inflammations. The earlier they appear, the milder usually is the disease. When they proceed kindly to suppuration, they usually prove critical, and ensure the patient's recovery. Sudden death has, however, been known to happen even when the violence of the constitutional disturbance appeared to have been subdued, when buboes have made their appearance, were suppurating, and the patient considered convalescent. It is generally a favourable sign when the bubo does not adhere, but shakes on its base. A gentle diaphoresis arising spontaneously, has been known in many instances to prove critical. When carbuncles show a disposition

* See his Histoire Medicale de l'Armée de l'Orient.

CLASS 1.

to become gangrenous, the event will be fatal. Furuncles, petcchiæ, hemorrhages, severe vomiting, and a colliquative diarrhæa, denote the same termination.

The worst forms of the disease are always accompanied with the usual symptoms of putridity and malignity; and such rarely terminate favourably. It has been remarked, that if a patient, after an access of delirium, was suddenly restored to his senses, he seldom recovered. Most cases terminate fatally wherein the patient is comatose from the beginning. The typhomania may be regarded as a more fatal form of delirium, than the inflammatory.

Dissections of the plague have discovered the gall-bladder full of black bile, the liver very considerably enlarged and diseased, the heart much increased in size, and the lungs, kidneys, and intestines, beset with carbuncles. They have likewise discovered all other appearances of putrid fever, with the blood black and loose in its texture. In many instances, the glandular system has been found in a very diseased state.

Under the supposition that a person has been exposed to contagion, and in consequence of this becomes much indisposed, the first step to be adopted is to give him an emetic, particularly where nausea or vomiting ensues. If a severe retching should prevail after the operation of the emetic, this may possibly be relieved by administering the saline medicine in the act of effervescence; but if it should not, we may make an addition of a few drops of tinctura opii to each dose.

To obviate costiveness, and draw off any putrescent matter which may be lodged in the bowels, it will be necessary to make use of some gentle laxative: but large evacuations, by the aid of strong purgatives, would be very improper. In an advanced stage of the disorder, emollient clysters would be most advisable, as being less apt to excite diarrhœa, which, when it arises towards the close, generally destroys the patient. So careful are the eastern nations in avoiding this occurrence, that they most commonly make use of suppositories only.

When a diarrhœa does occur, either spontaneously or from an improper use of cathartics, it should be suppressed as quickly as possible by astringents, opiates, and every other means we can employ.

We are informed by Dr. Russell, that many, particularly the Asiatics, make it a rule to let blood in all cases of the plague, if they see the patient at an early period; and some recommend it as late as the fourth, fifth, sixth, or seventh day; and even some European practioners have gone nearly as far. To him it appeared that very plentiful bleeding at the first appearance of the disease was of great service.

Dr. Buchan was in the habit of occasionally resorting to bleeding, we are told by Mr. M'Gregor, and that during the first season he had met with several cases where the operation proved of the greatest service. The Turks, we are informed, employ local instead of

general blood-letting, most commonly, and in the latter they draw off only a very small quantity.

The advantages of blood-letting in this disease appear to be of a very dubious nature, and I think we may safely presume that for the most part it is unnecessary, and that in many cases it might prove highly prejudicial. Such likewise is the doctrine laid down by Dr. Cullen.

We are given to understand that Dr. Whyte, one of the physicians to the forces in Egypt, used the lancet very freely, but that every one of his patients died.

It has been observed that a gentle diaphoresis sometimes proves critical, and carries off the disease, but more particularly when it arises spontaneously. To assist nature in throwing off the morbid matter, by the pores, if possible, it will be right to employ diaphoretics, such as the neutral salts, small doses of antimonials, or the pulv. ipecac. compos. as advised under the head of Simple Fever; the effects of which may be increased, by directing the patient to drink plentifully of diluent acidulated liquors; and where the heat of the body is not very considerable, his strength may be supported under this operation, by means of a little wine. Profuse sweating is, however, by all means to be avoided, as by inducing debility, it would prove injurious.

Dr. Falconer of Bath, in a late Essay on the Plague, seems to insinuate, that no small share of the mortality formerly observed in this disease, may be attributed to the sweating regimen, then commonly employed for its cure. Instead of adopting this plan, he advises the avoidance of a warm bed, and indeed of a bed altogether, if possible, in the day time; a circulation of free and cool air, light clothing, cool drinks, and particularly cold water; and he mentions, that if any benefit is to be expected from the use of this regimen, it must be tried largely and steadily; not as if cold liquor ere an indulgence permitted or allowed, but as a remedy enjoine on which the principal dependance was to be placed. In addition to these means Dr. Falconer recommends the external use of cold water in the manner pointed out by the late Dr. Currie of Liverpool, and noticed under the head of Typhus Gravior.

Savary in his Letters on Egypt, mentions an anecdote which is considered by Dr. Falconer as much to his purpose. The captain of a ship, whose sailors had contracted the plague at Constantinople, caught it himself by attending on them : he felt as he expressed himself, excessive heat, which made his blood boil: the disease seized his head, and he perceived (as he thought) that he had only a few moments to live. The little remaining reason he had, taught him to attempt an experiment: he laid himself down quite naked on the deck : the heavy dews that fell, penetrated, according to his sensations, to his very bones. In a few hours he could breathe better; his agitated blood became calm, and bathing the morning after in the sea, he was perfectly cured.

This case brings to my recollection another of a French soldier,

CLASS I.

and reported by M. Desgenettes, who being afflicted with the plague, threw himself into the Nile under a high degree of delirium, and on being taken out of the water after a short lapse of time, soon recovered from the disease, seemingly in consequence of his immersion. A similar case is brought forward of the good effects derivable from the sudden application of cold water by Dr. Brooke Faulkner, in his observations on the plague.*

Sponging the body with vinegar or citric acid has been found a useful remedy.

Camphor is a medicine which has been much recommended in the plague.

For the purpose of allaying irritation and producing sleep, opiates are advisable, and when used have by no means been found to produce coma. They seem equally proper as in typhus.

If we are so fortunate as to procure a crisis by the remedies which have been advised, the bark of cinchona should be given in as large doses as the stomach will bear, and be repeated every two hours; but if there is no chance of obtaining this desirable end, then, besides this bark, we should adopt the other means recommended under the head of Malignant Fever, with the view of obviating extreme debility and the disposition to putrescency.

A free use of both vegetable and mineral acids seems advisable in the plague, as well as in typhus gravior. Mr. M'Gregor, in his tract before mentioned, indeed hints that he found the nitric acid, and other irregular remedies, to be serviceable. He likewise employed mercury, as he thought, with some advantage; and when the mouth was speedily made sore by it, recoveries oftener took place in the same manner as in yellow fever, than when the system proved unsusceptible of the mercurial action.

It appears from this gentleman's report, that some patients were kept under the influence of wine and opium for a time, according to the Brunonian theory, but that the practice never proved successful.

Where the patient survives the disease, the treatment of the carbuncles or buboes becomes the province of surgery.

OF THE MODE OF PREVENTION.

It is well known that the pestilential virus which emanates from the human body may adhere for a long time to other substances, and preserve its power of producing and propagating future infection; and that in this manner it may be conveyed from the Eastern countries into any other; the persons first attacked by being exposed to the contagion, then becoming the source of infection to others.

This fact being well established, it has been judged proper by the legislature of this kingdom, and of some others, to oblige ships,

* See Edinburgh Med. and Surg. Journal, for April 1814, p. 151.

persons, and all kinds of merchandise coming from places apt to be infected with the plague, to procure bills of health, or to undergo a certain quarantine, during which period the goods are, or ought to be, properly ventilated. An adherence to these regulations has of late years prevented the importation of the disease; but should it unfortunately ever be introduced, the following steps must be pursued for destroying the infection, and preventing its further propagation.

1st, The infected should be confined in lazarettos, surrounded by strict guards, and no kind of communication be held with them, except by such attendants as may be absolutely necessary.

2dly, The nurses or others employed in attending the sick, must take care to come in actual contact with them as seldom as possible, or place themselves in such a situation as that a stream of air may carry the effluvia towards them.* They should likewise pay an unrelaxing attention to personal cleanliness. Dresses of oiled silk have been strongly recommended by Dr. Brooke Faulkner, as an invaluable armour to such persons as are constantly obliged to be about the sick.[†] One of these he wore himself, as did also the attendants in the military plague hospital at Malta, during the extensive prevalence of the disease in the year 1813 in that Island. Medical attendants will act prudently in changing their linen and clothes, and in well washing their whole body, but more particularly their hands, with warm water and vinegar, as soon as they quit the lazaretto.

3dly, All substances capable of being impregnated with the effluvia, or of vitiating the atmosphere, ought to be removed from the apartments of the sick to situations where the healthy cannot suffer by them, and where they may undergo a proper purification by ex-

* It is a fact well known, that the pestilential poison, unlike other ordinary epidemics, is confined to the vicinity of the affected body, and becomes so dilute at the distance of a very few paces, as to be incapable of further action. Mons. Samoilowitz, a celebrated Russian physician, and author of a very good Memoir on the Plague, insists, that this disease exists neither in the air, nor is communicated by the air but by contact alone : and Mons. Sonnini tells us, that it is sufficient for Europeans settled in Turkey to shut themselves up in their houses in order to be preserved from the contagion, even when it makes the greatest ravages in towns which they inhabit, and although they draw from without their provisions and daily food.

The report made by Mr. M'Gregor likewise shows how very limited in extent is the action of contagion in the plague. Thirteen of the medical gentlemen of the army of Egypt were directly in the way of contagion, for it was their duty to come into contact with the infected: of these, seven caught the infection, and four died. To the atmosphere of the disease, all the medical men of the army were exposed, as they saw and examined the cases in the first instance; but, except from actual contact, there never appeared to be any danger of contagion.

Although the disease is communicated chiefly by contact, yet it appears to no that authors go too far when they infer that it is not communicable by an atmosphere strongly tainted with pestilential miasmata.

+ See Edinburgh Journal for April 1814.

posing them to the heat of about 120 of Fahrenheit, and then freely ventilating them. The linen and other clothes of the patient should be destroyed. The dead should be immediately interred; probably combustion would be preferable to inhumation.

4thly, The atmosphere surrounding the infected ought to be kept as pure as possible, so that neither the patient nor his attendants may suffer from the exhalations: with which view, the strictest attention should be paid to cleanliness, a free ventilation, and fumigating with the nitric or muriatic acid, as advised under the head of Malignant Fever.

5thly, To avoid whatever weakens the body, by giving way to intemperance or sensuality, or by making use of a poor diet, great fatigue, or considerable evacuations.

6thly, To keep the mind cheerful, and as free from care, anxiety, fear, and lowness of spirits, as possible.

7thly, As it is supposed that by strengthening the bodies of men we can thereby enable them to resist contagion the better, some advantages may probably be derived from using cold bathing, with wine, bark, and other tonic medicines. Where access to the sea cannot be had, and water is scarce, the substitute proposed by a late writer* is, that a shirt be dipped every morning in a saturated solution of common salt in cold water, and after being well wrung out to be put on wet and cold, keeping the body in motion for some time afterwards.

In Dr. Duncan's Annals of Medicine for 1797, is inserted an article relating to the cure and prevention of the plague by frictions of the whole surface of the body with olive-oil, and communicated, as we are given to understand, by George Baldwin, Esq. His Britannic Majesty's agent and consul-general in Egypt.

It is mentioned, that there is no instance of the person rubbing a patient having taken the infection; but, by way of precaution, it is advised to anoint himself all over with oil, and to avoid receiving the breath of the infected person into his mouth and nostrils. The prevention to be used in all circumstances, is that of carefully anointing the body, and living upon light and easily digestible food.

A striking observation made by Mr. Baldwin is, that among upwards of a million of inhabitants carried off by the plague in Upper and Lower Egypt, during the space of four years, he could not learn that a single oilman, or dealer in oil, had suffered.[†]

Mr. Jackson, in his Reflections on the Commerce of the Mediterranean, likewise informs us, that in the kingdom of Tunis, where the plague frequently rages in the most frightful manner, destroying some thousands of the inhabitants, there never was known an instance of any of the coolies or porters who work in the oil-stores,

^{*} See Description of the Plague, &c. by Richard Pearson, M. D.

⁺ It has been said that when the plague raged in London about two hundred years ago, the dealers in pitch, tar, and tobacco, were particularly observed to escape the contagion.

being in the least affected by this disorder, their bodies being always well smeared with the oil, as well as their clothes being imbued with it.

It has been considered as pretty certain that in the generality of instances, the contagion of the plague enters the body through the medium of the cutaneous lymphatics, and thence produces the disorder of the lymphatic glands. This idea is illustrated by the probability that the external use of oily frictions lessens the susceptibility of infection; and Mr. M'Gregor* mentions a fact which much favours the opinion, by observing, that the men who were employed in applying oily friction to the camels for some epidemy affecting them, escaped the plague.

The evidence produced in behalf of the plan communicated by Mr. Baldwin, seems more satisfactory as to the preventive powers of the application, than as to its sanative properties after the disease has once taken place. It seems, however, right to notice, that Dr. Assalini, who was a medical officer in the French army which invaded Egypt, makes a favourable mention of oily frictions in his Observations on the Plague, as being generally followed by copious sweating; and to this, he thinks, their beneficial operation is to be attributed. We are also told by Mr. Jackson,† that he recommended the remedy to several Jews and Mussulmen during the time that the plague was depopulating West Barbary in 1799 and 1800, and no instance of its failure when duly persevered in, even after infection had manifested itself, had come to his knowledge.

Inoculation for the plague has been tried by some physicians, in order to discover if this malady could not be checked or rendered less virulent thereby; and it appears from Sir Robert Wilson's History of the Expedition to Egypt, that Dr. Whyte, resolving to become the patient of his own speculation during the time this disease raged at Rosetta, inoculated himself with matter taken from the buboes of an infected person. The attempt failed twice; the third proved fatal in three days after the symptoms showed themselves.

It likewise appears that Dr. Desgenettes, in order to lessen the general alarm, and to inspire confidence among the French troops, inoculated himself both in the groin and arm-pit, with a lancet dipped in the pus of a bubo in a convalescent patient. The inoculation, however, failed; and the only consequence was a slight inflammation on the inoculated parts, which continued for more than three weeks.

As the future susceptibility to the disease is by no means, however, destroyed, for the same person may be afflicted with it repeatedly, and even may be attacked twice in the same season with it, as Dr. Desgenettes experienced, (many of the convalescents from the plague, who were appointed to take care of the sick, having been, he observes, seized a second time,) this experiment would not

* See his Medical Sketches.

+ See His Account of the Empire of Morocco.

CLASS I.

be advisable, unless it could be ascertained that the disorder is rendered milder by the inoculation. This is a point not yet, however, established; indeed, the information afforded us by Mons. Sonnini* seems to lead to a contrary conclusion; for he mentions that a Russian Surgeon, who was a prisoner at Constantinople, with a number of his countrymen, took it into his head to inoculate these unfortunate men with the plague, under the supposition of rendering the contagion less destructive; but by doing so, he killed two hundred of these prisoners; and fortunately for the rest, the inoculator, after having performed the operation on himself, soon died of his own treatment.

MILIARIS, OR MILIARY FEVER.

THIS fever takes its name from the small pustules or bladders which appear on the skin, resembling in shape and size the seeds of millet, being in general numerous on the breast, back, and other parts where there is most moisture on the skin. It may be distinguished from the other exanthemata by its pathognomic symptoms, the peculiar sour and rank odour of the sweat, attended with dejection of spirits, oppression and sense of constriction about the precordia, anxiety, and frequent sighing.

Many of our modern physicians seem to think that the disease is never a primary one, but arises in consequence of some other; particularly where much sweating has been excited, either by keeping the patient too warm, or by giving heating medicines.

All debilitating powers, such as a lax habit of body, weakness however induced, excessive evacuations, the presence of irritating matter in the primæ viæ, the period of child-birth, long-continued menstruation, &c. may be regarded, most probably, as predisposing causes, while the hot regimen is to be looked upon as the principal exciting cause of the eruption. This conclusion seems justifiable, as it is found, that, whatever the state of the patient may be, miliary eruption is very generally avoided by exposure to cool air, and administering cold liquors.

It has been observed to affect both sexes, and persons of all ages and constitutions, but that females of a delicate habit are most liable to it, particularly in child-bed. It is, however, by no means a contagious disease, and has rarely, if ever, been known to prevail epidemically.

Moist variable weather predisposes most to this eruption, and its occurrences are more usual in the spring and autumn than in the other seasons. Winter is least favourable to its appearance.

Miliary fever makes its attack with a slight shivering, succeeded by heat, restlessness, loss of strength, depression of spirits, anxiety, sighing, difficulty of breathing, oppression at the chest, and a low

* Travels into Greece and Turkey, p. 497.

quick pulse. The tongue appears white, the mouth is dry, the body costive, and when the disease is violent, coma or delirium is apt to arise. Great dejection of spirits and anxiety, with fetid sweats, are, however, the most common forerunners of the miliary eruption.

The patient after a short time feels an itching or pricking pain under the skin, soon after which innumerable small pustules, of a red colour, and of the size of millet seeds, come out, first upon the neck and breast, thence gradually extending to the trunk and extremities; their prominence is imperceptible to the sight, yet evident to the touch; they often loose their redness and appear of the ordinary colour of the skin. They are usually distinct, but now and then we may perceive them clustered together.

About the second day after the appearance of the eruptions a small vesicle may be observed on the top of each pimple, and in two or three days more they break, and are succeeded by small crusts, which fall off in scales. Sometimes it happens, that when one crop of eruptions has disappeared, another will succeed it.

On the eruption being visible, most of the foregoing symptoms are usually relieved. The sweating is apt, however, to continue, unless proper means are used to check it, and to be attended for many days with a fresh crop of eruptions.

The eruption being steady, and not disappearing after having come out; the fever inclining more to the nature of synocha than typhus; and there being a considerable remission of the symptoms upon the appearance of the eruption, denote a favourable issue; whereas great anxiety, dejection of mind, vast prostration of strength, difficulty of breathing, flaccidity of the parts covered by the eruption, its sudden disappearance, a rapid, weak and intermitting pulse, violent vomiting, profound coma, delirium, convulsions, petechiæ and other symptoms of putrescency, are to be considered as prognosticating a fatal termination to the disease.

The appearances to be observed on dissection, will depend on the nature of the fever which accompanies the eruption, and which most usually is of the typhoid kind.

As the disease is evidently brought on by the application of too much heat, an early attention ought to be paid to the means of preventing it from appearing in those affections which it is apt to accompany. With this intent, the patient should not be covered with too many bed-clothes; neither should the chamber be kept hot by means of too much fire, or by being closely shut up; on the contrary, a sufficient ventilation ought to be allowed, so as to keep it of a proper temperature. In doing this, we are, however, to take care not to run into the opposite extreme, and allow too free an admission of cold air.

Sweats which are not followed by an abatement of the febrile symptoms, cannot of course prove critical, and may therefore be safely and advantageously checked, by keeping the patient's apartment cool, by covering him lightly and loosely with bed-clothes, by making him lie with his arms exposed, and by giving him whatever

CLASS I.

he drinks perfectly cold; but in sweats which are likely to be critical, the practitioner must take care to regulate the admission of air, so as that it shall not prove prejudicial.

By adopting these precautions at an early period, we may often prevent miliary eruptions, which might otherwise have appeared; and after they have made their appearance, we probably may be able to moderate them, by using the same means.

Miliary eruptions sometimes accompany inflammatory affections; in which case it will be necessary to have recourse to gentle aperients or laxative clysters; but bleeding ought never to be used. They are found to attend more usually on diseases where much debility prevails, or where there is a disposition to putrescency; in which instances the patient's strength must be supported with wine, and a nutritive diet; making use at the same time of tonics, the cinchona bark, mineral acids, and other antiseptics, as advised under the head of Typhus Gravior. Whatever debilitates, is in most cases of miliary fever, pernicious; whatever supports the vigour of the system, beneficial.

Great sickness at the stomach is apt to precede any fresh eruptions that come out in the course of the disease, and to prove very distressing. To allay it, we may order small and frequently repeated doses of the mistura camphoræ.

Where delirium or coma comes on, blisters will be proper. When a retrocession of the eruption happens, our principal view should be to bring out and support a sweat by powerful diaphoretics, camphor, ammonia, frictions to the skin, external warmth, pediluvium, &c. Where any considerable evacuation ensues on a retrocession, we must be careful not to check it hastily. Should convulsions supervene thereon, musk and opium are particularly recommended.

To prevent the disease from arising in pregnant women, costiveness ought carefully to be guarded against; and when in child-bed, they should strictly observe a cool regimen, and keep their chamber of a proper temperature, being at the same time lightly covered with clothes.

PEMPHIGUS, OR VESICULAR ERUPTION.

THIS disease consists in eruptions dispersed over different parts of the body, internal as well as external, which gradually rise up into vesicles of about the size of a large nut, containing a yellow serous fluid, that is in some instances of an ichorous nature, and which again disappear in the course of three or four days. By some authors it is described as being attended both by fever and contagion; and by others as being accompanied by neither. It is therefore supposed that there are two species of it, the chronic and the acute. The disease is, however, of very rare occurrence. Dr. Willan*

* See his Treatise on Cutaneous Diseases.

ORDER III.

PEMPHIGUS.

describes three varieties of it, viz. pemphigus vulgaris, pemphigus contagiosus, and pemphigus infantilis; but he has never seen any instance of the two first. The last, he says, occurs sometimes in weak emaciated children, who are destroyed by the pain and irritation of the successive vesications and ulcerations.

By the generality of the physicians who have favoured us with their opinions, the principal of whom is Dr. Dickson,* it has not been considered as contagious. This gentleman saw six cases of the complaint, in none of which it was received by contagion, nor communicated to those who attended the sick. Dr. Cullen informs us, that the blisters are filled with a thin ichor, which is discharged, not absorbed, as mentioned by Dr. Dickson; but during his whole practice it appears that he met only with a single case of pemphigus.

Some slight degree of lassitude, sickness, and head-ache having prevailed for a day or two, small vesicles of about the size of a pea make their appearance over different parts of the body, and not unfrequently in the mouth, and other portions of the alimentary canal; and these gradually increase till they become as large as a nut or almond. Now and then they are to be met with of the size of a walnut. They are surrounded by an inflamed margin or areola, and distended with a faintly yellow serum. They often are accompanied with difficulty of deglutition, nausea, vomiting, and a sense of soreness in the abdomen. Sometimes they are so numerous as to run into each other. The pulse during this time is small and frequent, and the patient is sensible of a considerable degree of debility.

After the vesicles have remained for some days, they either break and discharge their contents, or they begin to shrink, and so disappear.

This seems to be the most favourable termination, as they have been known to leave troublesome ulcers behind them when they broke.

Pemphigus resembles the small-pox, in frequently leaving pits in the skin, and in the parts which the vesicles occupied remaining of a dark colour for a considerable time afterwards. In the third volume of Medical Facts and Observations, Dr. Winterbottom takes particular notice of this occurrence.

We are to be influenced in our prognosis by the seat and appearance of the vesicles. When they appear only on external parts, and are not numerous, they demand little attention; when they are numerous, when they attack the alimentary canal, and are attended with a small hard pulse, and great prostration of strength, the danger is considerable. The danger is likewise very great, when the ulcers left by the vesicles show a tendency to gangrene by becoming livid, which seldom happens, however, unless a fever of the true typhoid kind has accompanied the eruption.

* See his Paper on Pemphigus, in the Transactions of the Royal Irish Academy in 1787. On taking a comprehensive survey of what has been recorded by recent writers on the subject, we must, I think, conclude that pemphigus is an affection merely sporadic, and not of a contagious nature; that it is connected with a state of debility; and that the symptoms accompanying one or other instances of this affection are those which attend febrile diseases, whether inflammatory or putrid. The most important distinctions necessary to be ascertained, appear therefore to be,

Ist, Whether the fever is of an inflammatory nature, and accompanied with a strong and increased action of the vascular system; or,

2dly, Whether the fever has a tendency to the typhoid type, and is marked by great debility, and other symptoms which denote a tendency of the fluids to putrefaction. It will be obvious that in the first case, evacuation and other antiphlogistic remedies will be proper; and that in the second, it will, on the contrary, be necessary to shun all evacuations, and to employ those remedies alone which support the strength, and give tone and vigour to the system.

In most cases, the disease seems to be connected with a certain state of debility, and a tendency of the fluids to putrefaction, and therefore the indications of cure are obvious.

Having cleansed the stomach by a gentle emetic, where nausea prevails, and dislodged the contents of the intestines by some mild laxative, such as the saline purgatives, or small doses of the submuriate of mercury with jalap, we may then give the cinchona bark either in infusion, decoction, or powder, along with wine. The mineral acids in a state of proper dilution, if administered early, will likewise be of service in obviating the effects of debility, and any tendency to putrefaction.

On the first accession of the disorder, if the skin is hot and dry, it may be of service to give the saline medicine with small doses of some mild antimonial, in order to excite a gentle diaphoresis; but these should not be continued long.

To diminish the effects of irritation, opiates combined with supphuric æther will be proper.

Where vesicles arise in the mouth, and break, so as to become ulcers, we should then employ detergent gargles, as advised under the head of Cynanche Maligna.

If there is reason to apprehend that the eruption has extended to the alimentary canal, it will be necessary to order copious draughts of some mucilaginous decoction, as mentioned under the head of Aphtha Chronica.

When obstinate ulcers are formed on any exterior part of the body in consequence of the vesicles breaking, the assistance of a surgeon will be requisite.

Some practitioners are in the habit of opening the larger vesicles; but the propriety of this step is not fully established.

On recovery, the patient's strength is to be recruited by tonics and other auxiliaries, as noticed under the head of Dyspepsia.

NETTLE-RASH.

URTICARIA, OR NETTLE-RASH.

THIS disease takes its name from its being attended by an eruption on the skin similar to what is produced by the stinging of nettles, and terminates in desquamation of the cuticle. Dr. Willan, in his Treatise on Cutaneous Diseases, notices six varieties of it. See Order III.

In some instances a slight degree of fever either precedes or attends the eruption: this is not confined to any particular parts of the body, but is somewhat dispersed, being always accompanied with a considerable degree of heat and itching. In some persons, it lasts only a few days, in others many months, appearing and disappearing at intervals. It usually disappears in the day-time, and in the evening breaks forth again, accompanied sometimes with slight febrile symptoms. In some cases, urticaria is characterized by large wheals or bumps, which on pressure appear of a solid nature, without any cavity or head; nor do they contain any kind of fluid.

The causes of urticaria are by no means obvious, but it has been supposed to arise from suppressed perspiration, or some irritating matter in the stomach. A disease very similar to febrile urticaria is produced in particular constitutions by substances received into the stomach, which prove offensive, such as almonds, mushrooms, crab-fish, muscles, lobters, herrings, &c. When a person is poisoned by fish of a deleterious nature, it frequently shows itself as a consequence thereof. (See Animal Poisons.) The effect is rapid, and the symptoms are violent for some hours. In consequence of such circumstances, physicians have been induced to conclude that urticaria, attended with fever, originates generally from indigestion, or from some substance of a noxious quality taken into the stomach.

The nettle-rash readily gives way in general to a cool regimen, and keeping the body open with mild laxatives, such as the potassæ supertartras, or any of the neutral salts. When it has arisen from any thing noxious being eaten, an emetic should be administered at the commencement of the attack. If it proves obstinate, we may resort to small doses of the submuriate of mercury and nitric acid. An infusion of serpentaria, made in the proportion of two drachers to a pint of water, is spoken very favourably of by a late writer* on chronic urticaria.†

Aphthoides Chronica or chronic thrush, not being an idiopathic disease, but symptomatic of some other, such as general debility, is placed in the class Gachexiz.

^{*} See Mr. Cook's Practical Treatise, &c. p. 209.

[†] According to the nosological arrangement of Dr. Cullen, Aphtha should have followed next as one of the Exanthemata; but being more frequently met with among infants than persons of a mature age, it has been inserted among the diseases of the infantile state.

ORDER IV.

HEMORRHAGIÆ, OR INVOLUNTARY DISCHARGES OF BLOOD.

UNDER this title are comprehended active hemorrhages only, that is, those attended with some degree of symptomatic fever, and which depend upon an increased impetus of the blood in the vessels from which it flows, chiefly arising from an internal cause. On venesection the blood appears as in the cases of phlegmasiæ; that is, the gluten separated, or a crust formed.

The general remote causes of hemorrhages of this nature are, external heat, a sanguine and plethoric habit, whatever increases the force of the circulation, as violent exercise, strong exertions, anger, and other active passions, particular postures of the body, ligatures producing local congestion, a determination to certain vessels, rendered habitual from the frequent repetition of hemorrhage, the suppression of accustomed evacuations, external violence, and exposure to cold.

The general treatment of such hemorrhages must consist in putting a stop to the discharge of the blood; in preventing its recurrence, by removing the causes by which they were excited, and by destroying the inflammatory diathesis when any exists. These means remain to be pointed out under each distinct hemorrhage, as in the subsequent pages.

EPISTAXIS, OR HEMORRHAGE FROM THE NOSE.

In the nose there is a considerable net-work of blood-vessels expanded on the internal surface of the nostrils, and covered only with a thin tegument; hence upon any determination of a greater quantity of blood than ordinary to the vessels of the head, those of the nose are easily ruptured. In general, the blood flows only from one nostril; but in some cases it is discharged from both, then showing a more considerable disease.

Persons of a sanguine and plethoric habit, and not yet advanced to manhood, are very liable to be attacked with this complaint; females being much less subject to it than males, particularly after menstruation has commenced. Peculiar weakness in the vessels of the part and the decline of life, may also be considered as predisposing causes. Great heat, violent exertion, external violence, particular postures of the body, and every thing that determines the blood to the head, are to be looked upon as its exciting causes.

Epistaxis comes on at times, without any previous warning; but

ORDER IV. HEMORRHAGE FROM THE NOSE.

at others, it is preceded by a pain and heaviness in the head, vertigo, tinnitus aurium, flushing in the face, heat and itching in the nostrils, a throbbing of the temporal arteries, and a quickness of the pulse. In some instances, a coldness of the feet, and shivering over the whole body, together with a costive belly, are observed to precede an attack of this hemorrhage.

The complaint is to be considered as of little consequence when occurring in young persons, being seldom attended with danger: but when it arises in those who are more advanced in life, flows profusely, and returns frequently, it indicates too great a fulness of the vessels in the head, and not unfrequently precedes apoplexy, palsy, &c., and therefore in such cases is to be regarded as a dangerous disease.

When this hemorrhage arises in any putrid disorder, it is to be considered as a fatal symptom.

As a bleeding from the nose proves salutary in some disorders, such as vertigo and head-ache, and is critical in others, such as phrensy, apoplexy, and inflammatory fever, where there is a determination of too great a quantity of blood to the head; we ought properly to consider at the time it happens, whether it really is a disease, or intended by nature to remove some other.

When it arises in the course of some inflammatory disorder, or in any other where we have reason to suspect too great a determination of blood to the head, we may suppose that it will prove critical, and therefore we should suffer it to go on, at least as long as the patient is not weakened by it.

Neither should it be suddenly stopped, when it happens to persons in good health, who are of a full and plethoric habit. In short, where a bleeding at the nose relieves any disagreeable symptom, and does not proceed so far as to induce debility, it ought not to be hastily checked.

When it arises in elderly people, or returns too frequently, or continues till the patient becomes faint, it ought to be put a stop to as quickly as possible : to effect this, the person is to be exposed freely to cool air, and to be placed nearly in an erect position, with his head somewhat inclined backwards; to drink freely of cold liquors, and to make use of an antiphlogistic regimen. Besides these means, he may immerse his head in water impregnated with ammonia muriata, or common salt, and snuff vinegar and water frequently up the nose, or he may throw some astringent wash*

 R. Zinc. Sulphat. 3j. Plumbi Superacet. gr. x. Aquæ Distillat. 3x. M. ft. Injectio

R. Aluminis in pulv. trit. Zij. Aq. Rosa Žvj. Acidi Acetici Zj. M.

Vel

R. Tinct. Ferri Muriatis Ziss. Aq. Distillat. Zvj. M.

R. Acid. Sulph. Dilut. Ziss-Zij. Aq. Purz Ziss. M.

CLASS I.

repeatedly up the nostril from which the hemorrhage proceeds, by means of a syringe.

Should the bleeding nevertheless continue, a dossil dipped either in a solution of the sulphate of copper in water, the sulphate of iron in brandy, or in Ruspini's styptic, may be introduced up the nostril. A tent wetted with the compound tincture of benzoin, and afterwards rolled in equal parts of alum and sulphate of zinc, may be tried upon a failure of the former. One of the most powerful styptics, however, which we can use, is powder of charcoal. In epistaxis, it may be applied by means of tents, first moistened with water, and then dipped in this powder; but in slight cases, it will answer by being taken like snuff.

To assist the effect of all such applications, a little cold water may be sprinkled with the fingers on the patient's face, and the genitals of a male, be immersed now and then in the same fluid.

Dr. Darwin mentions in his Zoonomia the case of a lady who had a continued hemorrhage from her nose for several days; the ruptured vessel was not to be reached by plugs up the nostrils, and the sensibility of her fauces was such, that nothing could be borne behind the uvula. After venesection, and other common applications, she was directed to immerse her whole head in a pail of water, which was made colder by the addition of several handfuls of salt; in consequence of which, the hemorrhage immediately ceased, and returned no more; but her pulse continuing hard, she was necessitated to lose blood from the arm on the succeeding day.

In epistaxis, the application of pressure to the mouth of the bleeding vessel is often attended with a good effect, when other means prove unsuccessful; to effect which, a piece of hog's gut that has been previously dried, and moistened again, may be used. One end of it being firmly tied with a bit of small packthread, is, by means of a probe, to be pushed along the course of the nostril from which the blood is discharged to the upper part. The gut is then to be filled with cold vinegar and water by means of a syringe inserted at the end hanging out of the nostril, and as much being injected as the gut will admit, the whole is to be pressed up as far as possible, and to be then secured in this situation by a proper bandage.

While we are pursuing these steps, we are at the same time to open the body, if necessary, with cooling purgatives, in order to make some derivation from the vessels of the head, and the patient is carefully to avoid all those circumstances which might either determine the blood to the head, or prevent its free return from it.

Refrigerants, such as the saline medicine, with nitre, may be advised every hour or so, the patient drinking cold acidulated liquors, and exposing himself freely to cool air.

Astringents, such as the sulphate of zinc, alum and plumbi superacetas, with opium, are sometimes given internally; but their effect seems doubtful, as they seldom have time to act. When the complaint is of long duration, they may be used as below.* Alum, catechu, and gum kino, are astringents more applicable for hemorrhages from the lungs, stomach, and intestines, than for epistaxis.

In this hemorrhage, as well as in all other active ones, the tincture of digitalis given in doses of thirty drops from a two-ounce phial (the size will make some difference in the drops) every six hours for four or five doses, may prove an efficacious remedy, particularly in full robust habits, or where there is a quickened circulation.

In obstinate cases, the application of a blister to the neck has occasionally produced a good effect.

After the bleeding has ceased, the patient must be careful not to remove the tents or clotted blood, but should allow them to come away of themselves; and in order to avoid any return of the hemorrhage, he must be kept as still and quiet as possible, taking care not to apply any thing of a stimulating nature to the noise.

It sometimes happens, that when the bleeding is stopped outwardly, it nevertheless continues inwardly, and prevails in so high a degree as to threaten suffocation, particularly when the person falls asleep. In such cases, the passage may be stopped by introducing a pliable probe up the nostril, through the eye of which some strong threads have been passed, and so bringing it out at the mouth, then fastening pieces of sponge to their extremities, afterwards drawing them back, and tying them on the outside with a sufficient degree of tightness.

Where epistaxis arises in adults of a full plethoric habit, a frequent use of cooling purgatives, and an antiphlogistic regimen, may probably prevent any return of the complaint. When occasioned by too great a determination of blood to the head, topical bleeding by means of leeches to the temples will be advisable.

When it is occasioned by the suppression of some accustomed evacuation, such as the menstrual or hemorrhoidal flux, this is to be restored if possible; but if we do not succeed, some other discharge, by means either of an issue or seton must be substituted.

^{*} B. Infus. Rosæ Acid. Zvj. Potassæ Nitrat. Zj. M. ft. Mistura cujus sumat Cochl. larg. iij. tertia quaq. hora. *Vel*R. Acid. Sulph. Dilut. M. xx. Aq. Font. Zjss. Syrup. Rosæ Zij. Tinct. Opii M. xv. M. pro Haustu ter quaterve die sumendo.

Vel

- R. Zinc. Sulphat. gr. 1-4-1-2. Aluminis gr. x. Infus. Rosæ Zjss. Syrup. Ejusdem Zj. M.
- ft. Haustus 6tis horis adhibendus. Vel

R. Aq. Distillat. Zjss. Plumbi Superacet. gr. ss. -j. Tinct. Opii M. xij.-xx. Syrup. Rosæ Zj. M.

ft. Haustus sexta quaque hora capiendus.

HEMOPTYSIS, OR SPITTING OF BLOOD.

In haemoptysis there is a discharge of blood of a florid colour, and often frothy, from the mouth, brought up with more or less of coughing or hawking, and preceded usually by a saltish taste in the saliva, a sense of weight about the precordia, difficult respiration, and a pain in some part of the thorax.

It is readily to be distinguished from hæmatemesis, as in this last, the blood is usually thrown up in considerable quantities, is moreover of a darker colour, more grumous, and mixed with the other contents of the stomach, and is unattended by any cough; whereas blood proceeding from the lungs, is usually in small quantity, is of a florid colour, fluid, mixed with a little frothy mucus, and brought up by coughing.

A spitting of blood arises most usually between the ages of sixteen and twenty-five, and may be occasioned by any violent exertion, either in running, jumping, wrestling, singing, speaking loud, or blowing wind-instruments; as likewise by wounds, plethora, pneumonia, weak vessels, hectic fever, coughs, irregular living, excessive drinking, or the suppression of some accustomed discharge, such as the menstrual or hemorrhoidal. It may likewise be occasioned by breathing air which is too much rarefied to be able properly to expand the lungs.

Persons in whom there is a faulty proportion either of the vessels of the lungs, or in the capacity of the chest, being distinguished by a narrow thorax and prominent shoulders, or who are of a delicate make and sanguine temperament, or who have had previous affections of the same disease, seem much predisposed to this hemorrhage; but in these, the complaint is often brought on by the coneurrence of various occasional and exciting causes before mentioned.

A spitting of blood is not, however, always to be considered as a primary disease. It is often only a symptom, and in some disorders, such as pleurisies, peripneumonies, and many fevers, often arises, and is the presage of a favourable termination, if only very slight.

Sometimes it is preceded (as has already been observed) by a sense of weight and oppression at the chest, a dry tickling cough, some slight difficulty of breathing, and a hard jerking pulse. At other times it is ushered in with shiverings, coldness of the extremities, pains in the back and loins, flatulency, costiveness, and lassitude. The blood which is spit up is sometimes thin, and of a florid red colour; and at other times it is thick, and of a dark or blackish cast; nothing, however, can be inferred from this circumstance, but that the blood has lain a longer or shorter time in the chest before it was discharged.

An hæmoptoe is not usually attended with danger, where no symptoms of phthisis pulmonalis have preceded or accompanied the hemorrhage; where it leaves behind no cough, dyspnœa, or other affection of the lungs; or where there is no malconformation of the pulmonary system: nor is it dangerous in a strong healthy person of a sound constitution, unless the hemorrhage is very great; but when it attacks persons of a weak lax fibre, and delicate habit, it may be difficult to remove it.

It seldom takes place to such a degree as to prove fatal at once; but when it does, the effusion is from some large vessel. The danger, therefore, will be in proportion as the discharge of blood comes from a large vessel or a small one, and as the quantity is profuse or triffing.

When the disease proves fatal in consequence of the rupture of some large vessel, there is found on dissection a considerable quantity of clotted blood between the lungs and pleura, and there is usually more or less of an inflammatory appearance at the ruptured part. Where the disease terminates in pulmonary consumption, the same morbid appearances are to be met with as described under that particular head.

In an hæmoptoe, the effusion is to be moderated by a strict observance of the antiphlogistic plan; by carefully avoiding heat, and every kind of bodily exertion; by employing occasionally cooling purgatives,* such as manna, tamarinds, phosphorated soda, sulphate of potass, &c. and by making use of a light vegetable diet with refrigerants.† Cold acidulated liquors should be taken for ordinary drink. Dr. Darwin is of opinion, that one immersion, in cold water, or a sudden sprinkling all over with it, might probably stop a pulmonary hemorrhage. Indeed the application of cold to the genitals, or immersing the feet, and even the lower part of the body, ought in no case of hæmoptysis to be neglected.

If the patient is hot and feverish, youthful, or of a plethoric habit, and has a hard jerking pulse, bleeding from the arm may be used with advantage, and the operation be repeated according to circumstances; but on the contrary, where there are marks of debility and laxity, and the blood is of a dark colour, depletion will be improper.

In all cases where the hemorrhage is considerable, besides resorting to cooling purgatives, and refrigerant medicines in the man-

 R. Infus. Rosæ Ziss. Magnes. Sulphat. Zij. M.
 ft. Haustus ter die adhibendus.
 R. Infus. Rosæ Ziss. Potassæ Nitrat. gr. xv. Tinct. Opii M. xx. M.

Vel

- ft. Haustus 3tia vel 4ta quaque hora sumendus.
- ft. Pulv. Capiat æger 3ss pro dosi ex cyatho parvo decocti hordei vel aquæ frigidæ. Vel
- R. Acid. Sulph. Dilut. M. xxx. Aq. Fontan. Zjss. Tinct. Opii M. xx. Syrup. Rosæ Zj. M. ft. Haustus.

CLASS E.

ner before mentioned, we ought to give astringents,* in order to stop it as quick as possible; and if we find mild ones to fail, we must then employ others of a more powerful nature,† taking care to exhibit some laxative, such as the oleum ricini, now and then, to prevent their having any deleterious effect.

The acetate of lead has been used freely, and with great advantage, in hæmoptysis. One grain every four or six hours may be employed with perfect safety. In cases attended with imminent danger we may venture on two grains. It may be given in an infusion of roses, with a few drops of tinctura opii.

The remarkable operation of digitalis in retarding the pulse has suggested its use in cases of active hemorrhage, and particularly in hæmoptoe, in which disease it has been used by many practitioners, and repeatedly by myself, with a very happy effect. It may be given in small doses, repeated twice or thrice a day, as prescribed here.[‡]

If the hemorrhage resists all the means which have been advised and there is reason to fear that the patient may sink under the loss of blood, it will be proper to apply a blister to the chest; which

^{*} R. Gum. Kino gr. viij. Aluminis gr. x. Opii gr. ss. Confect. Rosæ q. s. M. ft. Bolus 4tis horis sumendus.

R. Aluminis gr. viij. Terr. Catechu. gr. x. Confect. Rosæ q. s. M.

ft. Bolus 3tia quaq. hora sumendus superbib. Cochl. iij. magna. Infusi Rosæ.

Vel
R. Tinct. Kino.

 Catechu ää 35ss.

 Opii 3ij. M.

 Capiat M. xxx.—xl. pro dos.

 B. Zinci Sulphat. gr. ss.—ij.

 Opii gr. ss.

 Confect. Rosæ gr. xij. M.

 ft. Bolus ter de die adhibendus.

 Vel
R. Gum. Kino. gr. x.

 Alumin. Exsissat. gr. ij.

 Opii gr. ss.

 Confect. Rosæ q. s. M.

 ft. Bolus.

 Vel
R. Sulphat. Cupri gr. s.

 Vel

Rg. Sulphat. Cupri gr. v. Aq. Rosæ žviij. Tinct. Opii 10. lx. M.
ft. Mistura cujus sumat æger Cochlear. j. 4ta quaq. hora. Vel Zinci Sulphat. gr. 1-2. Tinct. Opii M. x. Syrup. Rosz Zj. M. ft. Haustus 4tis horis capiendus *Vel* **B.** Tinct. Benzoes C. <u>Capiat M. xxv.-xxx</u>. pro dos. *Vel* **B.** Plumbi Superacet. gr. iss. Opii gr. ss.

R. Infus. Rosæ Zjss.

Aluminis gr. x.

- Confect. Rosæ q. s. M. ft. Pilula quarta vel sexta quaque hors sumenda.
- R. Pulv. Digitalis Purp. gr. j. Confect. Rosæ gr. x. M.
 - ft. Bolus mane, hora meridiana, et vespere sumendus. Vel
 - R. Infus. Digitalis 3vi.—3i. Plumbi Superacet. gr. ij. Tinct. Opii M. v. M.
 - ft. Haustus 6ta quaque hora adhibendus.
 - R. Fol. Digital. Purp. Sicc. 3j. Spirit Rectif.
 Aq. Puræ āā 3ji, ft. Infus.
 Post horas xxiv. Col. et capiat æger M. xxx. bis terve die in
 Aq. Menth. Viridis 3j.

remedy has often been attended with much advantage in cases of this nature.

Dr. Rush tells us, that a table spoonful or two of common salt is often successful, when other means will fail.

When much coughing attends on hæmoptoe, it will be necessary to have recourse to opium, exhibited in small and frequently repeated doses along with the other remedies.

Different preparations of the byoscyamus have been successfully employed in hæmoptoe, by the German Physicians;* but being in the possession of so active a remedy as the digitalis for suppressing pulmonic hemorrhage by diminishing the action of the heart and arteries, it seems unnecessary to resort to this, except in those cases where we give it the preference to opium with the view of tranquillizing the cough.

After the effusion is stopped, we are to use every possible means for preventing its return. If the complaint has arisen from predisposition, and where an inflammatory diathesis prevails, it may be necessary to obviate this by small bleedings, repeated according to the urgency of the symptoms, besides which, we may employ refrigerants and cooling purgatives occasionally, the patient at the same time adhering strictly to an antiphlogistic regimen, and avoiding all vigorous exertions of the body, agitations of the mind, and other occasional causes.

Sailing, travelling in an easy carriage, swinging, and riding gently on horseback, will be the most proper exercises.

Where the disease arises in persons of a lax fibre and delicate habit, it has been customary to exhibit the bark of cinchona and chalybeates. These seem, but more particularly the latter, to be unsafe medicines in all cases of active hemorrhage, and have been experienced frequently to prove prejudicial in hæmoptoe, by increasing the phlogistic diathesis.

Whenever there is a fixed pain in the chest, a blister may be applied over the part with considerable advantage.

HÆMATEMESIS, OR VOMITING OF BLOOD.

A HEMOBRHAGE of blood from the stomach is readily to be distinguished from one which proceeds from the lungs, by its being usually preceded by a sense of weight, pain, or anxiety in the region of the stomach; by its being unaccompanied by any cough; by its

* See Extracts from Hufeland's Journal, in vol. iii. p. 576, of the Medical and Physical Journal.

B. Infus. Rosæ Žjss.
 Tinct. Digitalis M. xx.
 Opii M. x. M.
 ft. Haustus ótis horis capiendus.

CLASS 1.

being discharged in a very considerable quantity; by its being of a dark colour, and somewhat grumous, and by its being mixed with the other contents of the stomach.

The disease may be occasioned by any thing received into the stomach, which stimulates it violently or wounds it; or may proceed from blows, bruises, or any other cause capable of exciting inflammation in this organ, or of determining too great a flow of blood to it: but it arises more usually as a symptom of some other disease (such as a suppression of the menstrual or hemorrhoidal flux, or obstructions in the liver, spleen, and other viscera) than as a primary affection.

Towards the close of scarlatina maligna, typhus gravior, and other disorders of a like nature, where symptoms of putrescency prevail in a high degree, a hemorrhage from the stomach is very apt to arise.

Hæmatemesis is seldom so profuse as to destroy the patient suddenly; and the principal danger seems to arise, either from the great debility which repeated attacks of the complaint induce, or from the lodgment of blood in the intestines, which by becoming putrid might occasion some other disagreeable disorder.

The appearances to be observed on dissection, where it proves fatal, will depend on the disease of which it has been symptomatic.

Where this complaint has arisen in a plethoric habit, and is attended with febrile symptoms, or such as indicate an inflammatory diathesis, it may be necessary to take away a small quantity of blood from the arm; but the great debility which the disease produces of itself, will not admit of this operation under any other circumstances.

In moderate attacks of the disorder it may be sufficient to make use of refrigerants, as advised under the head of Hæmoptysis, together with small doses of opium repeated twice or thrice a day, confining the patient at the same time to food of a light nutritive nature, and directing him to take some kind of cool acidulated beverage for his ordinary drink: but if these means do not quickly allay the hemorrhage, we ought then to employ powerful astringents and sedatives, as advised under the last-mentioned disease. During the use of these medicines, it will be necessary, however, to give some gentle laxative (such as the oleum ricini) now and then, in order to obviate costiveness, and prevent any deleterious effects.

In hamatemesis, I have the strongest reasons for presuming that there is not a more effectual astringent than the tinctura ferri muriatis; for by being applied here immediately to the mouth of the bleeding vessel, it acts as a styptic. It may be given in doses of twenty or thirty drops in a little cold water, and be repeated every hour or two till the hemorrhage ceases.

It is said that large doses of spermaceti have been given in this disorder with success; but its use seems more likely to prove beneficial after the hemorrhage has ceased, than during its continuance, particularly where the effusion is considerable. If the practitioner is disposed to make a trial of it in mild cases, he can give it as below.*

The application of a blister to the abdomen in severe attacks is sometimes attended with a good effect.

When the hemorrhage has stopped, it will be advisable to discover, if possible, the cause from which it proceeded, and, by removing that or the primary disease, to prevent any return of the complaint.

Where hæmatemesis arises in putrid diseases, we must have recourse to the most powerful antiseptics. (See Typhus Gravior.) Where scirrhous tumours of the liver or spleen exist, and seem to have given rise to the hemorrhage, we must resort to hydrargyrus, conium, and the other means advised in chronic hepatitis and splenitis.

A modern writer⁺ informs us, that he has met with a variety of this disease in females from eighteen to thirty years of age, and by no means originating in organic affection of the stomach or viscera connected with it, that resisted the usual routine of treatment with cold acidulated liquors and different emmenagogues, but which readily gave way by procuring copious and free alvine evacuation by the exhibition of purgatives.

HÆMATURIA, OR VOIDING OF BLOOD BY URINE.

This disease is sometimes occasioned either by falls, blows, bruises, or some violent exertion, such as hard riding and jumping; but it often arises from a small stone lodged either in the kidney or ureter, which, by its size or irregularity, wounds the inner surface of the part it comes in contact with; in which case, the blood discharged is most usually somewhat coagulated, and deposits a sediment of a dark brown colour, resembling the grounds of coffee. It is rarely, if ever, an idiopathic disease.

A discharge of blood by urine, when proceeding from the kidney or ureter, is commonly attended with an acute pain and sense of weight in the back, and some difficulty of making water, the urine which comes away first being muddy and high-coloured, but towards the close of its flowing becoming transparent, and of a natu-

+ See Observations on the Utility of Purgative Medicines, by Dr. Hamilton, page 109.

R. Cetacei Zss. Vitel. Ovi q. s. Terantur in Mortar. marmoreo, et adde Aq. Pulegii Zj. — Fontan. Zv. Potassæ Nitrat. Zj. Syrup. Tolutan. Zij. Tinct. Opii M. L. M. ft. Mistura, cujus sumat Cochl. larg. iij. 3tia vel 4ta quaq hora.

CLASS I.

ral appearance. When the blood proceeds immediately from the bladder, it is usually accompanied with a sense of heat and pain at the bottom of the belly.

It is distinguished from the high-coloured urine attendant on many diseases, by the deposite of a coagulum to the bottom of the vessel, and by its staining linen of a red colour.

The voiding of bloody urine is always attended with some danger, particularly when mixed with purulent matter. When it arises in the course of any malignant disease, it shows a highly putrid state of the blood, and always indicates a fatal termination.

The appearances to be observed on dissection will accord with those usually met with in the disease which has given rise to the complaint.

In the treatment of hæmaturia we must be guided by the cause which has occasioned it.

If it has arisen in consequence of some external injury, such as a blow or fall, or the patient is of a full plethoric habit, it may then be proper to make use of evacuation by bleeding, giving him a couple of table-spoonfuls of an infusion of roses, with a small quantity of nitre dissolved in it every two or three hours, and employing some gentle purgative, such as the oleum ricini, magnesia sulphas, or sodæ sulphas every second or third day, to keep the body open.

If the hemorrhage should continue after these steps have been taken, we must resort to astringents as noticed under the former heads, beginning with those of the milder kind. To allay irritation, we may also give opium in small doses every four or six hours. Where there is any deposite of muco-purulent matter in the urine, about half a drachm of uva ursi in powder, three times a day, may be of service, the patient taking the double acidulated soda water for common drink.

When hæmaturia proceeds from a stone either in the kidney, ureter, or bladder, it is only to be cured by removing the cause; but as this may not be always practicable, we must then be contented to moderate the symptoms, by making the patient drink plentifully of mucilaginous liquors, such as thick barley-water, solutions of gum. acaciæ, or a decoction of marsh-mallows, sweetened with honey; by giving him repeated small doses of opium joined with refrigerants, as advised under the head of Hæmoptysis, and by throwing emollient clysters frequently up the intestines.

A case of hæmaturia is recorded in the 8th volume of Medical Facts and Observations, which had resisted repeated bleedings and warm bathing, saline purgatives, emetics of different kinds, camphor and opium in large doses, uva ursi, mephitic alkaline water, &c. and which was quickly and effectually removed by giving the patient a pint a day of a decoction of peach-leaves. This was prepared by boiling an ounce of dried leaves of the peach-tree (Amygdala Persica, Linn.) in a quart of water, till it was reduced to a pint and a half.

ORDER IV. IMMODERATE FLOW OF THE MENSES.

When hæmaturia is symptomatic of some malignant disease, as putrid fever, &c. powerful antiseptics must be administered.

MENORRHAGIA, OR IMMODERATE FLOW OF THE MENSES.

A FLOW of the menses is to be considered as immoderate, when it either returns more frequently than what is natural, continues longer than ordinary, or is more abundant than is usual with the same person at other times. With the extraordinary flux of blood, there are usually pains in the back and belly somewhat like those of childbirth.

The usual period of its visitations is from twenty-seven to thirty days. As to the time of its continuance, this is various in different women; but it seldom continues longer than six days, or less than three, and does not cease suddenly, but in a gradual manner. The quantity generally discharged in a healthy and regular woman, is from four to six ounces at each visitation. Those of a lax and delicate constitution have, however, a more copious and longer continued discharge than persons of a robust habit, thus the full blooming country girl does not discharge half the quantity that the palefaced lady of quality does.

The causes of menorrhagia may be referred to,

1st, A plethoric state, or general fulness of habit.

2dly, Accidental circumstances determining the blood more copiously and forcibly into the uterine vessels, as violent exercise in dancing, strokes or contusions on the belly, strains and violent passions of the mind.

3dly, Irritations acting particularly on the uterus, as great costiveness obliging the person to much straining at stool; excess in venery, particularly during menstruation, or the application of wet and cold to the feet, which may determine a greater flow of blood than natural to the uterus.

4thly, Laxity and debility of the organ, arising from frequent child bearing, difficult and tedious labours, or repeated miscarriages.

5thly, Those which induce debility of the whole system, as a sedentary and inactive life, indulging much in grief and despondency, living upon a poor low diet, drinking freely of warm enervating liquors (such as tea and coffee,) and living in warm chambers; and,

6thly, Organic affections, such as scirrhus, polypus, ulceration, &c.

An immoderate flow of the menses arising from plethora, is often preceded by head-ach, giddiness, or dyspnœa, and is afterwards attended with pain in the back and loins, some degree of thirst, universal heat, and a frequent, strong, hard pulse; but where it arises in consequence of a laxity of the organ, or of general debility,

CLASS I.

and such attacks are frequently repeated, the symptoms which at tend are, paleness of visage, chilliness, laxity and feebleness in the muscular fibres, unusual fatigue in exercise, a hurried respiration on the slightest effort, pains in the back on remaining any length of time in an erect posture, and coldness of the extremities, together with loss of appetite, indigestion, and a long train of nervous complaints.

If the disease has induced much debility by frequent and severe attacks, it is no uncommon occurrence for the feet to be affected with œdematous swellings, particularly towards the evening, and for a leuco-phlegmatic habit to take place.

In forming our prognostic in this disease, we must be directed by the nature of the cause which has given rise to it. If occasioned by plethora, or a general fulness of the system, we need apprehend no danger, as a temporary debility will be the only inconvenience the woman will experience; but where it is produced by a laxity of the vessels of the organ, and is profuse, long continued, and of frequent recurrence, there will always be a risk of its inducing much general debility, and a leuco-phlegmatic habit. Leucorrhœa is a common consequence of it. Where it arises from an organic affection of the part, which is sometimes the case after the age of forty-five, it is usually deemed incurable.

When menorrhagia proves fatal in consequence of a scirrhus of the uterus, this organ is observed on dissection to be much increased in size, and in substance to be thick and hard, and when cut into; shows a firm structure intersected with membranous septa. The internal surface is at the same time usually ulcerated, and beset with ragged processes, and from these ulcerated parts the hemorrhage proceeds.

If polypi are the organic affection, these on dissection are generally to be found adhering to some part near the neck of the womb, and they are surrounded with varicose vessels, which throw out the blood in considerable quantity, when a rupture of any of them happens to take place.

Where the profuse flow of the menses is attended with pains in the back, and the patient is of a full and robust habit, with pyrexial symptoms, it may be proper to draw off a few ounces of blood; but in other instances, venesection may very safely be omitted.

In general, it will be sufficient to employ the other antiphlogistic means, such as keeping the body gently open with laxative medicines that give but little stimulus;* administering refrige-

* B. Potassæ Tartrat. 355. Mannæ Optim. 3iij. Aq. Fervent. 3iij. Tinct. Lav. C. 355. M. ft. Mistura cujus sumat dimidium pro dos.

Vel R. Magnes. Sulphat. Zij. Aq. Fervent. Zvj. Tinct. Sennæ C. Zss. Syr. Rosæ Zij. M. Cochl. larg. iv. pro dos. sumenda.

ORDER IV. IMMODERATE FLOW OF THE MENSES.

rants,* such as nitre; making use of a spare regimen; drinking freely of cool acidulated liquors, such as a lemonade or tamarind beverage, and keeping the chamber of a moderate temperature, and the bed, or mattress (which will be more proper) lightly covered with clothes. Besides adopting these means, the patient is to avoid an erect posture, and all such things as might prove exciting causes.

273

By avoiding these, and moderating the first beginnings of the disease, it is probable that women might in most cases prevent that debility which repeated and severe attacks are apt to occasion.

When no symptoms denoting an increased action in the vessels of the uterus are present, and we suppose that the hemorrhage has arisen in consequence of a laxity of the vessels, besides keeping the woman in a recumbent posture, shunning much external heat, making use of refrigerants internally, and avoiding venery, costiveness, and the other remote causes, we should have recourse to sedatives and astringents, both of which may be used externally, as well as internally.

Linen cloths dipped in vinegar and water, and kept constantly applied to the back and private parts, have a powerful effect in many cases of uterine hemorrhage. These means ought therefore always be employed in those instances where the discharge of blood is profuse.

Opium has been much used internally in menorrhagia, and where the patient experiences spasmodic pains in the uterus, it undoubtedly will prove a very valuable and useful medicine. On such occasions it may be given in small and frequently repeated doses, combined either with refrigerants or astringents: but as opium possesses the power of greatly relaxing the system when used liberally, it ought not to be administered in cases of general debility, unless under the circumstance just mentioned.

The astringents most employed in this disease are, alum, catechu, gum kino, and Armenian bole, which may be given as advised below,[†] or as prescribed under the heads of Hæmoptysis and Abor-

* R. Potassæ Carbonat. Bj. Vel Succ. Limon. 3ss. Ro. Terr. Catechu gr. xij. Potassæ Nitrat gr. xv. Aluminis Purif. gr. x. Aq. Font. Zjss. Syr. Violæ Zij. M. ft. Haustus 3tia hora capiendus. Confect. Rosæ q. s. M. ft. Bolus. Vel Vel R. Bol. Armen. R. Infus. Rosæ 3ij. Aluminis ää Ass. M. Potassæ Nitrat. 3ss. ft. Pulvis. Adde pro re nata Vel R. Seri Aluminos. Ziij. pro dos. Tinct. Opii M. xv. M. ft. Haustus 4tis horis repetendus. † R. Aluminis gr. xij. R. Decoct. Cinchon. Ziss. Gum. Kino gr. viij. Aluminis gr. xij. Confect. Rosæ q. s. M. Tinct. Kino 3j. --- Opii M. xx. M. ft. Bolus 3tia vel 4ta hora sumendus. Adde pro re nata ft. Haustus 3tia quaque hora sumendus. Opii gr. ss.

tions. The sulphate of zinc, and superacetate of lead, may be substituted in cases of profuse hemorrhage. (See Hæmoptysis.) We may give the latter in doses of one, two, or even three grains, every three or four hours, according to the urgency of the symptoms.

In those cases where the hemorrhage is profuse, and resists the means already recommended, it will be proper to throw up astringent injections into the uterus. Any of those here* prescribed may be used on the occasion.

Where symptoms denoting an increased action in the vessels of the uterus are observable, it would probably be right to give the digitalis as advised under the heads of Abortions and Hæmoptysis. In a few cases of this nature, I have employed it with a good effect.

Where menorrhagia proceeds from a scirrhous or ulcerated state of the uterus, all that can be done is to afford a temporary relief by administering opium in considerable doses. A combination of it with the extract of hemlock might possibly add somewhat to its palliative effect. Hyoscyamus may likewise be tried.

In those cases where menstruation becomes profuse, continues longer than ordinary, or returns more frequently than what is natural, in consequence of general laxity in the system, it will be proper for the patient, during its intervals, to enter on a course of tonic medicines, such as cinchona, the cortex cuspariæ, myrrh, and preparations of steel, which may be given as advised below,[†] or under the head of Dyspepsia.

To assist the effect of these remedies, she may make use of cold bathing, together with gentle horse exercise and generous nutritive diet with wine. Where chalybeate springs can be resorted to

* B. Decoct. Querc. 3vj. Aluminis 3jss. M. ft. Injectio. Vel

R. Zinc. Sulphat. gr. xv. Plumbi Superacet. Aq. Distillat. Oj. M. R. Aluminis Jiv. Zinc. Sulphat. gr. x. Aq. Rosæ Zviij. M. Vel

R. Gallæ Contus. 3ss. Aq. Fervent. Oij. M.

† B. Gum. Myrrh. 3j. solve in Mortario cum Aq. Alexet. Simpl. 3vj. — Cinnam. 3j. et adde Potassæ Carbonat. 3ss. Ferri Sulphat. 3j.

- Syrup. Simpl. 3ij. M.
- ft. Mistura in Haustus iv. distribuenda, quorum sumat j. mane, hora quinta post meridiem, et hora decubitus. Vel
- R. Decoct. Cort. Cinchonæ Zjss. Tinct. — Cuspariæ — Card. C. ää Zj. M.

Adde pro re nata

Acid. Sulph. Dilut. M. xx.

ft. Haustus.

with convenience, a use of these waters will be likely to afford much benefit.

When, from great weakness and relaxation in the uterine parts, the patient is troubled with a profuse menorrhagia, or with fluor albus, she will often experience great relief from Tunbridge water, or any other such chalybeate spring; and as this state of local debility is very frequently a cause of abortion or barrenness, these waters have often been the means of removing such unpleasant circumstances.

With regard, however, to hemorrhagy from the uterus, it is often accompanied with a degree of general fever, pains in the back and loins, and local irritation, when every internal stimulant medicine would aggravate the disorder; and therefore the use of chalybeate waters in these cases, requires much judgment and a proper discrimination.

To repress the too great or permanent menstruation, which occurs in weak constitutions at the time of life when it ought to cease, we should have recourse to chalybeates, alum, bitters, and opium, the last of which may be administered in the dose of a grain every night, with about five grains of rhubarb.

HÆMORRHOIS, OR PILES.

THE piles consist of small tumours situated on the verge of the anus, which are sometimes separate, round, and prominent, but sometimes the tumour consists only of one tumid or varicose ring surrounding it. In some cases there is a discharge of blood from these tumours, particularly when the patient goes to stool, and then the disease is known by the name of bleeding piles; and in others there is no discharge, when it is called blind piles.

These affections may be occasioned by habitual costiveness, plethora, hard riding, excesses of various kinds, the suppression of some long-accustomed evacution, and by a use of strong aloetic purges; and are most apt to arise in those of a robust habit, and who lead a sedentary life. Pregnant women are frequently afflicted with the piles, owing to the pressure of the uterus upon the rectum, which interrupts the return of venous blood from that part, and the costive habit to which such women are usually liable.

The piles are sometimes accompanied by a sense of weight in the back, loins, and bottom of the belly, together with a pain or giddiness in the head, sickness at the stomach, and flatulency in the bowels. On going to stool, a pungent pain is felt in the fundament, and small tumours are perceived to project beyond its verge. If these break, a quantity of blood is then voided, and a considerable relief from pain is obtained; but if they continue unbroken, the patient in that case experiences great torture every time he goes to stool, and feels an inconvenience even in sitting down on any hard seat. The tumours are sometimes considerable, and from pressure upon the bladder, produce much irritation and even pain in voiding urine.

Hæmorrhoids are by no means dangerous, but they often prove both troublesome and disagreeable. In some instances they are to be regarded as a salutary evacuation. Hæmorrhoidal tumours are sometimes attended with a considerable degree of inflammation, which proceeding to a suppuration, terminates in sinuous ulcers or fistula.

Dissections of piles show that the tumours consist partly of the fine skin round the anus on the outside, and partly of the internal membrane of the gut. In general, they are entire, but they sometimes have small openings in them through which the blood issues.

In the treatment of piles, due attention should be paid to the cause from which they have arisen: and as costiveness is one of the most frequent, the bowels ought to be kept open and regular by medicines which will prove gently laxative,* without irritating the rectum: and as habit may be acquired, it will be right for the patient to observe stated times in the day for endeavouring to obtain motions.

When the tumours are attended with much pain, and a consiable degree of inflammation, it may be adviseable to apply a few leeches; after which, pledgets wetted in the solution of the acetate of lead or sulphate of zinc may be laid on, the patient taking care after each stool to anoint the parts with some kind of emollient ointment.[†] In these cases, fomentations and poultices are like. wise employed, but the former are preferable; except in those cases where a suppuration is commenced. This, however, should be prevented if possible, as a fistula is sometimes the consequence thereof. In plethoric habits, small doses of nitre may prove serviceable, particularly if mixed with sulphur. Balsam of copaiba given to the extent of forty or fifty drops morning and evening, often relieves the pains so frequently produced by piles.

In some cases, where the tumours are numerous and tumid, relief

B. Confect. Sennæ Zij. Pulv. Jalap. Zij. Potassæ Nitrat. Zjss. Syr. Rhamni q. s. M.
ft. Electuarium de quo sumat magnitudinem juglandis pro re nata. Vel.
B. Sulph. Sublimat. Žj. Confect. Sennæ Zij. Potassæ Supertart. Zij. Syrup. Rosæ q. s. M.
ft. Electuarium. Vel.
B. Ol. Ricini Zvj.-Zj.

Vel

R. Pulv. Jalapæ Jj. Potassæ Supertartrat. Jij. M.

ft. Pulv. pro dos.

+ R. Unguent. Cetacei Zij. Tinct. Opii Zj. M.

ft. Unguentum.

B. Cerati Plumbi Superacet. 3ij. Opii 3ij. M.

R. Unguent. Cetacei <u>Pulv. Opii 355.</u> M.

CLASS I.

may be obtained by making a firm and gentle pressure of each pile between the finger and thumb.

In a most violent case of external and internal hemorrhoidal affection, which had resisted judicious treatment for five weeks, Dr. M·Lean mentions* that almost immediate relief was obtained by giving the patient forty drops of the tinctura digitalis, and that a rapid recovery was effected by repeating thirty-five drops evening and morning. It is observed, that when he first applied for advice, his countenance was pale and sallow, his strength and flesh much exhausted; he walked with extreme pain and difficulty, his pulse was quick and small, and his appetite impaired; in a week the contrast was very striking.

If a prolapsus ani attends the piles, the part is carefully to be replaced each time after going to stool, by laying the patient in a horizontal posture, and pressing gently with the fingers, till the reduction is effected. Its return is to be prevented by avoiding the occasional causes as much as possible; and where it proceeds from a laxity of the rectum, besides applying a proper bandage, we may employ astringents both internally[†] and externally. Pledgets dipped in a strong decoction of galls, or oak bark, may be kept constantly to the parts as an external astringent, and they may be anointed from time to time with an ointment[‡] possessing similar virtues. As a general tonic, cold bathing may be employed with advantage.

It has been noticed that hemorrhoids are to be regarded in some instances as a salutary evacuation. In all such, therefore, the hemorrhage should not be stopped.

In those cases where it is so profuse as to occasion great loss of strength, we must have recourse to astringents both internally and externally, as has just been advised, taking care to obviate costiveness by some gentle laxative. Confinement to an horizontal posture will be advisable in such cases.

Where the hemorrhage has been very considerable, good effects have been derived from the early application of pressure, made by introducing up the rectum, a piece of sheep's or pig's gut tied at one end, and by filling it at the other extremity with any cold liquid, such as vinegar and water, forcing up the liquid so as to increase the degree of pressure, and then securing it with a proper bandage.

· See Medical and Physical Journal, vol. iv. p. 134.

‡ B. Adipis Præparat. Zj. Camphoræ Zss. Pulv. Gallarum Subtilis. Zij. Tinct. Opii Zj. M. ft. Unguentum. Vel

R. Cerat. Plumbi Superacet. 3j. Pulv, Gallar. 3j. M. When the hemorrhage proceeds from tumours seated high up in the rectum, and is so severe as to induce great debility, we may throw up some astringent injection,* if it cannot be stopped by the means just recommended.

In those cases where the discharge has become habitual, arising from plethora, this state of fulness must be prevented by moderate exercise on foot, or in a carriage, by the use of a spare diet, by taking cooling purgatives from time to time, and by carefully avoiding all strong liquors.

An internal use of Harrowgate water is a remedy from which great benefit is derived in the piles. The advantages of sulphur as a mild unirritating purgative, and one which seems to continue its operation through the whole of the intestinal tube, has long established its virtue in those hæmorrhoidal affections that require this evacuation; and the neutral salts, with which it is united in this mineral water, cannot but contribute to its efficacy.

Those who are afflicted with piles should shun all such causes as may either increase the determination of blood into the hæmorrhoidal vessels, or prevent its return back from them, but more particularly riding on horseback.

During the continuance of this complaint the diet should be cool and nutritious, consisting principally of vegetables, ripe fruit, jellies, broths, &c. Fermented and spirituous liquors will be hurtful, and therefore the patient should only drink cooling acidulated liquors, water, or toast and water.

Where piles have been of long standing, the intestinal varicose tumours or hæmorrhoidal excrescences sometimes become so troublesome as to render their extirpation necessary either by ligature or excision. Under certain and prudent limitations the latter has been strongly recommended by Mr. Ware,[†] and by Sir James Earle[‡] their removal has been powerfully urged, but very serious consequences have, however, now and then resulted from both modes.

If the disease is recent, it may sometimes be relieved by milder means, such as by the introduction of a large sized bougie up the rectum. Where the radical operation is not thought advisable, or there may be any other objection to its performance, we ought to make trial of the bougie, as it promises, nay, has been found, very

- + See his Remarks on Fistula Lachrymalis, with Observations on Hæmorrhoids.
- ‡ See Observations on the Hæmorrhoidal Excrescence. Pott's Works, by Sir James Earle, vol. iii.
 - § See Observations on the Diseases of the Rectum and Anus, by T. Copeland.

 ^e B. Cort. Querc. Contus. 3j. Aq. Fontan. Oij.
 Coque ad Oj. Colaturæ adde Aluminis 3ij. Tinct. Opii 3j. M. ft. Injectio.

R. Zinc. Sulphat. 3j. Aq. Rosæ Oj. M. Vel

R. Galla Contus. 338. Aq. Fervent, Oij. Col. considerably to relieve the inconveniences produced by hæmorrhoidal excrescences.

When, in consequence of piles, the rectum becomes so much affected as to threaten the patient with a fistula, we may recommend a use of Dr. Ward's celebrated paste,* as inserted in the Pharmacopœia Chirurgica, which is to be prepared in the following manner: The three first ingredients are to be finely powdered and well mixed, after which, the honey and sugar melted together over the fire, and formed into a clear syrup, are to be added, and the whole beaten together into a mass.

ORDER V.

PROFLUVIA, OR FLUXES WITH PYREXIA.

PYREXIA with an increased excretion, not naturally bloody, constitutes this order of diseases.

CATARRHUS, OR CATARRH.

A CATARRH consists in an increased excretion of mucous from the membrane of the nose, throat, and bronchiæ, accompanied with a slight degree of fever, and other symptoms usually attendant thereon.

It attacks persons of all ages and constitutions, but more particularly the young, and those who have had any former affection of the lungs; and it may take place at any time of the year when there are sudden changes of the weather from heat to cold, and vice versa. In the former instance, the application of cold to the body seems evidently to be the remote cause of the disease: and in the latter it appears to depend on a specific contagion, having, in the years 1732 and 1733, spread in a progressive manner over the whole of Europe, and part of America, and 1785 and 1803, over the whole of Britain. When the disease has prevailed epidemically in this manner, the term of influenza has been applied to it.

The proximate, or immediate cause of catarrh, seems to be an increased afflux of fluids to the mucous membrane of the nose, fauces, and bronchiæ, in consequence of some degree of inflammation in these parts.

Catarrh is to be distinguished from the measles by the great mild-

R. Rad. Enul. Campan. Piperis Nigri singul. 15ss. Seminum Fænicul. 15jss. Mellis Despumati Sachar. Purificat. singul. 15j. M.
ft. Pasta de qua capiat quantitatem nucis moshatæ bis terve de dic.

CLASS I.

ness of the febrile symptoms, and by the absence of many of the symptoms accompanying the latter.

The disease usually comes on with a dull pain, or sense of weight in the forehead, a redness of the eyes, and a fulness and heat in the nostrils, which symptoms are soon followed by the distillation of a thin acrid fluid from these parts, together with a soreness in the trachea, hoarseness, frequent sneezing, some difficulty of breathing, a dry cough, loss of appetite, general lassitude over the whole body, and chilliness; towards evening, the pulse becomes considerably quickened, and a slight degree of fever arises.

In the progress of the disorder, the cough is attended with an excretion of mucus, which at first is thin, white, and expectorated with some difficulty; but becoming gradually thicker and of a yellow colour, is at length brought up with greater ease and less coughing.

Even where there is not much affection of the system, it often happens, that the natural evening paroxysm is considerably increased; and from restlessness, and frequent coughing, the patient is prevented from sleeping till the morning, at which time a crisis takes place for the present, and he then remains tolerably easy until the return of the evening paroxysm.

When the secretion of mucus ceases, the inflammation goes off also, so that a natural cure almost always arises in the disease.

Catarrh is seldom attended with fatal consequences, except when it either arises in elderly persons, attacks those of a consumptive habit, or has been much aggravated by some fresh application of cold, or by improper treatment; and it usually terminates in the course of a few days, if not neglected, either by an increased expectoration, or a spontaneous sweat. In some instances, it, however, lays the foundation of phthisis pulmonalis, or gives a tendency to asthma and hydro-thorax. In others, it becomes habitual, and is accompanied by severe dyspnœa, particularly in the winter: such patients often suffer fatally from the accession of a sharp frost; their usual complaint immediately attacks them, and passes on to the peripneumonia notha on the one hand, in which they are suffocated by the profuse effusion of viscid phlegm into the air cells and tubes; or on the other, it puts on the more active form of common peripneumony. Very old persons are apt to be carried off by comparatively moderate attacks of catarrh, which seemed to wear out their feeble portion of vitality, merely by the slight interruption to the function of respiration, which the phlegm, secreted in the bronchial passages occasioned, and they quietly sink into the sleep of death, without any urgent symptom, or appearance of distress.

The inner membrane of the trachea usually appears on dissection, in fatal cases of catarrh, to be much inflamed, and its cavity to be filled with a considerable quantity of mucous fluid. The same morbid state is likewise communicated to the lungs, which seem loaded with matter of a similar nature, producing suffocation. In mild attacks of this disease, it may not be necessary to have recourse to the aid of medicine. In general, it will be sufficient to confine the patient to bed, and to make him use an abstemious regimen, and drink plentifully of warm diluent mucilaginous liquors, such as barley-water, thin gruel, &c. acidulated with a small quantity of lemon juice, or crystals of tartar; but in violent attacks, where there is great difficulty of breathing, much febrile heat, and a full frequent pulse, it will be necessary, besides adopting these means, to guard against the effects of general inflammation, by employing various remedies.

In those cases, therefore, where there is much general affection of the system, and the inflammatory diathesis is great, we should have recourse to the lancet, and other antiphlogistic remedies, proportioning the quantity of blood which we draw off, to the violence of the symptoms, and the age of the patient.

If the difficulty of breathing and oppression at the chest are not soon relieved by venesection, local blood-letting will be advisable, after which it will be proper to apply a blister over the part affected; which application will seldom fail to afford relief, if employed early in the disease.

To encourage a determination to the surface of the body, and promote expectoration, it will be necessary to administer small and frequently repeated doses of antimonials, as advised under the head of Simple Continued Fever, or other diaphoretics, as prescribed below;* the effect of which may be assisted by making the patient drink plentifully of mucilaginous diluent liquors acidulated, and confining him to bed.

Ammonia is a very powerful diaphoretic, and particularly if administered in wine-whey. Twenty or thirty drops of liquor vol. corn. cervi, in half a pint of wine-whey, if the patient is kept in a moderately warm bed, will soon elicit a profuse sweat. Neutral salts promote insensible perspiration, when the skin is not warmed much externally. When these are sufficiently diluted with water, and given, a copious perspiration is procured. Half an ounce of vinegar saturated with ammonia (as in the liquor ammon. acetatis,) and taken every two or three hours, will answer this purpose very well.

Nitre is a medicine which is often given in this disease, as well as in gonorrhea. In the latter, it will be sure to augment the pain

R. Succ. Limon. Zjss. Ammon. Carbonat. Jjss. Aq. Fontan. Zv. Antimon. Tartarizat. gr. jss. Syrup. Tolutan. Zss. M. ft. Mistura cujus sumat Cochl. larg. ij. tertiis horis.

- B. Liquor Ammon. Acetat. 3ss. Mistur. Camphoræ 3j. Vin. Antimon. M. xxv. Syr. Althææ 3ij. M. ft. Haustus.
 Vel
- R. Camphoræ gr. iv. Pulv. Antimon. gr. ij. Confect. Rosæ q. s. M. ft. Bolus.

CLASS L.

by its stimulus on the excoriated or inflamed urethra; and, in the former, where the discharge is too thin or saline, it cannot fail to increase the coughing.

The secretion of mucus in the lungs and fauces may likewise be assisted by administering pectorals of the attenuating class, such as squills, gum ammoniac, &c.* and by applying to them repeatedly throughout the course of the day, the steams arising from warm vinegar and water, by means of Dr. Mudge's inhaler.

When the cough is troublesome, and there is great soreness and rawness in the fauces, demulcents⁺ may be used with advantage; and after the inflammatory symptoms have abated, opiates will afford effectual relief, and may be joined with the former.

Where the patient's rest is particularly disturbed in the night, an opiate t at bed-time will be highly necessary, but it should be combined always with some diaphoretic.

If costiveness prevails in the course of the disease, it ought to be removed by gentle laxatives.

When the mucous membrane of the nose is much affected, it may be smeared from time to time with a little tallow, or spermaceti ointment.

The diet of the patient should be cooling and spare, as watergruel, chicken broth, beef tea, vegetables, &c.

Such is the treatment which should be adopted during the first stage of the disease: but it often happens, that after the inflammatory symptoms have subsided, a weakness remains, and there is an increased secretion from the lungs, which perhaps continues for many months, without the least appearance of purulence. In such cases, the patient is carefully to avoid all fresh exposures to cold, and he should defend himself by going warmly clothed.

R.	Misturæ Ammon. 3vss.
	Oxymel. Scillæ Zss. M.
ft.	Mistura cujus sumat Cochl. larg. ij.
	quarta quaq. hora vel tusse urgenti.

- + R. Mucilag. Gum. Acacia 3v. Ol. Amygdal. D. 3j. Syrup. Tolutan. 3ss. Liquor. Ammon. Carbonat. 3ss. M.
 - ft. Emulsio cujus sumat Cochl. larg.j. sæpe in die.

Vel R. Cetacei Ziss. Vitellum Ovi unius. Misceantur bene | R. Liquor Ammon. Acetat. 3iij. in mortario et adde Syrup. Tolutan. 389. Aq. Distillat. - Pulegii āā Ziij. M.

ft. Mistura cujus capiat æger cochleare magnum frequenter.

R. Cetacei (G. Acac. permixt.) 3ij. Syrup. Tolutan. Zjss. Ol. Amygd. Dulc. Confect. Rosæ ää 3ss. M.

Vel

ft. Linctus de quo sæpe lambat æger urgenti tusse. Vel

- R. Mel. Optim. Ol Amygd. D. aa 3ij. Suc. Limon. 3j. Syrup. Tolutan Zij. M. ft. Linctus.
- Mucilag. Gum. Acaciæ 3j. Syrup. Tolutan. 3j. Tinct. Opii. M. xl. M. ft. Haustus hora decubitus sumendus, Vel
- R. Pulv. Ipecac. Comp. gr. xijft. Pulvis sudorificus.

CATARRH. .

Where the disease runs on for any length of time, or has become habitual, the patient should continue long in bed in the morning, so that the natural evening paroxysms of fever may be entirely carried off there, and he should go early to bed at night. He is likewise to abstain from wine, and all food which is hard of digestion; to breathe as pure open air as possible: and to use gentle exercise daily on horseback: which will take off the blood from the interior parts, and thereby diminish the internal secretions.

Much benefit has been derived in some cases of chronic catarrh by using a warm bath, but particularly the vapour-bath, as by the latter we have the power of introducing into the chest, soothing or stimulant vapours, which act immediately on the seat of the disease. When the secretion from the chest is greatly lessened, and debility alone remains, we may alternate the vapour-bath with the cold one, using the latter twice a week, and the vapour-bath once.

By paying a proper attention to the means which have been advised, by keeping up a constant inflammation on the breast by plasters of Burgundy pitch or pix arida, and blisters, and by employing opiates to mitigate the cough, and tonics, we shall in general be able to remove all consequences of the disease.

If, notwithstanding these means, the cough should be dry, or be unattended with proper expectoration, and, together with a soreness, produce shooting pains through the breast and between the shoulders, accompanied with difficulty of breathing, flushing in the cheeks after meals, a burning sensation in the hands and feet, and other symptoms of hectic fever, no time should be lost, as there is reason to fear that tubercular suppurations will follow. Under such circumstances, the steps advised in the treatment of phthisis pulmonalis ought immediately to be adopted.

It is necessary here to notice a species of catarrh, with which persons advanced in life, and who have had frequent attacks of such affections, are apt to be afflicted. They are seized with a cough, which at length becomes habitual and chronic, and continues for many years, proving extremely distressing. Its attacks are most common early in the morning, and the ill-fated patient, otherwise in good health, is thrown into fits of coughing, which last a long time, and are only terminated by a free expectoration taking place, when relief is immediately obtained. Next morning, however, the same distressing symptoms again seize the enfeebled patient, and thus the little strength he may have to support him through the fatigues of the day, is nearly exhausted. In northern climates in particular, this species of catarrhal affection is very frequently to be met with among elderly people; and it seems to arise from an unusual quantity of mucus secreted in the bronchiæ, and perhaps in the lungs themselves, which by impeding respiration, or mechanically irritating these parts, produces the cough. When the complaint is protracted, or occurs in aged people who are much exhausted, the expectoration possibly ceases, while at the same time the bronchial secretion goes on, the skin is cold, the pulse

CLASS I.

small and fluttering, the patient becomes drowsy, the face is tunid and discoloured, the lips livid, and the breathing is more and more difficult, till at last the bronchiæ are so replete with mucus that the admission of a sufficient quantity of air to support life becomes impossible, and suffocation ensues, as happened in a late instance which came under my care. A combination* of squill, and gum ammoniac, will be proper in this species of catarrh. Tonics appear likewise advisable, and therefore we may recommend the sulphate of iron, with carbonate of potash and myrrh, as noticed under the head of Phthisis. Opium, by checking the expectoration, might prove prejudicial. Digitalis[‡] will be very likely to produce much benefit also in chronic coughs, accompanied with dyspnea, great secretion of viscid phlegm, and any tendency to effusion into the cells of the lungs.

The catarrhal fever known by the name of Influenza, which prevailed so universally in most parts of this kingdom in 1803, as well as in France, where it was called La-gripe, first showed itself in London towards the latter end of the month of February, when a damp and mild state of the atmosphere had succeeded to severe cold, and when this again had been followed towards the beginning of March by frost and keen easterly winds.

Like preceding epidemics of the same kind, this disease exhibited various degrees of morbid affection, having been in some instances so slight as not to incapacitate persons from following their ordinary occupations and pursuits, and scarcely to require the aid of medicine; while in others the attack was of so severe a nature as to endanger life, and even to destroy it. To young children and elderly people it proved very fatal indeed, but more particularly so to the latter. Those likewise of a middle age, who either laboured under habitual asthma, or had any predisposition to phthisis, experienced its dire effect.

It was generally preceded by chilliness and shiverings, which were succeeded by some degree of heat, pains in the head, a discharge from the eyes and nostrils, severe sneezing, hoarseness, and cough. In the course of a few hours the head-ache became much increased, as well as the heat; the pulse was quickened, but small;

B. Pulv. Gum. Myrrh. 3j. Gum. Ammoniac. 3ss. Scillæ Pulv. gr. x. Syrup. Tolutan. q. s. M.
ft. Massa in pilulas gr. v. dividenda. Capiat ij. pro dos. omni mane et nocte. Vel

 R. Gum. Myrrh. 3ss. Solve in Aq. Puræ 3j. et adde Mistur. Ammoniac. 3jv. Oxymel. Scillæ 3ss. Tinct. Camphoræ Compos. 3ij. M. Capiat Cochl. amplum pro dos.

† R. Misturæ Ammoniac. 3v. Oxymel. Scillæ 355. Tinct. Digitalis m.xxx. M. Sumat Cochl. amplum subinde, vel urgenti tusse.

CATARRH.

the breathing was difficult and oppressed, or transitory stitches across the chest were felt. Some patients complained of pains in the shoulders and limbs, very much resembling chronic rheumatism, and there were instances in which the difficulty of breathing might be, in part, attributed to a similar affection of the intercostal muscles. The tongue was usually white; the thirst considerable; the bowels were costive; the urine was high-coloured and clear; and very frequently there was a nausea at the stomach, with more or less vomiting.

Towards the second or third night the cough became greatly aggravated, and was strong and almost incessant, being usually accompanied, even on its first coming on, with an expectoration of thin sharp mucus. The evening paroxysm of fever was likewise more severe, being attended with extreme anxiety and restlessness, as well as considerable heat, and often with a great confusion in the head and rambling. At this stage of the disease the pulse was usually from 100 to 120 strokes in a minute. Towards the morning there was commonly a remission of the febrile symptoms, but the cough continued urgent, and greatly interfered with the patient's getting any sleep after this time.

Where gentle perspirations came on early, and the bowels were kept open, the fever usually declined about the fifth or sixth day, and the urine, which was before high-coloured and clear, now became turbid, or deposited a copious sediment; but the cough continued for many days, the sputum being however of a milder quality and thicker consistence, and the expectoration more free. Depression of spirits, languor, and debility, which were universal attendants on this epidemic, together with restless nights, harassed the patients for a considerable length of time after the decline of the fever.

Such was the common form of the disease, but its modifications were extremely numerous; for in some instances there was a violent head-ach with a swelling of the eyes or inflammation of the conjunctiva, or pains in the limbs, with but little catarrhal affection; in others, the throat was principally affected, and in others again, a peripneumonic condition existed. In a few instances the fever assumed the typhoid type.

In the treatment of the influenza, bleeding was not much employed, and it was only had recourse to in those cases where the symptoms of pneumonia were very urgent, and the patient complained of great difficulty of breathing or an acute pain in the side. Where dyspnœa prevailed, the application of a blister to the chest, usually afforded considerable relief.

If nausea was complained of at the commencement, a gentle emetic proved serviceable; and where costiveness existed, as was usually the case, it was necessary to give some gentle laxative.

When there was no great degree of heat or fever present, it was by no means requisite to keep patients in bed: in such cases, confinement to their chamber, with plentiful dilution, and a spare

CLASS I.

regimen, was sufficient; but when the febrile symptoms ran high, it was necessary to keep them in bed, and to administer diaphoretics.

Small doses of the pulvis antimonialis, assisted by a solution of some naturalized salt, and given every three or four hours, seldom failed to excite a gentle determination to the surface of the body. Further than this was not proper; for immoderate sweating, and particularly at the decline of the disease, was sure to prove injurious, by adding to the languor and debility.

Some advantages were derived from a free use of the compound decoction of barley, and solutions of gum. acaciæ, with the addition of a little syrup of lemons, in those cases where the fauces and throat were affected by rawness and soreness. Towards the decline of the disease, where the expectoration was both viscid and difficult, squills were employed with benefit. Where the cough proved very troublesome, and the febrile symptoms had subsided, an anodyne at night had a very good effect.

To counteract the languor and debility which invariably attended this epidemic, it was necessary, during a state of convalescence, to have recourse to tonics, such as a decoction of the bark of cinchona, with the mineral acids; or some preparation of myrrh, with an infusion either of columbo-root or gentian, various formulæ of which are inserted under the head of Dyspepsia.

At the commencement of the disease, a spare, mild, and vegetable diet was most advisable; but at its decline, a generous one, with a moderate quantity of wine, was proper.

Many persons seemed to have relapses, and therefore it was found necessary to guard carefully against any fresh exposure to cold. In many instances, the period of convalescence was much protracted; and during the debility which prevailed in consequence of it, patients were liable to the attack of some chronic disorder that proved obstinate and tedious, but more particularly to chronic rheumatism.

By some physicians the disease was supposed to be contagious; by others not so: indeed its wide and rapid spread made many suspect some more generally prevailing cause in the atmosphere, as alone capable of accounting for its extensive and speedy diffusion. It arose, probably, at first from a peculiar state of the atmosphere, like other epidemics, and was afterwards kept up and propagated by contagion.

DYSENTERIA OR DYSENTERY.

THE dysentery, is a disease of a very contagious nature, in which there is an inflammation of the mucous membrane of the intestines, accompanied with frequent stools, severe griping pains, a tenesmus, and some degree of fever; the stools, although frequent, being small in quantity, and without any natural fæces intermixed, but consisting principally of mucus, which is sometimes streaked with

DYSENTERY.

blood. When the natural fæces do appear, they are usually under the form of small, compact, hard substances, known by the name of scybala.

Dysentery occurs chiefly in the autumn, and is often occasioned by cold or moisture succeeding quickly to intense heat or great drought, whereby the perspiration is suddenly checked, and a determination made to the intestines. It is likewise occasioned by a use of unwholesome and putrid food, and by noxious exhalations and vapours; hence it appears often in armies encamped in the neighbourhood of low marshy grounds, and proves highly destructive; but the cause which most usually gives rise to it is a specific. contagion; and when it once makes its appearance, where a number of people are collected together, it not unfrequently spreads with great rapidity. The free use of fruits has been assigned as one of the causes productive of the disease in warm climates, but very erroneously, for they have quite the opposite effect, and tend to preserve those from it who partake freely of them. A particular disposition in the atmosphere seems often to predispose, or give rise to the dysentery, in which case it prevails epidemically.

It frequently occurs about the same time with autumnal intermittent and remittent fevers, and with these it is often complicated. It is likewise frequently combined with typhus. A late writer* supports the proposition that the simple dysentery is of itself never contagious, nor the intermittent and remittent forms of the disease; that the combination with typhus is alone possessed of that property, and this, he insists, originates not in the virus specific to the dysentery, but in the contagion of fever. Others have however given it as their opinion, that the contagion arises from the effluvia of the fæces of dysenteric patients, and not from the febrile perspiration or breath.

The dysentery is much more prevalent in warm climates than in cold ones; and in the months of August, September, and October, which is the rainy season of the year in the West Indies, it is apt to break out, and to become very general among the negroes on the different plantations in the colonies. It likewise prevails much in the unhealthy parts of the East Indies, and in our factories on the coast of Africa, both during the wet season and some time after it. The body having been rendered irritable by the great heat of the summer months, and being exposed suddenly to cold or moisture with open pores, the blood is thereby thrown from the exterior vessels upon the interior, so as to give rise to dysenteries. In camps and fleets, the disease occurs very frequently, and spreads rapidly.

A distinction necessary to be made between the dysenteries of all climates is, that those which attack persons in perfect health may be considered in the light of what physicians term original dis-

^{*} See Observations on Simple Dysentery, and its Combinations by William Harty, M. D.

eases; whereas those fluxes which we meet with in persons much weakened by a fever, and reduced to a very low condition of body, are properly symptomatic, as they proceed chiefly from the patient's debility and weakness.

Dysentery may readily be distinguished from the diarrhœa by the absence of fever, and tenesmus in the latter: the appearance of the stools, and the other symptoms, will further assist us.

An attack of dysentery is sometimes preceded by loss of appetite, costiveness, flatulency, sickness at the stomach, and a slight vomiting, and comes on with chills succeeded by heat in the skin, and frequency of the pulse. These symptoms are in general the forerunners of the griping and increased propensity to stool, which afterwards occur; but it sometimes happens that the local affection is perceived first.

When the inflammation begins to occupy the lower part of the intestinal tube, the stools become more frequent and less abundant, and in passing through the inflamed parts, they occasion great pain, so that every evacuation is preceded by a severe griping, as also a rumbling noise, and there is unusual flatulence in the bowels.

The motions vary both in colour and consistence, being sometimes composed of frothy mucus streaked with blood, and at other times, of an acrid watery humour, like the washings of meat, and of a very fetid smell. Sometimes pure blood is voided; now and then, lumps of coagulated mucus, resembling bits of cheese, are to be observed in the evacuations, and in some instances a quantity of purulent matter is passed.

Sometimes what is voided consists merely of a mucous matter, without any appearance of blood, exhibiting that disease which is known by the name of dysenteria alba, or morbus mucosus.

While the stools consist of those various matters, and are voided frequently, it is seldom that we can perceive any natural fæces among them, and when we do, they appear in small hard balls, called scybala, which being passed, the patient is sure to experience some temporary relief from the griping and tenesmus.

It frequently happens from the violent efforts which are made to discharge the irritating matters, that a portion of the gut is forced beyond the verge of the anus, which in the progress of the disease proves a troublesome and distressing symptom, as does likewise the tenesmus, there being a constant inclination to go to stool, without the ability of voiding any thing, except perhaps a little vitiated mucus, or a small quantity of blood.

More or less of pyrexia usually attends with the symptoms which have been described, throughout the whole course of the disease, where it is inclined to terminate fatally, and is either of an inflammatory or putrid tendency. In the other case, the febrile state wholly disappears after a time, while the proper dysenteric symptoms probably will be of long continuance.

When the symptoms run high, and are accompanied with violent

ORDER V.

irritation of the whole intestinal tube, great prostration of strength, strangury, and hiccup, or with a putrid tendency, and fetid and involuntary discharges, the disease often terminates fatally in the course of a few days: but when they are more moderate, it is frequently protracted to a considerable length of time, and induces great emaciation and debility, but goes off at last by a gentle perspiration diffused over the whole body; the fever, thirst, and griping then ceasing, and the stools becoming of a natural colour and consistence. When the disease is of long standing, and has become habitual, it seldom admits of any easy cure, and when it attacks a person labouring under an advanced stage of scurvy or pulmonary consumption, or whose constitution has been much impaired by any other disorder, it is sure to prove fatal. It sometimes appears at the same time with autumnal intermittent and remittent fevers, as has before been observed, and is then more complicated and difficult to remove.

A great degree of tenesmus, severe griping pains, frequent inclination to go to stool and but little voided, much depression of strength, fetor of the evacuations, a tense abdomen, violent pyrexia, cold clammy sweats, coldness of the extremities, aphthæ, hiccup, petechiæ, and a weak irregular pulse, are to be regarded as very unfavourable symptoms. Whereas a gentle and universal diaphoresis, moderate pyrexia, the evacuations becoming less frequent and more of a natural consistence, and a gradual diminution of the griping and tenesmus, are favourable appearances. The disease is very liable to a relapse from any exposure to cold, wet, or fatigue.

Upon opening the bodies of those who die of dysentery, the internal coat of the intestines (but more particularly of the colon and rectum) appears to be affected with inflammation, and its consequences, such as ulceration, erosions, contractions, scirrhosities and gangrene. The peritonæum and other coverings of the abdomen, in many instances, have likewise an inflammatory appearance.

Two different stages seem evidently to exist in the course of this disease; wherefore, to treat it properly, due attention should be paid to that which is present at the time when advice is applied for. An important point to be attended to, is not to neglect it at its commencement.

In its first stage, if the patient is young and plethoric, and there are symptoms of an inflammatory disposition present to justify bleeding, we may then take away a small quantity of blood; but if the febrile or inflammatory symptoms do not run high, and the pulse is not very full and strong, we should by no means have recourse to the operation, as the fever which accompanies dysentery is very apt in the course of the disease to assume a typhoid type, particularly in warm climates.

It has been a matter of doubt with some physicians whether to consider the inflammation that attends on dysentery, as the conse-

CLASS I.

quence, or cause of the disease. My own opinion is certainly in favour of the latter; but nevertheless, I do not recommend an indiscriminate use of the lancet, but, on the contrary, a very cautious one. Indeed, bleeding will not be necessary in one case out of fifty.

In most cases, we may begin the cure by giving a gentle emetic in the evening, and the next morning we may administer some saline purgative,* which should be repeated every second or third day, in order to procure an evacuation of natural fæces, which seldom pass off in any quantity, unless by artificial means.

Should those which are prescribed below not procure copious stools, we must then employ stronger purgatives.[†] Some practitioners are in the habit of combining emetic and purgative medicines,[‡] such as some of the mild neutral salts, with tartarised antimony, and often with a very good effect.

With the view of determining the circulation to the surface of the body, small doses of some diaphoretic may be taken every three or four hours, after proper evacuations, so as to produce and keep up a gentle perspiration without exciting much nausea. A semicupium may possibly assist. By these means we may be able sometimes to cut the disease abruptly short, and arrest its progress.

Cerated glass of antimony has been much extolled by Sir John Pringle for its great efficacy in the cure of dysentery, and may therefore be given if the other medicines are not found to answer. The dose for an adult is about eight grains; but it will be most advisable to begin with four or five grains, increasing the quantity according to the effect produced.

- * R. Sodæ Sulphat. Zvi. Mannæ Optim. Zss. Aq. Fervent. Ziss. — Cinnam. Jij. M.
 - ft. Haustus.
 - R. Fruct. Tamarind. Zjss. Decoque ex Aq. Puræ Zx. ad. Zvij. Colat. adde Mann. Opt. Zj. Potassæ Tartrat. Zss. M.

Vel

- ft. Solutio cujus sumat dimidium primo mane, et quod restat post horas duas, si sit necessitas. Vel
- B. Ol. Ricini Zj. pro dos.
- R. Magnes. Sulphat. 3vj.-3i. Mannæ Optim. 3i. Aq. Fervent.
- ---- Menth. Pip. āā žiis. M. Cujus sit dosis cochlearia quatuor pro re nata.

- † B. Hydrargyr. Submuriat. gr. iij. Pulv. Jalapæ Dj.
 - Syr. Rhamni q. s. M.
 - ft. Mass. in Pilulas v. pro dos. dividenda.
 - ‡ B. Infus. Sennæ 3v. Potassæ Tartrat. 3j. Antim. Tartar. gr. ij. Solv. Hujus Misturæ sumantur Cochl. iv. quolibet trihorio, donec venter rite solutus fuerit.
 - § R. Pulv. Ipecac. gr. iij. Confect. Rosæ gr. x. M. ft. Bolus 4tis horis sumendus.

Vel

R. Pulv. Ipecac. Comp. gr. iij. Confect. Aromat. gr. x. M. ft. Bolus, A novel method of using emetic medicines in dysentery has been recommended by a late writer;* as we are assured by him, that he has found the practice highly successful. This is in the form of a clyster; and that which he has experienced to answer best, has been about three drachms of ipecacuanha-root, bruised and boiled in a quart of water down to a pint, which he repeats twice or thrice in twenty-four hours.

If dysentery is accompanied with violent retchings or a severe vomiting on its attack, so as to threaten the patient with cholera morbus, neither emetics, purgatives, nor diaphoretics, will be advisable at first. In such cases, the stomach must be evacuated of its contents by the gentle stimulus of large draughts of chamomile-tea. The same, or weak broth, may be thrown up the intestines in the form of clysters until these are cleansed; after which an opiate should immediately be given. If the opium is rejected, a double quantity of it is then to be administered in a clyster.

Should the vomiting continue very obstinate notwithstanding these means, the safety of the patient will then depend on bathing the region of the stomach well with tincture of opium and camphorated spirits; on repeating the clysters frequently with a proper quantity of opium in each; and on adopting the other steps advised under the head of Cholera Morbus. A blister applied over the stomach may sometimes be useful.

In dysentery, when the abdomen is hard, tense, and painful to the touch, and the gripings are frequent and severe, the application of flannels, wrung out in a warm decoction of chamomile-flowers and poppy-heads, with a small addition of camphorated spirits, to the part, may afford considerable relief; but should fomentations not procure the desired effect, a blister ought to be put on. Most cases of dysentery, and particularly during the acute stages of the disease, may be relieved by immersing the patient in a warm bath of a moderate temperature, and keeping him in it for some time. Perhaps rubbing the abdomen with some warm and stimulating embrocation[†] on his being taken out of the bath, might increase its effect.

To defend the inner coat of the intestines from the acrimony of its contents, and to counteract the vain attempts at evacuation, it will be necessary to give something to be discharged. Here then we should not only administer mucilaginous substances, such as solutions of gum acaciæ in milk, preparations of barley, rice, arrow-

* See Observations on the Nature and Cure of the Diseases of the East and West Indies, by Thomas Clark, Surgeon.

> R. Liniment. Saponis Ziss. Tinct. Opii Zss. Olei Essent. Caryophil. Zi. M. ft. Embrocatio.

root, &c.,* by the mouth; but we should likewise inject a clyster of a similar nature[†] three or four times in the course of the day. All vain attempts to go to stool, as also all violent strainings in evacuating the contents of the bowels, ought carefully to be avoided by the patient, throughout the disease, for if obedience be paid to every seeming call of nature, the straining which ensues will be highly detrimental, as little or nothing, except mucus and blood, comes away in four out of five efforts.

If the fundament becomes inflamed or excoriated, the parts should be anointed with a little soft pomatum or prepared lard, after each evacuation.

In the cure of Indian dysentery, mercury is the remedy now much relied on, but it is to be employed in an early stage of the disease. The plan recommended is, to give the hydrargyri submurias in a considerable dose night and morning without interruption, accompanied by a mercurial friction of the abdomen until the mouth becomes sore. If diarrhœa ensues, this symptom is not to be interfered with, but rather encouraged by an occasional purgative of the sulphate of soda or rhubarb. I am much inclined to doubt, however, whether mercury so employed as to produce salivation, will be found useful or even innocent, in the cure of real dysentery. Indeed I should think it could not fail in many instances to prove exceedingly hurtful, and particularly in the doses which are mentioned. When given, it probably might be found best to combine it with ipecacuanha, as, for instance, half a grain of calomel with one of ipecacuanha every two hours, until the gums are affected, or we may administer it combined with antimonial powder and opium.

There are some grounds for presuming that the disease which the authors here quoted have called the dysentery of India, is in its nature, symptoms, and causes, and likewise in its method of treatment, very different from that which is described under this name in other countries; that it differs in nothing from the bilious fluxes so commonly to be met with there, and arises from an affection of the liver, for they describe the stools as being copious and liquid; frequently bilious, and seldom or never as containing scybala symptoms by no means characteristic of true dysentery.

In the secondary attacks of Indian dysentery, where the relaxed

[‡] See M'Gregor's Medical Sketches; Clark on the Diseases of warm Climates; Milne's Account of the Diseases that prevailed during two Voyages to the East Indies; and Essay on the Influence of Tropical Climates on European Constitutions, by J. Johnston.

 * B. Gum Acaciæ Žij. solv. in Decoct. Hordei Oij. et adde Syrup. Limon. Žij.
 Bibat æger pro potu ordinario. Vel

R. Misturæ Corn. Usti Oj. in die.

† R. Gelatin. Amyli Žv. Ol. Olivæ Zj. M. ft. Enema. adde pro re nata. Tinct. Opii 3ss-Zi. and weakened state of the bowels seemed to keep up the disease, the nitric acid, in the quantity of about two drachms in the day, in barley-water, has proved an useful adjutant in the cure. In similar states, an infusion of quassia, columbo or cascarilla, may be administered till the stomach and bowels have recovered their vigour and proper tone.

At the commencement of the dysentery it would be improper to employ either opiates or astringents: but in the second stage, where the patient's strength is exhausted by frequent returns of the complaint, proceeding rather from a weak relaxed state of the bowels, than from any remains of malignancy, a use of these remedies will prove both proper and beneficial, taking care to obviate costiveness, and evacuate the contents of the intestines from time to time, by administering a few grains of rhubarb, or some such gentle laxative.

In this stage of the disease, should the patient's rest be much disturbed throughout the course of the night from the frequency of the motions, we may direct an opiate* to be taken at bed-time.

The hyoscyamus, by its anodyne and gentle laxative qualities, seems a medicine well adapted to this disease, and may be tried in preference to opium.

In chronic and habitual fluxes, which are complaints frequent with those who have suffered much sickness in tropical climates, it is seldom, indeed, that relief can be obtained without the aid of opium, and it is often found necessary to add it to all the other medicines we administer. Opiates, especially those of the warmer kind, such as the confectio opii, &c. are as valuable in these cases, as the bark of cinchona is in intermittents.

When the bowels have been effectually relieved, it often happens after the disease has continued for some time, from the tender state of the rectum, that a severe and troublesome tenesmus remains. Under such circumstances, anodyne clysters are often beneficial; and where the introduction of a pipe may be likely to excite greater irritation in the rectum, speedy and effectual benefit may be derived from the insertion of a grain or two of opium in the form of a pill into it.

We are told, that opium combined with the nitric acid, agreeable to the prescription⁺ here advised, has, on various trials, been found to have been attended with the best effects in the advanced stage of

 ^{*} B. Aq. Cinnam. 3vj. Spirit Pimentæ 3ss. Syrup. Zingib. 3i. Tinct. Opii M. xl. M. ft. Haustus.

R Opiigr. j.—ij. Pulv. Antim. gr. j. Confect. Aromat. q. s. M. ft. Pilula.

⁺ B. Acid. Nitrici Zij.
 Opii gr. ij.
 Aq. Puræ Ziij. M.
 Oapiat Cochleare minimum ter quaterve die in quovis vehiculo.

dysentery, when all other remedies have proved ineffectual, and even in cases where death seemed almost inevitable.*

The astringents best adapted for the cure of a dysentery, are the different preparations of catechu, gum kino, logwood, &c. which may be given as below,[†] the patient at the same time taking Port wine properly diluted with water for his ordinary drink. Limewater, mixed with an equal proportion of milk, has been much recommended as a useful remedy in the latter stage of the disease. During my residence in the West Indies I was in the habit of recommending a strong decoction of logwood with the barks of pomegranate-fruit and the cashew cherry-tree or anacardium as an astringent drink, from which my patients seldom failed to experience a good effect.

In the advanced and chronic stage of the disease, as acidity at the stomach is apt to prevail, absorbents, such as the mistura cretæ, pulvis cretæ compositus, liquor calcis, &c., combined with opiates, will be useful.

Where there exists an extreme degree of atony, and a frequent discharge of faces without pain, small doses of zinci sulphas combined with opium have proved of singular utility in many instances. The impaired tone of the intestines is likewise to be restored by

* See Observations on the Effects of Nitric Acid and Opium in the Cure of Dysentery, in vol. iii. p. 413, of the Medical and Physical Journal.

> † R. Extract. Lign. Campech. 3j. Mist. Cretæ Ziv. Tinct. Catechu Zij.

Spirit. Nuc. Mosch. 3j. M. ft. Mistura cujus sumat Cochl. larg. ij. tertia vel quarta hora.

Vel

R. Confect. Aromat. 3j. Aq. Cinnam. 3v. Spirit. Pimentæ 3j. Tinct. Kino 3jj. M.

ft. Mistura. Adde pro re nata Tinct. Opii M. xxxv.

Vel

R. Confect. Opii gr. x. Aq. Cinnam. Žjss. Tinct. Catechu Zjss. M.
ft. Haustus quartis horis sumendue.

Vel

 R. Extract. Lign. Campech.gr.xv. Aq. Pimentæ Zjss. Tinct. Kino Zj. Syr. Zingib. Zij. M. ft. Haustus.

DYSENTERY.

a use of tonics and bitters,* together with a light nutritive diet and moderate exercise. The application of cold water to the abdomen, and particularly to the lower parts of it by means of cloths, or sponges; or the immersion of the lower part of the trunk in a tub of water, may probably prove a good auxiliary mean.

The fever accompanying this disease sometimes appears under an intermittent or remittent form, and is protracted much longer than it otherwise would have been in consequence of its being so complicated. In such cases, its treatment is to be regulated as directed under these heads by a use of the bark of cinchona, &c.

In those instances, where a dusky sallow hue of the countenance, tenderness upon pressure over the region of the liver, and a clayey appearance in the fæces which happen occasionally to be voided, manifest the presence of a diseased or obstructed state of the liver: we should resort to mercury, pushing it to such an extent as to keep up a gentle affection of the mouth until the symptoms are mitigated. We may give the nitric acid at the same time.

In the first stage of dysentery, a use of ripe fruits will be proper; but in a more advanced period, where any morbid acidity seems to prevail in the stomach, they should not be recommended.

Every sort of food which readily tends to putrefaction ought carefully to be avoided throughout the whole course of the disorder, as also all kinds of fermented and spirituous liquors, supporting the patient's strength with preparations of barley, rice, sago, flour, panado, Indian arrow-root boiled in milk, occasionally varied for gelatinous broths. During the state of convalescence, Port wine or Madeira, or even a moderate quantity of brandy, properly diluted with water, may be allowed.

Persons recovering from a dysentery should observe the greatest

R. Cort. Simaroubæ Contus. - Cascarill. aā 3ss. Coque ex Aq. Bullient Oj. ad Zviij. Colat. adde. Spirit. Cinnam. 3ij. Tinct. Opii III. xxx. M. Capiat Cochl. larg. iij. quarta quaque hoга. R. Infus. Cort. Cuspariæ Zvj. Tinct. Columbæ 3j. - Catechu Zij. Acid. Nitric. Zi. M. ft. Mistura cujus sit dosis Cochlearia magna iij. ter in die. Vel R. Decoct. Cort. Cinchonæ Ziss. Tinct. Columb. Zij. ---- Cort. Aurant. 3j. ---- Kino III. xxx. M. fr. Haustus ter quaterve die sumendus.

Vel

 B. Infus. Cort. Cinchonæ 3j. Tinct. Ejusd. C. —— Cascaril. ää 3j. Acid. Nitric. M. x. Tinct. Opii M. xij. M. ft. Haustus.

Vel

R. Extract. Gentian.
 Lign. Camp. ãã 3jss.
 Ferri Sulphatis.
 Gum. Myrrh. ãã 3j.
 Syrup. Zingib. q. s. M.
 Fiant Pilulæ lx. quarum sumat iij. ter in die cum
 Decoct. Simaroub. Zij.

CLASS I.

caution and regularity in their mode of living, and they should go warmly clothed, as the disease is very liable to relapse from any fresh exposure to cold, wet, damp night-air, or sudden atmospherical vicissitudes.

The importance of warm clothing, both in the prevention and cure of bowel complaints, is too obvious to require my saying much on the subject; I will therefore only observe, that warmth ought not to be a secondary object; on the contrary, it ought to be the first; for if a patient only wears his ordinary clothing, he will receive comparatively little benefit from any medicine. A waistcoat of flannel or fleecy hosiery next to the skin ought always to be worn, as likewise sliders of the same, and these should be laid aside with caution, and by slow degrees. A writer* of a small tract on dysentery lays much stress on swathing the abdomen with flannel bandages, as being the best mode of confining a certain degree of heat over that part of the body which is the seat of the disease.

Dysentery being of a very contagious nature, every precaution should be taken, particularly in situations where many people are crowded together (as in camps, and on board of ships,) to prevent the disease from spreading. The sick ought immediately to be separated from those in health, or who labour under any other disorder; they should be lodged if possible in distinct rooms, or tents, and the strictest attention should be paid to cleanliness, taking care to remove the stools as soon as voided, and to have them quickly buried: to ventilate the chamber sufficiently, and sprinkle it now and then with a little warm vinegar : and to change the linen both of the body and beds frequently. In addition to these means, the fumigations advised under the head of Typhus Gravior may be resorted to.

For the destruction of contagion of every species, where a number of persons are collected together, Dr. Rollo,[†] in addition to free ventilation and cleanliness, recommends the following as being an easy, safe, and very effectual method, and which is pursued at the Royal Artillery Hospital.

Take of pulverized manganese, two parts; common salt, four parts; sulphuric acid, three parts; water, one part. A suitable proportion of this mixture is to be put into an earthen vessel, and suffered to remain until no vapours arise from it, or its peculiar smell is not perceptible. He mentions, that when a patient is admitted with an infectious disease, one or two gallipots are placed in the wards with about three ounces of the manganese and salt, to which is added half an ounce of water, and then is gradually poured on the whole a part of the ounce of sulphuric acid, the remainder occasionally.

These quantities are according to the proportions previously stated, and they answer the consumption of a day. A pot or two

^{*} See H. Dewar's Observations on Diarrhœa and Dysentery, as those Diseases appeared in the British Army during the Campaign in Egypt in 1801.

⁺ See his Account of the Royal Artillery Hospital at Woolwich.

ORDER I.

APOPLEXY.

is placed, we are informed by the Doctor, on the outside of the doors of the same wards in the gallery. The vapour is diffused over the whole ward, penetrates every where, and destroys every other smell than what itself conveys. Even the contagion of the small-pox has been noticed to be destroyed by this vapour, and of course it is likely to prove destructive of other contagions. In the manner here described, it can be used with due effect, and without the least prejudice to the sick.

Its application, besides annihilating contagion, may also prevent its formation; and its use is recommended by Dr. Rollo in all situations where a number of persons in health are confined together, as on board of transports, especially in bad weather. Two or three gallipots, with the quantities before mentioned, he says, would be sufficient, and it would not be necessary to use them oftener than twice or thrice a week.

It has been recommended to make trial of the remedy in marshy situations, where there may be an unavoidable exposure; in these places, the gallipots with the materials should be placed in the inside of the windows and doors of the habitations next to the marshes.

CLASS II.

NEUROSES OR NERVOUS DISEASES.

HE character assigned to this class of disease is, preternatural affection of sense and motion, without idiopathic or primary pyrexia, and without local disease.

ORDER I.

COMATA.

DIMINUTION of voluntary motion, with sleep or a suspension of sense, is the character of this order of diseases.

APOPLEXIA, OR APOPLEXY.

THIS disease consists in a sudden diminution, or abolition of all the senses external and internal, and of all voluntary motion, while, at the same time, the heart and lungs continue to perform their action. The state of the pulse, difficult respiration, stertorous breathing, profound sleep, and the affection of all the powers of volition, will distinguish apoplexy from palsy; the stertor, sopor,

CLASS H.

diminution of the power of volition, and the absence of convulsions, will distinguish it from epilepsy. In general, it may readily be distinguished from intoxication by the patient not being roused by shouting in his ear, by applying volatile spirits to his nostrils, nor by shaking or pinching him. His respiration is low, labouring and irregular, his countenanced flushed, the pupils of his eyes often contracted, and his breath not tainted with the smell of wine or spirituous liquors. The extreme of insensibility from intoxication is sometimes, however, with difficulty to be distinguished from apoplexy, but its duration seldom exceeds ten or twelve hours at the utmost.

Apoplexy makes its attack chiefly at an advanced period of life, and most usually on those who are of a corpulent habit, with a short neck and large head, and who lead an inactive life, make use of a full diet, or drink to excess. Young subjects are not, however, exempted from apoplexy, but it is very rare when compared with persons advanced in the vale of years.

The immediate cause of apoplexy is most generally a compression on the brain, produced either by an accumulation of blood in the vessels of the head, and distending them to such a degree as to compress the medullary portion of the brain; or by an effusion of blood from the red vessels, or of serum from the exhalants, which fluids are accumulated in such a quantity as to occasion compression; but it takes place sometimes without extravasation, exudation, or effusion being the consequence, as in many instances we see patients recovering quickly from a fit of apoplexy without any paralytic affection being left behind, which could not happen if either of these had existed.

When the disease arises from an accumulation of blood in the vessels of the head, or by an effusion of blood from the red vessels, it is called sanguineous apoplexy, and when occasioned by serum from the exhalants, it is known by the name of serous apoplexy.

The states of over distention and effusion may be brought on by whatever increases the afflux and impetus of the blood in the arteries of the head; such as violent fits of passion, mental anxiety, indolence, great exertions of muscular strength, severe exercise, excess in venery, gluttony, drunkenness, intense study, stooping down for any length of time, wearing any thing too tight about the neck, long exposure to intense cold or a vertical sun, the sudden suppression of any long-accustomed evacuation, the application of the fumes of certain narcotic and metallic substances, such as opium, alcohol, charcoal, mephitic airs, mercury, &c.; and by blows, wound, and other external injuries. In short, apoplexy may be occasioned by whatever fills, distends, obstructs, ruptures, lacerates, corrodes, or compresses the vessels of the brain and its meninges too much, and thereby urges, retards, or entirely impedes the flow of blood through the same; or in any manner destroys the intimate fabric and structure of the brain.

A loss of vitality in the brain has been assigned as a cause of apo-

ORDER I.

plexy in those cases where neither extravasation, exudation, nor effusion, are to be discovered on dissection.

The circumstances disposing to sanguineous apoplexy are a full and luxurious mode of living, with but little exercise, a sanguine temperament, a full habit, middle age, short neck, suppressed evacuations, and warm weather. Those which dispose to serous apoplexy are a phlegmatic temperament, cachectic habit of body, poor living, depressing passions of the mind, much study, watching and old age.

Sanguineous apoplexy is sometimes preceded by giddiness, dimness of sight, drowsiness, loss of memory, or faltering of the tongue in speaking; but it more usually happens, that without much previous indisposition, the person falls down suddenly, the face is red, and appears puffed up, the veins of the head, particularly of the eyes, temples and neck, seem turgid, the head feels hot, the eyelids are half open and rigid, the eyes are prominent and fixed, the breathing is difficult and stertorous, and for the most part the pulse is full and strong. In a few instances, a grinding of the teeth, with slight convulsive motions, is observable. When the disease continues for any length of time, the pulse becomes languid, weak, and slow, and the breathing is shortened, until at length it ceases altogether.

In serous apoplexy the attack is more gradual in general, the face is pale and tumid, the veins are depressed, the pulse is small, weak, irregular, and intermittent, respiration is impeded and stertorous, and the extremities are cold and flaccid. Sometimes these appearances are preceded by vertigo, torpor, and an impediment in the speech, together with a failure of memory.

Although the whole body is affected with the loss of sense and motion in apoplexy, it takes place nevertheless very often more upon one side than the other, which is called a hemiplegia; and in this case the side least affected with palsy is somewhat convulsed.

In some few instances of apoplexy, the patient lies for several days insensible and motionless, and yet gradually recovers the use of his understanding, and his muscular strength; but for the most part he is permanently deprived of the command of one side of his body, or he regains it imperfectly after a time; his mind sustains a shock which is never recovered from; his sensations and perceptions becoming less accurate, and his memory and powers of combining being much weakened, or at least, his faculty of expression: for even while his memory and imagination are unimpaired, he is not always able to find appropriate words to express the notion which is excited in his mind.

In forming our opinion as to the event, we must be guided by the violence of the symptoms, and according as the vital functions are more or less disordered. If the fit is of long duration, the respiration laborious and stertorus, the deglutition continues to be impeded, the pulse quick and hard, the extremities cold, and the per-

CLASS H.

son advanced in years, the disease in all probability will terminate fatally. In some cases it goes off entirely, either by diarrhœa, hemorrhage, return of the hemorrhoidal or any other habitual discharge, and sometimes by the appearance of fever, but more frequently it leaves a state of mental imbecility behind it, or terminates in a hemiplegia, or in death. Even when a person recovers from an attack of this disorder, it is very apt to return after a short period of time, and in the end prove fatal.

Where there is extravasation, the patient's recovery will be slow and difficult; for the power of absorption cannot be equal to its being immediately taken up. When the person's recovery is immediate, it is a presumptive evidence that there has been neither extravasation, effusion, nor exudation, but that the compression arose from a repletion in the vessels of the brain. The sanguineous apoplexy is more dangerous than the serous.

Dissections of those who have died of sanguineous apoplexy, offer ample proof of the arterial, as well as the venous system, being in a remarkable state of repletion. When the scalp is divided, there is sometimes a considerable flow of blood from the occipital and frontal veins; indeed, during the dissection, the venous blood flows from all parts of the head. The dura mater is sometimes thickened and bound to the cranium by strong adhesions: sometimes the tunica arachnoides loses its transparency, is opaque and much thickened. The pia mater is often remarkably vascular; the veins are turgid with dark blood, and in particular parts of this membrane there appears high arterial action: the whole surface sometimes acquires a bright vermilion tint. Between the pia mater and tunica arachnoides there often is to be observed a serous effusion, which in some bodies is colourless; in others, turbid, bloody, or even mixed with streaks of coagulable lymph. With respect to the substance of the brain, it is frequently found unusually firm, and when cut into, the numerous points of blood show that the divided vessels are enlarged. A considerable quantity of serous fluid is often found in the ventricles, and these are much enlarged. For the most part, extravasated blood is met with in the cranium: sometimes between the membranes, and sometimes in the substance of the brain, and sometimes in the ventricles. Dissections have confirmed the observation, that the blood is generally found extravasated in the hemisphere opposite to the side of the body which was paralysed. In most instances, the extravasation of blood is confined to the cerebrum, but it has not unfrequently been observed in the cerebellum :* we do not always discover extravasation of blood, but we never fail to find the remains of greatly increased action, and great congestion in the arterial and venous systems of the brain. Sometimes the longitudinal and lateral sinuses are swelled and distended.

* See Cases of Apoplexy by J. Cheyne, M. D.

GRDER I.

In those who die of serous apoplexy, dissections show the cerebral arterial system nearly empty, their veins contain more blood, but less than in the sanguineous apoplexy ; the brain is somewhat flaccid and soft, with perhaps a little watery effusion on its surface, between the convolutions or in the ventricles; the left cavities of the heart, as well as the arteries, are empty ; the right cavities contain some coagula of black blood; the pulmonary organs are full; frequently the digestive passages are impeded, and in a state of remarkable plenitude. In some dissections of serous apoplexy, venous turgescence as well as effusion of serum has been discovered; and in others, there were satisfactory proofs of increased arterial action having existed shortly before death.

In the cure of sanguineous apoplexy, no time should be lost in employing powerful remedies. On the person's being seized, due care must be taken to remove all compression from about the neck, to support him in as erect a position as possible, and to allow a free admission of cool air. These steps being adopted, sixteen or eighteen ounces of blood should immediately be taken away, and if it can be drawn from the jugular vein instead of the arm, it will be the more likely to be attended with a good effect. When any branch of the temporal artery seems so turgid as to admit of being easily opened, drawing blood from thence may probably prove a still more effectual way of unloading the vessels of the brain.

In those cases where one side of the body is perceived to be more affected with loss of motion than the other, the bleeding should be made, if possible, on the opposite side to that affected, as dissections show that the congestions producing apoplexy are always on the side which is not affected.

If the first bleeding has not been of service, and the disease is unequivocally established, the operation should be repeated a second time, and if it is ascertained that this also is ineffectual in stopping the progress of the disease, a third bleeding ought to follow, as blood-letting is to be regarded as the most effectual remedy we can employ in sanguineous apoplexy. The quantity of blood to be drawn off must be regulated by the appearance and habits of the patient; by the circumstances of the attack; its violence and duration; the effects of the previous evacuations; the appearance of the blood, which is often sizy; and the state of the circulation; particularly the relief of the pulse and breathing, and the reduction of the complexion.

After general bleeding, leeches may be applied if necessary to the temples, or the scarificator and cupping-glass to the occiput; and when sufficient evacuations have been procured by these means, we may then apply a large blister to the nape of the neck, and small ones to the extremities, together with cataplasms to the soles of the feet, or warm fomentations.

Should apoplexy appear in a gouty constitution, or after symptoms of the gout, the lancet, I think, may be used with safety and advantage.

NEUROSES OR NERVOUS DISEASES.

CLASS H.

If the power of swallowing remains, some active purgative* should be given by the mouth in divided portions, and at proper intervals, so as not to excite any vomiting; but if not, the contents of the intestines are to be dislodged by a strong clyster, t or one composed of a solution of soap, which is to be repeated every three or four hours, until a sufficient effect is procured.

Emetics are made use of by some practitioners. Where the disease has been brought on by intoxication, or by a large indigested meal distending the stomach, pressing upon the aorta descendens. obstructing the free expansion of the lungs, and thus crowding the arteries of the head with more blood than ought to be there, the exhibition of a gentle emetic may be admissible and proper, provided it has been preceded by copious venesection: or should vomiting arise naturally, the stomach may be relieved by washing it out with a little chamomile-tea; but where the disease arises spontaneously, and is occasioned by an extravasation either of blood or serum on the brain, more particularly the former, it cannot be denied, I think, that an emetic would be a very hazardous remedy. A supposed case of apoplexy which fell under the care of Dr. Langslow, of Halesworth, and Mr. Crowfoot, of Beccles, gave rise to much controversy with respect to the propriety of administering emetics in this disease. Those who wish to peruse the arguments which have been brought forward on the occasion by these gentlemen, as well as by many other practitioners, will find the subject amply discussed in the sixth and seventh volumes of the Medical and Physical Journal.

When the fit goes off, we may advise some of the cephalic and nervous medicines recommended under the head of Palsy; and in order to obviate any costiveness that may happen to arise, a little tincture of rhubarb may be taken occasionally.

In serous apoplexy, blood-letting may be more sparingly used than in the sanguineous. To promote an absorption of the effused serum, after bleeding proportionate to existing circumstances, it

" R. Infus. Sennæ Ziv. Potassæ Tartratis 3vj. Tinct. Jalapæ 3ij. Syrup. Rhamni 3iij. Capiat dimidium pro dos. Vel R. Tinct. Sennæ Oss. Vin. Aloes aa 3ss. Colat adde Tinct. Jalapæ Zij. M. ft. Haustus purgans. Vel. ft. Enema. R. Gum. Gambog.gr. iij. Terito bene cum Tinct. Sennæ C. 3j. et adde ---- Jalapæ 3j. M. ft. Haustus. Vel

- R. Hydrargyr. Submuriat. gr. vj. Extract. Colocynth. C. gr. xv. M. Fiant Pilulæ iv. pro dos.
- † R. Fol. Sennæ Ziij. Aq. Fontan. Oj. Coque leniter ad

Magnes. Sulphat. 3j Ol. Ricini Zjss. M.

R. Extract. Colocynth. C. 355-31. Aq. Ferventis 3xi. Ol. Ricini 3j. M. ft. Enema statim injiciendum.

Vel

will be proper to have recourse to warm purgatives, sternutatories,* and a free application of blisters to the head, back, and extremities, and of sinapisms to the soles of the feet. Electricity is sometimes resorted to, and slight sparks passed through the head, but it is only on a failure of the other remedies, that this should be employed. Emetics in this species of apoplexy, as well as the former, seem of doubtful effect.

Stimulants of various kinds, such as volatile salts, cephalic elixirs and cordials, have been much employed in serous apoplexy; but as they determine the circulation to the head, their use appears not altogether advisable. When they are employed, sufficient evacuations should always precede their use.

Out of a fit of serous apoplexy, the cephalic and nervous medicines, advised under the head of Palsy, will be proper, taking some stomachic purgative now and then.

When apoplectic symptoms proceed from opium, or any other narcotic poison taken into the stomach, the offending matter ought to be got rid of as soon as possible, by exciting vomiting, with tartarised antimony or sulphate of zinc, should none have arisen spontaneously. Having procured its discharge, we are to have recourse to bleeding, and the exhibition of acrid clysters, with the view of relieving the congestion in the brain and lungs, together with the other means recommended under the head of Vegetable Poisons.

Although stimulants are improper in apoplexy arising from other causes, still they may be employed with great safety and utility in those cases where it proceeds from any narcotic poison taken into the stomach, or otherwise applied to the body; but here too, proper evacuations should be premised. The external stimulants in general use, are volatile spirits applied to the nose and temples, rebefacient ointments to the breast and back, blisters, sinapisms with horse-radish, and warm fomentations to the extremities, together with frictions with flannels or a flesh brush, impregnated with flour of mustard, and throwing cold water over several parts of the body, which in general proves one of the most effectual means of rousing apoplectics of this kind, particularly if the person is first carried out into the open air. The internal stimulants to be employed, are the volatile alkaline salts or spirits, white mustard-seed, horse-radish, white scurvy-grass, and various aromatics, such as rosemary, lavender, &c. used either in substance, tincture, or in their essential oils.

If the disease arises in consequence of the suppression of piles, leeches should be employed to the hæmorrhoidal veins, fomentations must be employed, and the intestines be stimulated by means of aloetic purges.

Those who from a plethoric state of the blood-vessels of the head

* Pulv. Asari Compos.

CLASS IL.

are predisposed to an attack of apoplexy, will act prudently in confining themselves to a very spare diet, carefully abstaining from strong liquors, from all high-seasoned food, and from meat suppers. A limitation of the use of fluids in habits predisposed to plethora and apoplexy will likewise be worthy of attention. Dr. Mossman tells us* he is taught by long observation and experience to expect effects highly beneficial from the adoption of this plan; for he constantly noticed the phenomena of plethora and obesity are referrible, not to the taking in of solid, but of liquid nutriment. Persons predisposed to apoplexy should likewise be careful to keep their body open by some gentle laxative taken occasionally, and such moderate exercise ought to be used, as will support the perspiration without hurrying respiration, or exciting heat. Nothing tight should be worn round the neck; and when in bed, the head ought to be supported of a proper height. The feet should be kent warm and dry, and the extremes of heat and cold must be avoided. Nothing has a better effect in preventing apoplexy in those who are predisposed to its attacks, than a perpetual issue between the shoulders, or a seton in the neck; but great care must be taken not to allow them to dry up without opening some other drain in their stead.

When an attack of apoplexy is immediately threatened, bloodletting is the remedy most to be relied on, and the blood should be drawn either from the jugular vein or temporal artery, as before advised. The extent of the bleeding can only be determined by the nature of the case. Under doubtful circumstances, where the symptoms are not very urgent, the application of leeches to the temples, or scarifications with cupping at the back of the head or neck, may prove amply sufficient.

Where a lethargic disposition prevails, we should advise bleeding, but particularly topical from the temples by means of leeches or from the nape of the neck by the scarificator and cupping. We should also administer cathartics frequently, and make use of a blister to the head or in the immediate neighbourhood of it. Every thing which may tend to stimulate the system of the brain, such as ardent spirits, strong wines and tobacco ought to be avoided. Where lethargy has been induced by great excitement of the mind, a change of scene, travelling by easy stages, cheerful company, the amusements of watering places, and a course of those mineral waters which relax the bowels (such as those of Cheltenham) are worthy of a trial.

The coup de soleil, or stroke of the sun, which so frequently occurs in warm climates to those who are long exposed under its immediate influence, seems evidently to be an attack of apoplexy, and is to be treated in the same manner as pointed out in the preceding pages. The application of linen cloths wetted in cold vineger and water to the temples, may likewise be tried.

" See Med. and Phys. Journal, vol. ix. p. 412.

It may not be improper to remark here, that as the vital principle frequently remains in a latent state for some time, and as we are yet unacquainted with any certain criterion between positive and apparent death, besides that of putrefaction, some appearances of incipient decomposition should therefore be allowed to take place, in every case of sudden disease before interment. In warm countries, where it is customary to bury the body within four-and-twenty hours, I have great reason to fear that premature interment sometimes happens.

PARALYSIS, OR PALSY.

PALSY is a diminution or total loss of the powers of motion and sensibility in certain parts of the body, often attended with drowsiness. In some instances, the disease is confined to a particular part, or set of muscles, but it more usually happens, that one entire side of the body from the head downwards is affected, which is known by the name of hemiplegia.

If the power of motion and sense of feeling in the half of the body taken transversely be impaired, the complaint is denominated paraplegia.

Palsy may arise in consequence of an attack of apoplexy, and, like it may be occasioned by any thing that prevents the flow of the nervous power from the brain, into the organs of motion; hence tumours, over-distention and effusion, distortions of the spine, and a thickening of the ligaments that connect the vertebræ together, often give rise to it. It may also be occasioned by translations of morbid matter to the head, by the suppression of usual evacuations, and by pressure made on the nerves by luxations, fractures, wounds, or other external injuries. The long-continued application of sedatives will likewise produce palsy, as we find those whose occupations subject them to the constant handling of white-lead, and those who are much exposed to the poisonous fumes of metals or minerals, are very apt to be attacked with it. Whatever tends to relax and enervate the system, may likewise prove an occasional cause of this disease : hence those who lead a sedentary or luxurious life; those who are guilty of great irregularities or great debaucheries; those who are engaged in intense studies during the night, or labour under great distress or anxiety, are very subject to this malady.

All its varieties more generally appear in the aged and infirm than in the young and robust. The left side is more frequently affected than the right.

Palsy usually comes on with a sudden and immediate loss of the motion and sensibility of the parts; but in a few instances it is preceded by a numbress, coldness, and paleness, and sometimes by slight convulsive twitches. When the head is much affected, the

CLASS II.

eye and mouth are drawn on one side, the memory and judgment are much impaired, and the speech is indistinct and incoherent. If the disease affects the extremities, and has been of long duration, it not only produces a loss of motion and sensibility, but likewise a considerable flaccidity and wasting away in the muscles of the parts affected.

It has been mentioned that a curvature of the spine, owing to one or more of the vertebræ being displaced, sometimes induces paralytic affections of the lower extremities, from the pressure that they make upon the nerves of those parts, and that sometimes the disease appears to arise solely from a thickening of the ligaments that connect the vertebræ together, without any particular affection of the bones. When one of the vertebræ only is diseased, it is observed that the patient is more completely deprived of the power of his limbs than when two or more of them are displaced, owing as Mr. Bell* thinks, to the angle being more acute, and consequently the pressure on the medulla spinalis greater, when one bone only is thrown out of the range. This also accounts for the paralytic symptoms in some being less remarkable in the more advanced stages of the disease than they were at first; for although one bone only is displaced at first, yet one or both of the contiguous vertebra almost constantly yield at last; and the difference arising from this is so great, that patients almost always linger and die in the course of a year or two, often in less time, when one bone only is deranged; while they live for a great length of time, frequently as long as if no such circumstances had occurred, when the curvature of the spine becomes more extended.

Paralytic affections from distortions occur in all ages; but more frequently about puberty than at any other period, and more commonly in girls than in boys. In general, the effects that result from them are observed before the cause is suspected, for there is seldom much pain in the part immediately affected. When distortion of the spine occurs during infancy, the patient appears to be suddenly deprived of the use of his limbs; but at more advanced periods, he complains first of feebleness and languor, and of numbness or want of feeling in the lower extremities. By degrees this want of sensibility is found to increase, and he is often observed to stumble and to drag his legs, instead of lifting them properly; nor can he stand erect for any length of time without much difficulty. At last he loses the use of his legs entirely, which become altogether paralytic; and when the spine is distorted much forward, so as to compress the thoracic and abdominal viscera, he becomes distressed with dyspnœa, or with complaints in the stomach and bowels, according to the part of the spine that is diseased.

Palsy is to be distinguished from apoplexy by the pulse, which in the former disease is soft and slow, by the loss of sense and motion being only partial, by the absence of stertor, and likewise by the other symptoms.

* See his System of Surgery, vol. vii. p. 213.

When palsy attacks any vital part, such as the brain, heart, or lungs, it soon terminates fatally. When it arises as a consequence of apoplexy, it generally proves very difficult to cure. Paralytic affections of the lower extremities ensuing from any injury done to the spinal marrow, by blows and other accidents, usually prove incurable. Palsy, although a dangerous disease in every instance, particularly at an advanced period of life, is sometimes removed by the occurrence of a diarrhœa, or fever. A feeling of warmth, and a slight pricking pain as if stung by ants in the parts affected, with returning sensation and motion are favourable symptoms.

The morbid appearances to be observed on dissection in palsy, are pretty similar to those which are to be met with in apoplexy: hence collections of blood, and of serous fluids, are often found effused on the brain, but more frequently the latter, and in some instances the substance in this organ seems to have suffered an alteration. In palsy, as well as in apoplexy, the collection of extravasated fluid is generally on the opposite side of the brain to that which is affected.

When this disease arises in a young person of a full plethoric habit, comes on suddenly, and the head appears to be much affected, or seems to arise from the causes producing apoplexy, it will be advisable to take away some blood, by opening the jugular vein or temporal artery; after which, it will be proper to give an active purgative, as advised under the head of Apoplexy; but in old age, or where palsy arises in a debilitated constitution, neither bleeding nor purging should be resorted to. Where costiveness prevails, in such habits, it may be obviated by some stomachic laxative such as the tinctura rhei composita.

In all cases, but more particularly where the disease has arisen in aged or decrepit persons, the external application of stimulants will be highly proper; wherefore the parts affected, as well as all along the spine, may be rubbed several times a day with flannels or a fleshbrush impregnated with flour or essence of mustard, or else with the palms of the hand, and some kind of rubefacient liniment ;* and in addition to these remedies, we may recommend the application of blisters, sinapsms,† and warm fomentations.

B. Ol. Olivæ Zij. — Terebinth. Zj. M. ft. Linimentum.

Vel R. Ol. Camphoræ Zj. Tinct. Lyttæ Zij. Liqour. Ammon. Carb. Zss. M. Vel

Val

R. Spirit Camphoræ Zij. Liquor. Ammon. Carb. Ziij. Essent. Ol. Berg. M. x. M.

- R. Liniment. Ammon. Carbonat. 3xij. Spirit. Terebinth. 3iij. M. ft. Linimentum.
- R. Ol. Olivæ Ziij. Liquor. Ammon. Carb. Zj. Tinct. Lyttæ Zj. M.
- + B. Semin. Sinap. Pulv. Rad. Armoraciæ Contus. 22 Zj. Micæ Panis Zij. Acidi Acetic. q. s. M. ft. Cataplasma plantis pedam applicandum.

CLASS II.

As a gentle stimulus to parts affected by paralysis, urtication may sometimes be used.

Warm bathing is a remedy which has been much employed in most cases of palsy, as an external tumulant. In those, however, which arise in sanguineous habits, from a congestion of blood in the vessels of the brain, its use would in all probability prove injurious, both by stimulating the solids and rarefying the fluids, and thereby becoming a stimulus to the sanguiferous system; but in those cases where palsy has arisen in consequence of the application of narcotic powers, diminished vital heat, or an enfeebled constitution, the use of warm bathing will be likely to prove highly beneficial. In palsy, we ought therefore most cautiously to ascertain whether an increased or diminished degree of vital heat or action in the sanguiferous vessels, is the cause of the disease. Whether the natural baths, such as those of Bath in Somersetshire, &c. possess more efficacious qualities than the ordinary warm ones. seems a matter of doubt with many practitioners, as the substances with which the former are impregnated, are but trifling in point of quantity. In my opinion, they are entitled to a decided preference.

When a natural warm bath cannot be resorted to, an artificial one may be substituted; and this may be made by dissolving a proper quantity of the ferri sulphas in the water, and impregnating it with fixed air.

Electricity, both by sparks and shocks, is another remedy which is universally employed in the cure of the palsy as an external stimulant, and often with the most happy effect : but in using it, proper care should be taken to apply it only with a moderate force, as more is to be expected from its repetition than from employing it with violence, and likewise to confine its application to parts which are somewhat remote from the head, as in those cases which depend upon a compression of the brain, it might do injury, by acting on the vessels of this organ.

Galvanism is also a remedy from which advantages might probably be derived. Indeed some practitioners have gone so far as to declare, that they have experienced its effects in palsy to be superior to electricity. Dr. Bardsley tells us,* he has found it to succeed, when the latter has failed.

When the disease affects several different parts of the body, as in hemiplegia or paraplegia, we should use stimulants internally as well as externally. Those in most general use are mustard-seed, horse-radish, garlic, and volatile alkaline salts, or spirits, and æther, which may be taken agreeably to the prescriptions advised below.[†] The arnica montana (leopard's bane)

* See his Medical Reports and Cases, p. 183.

† R. Sem. Sinap. Alb. 3j. Capiat æger Cochl. min. ij. ex. Aq. Frigid. Cyatho bis terve die.

Va

is* a remedy much recommended, and great advantages have been derived from it in paralytic and other affections depending upon a want of nervous energy.

Resinous substances, such as guaiacum and the turpentines, have sometimes been employed with advantage in palsy; but from being apt to prove too inflammatory, their use is by no means general in this disease.

When palsy has arisen in consequence of the system being enervated by any debilitating cause, besides applying stimulants externally, and likewise administering them internally, we should make use of tonics joined with aromatics, as advised under the head of Dyspepsia.

The arsenical solution is a remedy which promises some benefit in this disease, particularly when confined to particular parts.

In that palsy of the lower extremities which is occasioned by a deformity of the spine, or which arises from a thickening of the ligaments that connect the vertebræ together, without any particular affection of the bones, the insertion of issues conjoined with a recumbent position (see Scrofula) has proved advantageous in many cases. The late Mr. Pott, to whom we are much indebted for his observations on this subject, speaks highly of the effects of drains placed as near as possible to the tumour. He recommends an issue to be opened with caustic on each side of the swelling, large

Vel R. Rad. Armoraciæ Contus. Zij. Sem. Sinap. Alb. Rad. Valer. ää Zss. Rhei Incis. Zijj. Infund. in Vin. Alb. Oij. Sæpe agitetur et coletur usus tempore. Cochl. larg. duo quaque quarta hora sumenda.

Vel
R. Sem. Sinap. Alb. Contus. Rad. Armoraciæ ää Zij. Cort. Aurant. Zss.
Aq. Fontan. Oij. Coque ad Oj. Fiat Decoctum cujus sumat Cyath. j. amplum ter in die.

R. Spirit. Ammon. Aromat. 3j. Guttæ x.-l. pro dos. sumendæ.

- Vel R. Tinet. I.av. Comp. Zij. Spirit. Ammon. Fætid. Zss. M. Capiat M. xx.—xl. frequenter in quovis vehiculo appropriato. Vel
- R. Ammoniæ Carbonat. gr. x. Camphor. gr. iij. Confect. Ros. q.s.
- fr. Bolus ter quaterve die sumendus.

R. Spirit. Armoraciæ 3ss. Ammon. Fætid. M. xxx. Tinct. Valerian. 3ij. Aq. Anethi 3j. M.

Vel

Vel

ft. Haustus.

- B. Ammon. Carbon. gr. vj. Tinct. Cardam. Comp. 3ij. Aq. Menth. Zjss. M.
- ft. Haustus 6ta hora capiendus. Vel
- R. Spirit. Ammon. Aromat. 388. Aq. Pimentæ 38. Tinct. Card. C. 3ij. M.

ft. Haustus sextis horis adhibendus.

- R. Flor. Arnicæ Mont. 3ij.—3iij. Aq. Bullient. 3x. Macera per horam in vase clauso et cola.
- R. Colati Liquoris 3x. Tinct. Card. C. 3ij. Syrup. Zingib. 3j. M.
- ft. Haustus ter in die sumendus.

CLASS II.

enough to admit of a kidney-bean, and the bottom of the sore to be sprinkled from time to time with powder of cantharides.

My advice was sometime ago requested on the case of a young lady about seventeen years of age, who had gradually lost all sense of feeling as well as motion in her lower extremities. The disease had then been of two years' standing; she had consulted two or three practitioners, and had gone through a course of the usual medicines, together with blistering and other stimulating external applications, and she had made trial both of warm and cold bathing; but all without avail. Independent of the paralytic affection in the lower extremities, she seemed to suffer no inconvenience; her countenance was healthy, and her appetite good; she slept well, and felt no pain. She rode on horseback every day when the weather permitted, and when it did not, she went out in a carriage for the benefit of the air. Upon being informed of the history of the case, I immediately suspected that the disease was occasioned by some injury done to the spine, or that there was a thickening of the ligaments that connect the vertebræ together; and in this supposition I was confirmed by passing my hand down the back, as I soon perceived an evident fulness on one side of the lower extremity of the spine. I ordered issues to be inserted in the manner just advised, and had the satisfaction to see my patient soon recover the feeling in her feet, so as to be sensible when they touched the ground, and at the end of about three months she was capable of walking alone. 1 have every reason, however, to conclude, that the disease was in the ligaments only, and that the bones of the spine were not affected. When the vertebræ are diseased, a complete cure, I am afraid, can seldom be obtained; but the symptoms may certainly be greatly mitigated, and the pressure upon the spinal marrow diminished, by exciting a discharge in the neighbourhood of the parts, and keeping the patient in a recumbent position. See Scrofula.

Dr. Clutterbuck informs us, in a pamphlet published not very long ago, that he had found mercury to be an excellent antidote to lead, and that he had used it with the most happy effects in many instances of paralytic affections, which had arisen among those who were employed in manufacturing the several preparations of lead, and in applying them to their respective uses. In confirmation of the success of the remedy, he has recited several cases, which seem clearly to prove its utility; and he has likewise added a letter from Dr. Bradley, physician to the Westminster Hospital, bearing testimony in favour of the use of mercury in such cases.

The paralysis or loss of nervous power in particular limbs, which arises as a consequence of that painful and obstinate colic produced by the poison of lead, is found to be peculiarly relieved by a use of the Bath waters, more especially when applied externally, either generally or upon the part affected.

In the treatment of that species of palsy of the hands which is

produced by the poison of lead, the use of an ingenious mechanical contrivance adapted to place the muscles in a favourable state is highly recommended by a late writer,* and it appears also to have been employed by him with much advantage. It is a splint, made somewhat in the form of a battledore, to be fastened under the forearm, and continued to the extremities of the fingers. The object of the instrument is to take off the weight appended to the extremities of the muscles, under the idea that this weight is a principal object to the restoration of the muscular power. In the first trial which our author made, the splint was applied to the right arm only, and the result we are told, was as follows:

In one month from the first application he had the satisfaction to find that the right hand was able to raise an eight ounce weight into a line with the fore-arm by the power of the extensor muscles; whereas at this time the left hand remained as perfectly paralytic as before. In five weeks more, the extensor muscles of the right hand had regained their natural strength, but the left hand continued paralytic.

For the purpose of ascertaining how far this improvement could be conceived to have arisen from any change of the constitution, and not from the local mean which was used, it appears that he discharged the patient from under his care for one month, at the end of which time he returned to him with the left hand still perfectly paralytic, but the right hand enjoying its full and natural powers. The splint was then applied to the left hand, and in seven weeks the power of the extensor muscles of that hand was also perfectly restored.

The result of the experiment certainly places the use of this mechanical contrivance in a favourable light; but it is proper to observe at the same time that it failed in producing the desired effect in some cases of palsy which were not occasioned by the poison of lead.

In palsy the diet should be light, nutritive, and of a warm aromatic nature. If the patient is able to walk, he should take such daily exercise as his strength will admit; but if deprived of the use of his legs, he ought then to be carried abroad in a carriage, or on horseback: and frictions with strong stimulants should frequently be applied to the parts affected. Flannels should be worn next to the skin, and all exposures to cold, damp, and moist air, ought carefully to be avoided. If possible, a warmer climate should be resorted to.

In those cases where the apetite fails, and the person sinks into a state of debility, from the long continuance of the disease, it will be proper to employ the bark of cinchona, stomachic bitters, and other tonics, to strengthen the system, as advised in dyspepsia.

The inhabitants of the East Indies are very subject to a species of palsy which is called Barbiers, but known by the natives under

^{*} See Dr. Pemberton's Treatise on the diseases of the Abdominal Viscera.

CLASS II.

that of Beriberii, a word signifying a sheep. The disease probably has received this denomination, because those who are seized with it, have a tottering of the knees and a peculiar manner of walking, exhibiting to the fancy a representation of the gait of that animal.

It attacks both natives and strangers, especially during the rainy season, commencing in November and terminating in March or April, but is most violent on the Malabar coast. During this season the land winds issue every morning about sun-rise from the neighbouring mountains with remarkable coolness; and such as are tempted by the serenity of the atmosphere to sleep exposed to these winds, are often suddenly seized with the disease.

Among the chief symptoms by which it is characterized, is a lassitude over the whole body. The motion and sensation especially of the hands and feet, are languid and depraved. Sometimes only a part of the extremities are affected, and at others, the whole of them. The speech is now and then so much obstructed, that the patient can scarcely pronounce a syllable articulately.

The disease seldom proves fatal; but the cure is generally tedious, and notwithstanding a use of the most powerful medicines, is said* seldom to be effected till after the shifting of the monsoons, unless the patients are removed to the coast of Coromandel, or to any place to the eastward of the Balagat mountains, where, by a change of air they quickly recover.

The means principally employed by the native practitioners, however, are fomentations and baths made of aromatic herbs, together with strong frictions. The Indians likewise adopt earth-bathing by putting the patient into a hole dug in the ground, and covering him with sand up to his neck. This is performed in the middle of the day, and he remains there as long as he can bear the heat of the sand.

Where the disease is chronical and of a long standing, sudorific medicines are proper; and therefore camphor, volatile salts, and gum guaiacum, are frequently given. To obviate costiveness, aloetic purges must be interposed. Due exercise, either on horseback or by walking, will be necessary to restore the action and strength of the extremities, together with warmth, and frictions with rubefacients.

ORDER II.

ADYNAMIÆ.

A. DIMINUTION of the involuntary motions, whether vital or natural, is the character of this order.

* See Dr. Lind on the Diseases of Warm Climates, p. 286.

SYNCOPE OR FAINTING.

This disease consists in a decreased action, and sometimes total cessation of the pulse and respiration. It is sometimes preceded by anxiety about the præcordia, a sense of fullness ascending from the stomach towards the head, vertigo, or confusion of ideas, dimness of sight, and coldness of the extremities. Attacks of syncope are frequently attended with, or end in vomiting, and sometimes in convulsions, or in an epileptic fit.

The causes of this affection are sudden and violent emotions of the mind, pungent and other kinds of odours, derangement of the primæ viæ, debility from preceding disorders, defect of the stimulus of distention, as after blood-letting, hæmorrhage, or the operation of paracentesis in ascites; organic affection of the heart, or of the parts immediately connected with it, such as aneurism either of the heart itself, or of the arch of the aorta; ossification of the valves of the heart, or its large blood-vessels, or polypi.

During the paroxysm, the nostrils are to be stimulated with volatile spirits or salts, and the face to be sprinkled with cold water. Where the disease arises as the consequence of an hæmorrhage, the patient should be placed in a recumbent posture, and in all cases a free admission of pure cool air should be allowed. If the disease arises as the consequence of debility or excitability, the system should be strengthened by the use of cinchona, sulphuric acid, stomachic bitters, and chalybeates, together with cold bathing. (See Dyspepsia.) It need hardly be added, that avoiding the occasional causes, and removing them, if in our power, is a matter we should always keep in view.

VERTIGO, OR GIDDINESS IN THE HEAD.

VERTIGO proceeds most usually either from too great a fulness of blood in the vessels of the head, or is symptomatic of dyspepsia, hypochondriasis, or hysteria.

The patient is siezed on a sudden with a swimming in the head; every thing appears to him to go round, he staggers, and is in danger of falling down.

This complaint is attended with no danger, when it arises as a symptom of hysteria, or any other nervous disease; but when it takes place in consequence of an over-fulness of blood in the vessels of the head, and is not timely relived by proper evacuation, it may terminate in apoplexy or palsy.

Where vertigo prevails as a symptom of some nervous disease, recourse must be had to the medicines and remedies which are most suitable to the removal of the primary affection; (see hysteria and dyspepsia;) but where it is occasioned by an over-distention of the vessels of the head, either general or topical bleeding by the application of several leeches to the temples, or the scarificator and cupping-glass to the nape of the neck, the latter being the most certain: together with a frequent use of cooling purgatives, and a spare regimen, ought to be employed. Should the complaint not be removed by these means, scapulary issues will be advisible.

DYSPEPSIA, OR INDIGESTION.

This disease chiefly arises in persons between thirty and forty years of age, and is principally to be met with in those who devote much time to study, or who lead either a very sedentary or irregular life. A great singularity attendant on it is, that it may, and often does continue a great length of time, without any aggravation or remission of the symptoms. The disease is a frequent attendant on chronic weakness.

Great grief, and uneasiness of mind, intense study, indolence, profuse evacuations, excess in venery, hard drinking, particularly of spirituous liquors; irregularity of life, too frequent a use of warm diluent liquors, and of tea, tobacco, opium, and other narcotics, immoderate repletion, and over-distention of the stomach, very frequent rejection of the saliva, or a diminution or interruption of the due secretion of it, a deficiency in the secretion of the bile, pancreatic, or gastric juice, diseases of the liver, and spleen, hysteria, hypochondriasis, and exposure to moist and cold air, when without exercise, are the causes which usually occasion dyspepsia.

Scirrhus in the pyloric orifice, or outlet of the stomach, is very apt to take place in those who addict themselves to ardent spirits, and there are numerous glands at this part, which from such a practice are liable to be affected, giving rise to a high degree of acidity in the stomach. Many, perhaps most of the diseases of the digestive organs, caused by various circumstances, consist in a weakness or atony of the affected parts, accompanied by a deficiency or depravity of the fluids secreted by them, and upon the healthy qualities of which a right performance of the functions depend.

The state of the tongue, is in general, a pretty good criterion of a disordered state of the stomach, but it does not point out the kind and degree of that disorder. With a furred tongue, there is perceived a disagreeable taste in the morning, and the breath in most instances, notwithstanding the greatest care that can be taken, acquires an offensive smell. In consequence of continued disease, the cuticle of the tongue sometimes appears to have lost its usual colour, and to become permanently white.

In some states of depraved digestion, there is nearly a complete disrelish for food; but still the appetite is not greatly impaired, as at the stated periods of the patient's meals, he can eat heartily, although without much gratification. With hard drinkers, nausea and vomiting frequently occur in the morning, and in ruined con-

stitutions, there is an almost constant thirst, with feverishness, loss of appetite and strength, shortness of breath, paleness of the countenance, languor, and towards the close, anasarcous swellings.

In stomach complaints, in addition to defective appetite, indigestion, flatulence in a high degree, acidity and cardialgia, the patient is often afflicted with costiveness, vertigo, pain in the balls of the eyes, imperfect vision, ringing in the ears, and palpitations. The mind in such cases is frequently irritable and desponding, and great anxiety is observable in the countenance. The pulse is usually feeble and frequent, and slight exercise produces considerable fatigue and perspiration. Restlessness prevails at night, the sleep is disturbed by frightful dreams and startings, not affording much refreshment, and occasionally there is much moaning, with a sense of a heavy weight on the chest, or what has been denominated the night mare. In some instances, the disease is complicated with gastrodynia, or severe pain in the stomach itself, and now and then with pyrosis.

Although dyspeptic complaints when they exist in consequence of debility of the stomach may be alleviated, or be entirely removed by timely desisting from bad habits, and taking proper medicines, still when they have been of long continuance so as to produce great debility, and pass into some other disease, such as dropsy; or when they originate from an organic affection, such for instance as a scirrhus of the pylorous, they will be sure to prove fatal.

The morbid appearances to be observed on dissections of this disease are principally confined to that part of the stomach which is called the pylorus, this being often found either in a contracted, scirrhous, or ulcerated state. In every instance the stomach is perceived to be considerably distended with air.

In the treatment of the disease, three indications must be attended to.

The first is to avoid or remove the remote causes which have been enumerated.

The second is to obviate the symptoms which contribute to continue or aggravate the disease.

The third is to restore the tone of the organ.

To effect the first of these intentions, it must be the business of the physician to point out to the patient the indispensable necessity of renouncing such habits or pursuits as may have tended to give rise to the disease, as the continued application or frequent repetition of these causes may defeat the use of what remedies are employed.

If he leads a fashionable life, it will be necessary for him to forsake the haunts and habits of dissipation; to leave the crowded city, and its alluring amusements, conducted in rooms, where the air he breathes is vitiated and contaminated by the great number of persons collected together: to shun luxurious tables, indolence, and late hours; to retrace the footsteps by which he had deviated from simple nature, and to court the country, pure air, moderate

CLASS 11.

exercise, early rising, simple diet, the society of a few select friends, and pleasing occupations.

To accomplish the second intention of obviating the symptoms which contribute to continue or to aggravate the disease, it will be necessary to remove the crudities in the stomach, by giving a gentle emetic. It will also be necessary to correct the morbid acidity in the organ, by alkalies and absorbents,* as the potassæ subcarbonas, soap, liquor calcis, magnesia, chalk, &c.; to assuage the pain and flatulency in the stomach and intestines by carminatives,† antispasmodics,‡ and opiates; and, lastly, to obviate costiveness, by a use of such gentle laxatives,§ joined with aromatics, as will promote a ready discharge of the contents of the intestines, without

* R. Liquoris Calcis Oj. Capiet æger Zij.—Ziv. bis in die.

R. Liquor. Potassæ 3j. Calcis Žviiss. M. Capiat æger Cochleare magnum bis in die ex poculo jusculi bovini.

Vel

R. Magnes. Carbonat. Ziij. Pulv. Rhei Aij Aq. Fontan. Ziv. — Cinnam. Zj. Tinct. Lavend. C. Zss. M. ft. Mistura cujus sumat Cochl. ij. ter in die.

R. Cretæ Præparat. gr. xv. Spirit. Nuc Mosch. Zj. Aquæ Fontan Zjss. Syrup. Zingib. Zij. M.

ft. Haustus bis die sumendus. Vel

R. Magnes. Carbonat. Jij.
 Pulv. Rhei gr. v.
 — Nuc. Mosch. gr. iij. M.
 ft. Pulvis mane et vespere sumendus.

† R. Mistur. Creta Zjss. Spt. Nuc. Mosch Zij. Tinct. Opii M. xv. M. ft. Haustus niane vespereque capiendus.

Vel

 R. Cret. Præparat. gr. xij. Aq. Menth. Pip. 3ss.
 Font. 3j.
 Spirit. Pimentæ 3ij. Tinct. Opii M. xij. M.
 ft. Haustus ter die sumendus.

R. Sacchar. Alb. 3ss. Ol. Anisi M. xv. Aq. Fontan. 3iv. Spirit. Carui 3j. Lav. C. 3j. M.

ft. Mistura cujus sumat Cochl. ij. ter quaterve die.

‡ B. Aq. Anethi Žiij. Spirit. Cinnam. Žj. Tinct. Valerian. Ammon. Žij. —Opii 10. xx. Æther Sulphuric. Zss. M. Capiat Cochi. larga ij. bis terve in die vel dolore ventriculi urgente.
§ B. Pil. ex Aloe cum Myrrh. gr. xv. in Pilulas iij. pro dos. divid. *Vel*R. Aloes Spicatæ Extract. Pulv. Rhei ää Zj. —Cinnam. Comp. Dj. Sapon. Venet. Zss. Syrup. q. s. M. fiat Massa in Pilulus L. divenda, quarum sumat ij. pro dos. *Vel*B. Confact Sama Zij.

R. Confect. Sennæ 3ij. Pulv. Jalapæ 3ij. — Cinnam. Comp. Jj. Potassæ Supertart. 3j. Syrup. Zingib. q. s. M.

ft. Electuarium cujus capiat quantitatem juglandis hora somni. Vel

R. Ol. Ricin. Zvj. pro dos.

R. Tinct. Rhei. 3vj. pro dos. Vel

R. Pulv. Rhei Ji.
 Zingib. gr. v.
 Potassa Sulphat. Jj. M.
 ft. Pulvis pro re nata sumendus.

hurrying their action, or increasing the excretions made into their cavity.

An habitual attention to the removal of costiveness by instituting a regular custom of periodically soliciting an evacuation by voluntary and persevering efforts, will powerfully aid the beneficial effects of the other means we employ The morning is the proper time for the attempt, and the trial should be prosecuted during at least fifteen minutes, if the peristalic be not earlier excited to adequate motion. Perhaps a week may be unavailingly employed in this endeavour, but the proposed effect will probably be attained within a month : one month has indeed in numerous instances fully established an habitual call to intestinal evacuation, under circumstances that previously required the almost daily use of aperient medicines.

Where dyspepsia is combined with a diseased state of the liver, and the stools are of an unnatural clay colour or whitish appearance, indicating a want of due mixture of bile with them, we should employ mercury, especially the hydrargyri submurias. See Chronic Hepatitis.

For the removal of cardialgia and vomiting which attend on dyspepsia, the application of a blister over the stomach often proves serviceable. In such cases, blisters invigorate the exertions of the arterial and lymphatic vessels of the skin, produce an increase of insensible perspiration and of cutaneous absorption, and increase the action of the stomach, and consequently its power of digestion.

To accomplish the third intention of restoring the tone of the stomach, the loss of which is to be considered as the chief and immediate cause of dyspepsia, we are to employ such medicines as operate directly on this organ, and such remedies, and other means, as have a tendency to strengthen the system in general.

The medicines best calculated to restore the tone of the stomach are aromatics and astringents combined with bitters,* as likewise

R. Infus. Gentian. C. Zjss
Tinct. Card. C. ziij.
Myrrh. 3j. M.
ft. Haustus bis terve de die adhibendus.
Vel
B. Infus. Rad. Columb. 3x.
Tinct. Cascaril.
Cort. Aurant aa 3i. M.
ft. Haustus.
Vel
R. Quassiæ Zij.
Aq. Fervent. 3v.
Colat. adde
Tinct. Columb.
Card. C. āā Žss. M.
Carine and Carkl ill terrin dia
Capiat æger Cochl. iij. ter in die.
Adde pro re nata

Acid Sulph. Dilut. M xx.

R. Infus. Gentian. C. Zv. Tinct. Cinnam. C. Zj. M. ft. Mistura.

Vel

Vel

Rad. Gentian. Contus. 3iij.
 Calm. Aromat.
 Columbæ C.
 Cort. Aurant. Sic. C. ää 3ij.
 Vin Alb. Hispan. Oij. Infundantue per dies octo.
 Hujus Infus. capiat Cochl. iij. bis quotidie.

CLASS H.

the cinchona bark,* the mineral acids, and chalybeates.† The latter, in particular, are of eminent service in an impaired or capricious appetite, and weakness of the assimilating organs, irregular digestion, flatulent distention of the abdomen, anxiety about the præcordia, difficult respiration from sympathy with the stomach, and occasional vomiting of viscid mucus.

Beside the vegetable bitters that we have long been accustomed to, two others have very lately been recommended, and brought forward as deserving our notice. The one is the humulus lupulus or common hop, different preparations of which, such as the powder, extract, and tincture, are to be procured at the shops of many druggists; the other is the radix rhataniæ, or rhatany root. This last, we are told, by Dr. Reese,‡ who seems to have been the first to give it notoriety, has been found to invigorate the digestive organs, produce a relish for food and promote digestion. He further mentions, that it is more grateful to the palate than cinchona bark, and that he has found it to succeed better. This has not, however, been the case in the trials which I have made of it; neither has it answered the expectations of most others who have administered it. An aromatic tincture of it seems to be its best preparation.

‡ See his Treatise on the Radix Rhataniæ.

" R. Decoct. Cinchonæ 3jss. Tinct. Columb. 3 ij. ft. Haustus ter in die sumendus. Vel R. Pulv. Cinchonæ 3j. Aq. Cinnam. 3jss. Acid. Sulph. Dilut. M. 55. M. ft. Haustus. Vel R. Infus. Cinchona 3v. Tinct. Ejusd. C. - Card. C. aa 3vj. M. Sumat Cochl. iij. ter in die. Adde pro re nata Acid. Sulph. Dilut. M. xx. + B. Tinct. Ferri Muriat. 3ss. Guttæ x .- xx. ter die sumendæ in quovis vechiculo. Vel Aq. Chalybeatæ. Vel R. Vin. Ferri 3ij. Infus. Gentian. Ziss.

Tinct. Cascaril. 3i. M. ft. Haustus.

Vel B. Pulv. Myrrh. 3ss. Solve in Spirit. Cinnam. 3ij. et adde Ferri Sulphar. gr. iij—vj. Potassæ Carbon. gr. x. Aq. Pimentæ 3j. M. ft. Haustus ter die sumendus. R. Extract. Cinchonæ.
Gentian ää 3j.
Ferri Sulphat. 3ss.
Pulv. Myrrh. 3j.
Ol. Carui. M. x.
Syrup. Zingib. q. s. M.
fiant Pilulæ lx. quarum sumat iij. bis terve die cum Infus. Gent. Comp-3ij.

Vel

Vel

R. Pulv. Cinchonæ Zj. Myrrh. Zij. —— Cascaril Zj. Ferri Carbonat. Zij. Syrup. Cort. Aurant q. s. M.
ft. Electuarium, cujus sumat quantitatem juglandis ter in die cum Infus. Quassiæ Zij.

§ R. Rad. Rhatan. Contus. Zij. Cort. Aurant. Sic. C. Ziss. — Canel. Alb. C. Ziss. Spirit. Rectificat. Ten. Oij. Digere per dies decem et Cola.

INDIGESTION.

ORDER II.

In cardialgia, gastrodynia, pyrosis, and such other complaints of the stomach, the oxyd of bismuth is a remedy which has been employed with considerable advantage in a variety of instances.* The proper dose is from three to ten grains, with about twentyfive grains of gum tragacanth, repeated three times a day. It will be best, however, to begin with a dose of only three grains, increasing it gradually. The remedy is perfectly safe, as well as useful.

As a diminution of the due quantity of gastric juice is sometimes a cause of dyspepsia, it may not be improbable, that in such cases the symptom may be relieved by supplying the patient with the gastric liquor of those animals whose food is most similar to that of man. Dr. Scott, in a thesis published some years ago, makes mention, that an Italian physician, finding every thing else fail in a dyspeptic case, had recourse to the gastric liquor of brutes, which proved completely successful.

To strengthen the system, whereby the powers of the stomach will be made stronger, the patient should take daily exercise on horseback, which will be preferable to walking, as being less fatiguing; he should breathe a pure, dry, and temperate air, rise early every morning, go soon to bed at night, lead a temperate life, use light animal food for his diet, but avoid farinaceous vegetables, adapt his dress to the climate and changes of the weather, and bathe frequently in cold water.

The use of a tepid bath of about 96 or 98 degrees of heat for half an hour every other day for two or three months, has likewise in many instances proved of great service to dyspeptic persons. Indeed it would be best to begin with tepid bathing, and so reduce the temperature gradually. Tepid bathing communicates heat to the system, and it likewise stimulates it, and causes absorption more than exhalation.

The mind is to be amused at the same time that the body is employed; hence it is that mineral waters, and places of public resort, have always been found very efficacious in removing dyspeptic complaints. Mineral waters are indeed of themselves powerful remedies in cases of dyspepsia; but their efficacy is greatly increased by drinking them at the spring, where the patient's mind being constantly engaged by the company, and a great variety of amusements, he is sure to receive both hope and entertainment. The advantages of air, exercise, particularly on horseback, and agreeable prospects, admirably coincide, in most cases, with the general curative effect of the spring itself.

Buxton water is found of considerable service in removing many of the symptoms of defective digestion and derangement of the alimentary organs consequent to a life of high indulgence and intem-

* See Memoirs of the London Medical Society, vol. v.

- Medical Reports, by Dr. Bardsley.

NEUROSES OR NERVOUS DISEASES.

CLASS II.

perance. A judicious use of this simple remedy, Dr. Saunders* observes, will often relieve the distressing symptoms of heart-burn, flatulency, and sickness; and if persevered in, will increase the appetite, render the secretions more regular, and improve the general health and spirits that are so intimately connected with the functions of the digestive organs. A spontaneous diarrhœa is sometimes a consequence of its use at first; but it is more common, especially in habits where the action of the bowels is naturally sluggish, for costiveness to come on during a course of this water, which must be remedied by laxative medicines.

In dyspeptic affections, spasms of the stomach, or intestinal canal, and similar disorders, great benefit is derived from a use of Bath water; but it ought to be persisted in for a considerable length of time. Dyspepsia, foulness of the stomach, bilious vomiting, acidity, heart-burn, and spasmodic pains in any part of the alimentary canal, are complaints in which a use of Seltzer water affords likewise the greatest relief.

Pyrmont water is another remedy which may be advantageously used in all cases of debility, where the constitution requires an active tonic, and which at the same time does not excite a permanent heat. It increases the secretion of urine, and sometimes occasions a temporary eruption on the skin. It is of an agreeable, though strongly acidulated taste, and emits a large portion of gas, which affects those who drink it with a sensation somewhat resembling that produced by intoxication. The dose must vary according to circumstances, and the nature of the patient's complaint, but in generally the quantity to be taken ought not to exceed three pints per day.

If a person residing in a warm climate should labour under chronic weakness for any length of time, he will act prudently in removing to a colder one before the disease becomes inveterate, and lays the foundation of some dangerous complaint. If his circumstances or business will not admit of such a change, he ought then to remove to the coolest situation that can be procured, or, in preference to remaining on shore, he may sleep on board of some vessel, and as often as opportunities offer, he should make short voyages, as wonderful recoveries have been effected by sea air, in cases of this nature.

The diet in dyspepsia ought to be nutritive and generous, consisting chiefly of animal food on account of the disposition to acescency, and it should be taken every three or four hours, and never exceed a few ounces at any one time. Moreover, due care is to be taken to masticate it properly, in order that it may be reduced by comminution and salival commixture to a semi-fluid state. Instead of fermented bread, the patient should eat biscuit with his food. No diluent fluids should be taken at his meals, nor until some time

See his Treatise on Mineral Waters.

INDIGESTION.

after each repast, lest the solvent property of the mixed saliva should thereby be diminished; nor should the quantity of fluid taken at once ever exceed half a pint, nor be repeated oftener than at intervals of three hours. About half an hour before swallowing the portion of aliment proposed, brisk friction should be performed with a flesh-brush over the region of the stomach during some minutes, and a similar operation may follow the meal.

A moderate use of wine, such as Madeira or Sherry, ought to be allowed; but should these disagree with the patient and become acid on his stomach, weak brandy and water may be substituted for ordinary drink. Under no other circumstances should a use of ardent spirits be resorted to, as, by an indulgence in them, a habit imperceptibly steals on, before the person is aware of the consequences to which it leads. By too free a use of spirituous liquors, obstructions in the principal organs ensue; the nervous system becomes blunted and depraved to every feeling; the energies of the mind suffer; loss of memory takes place; a train of nervous disorders come on, and an attack of jaundice, dropsy, or consumption, at length terminates existence.

In this progress, even the passages to the stomach lose their feeling, become indurated and callous, and the organ itself, taking on the same state, has its digestion impaired, and becomes unfit to prepare nourishment for the body. Pure wine in a moderate quantity gently stimulates, increases the action of the heart and arteries, and augments the nervous energy over the whole body, communicates a serenity and ease of mind, a liveliness of imagination, and a powerful exertion of every faculty; but, on the other hand, if taken immoderately, these favourable appearances are changed; the powers of the nervous system are weakened, the mind is deranged, and in the end both motion and sensation are lost.

In that species of chronic debility which is brought on by drinking spirituous or fermented liquors to excess, there is not much reason to expect a return to healthful vigour, where the power of digestion is considerably destroyed; but in other cases, the person may probably recover his health by a prudent and gradual diminution of the quantity of spirits. In such a case, he should at first omit one-fourth of the quantity of spirit he has lately been accustomed to, and if in a fortnight his appetite increases, he should be advised to omit another fourth; but if he perceives that his digestion becomes more impaired from the want of the usual quantity of spirituous potation, he should then be advised to continue as he is, and rather bear the ills he has, than risk the encounter of greater. Animal food, with or without spice, is at the same time to be recommended, as likewise the cinchona bark with myrrh and steel between his meals. At night he may take half a grain or a grain of opium, with five or eight grains of rhubarb.

Nervous persons are apt to complain of atoms floating before the eyes, or what are termed muscæ volitantes; but for the treatment of these, I beg leave to refer to the succeeding disease.

HYPOCHONDRIASIS, OR HYPOCHONDRIAC AFFECTION.

THIS disease, known likewise by the name of low spirits or the vapours, is a certain state of the mind along with dyspepsia, wherein the greatest evils are apprehended upon the slightest grounds, and the worst consequences imagined from any unusual feeling even of the slightest kind; and in respect to such apprehensions and feelings, there is always the most obstinate belief and persuasion.

Hypochondriasis bears a strong resemblance to dyspepsia; but there is this difference between them, that the former prevails at an advanced period of life, and is more an affection of the mind than of the body; whereas the latter occurs principally from the age of puberty to that of 35, and depends chiefly on debility. Hypochondriasis may moreover be distinguished from dyspepsia by the languor, listlessness, want of resolution and activity, fear of death, and suspicious disposition being always present, and by the dyspeptic symptoms being often absent, or when present, they are in a much slighter degree.

Men of a melancholic temperament, whose minds are capable of great attention, and whose passions are not easily moved, are at an advanced period of life most liable to be attacked with this disease, and when it has once taken place, it goes on increasing as life advances, being usually most troublesome in the autumnal and winter seasons, which accounts for more acts of suicide being committed at these times of the year than at any other.

The English have been accused as the nation of all others which is addicted to suicide; and perhaps this proneness ought more reasonably to be attributed to an indulgence in unhappiness and domestication of misery from trivial circumstances, than to the influence of fogs, or the physical effects of coal fires, as have been assigned by foreigners.

Hypochondriasis seems to depend on a loss of energy in the brain or on a torpid state of the nervous system, induced by various remote causes, such as close and intense study, long and serious attention to abstruse subjects, the constant remembrance of some material loss or disappointment which has occurred, great anxiety of mind, leading an inactive, indolent, or sedentary life, immoderate venery, or a use of crude, flatulent, or unwholesome food, being guilty of great irregularity and intemperance ; as likewise by obstructions in the viscera, and by long-continued evacuations.

The hypochondriac affection is attended with inactivity, a want of resolution with respect to all undertakings, lowness and dejection of spirits, great despondency, and apprehension of evil upon the slightest grounds, and a dread of danger from any unusual feeling even of the slightest kind, together with flatulency in the

ORDER II. HYPOCHONDRIAC AFFECTION.

stomach and bowels, acid eructations, costiveness, a copious discharge of pale urine, spasmodic pains in the head and other parts of the body, giddiness, dimness of sight, and palpitations. In short, it is attended with such a long train of symptoms, that it would fill many pages to enumerate them all, as there is no function or part of the body that does not suffer in its turn by its tyranny: the miserable patient indulges wild imaginations, and fancies that he labours under almost every disease; and with respect to these feelings and apprehensions, he entertains the most obstinate belief, being highly displeased if any attempt is made to reason with him on the absurdity of his persuasions.

There are few examples of hypochondriacal people, who find themselves worse at night than in the morning; the generality of them, like most of those who are afflicted with any of the complaints styled nervous, are seemingly hurt by their sleep, little as it is; and the longer they happen to sleep, the worse they are: they awake out of it with confusion, and do not come immediately to themselves; and when they do, they can think only of melancholy subjects, and feel the worst horrors of their disorder. This state continues till dinner, with very little abatement; after dinner they feel themselves a little revived; and at night the tide of their spirits returns, which being desirous to enjoy, and dreading their certain ebb when they lie down, they go late and with reluctance to bed.

In hysteric women the operations of the animal powers seem to be the most disturbed and perverted; but in men the mind is most affected: involuntary exclamations, faintings and convulsions of all sorts, being most common in women, and silent despair in men. Hence, perhaps, suicide occurs more frequently with men than among women.

As to the prognostic, the disease, if recent, is rather to be regarded as troublesome than dangerous; but if long-continued, it is apt to produce scirrhi of the viscera, cachexy, dropsy, incurable melancholy, or madness.

On dissections of hypochondriacal persons, some of the abdominal viscera (particularly the liver and spleen,) are usually found considerably enlarged. In some few instances, effusion, and a turgescence of the vessels, have been observed in the brain.

The indications of cure in this disease seem to be,

1st, To excite the nervous energy which has been depressed, and that particularly, by attending to the state of the mind.

2dly, To remove or alleviate the symptoms which serve to continue and aggravate the disease.

3dly, To strengthen the alimentary canal, and promote the secretions.

To answer the first of these indications, the patient's attention is to be engaged and diverted to other objects than his own feelings; he is to be directed to vary the scene frequently by going from one

place to another; to associate as much as possible with agreeable cheerful company; to engage in such pursuits as will afford him moderate exercise in the open air, which gardening, riding on horseback and field sports, as hunting and shooting, are particularly calculated to do; and by all means to avoid absolute idleness; but in doing this, all application to former studies, especially professional ones, is to be forbid : entertaining books will, however, he serviceable, as assisting to divert the mind from itself. Gardening is a pursuit highly proper for hypochondriacs, as it will keep the mind alert, and the body in exercise. Such as live in the country should therefore engage in it. In cities or large towns where this healthy recreation cannot be enjoyed, no better substitute can be employed than that of fitting up an apartment as a work-shop. Working in a cool and free atmosphere would prove a deliverance from that chilliness, which for above half of our year so miserably persecutes the tender, and it might act equally as a charm on the ruffled spirits.

Compassion, and not raillery, is to be bestowed on the hypochondriac, as the firm persuasion which he entertains will not allow his feelings to be treated as imaginary, nor his apprehension of danger to be considered as groundless, however the physician may be of opinion, that it is the case in both respects. To gain his confidence, it will be necessary to attend to his complaints, as if they were all real; and to satisfy him, it will by all means be advisable to give him some kind of innocent medicine or placebo, changing it from time to time, whenever he expresses any disappointment of relief. The general health is at the same time to be put into the best state possible.

The complaints of hypochondriacs should be treated by the physician as of real existence; and from whatever cause they may arise, it is his province to employ his art to subdue it; not to ruffle an irritable mind by unseasonable levity, or expose a morbid sensibility to insult and reproach.

From the slow evacuation of the stomach in melancholic temperaments, acidity often prevails in a high degree with hypochondriacs; to obviate which, and answer the second indication of cure, it will be necessary for the patient to make use of absorbents, and alkalies, as advised under the head of Dyspepsia.

Vomiting, though sometimes employed, is by no means suited to this disease.

Costiveness, which is another frequent symptom in hypochondriasis, is to be obviated by instituting a regular custom of periodically soliciting an evacuation by voluntary and persevering efforts once or twice a day at certain hours; and until the desired intention can be established in this way, some gentle laxative may be taken occasionally, as mentioned under the head of Dyspepsia.

Harrowgate water may be used with a fair prospect of advantage in correcting the obstinate costive habit of body that accompanies hypochondriasis; and this habit, when removed by mineral waters, appears to be less liable to return, than when only the resinous and drastic cathartics are employed.

Flatulency is another constant attendant, and is to be prevented by making use of carminatives, essential oils, and spices, formulæ of which will likewise be found under the head of Dyspepsia.

Besides these affections, hypochondriacs are apt to be troubled with spasmodic pains in the head and stomach; to relieve which, it may be proper to employ such medicines as æther, musk, and opium, either given separately, or combined together.*

Asafœtida, castor, camphor, valerian, volatile salts, salt and oil of amber, are medicines which are likewise much employed in the cure of the disease: and therefore when the patient loses a confidence in the one, we can readily substitute another, hypochondriacs being seldom satisfied, unless they are liberally supplied with some drug or other. Various forms of these remedies will be found under the heads of Hysteria and Epilepsy.

Nervous people are apt to be troubled with what are termed muscæ volitantes (atoms floating before the eyes,) which, though harmless and slight, often excite alarm and apprehension on the part of such patients, and may be mistaken for amaurosis, or incipient cataract; but whenever the appearance of muscæ volitantes is unaccompanied with the sensation of a mist, which more or less obscures the appearance of objects, we may safely conclude that it is not a symptom of cataract; and whenever this appearance is not accompanied with a fixed state of the pupil, it may be safely inferred that it is not a symptom of gutta serena.[†]

The plan of cure for these muscæ volitantes is, to relieve the mind from intense application, and from objects of anxiety; to clear the bowels by a brisk purgative, and then to give volatile medicines. Local bleeding, or any other debilitating treatment, is commonly injurious.

In hypochondriasis, as well as in most other nervous diseases, it is too much the custom with many, to addict themselves to a frequent and immoderate use of opium in some form or other; but

+ See Medico Chirurgical Transactions of London, vol. v. Essay 18th.

- * R. Æther. Sulph. 3ss. Capiat. M. xx.—xxx. pro dos, Vel
 - R. Moschi gr. xv. Aq. Anethi Zjss. Æther. Sulphur. M. xx. M.
 ft. Haustus ter die sumendus. Vel
 - R. Infus. Gentian. C. Zjss. Tinct. Card. C. Zij. Æther. Sulphur. M. xxv. Tinct. Opii M. x. M. ft. Haustus.

Vel

R. Spt. Carui Zi. Aq. Fontan. Ziv. Æther. Sulph Zj. Tinct. Opii M. xl.

ft. Mistura cujus sumat Cochl. larg. ij. ter

quaterve die.

CLASS II.

this remedy should be carefully, shunned, unless on urgent occasions; for although it may afford some little relief for the present, it will nevertheless, by a constant use, greatly add to the disease. The immediate effect produced by opium upon such as addict themselves to its use is, that with an increase of the frequency of the pulse, the heat of the body is generally somewhat augmented, so as to produce very often flushings in the face; and from a depressed state, they become active and alert with an exhilaration of spirits; but after the operation of the remedy is over, depression of mind ensues, the body is cold and heavy, and in this dull and indolent condition it remains until the dose is repeated!

The peculiar power which the citric acid possesses of counteracting the noxious effects of opium is deserving of attention by those who accustom themselves to a regular use of this drug; and it has indeed been recommended by some physicians, that with every dose of opium a proportion of the juice of lemons, or oranges, in the quantity of two ounces to the grain of opium, should be taken; by this means the uneasiness which the medicine often occasions will be prevented, its depressing consequences avoided, and the tendency to constipation obviated. To a very free use of the vegetable acids is ascribed the slight effect which opium produces on the Turks, and not to the influence of coffee, as has been alleged by some. These people, as well as others of the eastern nations, are in the habit of drinking daily large quantities of sherbet, which is a liquor composed of the juice of lemons or oranges, mixed with water and sugar.

Many of those who labour under a lowness of spirits have recourse to wine, and, what is still worse, to spirituous liquors, in order to raise them. No words can be too strong to point out the danger of such a practice in its proper colours. The momentary relief which is obtained is much too dearly bought by the far greater languor which succeeds: and the necessity of increasing the quantity of these liquors in order to obtain the same effect, irrecoverably ruins the health, and this in the most miserable manner, as has been noticed under the head of Dyspepsia.

It is indeed difficult to determine whether the use of opium or of strong fermented liquors is most detrimental to the human constitution; unluckily the victims who addict themselves to either are ensnared by a habit which they find it impossible to relinquish, because the constitution, when habituated to a strong stimulus, becomes incapable of carrying on the functions of life without continual excitement, which of itself brings on debility and premature decay.

To answer the third indication of strengthening the alimentary canal, and promoting the secretions, a plaster of pix arida, or of ladanum, is to be applied to the abdomen, and chalybeates are to be employed, as advised under the head of Dyspepsia.

Mineral waters, particularly those of Bath and Tunbridge, have been used in hypochondriacal cases with infinite advantage to the patient, which perhaps may be attributed as much to the amusements and avocations accompanying the drinking of these waters at the spring, as to the tonic power they possess, from the small quantity of iron with which they are impregnated. Perhaps the elementary water, by favouring the excretions, may have a share in relieving the disease.

Bitters and astringents are generally supposed to be improper in hypochondriasis, because there is not a loss of tone, as in dyspepsia; but only a torpor, or want of activity. Chalybeates, however, may be adviseable.

As a general stimulant, cold bathing may sometimes seem useful to the hypochondriac, as well as to the dyspeptic; but this does not often happen, as tepid bathing proves in general much more useful, from the rigidity of the solids which prevails. A bath of about 96 or 98 degrees of heat used for half an hour once a day, or every other day, has in many instances proved of great service. Where a natural warm bath can be procured, a preference should be given to it.

Frictions of the whole body every morning and evening for ten minutes or longer, with coarse flannel cloths, will be likely to prove beneficial; and so will be also gentle exercise on horseback in the open air every day.

The diet in this disease should consist of what is light, generous, and nutritive, avoiding what is apt to prove either acescent or flatulent : and therefore animal food will be most proper. The stomach ought never to be over-loaded; neither should it be suffered. to remain perfectly empty. If a faintness is perceived at any time between meals, a bit of cake or biscuit may be taken with a glass of wine; which precaution will be the more necessary with those in high life, from the late hour at which dinner is usually served up. Port wine, Sherry, or good Madeira, properly dilated with water, may be used for ordinary drink, instead of malt liquors; but should these disagree with the stomach, water, with a small proportion of brandy, may be drank in their stead. Tea and coffee are improper articles of diet for hypochondriacs; but more particularly when taken very warm. For breakfast cocoa, chocolate, and infusions of aromatic herbs and roots, such as balm, sage, and ginger, may be substituted instead of these.

ORDER III.

SPASMI, OR SPASMODIC DISEASES.

IRREGULAR or preternatural motions of the muscles or muscular fibres are characteristic of this order of diseases.

HYSTERIA, OR THE HYSTERIC DISEASE.

THIS complaint appears under such various shapes, imitates so many other diseases, and is attended with such a variety of symptoms, which denote the animal and vital functions to be considerably disordered, that it is difficult to give a just character or definition of it; and it is only by taking an assemblage of all its appearances, that we can convey a proper idea of it to others.

The disease attacks in paroxysms or fits. These are sometimes preceded by dejection of spirits, anxiety of mind, effusion of tears difficulty of breathing, sickness at the stomach, and palpitations at the heart; but it more usually happens that a pain is felt on the left side, about the flexure of the colon, with a sense of distention advancing upwards, till it gets into the stomach; and removing from thence into the throat, it occasions by its pressure a sensation, as if a ball was lodged there, which by authors has been called globus hystericus. The disease having arrived at this height, the patient appears to be threatened with suffocation, becomes faint, and is affected with stupor and insensibility: while at the same time the trunk of the body is turned to and fro, the limbs are variously agitated, wild and irregular actions take place in the alternate fits of laughter, crying, and screaming; incoherent expressions are uttered, a temporary delirium prevails, and a frothy saliva is discharged from the mouth. The spasms at length abating, a quantity of wind is evacuated upwards, with frequent sighing and sobbing, and the collection of what has taken place during the fit; feeling, however, a severe pain in her head, and a soreness over her whole body.

In some cases there is little or no convulsive movement, and the person lies seemingly in a state of profound sleep, without either sense or motion.

Hiccup is a symptom which likewise attends in some instances on the hysteric disease ; and now and then it happens that a fit of hysteria consits of this alone. In some cases of this nature it has been known to continue for two or three days, during which it frequently seems as if it would suffocate the patient, and proceeds gradually weakening her, till it either goes off, or else occasions death by suffocation; but this last is extremely rare. Besides hiccup, other slight spasmodic affections sometimes wholly form a fit of hysteria, which perhaps continue for a day or two, and then either go off of themselves, or are removed by the aid of medicine.

In some cases the patient is attacked with violent pains in the back, which extend from the spine to the sternum, and at length become fixed upon the region of the stomach, being evidently of a spasmodic nature, and often prevailing in so high a degree, as to cause clammy sweats, a pale cadaverous look, coldness of the extremities, and a pulse hardly perceptible. Hysteric affections occur more frequently in the single state of life than in the married, and most usually between the age of puberty and that of thirty-five years, and they make their attack oftener about the period of menstruation, than at any other.

They are readily excited in those who are subject to them, by passions of the mind, and by every considerable emotion, especially when brought on by surprise: hence sudden joy, grief, fear, &c. are very apt to occasion them. They have also been known to arise from imitation and sympathy.

Women of a delicate habit, and whose nervous system is extremely sensible, are those who are most subject to hysteric affections; and the habit which predisposes to their attack, is acquired by inactivity, and a sedentary life, grief, anxiety of mind, late hours, dissipation, a suppression or obstruction of the menstrual flux, excessive evacuations, and a constant use of a low diet, or of crude unwholesome food. The disease is sometimes met with, in the more delicate of the male sex.

Hysteria differs from hypochondriasis in the following particulars, and by paying attention to them may always readily be distinguished from it. Hysteria attacks the sanguine and plethoric; comes on soon after the age of puberty; makes its onset suddenly and violently, so as to deprive the patient of all sense and voluntary motion; is accompanied with the sensation of a ball rising upwards in the throat, so as to threaten suffocation; is attended usually with much spasmodic affection; is more apt to terminate in epilepsy than in any other disease; and, on dissection, its morbid appearances are confined principally to the uterus and ovaria.

The reverse happens in hypochondriasis. It attacks the melancholic; seldom occurs till after the age of thirty-five; comes on gradually; is a tedions disease, and difficult to cure; exerts its pernicious effects on the membranous canal of the intestines, as well by spasms as wind, is more apt to terminate in melancholy or a low fever than in any other disease; and on dissection exhibits its morbid effects principally on the liver, spleen and pancreas, which are often found in a hard, scirrhous, or other diseased state.

Another very material difference might be pointed out between these two diseases, which is, that hysteria is much relieved by advancing in age, whereas hypochondriasis usually becomes aggravated.

The two diseases have been often confounded together; but from considering the foregoing circumstances, it appears that a proper line of distinction should be drawn between them.

The hysteric passion likewise differs from a syncope, as in this there is an entire cessation of the pulse, a contracted face, and a ghastly countenance; whereas in the uterine disorder there is often something of a colour, and the face is more expanded; there is likewise a pulse, though languid; and this state may continue two or three days, which never happens in a syncope.

It also differs from apoplexy, in which the abolition of sense and

CLASS II.

voluntary motion is attended with a sort of snoring, great difficulty of breathing, and a quick pulse; which do not take place in hysteric cases.

It differs from epilepsy, in that this is supposed to arise in consequence of a distention of the vessels of the brain; whereas in hysteria, the spasmodic and convulsive motions arise from a turgescence of blood in the uterus, or in other parts of the genital system. Hysteria may by distinguished from epilepsy by the globus hystericus, by the great flow of limpid urine, by the sudden transitions from laughing to crying, and by the fear of death preceding and succeeding to the paroxysm.

However dreadful and alarming an hysteric fit may appear, still it is seldom accompanied with danger, and the disease never terminates fatally, unless it changes into epilepsy, or mania, or the patient is in a very weak reduced state.

In the cure of hysteria two indications are to be attended to.

The first is to allay the spasmodic symptoms which constitute the fit; and

The second, to lessen the excitability of the nervous system, and strengthen the whole frame during the intermissions of the paroxysms.

The first of these indications is to be answered by bleeding, if the patient is young and plethoric, the pulse full, and the attack quite of a recent nature; but in weak and delicate constitutions, or where the disease has been of long standing, we should never have recourse to this operation.

During the fit it will be the safest practice to rouse the patient by applying burnt feathers, assafeetida or volatile salts or spirits, to the nose; by rubbing the temples with æther, and by putting the feet into warm water. Dashing cold water over the extremities and face is sometimes attended with a good effect.

In case of costiveness, a laxative clyster, with an addition of assafætida or castor, may be thrown up into the intestines. Where the fit continues for any length of time, I have seen very speedy and effectual relief afforded by administering clysters composed of turpentine.* We may at the same time apply a small blister to the inside of each leg. During the fit, due care is to be taken that the patient sustains no injury from the violence of her struggles.

As soon as she is perceived to be capable of swallowing, some antispasmodic, as assafætida, castor, ammoniated tincture of valerian, æther, &c. should be given to her frequently. Such medicines may either be administered separately, or be combined together, as in

> * R. Ol. Terebinth. 3iij. Mucilag. Gum. Acac. 3ss. Misceantur bene simul in Mortario et adde Decoct. Avenæ 3xi. ft. Enema.

HYSTERIC DISEASE.

ORDER III.

the formulæ below.* In those cases where the spasms are very violent, and the fit of long duration, opium may be employed in addition to other antispasmodics. In common cases it will, however, be best to avoid its use, as it seldom fails to leave the patient remarkably low, particularly if long continued.

In cardialgic paroxysms of the hysteric kind, the liquor potassæ subcarbonatis in doses of twenty drops, frequently repeated, has been found an excellent palliative remedy, and may therefore be prescribed.

The second indication is to be answered by giving medicines during the intermissions of the paroxysms to strengthen the system, such as the cinchona bark, and other bitters, with the sulphuric acid, and chalybeates: proper formulæ of which have been instruct under the head of Dyspepsia, but if more agreeable to the practitioner, those mentioned below† may be substituted.

Mineral waters are found to be very efficacious in hysteric affections, and their powers may greatly be increased by proper exercise, particularly riding on horseback, together with early rising, a generous nutritive diet, cool dry air, and cold bathing.

In addition to these, the mind is to be kept constantly easy and cheerful, and, if possible, to be always engaged in some agreeable and interesting pursuit; for which reason, watering places are well adapted for those who are subject to hysteric affections, and particularly where they have taken their origin from grief, anxious thoughts, or other distresses of the mind.

If the stomach is affected at any time with phlegm, so as to excite nausea, a gentle emetic may be taken to remove it; or if there is a tendency to costiveness it may be obviated by some gentle laxative, as advised under the head of Dyspepsia.

B. Gum. Assafætid. Zj. Solve in	R. Spirit. Ammon. Feetid. 358.
Aq. Puleg. Zvj. et adde	M. xxxxx. pro dos.
Tinct. Castor. Ziij.	Vel
Valerian. Ammon. 38.	R. Æther. Sulphuric. 3ss.
Æther. Sulphuric. 3j. M.	Capiat M. xx xxx. in quovis vehi
ft. Mistura cujus sumat ægra Cochl. ij.	and the set of the set
tertia hora.	+ B. Ferri Carbonat. gr. vj.
Vel	Extract. Cinchonæ Aj. M.
R. Tinct. Valerian. Ammon. 3j.	ft. Bolus bis in die sumendus cum
Lavend. C. Zij.	Infus. Quassiæ Zij.
Spirit. Ammon. Aromat. 3j.	Titus. Quassia 31.
Aquæ Puræ Zvj. M.	R. Extract. Cinchonæ.
ft. Mistura. Capiat. Cochl. j. pro dos.	
Vel	Pulv, Myrrh. ää 3jss.
R. Aq. Cinnam. Zjss.	Ferri Sulphat. 3ss.
Tinct. Castor. Zij.	Ol. Cinnam. M. v.
	Syrup. Zingib. q. s. M.
Spirit. Ammon. Fætid. M. xx.	fiant Pilulæ lx. quarum capiat
Æther. Sulphuric. M. xv. M.	iij. vel iv. ter in die; superbib
ft. Haustus 4ta quaq. hora sumendus.	Infas. Gentian. C. Zij.
Vel	

culo.

ægra endo

CLASS IJ.

When hysteric affections arise from a suppression or obstruction of the menses, these evacuations must again be promoted by adopting the means recommended under those particular heads.

Hysterical women are often afflicted with slight spasmodic affections in various parts of the body, and particularly with cramps, which are most apt to seize them in bed, and when asleep. In mild cases of this nature, immersing the feet and legs in warm water will often be sufficient to remove them; but where the spasms are violent, and of some duration, we must attempt the cure by opiates, musk, æther, camphor, &c. internally, and by the warm bath, and frictions with anodyne liniments externally. See Tetanus.

In those cases where the stomach becomes affected with cramp, we must have recourse to considerable doses of æther combined with opium.* Its external region may likewise be anointed with a liniment of the same nature.† If the feet are cold, bottles filled with warm water should be applied to them. Throwing up an emollient clyster into the intestines may also be proper, particularly where costiveness accompanies the spasmodic affection of the stomach.

To lessen the irritability or excitability of the system, and produce permanent effects, some physicians have recommended a use of antispasmodics along with tonics. The undermentioned fornulæt may be advised on the occasion, the patient washing them down with a little valerian tea.

From the great disposition of the stomach to accescency in this disease, as well as in hypochondriasis, a diet of animal food will be most proper. Wine diluted with a sufficient quantity of water should be preferred to all other liquors for common drink.

EPILEPSIA OR EPILEPSY.

This disease consists in a sudden deprivation of the senses, accompanied with a violent convulsive motion of the whole body. It attacks by fits, and after a certain duration goes off, leaving the

 R. Aq. Cinnam. Zj. Æther. Sulphuric. Zj. Tinct. Opii M. xx. ——Castor. Zss. Spirit Carui Zss. M. ft. Haustus ter quaterve die capiendus.

† R. Spirit. Camphoræ žij. Tinct. Opii žss. Æther. Sulphuric. Ziij. M. ft. Linimentum.

- ‡ Bo. Moschi gr. vj. Camphoræ gr. iij. Extract. Cinchon. Jss. M. Balva bis terme dis adversed.
- ft. Bolus bis terve die sumendus. Vel R. Pulv. Myrrh.

------ Castor. āā Ferri Sulphat. Jj. Extract. Flor. Anthemidis 355-Ol. Succin. M. v.

Syrup. Simpl q. s. M. fiant Pilul. xxxvj. quarum capiat ægra iv. mane et hora decubitus cum Cochl. ij. magnis Infusi Columbæ.

person most commonly in his usual state; but sometimes a considerable degree of stupor and weakness remains behind, particularly where the disease has frequent recurrences. It is oftener met with among children than grown persons, and boys seem more subject to its attacks than girls. Its returns are periodical, and its paroxysms commence more frequently in the night than in the day, being somewhat connected with sleep. It is a disease sometimes counterfeited, in order to extort charity or excite commisseration.

Epilepsy is properly distinguished into sympathic and idiopathic, being considered as sympathic, when produced by an affection in some other part of the body, such as acidities in the stomach, worms, teething, &c.; and idiopathic, when it is a primary disease, neither dependent on, nor proceeding from any other.

The causes which give rise to epilepsy, are blows, wounds, fractures, and other injuries done to the head by external violence, together with plethora of the vessels of the head, lodgments of water in the brain, tumours, concretions, polypi, and a deformity in the shape of the bones in any part of the skull. Violent affections of the nervous system, sudden frights, fits of passion, great emotions of the mind, frequent intoxications, acute pains in any part, worms in the stomach or intestines, teething, the suppression of some longaccustomed evacution, too great emptiness or repletion, and poisons received into the body, are causes which likewise produce epilepsy. Sometimes it is hereditary, and at others it depends on a predisposition arising from a mobility of the sensorium, which is occasioned either by plethora or a state of debility.

An attack of epilepsy is now and then preceded by a heavy pain in the head, dimness of sight, noise in the ears, palpitations, flatulency in the stomach and intestines, weariness, and a small degree of stupor, and in a few cases there prevails a sense of something like a cold vapour or aura rising up to the head; but it more generally happens, that the patient falls down suddenly without much previous notice; his eyes are distorted or inverted, so as that only the whites of them can be seen; his fingers are closely clenched; his limbs and the trunk of his body, particularly on one side, are much agitated; he foams at the mouth, and thrusts out the tongue, which often suffers great injury from the muscles of the lower jaw being also affected; he loses all sense of feeling, and not unfrequently voids both urine and fæces involuntarily.

After a continuance of the convulsions for some time, they abate gradually, and the patient continues for a short period in a state of insensibility, but, on coming to himself, he feels very languid and exhausted, and retains not the smallest recollection of what has passed during the fit.

When the disease proceeds either from tumours, polypi, concretions or a deformity in the bones of the skull, the case is hopeless. When it arises from an hereditary disposition, or comes on after the age of puberty, or where the fits recur frequently, and have become habitual, or are of long duration, it will be very difficulty to effect a cure; but when it attacks at an early age, and is occasioned by worms, or any accidental cause, it may, in general, be removed. In some cases, it has been entirely carried off by the recurrence of a fever, or by the appearance of the menses, or of a cutaneous eruption. It has been known to terminate in apoplexy, and, in some instances, to produce mental derangement, or a loss of the powers of the mind, and so to end in idiotism.

Epilepsy has been perceived to disappear suddenly about the age of puberty where it has attacked children of five or six years old, and where no treatment has had any effect. The number of fits are always increased by parturition, and by every other thing which has a tendency to debilitate the system.

The appearances usually to be observed on dissection, are serous and sanguineous effusion, a turgid tense state of the vessels of the brain without any effusion, a dilatation of some particular part of the brain, excrescences, polypi, and hydatids adhering to it, and obstructing its function, and likewise ulcerations. In many instances, the pituitary gland is found in a diseased state, even when every other part of the brain has appeared natural.

In epilepsy, the intentions of cure should vary according to the cause which occasions the disease.

When it is sympathic, and arises from worms, medicines possessed of the power of destroying or dislodging these vermin, ought to be employed. As an anthelmintic, the oil of turpentine, in doses of from half an ounce to one ounce, has been found a very useful medicine in some cases of epileptic fits. When they proceed from teething, that part of the gum which appears to be inflamed, should be deeply scarified, the body should be kept open by laxative medicines or emollient clysters, and the feet be bathed in warm water. When cases occur without any symptom of direct pressure on the brain, and there is occasional sickness, attended with flatulency, disturbed sleep, and other marks of disordered digestion, either preceding or following epileptic paroxysms, it will be right, especially in the former case, to evacuate the contents of the stomach by an emetic, consisting of a solution of the sulphate of zinc in an aqueous infusion of ipecacuanha, and to repeat it in six, eight, or ten days, according to circumstances.* The dose must vary according to the age of the patient, and the different degrees of irritability of the stomach, as no general rule can apply to every case.

Afterwards, if the stomach should exhibit marks of weakness, light bitter infusions may be given, assisted by some active stimulant, as ammonia or oleum cajeputi.

When there is a great prevalence of acid, from the imperfect digestion of vegetable food, soda, liquor potassæ, or liquor potassæ subcarbonatis, may be combined with the bitter.

If the bowels are confined at the same time, magnesia may be

³³⁴

^{*} See Dr. J. Clarke on the Diseases of Children.

TPILEPSY.

employed advantageously. On the contrary, if too much relaxed, which is seldom the case, cretaceous preparations may be resorted to.

If epilepsy appears to proceed from any suppressed discharge, in particular the hæmorrhois, leeches should be applied to the hæmorrhoidal vessels, together with fomentations, and we should at the same time administer aloetic cathartics.

Where it attacks children of a costive habit, and seems to take its rise merely from a foulness of the bowels, active purgatives should be employed. A combination of the submurate of mercury and jalap will be very proper.

If it arises from any stimulus, which, by exciting pain, occasions the complaint, this ought to be removed as quickly as possible. If it is a case of sympathic epilepsy, and is accompanied with the aura epileptica, we should then endeavour to destroy the part either by cutting it out, or by applying caustic to it; and when these means cannot be adopted, we ought then endeavour to correct the morbid affection of it either by blisters, or by inserting an issue in the part.

Should the disease seem to proceed from the partial division of a nerve, and it can be got at readily, we ought to cut through it in the same manner as in tetanus. Cutting off the communication with the brain has likewise been attempted, by the application of ligatures upon the limb, above the part from which the aura arises.

A case which was successfully treated in this way, is recorded by Mr. Adolphus T. Leoffler, Professer at Altona, in his Observations on Medicine and Surgery. An epileptic patient felt, on every attack, a sense of coldness at the sole of the foot, and which gradually ascended till it reached the head. It occurred to the Professor to make a strong ligature above the knee of the affected limb, before the cold sensation had proceeded so high. The method succeeded; and as often as he took this precaution sufficiently early, he prevented the attack from taking place.

In the idiopathic epilepsy, the cure consists in avoiding the occasional causes, and in removing or correcting those which predispose to it.

The occasional causes which are to be avoided, are over distention, turgescence, intoxication, fits of passion, and all other emotions of the mind; and as the disease is confirmed by repetition and habit, so the avoiding frequent recurrences of it, is of the utmost importance.

It is a fact well supported, that, in some instances, the disease has been found to continue from custom alone, after the original cause had long ceased to act. In such cases, our endeavours should be exerted to make nature discontinue this custom, if possible. When an attack can be foreseen, no medicine, perhaps, under such circumstances, will be more likely to prevent an epileptic fit, than an emetic given about an hour before its approach. Removing to another country, and changing former habits and the manner of living, may likewise be serviceable in such cases.

If the predisposition to the disease has arisen from a plethoric state of the system, or from a turgescence in the vessels of the head, this is to be obviated by bleeding, both generally and topically, but more particularly the latter : by an abstemious diet and proper exercise, and by issues between the scapulæ, or a seton in the neck. These last may not only be supposed to be good remedies for obviating the plethoric state of the system, but may likewise be the means of determining occasional turgescences to such places, and therefore of diverting them, in some measure, from their action upon the brain. In those cases where, from frequent paroxysms, a morbid condition of the encephalon has prevailed, the insertion of seton in the neck has been attended with a very happy effect.

Epilepsy is one of the diseases in which the digitalis has been found serviceable, but most so in those cases where a plethoric state or turgescence in the vessels of the head prevails. To produce, however, a permanent effect, the constitution must be kept under its influence for some weeks, by giving from half a grain to one grain of the powder, or from fifteen to thirty drops of the tincture, three or four times a day. Under the head of Mania, I have mentioned a severe case of epilepsy in a middle-aged married woman, accompanied with mental derangement, wherein, by administering the digitalis in the manner just noticed, and carefully guarding against the exciting cause (frequent intoxication,) a complete cure was effected.

When the predisposition is owing to a state of debility, which is most usually the case, we are to obviate and prevent its effects by recommending the patient to breathe a cool air, to make use of a generous nutritive diet, to take daily exercise adapted to his strength, particularly on horseback, and to go frequently into a cold bath; and besides adopting these steps, he may enter on a regular course of antispasmodic, astringent, and tonic medicines.

The antispasmodics in most general use are, valerian, castor, musk, æther, oil of amber, oleum animale, oleum cajeputæ, arnica montana, belladonna, hyoscyamus, digitalis, and opium, all of which may be given, as advised under the heads of Hysteria, Hypochondriasis, and Palsy, or as precribed below.* A combination of

- § R. Aq. Anethi Zjss. Tinct. Valer. Ammon. 3ss. Castor. 3j.
 - Æther. Sulphuric. M. xx. M. ft. Haustus bis terve die sumendus, Vel
 - B. Infus. Cort. Cascaril. Ziss. Tinct Valerian. Ammon. M. xxx. —lx.

---- Columb. 3ij. M

ft. Haustus,

- Vel R. Moschi. Castorei ãă gr. x. Opii gr. ss.—j. Confect. Rosæ. q. s. M. ft. Bolus 6ta quaq. hora capiendus. Vel R. Ol. Succin. Rectific, 3ss.
- M. x.-xxv. supra sacchar. instillat pro dos. Vol

opium and valerian, or of opium and musk, will be likely to prove valuable remedies. In particular, they should be given a short time before the expected return of the paroxysm, and be repeated at proper intervals, increasing the dose in a gradual manner, in proportion to the violence or frequent recurrence of the fits.

Where the disease depends upon a plethoric state, it would be highly improper to give opium, but where no plethora exists, and it seems to depend upon irritation, or upon increased excitement, opium will prove a safe and powerful remedy. When given in a large dose, such as two grains in substance, or sixty or seventy drops in tincture, on the approach of a fit, it has been known to prevent it altogether; but should it even fail in this, it will infallibly be found to lessen its violence.

If the stomach rejects the internal use of opium, its external application may possibly be resorted to with much advantage, and it may likewise be employed in this way during the convulsions. The whole spine of the back may be moistened with tinctura opii, or a liniment consisting of six grains of pure opium, well triturated with a little prepared lard, may be rubbed in.

The astringent medicine most celebrated formerly in the cure of epilepsy, was the misletoe, or viscus quercinus. It was given in doses of from half a drachm to a drachm of the powder, or about an ounce of the infusion repeated twice a day. It was indeed looked upon by many, more as an object of superstition than of real utility, and for many years past, has experienced almost total neglect.

A modern writer on epilepsy* speaks, however, highly in its favour, and has recited several cases which were radically cured by it.

As a tonic, the cinchona bark has been much employed in the cure of this disease. Its use seems, however, best adapted to those epilepsies which recur at certain periods, and which are without plethora; in which cases, if it is given in a considerable quantity some little time before the expected recurrence, it will be very likely to prove serviceable. When taken for a constancy, it may be combined with valerian, &c. as below.[†]

Metallic tonics having been found more powerful than the vege-

* See Dr. Henry Frazier's Treatise on this Disease.

43

R. Ol. Animal. 3ss. Capiat. M. xx.-xxx. pro dos.

R. Æther. Sulphuric. 3ss. M. xx.-xxx. in Aquæ cyatho pro dos.

Vel

R. Tinct. Valerian. Ammon. 3j. Capiat. M. xx. - xl. pro dos. † R. Cort. Cinchon. Pulv. Zi. Pulv. Valerian. Zss. Ferri Carbonat. Zij. Syr. Cort. Aurant. q. s. M.

- ft. Electuarium cujus sumat Cochl. minimum 4ta quaque hora. Vel
- R. Decoct. Cinchon. 3x. Tinct. Ejusdem. C. 3ij. Valerian. Ammon. 3ss. M. Pro Haustu ter in die sumendo.

table ones, have therefore been more generally employed. The preparations of iron most used are, the ferri sulphas, the ferrum ammoniatum,* and the ferri carbonas. Those of copper are the cuprum ammoniatum of the Edinburgh Dispensatory, and the cupri sulphas, which† may be given in small doses at first, repeated twice a day, increasing them gradually to as much as the stomach will bear. The pulvis stanni, and other preparations of tin, have likewise been used in the cure of epilepsy; but their effects seem doubtful.

The oxyd of zinc has been much extolled for its virtues in this disease. The dose is from one grain to three, four, or five. It will always be the best way to begin with a single grain, repeated three or four times a day, and so to increase the dose gradually according to the effect it produces on the stomach.

The sulphate of zinc is another metallic tonic much recommended in this disease. We may give half a grain of it thrice a day.

Arsenic has likewise been employed in the cure of epilepsy with some success. It will be best administered in the form of solution, as recommended under the head of Intermittent Fever.

Some instances of the cure of epilepsy having occurred from an accidental use of mercury, this also has been proposed as a remedy.

The nitrate of silver has been found to be a valuable medicine in the cure of epilepsy, even where the disease has been of many years' standing. Two cases of this nature are recorded in the Medical and Physical Journal. It will be best to begin with a

|| See vol. i. p. 184, and vol. ii. p. 70.

- * R. Ferri Ammoniat. gr. x.--Jj. Confect. Rosæ q. s. M.
 - ft. Bolus ter in die sumendus. Vel
 - R. Tinct. Ferri Ammoniat. Zj. Capiat M. xx. bis terve die in Aquæ frigid. cyatho.
- + R. Cupri Ammoniat. gr. ij. Confect. Aurant. gr. x. M. ft. Bolus.

Vel

B. Cupri Sulphat. gr. iij. Confect. Rosæ 3j. Pilul. Saponis cum Opio Di Miscontur hene i

Opio Di. Misceantur bene in Massam et in Pilulas xxiv. divid. quarum capiat æger unam vel duas ter in die.

Vel

 R. Zinc, Oxydi gr. iij. Confect. Rosæ q. s. M.
 ft. Bolus bis in die scmendus cum hausta Decocti Cinchonæ.

Vel

- R. Zinc. Oxydi gr. xxiv. Extract. Gentian. 3ss. M.
 ft. Massa in Pilulas xij. dividenda, quarum j. sumat mane et vespere.
- § R. Argent. Nitratis gr. iij. Solve terendo in Aquæ Distillatæ M. aliquot, et adde Micæ Panis q. s.
- ft. Massa in Pilulas viginti distribuenda. Capiat unam vel duas bis in die.

quarter of a grain thrice a day, which dose will be sufficient for an adult.

In some of the worst cases of epilepsy, in which the fits were long and violent, as well as frequent throughout the course of the day, and where the disease had been of some standing, electricity has been found to render them weaker, and to reduce their number very materially in a short space of time. When other means fail to procure the desired effect, we ought therefore to have recourse to this remedy, or galvanism.

The Oleum Terebinthinæ has lately been used in some cases of epilepsy with success,* as well as in some other spasmodic diseases; the dose should be considerable, to produce any effect.

The diet in epilepsy should consist of such things as are light, nutritive, and easy of digestion, taking care to avoid whatever is apt to prove flatulent. During the intervals, the patient is to keep himself as cheerful and tranquil as possible, carefully guarding against all violent passions or other emotions, and he should take care never to put himself in a hazardous situation, lest a fit should. happen to attack him at that period.

When it is present, due care must be taken to prevent him from bruising himself in his struggles; and especially that he does not get his tongue between his teeth. Rubbing the nose, temples, and pit of the stomach with æther, may possibly help to abbreviate the fit by its action on the olfactory organ.

A smaller degree of epilepsy is where the sensibility and irritability remain, but there are spasmodic contractions of the muscles; hence we see many persons affected with twitchings of the face. There are also certain spasmodic pains that come on by paroxysms, which seem likewise of the epileptic kind.

When any of these arise as sympathic affections, they are only to be cured by removing the primary disorder upon which they depend; but where they take place independent of any other disease, they are to be treated in the manner just recommended to be pursued in the cure of epilepsy.

CHOREA SANCTI VITI, OR DANCE OF ST. VITUS.

This disease is marked by convulsive actions, most generally confined to one side, and affecting principally the arm and leg. When any motion is attempted to be made, various fibres of other muscles act which ought not, and thus a contrary effect is produced from what the patient intended. It is chiefly incident to young persons of both sexes, but particularly those of a weak constitution, or whose health and vigour have been impaired by confinement, or by the use of scanty and improper nourishment, and makes its attacks between the age of ten and fifteen, occurring but seldom after that of puberty.

* See Edinburgh Medical and Surgical Journal, No. 35.

CLA88 11,

By some physicians it has been considered rather as a paralytic affection than as a convulsive disorder, and has been thought to arise from a relaxation of the muscles, which being unable to perform their functions in moving the limbs, shake them irregularly by jerks.

Chorea Sancti Viti is occasioned by various irritations, as teething, worms, acrid matter in the bowels, offensive smells, poisons, &c. It arises likewise in consequence of violent affections of the mind, as horror, fright and anger. In many cases it is produced by general weakness and irritability of the nervous system, and in a few it takes place from sympathy at seeing the disease in others.

The fits are sometimes preceded by a coldness of the feet and limbs, or a kind of tingling sensation, that ascends like cold air up the spine, and there is a flatulent pain in the left hypochondrium, with obstinate costiveness. At other times the accession begins with yawning, stretching, anxiety about the heart, palpitations, nausea, difficulty of swallowing, noise in the ears, giddiness, and pains in the head and teeth, and then come on the convulsive motions.

These discover themselves at first by a kind of lameness or instability of one of the legs, which the person draws after him in an odd and ridiculous manner as if it was paralytic, nor can he hold the arm of the same side still for a moment; for if he lays it on his breast, or any other part of his body, it is forced quickly from thence by an involuntary convulsive motion. If he is desirous of drinking, he uses many singular gesticulations before he can carry the cup to his head, and it is forced in various directions, till at length he gets it to his mouth, when he pours the liquor down his throat with great haste, as if he meant to afford amusement to the by-standers. Sometimes various attempts at running and leaping take place, and at others the head and trunk of the body are affected with convulsive motions. The eye loses its lustre and intelligence, and the countenance is pale and expressive of vacancy: deglutition is occasionally performed with difficulty, and articulation is often impeded, and sometimes completely suspended. In the advanced periods of the disease, flaccidity and wasting of the muscular flesh take place, the consequence of constant irritation, of abated appetite, and impaired digestion.

In many instances the mind is afflicted with some degree of fatuity, and often shows the same causeless emotions, such as weeep ing and laughing, which occur in hysteria.

When this disease arises in children, it usually ceases again before the age of puberty, and in adults is often carried off by a change from the former mode of life. Unless it passes into some other disease, such as epilepsy, or its attacks are very violent, it is not attended with danger.

Where chorea arises in those of a weak irritable habit, and is wholly unconnected with any species of irritation, either of teething, worms, or acrid matter in the first passages, we should not

340

employ evacuants, but have recourse to strengthening remedies with the view of increasing the tone of the muscular system.

Cinchona bark in large doses, with the assistance of cold bathing, has often affected a cure : but the metallic tonics which have been advised under the head of Epilepsy, will be more likely to prove efficacious than those of the vegetable class. To tonics we may join antispasmodics, such as opium, musk, and camphor, as prescribed under the same head. Hyoscyamus and belladonna are medicines sometimes employed in chorea.

During a use of these medicines, if costiveness prevails, it should be removed by some gentle laxative.

Should the disease resist these means, it probably may be carried off by strong electrical shocks directed through the whole body. Terror suddenly excited has been known to effect a cure.

The application of a perpetual blister to the os sacrum has in addition to electricity been found a valuable remedy. Dry cupping has in some instances been thought to have proved useful. In some cases of chorea where from the frequency of the paroxysms, a morbid condition of the brain has arisen, the insertion of a seton in the neck, and kept open for a considerable time, has been attended with a happy effect.

Chorea has pretty generally been considered by systematic writers as a disease of debility, and this opinion has been almost universally adopted by practical physicians, inducing them to employ tonics, stimulants, and antispasmodics for its cure; but in many cases this has proved very difficult; and when not removed by the change which the system undergoes at the age of puberty, the disease has continued to harass the wretched sufferer ever afterwards. This fact being well established, we should undoubtedly regard the symptoms of chorea as sometimes depending on local irritation and not on debility, and in such cases they are to be obviated by removing the causes of irritation, by scarifying the gums, by expelling worms, or by a use of brisk purgatives. From some cases reported in the first number of the Edinburgh Medical and Surgical Journal, and which were received into the Royal Infirmary of that city, it appears that very complete cures were effected by the frequent exhibition of drastic purges consisting of mercury and jalap. Irritation in the first passages no doubt had occasioned the chorea in these instances.

A modern writer tells us,* that having met with many cases of chorea which he treated in the usual way, but without success, he was induced to desert the practice, and to consider the disease in a different light from that in which it had been commonly viewed. He conceived that the debility and spasmodic motions hitherto so much considered, might not be the leading symptoms of the disease, but might depend upon previous and increasing derangement of

. See Observations on the Iltility of Purgative Medicines, by Dr. Hamilton.

CLASS II.

health, as indicated by irregular appetite and constipation of the bowels. Under this impression, he resolved to alter the mode of treating the disease, and began trying the effects of purgative medicines, given regularly in moderate doses.

The success of the new practice established, he mentions the justness of his opinion, and encouraged him to persevere with steadiness and activity. To procure a discharge of the indurated and fetid fæces, he found it necessary to employ active and strong purgatives in the confirmed stage of the disease, given in successive doses, in such a manner that the latter doses might support the effect of the former; but in the first stage of chorea, while the intestines yet retain their sensibility, and before the accumulation of faces is great, gentle purgatives, repeated as the occasion may require. he experienced readily to effect a cure, or rather prevent the full formation of the disease. He mentions that an occasional stimulus from purgatives will be requisite to support their due action, and to restore their healthy tone, even after a regular appetite for food. a more intelligent eye and lightened countenance, cheerfulness, increasing aptitude for firmer motions, the restoration of articulation and the power of deglutition, and a renovation of flesh and strength. succeed each other.

Some people, particularly women in a state of pregnancy, are very subject to spasmodic contractions of the joints, coming on periodically and attended with very violent pain: for the removal of these, anodyne frictions appear to be the best remedy.

RISUS SARDONICUS, OR SARDONIC LAUGH.

In this disease there prevails a fit of laughing, arising from no evident cause, which continues often in a violent degree for three or four nights, so as to prevent the patient from sleeping. By its duration in this way, great debililty is produced; and frequency of the pulse, and other febrile symptoms arise. It then either proves fatal by its violence, or goes off spontaneously.

Antispasmodics, such as musk, castor, assafætida, camphor, and æther, have usually been employed to remove the disease, but without effect, so that we are unacquainted with any remedy that will prove effectual, and the spontaneous cessation of the fit is more to be trusted to than any aid from medicine. Large doses of opium might probably afford some relief.

TETANUS, OR CRAMP.

TETANUS is an involuntary, and almost consant contraction of all or several of the muscles, while the senses remain perfect and entire. It may be considered as of two kinds, viz. symptomatic, the consequence of wounds; and idiopathic, occasioned by exposure to cold.

By practical writers, tetanic complaints have been distinguished into opisthotonos, emprosthotonos, and trismus, in allusion to the situation of the parts affected; but they are all evidently only different degrees of one and the same disease.

These affections arise more frequently in warm climates than in cold ones, and are very apt to recur there idiopathically when much rain or moisture quickly succeeds excessively dry and sultry weather. They attack persons of both sexes, of all ages, temperaments, and complexions, but the male sex more frequently than the female, and those of a robust and vigorous constitution oftener than those of a weak habit. An idea is entertained by many, that negroes are more predisposed to attacks of tetanus than white people: they certainly are more frequently afflicted with it; but this circumstance does not arise from any constitutional predisposition, but from their being more exposed to punctures and wounds in the feet, by nails, splinters of wood, pieces of broken glass, &c. from going usually barefooted.

Tetanic affections are occasioned eithey by exposures to cold when under profuse perspiration, sleeping in the open air on damp ground, or by the presence of irritating substances in the stomach and bowels, such as worms; or by some irritation of the nerves, in consequence of local injury by puncture, incision, or laceration. Lacerated wounds of tendinous parts prove, in warm climates, a never-failing source of these complaints. In cold climates, as well as in warm ones, the locked-jaw, or trismus, frequently arises in consequence of various surgical operations, particularly the amputation of a limb, or of gun-shot wounds. Some cases have been recorded where trismus was supposed to be owing to affections of the mind.

When the disease has arisen in consequence of a puncture, wound, or any other external injury, the symptoms show themselves generally about the eighth day; but when it proceeds from an exposure to cold, they generally make their appearance much sooner.

In some instances tetanus comes on suddenly, and with great violence; but it more usually makes its attack in a general manner; in which case a slight stiffness is at first perceived in the back part of the neck, which, after a short time, becomes considerably increased, and at length renders the motion of the head both difficult and painful.

With the rigidity of the head there is likewise an uneasy sensation at the root of the tongue, together with some difficulty of swallowing, and great tightness is perceived about the chest, with a pain at the extremity of the sternum shooting into the back. A stiffness also takes place in the jaws, which soon increases to such a height that the teeth become so closely set together as not to admit of the smallest opening. When the tetanic affection is confined to the jaws, the disease is called trismus.

CLASS IL.

In some cases the spasmodic affection extends no farther: in others, the spasms at this stage of the disease returning with great frequency, become likewise more general, and now affect not only the muscles of the neck and jaws, but likewise those of the whole of the spine, so as to bend the trunk of the body very forcibly backwards, and this is what is named opisthotonos. Where the body is bent forwards, the disease is called emprosthotonos.

During the whole course of the disorder the abdominal muscles are violently affected with spasm, so that the belly is strongly retracted, and feels very hard, most obstinate costiveness prevails, and both the flexor and extensor muscles of the lower extremities are commonly affected at the same time, so as to keep the limbs rigidly extended.

The flexors of the head and trunk become at length so strongly affected, as to balance the action of the extensors, and keep the head and trunk so rigidly extended and straight as to render it incapable of being moved in any direction. The arms, which were little affected before, are now likewise rigidly extended, the tongue also becomes affected with spasm, and being convulsively darted out, is often much injured by the teeth at that moment snapping together. It is to this state of the disease that the term of tetanus has been strictly applied.

The disorder continuing to advance, every organ of voluntary motion becomes affected, the eyes are rigid and immoveable in their sockets, the countenance is hideously distorted, and expresses great distress, the strength is exhausted, the pulse becomes irregular, and one universal spasm puts a period to a most miserable state of existence.

Attacks of tetanus are seldom attended with any fever, but always with violent pain, and the spasms do not continue for a constancy, but the muscles admit of some remission in their contraction, which is renewed every ten or fifteen minutes, especially if the patient makes the least attempt to speak, drink, or alter his position.

When tetanic affections arise in consequence of a wound, puncture, or laceration, they are almost sure to prove fatal, as I never but once met with a recovery under such circumstances, during a very extensive practice and long residence in the West Indies. The locked-jaw arising in consequence of an amputation, or gunshot wounds, likewise proves usually fatal. When these affections are produced by an exposure to cold, they may in most cases be removed by a timely use of proper remedies, notwithstanding a considerable space will probably elapse before the patient will be able to regain his former strength. Although there is sometimes a great abatement of the spasms in tetanus, still they are apt to return with renovated force. In some cases, the patient is destroyed in four days; in others, he may linger for a fortnight.

Dr. Parry* has made the important remark, that if, in an adult,

[·] See his Cases of Tetanus and Rabies Contagiosa, p. 18.

ORDER III.

CRAMP.

the pulse by the fourth or fifth day does not reach 100 or perhaps 110 beats in a minute, he believes the patient almost always recovers: if, on the other hand, the pulse on the first day is 120 or more in a minute, few instances, he apprehends, will be found in which he will not die.

On dissections of this disease, slight effusions within the cranium have been observed in a few instances; but in by far the greater number nothing particular has been discovered either in the brain or any other organ. In some instances, however, the blood is not found in coagula, but fluid like molasses, as in animals killed by lightening, appearing to indicate, that the whole muscular fibres of the arterial system had partaken of the general spasmodic action.

The nerves of tetanic patients have been examined after death, from the place of injury to their central termination, but no inflammation has been observable in any part of their course: the supposition, therefore, of an inflamed nerve being the cause of tetanus, ought to be rejected.

Although our endeavours may not be crowned with success, where tetanus arises from a lacerated wound, or a puncture in some tendinous part, still we should by no means suffer the patient to remain in so miserable a state of existence, without making some efforts to afford even a temporary relief or alleviation of his sufferings.

On being applied to for advice, the practitioner should endeavour, in the first place, to find out the cause which has given rise to the disease. If supposed to proceed from a wound or puncture, he ought carefully to examine the injured part, and to extract, as quickly as possible, any extraneous body that may have lodged therein, taking care at the same time to dilate or freely lay open the wound.

These steps being taken, it may possibly be attended with some advantage to pour a small quantity of a strong solution of opium into the wound, dressing it afterwards with a little lint dipped in the same, and laying a pledget spread with some digestive ointment over the whole. Every time the dressings are renewed, the wound is again to be wetted with the solution.

The partial division of a nerve being sometimes supposed to occasion tetanic affections, the practitioner ought, when this is suspected to be the case, to make a deep incision into the part which has been injured, so as to divide the tendinous and nervous fibres entirely, after which he should adopt the mode of treatment that has just been recommended.

Pencilling the wound freely with lunar caustic, and afterwards covering it with a poultice of bread and milk, with the view to obtain suppuration as soon as possible, is another mode of proceeding which has been pursued in tetanus arising from external injury.

Dr. Darwin recommends* the wound to be dilated, and then to

^{*} Sec Zoonomia, vol. iv. page 47. 44

CLASS IL.

fill it with lint moistened with spirits of turpentine, which brings on an inflammation in it, and thereby cures or prevents the convulsions.

A case of trismus, which was successfully treated by Dr. Stevenson of Baltimore, America, in this manner, is recorded in the 3d No. of the New Medical and Physical Journal, p. 220. S. P.a. stout, plethoric, black woman, aged about thirty-five years, in walking bare-foot, chanced to tread upon a piece of glass, which wounded her foot near the first joint of the little toe. It bled copiously, and no attention was paid to it. It healed, as usual, in a few days after the accident. At the expiration of three weeks she was suddenly siezed with a spasm in the muscles of the lower jaw, accompanied with intolerable pain, particularly near the coronoid and condyloid processes. This, in spite of large quantities of opium. increased, and a rigidity of the jaw superseded to such an extent that she could not masticate her food. Two grains of opium were given every two hours without any alleviation of the symptoms. In this dreadful state the Doctor made an incision about half an inch deep, and an inch and a half in length, immediately above the cicatrix, in a transverse direction, and then poured strong spirits of turpentine into the wound. In a few minutes violent pain was created in the part; in half an hour the spasms left the jaw; and in a few hours more the rigidity entirely vanished. The pain in the wound became excessive, and continued so for four or five hours; but the trismus was completely removed, nor did it ever recur. Little or no suppuration ensued, the wound healing by the first intention, or adhesive inflammation.

Opium is the medicine which has been employed with the best effect in cases of tetanus; but it should always be given in moderate doses at first, and so be increased gradually. In administering opium in this disease, the attention must, however, be directed to the effect that it produces on the patient, and not to the quantity which is taken, as many cases are on record, where an ounce of it in substance has been given in the course of twenty four hours, the spasms having been very frequent and violent.

By many it has been supposed that joining it with musk, camphor, and æther, has greatly added to its effect. A combination of these medicines (as in the formulæ below*) had therefore best be used, taking care to increase the quantity of opium in each succeeding dose. The good effects of opium combined with James's powder, as also with ipecacuanha, in some cases of tetanus arising from wounds, are attested by Dr. Latham in the 4th volume of the Medical Transactions of the London College of Physicians.

* B. Moschi gr. x. Spirit. Cinnam. 3ij. Mistur. Camphoræ 3j. Tinct. Opii M. xxxv. M. ft. Haustus 3tia vel 4ta hora sumendus.

Vel R. Misturæ Camphoræ Zvjss. Spirit. Æther. C. Zss. Tinct. Opii 3ij. M.

ft. Mistura cujus sit dosis Cochlearia duo magna tertia hora.

346

CRAMP.

Giving the mild alkali internally, and administering opium at the same time in alternate doses, together with the use of a hot bath, impregnated with potash, and a few ounces of quick-lime, is a mode of treatment much recommended by Dr. Stutz, of Suabia, in tetanus and trismus traumaticus.*

An alternate internal use of opium and carbonate of potash is said to have been employed in the hospitals of Germany among the wounded soldiers in the late war with a most happy effect. The remedy is, therefore, worthy of our attention in tetanic affections.

In those cases where the jaws are so firmly locked together as to prevent a spoon from being introduced between them, and where the teeth are quite perfect in front, it will be necessary to extract some of them, for the purpose of giving the patient his medicines and food. When he loses the power of deglutition, opium is then to be administered in clysters.

Besides giving opium internally, it may likewise be employed externally, by rubbing the parts frequently which are most affected by spasm, with equal parts of the linimentum saponis and tinctura opii, or with the ointments prescribed below.[†]

This mode of introducing opium into the system will more particularly be necessary where the patient loses the power of swallowing, and by being applied to the parts immediately affected, promises fair for affording essential relief.

Dr. Mosely asserts,[†] that opiates applied externally are not of the smallest utility either in the prevention or cure of tetanus. In this I must beg leave to differ from him, as, during my practice in the West Indies, I met with many instances where the most evident advantages were derived by using it in this way.

To procure a relaxation of the spasms, it has been customary to make use of a warm bath in conjunction with anodyne frictions, and occasionally a clyster of tobaccook has been administered about twice a day with success; but in all the instances of a recovery from tetanus which have taken place under my care, the cold bath was substituted instead of the warm. These, however, were cases (one excepted) which arose from exposures to cold. The plan generally pursued was, to throw a large pail-full of cold water every two hours on the patient, after which he was wiped dry, and again put into bed; an opiate draught, similar to what has been advised, was then given to him, and the parts most affected were well rubbed with a strong anodyne liniment. When he was so far recover-

• See Medical and Physical Journal, vol. iii. p. 572, and vol. v. p. 472.

\$ See his Treatise on Tropical Diseases, p. 494.

5 - The Edinburgh Med. and Surgical Journal, No. XLII. p. 198.

† R. Opii Purif. Pulv. Subtilis. 3j. Camphoræ gr. xv. Adipis Præparat. 3ss. M. ft. Unguentum. R. Adipis Præparat. Zj. Olei Succin. Zss. Opii Palverisat, Zij. M.

CLASS II.

ed as to be able to swallow with facility, the cinchona bark was also given to him with a very free allowance of wine; which course was pursued for a considerable time after the spasmodic affection had ceased.

It has been recommended by some physicians to endeavour to excite a salivation by using mercury both internally and externally: but I must say, I never found it answer. My trials of it were, however, few: for having experienced the method which I have recommended to be so very successful, in almost every instance where the disease arose from an exposure to cold, I should not have thought myself justified in losing time by using any remedy which was attended with uncertainty.

Where mercury is employed in the cure of tetanus with the view of exciting a salivation, the patient should be put now and then into a warm bath; and that he may have every chance of recovering, I would recommend a joint use of opium at the same time.

In the Transactions of the College of Physicians of Philadelphia. vol. i. part l. is inserted a case of tetanus, from the extraction of two teeth, which was successfully treated by Dr. Rush, by a use of mercury and wine; and others are elsewhere recorded on indusputable authorities.

In the New York Medical Repository for 1779, is mentioned another case of tetanus arising from the puncture of a pin in the wrist, which was successfully treated by Dr. Hosack with wine (Madeira) alone; the woman having taken three gallons in a few days, in doses of a wine-glassful (containing about two ounces) every hour. It seems necessary to observe, however, that in this case the wound was freely pencilled with lunar caustic, after which it was covered with an emollient poultice.

In those affections where inflammation of the system might be of service, Dr. Darwin thinks wine might be preferable to opium. He mentions that he has observed a mixture of rectified spirit and warm water, given alternately with the doses of opium, has soonest and most certainly produced that degree of intoxication which was necessary to relieve the patient in the epilepsia dolorifica.*

In most cases of tetanus arising from wounds in the limbs, it probably would be the best practice to amputate as soon as the symptoms appear. This plan is strongly recommended by Monsr. Larrey, who acted as Surgeon-in-chief to the French army in Egypt and Syria; † for he found that it succeeded in some instances after opium, camphor, and other remedies had been used in vain. Even where the case terminated fatally, he found that the operation relieved the symptoms very considerably.

When tetanus has proceeded from an exposure to cold, it is apt to be attended with some slight inflammatory symptoms; to remove

^{*} See Zoonomia, vol. ii. p. 431. † See Relation Historique et Chirurgicale de l'Expedition de l'Armée d'Orient en Egypte et en Syrie par D. J. Larrey.

which, bleeding is sometimes had recourse to, but it usually proves injurious instead of beneficial.

As costiveness is a constant attendant on tetanus it should be obviated by the frequent exhibition of active aperients,* while the power of swallowing remains; and after it has ceased, by the regular exhibition of clysters. Of the utility of purgatives in cases of tetanus, whether idiopathic or occurring after wounds, there can be no doubt, and their efficacy is strongly enforced by Dr Hamilton.[†]

Among the remedies of tetanus, it may be proper to mention the oleum petrolei, or Barbadoes tar, which, by being taken internally, has been said in some instances to have effected a cure.

Electricity is reported to have lately been employed in some cases of the lock-jaw, with a happy effect. The remedy seems therefore deserving of further trials.

Throughout the whole course of all tetanic affections, the patient's strength is to be supported by wine, mixed with such things as he can easily swallow, and where this power ceases, nutritive clysters must be substituted.

The trismus nacentium is a species of tetanus; but this is inserted among the diseases peculiar to infants.

Dr. James Clark, in his Treatise on West-India Diseases, informs us, that, being unable to cure the symptomatic tetanus, he endeavoured to prevent it, and for this purpose, after wounds and punctures, he gave two or three grains of calomel twice a day till a gentle salivation came on, and he pursued the same plan after operations. Out of fifteen patients, after amputation, that were treated in this way, only one died, and he was in so irritable a state before, that bad consequences were dreaded. In those who had been wounded or punctured, the success was greater ; two only having been lost out of a great number, since this mode of practice was begun.

To prevent tetanic affections from arising after wounds and chirurgical operations, I understand it is almost an universal practice on board of ships of war, to mix tincture of opium with the dressings, and that since this practice has been adopted, these complaints seldom occur. As a prophylactic, I should be much inclined to adopt this mode of treatment in preference to that proposed by Dr. Clark.

+ See his Treatise on Purgatives.

B. Ol. Ricini Zvj. Infus. Sennæ Zi. Potassæ Tartrat. Zij. M. ft. Haustus. Vel
B. Infus. Sennæ Žjss. Sodæ Sulph. Zss. Tinct. Jalapæ Zss. Syrup. Rosæ Zij. M. ft. Haustus.

SINGULTUS, OR HICCUPS.

HICCUPS are a spasmodic affection of the stomach and diaphragm, arising from some peculiar irritation. They are in general symptomatic, but in some instances they appear as a primary disease.

When they are idiopathic, they usually arise from an error in diet or from an acidity in the stomach. When symptomatic, they either come on towards the termination of some acute disease, attend on injuries done to the stomach and other viscera, or prevail as an hysteric affection.

Hiccups prevailing as a primary affection, are never attended with danger, and are in general easily removed; but when they arise in any acute disorder, or after a mortification has taken place, they may always be looked upon as the forerunners of death.

The appearances on dissection will depend entirely on the disease of which they have appeared as a symptom.

A common hiccup is often removed by taking a few small draughts of cold water, in quick succession, or by a sudden excitement of some degree of fear or surprise. When these simple means do not answer, recourse must be had to antispasmodics, the most useful of which for this disease, seem to be æther, musk, and opium. These may either be combined together, or be given separately.

In the accidental hiccup of youth or of very old people, a pretty certain remedy is a small quantity of any powerful acid, such as a tea-spoonful of vinegar or lemon-juice, or a little peppermintwater acidulated with a few drops of sulphuric acid.

Where hiccups prove violent as well as obstinate, the application of a large plaster of Venice treacle to the patient's stomach, sometimes affords relief; but should it fail, a blister may then be substituted.

Hiccups sometimes proceed from an acidity in the stomach, and hence it is that infants are very apt to be affected with them. When they arise from this cause, a little prepared chalk or magnesia joined with some carminative, such as the oleum anisi, will be the most proper medicine.

When hiccups arise at the close of any acute or malignant disease, or in consequence of a mortification, no advantage can be obtained from medicine, or any other means whatever.

PERTUSSIS, OR WHOOPING COUGH.

PERTUSSIS is a convulsive cough, interrupted by a full and sonorous inspiration, and returning in fits that are usually terminated by a vomiting or expectoration. In its first stage, it may be considered as a febrile disease. Children are most commonly the subjects of pertussis, and it seems to depend on a specific contagion, which affects them but once in their life. The disease being produced, the fits of coughing are often repeated without any evident cause; but in many cases, the contagion may be considered as only giving the predisposition, and the frequency of the fits may depend upon various exciting causes, such as violent exercise, a full meal, the having taken food of difficult digestion, and irritation of the lungs by dust, smoke, or disagreeable odours. Emotions of the mind may likewise prove an exciting cause.

Pertussis often prevails epidemically, but does not in this respect, appear to be influenced by any particular season of the year. It has, however, been observed to be much milder in warm climates than in cold ones, and it would seem in conformity to this law, that the disease is found to be more severe in this country during autumn and winter, than during spring and summer. It arises generally from contagion it is true, still it must be allowed, that there is a principle independent of contagion, capable of producing the complaint, and that this principle undoubtedly exists in the atmosphere which it pervades to a certain extent, but what it is, and how formed, remains a curious subject for physical research.

The proximate or immediate cause of pertussis seems to be a viscid matter or phlegm lodged upon the bronchia, trachea, and fauces, which sticks so close as to be expectorated with the greatest difficulty. Some have supposed it to be a morbid irritability of the stomach, with increased action of its mucous glands; but the affection of the stomach which takes place in the disease, is clearly only of a secondary nature, so that this opinion must be erroneous.

The whooping cough usually comes on with an oppression of breathing, some degree of thirst, a quick pulse, and other slight febrile symptoms, which are succeeded by a hoarseness, cough and difficulty of expectoration. These symptoms continue, perhaps, for a fortnight or more, at the end of which time, the disease puts on its peculiar and characteristic form, and is now evident, as the cough becomes convulsive, and is attended with a peculiar sound, which has been named a whoop.

When the sonorous inspiration has taken place, the coughing is again renewed, and continues in the same manner as before, till either a quantity of mucus is thrown up from the lungs, or the contents of the stomach are evacuated by vomiting. The fit is then terminated, and the patient remains free from any other for some time, and shortly afterwards returns to the amusements he was employed in before accession of the fit, expresses a desire for food, and when it is given to him, takes it greedily. In those cases, however, where the attack has been severe, he often seems much fatigued, makes quick inspirations, and is rather faint.

On the first coming on of the disease, there is little or no expectoration, or, if any, it consists only of thin mucus; and as long as this is the case, the fits of coughing are frequent, and of consider-

CLASS II.

able duration; but on the expectoration becoming free and copious, the fits of coughing are less frequent, as well as of shorter continuance.

By the violence of coughing, the free transmission of blood through the lungs is somewhat interrupted, as likewise the free retnrn of the blood from the head, which produces that turgescence and suffusion of the face which commonly attend the attack, and, in some instances, brings on a hemorrhage either from the nose or ears.

The disease having arrived at its height, usually continues for some weeks longer, and, at length, goes off gradually. In some cases it is, however, protracted for several months, or even a year.

Although the whooping cough often proves tedious, and is liable to return with violence on any fresh exposure to cold, when not entirely removed, it nevertheless is seldom fatal, except to very young children, who are always likely to suffer more from it than those of a more advanced age. The danger seems, indeed, always to be in proportion to the youth of the person, and the degree of fever and difficulty of breathing which accompany the disease, as likewise the state of debility which prevails.

It has been known, in some instances, to terminate in apoplexy and suffocation. In some, it lays the foundation for asthma, and phthisis pulmonalis. If the fits are put an end to by vomiting, it may be regarded as a favourable symptom, as may likewise the taking place of a moderate and free expectoration, or the ensuing of a slight hemorrhage from the nose or ears.

Dissections of those who die of the whooping cough, usually show the consequence of the organs of respiration having been affected and particularly those parts which are the seat of catarrh. In many instances, the lungs have exhibited highly morbid appearances, the trachea and its ramifications bearing vestiges of recent inflammation, and the air cells and the bronchiæ, near to their bifurcation, filled with a whitish purulent looking mucus. Serous accumulation in the pericardium is also frequently met with. In some instances the lungs have been found adhering to the pleura. When the disease has been long protracted or has degenerated into pulmonary consumption, asthma, or visceral obstructions, the glands of the mesentery are found in a hard and enlarged state.

In the treatment of pertussis, we are in its first, or early stage, to moderate its violence, and palliate the urgent symptoms, and at an advanced period, to arrest its progress, and put a stop to it by suitable remedies sooner, perhaps, than it would spontaneously have ceased.

Where the disease takes place in a child of a full plethoric habit, and is accompanied with a difficulty of breathing, full pulse, and other febrile symptoms, it may probably be attended with advantage to take away a small quantity of blood, and this will be done best, by applying a sufficient number of leeches either to the neck or chest; which operation may be repeated after a time, if the degree

352

of dyspœna is not lessened; but, in common cases, where no such symptoms prevail, bleeding of any kind will not be necessary.

In those cases where there is much difficulty of breathing, the application of a blister to the chest will be highly proper at the commencement of the disease.

Some practitioners have recommended the lower region of the stomach to be rubbed very frequently with a stimulating embrocation,* covering the part afterwards with flannel. Inhaling the steam of warm water with an addition of vinegar or æther twice or thrice a day, may be of service.

The body being usually very costive, it will be necessary to have recourse to gentle laxatives, such as an infusion of senna with manna, &c. to remove it. In many instances, an attention to diet may probably be sufficient to answer the purpose of removing or preventing this symptom; and, therefore, stewed prunes, roasted apples, &c. may be given, which things children take very readily.

Emetics administered frequently, have been found the most useful of all remedies in whooping cough, for which reason they ought never to be neglected; and as children may easily be deceived by what has no appearance of medicine, a solution of tartarised antimony,[†] seems the most proper for the occasion. The best way, however, will be to give about a table-spoonful every fifteen minutes or so, until it takes effect, as dangerous consequences might ensue from the medicine happening to operately harshly, and producing much vomiting, which in some cases a very small quantity of it is apt to do. Where the patient is grown up to an adult state, an emetic of the wine of antimony or ipecacuanha or of oxymel of squills may be substituted.

A medicine composed of opium, ipecacuanha, and the carbonate of soda, is recommended by Dr. Pearson,[†] to be given in pertussis, after the accumulated phlegm has been brought away by an antimonial emetic. He advises it in the following proportions to a child between one and two years, viz. one drop of the tincture of opium, five drops of ipecacuanha wine, and two grains of the carbonate of soda, which may be made up into a small draught with syrup and water, and be repeated every fourth hour for several days, taking care to remove costiveness whenever it occurs, by submuriate of mercury and rhubarb. Dr. Pearson is of opinion that without the soda the preparations of ipecacuanha and opium, would not be equally efficacious, and was led to employ it by the sour smell of the slimy fluid brought up by vomiting, but he suspects that it has an influence beyond that of correcting acidity.

Bathing the feet frequently in warm water, has been supposed

‡ See Medico Chirurgical Transactions, Article 3d.

* R. Antimon. Tartarizat. Dj. Aq. Puræ Zij. Tinct. Lyttæ Zss. M. k. Embrocatie. + R. Antimon. Tartarizat. gr. iij. Aq. Puræ Zvj. Syr. Simpl. Zij. M. ft. Solutio. to afford relief in many cases. A tepid bath is sometimes serviceable.

The acetate of lead has been lately recommended in the whooping cough, and is said to relieve the symptoms of the disease very speedily, without producing any bad effects on the stomach and bowels. It may be given as in the formula inserted below.*

Exciting a slight degree of strangury has been attended with a good effect in some instances of pertussis. A combination of tinctura lyttæ, and tinctura camphoræ composita,† may be used for this purpose, giving it in doses of about fifteen drops repeated every three or four hours, until some slight effect of this nature is produced, when the dose may either be lessened, or be given at longer intervals. Its efficacy most likely is owing to the counter-irritation which it excites.

For obviating the fatal tendency of the disease, and putting it into a safe train, the remedies which have been advised are evidently the most proper; but in its second stage, where it may be considered as continuing from the power of habit alone, all danger and violence being over, we must alter the plan of treatment, and have recourse to antispasmodics and tonics.

Of the first class, musk, castor, assafætida, oleum succini, camphor, and opium, have principally been used; but their effects seem rather doubtful, and as they are all nauseous medicines, particularly the three first, it may not be easy to persuade children to take them.

The uncertainty of the dose of opium, as well as the inconvenient effects produced by it on children, operate somewhat against the internal use of this drug, but its external use promises much benefit. In order to disguise tincture of opium, a few drops of æther may be added, and in this way it may be employed as an embrocation twice or thrice a day over the chest and stomach.

Artificial musk is a medicine which is reported to have been given in the whooping cough with the most decided advantage, even when other remedies have failed. A small quantity may be dissolved in a little rectified spirit, and about three or four drops be given twice a day, gradually increasing the dose to six, thrice in the twenty-four hours.

Hemlock has been administering in this disease as a narcotic, and frequently with success. In a few cases where I made trial of it, some advantage seemed to be obtained from its use; but as I gave

- * B. Plumbi Superacet. gr. ij.-v. Aq. Rosæ Zij. Syrup. Violæ Zij. M. ft. Mistura. Capiat Cochl. parvulum 4ta vel 5ta quaque
- † B. Tinct. Camphoræ Compos. 3j. _____ Eyttæ zij. M.

V	cl	

R. Decoct. Cinchon. Ziijss. Tinct. Lyttæ M. xl. — Camphor. Compos. Zss. M. Capiat Cochleare medium quartis horis. it combined with other remedies as below,* probably it was not entitled to the whole merit.

The tincture of digitalis is another medicine which has of late been recommended in the whooping cough. I have prescribed it in a few cases with seeming advantage. Combining it with opium might, perhaps, increase its efficacy. Hyoscyamus has likewise been proposed as a remedy in pertussis. It may be given combined with antimonial wine⁺ regulating the dose by the age of the child. We may begin with four or five drops, repeated four times a day, gradually increasing the quantity, till a slight degree of nausea takes place.

Belladonna has been much employed on the Continent by Hufeland and others, in pertussis, and is said by them to have produced most excellent effects in a few days, even when musk and opium have been given without success. The dose is a quarter of a grain morning and evening to children from three to six years of age; this may however be increased or be repeated more frequently ac cording to circumstances.

In order to take off the irritation from the mucous membrane, which is the principal seat of the disease, as well as to strengthen the general habit, it will be advisable to employ the bark of cinchona. It may be given joined with the other remedies, but as it is often impossible to persuade children to take it in substance, we must be content with substituting a decoction, or strong infusion of it. Other tonics, such as the various preparations of steel, zinc, &c. may be likewise be administered.

Arsenic has lately been recommended in pertussis by Mr. Simmons, of Manchester, 1 and he asserts that it is attended with the most salutary effects, moderating the symptoms in a few days, and generally making a complete cure in the space of a fortnight. It has been given to children of a year old with safety in the doses recommended by the late Dr. Fowler, of Stafford, (see Intermittents,) whose solution was used. It appears however, that Mr. Simmons employed venesection and emetics occasionally; and he recommends, after the solution has been omitted for a week, to repeat it, in order to guard against a relapse.

A frequent change of air having always been found very serviceable

‡ See Annals of Medicine for 1797.

* R. Extract. Conii gr. j .--- ij. Decoct. Cort. Cinchon. 3j. Tinct. Opii M. v. M. fiat Haustus ter in die sumendus. Vel

- R. Extract. Cinchon. gr. xxxvi.
- ft. Massa in pilulas xij. distribuenda quarum unam capiat bis terve in die.

+ R. Vini Antimon. 3i. Extract. Hyoscyami Bij. Solve. in this disease, ought therefore to be advised. A flannel waistcoat should be worn by the patient, as no doubt it promotes absorption, and prevents the vicissitudes of the climate taking that effect on the skin, which we know it does, acting thereby as an exciting cause of coughing.

Young children should lie with their heads and shoulders raised, and should be cautiously watched, that, when the cough occurs, they may be held up, so as to stand upon their feet, bending a little forward, to guard against suffocation. Their diet should be light and of easy digestion, and mucilaginous diluents should be taken freely.

PYROSIS, OR WATER-BRASH.

A DISCHARGE of a thin, watery, or glairy fluid from the stomach, with eructations, and likewise a sense of burning heat in the epigastric region, are the chief characteristics of this disease.

It principally attacks those of a middle age, and more frequently affects females than males, particularly the unmarried. Those who are afflicted with fluor albus have been found to be much predisposed to it.

Being a disease not much known, and occurring but seldom, its causes have not been properly ascertained, but a low diet has been ascribed, as being apt to give rise to it. The application of cold to the lower extremities, and violent emotions of the mind, are likewise enumerated among its occasional causes.

The fits of pyrosis usually come on in the morning and forenoon, when the stomach is empty; and the first symptom which the patient perceives, is a pain at the pit of the stomach, with a sense of constriction, as if it was drawn towards the back, and this is usually much increased by an erect posture. The pain, after proving severe, and continuing for some time, is followed by eructations, and the discharge of a considerable quantity of a thin watery fluid, sometimes of an acid taste, but often quite insipid. In some instances, however, it is very ropy, and of an appearance somewhat similar to the white of an egg, as happened in a case which some time ago came under my observation.

On a frequent repetition of the eructation and discharge, the fit at length goes off.

This disease never proves fatal, but is often tedious, and troublesome to remove, being apt to recur occasionally, a long time after it has once taken place.

For its cure, no certain method has yet been proposed; but its fits are relieved by antispasmodics, such as æther, musk, castor, ammonia, oleum cajeputæ, opium, and the chewing or smoking of tobacco. In the intervals, the cinchona, with the acidum sulphuricum, chalybeates, and other tonics will be advisable. To carry off the offending fluid or mucus, I am of opinion, that we may employ purgatives* about twice a week with advantage. As adjuvants will be occasionally serviceable, magnesia and alkalies, (especially ammonia) will correct acidity, and relieve heart-burn and other dyspeptic symptoms.

In pyrosis as well as in gastrodynia and other like affections of the stomach, the oxyd₄of bismuth has been found to afford much relief, interposing now and then gentle aperients. It appears to be a remedy recommended on the ground of safety as well as utility. An adult may take five grains of it with about a scruple of gum tragacanth three times a day.

A case of pyrosis, accompanied by gastrodynia of a year's standing, is recorded in Dr. Bardsley's Medical Reports, which was effectually removed by the oxyd of bismuth in a very short time. The complaint had been so constant and severe as to prevent the patient from following his occupation as a weaver. The pain was fixed and dull, and the quantity of acid discharged from the stomach, in a watery form, was abundant. After clearing the stomach with an active emetic, the bowels were emptied by castor oil, and the patient then entered upon the bismuth. Le took twenty grains of a powder, consisting of one part of the oxyd and five of gum tragacanth, thrice a day for the space of a week, and then increased the dose gredually to forty grains. A short time effected the removal of the pyrosis. The bismuth was then discontinued, and the cinchona with sulphuric acid substituted, which soon completed the cure. It appears likewise, that some other cases of pyrosis, accompanied with spasmodic pains, were treated with uniform success. An obstinate case of the disease accompanied by gastrodynia lately came under my care and was perfectly cured by the oxyd of bismuth in conjunction with stomachic bitters.

Linnæus, by whom pyrosis seems first to have been noticed, recommends a use of the nux vomica: the dose is from ten grains to a scruple three times a day.

The case which I have alluded to in the preceding page and in which there was a discharge of a ropy fluid, was at first treated with antispasmodics; but these being attended with no good effect, the physician who was called in advised the use of the sulphate of zinc combined with opium and the extract of cinchona bark, which seemed at first to be wonderfully efficacious; but the disease shortly afterwards returned, and the patient having lost confidence in the remedy, it was discontinued.

ANGINA PECTORIS.

An acute constrictory pain at the lower end of the sternum, inclining rather to the left side and extending up into the left arm,

> R. Hydrargyr. Submur. gr. ij. Pulv. Antimon. gr. j. Extract. Colocynth. gr. x. Syrup. Rhanni, q. s. M. fiant Pilulæ iij. pro dos.

CLASS H.

accompanied with great anxiety, violent palpitations at the heart, laborious breathing, and a sense of suffocation, are the characteristic symptoms of this disease.

It is found to attack men much more frequently than women, particularly those who have short necks, who are inclinable to corpulency, and who at the same time lead an inactive or sedentary life. In most instances the attacks are sudden, and occur in those who have previously enjoyed good health. In a few cases, spasms and indigestion of the stomach and pains in the limbs are not unusual, which are for the most part removed, or gently diminished in violence on the appearance of the disease. Although angina pectoris is sometimes met with in persons under the age of twenty, still it more frequently occurs in those who are between forty and fifty.

In slight cases, and in the first stage of the disorder, the fits come on by going up hill, up stairs, or by walking at a quick pace after a hearty meal; but as the disease advances, or becomes more violent, the paroxysms are apt to be excited by certain passions of the mind, by repletion of the stomach, by walking, by riding on horseback or in a carriage, or by sneezing, coughing, speaking, or straining at stool. In some cases they attack the patient from two to four in the morning, or while sitting or standing, without any previous exertion or obvious cause. On a sudden he is seized with an acute pain in the breast, or rather at the extremity of the sternum, inclining to the left side, and extending up into the arm as far as the insertion of the deltoid muscle, accompanied by a sense of suffocation, great anxiety, and an idea that its continuance or increase would certainly be fatal.

In the first stage of the disease the uneasy sensation at the end of the sternum, with the other unpleasant symptoms which seemed to threaten a total suspension of life by a perseverance in exertion, usually go off upon the person's standing still, or turning from the wind; but in a more advanced stage they do not so readily recede, the paroxysms are much more violent, and in a few cases, have continued for several days. During the fit the pulse sinks in a greater degree, and becomes irregular, but in some instances it is not much disturbed; the face and extremities are pale, and bathed in a cold sweat, and for a while the patient is, perhaps, deprived of the powers of sense and voluntary motion. Sometimes the stomach is morbidly affected, becomes unusually irritable, and rejects whatever is swallowed. The disease having recurred more or less frequently during the space of some years, a violent attack at last puts a sudden period to his existence. He dies after having suffered all the agonies of dissolution, for this is a complaint in which during the fit, there are the most overwhelming sensations and apprehensions of instant death.

Angina pectoris had passed unnoticed among practitioners until Dr. Heberden published a description of it about fifty years ORDER III.

ANGINA PECTORIS.

ago, in the Transactions of the College of Physicians of London; since which many gentlemen of eminence in their profession have attempted to investigate its nature, and have obliged us with their observations, particularly Drs. Percival, Fothergill, and Wall. By most of them it has been judged spasmodic. Dr. Parry, physician to the Bath General Hospital, who has published* his sentiments on it, is of opinion, however, that it is in reality a case of fainting or syncope, which Dr. Cullen defines, "motus cordis imminutus, vel aliquamdiu quiescens;" and as differing from the common syncope, only, in being preceded by an unusual degree of anxiety or pain in the region of the heart, and in being readily excited. during a state of apparent health, by any general exertion of the muscles, more especially that of walking. The supposed cause of angina pectoris (for which he has thought proper to substitute the name of syncope anginosa) is referred by him to a diseased state (generally ossification) of the coronary arteries of the heart.

The rigidity of the coronary arteries, thus induced, may act. he thinks, proportionably to the extent of the ossification, as a mechanical impediment to the free motion of the heart; and though a quantity of blood may circulate through these arteries, sufficient to nourish the heart, as appears in some instances, from the size and firmness of that organ, yet there may probably be less than what is requisite for ready and vigorous action. Hence, though a heart so diseased may be fit for the purposes of common circulation, during a state of bodily and mental tranquility, and of health otherwise good ; yet, when any unusual exertion is required, its powers may fail under the new and extraordinary demand. In conformity with this notion, Dr. Parry endeavours to show that the chief symptoms of the disease are the effect of blood retarded and accumulated in the cavities of the heart and neighbouring large vessels: and that the causes exciting the paroxysms, are those which produce this accumulation ; either by mechanical pressure, or by stimulating in an excessive degree the circulating system; in consequence of which, the heart, weakened by the mal-organization, readily sinks into a state of quiescence, while the blood continues to advance in the veins. After this quiescence has continued for a certain period. the heart may recover its irritability, so as again to carry on the circulation, in a more or less perfect degree, from the operation of the usual stimuli; or death may at length ensue, from a remediless degree of irritability in the heart. Such is Dr. Parry's theory.

The disease in question has been considered by some German writers, as also by Dr. Darwin, as a species of asthma, by the latter of whom it has been named asthma dolorificum. Dr. Hosack, who is Professor of Physic and Clinical Medicine in the University af New-York, is of opinion that the disease proceeds from plethora of the blood-vessels, more especially from a disproportionate accumulation in the heart and large vessels.[†] The large accumulations of

* See his Treatise on Angina Pectoris.

+ See American Med. and Phil. Register, Vol. H. p. 366.

CLASS IL.

fat, the effusion of water in the thorax, the distended state of the vessels, and even the bony deposits occasionally met with in the valves and vessels of the heart, he is induced to consider as the effects of such plethora.

In objection to Dr. Parry's theory, it may be urged, that dissections of many of the cases of angina pectoris, which have terminated fatally, have not discovered any morbid appearances in the heart or its appendages, so that ossification of the coronary arteries cannot be the sole cause of this disease. In a few instances, such a state in these vessels has indeed been observed, and occasionally aneurism or a dilatation of the heart have been found, but the occurrence is by no means general or even frequent. Neither have the lungs been discovered on dissection to be at all altered. In one or two cases, the blood was observed not to coagulate, but to remain of a cream-like consistence, without any separation into serum or crassamentum.

We should always consider angina pectoris as attended with a considerable degree of danger at an advanced period of life, and where the paroxysms are frequent or violent: and it usually happens that the person is carried off suddenly. When it really depends upon an ossification of the coronary arteries, it is evident that we can never expect to effect a cure. In young persons, and when the disease is gradual in its progress, a hope of recovery may be entertained.

During the paroxysms of angina pectoris, the patient is to be laid in a recumbent posture, and if there be a great degree of oppression and constriction about the chest, we are, even although the pulse be faultering and weak, to draw off a few ounces of blood; for in some cases we find that the heart is prevented from beginning to act again, by the blood with which it is overloaded. Under this situation, by opening the jugular vein, and gently pressing on the chest, we are to endeavour to expel a portion of the blood from the right side of the heart, and for the same reason that the lancet is sometimes used in suspended animation. Our decided object should be to allow the heart slowly to recover its lost energy.

When the person is in a state of actual syncope, we are to bathe the forehead, temples, and breast with the coldest water we can procure. As soon as he begins to breathe, or after long intervals, fetches a deep convulsive sigh, we may hold volatiles to the nose, and convey into the stomach some aromatic and carminative medicine.* An expulsion of wind from the stomach will probably be the consequence, which seldom fails to afford some relief.

* R. Aq. Menth. Pip. Spirit Carui ãã Zss. Æther. Sulph. M. xx. Tinct. Lav. C. M. xv. M. ft. Haustus.

Vel R. Aq. Pimentæ 3vj. Tinct. Card. C. 3ij. — Cinnam. C. 3i. Spirit. Ammon. Aromat. M. xv. M. ft. Haustus.

360

361

If the cessation of the vital principle continues long, or appears very complete, the application of a large blister to the chest will be very advisable. In very desperate cases we may venture to pass slight electric shocks through it, rubbing the limbs at the same time with stimulating embrocations. Our exertions are to be continued on such occasions until unequivocal signs of real death are obvious, or the patient is re-animated.

With the view of rousing the patient during a state of fainting. or whilst he is just recovering from this condition, and from contemplating the great prostration of strength which takes place, wine and other cordials have been administered by some practitioners. but there is reason to doubt if they have proved beneficial.* In the case of the late Mr. John Hunter, and reported by Sir Everard Home, it was evident that stimuli were not attended with a good effect. Both at the commencement of the spasm, and while it was on him, it appears that recourse was had to the camphor julep, but no relief was obtained. He tried Hoffman's anodyne liquor in the dose of a tea-spoonful, but not finding it to answer alone, joined it to the camphor julep. The spasms however seemed to be more violent. One night he took twenty drops of the tincture of opium, which occasioned his head to be greatly confused the next day, but did not at all abate the spasms. Not having drank wine for four or five years, he was advised to try it, which he complied with, but found the spasms more readily brought on after using it, than on those days in which he drank none. After eating a hearty meal, they were more readily produced.

Where the sleep is interrupted considerably, the extract of hyoscyamus, or some of the preparations of the humuius lupulus (See Mania) may be tried instead of opium, should this drug produce an injurious effect.

It has been observed, that angina pectoris is a disease always attended with considerable danger, and in many instances has proved fatal under every mode of treatment. We are given, however, to understand, by Dr. Macbride,[†] that several cases of it have been treated with great success, and the disease radically removed by inserting a large issue in each thigh. These therefore should never be neglected. In one case, with the view of correcting or draining off the irritating fluid, he ordered instead of issues, a mixture of lime-water, with a little of the spiritus juniperi comp. and an alterative proportion of Huxham's antimonial wine, together with a plain, light, perspirable diet. From this course the patient was soon apparently mended; but it was not until after the insertion of a large issue in each thigh, that he was restored to perfect health.

Dr. Darwin likewise makes mention,[‡] that four patients who laboured under the angina pectoris in a severe degree, were all re-

[·] See Observations on Diseases of the Heart, by Mr. Allen Burns.

⁺ See Medical Observations and Inquiries, vol. vi.

See Zoonomia, vol. iv. p. 43.

covered and continued well three or four years, by the use (as he believes) of issues on the inside of each thigh, being large enough at first to contain two peas each, but afterwards only one. They took besides some slight antimonial medicine for a short time.

Two remarkable cases of this disease are recorded in the sixth volume of the Medical and Physical Journal, which were cured by applying pieces of calico to the sternum, wetted with a solution of tartarised antimony in the proportions mentioned below,* several times a day. The stimulus from this application produced an uncommon and violent eruption on the skin in a short time, having the peculiar malignant appearance of carbuncles, itching and smarting excessively, many of which suppurated, while hundreds were continually rising up, some as large as peas, others as small as pins³ heads. As soon as the eruption appeared, considerable relief from the spasmodic affections was obtained in both instances, and the patients went on gradually recovering, after continuing the remedy two or three times a day for about a month.

Having pointed out the best means for moderating and removing the paroxysms of angina pectoris, it is proper to notice those from a rigid and steady adherence to which, such as are subject to its attacks will experience much benefit, and these be prevented from proceeding to any alarming extent.

The patient should sedulously shun every source of mental inquitude and irritation, and the circulation be vigilantly guarded from the influence of sudden gusts of passion. Moderate exercise in the open air should daily and regularly be taken, but no violent or long continued corporeal exertion should be attempted; nor should rising ground ever be ascended without the utmost deliberation and care. Plain food, easily digestible, and not prone to fermentation in the stomach, should be made use of in small quantities at a time, being carefully masticated, and deliberately swallowed. All fermented liquors will be improper. Gastric distention is indeed a very frequent concomitant upon organic diseases of the heart, and a source of great uneasiness and distress to those who labour under them. The occurrence of this symptom may, however, be obviated by abstinence from fermentable aliment, and when existing, may be palliated or removed by the judicious exhibition of the mineral acids, by the carbonat of soda or potass, and by the aromatic spirit of ammonia in combination with bitters. Whenever the patient perceives any tendency to plenitude in the vascular system, he should rigidly adhere to an antiphlogistic regimen, and occasionally take some purgative, such as the submurlate of mercury and jalap, conjoined with a little ginger or any other aromatic. At all times the bowels should be kept regular,

> * B. Antimon. Tartar. 3j. Spirit. Camphoræ 3ss. Aq. Fervent. Oj. M.

-ORDER III.

PALPITATION.

and one or two daily evacuations be procured. Some relief possibly may be obtained by keeping up a permanent counter-irritation and discharge on the surface, as near as possible to the seat of the disease by means of a perpetual blister, or by a seton passed through the integuments over the region of the heart. Warm bathing, and friction of the extremities might also prove useful by promoting circulation in the limbs, and determining to the surface of the body, thereby diminishing the fullness of the heart and large vessels. As a medicine, pills composed of carbonat of soda, sulphat of iron and extract of gentian may be taken twice a day with an infusion of ginger.

PALPITATIO, OR PALPITATION.

THIS disease consists in a vehement and irregular motion of the heart, and is induced by organic affections, a morbid enlargement of the heart itself, or of the large vessels, a diminution of the cavities of its ventricles from inflammation or other causes, polypi, ossification of the aorta or other vessels, plethora, debility or mobility of the system, mal-conformation of the thorax, and many of the causes inducing syncope.

During the attack, the motion of the heart is performed with greater rapidity, and generally with more force than usual, which is not only to be felt with the hand, but may often be perceived by the eye, and in a few instances even be heard; there is frequently dyspnœa, a purplish hue of the lips and cheeks, and a great variety of anxious and painful sensations.

In some instances the complaint has terminated in death, but in many others it is merely symptomatic of hysteria, and other nervous disorders.

In the treatment of this disease, it should be our study, if possible, to find out the exciting cause, and to remove this. If it arises from plethora, bleeding with purgatives and the rest of the antiphlogistic course should be adopted : if from debility, bitters with chalybeates and cold bathing, &c. will be proper; when symptomatic of any nervous disorder, æther, castor, musk, and other antispasmodics, conjoined with tonics, will be advisable.

As the disease, however, arises from an organic affection of the heart itself in many instances, or of the aorta, or other large vessels connected with it, all that may be in our power in such cases will be to caution the patient against exposing herself or himself to such circumstances as may increase the action of the sanguiferous system, particularly fits of passion, sudden surprises, violent exercise, or great exertions the body.

CLASS II.

ASTHMA.

THIS disease is a spasmodic affection of the lungs, which comes on by paroxysms most generally at night, and is attended by a frequent, difficult, and short respiration, together with a wheezing noise, tightness across the chest, and a cough; all of which symptoms are much increased when the patient is in a horizontal position.

Asthma rarely appears before the age of puberty, and seems to attack men more frequently than women, particularly those of a full habit, in whom it never fails, by frequent repetition, to occasion some degree of emaciation. Dyspepsia always prevails, and appears to be a very prominent feature in the predisposition. Its attacks are most frequent during the heats of summer, and in winter when heavy fogs or sharp cold winds prevail.

When the disease is attended with an accumulation and discharge of humours from the lungs, it is called the humid asthma; but when it is unaccompanied by any expectoration, it is known by the name of the dry or spasmodic asthma.

On the evening preceding an attack of asthma the spirits are often much affected, and the person experiences a sense of fulness about the stomach, with lassitude, drowsiness, and a pain in the head. On the approach of the succeeding evening he perceives a sense of tightness and stricture across the breast, and a sense of straightness in the lungs impeding respiration. The difficulty of breathing continuing to increase for some length of time, both inspiration and expiration are performed slowly, and with a wheezing noise; the speech becomes difficult and uneasy, a propensity to coughing succeeds, and the patient can no longer remain in an horizontal position, being as it were threatened with immediate suffocation.

These symptoms usually continue till towards the approach of morning, and then a remission commonly takes place; the breathing becomes less laborious and more full, and the person speaks and coughs with greater ease. If the cough is attended with an expectoration of mucus, he experiences much relief, and soon falls asleep.

When he awakes in the morning, he still feels some degree of tightness across his breast, although his breathing is probably more free and easy, and he cannot bear the least motion without rendering this more difficult and uneasy; neither can he continue in bed, unless his head and shoulders are raised to a considerable height.

Towards evening he again becomes drowsy, is much troubled with flatulency in the stomach, and perceives a return of the difficulty of breathing, which continues to increase gradually, till it becomes as violent as on the night before.

After some nights passed in this way, the fits at length moderate, and suffer more considerable remissions, particularly when they are attended by a copious expectoration in the mornings, and that this continues from time to time throughout the day; and the disease going off at last, the patient enjoys his usual rest by night without further disturbance.

During the fits the pulse is not usually much affected, but in a few cases there is a frequency of it with some degree of thirst, and other febrile symptoms. In some persons the face becomes turgid and flushed during the continuance of the fit, but more commonly it is pale and shrunk. Urine voided at the beginning of a fit is generally in considerable quantity, and with little colour or odour; but after the fit is over, what is voided is in the ordinary quantity, of a high colour, and sometimes deposits a sediment.

Congestions of blood, or of serous and pituitous humours in the lungs, noxious vapours arising from a decomposition of lead or arsenic, impure and smoky air, cold and foggy atmosphere, sudden changes of temperature, scrofulous, rheumatic, gouty, psoric and scorbutic acrimony; dyspepsia or irritation in some of the abdominal viscera, but particularly in the stomach; irritation of the bronchial system by aërial acrimony or other causes, suppression of longaccustomed evacuations, frequent catarrhal attacks, general debility, water in the chest, aneurisms, polypi, or concretions of grumous blood in the large vessels, and the like, are the causes from which this formidable disease may arise in different individuals. In some instances it proceeds from an hereditary predisposition, and in others from mal-conformation of the chest.

Asthma having once taken place, its fits are apt to return periodically, and more especially when excited by certain causes, such as by a sudden change from cold to warm weather, or from a heavier to a lighter atmosphere; by severe exercise of any kind, which quickens the circulation of the blood; by an increased bulk of the stomach, either from too full a meal or from a collection of air in it; by exposures to cold, obstructing the perspiration, and thereby favouring an accumulation of blood in the lungs; by violent passions of the mind; by disagreeable odours, and by irritations of smoke, dust, and other subtile particles floating in the air.

A consequence of convulsive motions is the habit of repetition the muscles have contracted by laws peculiar to the animal economy; so asthma is believed to depend frequently upon this cause.

The proximate or immediate cause of the disease has by Dr. Cullen, and by most other writers, been supposed to be a preternatural or spasmodic constriction of the muscular fibres of the bronchiæ, which not only prevents their being so dilated as to admit of a free and full inspiration, but also gives them a rigidity, which interferes with a free and full expiration.

This doctrine has, however, been disputed by Dr. Bree, who, in a very ingenious treatise on this disease, offers it as his opinion, that irritation seated within the air-cavities, and arising either from an effusion of serum, or from aërial acrimony, is the true proximate cause of convulsive asthma. The mucus which is excreted in the course of the disease, and which has been looked upon by Dr. Cullen and others, as only an effect, Dr. Bree views as a prominent cause of the paroxysm; or, when it is absent, only yielding to a different cause equally irritating to the organ, and exciting spasmodic contractions of the respiratory muscles.

Dr. Darwin says, that whatever may be the remote cause of the paroxysms of asthma, the immediate cause of the convulsive respiration, whether in the common asthma, or in what is termed the convulsive, which are perhaps only different degrees of the same disease, must be owing to violent voluntary exertions to relieve pain, as in other convulsions; and the increase of irritability to internal stimuli, or of sensibility during sleep, must occasion them to commence at this time.

The sudden accession of the paroxysms generally after the first sleep, their returning at intervals, and the sense of constriction about the diaphragm, occasioning the patient to get into an erect posture, and to fly for relief to the cold air, will readily distinguish asthma from other diseases.

If the attacks of asthma are neither frequent nor severe, the constitution unimpaired and the patient is young, there may be a possibility of removing the disease entirely; but where it comes on at an advanced period of life, has frequent paroxysms, and proceeds either from an hereditary predisposition, or from a condition of the body subject to serous defluxions, it will be impossible to eradicate it. By changing into other diseases, as consumption and hydrothorax, or by occasioning an aneurism of the heart, or of some large vessel, it is apt to prove fatal; but without such occurrences it is by no means attended with much danger, although it may seem in many instances to threaten almost immediate death by suffocation. Anasarcous swellings of the lower extremities, and some degree of diabetes, are complaints which frequently attend on asthma, where it has been of long duration.

The respiration becoming suddenly quick and short, the pulse weak and irregular, paralysis of the arms, great depression of strength, a scanty secretion of urine, and frothing at the mouth, indicate extreme danger.

The inspection of dead bodies has thrown but little light either on the nature or cause of this disease. A series of observations from Morgagni, and the works of many other anatomists, have however proved the existence of extravasated serum in the vesicles of the lungs of asthmatics, in most instances. Where the disease has been of long continuance, various morbid affections of the system have been discovered on dissection.

In the treatment of asthma, we should endeavour to moderate the violence of the paroxysms, and when they are subsided, to hinder their recurrence. With the view of preventing any danger from the difficult transmission of blood through the lungs, and of obviating the plethoric state of the system, which might be supposed to have a share in producing a turgescence of the blood in the lungs, it is a frequent practice to draw off blood during the paroxysm; but bleeding has proved highly injurious in almost every instance of the disease, by delaying the expectoration, and is certain to be attended with bad consequences, where asthma has arisen in elderly persons, or has been of long standing. In full plethoric habits, possibly cupping, or applying several leeches to the chest, might afford some relief.

On blood-letting, Dr. Bree makes the following judicious observations: "Many doubts," he says, "occur on the propriety of bleeding in any species of this disease. Before the pulmonary vessels have attempted to relieve themselves by their exhaling orifices, blood may possibly be drawn with advantage; but when effusion has taken place, a certain debility is indicated, and a loss of contractile power in the coats of the vessels, which prudence will rather submit to during the fit, and attempt to remedy in the intermission. In this state of the disease, nature pursues the path best adapted to her circumstances; the escape of serous fluid gradually relieves the vessels, and respiration and absorption must be relied on, with a salutary cough, to clear the air-cells of the lymph. If evacuations of blood are directed, the sudden depletion of the vessels will leave their coats without the stimulus necessary to produce a contraction equal to the space which the blood has occupied; the heart will participate in the injury, and will also be deficient in vigour of contraction. If, therefore, blood is to be taken away, it should be drawn from the vessels at intervals, and in small portions, which would allow of the contractile power being exerted, in proportion as the vessel loses its contents, and would not finally take so much fluid away as would leave it without the stimulus of distention, so essential to the return of health.

"But bleeding is an imprudent operation in every species of asthma, unless it be the second. In the first species, I have repeatedly directed it; but have never had reason to think that the paroxysm was shortened an hour by the loss of blood; and I have often been convinced, that expectoration was delayed, and more dyspnœa remained in the intermission, than was common after other paroxysms. In old people who have been used to the disorder, it is certainly injurious. In the second species there are occasional topical inflammations, which this operation may relieve; but if it is carried far, there is the strongest reason to apprehend that the patient may be plunged into asthma of the first species."

That the reader may have a clear idea of Dr. Bree's meaning, it is necessary to say, that he divides the convulsive asthma into four species:

The first species arising from pulmonic irritation of effused serum.

The second species, arising from pulmonic irritation of aerial acrimony.

The third species, arising from abdominal irritation in the stemach, uterus, or other viscera,

CLASS II.

The fourth species, secondary and dependant upon habit, after irritation is removed from the thoracic or abdominal viscera.

Purging is attended with the same injurious effects as bleeding, in all species of this disease; but as asthmatics are hurt by an accumulation or stagnation of matters in the alimentary canal, so costiveness must be obviated by a proper attention to diet; and where this proves insufficient, by the employment of gentle laxatives, such as magnesia, with the addition of a few grains of rhubarb. During a paroxysm, costiveness may be removed by an emollient clyster with an addition of assafœtida,* or the ol. terebinthinæ, which proves so efficacious in hysteria.

It might be attended with some danger to administer an emetic during a paroxysm of the asthma, particularly where the respiration is considerably impeded, the patient's strength much exhausted, or where there are symptoms of inflammation.

Blistering the chest and issues have been much employed in asthmatic cases, but they seem only to be serviceable in those which have arisen from the stoppage of some long-accustomed or habitual discharge, or in the complicated cases of old people. In pure spasmodic asthma they have not been found either to prevent or relieve the fit.

To moderate the severity of the paroxysm in asthma, we cannot employ a more powerful and efficacious mean of relief than the inhaling of warm steam frequently from an inhaler, or the spout of a tea-pot. An infusion of chamomile flowers, with the addition of a little æther, may be used on the occasion.

In spasmodic asthma, smoking tobacco has in some cases proved very beneficial. Of late the stramonium, or thorn apple, has been much employed in the same manner in spasmodic asthma, and from the striking relief procured by it, has excited considerable attention. The roots of the plant are chiefly used; these after being dried in the shade, and beaten so as to separate the fibres, are to be cut into small pieces, and to be smoked in a common tobacco pipe. The smoke is to be drawn as much as possible into the chest, where it usually occasions some degree of heat, followed by expectoration. There can be no doubt that it acts as a narcotic; but I have observed it to produce more powerful effects on the disease in question than the smoke of tobacco. As some unpleasant consequences have, however, attended on an improper use of stramonium, it has been suggested that every good property of this plant may be expected from a similar use of the common white poppy heads; the smoke of which, whether swallowed or inhaled, must be equally anodyne and less deleterious. Similar effects would probably re-

> * R. Decoct. Malvæ Compos. Misturæ Assafætid. ää 3v. Ol. Ricini 3ss, M. ft. Enema.

sult from the dried leaves of digitalis, and particularly in that species of asthma connected with ædematous ankles, irregular pulse, and other symptoms of hydrothorax.

Under the supposition that asthma arises frequently from predisposition, or from a preternatural mobility or irritability of the lungs, antispasmodics have been much used to moderate the paroxysms. Of this class, æther and opium have been found most useful, and particularly the latter; but its value is frequently much enhanced by combining it with the former, as below.*

These medicines seem, however, to have no certain efficacy in shortening the paroxysms, except in those cases where the disease arises from a preternatural mobility or irritability of the lungs, or is continued from habit. In these instances they may prove highly serviceable, but in no others. The fetid gums, particularly assafœtida,[†] have also been much employed in those cases of asthma, where spasmodic difficulty of breathing is obvious.

Dr. Bree mentions, "that having been afflicted with asthma, he took during a paroxysm of the first species, four grains of solid opium, which produced nearly an apoplectic stupor for two days. After a few hours, the most debilitating sickness came on, with incessant efforts to puke. The labour of the respiratory muscles was abated, but the wheezing evidently increased; a countenance more turgid than usual, and intense head-ach, attended. The pulse was increased in strength and quickness for a few hours, but then sunk into great weakness."

He further observes, "that the paroxysm showed itself four hours earlier than usual the next day, and two grains more were taken when it was perceived to commence; respiratory labour seemed again to abate, but the anxiety increased to an alarming degree, as the stupor became less. The pulse was now weaker, and frequently irregular. Loose motions succeeded, and a general sweat. The energy of the paroxysm then revived with exquisite distress. A medical friend, who attended with great care to the progress of these trials, became alarmed and endeavoured to promote puking, without effect. Blisters were applied, and draughts of vinegar and pepper were given, interposed with strong coffee and mustard. The patient was at last brought back to a state more usual in former paroxysms; but with every care, the exacerbations were no fewer than nine, before expectoration, becoming gradually more copious, concluded the fit. Notwithstanding the bad success of this experiment, opium was used in another paroxysm, after an active vomit, and bad consequences still ensued, though not so extensively."

47

- R. Misturæ Camphor. 3x. Æther. Sulphuric. M. xxx.-L. Tinct. Opii M. x. M.
 - Tinct. Opii M. x. M. ft. Haustus 4ta vel 6ta quaque hora sumendus.
- † R. Misturæ Assafætidæ. — Camphoræ äå 3vj. Æther. Sulph. M. xxx.
 - Æther. Sulph. M. xxx. Tinct. Opii M. v. M. ft. Haustus quartis vel sextis horis capiendus.

As the free passage of air to and from the lungs is obstructed in the first species of asthma, by a lodgment of mucous matter, the expulsion of this should be promoted by pectorals, such as gum ammoniac, squills, &c. combined as below,* or as prescribed under the head of Peripneumony; but oily demulcents ought to be avoided, as being injurious. A decoction of madder-root has in some cases been used as an attenuant and expectorant with a good effect.

In most cases of asthma, dyspepsia is a prominent symptom, and the patient is much troubled with flatulency of the stomach, acidities, and other symptoms of indigestion. To remove these, it will be necessary to make use of absorbents with stomachics and bitter infusions, as recommended under the head of Dyspepsia. Dr. Bree observes, that chalk and opium will astonish the asthmatic, by the excellence of their effects, when the irritation proceeds from dyspepsia of the first passages only. Vinegar separately exhibited, was likewise found by him to counteract the flatulence and distention of the stomach.

Diaphoretics, such as tartarised antimony, &c. are a class of medicines which may prove useful in that species of asthma which is dependant upon pulmonic irritation of aerial acrimony, by promoting exhalation from the vessels of the lungs. Small doses of opium may be conjoined with a good effect, as in the pulv. ipecac. c. and the patient should not be subjected to the influence of irritating causes, such as are known to exist in towns and manufactories. Warm pediluvia may likewise be ordered.

The digitalis is a medicine which has lately been administered in asthma. In the fourth volume of the Medical and Physical Journal, page 329, mention is made of a case by Dr. Sugrue, of Cork, in which its salutary effects were speedily and decisively produced. The tincture (as advised to be prepared by Dr. Darwin) was the preparation had recourse to, and this was administered in doses of fifteen drops, repeated twice a day. We are informed, that when his patient applied for advice, he was pale and emaciated; com-

R. Misturæ Ammon. Ziv. Oxymel. Scillæ Züj.

Vin. Antimon. M. l. Acidi Acetic. 3ss. M. ft. Mistura cujus sumat Cochl. ij. subinde vel urgenti tusse aut dyspnœa. Vel

R. Misturæ Ammoniac. Zi. Liquor. Ammon. Acetat. 3ij. Atimon. Tartarizat. M. xv. Syrup. Tolutan. 3i. M. ft. Haustus sextis horis adhibendus.

- Vel
- R. Pilul. Scillæ Compos. gr. x. fant pilulæ duæ sextis horis eapiendæ.

R. Gum. Ammon. 3ij. Pulv. Scillæ. 3j. Sapon. Hispan. Bij,

Vel

Bals. Sulph. Anisat. q. s. M. fiant Pilulæ Lx. quarum sumat æger in.

pro dos.

Vel

R. Gum. Ammoniac. 3jss. Acidi Benzoici 3j. Bals. Peruv. M. 3v. ______ Sulphuret. q. s. M. et in Pilul. 3ij. e singula drachma divid. Capiat iij. mane et vespere.

plained much of a sense of suffocation and tightness about the chest; he scarcely slept, but after dozing about an hour on going to bed he awoke very much oppressed, was obliged to sit up in the bed during the remainder of the night, and very often believed that he could not live until morning. His pulse was about 120, and very feeble.

Dr. Sugrue states, that he put him under a course of the digitalis, as just mentioned. As he lived in a remote part of the city, he did not see him again for a fortnight; at the end of which time he again called upon him. The remarkable change which had taken place in his appearance was astonishing; he had got rid of the wheezing and oppression at his chest; his countenance was much fuller, and his complexion was much less pale; his pulse was about 90, and tolerably strong. It appears from the account the patient gave of himself, that after he had taken the medicine about three days, he no longer felt himself obliged to sit up at night, but was able to take a comfortable nap, after which he felt himself refreshed, a sensation with which he had been for some months unacquainted. At the expiration of a week he could sleep five or six hours, and his appetite and strength improved in the same proportion: he no longer experienced the necessity of stopping to take breath on ascending an eminence. From continuing the medicine, he was, at the time of making this report, in better health than he had been for ten years before.

We are further informed by Dr. Sugrue, that in every other case of asthma in which the digitalis was exhibited by him, the most violent symptoms were mitigated, and the general state of health visibly improved. One effect which took place in every patient, and which particularly attracted his attention, was, that the expectorationed was diminished, and at the same time the necessity of it seemed to be removed, which showed how different its action was from that of antimonials. Another striking difference between its action and that of antimonials was, that it appeared less efficacious in relieving the symptoms of asthma, in those cases in which it produced nausea or vertigo. The digitalis in conjunction with opium, by suspending the symptoms, has been found highly serviceable in cases of spasmodic asthma.

It does not admit of the smallest doubt but that a combination of digitalis with opium has proved highly advantageous in spasmodic ashma when given in the dose of half a grain of each every four or five hours. I have tried it, and found it to answer in two or three cases. In the pituitous asthma, squill combined with foxglove* might be more advisable.

* R. Pulv. Digitalis gr. vj. Pilul. Scillæ Compos. Jij. Svrup. Tolutan. q. s. M.

Syrup. Tolutan. q. s. M. ft. Massa in pilulas xij. distribuenda quarum unam capiat ter quaterve in die. In addition to the means which have been recommended to be employed during a fit of asthma, it may be necessary to mention, that recourse has been had to the assistance of pneumatic medicine, and that the gases, or factitious airs, have been much used by a few physicians, but more particularly by the late Dr. Beddoes and Dr. Thornton. By the former of these gentlemen we are told, that such is the miraculous effect of oxygen, vital or dephlogisticated air, when applied in asthma, that no sooner does it touch the lungs, than the livid colour of the countenance disappears, laborious respiration ceases, and the functions of all the thoracic organs go on easily and pleasantly again.

Of pneumatic remedies, Dr. Bree speaks with little confidence as to their efficacy in curing asthma. He however proposes oxygen as an auxiliary with other means of relief in that species arising from mucous irritation. In the dry asthma, oxygen was observed by him to be manifestly hurtful, and hydrogen and hydrocarbonate were tried without benefit.

Such are the remedies to be employed during a paroxysm of asthma; but in the intermissions we should have recourse to tonics, such as the cinchona bark, bitter infusions, chalybeate waters, and preparations of iron, particularly the ferri carbonas, and ferri sulphas, various formulæ of which will be found under the head of Dyspepsia. To assist the effects of these remedies, cold bathing may be used during the intermissions; and where this cannot be obtained, washing the breast frequently with cold water, may probably be of some service. In addition to other tonics, exercise either in swinging, sailing, riding in a carriage, or on horseback, but particularly the latter, together with a change of air, will be beneficial to asthmatics: they should try different situations until by perseverance one is found out to live in, in which the disease is rendered less distressing, or is entirely removed. Their clothing should be warm.

Whatever preparation of iron we may employ, it should always be given in small doses at first, increasing the quantity by degrees. If heat, or any other unpleasant symptom, is occasioned by it, its use must be suspended for a time, and saline draughts with opium be substituted. A want of firmness in continuing the use of tonics, when properly indicated, is however a great source of their discredit. In cases of some temporary inconvenience being experienced from employing any particular medicine, or form, the practioner, should change it for another, never abandoning the general intention of strengthening the system, and thereby preventing a return of the disease.

As in many cases of asthma, and perhaps in the great majority of them, some effusion of serum into the lungs takes place, and the disease being long protracted, particularly at an advanced age, is very apt to terminate in hydrothorax, it would appear that the digitalis combined with the other remedies which have been mentioned, during the intervals of the paroxysms, will be a very judicious mode of treatment. Indeed its diuretic powers on such occasions have, in some cases, produced a happy effect.

During the intervals of asthmatic paroxysms, the bowels are to be kept open and regular by gentle aperients, such as rhubarb, magnesia and manna, and all exciting causes are carefully to be avoided. The flatulency accompanying asthma is to be relieved by alkalies and absorbents, various formulæ of which are inserted under the head of Dyspepsia. Sometimes a small portion of acetous acid will remove flatulency.

Emetics by their determining the blood from the lungs to the surface of the body, and their supposed power of assisting expectoration, have been thought highly useful in all species of asthma, except that which depends on habit. A vomit given in the evening, when a fit has been expected to come on in the night, has in some instances appeared to prevent its attack. It therefore seems an advisable practice to make use of gentle emetics during the intervals of the paroxysms, and to repeat them from time to time. Ipecacuanha being milder and more certain in its operations than any of the preparations of anatomy should have a preference given to it.

A dry and settled atmosphere is most friendly to asthmatical people not only because it is free from impure vapours, but also as having more elasticity to press upon the vesicles of the lungs. While some asthmatical persons cannot live, however, with any comfort, in the atmosphere of large cities; there are others again who feel themselves better in an air replete with gross effluvia, and breathe with greater ease in a crowded room where there are candles and a fire. Indeed the removal from a cold to a warm climate is sometimes found beneficial.

In every species of asthma the patient's diet should consist of such things as are light, and easy of digestion, carefully avoiding, at the same time, whatever may tend to generate flatulency; and as many kinds of vegetables are apt to be attended with this effect, they are almost all improper. Animal food of the lightest kind, taken in a moderate quantity, so as not to overload the stomach, will be the most proper for asthmatics; and for ordinary drink, they may use toast and water, or other cool watery liquors. All vinous, spirituous, and fermented liquors will be injurious to them. Tea will likewise be improper, from its being usually drank warm, and from its supposed power of weakening the nerves of the stomach. Coffee has been employed in asthma with much advantage when taken in a powerful dose. In the pure spasmodic kind, if made so strong as an ounce to the cup, without milk or sugar, and repeated, if necessary, at the distance of a quarter or half an hour, the fit has been entirely removed; and this practice has been continued by patients labouring under the disease for years, affording certain relief to their paroxysms. Some practitioners have, however, disapproved of the use of coffee.

Garlic is a vegetable production which is found of service to asthmatical people. Acids usually agree with them.

HYDROPHOBIA, RABIES, OR CANINE MADNESS.

THE commencement of hydrophobia is marked by unusual anxiety, timidity and sighing, severe pain in the epigastric region, difficult and painful deglutition of all liquids accompanied by a sense of suffocation, dryness of the tongue and fauces, a-small weak pulse, and slight pyrexia: its progress and close, by continual watching, laborious respiration, intolerance of light and the motion of air, a discharge of viscid saliva from the mouth, and not unfrequently by convulsions.

The disease arises from the introduction of a small portion of the poison by the bite of a rabid animal, and that commonly of the canine or cat kind, as being those which are most domesticated. Some of the old writers have asserted, that it has occurred from the contact of the saliva, without the intervention of the poison of a rabid animal with the skin, independently of any bite or the infliction of any apparent injury; but the possibility of this I much doubt. At any rate, the occurrence is to be considered as very rare indeed.

There can be no doubt, however, but that symptoms exactly resembling those of the genuine rabies canina have arisen in the human body from other causes. Local irritation from wounds in irritable habits, especially when conjoined with a perturbed state of the passions, and also violent affections of the mind, independently of corporeal injury in hysterical and hypochondriacal constitutions have at times produced all the pathognomic symptoms of canine madness. Violent alternations of heat and cold, and all other causes which induce great debility, and at the same time increase the irritability of the system, have also at times proved adequate to the production of symptoms exactly corresponding with those of rabies. Such cases have been denominated by medical writers, spontaneous hydrophobia.

A few have gone so far as to doubt the existence of this affection, as arising from the bite of a rabid animal, contending that all the phenomena witnessed in this terrific malady may be referred to nervous irritation, and are wholly independent of the saliva, erroneously, they think, considered poisonous, but the fallacy of this hypothesis has been most satisfactorily ascertained.

Many have doubted whether madness can arise in animals without preceding contagion. Some cases recorded by M. Rossi in the Mem. de l'Académie de Turin, tom. 6th, evidently demonstrate, however, that animals previously healthy become capable, when enraged or irritated to a high degree, of communicating disease by their bite ; a circumstance which, although long credited by the vulgar, wanted the support of direct evidence to establish it satisfactorily.

The fact of rabies sometimes arising spontaneously, appears to be

decisively established by Mr. James Gillman,* for he records an instance where a dog that was chained in a yard, without any kind of intercourse with animals capable of inoculating the disease upon him, had it in its genuine form, which was verified by the effect produced by his saliva.

Food of a highly putrid nature, a deficiency of water to assuage thirst, severe exercise during very sultry and dry weather, and a certain state or peculiarity in the atmosphere similar to what produces epidemics of other kinds in the brute species, may possibly be capable of giving rise to madness in the canine and cat species, as well as a long continued worrying of the animal. Some physicians, however, are disposed to dispute the efficiency of these remote causes and maintain the actual infection from a diseased animal, by an inoculation of the poison, to be the sole exciting cause. There are, however, strong presumptive proofs that rabies does originate spontaneously in some quadrupeds; and carnivorous animals seem most, if not alone, liable to it as a spontaneous disease.

It does not appear, however, that madness is so prevalent among dogs in warm climates as in cold ones; for, during a residence of many years in the West Indies, I never met with a single occurrence of the kind.

We are also informed by various writers that canine madness is a stranger to South America, and according to the testimony of Volney[†] it is equally unknown in Egypt and Syria. Mr. Barrow[†] also tells us, that notwithstanding the heat of the climate at the Cape of Good Hope, and though the dogs are fed in the interior by the Kaffers on meat in a highly putrid state, still this disease is unknown there.

The disease seems to arise from a specific contagion, which, being once produced by causes unknown, continues to be propagated by the intercourse which dogs have with one another. It is alleged that the distemper is not communicable from one hydrophobous person to another, by means of a bite or any other way; but this seems to require further confirmation.

The possibility of re-producing this disease by inoculation of the quadruped with virus secreted in the human system, had long remained a doubtful fact, having often been tried without success; but this point seems now determined by Messrs. Magendie and Breslet, having succeeded in affecting a dog with rabies, by inoculating him with the saliva of a man under that disease.

We have no proof that any of the secretions of a rabid animal but the saliva can excite hydrophobia. It is known to a certainty, that the specific poison of rabies exists in the saliva, but it has been a question how far the fluids and solids have been generally con-

+ See his Travels, vol. i.

§ See London Medical Repository, vol. iv. p. 35.

^{*} See his Dissertation on the Bite of a Rabid Animal.

t ______ into the Interior of Africa from the Cape of Good Hope.

taminated. The experiments of Mr. Gillman have furnished results which go far to prove that the infecting material of rabies is hardly to be found but in the saliva.

A large portion of such persons as have really been wounded by the bite of a rabid animal are never affected with the disease. Mr. Hunter mentions an instance of twenty persons being bitten by the same dog, and only one was seized with it It is therefore obvious that different persons are not alike predisposed to be acted upon by the same contagion, and likewise that the predisposition to receive contagion varies in the same person at different periods. The depressing passions, as well as other causes producing debility, probably may predispose the system to the action of this virus.

In the canine and cat species about seven or eight days may be considered as a fair average of the shortest period in which hydrophobia shews itself after the animal is bitten, and six or seven weeks the longest period from the date of the bite. In the human species, only a few days have in some instances elapsed previous to the symptoms showing themselves; but the most common time of their appearance is from twenty to forty days after the bite. There are no well-authenticated instances of the poison lying dormant longer than eleven or twelve months; and we may therefore consider a person pretty safe at the expiration of a year without any symptom appearing.

In the cases quoted by authors where canine madness is said to have occurred at the distance of many years from the communication of the supposed poison, we may justly consider them either as instances of spontaneous hydrophobia as before mentioned, or of such other diseases as occasionally exhibit the anomalous symptoms of an inability to swallow fluids, and an aversion to the sight of them: the poison of a rabid animal has had no share in their production. The frequent occurrence of an aversion to fluids, and of great difficulty in swallowing them in women affected with hysteria, have been noticed by many writers, and some of these facts demonstrate that all the symptoms of canine madness have been brought on by violent affections of the mind in irritable and delicate habits. The fatal termination of some of these instances, tends further to confirm the strictness of analogy between rabies and hysteria. Possibly some cases also of tetanus, in which there has been much local irritation in an excitable habit, conjoined with a perturbed state of the passions, may have been mistaken for hydrophobia, by exhibiting symptoms exactly corresponding with those of rabies canina.

Hydrophobia in a dog is attended with the following appearances. He generally shows some marked deviation from his accustomed habits. In those which are domesticated, as lap dogs, some strange peculiarities have been observed, as the picking up of the different little objects, such as paper, thread, straw, &c. or any thing which may happen to be presented to their notice. Sometimes they show a depraved appetite and eat their own ex-

ORDER III.

crement, or lap their own urine. Still, however, in this stage, they seldom attack any person unless irritated to it. Although a diseased dog often observes the usual obedience to his master, and evinces the same attachment, still he is usually extremely irritable, and always treacherous, suffering any one to fondle him, but suddenly snaps or bites with the smallest provocation. In the progress of the disease, his eyes sometimes become inflamed, a purulent discharge issues from the lids. Instead of barking, he often makes a dismal howl. In many instances, he will show not the least dread of fluids (for this symptom does not invariably exist, although it has generally and popularly been considered as marking the disease,) and frequently he will even eat with a voracious appetite, but mad dogs have usually a listless and melancholy appearance.

As the disease advances, the animal becomes extremely anxious and impatient and has an inordinate desire to gnaw every thing around him. When chained, or confined, he uses his utmost endeavours to break loose, and if he succeeds, he wanders about seeking other animals to bite, particularly some of his own species. It has before been observed, that frequently he does not avoid water, but laps it greedily; still in this stage of the disease, he is often deprived of the power of swallowing it. Very often he has the appearance of being paralytic behind, and labours under an inflammation in his bowels, which occasions him to sit on his rump, seemingly in great pain. In the last stage, all the preceding symptoms are highly aggravated: he now becomes very feeble, his jaws drop as if paralysed, and the saliva runs from his mouth, he wanders or rather staggers about with scarcely the power of biting, and at length being exhausted by disease, generally dies on the fourth or fifth day from its commencement.

In the human species, the general symptoms attendant upon the bite of a mad dog, or other rabid animal, are:

The part bitten, after some time, begins to be painful; then come on wandering pains, with an uneasiness and heaviness, disturbed sleep and frightful dreams, accompanied with great restlessness, sudden startings and spasms, sighing, anxiety, and a love of solitude. These symptoms continuing to increase daily, the cicatrix of the wound becomes hard and elevated, a peculiar tingling sensation is felt in the part, and pains begin to shoot from the place which was wounded, all along up to the throat, with a straitness and sensation of choking, and a horror and dread at the sight of water and other liquids, together with tremors. The person is, however, capable of swallowing any solid substance with tolerable ease; but the moment that any thing in a fluid form is brought in contact with his lips, it occasions him to start back with much dread and horror, although he labours, perhaps, under great thirst at the time.

This appears to be a circumstance peculiar to the human race; for rabid animals do not evince any dread of water. It has indeed

been remarked by a late writer,* (and very justly in my opinion) that the dread expressed, is not of the water, but of the act of deglutition. It may, however, be said that the very sight of water produces this dread, but in that case, the sight of the water associates with it, the idea of deglutition.

Many other practitioners are also of opinion that this peculiar symptom or starting back with horror at the sight of water and other fluids, does not proceed from any dread of them, but from the fear of swallowing them, owing to the diseased state of the parts in consequence of inflammation. To swallow liquids, a greater contraction of the muscles of deglutition is requisite than to get down solids, and of course it produces a higher degree of pain and spasm, which explains the greater capability in the patient of being able to swallow solid substances than fluids.

Dr. Vaughan, who has favoured the public with his opinions on hydrophobia, denies, however, that the excruciating pain, which never fails to attend every attempt to drink, is felt in the fauces and throat. He says, that it is the scrobiculus cordis which is principally affected, this being the part to which the patient always applies his hand. From this circumstance, therefore, from the presence of risus sardonicus, from the muscles of the abdomen being forcibly contracted, and from the sense of suffocation which seems to threaten almost immediate death, he is led to think, that in hydrophobia a new sympathy is established between the fauces, the diaphragm, and the abdominal muscles.

Dr. Rush, from some appearances which he observed on dissecting a boy who died of hydrophobia, from the bite of a mad dog, has been induced to suppose that it is the temporary closure of the glottis which produces the dread of swallowing liquids; hence the reason why they are taken in suddenly and at intervals. The same danger and difficulty attend the swallowing saliva; and hence, he thinks, the symptom of spitting proceeds, which has been so often noticed in hydrophobia. In the case here alluded to, the morbid appearances were as follow: the epiglottis was inflamed, and the glottis so thickened and contracted, as barely to admit of a probe of the common size. The trachea below it was likewise inflamed and thickened, and contained a quantity of mucus in it. The œsophagus exhibited no marks of the disease, but the stomach had several inflamed spots upon it.

Dr. Parry is of opinion,[†] that the part which is primarily affected, so as to give rise to the symptom denominated hydrophobia, is not the pharynx, œsophagus or stomach, but the upper portion of the trachea together with other parts of the apparatus concerned in the function of respiration.

In the course of the disease a vomiting of bilious matter comes on, and an intense high fever ensues, attended with continual

^{*} See Dr. Marshall's Anatomy of the Brain, p. 80.

⁺ See his Cases of Rabies Contagiosa and Tetanus.

CANINE MADNESS.

ORDER III.

watching, great thirst, dryness and roughness of the tongue, hoarseness of the voice, and the discharge of a viscid saliva from the mouth, which the patient is constantly spitting out; together with spasms of the genital and urinary organs : in consequence of which the evacuations are sometimes forcibly ejected. In general, he is incapable of enduring light, or the motion of air; his respiration is laborious and uneasy, but his judgment is unaffected, and as long as he retains the power of speech, his answers are distinct. In some few instances, a severe delirium arises, and closes the tragic scene; but it more frequently happens, that the pulse becomes tremulous and irregular, that convulsions arise, and that nature, being at length exhausted, sinks under the pressure of misery.

Our prognostic in this disease must always be unfavourable, as in most instances, all means whatever have proved ineffectual. Death commonly takes place about the third or fourth day from the first appearance of the symptoms.

The appearances to be observed in the human species on dissection in hydrophobia are unusual aridity of the viscera and other parts; marks of inflammation in the lower portion of the esophagus and cardiac extremity of the stomach, and even in the stomach itself. Some marks of inflammation are likewise to be observed in the brain, consisting in a serous effusion on its surface, or in a redness of the pia mater; which appearances have also presented themselves in the dog. Now and then we meet with an accumulation or effusion of blood in the lungs. In some cases of dissection, not the least morbid appearance has been observed either in the fauces, diaphragm, stomach, or intestines. The poison has therefore been conceived by some physicians to act upon the nervous system, and to be so wholly confined to it, as to make it a matter of doubt whether the qualities of the blood are altered by it or not, or whether the poison at all enters the system by the absorbents. As far as my knowledge extends, the lymphatic glands in the course of absorption have never been found diseased. On the developement of the symptoms of hydrophobia, the pain beginning in the bitten part, appears indeed to follow rather the course of the nerves than that of the absorbents.

On opening rabid animals, slight marks of inflammation about the epiglottis and pylorus, with occasionally some livid marks in the villous coat of the stomach, are now and then to be observed, but sometimes no appearances of inflammation either in the stomach or elsewhere are to be observed on inspecting the bodies of these animals.

As in rabies, when once manifested in the system, the power of medicine and all human skill have failed in most instances, our views should be early directed to prevent the accession of the disease, and for this purpose the most effectual is excision of the wounded part, with free ablution and scarifications. Immediately, therefore, on the infliction of the bite, or as soon afterwards as possible, ablution with water and soap, should be had recourse to,

NEUROSES OR NERVOUS DISEASES.

CLASS II.

and be continued until professional aid is procured. On the arrival of the surgeon, a free and complete excision of the bitten part is to be made, taking care to carry the knife to a sufficient depth, so as to ensure its complete removal. The excised part being removed, ought carefully to be examined to see if there is any place in the piece through which the dog's teeth appear to have passed, and in case there is, the excision ought to be carried still deeper than before. Should the knife, on a close examination, appear to have entered the wound made by the dog's teeth, it may be advisable to recommence the operation with a clean knife, lest the other should be contaminated by its having entered the wounded parts, and by which the sound ones might become inoculated with the canine virus.

The sooner that the wounded part is extirpated after the accident, the better; but it will be right to do it, even at the distance of several days, or even at any time prior to the developement of the disease, rather than that the person should be debarred of the chance which extirpation affords, as there is great reason to presume that the canine poison does not enter the system so quickly as a variety of others are perceived to do.* This conclusion we are somewhat authorized to draw, as in several well-attested cases many weeks, nay months, have intervened between the accident of being bitten, and the appearance of the disease.

Dr. Darwin observes,[†] that if the patient is bitten in a part which could be totally cut away, as a finger, even after the hydrophobia appears, it is probable it might cure it, as he suspects the cause still remains in the wounded tendon, and not in a diffused infection tainting the blood. Hence there are generally uneasy sensations in the old cicatrix, before the hydrophobic symptoms commence.

Even in cases where assistance has not been requested until the consequent disease has already appeared, I am of opinion that the wounded parts should be excised : for if the excision of the part, in which the virus of small pox, syphilis, or any similar disease is deposited, after the local action has evidently commenced, prevents absorption, and consequently, the complete formation of the general disease; what reason is there for supposing, that the same effect would not result from this operation, at the same period, in the case of the bite of a rabid animal, if the poison enters the system by the absorbents.

After excision, ablution is again to be performed with a solution of volatile alkali in water, and when the flow of blood begins to cease, suction with the cupping-glass may be resorted to. The alternate employment of ablution and the exhausted receiver may be continued for some hours. Having proceeded thus far, caustic, such as the argenti nitras, or potassa fusa, may be applied to the

+ See Zoonomia, vol. iv. p. 50,

^{*} See Mr. Gillman's Prize Dissertation on the Bite of a rabid Animal.

wound, so as to produce a slough in the first instance, and afterwards a purulent discharge for some weeks. By this mode of treatment many persons have been known to escape the disease; while others who have been bitten by the same animal, and who neglected those means, have become affected.

It sometimes happens that the wounded or bitten part is so situated as not to admit of excision, or from the timidity of the patient, he cannot be persuaded to submit to the operation. Under this dilemma we must be content to have recourse to a careful and persevering ablution, and afterwards to scarification and cupping, bathing the parts with warm water to promote a free flow of blood, in order to assist in washing away any remaining particle of the poison. With respect to the fluid to be employed at first in the abiution, a weak solution of volatile alkali, in the proportion of one part of the alkali to four of water, may be as proper as any we can use. With this solution, which is fully capable of dissolving the saliva, the wounded part should be freely washed, and injections with a syringe, forcibly be made into the wound. After this, water may be substituted to assist in washing away any remaining particles of the canine poison. Having washed the wound for a considerable time, it may be touched with caustic, the argenti nitras, or the potassa fusa. Ligatures above and below the wounded part have been recommended during the ablutions by Dr. Percival, when they can be put on.

The bitten part must be destroyed to the bottom, by repeated applications of the caustic. To assuage the inflammation caused thereby, the wound is to be dressed for some time with poultices; and afterwards with acrid dressings and hot digestives, to remove the eschar, create discharge, and drain the injured parts. Where there has been any delay after the accident, the wound should thus be kept open for two or three weeks, or even longer.

From some experiments made by Dr. Linke, of Jena, with the saliva taken from a mad dog after it was dead, and that had bitten other animals with a fatal effect, the external application of a strong solution of white arsenic in water to wounds besmeared with the poison, appears to have been attended with the happy effect of destroying the virus, and of preventing the disease from taking place. The remedy seems therefore worthy of further trials in wounds made by rabid animals.

Under the head of Animal Poisons it is mentioned that the external application, as well as the internal exhibition of the liquor ammoniæ was found on many trials entirely to do away the injurious consequences arising from the bite of the cobra de capello, a snake of the most venomous kind, and productive of symptoms pretty similar to those arising from a rabid animal. The same remedy would therefore seem worthy of a trial in cases of hydrophobia; but as there would be great difficulty in administering caustic, volatile alkali in a state necessarily diluted with some mild bland liquor where the increased sensibility of the fauces and the dread of liquids are so strongly felt, we might convey it into the stomach in the manner practised by Mr. John Hunter, and herein-after mentioned, or we might mix the volatile alkali with crumbs of bread, and form the mass into pills, or a bolus.

In addition to these modes of prevention, it has strongly been recommended to commence, very speedily, a course of mercurial unction, which is to be continued regularly, and to be applied in a considerable quantity at once, so as to occasion some degree of salivation, to expedite which, the submuriate of mercury may be given internally night and morning, and warm bathing be used occasionally. Mercurial fumigations may also assist.

With the design of exciting a rapid salivation in hydrophobia, Dr. Darwin has suggested that one grain and a half of the hydrargyri oxymurias dissolved in half an ounce of rectified spirits, may be given frequently to the patient with a prospect of advantage. From a paper by Mr. Addington, of West Bromwich, inserted in the Contributions of Medical Knowledge published by Dr. Beddoes, it appears that a similar mode is adopted by him for the cure of gonorrhea virulenta, and that he has cured hundreds in a very short time in this manner without the least disagreeable consequence. He directs us to proceed as follows: Three grains of hydrargyri oxymurias are to be dissolved in one ounce of rectified spirit. Half of this mixture is to be taken undiluted at going to bed; it produces a copious salivation for an hour and a half, or longer, during which the patient spits about a quart. Some aperient salts are to be taken on the second day after this operation, and on the evening of that day he is to repeat the draught, and the salts on the day but one following.

Dr. Thomas Reid, in a pamphlet which bears the title of Observations on the Application of warm and cold Sea-bathing, recites a case which strongly attests the preventive effect of mercury. He makes mention, that a man, a woman, and several dogs, were bitten by a supposed mad dog, who was soon after destroyed. A fortnight after the accident, he saw them; the woman was slightly wounded in the little finger, a black scab remained on the puncture: she had great pain in the arm, shooting up to her head, particularly in the night, with disturbed and frightful dreams, and great depression of spirits. The man had been bitten in the hand also, but had not so much pain. He directed mercury for them in the manner published by Dr. James. In a few days the symptoms abated; and as the woman's mouth was sore she desisted from using it. The pain, however, returned very soon, greatly augmented, and affected her head; she resumed the medicine, and every symptom vanished; they both remained perfectly well. Had any return of the disease taken place, he is certain he would have been informed of it.

Dr. Reid further mentions, that the same medicine was given to the dogs; but by some accident one of them was forgotten, and took none; he became raving mad the thirtieth day, and in that state he had him shot; all the other dogs remained well, except a small lap-

CLASS IL.

dog, which died of the salivation. Neither the man nor woman supposed the dog to have been mad, until they began to take the medicine; the mind had therefore no effect in producing the symptoms that ensued.

These facts seem well anthenticated, and strongly attest the good effects of mercury, when used at an early period. During the actual presence of the disease, its inutility has been proved in numberless instances. Dr. Mosely* has, indeed, recorded a case of recent hydrophobia and timely discovered, which was successfully treated by exciting a rapid and plentiful salivation by means of an ounce of strong mercurial ointment rubbed into different parts of the body at four frictions within forty-eight hours.

Dr. Richard Pearson of Birmingham, in his Treatise on Hydrophobia, offers it as his opinion, that if the disease has ever been oured by mercury, it has been in consequence of a counter-impression; communicated to the whole system, and not in consequence of the salivation; for a salivation is a constant symptom of the disease, so that if it were curable by a flow of spittle, it would cure itself. This seems, however, a vague mode of reasoning.

Athough medicine has hitherto proved ineffectual in most of the oases where the disease had fully established itself, still it is necessary to mention the plan which has usually been pursued on such occasions.

From certain symptoms which attend on hydrophobia, such as heat, thirst, restlessness, fever, difficulty of breathing, priapism, watchfulness, and furor; from the inflammatory appearances usually observed on dissection, and from the successful employment of venesection in some supposed causes of rabies, this remedy has been much used by many practitioners.

Where the true characteristics of the disorder were really present, it had not heretofore afforded relief; but two successful cases have lately been reported in the 167th No. of Phillips's Medical Journal by Dr. Shoolbred, of Calcutta, in which bleeding ad deliquium animi and repeating the operation at intervals as long as firmness of arterial action or the symptoms of hydrophobia remained, completely removed the disease. In these instances, venesection was resorted to immediately on the disorder becoming apparent. The cure in these cases, although attributed by Dr. Shoolbred to blood-letting alone, has by some been supposed to be owing to the combined use of mercury at the same time.

The trials which have as yet been made of the depletory practice in Europe, are too limited and defective to admit of their being received as decisive of the question as to the utility of copious bleeding at the onset of rabies. The operation should be performed as soon as the wound re-assumes an inflamed appearance, or an aversion from drinking is manifested; the orifice ought to be a large one, and the bleeding be continued, till actual fainting is in-

* See his Dissertation on Capine Madness.

duced, for it is not the quantity of blood lost, but the suddenness with which it is abstracted, and the fainting that determines its efficacy.

The inflammatory diathesis, which has been supposed to exist in this disease, has of late been disputed, and particularly by Dr. Pearson. He observes, that some of the symptoms are merely accidental, others scarcely perceptible, and some, even if present, would not denote the disease to be of a nature requiring venesection. Dr. Parry says, that with respect to the proximate constitutional character of rabies there cannot be a greater mistake than to suppose either that the fever consequent on the disease is of the inflammatory kind, or that its peculiar symptom arises from local inflammation of the fauces, the cardia, or any other part.

Under the idea that canine madness is an inflammatory disease, warm bathing, and the rest of the antiphlogistic plan, have been much used in its treatment; but these means proving ineffectual, and from a fancied analogy between tetanus and rabies, some practitioners have been induced to recommend cold bathing, with a free use of wine.

Dr. Russell makes mention that wine in large quantities has been administered with success against the bites of venemous serpents; between which disorder and rabies we can readily allow some degree of affinity. With respect to cold bathing, this has been found to aggravate the disease, when it has once absolutely taken place, by exciting convulsions; but before it has shown unequivocal symptoms, and is apparent, this remedy may probably be used with advantage. That cold bathing possesses a degree of preventive power against the effects of canine poison, is an opinion handed down by ancient writers, and is still entertained by many of the moderns.

From considering that the poison of a rabid animal produces an excessive increase, or morbid alteration of the natural sensibility, and that those who are bitten by a mad dog, or other animal so diseased, are in a perpetual state of restlessness, from the beginning of the attack to the end; that they can ill bear the impression of objects upon the senses; that the least noise is offensive, and that all feeling is painful, opium has been much employed; and considering that the poison produces these effects, we might be induced to suppose that it would have proved a valuable and powerful remedy. Many cases are however on record, where, although it was given to the quantity of 180 grains in the space of fourteen or fifteen hours, it failed to produce any good effect.*

Whenever opium is administered, the dose ought to be pretty considerable, and its repetition should be regulated by the effect it occasions, without much attention to the quantity. Might not the external application of it, as advised under the head of Tetanus, be worthy of a trial? Where the patient loses the power of degluti-

* See Medical Records and Researches, Art. viii. p. 117.

ORDER III.

tion, introducing opium into the system by means of friction, appears to be a very eligible plan. Mr. Ward, of Manchester, was, I believe, the first who suggested its being employed in hydrophobia in this manner. Indeed, as the throat appears in this disease always to be affected with spasmodic contractions, it would seem that no remedy we can employ, promises better effects than the rubbing in and particularly about the throat and chest, opium in the form either of liniment or ointment.*

Dr. Stutz, of Suabia, very much recommends a trial of the vegetable alkali in this disease, alternately administered with opium, together with its external application in a warm bath.

Besides opium, other antispasmodics, such as musk, have been employed in the treatment of hydrophobia, but without much advantage. The best plan will be to unite their powers, by giving them combined as below.

As ipecacuanha, in small doses, proves serviceable in some spasmodic diseases, it perhaps might be useful to give it in this. It should not, however, be administered so as to provoke vomiting, but only in such doses as will be sufficient to promote a copious perspiration, by exciting a slight degree of nausea. It is probable, that the pulvis ipecacuanhæ compositus (in which there is a portion of opium) ought to be preferred to the simple powder, as being usually attended with a more certain diaphoretic effect.

It has been recommended to make a trial of the spirit of turpentine in the form of clyster, during the convulsive stage of the disease, from its efficacy in some other spasmodic affections.

It is asserted that some cures have been performed by a liberal use of vinegar. We have likewise been assured, that anointing the body freely with sweet oil, and pouring repeated draughts of it forcibly down the throat, has lately been discovered to be a successful remedy in hydrophobia. The dread of fluids is said to diminish in proportion to the quantity of oil which is swallowed. A method of preventing the plague somewhat similar to this, has been noticed under the head of that disease.

Among the medicines celebrated for their virtues in this disease are to be enumerated the Ormskirk powder, the Tonquin remedy, and the Carnatic pill. The former of these seems perfectly inert, and, on a careful analysis, was found to consist of about half an ounce of prepared chalk, ten grains of alum, three drachms of armenian bole, one drachm of powdered elecampane root, and a few drops of the oil of aniseeds. The principal ingredient in the latter

.

* R. Tinet. Opii Zj. Spirit. Camphoræ Zss. Liquor. Ammoniæ Zij. M. ft. Linimentum.

R. Adipis Præparat. 3i. Opii in Pulv. subtilis. trit. Zinj. M. ft. Unguentum. 49

+ R. Moschi gr. xij. Camphoræ gr. v. Opii gr. iij. ad 9j. Bals. Peruv. q. s. M. ft. Bolus tertia hora sumendus,

is arsenic. This mineral is much employed by the Hindoo physicians as an antidote to hydrophobia. It enters into the composition of the East India snake-pill, a medicine communicated to the presidency of Madras by a native of Tanjore, and which we are told by Dr. Simmons (one of the Company's surgeons) he has administered with apparent success, to persons bitten by mad dogs. In Dr. Hamilton's Treatise on hydrophobia, it is indeed much recommended to try the effects of arsenic in this disease. As strong epileptic paroxysms have been stopped, by administering the arsenical solution, possibly it might have a good effect in rabies. A combination of arsenic and opium has been proposed by Dr. Blane,*. as a prophylactic for the bite of a mad dog. The oxyd of zinc, and the cuprum ammoniatum, are other mineral preparations which have been named, as well adapted to the disease. The Tonguin medicine consists of twenty-four grains of native cinnabar, with the same quantity of factitious made into a powder, with sixteen grains of musk. It is directed to be taken in a tea-cupful of arrack or brandy, and is said to secure the patient for thirty days, at the expiration of which it is to be repeated; but if he has any symptoms of the disease, it must be repeated in three hours. The first dose is to be taken as soon after the bite as possible.

Notwithstanding the various nostrums that have in all ages and different countries been extolled as antidotes to the poison of rabid animals, we may rest assured that the only remedy on which we can place a confidence is excision or cauterization, but particularly the former. Even in wounds completely healed, perhaps it would be advisable to adopt one or other of these, and thereby expose the part within reach of the animal's teeth. If the remedy is resorted to before lancinating pains and uneasiness begin to show themselves about the cicatrix, we may be more likely to succeed by our preventive means, as such symptoms indicate the passage of the virus through the absorbents.

Dr. Pearson is of opinion, that the exciting some degree of fever and inflammation, may have a salutary effect in canine madness. He observes, that there is no instance of a person having recovered from an animal poison introduced into the system without more or less inflammatory action. The poison which produces the plague is often most fatal when it is accompanied with the least degree of fever; and swelling and inflammation of the bitten part, together with increased heat over the whole body, are the usual fore-runners of recovery, in cases of viper-bites.

On these grounds he is induced to presume that wine, ardent spirits, and aromatics, may have a beneficial effect in rabies, proyided the aversion to liquids is not so strong as to render the exhibition of wine impracticable. He says, that perhaps the nitric or other mineral acids, or vinegar (as mentioned by Dr. Ferriar,)

* See Transactions of a Society for the Improvement of Medical and Chirurgical Knowledge.

might be advantageously mixed with the wine. Besides giving wine and vinegar by the mouth, he tells us they should likewise be injected up the rectum. These things are to be administered on the first appearance of the symptoms characteristic of rabies; for as the disease advances, neither wine nor any other liquid can be swallowed in quantities sufficient to produce a powerful effect; and there is sometimes an equal impediment to the administration of clysters.

Even in this state of things, he mentions, we are not without resource. Some of the concrete acids, such as the essential salt of tartar, the essential salt of lemons, or even the acidum benzoicum may be given joined with about half as much powderered capsicum, or other strong aromatic, and divided into small portions, to be enveloped in wafer-paper, and formed into boluses. Not less than 20 or 30 grains of the concrete acids, nor less than 8 or 10 grains of the capsicum, should be given for a dose. Dr. Pearson further observes, that while these things are administered internally, topical applications are not to be neglected. Where the bite is in a part that will admit of it, a ligature, as proposed by Dr. Percival, should be applied above the cicatrized wound. This will prevent farther absorption. At the same time the bitten part may be opened or destroyed by the application of lunar caustic, or concentrated mineral acids. After the corrosion of the cicatrized wound, by the means just mentioned, the ligature which had been passed round the limb should be removed.

Such is the plan proposed by Dr. Pearson, which being novel, it seemed right to notice. Whether stimulants are really useful and powerful remedies in the treatment of hydrophobia, or not, can only be determined on trial, and not on any previous view of the nature of the disease, which theory may suggest.

It now remains only to observe, that during the furious stage ofthe disease the greatest care must be taken that the patient is so confined by means of a strait waistcoat, as to be rendered incapable of doing any injury either to his attendants or himself. As long as he can swallow, his strength is to be supported by things that are light and nutritive, and when deprived of this power, clysters of animal broths must be injected. To assauge his thirst, wine and water may be poured down his throat from the spout of a tea-pot; but if his dread at liquids and act of deglutition are insurmountable, a sponge dipt in hot vinegar may be kept constantly to his mouth and nostrils.

If great costiveness prevails at any time in the course of the disease, it should be removed by a laxative clyster. If this fails in procuring the desired effect, the purgative pills advised below* may be given.

> R. Extract. Colocynth. C. gr. xx. Hydrargyri Submuriat. gr. v. Ol. Carui M iij. M.
> ft. Massa in Pilulas vi, dividenda.

Dr. Rush has suggested that it might be proper, in cases of hydrophobia, to make an artificial opening into the windpipe, obviating by this means the most fatal symptom, and giving time for the employment of other remedies, according to the state of the system : or fluids might be conveyed into the stomach in the manner practised by the late Mr. John Hunter, in a patient who was afflicted with a paralysis of the œsophagus, and consequently unable to swallow any nutriment.* The instrument made use of, was a fresh eel-skin, of rather a small size, drawn over a probang, and tied up at the end where it covered the sponge, and tied again close to the sponge where fastened to the whalebone, a small longitudinal slit being made into it just above this upper ligature. To the other end of the eel-skin was fixed a bladder, and a wooden pipe, similar to what is used in giving a clyster, only the pipe being large enough to let the end of the probang pass into the bladder, without filling up the passage. The probang thus covered, was introduced into the stomach, and both food and medicines being put into the bladder. were squeezed down through the eel-skin.

As cases however of this kind may occur, where eel-skins cannot be procured, a portion of the gut of any small animal will make a good substitute. By this mode, whatever fluids are administered, would not come in contact with the irritable parts of the gullet.

COLICA, OR COLIC.

COLIC is a painful distention of the whole of the lower region of the belly, with a twisting round the navel in particular, often accompanied with vomiting, costiveness, and a spasmodic contraction of the muscles of the abdomen.

The disease is produced by various causes, such as crude and acescent food, flatus, a redundance of acrid bile, long-continued costiveness, hardened fæces, certain metallic poisons, derangement of the primæ viæ, metastasis of gout or rheumatism, hysteria, the application of cold and moisture, worms in the intestinal tube, and the having swallowed poisonous substances. It has commonly been considered as being of different species, and has been variously denominated according to the cause which has given rise to it, as the bilious, the flatulent, and the hysteric: but in all of them the proximate cause seems to be the same, viz. a spasmodic constriction of some part of the intestines.

In the bilious colic there is loss of appetite, bitter taste in the mouth, thirst, febrile heat, costiveness, and a vomiting of bilious matter, attended with an acute pain all round the region of the navel; and as the disease advances, the former becomes more frequent, and the latter more severe and lasting.

* See Transactions of a Society for the Improvement of Medical Knowledge, vol. is

COLIC.

In the flatulent colic there is great costiveness, attended with pain, soreness and griping of the bowels, a rumbling noise, distention of the stomach, an inclination to throw up, and coldness of the extremities.

In the hysteric colic there is nausea and sickness at the stomach, accompanied with severe spasms, costiveness, and dejection of spirits.

The disease, when rising to a violent height, and attended with a stercoraceous vomiting, obstinate costiveness, and an evacuation of faces by the mouth constitutes what is called the iliac passion. In this as well as in intus-susceptio, the peristaltic motion is inverted, and a high degree of inflammation is the consequence.

The colic is to be distinguished from enteritis by the spasmodic contraction of the abdominal muscles; by the absence or trifling degree of fever, by the state of the pulse, and by the diminution of the pain upon pressure of the abdomen.

When the pain remits, or shifts its situation, not being obstinately confined to one place, and when the patient experiences considerable ease after a discharge either of wind or faces, and stools are obtained, we may have reason to expect a favourable termination to the disease; but the sudden cessation of pain, with the costiveness remaining obstinate, cold sweats breaking out, a weak tremulous pulse, frequent syncope, and the ensuing of hiccups, denote supervening inflammation terminating in gangrene.

When the disease proves mortal, the usual appearances to be observed on dissection are, inflammation on the surface of the intestines, distention and irregular contraction of some particular part of the tube, or a passing of one portion of it within another to a considerable extent, the part received within the other being in a contracted state, or probably gangrenous.

In all cases of colic, where the patient is young and vigorous, and the symptoms proceed with such violence as to endanger the ensuing of an inflammation of the intestines, it will be advisable to take away some blood, being regulated, as to the quantity, by the state of the pulse and the appearance of what is drawn off. In repeating the operation, we are to be guided by the severity of the attack, the continuance of the constriction on the intestines, the habit of the patient, and the state of the pulse.

In the bilious colic, if there is great irritation at the stomach, with frequent vomiting, we may direct a saline draught to be taken every two or three hours in the act of effervescence, with an addition of about five-and-twenty drops of tinctura opii; but if only a nausea prevails, the patient may be made to drink plentifully of camomile-tea. Externally we may apply flannel cloths wrung out in a warm decoction of emollient herbs, or a bladder filled with hot water, interposing between the paroxysms frictions with anodyne liniment.

When the nausea and vomiting have ceased, he should take some

CLASS II.

active purgative* to carry off the offending matter, the operation of which may be assisted by a free use of diluent liquors, such as thin gruel and animal broths. Should the purge be rejected by the mouth, or not operate quickly, we must then attempt to dislodge the contents of the intestines by clysters, making use of mild laxative ones at first, and afterwards resorting to those which are more powerful, if necessary: and these are to be repeated, until a sufficient effect is produced.

In the flatulent colic we may begin the cure by giving a wine-glass of some aromatic cordial combined with an opiate.[†] If relief is not soon obtained, a carminative clyster[†] may be injected every three or four hours, and warm fomentations, with an addition of rectified spirit, be applied over the whole region of the belly. Should clysters not procure a copious evacuation of fæces and wind, some stomachic purgative may be administered by the mouth. Ammonia joined with carminatives will be very proper in the flatulent colic.

If the disease continues to increase with violence notwithstanding these means, so as to threaten the approach of an inflammation in the bowels, we must then resort immediately to bleeding, the warm bath, and blistering over the part more particularly affected. On apprehending a similar consequence in the bilious colic, we may adopt the same means. See Enteritis.

In the hysteric colic it will seldom be necessary to make use of

* R. Pulv. Jalapæ 3ss. Hydrargyr. Submur. gr. v. Syr. Rhamni q. s. M. fiant Pilulæ v. pro dos. *Ved* R. Hydrarg. Submur. gr. v.

- R. Hydrarg. Submur. gr. v. Extract. Colocynth. C. gr. xv. Opii gr. j. M. et in Pilul. v. divid.
 R. Aq. Menth. Pip. Zj.
 - Spirit. Carui Zss. Tinct. Lav. C. Zij. Opii M. xxx. M. ft. Haustus.
 - R. Tinct. Cardam. C. Ziij. <u>Aq. Menth. Pip. Ziss.</u> M. ft. Haustus.

R. Sem. Anis. Contus. Flor. Anthemidis āā 3ss. Coque ex Aq. Font. Ojss. ad. 3xj. et Colaturæ adde Sodæ Sulphat. 3vj. Ol. Olivæ 3j. M. fr. Enema. Vel

 B. Ol. Teberinth. Ziij. Vitel. Ovi q. s.
 Misceantur in mortario marmoreo dein adde gradatim Decoct. Avena Zij. ft. Enema.

§ B. Tinct. Sennæ C. Zj. Jalapæ Zj. M. ft. Haustus.

Vel

- R. Infus. Sennæ Zv. Tinct. Ejusd. C. Zvj. Sodæ Sulphat. Zi. Syrup. Zingib. Zss. M.
 ft. Mistura cujus capiat æger Cochlearia bibaria denec alvus
 - tria magna omni bihoria donec alvus purgetur.

ORDER III.

evacuation; but should obstinate costiveness prevail, it will be proper to give some gentle laxative,* administering at the same time every four or six hours the clyster of turpentine recommended in the flatulent colic, as I have known it in many instances to have been attended with much benefit and this almost immediately. If a vomiting attends, the stomach may be cleansed by drinking one or two cups full of camomile-tea, after which the patient may be ordered some antispasmodic medicine.⁺

COLIC.

When a colic of any kind proceeds with great violence, and terminates in an inversion of the peristaltic motion, or iliac passion (as it is usually called,) notwithstanding the means which have been recommended have been all employed, it then becomes advisable to have recourse to the injection of tobacco clysters, which herb may be used either in the form of infusion[‡] or that of smoke. Where even these fail, it has been customary to attempt a mechanical dilatation of the intestines, by giving a large quantity of quicksilver by the mouth. The practice seems, however, attended with a considerable degree of danger; for should the inversion of the peristaltic motion have arisen in consequence of intus-susceptio, the complaint, instead of being relieved by the remedy, would certainly be increased by it.

A surer and much safer method of employing mechanical dilatation, is by injecting a large quantity of tepid water by a proper syringe, which will throw it into the rectum in a continued stream, and with some force, the patient drinking copiously at the same time. Some persons have borne two gallons to be injected in this way, and the cases were attended with the desired success. In those stances where there is an accumulation of hardened fæces in the colon, these large injections seem to be a powerful remedy, as they serve the two intentions of dilating the passage, and of softening the fæces.

Obstinate constipations, arising from an accumulation of indurated fæces in the rectum, and attended with severe colic pains, which

and the second	A REAL PROPERTY AND A REAL PROPERTY AND A PROPERTY
	Pulv. Rhei Jj. Spirit Anisi Zss. Aq. Cinnam. Zj. Tinct. Jalapæ Zj. M. Haustus statim sumendus.
	Aq. Anethi Zivss. Tinct. Castor. 3ss. Æther. Sulphur. 3j. Sp. Ammon. Fætid. 3ss. Tinct. Opii M. L. M. Mistura cujus sumat Cochl. magna ij. tertia vel quarta hora.
	Fol. Tabaci 3ss.—3i. Aquæ Bullient. 3xij. Post semihoram Col. • Enemate.

CLASS II.

resisted the usual means of relief, have been removed by introducing the finger, or scroup used in lithotomy, in ano, and then breaking and loosening the scybala. Two cases of this nature are recorded in the Edinburgh Medical Commentaries for the year 1795, which undoubtedly suggest an important caution ; to advert to the cause above pointed out, in cases of obstinate costiveness and colic, where the usual means of aperient medicines and clysters have had a reasonable trial, without the desired effect.

Throwing cold water on the extremities, or applying pounded ice, snow, or towels wetted with a solution of ammonia muriata and nitre in cold water to the region of the belly, have been found, in some cases of obstinate constipation, to have been attended with a good effect, where all other remedies have failed.

Those who are subject to attacks of the colic should cautiously abstain from all kinds of crude, flatulent food, and from fermented liquors: they should also avoid, as much as possible, any exposure to wet and moisture, taking due care to obviate costiveness, by a timely use of some gentle laxative.

COLICA PICTONUM, OR THE DRY BELLY-ACHE.

THE characteristics of this disease are, obstinate costiveness, with a vomiting of acrid or porraceous bile, pains about the region of the navel, shooting from thence to each side with excessive violence, strong convulsive spasms in the intestines and abdominal muscles, with a tendency to a paralysis of the extremities.

It is occasioned by long continued costiveness ; by an accumulation of acrid bile; by cold applied either to the extremities or to the belly itself ; by a free use of unripe fruits ; by great irregularity in the mode of living ; by acrid food or drink, such as sour wines or cider; by the inhalation of vapours arising from a decomposition of lead, or frequently handling some of its chemical preparations; hence painters and glaziers are frequently attacked by it. From the disease occurring frequently in Devonshire and other cider counties, it has generally been supposed to arise from an impregnation of lead received into the stomach; but as the colica pictonum is a very prevalent disease in the West Indies likewise, where no cider is made, and where there is only a very small quantity of lead in the mills employed to extract the juice from the sugar-canes, this cause cannot be so general a one as has been imagined. It is true, however, that the effect of some metals in destroying or preventing the acidity of cider or wine, often induces dealers in these articles to employ some of the preparations of lead for this purpose.

A dreadful disease of a similar nature with the colic under investigation, and caused by the destructive fumes of melted lead, is known to be very prevalent among those who are employed in smelting or preparing this metal, and is said to attack even those

393

who live near the furnaces. It passes in many places under the name of the mill-reek.

Colica pictonum comes on gradually with a pain at the pit of the stomach, extending downwards to the intestines, particularly round the navel, accompanied with eructations, slight sickness at the stomach, thirst, anxiety, obstinate costiveness, a frequent but ineffectual desire to evacuate the contents of the bowels, and a quick contracted pulse, but seldom exceeding one hundred in a minute. After a short time, the pains increase considerably in violence, the whole region of the belly is highly painful to the touch, the muscles of the abdomen are contracted into hard irregular knots or lumps, the intestines themselves exhibit symptoms of violent spasm, insomuch that a clyster can hardly be injected from the powerful contraction of the sphincter ani; and there is constant restlessness, with a frequent vomiting of an acrid or porraceous matter, but more particularly after taking either food or medicine.

Upon a further increase of the symptoms, or their not being quickly alleviated, the spasms become more frequent as well as violent, the costiveness proves invincible, and an inflammation of the intestines ensues, which soon destroys the patient by terminating in gangrene. In an advanced stage of the disease it is no uncommon occurrence for dysuria to take place in a very high degree.

The severity of the pain round the navel, the retraction of the belly, the costiveness, the pulse, and the preference given by the patient to a bent position of the body, will readily distinguish this from every other disease of the abdomen.

The palsied and dropping hand, and slightly contracted fingers, unaccompanied by spasm in the upper extremities, or by any affection of the lower, supervene with remarkable uniformity in the saturnine colic.

Colica pictonum is always attended with some degree of danger, but which is ever in proportion to the violence of the symptoms and the duration of the disease. Even when it does not prove fatal, it is too apt to terminate in palsy, and to leave behind it contractions of the hands and feet, with an inability in their muscles to perform their office; and in this miserable state of existence, the patient lingers out many wretched years. Such consequences are very frequent in warm climates, and many fell under my immediate care and observation, during my practice in the West Indies. When this colic is induced by lead, it is more obstinate and longer protracted, than when brought on by other causes.

Dissections of this disease usually show the same morbid appearances as in common colic, only in a much higher degree.

In all complaints of the intestines, partaking of the nature of colic, it will be proper to make inquiries respecting the patient's habits of life, and if these be discovered to subject him to the influence of lead, the identity of the disease is proved beyond the possibility of doubt.

CLASS II.

The indications of cure in the colica pictonum seem to be.

1st, To guard against the consequences of inflammation, where the attack is severe, and the patient young and plethoric.

2dly, To take off the spasm, by means of various antispasmodic powers; and,

3dly, To excite the action of the intestines, by purgatives and other means.

To answer the first of these intentions, if the symptoms are so violent as to endanger the taking place of an inflammation of the intestines, it will be advisable to draw off a quantity of blood proportionate to the age and habit of the patient, and that at an early period of the complaint. (See Enteritis.) I am sensible that bleeding has been disapproved of by some practitioners in this disease, on the supposition of its being purely spasmodic; but as inflammation, and its fatal termination in gangrene, have occasionally ensued, when the disease has run on for many days, it seems to be an advisable operation in those cases where the symptoms run high at first. In debilitated habits, elderly people, and mild attacks, its use may with propriety be dispensed with.

The step advised being adopted, when judged necessary, we should next resort to antispasmodics for the purpose of answering the second intention, viz. that of removing the spasms. The remedies in general use for this purpose are, fomentations applied to the abdomen by means of flannel cloths wrung out in a warm decoction of poppy-heads with an addition of rectified spirit; frequent immersion in a warm bath; or taking the patient out of bed, making him walk on a cold damp floor barefooted, throwing at the same time cold water on his feet, legs, and thighs; and the internal use of opium in considerable doses.

Two obstinate cases of colica pictonum arising from exposures to cold, very lately came under my care, which resisted fomentations, the warm bath, anodyne and tobacco clysters, the internal use of opium and cathartics, and which at last were readily and quickly removed by placing the patient in a large tub, and throwing a pail of cold water over the abdomen and thighs. The operation was not required a second time, for copious evacuations soon took place, when the spasmodic affection was prevented from returning by small doses of opium repeated from time to time.

The benefit obtained by dashing cold water upon the extremities in this disease and ilius, seems to be owing to the sympathy which exists between them and the intestines; the fibres of the latter become relaxed, while the sudden contraction of the vessels on the skin in consequence of the application of cold determines the flow of blood inwardly, and occasions a copious secretion from the intestinal surface, whereby a free expulsion of their contents quickly ensues.

Where these means fail to produce the desired effect, it is custo-

ORDER III.

mary to have recourse to anodyne,* or tobacco clysters, either in the form of infusion[†] or smoke. Tobacco administered in the form of infusion is equally efficacious and less intermediate as to the dose, than when employed by way of smoke. The remedy acts by exciting nausea and syncope, during which the spasmodic affection is relieved, and the constriction on the intestine, if any exists, often removed. It sometimes, however, depresses the living power in the system to so alarming a degree, as to intimidate the by-standers, and to make the patient very reluctantly submit to any repetition of its use. Great caution is therefore necessary in employing it.

The application of a large blister to the abdomen may prove sometimes useful.

In those cases, where, from the great irritability of the stomach, we cannot get opium to sit long enough on it, so as to produce the desired effect, it probably might be attended with advantage to convey it into the system, by means of friction, as in the forms advised below‡ repeating it at short intervals of about two hours, till some sensible effect is observed.

This mode of introducing opium into the system has been adopted by many practitioners in various diseases, particularly by Mr. Ward, surgeon to the Manchester Infirmary. He informs us, is that from frequent trials he thinks himself warranted in drawing the following inferences: 1st, That opium, when diligently applied externally, so as to be absorbed by the lymphatics, has powerful effects in allaying irritation, removing spasm, and procuring sleep. 2dly, That it is capable of producing these happy effects, where the exhibition of it internally had not the same salutary operation. 3dly, That this mode of introducing it into the system, may be resorted to with advantage, when it cannot be given internally, or when it will not sit on the stomach.

As soon as the spasms suffer some little relaxation, and the stomach is somewhat composed, we should advise a mild cathartic to be taken, such as the oleum ricini, tinctura sennæ composita, or a solution of some purgative salt, assisting the operation of the medi-

§ See Medical and Physical Journal for July 1799, page 447.

* R. Decoct. Hord. 3x. Opii gr. iij. Solv. ft. Enema.

⁺ B. Fol. Tabaci 3ss.—3i. Aq. Fervent. Oj. M. et Cola.

‡ B. Opii Purif. Pulv. Subtilis. 38.-3i. Camphoræ gr. xv. Adipis Præparat. 3ij. M. ft. Unguentum. Vel R. Spt. Camphoræ Zij. Tinct. Opii Zss. M. ft. Linimentum. R. Ol. Ricini Zss. Mucilag. Gum. Acaciæ q. s. Aq. Menth. Pip. Zj. Tinct. Opii M. xxv. M.

ft. Haustus sexta quaque hora sumendus.

CLASS II.

cine by administering a laxative clyster* every three or four hours, should the desired effect not be produced speedily. If stools are not procured by these, we must have recourse to more active purgatives.

In colica pictonum, where there is great irritability of the stomach, with frequent vomiting, we should give a preference to the hydrargyri submurias over all other purgatives, as it may be administered in the form of pills,† which will be less likely to be reject than any medicine in a liquid form. According to the severity of the pains, we are to continue the use of opium either joined with cathartics, or given separately, but perhaps the former might be preferable.

When our endeavours to put a stop to the vomiting and spasms, as likewise to procure stools, are crowned with success, we are then carefully to guard against a return of the disease, by keeping the body regular and open with some aperient medicine, by giving small doses of opium from time to time, and by cautioning the patient against exposing himself to cold, or any other occasional cause. The tone of the primæ viæ is afterwards to be restored by a use of tonics, and stomachic bitters recommended for the cure of dyspepsia.

Should a tingling sensation be felt down the spine, together with a feebleness and numbress in the extremities, the parts affected may be rubbed with some kind of stimulating application, as advised under the head of Palsy; besides which, the patient should frequently make use of warm bathing, always giving a preference to natural baths where they can be resorted to. In addition to these remedies, a long-continued use of cinchona bark, bitters, chalybeates, and friction with a flesh-brush, assisted by electricity, may be employed. Flannel should be worn next to the skin.

That painful and obstinate colic produced by the poison of lead, and the paralysis, or loss of power in particular limbs, which is one of its most serious consequences, is found to be particularly relieved by a use of the Bath waters, more especially when applied externally, either generally or upon the part affected.

Dr. Percival found alum administered in doses of fifteen grains every fourth, fifth, or sixth hour, to afford very great relief in some slight cases of colica pictonum. Metallic tonics, as advised under the head of Epilepsy, seem well adapted to this disorder, and have indeed been used with considerable success.

* R. Extract. Colocynth. 385. Infus. Sennæ 3x. Sodæ Sulphat. 385. Ol. Ricini 3i. M. ft. Encma.

Ol. Carui M. iii. Contunde simul, et fiant Pilulæ tria quarta quaque hora sumendæ donec alvus probe respondert.

⁺ R. Hydrargyr. Submuriat. gr. v. Extract. Colocynth. C. gr. vj. Opii gr j.

In an ingenious pamphlet published by Dr. Clutterbuck,* several cases are given of the successful use of mercury in the colic and parylysis of the wrists, produced by lead; and therefore, when the disease is clearly ascertained to have arisen from this mineral, it may be advisable to adopt the plan which he pursued. In some of these patients, a drachm of strong mercurial ointment was rubbed morning and night on the wrists, till the mouth became sore. In others, one grain of hydrargyri submurias was given daily with oleum ricini; and in others a quarter of a grain of the hydrargyri oxymurias was given three times a day with great apparent advantage.

Where paralysis of the wrists has been the consequence of colica pictonum, although the cure has always been protracted and doubtful, the nitrate of silver has however been found a powerful agent in overcoming both the cause of the spasmodic contractions, and the consequent paralysis, and possibly the complaint may now be regarded as under the control of art.[†]

In the treatment of that species of palsy which is produced by the poison of lead, and which is apt to ensue after severe attacks of colica pictonum when excited by this mineral, Dr. Pemberton is of opinion,‡ that besides the remedies appropriate to the removal of the original disease, some assistance of a mechanical nature might be applied likewise for the purpose of relieving the topical paralysis, by placing the muscles in such a state, as that they might be again enabled to resume their lost action; and for this purpose, he recommends the use of an ingenious mechanical contrivance, which the reader will find fully described under the head of Palsy.

It has been mentioned before, that the effect of some metals in destroying or preventing the acidity of cider or wine, often induces dealers in these articles to employ some of the preparations of lead for this purpose. The method most in use for discovering the injurious mixture of litharge with wine, is by pouring into it some sulphuric acid, which causes a white precipitate to fall to the bottom of the vessel. This is not, however, so accurate a test of lead as water charged with sulphurated hydrogen, which is thus prepared : Put into a phial a paste of sulphur and iron filings, pour on it a little sulphuric acid, and pass the gas produced into a flask of water by a bent tube.

This water poured on wine mixed with litharge, renders it black and flaky, produces an abundant precipitate, which soon falls to the bottom of the vessel.

* See his Treatise on the Poison of lead.

+ See Medical Transactions of the Royal College of Physicians, vol. v. p. 46.

\$ See his Treatise on the Diseases of the Abdominal Viscera, p. 155.

CLASS TI.

CHOLERA MORBUS, OR VOMITING AND PURGING.

FREQUENT and violent discharges of bilious matter, both upwards and downwards, with painful gripings, constitute cholera morbus.

In warm climates it is met with at all seasons of the year, and its occurrences are very frequent; but in England, and other cold climates, it is apt to⁴be most prevalent in the autumn when there is excessive heat or there are sudden transitions from heat to cold; and the violence of the disease has usually been observed to be greater in proportion to the intenseness of heat. These circumstances naturally induce us to presume, that cholera morbus is the effect of a warm atmosphere producing some change in the state of the bile; which change may consist either in the matter of the bile being rendered more acrid, or its being secreted in a preternatural quantity. In some instances, the disease has been observed to proceed from an obstructed perspiration, and likewise from food which has passed readily into the acetous fermentation, from unripe fruit and acrid ingesta : but these causes probably, would not give rise to it without the predisposition acquired by preceding great heat.

It usually comes on with nausea, soreness, pain, distention, and flatulency in the stomach, and acute griping pains in the bowels, succeeded quickly by a severe and frequent vomiting and purging of bilious matter, heat, thirst, a hurried respiration, and a frequent but weak and fluttering pulse.

When the disease is not violent, these symptoms, after continuing for a day or two, cease gradually, leaving the patient in a debilitated and exhausted state; but where the disease proceeds with much violence, there arises great depression of strength, with cold clammy sweats, considerable anxiety, a hurried and short respiration, cramps in the legs, coldness of the extremities, and hiccups, with a sinking and irregularity of the pulse, which quickly terminate in death; an event that not unfrequently happens within the space of twenty-four hours.

Cholera morbus is to be distinguished from diarrhœa and dysentery by the matter which is discharged being pure bile, unmixed with blood or mucus, and with scarcely any admixture of fæces. It may be distinguished from colica pictorum by the evacuations: for in the latter, although there is sometimes a considerable quantity of bilious matter thrown off by vomiting, yet the bowels remain obstinately costive.

Our opinion must ever be unfavourable, when the evacuations upwards and downwards are accompanied by great prostration of strength, much distention of the abdomen, intermitting pulse, cold clammy sweats, a short burried respiration, constant hiccup, spasm of the extremities or convulsions: but a gradual diminution of the symptoms, especially the vomiting, succeeded by sleep, or a gentle moisture on the skin may be regarded in a favourable light.

The appearances generally to be observed on dissection, where

ORDER III.

cholera terminates fatally, are, an accumulation of bile in the stomach and intestines, particularly in the duodenum; relaxation and distention of the biliary ducts and choledochus, and a removal of many of the viscera from their proper places, occasioned probably by the violence of straining in vomiting.

From the very irritable state of the stomach on the first attack of the disease, it is almost impossible for any kind of medicine to be retained on it, and every thing is thrown up again, almost as soon as swallowed. To abate this irritation, and evacuate the redundant or acrid bile, it will be necessary, during this stage of the disorder, to make the patient drink plentifully of diluent liquors, such as barley-water, linseed-tea, rice-gruel, animal broths, or toast and water; and, to assist the effect of their operation, tepid mucilaginous clysters of the same nature may likewise be injected.

In addition to these means, flannel cloths wrung out in a warm decoction of poppy-heads slightly bruised, with an addition of about one-fourth of spiritus camphoræ, may be applied to the region of the stomach, taking care to renew them as often as they become cold. Warmth should likewise be applied to the extremities by means of bottles filled with hot water.

As soon as the stomach is sufficiently cleansed by the diluents just recommended, we should endeavour to allay or put a stop to the irritation, by administering opium in sufficiently large doses, but, at the same time, in as small a bulk as possible. It may be given in the quantity of a grain or a grain and a half in the form of a pill, and be repeated every two hours, as long as the urgency of the case may require: if the pill is rejected, about forty drops of tinctura opii may be added to a saline draught, swallowed in the act of effervescence; and this may be repeated as frequently as the former. In some instances, where the spasms have been so violent as quickly to induce an alarming state of debility, I have known the quantity of opium to have been increased to eight or ten grains in each dose.

In the andvanced stage of the disease, where the pulse is weak, and the extremities are cold, opiates joined with aromatics, as in the confectio opii, and musk in large doses, may be employed with advantage.

Opium when given by the mouth, even in the smallest possible bulk, is frequently rejected by vomiting in cholera morbus; but, if given in an enema, will often in a very short space of time completely remove all the urgent symptoms, and transfer the patient from a state of torture to one of ease. Clysters of this nature ought therefore to be injected from time to time as long as the irritation at the stomach continues.

A cataplasm of opium and camphor applied to the region of the stomach will sometimes revert its retrograde motions. In several cases where there prevailed great pain and irritation at the stomach, and where the patient could retain nothing on it, I have experienced the best effects from the external application of opium to the epigastric region in the form of an embrocation.* Indeed no substantial reason can be assigned why it may not be introduced into the system by friction, as mentioned under the head of Colica Pictonum, as well as mercury, camphor, rectified spirits, &c.

It is probable that putting the patient into a warm bath might assist the effects of opiates in all desperate cases of cholera morbus, particularly those accompanied with much spasmodic affection. Two writers on the diseases of India⁺ mention, that a very severe and fatal spasmodic cholera, proceeding from acrid bile in the primæ viæ, is a very prevalent disease on the coast of Malabar, where it is known by the name of mort de chien from its fatality. In this species of the disease, opium in the form of injection has succeeded when all medicines by the mouth have been ineffectual in allaying the orgasm of the stomach and intestines.

The application of a blister to the stomach will sometimes put a stop to the vomiting by stimulating the skin and by sympathy affecting the stomach.

I have been informed by a medical friend who practised many years in the West Indies, where cholera is of frequent occurrence, as has before been observed, that he found large doses of acidum sulphuricum dilutum to abate the irritation of the stomach more readily than even opium.

Some cases of this disease which had resisted the power of opium, have indeed been successfully treated with dilute nitric acid in small doses combined with an infusion of columbo or cascarilla. Its valuable effect in allaying the irritation at the stomach, I have myself witnessed of late in two or three instances

When the violence of the attack has somewhat subsided, it will be proper to carry off the remainder of the bile as soon as possible, and thus prevent the continued application of it to the coats of the bowels. The aperient draught prescribed below \ddagger may be taken for this purpose.

Although we may have been so fortunate as to procure a remission of the symptoms, still as there is a great tendency in this disease in the spasms to recur after the operation of the opium is over, it will by all means be advisable to continue its use for several days, in such a manner as to keep up a constant effect.

In ordinary cases where the evacuations are moderate, astringents would be improper, as they might aggravate the complaint by retaining the vitiated bile in the intestines, which ought to be

+ See Mr. Curtis's Treatise on Indian Diseases. Essay on the Influence of Tropieal Climates, by J. Johnson.

B. Spirit. Camphoræ 3ss. Tinct. Opii 3i. M. ft. Embrocatio supra ventriculi regionem sæpe infrieanda.

 R. Magnes. Sulphat. Zij. Infus Rosæ 3x. Syrup. Caryoph. Zj. M.
 ft. Haustus quarta quaque hora repetendus si crit necessitas. discharged as long as the morbid secretion from the liver continues.

As the debility induced by the disease greatly favours the disposition to spasmodic affections, it may be proper, at the same time that we use opiates, to employ tonics, as wine, cinchona, and chalybeates, (see Dyspepsia,) in order to restore the tone of the stomach, taking care at the same time to obviate costiveness by some gentle laxative, such as rhubarb.

As vegetable bitters and strengtheners of the stomach, columboroot, and cascarilla bark, will be found useful medicines, and may therefore be given.*

On recovery, the patient should pay particular attention to his diet, carefully abstaining from all things which might promote a return of the disease, and using only such as are light and nutritive, and which do not readily become accessent. He is likewise to guard against exposures to cold, should obstructed perspiration have given rise to the disease.

There are some people who are subject to periodical attacks of cholera, returning by intervals of a few weeks, producing for two or three days sickness and vomiting, increased heat of the skin, and quickness of the pulse, white tongue, and thirst. Sometimes, however, the bowels are torpid. Heaviness of the eyes and great disposition to drowsiness are commonly the precursors to the attack; and if a dose of hydrargyri submurias joined with some gentle purgative be then given, it will either considerably lessen its violence, or altogether prevent it.

Exercise, particularly on horseback, tonics, and the Bath or Cheltenham waters, are well calculated to afford relief, and pre-. vent recurrences of the complaint in all such cases.

DIARRHEA, OR LOOSENESS.

DIARRHEA consists in frequent and copious discharges of feculent matter by stool, accompanied by griping, and often, at first, with a slight degree of vomiting, but unattended either by inflammation, fever, or contagion. The presence of these, with tenesmus and an evacuation of blood and purulent mucus with hardened balls or scybala, instead of natural faces, which prevail in dysentery, will always enable the practitioner readily to discern the two diseases from each other. It is to be distinguished from cholera morbus by the discharge not being bilious; and also by there being no vomiting of bile.

B. Pulv. Columb. gr. x.
 Zingib.
 Ferri Carbonat ää gr. v.
 Syrup. Rosa: q. s. M.
 ft. Bolus bis quotidie capiendus.

CLASS IL.

In diarrhœa there is evidently a morbid increase of the peristaltic motion; which morbid increase is the effect of a variety of causes applied either to the body in general, or acting solely on the parts affected.

Of the former may be noticed the application of cold to the surface of the body, so as to give a check to perspiration, and thereby determine the flow of blood more to the interior parts; as likewise passions of the mind, and certain diseases, as dentition, retrocedent gout and rheumatism, fever, &c.

Of the latter may be enumerated, first, matters taken into the stomach, and acting either from their quantity, as in the case of overcharging the organ, and from their nature on the state of the stomach itself, producing fermentation, as acid fruits, as also oily and putrid substances, and purgative medicines: secondly, matters generated in the body, and thrown into the intestines, as acrid bile, pancreatic juice, purulent matter, water in dropsy, worms, &c. : thirdly, mucous matter poured from the mucous follicles of the intestines themselves, in consequence of an increased excretion, and producing what is known by the name of diarrhœa mucosa.

In diarrhœa, each discharge is usually preceded by a murmuring noise and flatulence in the intestines, together with a sense of weight and uneasiness in the lower part of the belly, which cease on the discharge taking place, but are again renewed before the one which is to to succeed, ensues. The appearance of the stools is various. Sometimes they are thinner than natural, from the admixture of a larger quantity of fluid poured out by the exhalants of the intestines than common. Sometimes they are slimy, and sometimes they are green, when first discharged; sometimes they are evacuated of a yellow colour, but become green on exposure to the air, and now and then they are of a dark brown colour, and very fetid. As the disease advances, the stomach becomes affected, and sickness, nausea, and vomiting occasionally prevail, the countenance turns pale, and the skin is dry and rigid. If it continues for any length of time, universal emaciation, dropsy of the lower extremities, and relaxation of every part ensue, together with a great loss of strength.

In forming our prognostic in this disease, we are to be determined by the particular cause from which it arises; whether symptomatic of another disorder, and whether of a critical nature; as likewise by the degree of debility present in the system, and the length of time it has continued. Where it attacks pregnant women, it is generally to be considered as attended with danger.

Dissections of diarrhœa, which have terminated fatally, have shown that where it prevailed as a primary disease, ulceration of some portion of the intestines is the morbid change most usually met with; in which case, the inner membrane is often abraded for a considerable extent, and its muscular coat laid bare. They have likewise shown that the follicular glands are the most frequent seat of such ulcerations, and that they now and then become cancerous,

DIARRHEA.

and assume the same appearance as scirrhus and cancer in other parts.

When it has been symptomatic, the morbid changes of the organs belong to the primary diseases, of which the diarrhœa is merely a symptom.

In the treatment of diarrhœa it will be necessary to attend to the following indications:

-First, To obviate or remove the morbid cause :

Secondly, To suspend the increased action which constitutes the disease: and,

Thirdly, To restore the impaired tone of the parts.

Vomits not only cleanse the stomach, but promote all the secretions, and therefore when diarrhœa has arisen from excess, or repletion, or from crude and acrid matter in the stomach, the first indication may be answered by giving a gentle emetic in the evening and some aperient* the succeeding morning.

If it has proceeded from obstructed perspiration, in consequence of exposure to cold, we must then endeavour to restore this by nauseating doses of ipecacuanha,[†] or of some antimonial preparation, as the pulvis antimonialis, pulvis Jacobi verus, or a solution of the antimonium tartarizatum, which may be repeated every two or three hours in the manner which has been advised under the head of Simple Fever. At night the patient may immerse his feet in warm water.

An irritable state of the bowels with long continued diarrhea, and which had resisted the ordinary means of cure, has been ultimately overcome by the assistance of a warm or vapour bath. This, by exciting the action of the cutaneous arteries of the whole system, and determining a greater flow of blood to the surface of the body, ending in secretion, has relieved the irritable state of the intestines and removed the disease.

Along with these remedies we may recommend a free use of diluents and demulcents, such as a decoction of barley, rice, marshmallows, quince, or calcined hartshorn, mutton suet dissolved in milk, the emulsion of gum. acaciæ, linseed-tea, or toast and water;

* B. Pulv. Rhei Jj. Aq. Cinnam. Zjss. Tinct. Lav. C. Zss. M. ft. Haustus.
Vel
R. Aq. Anethi Zvi. Tinct. Rhei Zss. Cretæ Preparat. Ji. Syrup. Zingib. Zi. M.

ft. Haustus.

R. Pulv. Rhei Jj. Cinnam. Comp. gr. v. Syrup. Zingib. q. s. M. ft. Bolus.

Vel

Vel

B. Magnes. Carbonat. 3ss.
 Pulv. Rhei D.
 Zingib. gr. x. M.
 ft. Pulvis.

+ B. Pulv. Ipecac. Comp. gr. iij. Cinnam. Comp. gr. vj. Confect. Rosæ q. s. M.

ft. Bolus quartis horis sumendus.

which will serve both to wash out the offending matter, and to guard the intestines against its further action.

Where a septic fermentation is conspicuous (as in the case of seurvy, and other putrid diseases) we must employ acids, such as ripe fruits, or the acidum sulphuricum in a diluted state.

When diarrhoea seems to arise or be kept up by a septic acid generated in the intestinal canal, and known by frequent eructations of air, diffusing a hot and disagreeable sensation upon the fauces and mouth, griping pains in the bowels, with dejections of a white chalky appearance, which, in passing off, occasion a hot smarting sensation at the end of the rectum, it will be necessary to have recourse to absorbents,* joined with opiates. Alkalies will also be an useful class of medicines, and therefore we may advise frequent doses of the carbonate of potass dissolved in a little veal broth throughout the course of the day, and at night an anodyne.

In most cases of diarrhœa, strong purgatives are found to prove injurious; but where it arises from an acrimony, which is extremely tenacious, and that adheres closely to the internal surface of the intestines, or is retained in their folds, those of a mild nature are the only remedies that can remove the disease, and ought therefore in such a case to be employed. The neutral salts will be proper purgatives on this occasion, particularly the magnesiæ sulphas, sodæ sulphas, and soda phosphorata.

Should diarrhee proceed from acrid or poisonous substances taken into the stomach, the patient must drink plentifully of diluting liquors, with fat broths, to promote a vomiting; and to carry the remainder downwards, a purge of the oleum ricini may immediately afterwards be administered. To remove the irritation, small doses of tinctura opii may be taken after the purge operates.

When gout, repelled from the extremities, falls on the intestines, and occasions a diarrhœa, it must again be solicited towards the extremities by warm fomentations, cataplasms, or blisters. The perspiration is at the same time to be promoted by drinking plentifully of wine-whey. If these means fail, a gentle dose of some stomachic purgative, such as the tinctura rhei compos. may be

R. Mistur. Cretæ Ziv. Spirit. Cinnam. Zj. Liquor. Ammon. Carbonat. Zj. Tinct. Opii M. xxx.
ft. Mistura cujus sumat æger Cochl. ampla ij. pro re nata. Vel
R. Misturæ Corn. Usti Oj. in die pro potu ordinario. Vel
R. Ammoniæ Carbonat. gr. x. Ac. Menth Zies.

Aq. Menth. Zjss. Syr. Rosæ Zj. M. Tinct. Opii M. x. ft. Haustus. Vel

R. Magnes Carbonat. Jij. Pulv. Rhei gr. viij. Cinnam. Comp. gr. xij. M. ft. Pulvis mane vespereque sumendus.

Vel

R. Pulv. Cretæ C. cum Opio gr. xv. Confect. Rosæ q. s. ft. Bolus bis in die capiendus.

ORDER III.

DIARRHEA.

given; after which, the absorbent mixture just recommended, may be used in frequently-repeated doses, with an addition of ten or twelve drops of tinctura opii to each.

Should diarrhœa be occasioned by worms, which may be known from the sliminess of the stools, mixed with pieces of the decayed worms, medicines must be given to destroy and carry off these vermin, as advised under that particular head.

When it proceeds from an use of unwholesome water, and the situation of the person will not admit of its being changed, the addition of a small quantity of quick-lime, chalk, or the like, possibly may correct this effect.

The diarheea which attends on dentition should never be checked, unless it prevails in so high a degree as to prove hurtful to the child; in which case four or five grains of toasted rhubarb, with about eight or ten of prepared chalk or magnesia, may be given. This, if repeated three or four times, will generally correct the acidity, and put a stop to the griping stools. If it fails we may make trial of the mixture advised below.*

Should purgings return frequently in the time of teething, or upon the striking in of some eruption on the skin, it will be very useful to procure a small discharge behind the ears, or to apply a plaster of pix arida to the back. For the former purpose, some finely powdered Spanish flies may be rubbed on the part till a proper excoriation is produced, or we may draw a bit of narrow tape through a piece of the emplastrum lyttæ, and lay it close behind the ears.

A diarrhœa that is likely to prove critical or salutary, is by no means to be rashly stopped; but when it attacks pregnant women, the most powerful remedies ought immediately to be employed.

To answer the second indication in the cure of diarrhœa, viz. that of suspending the increased action which constitutes the disease, it will be proper to have recourse to opiates, which may either be given separately, in small and repeated doses, so as to keep up a constant effect, or be combined with whatever other medicines[†] we administer.

The third indication is to be effected by an use of astringents, joined with aromatics and tonics. These remedies are especially adapted to those cases where the irritability of the intestines depends upon a loss of tone, and which may occur either from debi-

- R. Pulv. Rhei gr. xv. Magnes. Carbonat. 3ss. Aq. Anethi 3jss. Syrup. Rosæ 3jj. Spirit. Ammon. Aromat. M. xv. M.
 - ft. Mistura cujus sumantur Cochl. ij. vel iij. minima bis terve in die, vel ut opus sit.
- B. Confect. Opii gr. xv. Aq. Cinnam. — Pimentæ ää Zvj. Tinct. Kino. Zj.
 - Tinct. Kino. Zj. Lav. C. Zss. M. ft. Haustus 4ta vel 6ta quaq. hora sumendus.

CLASS II,

lity of the whole system, or from causes acting on the intestines alone.

The astringents in most general use are, alum, logwood, catechu, and gum kino, which may be administered in any of the forms advised below.* In habitual and long protracted diarrhœa, some patients have derived much benefit from drinking about a pint of lime water a day, mixed with an equal quantity of milk, in which an ounce of gum. acaciæ has been dissolved.

The tonics which are most likely to prove useful are, the cinchona, cusparia, simarouba, quassia, and cascarilla barks, columboroot, preparations of iron, and chalybeate waters, together with a proper quantity of Port wine taken daily. Where this becomes acid on the stomach, Madeira, sherry, or weak brandy and water, may be substituted. The above medicines may be administered as here recommended,[†] or as prescribed under the head of Dyspepsia.

From whatever cause a diarrhœa proceeds, whenever it is found necessary to check it, the diet ought to consist of rice boiled with milk, and flavoured with cinnamon, together with preparations of

- * R. Aluminis Pulv. Terr. Catechu ää gr. x. Opii gr. ss. Confect. Ros. q. s. M. ft. Bolus ter quaterve die capiendus. Vel R. Gum. Kino gr. x. Alum. Rup. gr. xij. Elect. Catechu q. s. M. ft. Bolus 4ta hora sumendus cum Cochl. ij. Misturæ sequentis. Vel R. Misturæ Cretæ Zv. Extract. Lign. Camp. 3ss. Aq. Pimentæ 3j. Tinct. Kino 3j. Syr. Zingib. 3ij. M. ft. Mistura. Vel R. Confect. Aromat. 3j. Aq. Cinnam. 3ij. Fontan 3iv. Tinct. Kino 3ij. --- Opii M. L. M. ft. Mistura. + R. Cort. Cascaril. Contus.

 - ft. Mistura cujus sumat Cochl. magna iij. ter quaterve in die.

R. Infus Cort. Cuspariæ Zvj. <u>Tinct. Columb.</u> Zj. <u>—</u> Catechu Zij. Spirit. Pimentæ Zss. M. ft. Mistura.

Vel

B. Cort. Granat. Contus. Zij. Rad. Simaroub. C. Zss. Aq. Ferventis. Zxvj. macera per horas duas et Colaturæ adde. Confect. Aromat. Zi. M. Tinct. Card. Comp. Zi. M.

ft. Mistura cujus sumantur cochleatia tres ter quaterve die.

.Vel

B. Decoct. Cinchonæ 3jss. Tinct. Ejusd. C. 3ij Kino 3j. Lav. C. 3ss. M.

ft. Haustus 4tis horis sumendus.

R. Extract. Cort. Cinchon. Aluminis ãi Zj. Gum. Kino Zss.

Syr. Zingib. q. s. M. ft. Massa in Pilulas XL. dividenda quarum capiat æger iij. vel iv. ter in die.

DIABETES.

sago or Indian arrow-root, and the lighter sorts of meats roasted, as veal, lamb, or chickens. Weak brandy and water, or diluted wine, may be substituted for malt liquor as common drink.

Those who are liable to frequent returns of this disease, either from a peculiar weakness, or too great an irritability of the bowels, should live temperately, avoiding crude summer-fruits, most kinds of vegetables, all unwholesome food, and meats of hard digestion. They ought likewise to beware of cold, moisture, or whatever may obtruct the perspiration, and they should wear flannel next to the skin.

DIABETES.

WEARINESS and disinclination to motion or exertion, with the feeling of weakness, dryness and harshness of the skin, costiveness, great thirst, a voracious appetite, accompanied by an apparent defect in the process of chylification, gradual emaciation of the whole body, and a frequent discharge of urine, containing a large proportion of saccharine and other matter, which is generally voided in a quantity far exceeding that of the aliment or fluid introduced, are the characteristics of this disease. It has been usual to apply different names to it, as the diabetes mellitus, wherein the urine is of a fragrant smell, and of the colour and taste of honey, and the diabetes insipidus, with limpid urine, not sweet; but some have considered this division as more fanciful than real, and more systematic than useful.

Those of a shattered constitution, and those who are in the decline of life, are most subject to its attacks. The few cases which have occured to me in practice, all arose in persons who had addicted themselves to spirituous liquors, and who at the same time fared hard, and were much exposed to cold. It not unfrequently attends on hysteria, hypochondriasis, dyspepsia, and asthma; but it is always much milder when symptomatic, than when it appears as a primary affection.

Diabetes may be occasioned by a use of strong diuretic medicines, intemperance of life, and hard drinking, excess in venery, severe evacuations, immoderate use of acid drinks, excessive labour joined to a poor vapid diet, and the depressing passions, or by any thing that tends to produce an impoverished state of the blood, or general debility. Some individuals have an hereditary disposition to the disease, as has been noticed in a communication from Dr. Storer to Dr. Rollo. In some cases it has arisen from an exposure to cold and suppressed perspiration. It has however taken place, in many instances, without any obvious cause.

That which immediately gives rise to the disease, has ever been considered as obscure, and various theories have been advanced on the occasion. It has been usual to consider diabates as the effect of relaxation of the kidneys, or as depending on a general colliquation of the fluids. Dr. Richter, professer of medicine in the uni-

CLASS II,

versity of Gottingen, supposes the disease to be generally of a spasmodic nature, occasioned by a stimulus acting on the kidneys; hence a secretio aucta urinæ, and sometimes perversa, is the consequence. Dr. Darwin thinks that in diabetes there is another passage from the intestines to the bladder, besides that of the sanguiferous system through the kidneys, and supposes it is effected by the retrograde motions of the urinary branch of the lymphatic system; which doctrine, although it did not escape the censure of the best anatomists and experimental physiologists, met nevertheless with a very fa-The late Dr. vourable reception on its being first announced. Cullen offered it as his opinion, that the proximate cause of this disease might be some fault in the assimilatory powers, or in those employed in converting alimentary matters into the proper animal fluids; which theory has since been adopted by Dr. Dobson, and still later by Dr. Rollo, surgeon-general to the royal artillery. The liver has been thought by some to be the chief source of the disease; but diabetes is seldom attended with any affection of this organ, as has been proved by frequent dissections, and when observed, it is to be considered as accidental.

My own opinion as to the cause of diabetes mellitus is, that it consists in a perverted or deranged action of the kidneys, and that it is by virtue of this action that the saccharine matter in the urine is produced.

The primary seat of the disease is far from being absolutely determined in favour of any hypothesis yet advanced; but from an attentive consideration of all the circumstances, the weight of evidence appears to induce the majority of practitioners to consider diabetes as depending on a primary affection of the kidneys.

The morbid state in which these organs are always found on dissection, certainly strengthens the opinion that they are the primary seat of the disease. From the peculiar matter which is elaborated by the kidneys being secreted in twice its usual quantity, we are at least induced to conclude that their action is very considerably increased. It must, however, be acknowledged that the excessive increase of appetite, accompanied with an apparent defect in the process of chylification, which are the usual attendants on diabetes, seem to demonstrate that some derangement exists also in the digestive organs. Possibly this may be secondarily.

Dr. Rollo informs us in his ingenious publication, that from having duly investigated the most remarkable circumstances and changes which took place during the cure in several cases of this disease, he thinks himself authorized to draw the following inferences:

1st, That the diabetes mellitus is a disease of the stomach, &c. proceeding from some morbid change in the natural powers of digestion and assimilation.

2d, That the kidneys, and other parts of the system, as the head and skin, are affected secondarily, and generally by sympathy, as well as by a peculiar stimulus.

3d, That the stomach affection consists in an increased action and secretion, with a vitiation of the gastric fluid and probably in too active a state of the lacteal absorbents.

4th, That the cure of the disease is accomplished by regimen, and medicines preventing the formation of sugar, and diminishing the increased action of the stomach.

5th, That confinement, an entire abstinence from every species of vegetable matter, or a diet solely of animal food, with emetics, hepatized ammonia, and narcotics, comprehend the principal means to be employed.

6th, That the success of the treatment in a variety of cases, in a great measure establishes the five preceding inferences.

7th, That the saccharine matter of the disease is formed in the stomach, and chiefly from vegetable matter, as has been shown by the immediate effects produced by the abstinence from.vegetable matter and the use of animal food solely.

8th, That accessency is predominant in diabetic stomachs, which continues even some time after the entire abstinence from vegetable matter, and after the formation of sugar; and that while such accescency remains, the disposition to the disease may be supposed to continue.

9th, That the saccharine matter may be removed in three days, and, by avoiding vegetable matter, will not again be re-produced; but when the disease and the disposition to it will be finally removed, cannot be stated with accuracy. Such knowledge may, however, be acquired in those cases where the patients adhere correctly to rules.

10th, That there are two circumstances to be considered in this disease, which we may separate in the progress of the treatment; as it has been shown, that though the formation of sugar was prevented, yet the increased action of the stomach remained, and maintained the defect of assimilation, which prevented nutrition. Hence two objects occur in the cure; for it is not yet determined whether the preventing the formation of sugar by an entire abstinence from vegetable matter, and the use of animal food with tats, if properly persevered in, might not ultimately comprehend the other, namely, the removal of the morbid action of the stomach.

11th, That the lungs and skin have no connection with the production of the disease.

12th, That the quantity of urine is probably in proportion to the quantity of liquids taken in, and has but little dependance on an absorption of fluids from the surface of either skin or lungs.

13th, That though the disease has been shown to consist in an increased morbid action of the stomach, and probably too great a secretion, with vitiation of the gastric fluid; yet the peculiar or specific condition of either, as forming the disease, is acknowledged to lie in obscurity, and must remain so, until the physiology of healthful digestion is properly explained and established.

CLASS II,

The following are the objections which have been made to Dr. Rollo's theory of diabetes:

1st, That saccharine matter has not been detected in the blood, or in the stomach.

2dly, That the disease often shows symptoms of dyspepsia or weakness of digestion.

3dly, That the stomach affection may be sympathetic of diseased kidney, from the intimate consent between both: and,

4thly, That the kidneys may be capable of forming or secreting matter under a peculiar action, similar to the breasts of women.

In answer to the first of these objections, Dr. Rollo has replied, that it is difficult to ascertain the exact period in the process of digestion, when this change may be looked for, and therefore an emetic might fail in affording the necessary contents. With respect to the blood, Dr. Dobson affirmed the existence of saccharine matter in diabetic blood. In several instances, the serum was turbid and wheyish, and it did not, on standing, undergo the usual changes of animal matter.

To the second objection which has been made to Dr. Rollo's doctrine, he answers, that the increased action of the stomach is of a morbid kind, and connected with debility: being, therefore, irregular and imperfect, it does not accomplish digestion.

To the third objection, Dr. Rollo has replied, that the stomach affections which exist in diabetes, are entirely different from those which take place in consequence of primary morbid conditions of the kidney. He observes, besides, that most cases of the disease have been preceded by stomach derangement, or have been produced by causes immediately operating on the stomach.

To the fourth objection he observes, that the kidneys are not secreting organs, but separating only, and that a much greater change in their structure than has ever been found, must take place, before they could become capable of secreting saccharine matter. He further notices, that in some instances of diabetes, the structure of the kidneys has not been visibly changed.

In support of the doctrine which Dr. Rollo advances, he has used the following arguments:

1st, The fact, that a stomach affection generally precedes the urinary characteristic symptoms of the disease.

2dly, The fact, that a stomach affection always attends the disease which materially differs from that sympathetic of primary kidney affection.

3dly, The fact, that a diet of animal food, with an entire abstinence from vegetable or other matter capable of forming sugar in the stomach, removes speedily the general symptoms, the saccharine matter, the quantity of urine, and its unnatural state.

4thly, The fact, that dissection has shown no morbid condition of the kidneys, but what may be referable to a continuance of increased action from the application of a simple stimulus, and probably sympathy, augmenting merely the capacity of their vessels.

Such are the arguments brought forward by Dr. Rollo in favour of his theory; but a still stronger than any of these is the success which has attended his mode of treatment, and which on his recommendation has been pursued by other practitioners with a happy effect in some cases of this disease.

Diabetes sometimes comes on slowly and imperceptibly, without any previous disorder, and it now and then arises to a considerable degree, and subsists long without being accompanied with evident disorder in any particular part of the system, the great thirst which always, and the voracious appetite which frequently occur in it, being often the only remarkable symptoms, but it now and then happens, that a considerable affection of the stomach precedes the coming on of the disease, and that in its progress, besides the symptoms already mentioned, there is great dryness of the skin, with a sense of weight in the kidneys, and a pain in the ureters, and the other urinary passages. The temperature of the body is usually below the standard of health. The spirits are depressed, the disposition is equally indifferent to study or amusement, and there is evidently a decline of mental energy, with a loss of the power of virility. Ulceration of the tongue and gums are of frequent occurrence in diabetes, owing probably to the derangement of the digestive functions. Some morbid change in the alvine excretion always accompanies the diabetic habit, and costiveness is perhaps the most common of these : for, in some instances, the bowels have been so remarkably torpid, that even the most powerful medicines, in large doses, produced but a triffing effect. Very frequently some degree of inflammation and swelling about the external orifice of the urethra is to be observed.*

It has been remarked that diabetes is often preceded or accompanied with a pulmonic affection; and we are told by Dr. Bardsley,† that he does not recollect an instance of the disease which was not attended with some affection of the chest.

Under a long continuance of the disease, the patient becomes much emaciated, the feet œdematous; great debility arises, and an obscure fever, with all the appearances of hectic, prevail. In point of number, the pulse is very much diversified: in most cases, it is quicker than natural, but sometimes it is below the common standard; but whether it be quick or slow, it is generally such as to denote great debility in the system. In some cases, vision becomes very indistinct, and the patient is troubled with vertigo.

The urine in diabetes, from being at first insipid, clear, and colourless, soon acquires a sweetish or saccharine taste, its leading characteristic; and when subjected to experiment, a portion of saccharine matter is frequently to be extracted from it.

> * See Cases of Diabetes by R. Watt, p. 159. + See his Medical Report.

NEUROSES OR NERVOUS DISEASES.

CLASS II.

In some instances, the quantity of urine is much greater than can be accounted for from all the sources united. Cases are recorded, in which from twenty five to thirty pints were discharged in the space of a natural day, for many successive weeks, and even months; and in which the whole ingesta, as was said, did not amount to half the weight of the urine. To account for this overplus, it has been alleged that water is absorbed from the air by the surface of the body, as also that an extraordinary quantity of water is compounded in the lungs themselves.

Dr. Darwin is of opinion that in the aqueous diabetes the cutaneous absorbents frequently imbibe an amazing quantity of atmospherical moisture; and although it has been mentioned by Dr. Rollo that one patient whom he weighed, after being ten minutes in a warm bath, did not weigh heavier on his leaving it, still he suspects that if the bath be made very hot, perhaps much above animal heat, the bather may perspire more than he absorbs, and become in reality lighter. In a bath of a moderate heat, provided the patient has been previously exhausted by abstinence or fatigue, he may be likely, Dr. Darwin thinks, to absorb much; but if his system be already full of fluids, from the food and liquids which he has previously eaten and drank, he may not then absorb any thing.

That the cutaneous absorbents can imbibe such a quantity of atmospheric moisture, as to account for the surplus of urine over the aliment or fluid which are taken, I am by no means inclined to admit.

It has been usual to regard this disease as always attended with great difficulty of cure, and no inconsiderable degree of danger, particularly where it attacks persons advanced in years, or whose constitutions have suffered much by any debilitating cause whatever, especially hard drinking: but if we are to credit Dr Rollo's report, which seems both candid and ingenuous, and has indeed been confirmed by the testimony of other practitioners. who have adopted the mode of treatment he recommends, we may presume that it need not in future be regarded in so unfavourable a light, and that cures may be effected under the most unpromising circumstances, provided a rigid compliance with his plan is observed.

Great abatement of the thirst and extraordinary desire for food, the skin becoming soft to the touch and perspirable, the bowels more lax or regular, the urine being voided less frequently and in smaller quantity each succeeding day, being at the same time of a more natural colour, taste, and smell, the dyspeptic affection being much diminished, and the bodily strength somewhat recruited, together with a return of mental energy, are to be regarded as very tavourable symptoms; whereas the contrary denote a fatal termination sooner or later.

Dissections of diabetes have usually shown the kidneys to be much affected. In some instances, they have been found in a loose flabby state, much enlarged in size, and of a pale ash colour; in others, they have been discovered much more vascular than in a

412

ORDER III.

healthy state, approaching a good deal, to what takes place in inflammation, and containing in their infundibula, a quantity of whitish fluid, somewhat resembling pus, but without any sign of ulceration whatever. At the same time that these appearances have been observed in their interior, the superficial veins on their surface were found to be much fuller of blood than usual, forming a most beautiful net-work of vessels, the larger branches of which exhibited an absorbent appearance. In many cases of dissection the whole of the mesentery has been discovered to be much diseased, and its glands remarkably enlarged; some of them being very hard, and of an irregular texture; others softer, and of an uniform spherical shape. Many of the lacteals have likewise been seen considerably enlarged. The liver, pancreas, spleen, and stomach, are in general perceived to be in a natural state ; when they are not so, the occurrence is to be considered as accidental. The bladder is now and then found to contain a quantity of muddy urine; in some cases, its coats are much thickened, and its size less than natural.

The fat within the thorax, abdomen, and pelvis, in some instances has seemed entirely converted into a gelatinous-like matter somewhat of an amber colour, and when slightly pressed between the fingers, did not appear unctuous. The subcutaneous fat is found in general much diminished.

The treatment of diabites has bitherto been conducted on the principles of diverting the increased discharge elsewhere, and afterwards of restoring the tone of the parts.

The first indication has been attempted by a use of remedies which open the pores, such as emetics exhibited occasionally, diaphoretics, the warm bath of about 96 or 98 degrees of heat, additional clothing, or the removal to a warm climate. As diaphoretics, the pulvis ipecac. compos. and antimonials, combined with opium, have principally been employed. For the purpose of diverting the increased discharge, blisters are sometimes applied over the region of each kidney in succession, and the ulcerated parts kept open afterwards by the unguentum lyttæ, or ceratum sabinæ.

The second indication has been aimed at by astringents and tonics. The astringents which have been most used are, alum, zinci sulphas, gum kino, catechu, and the sulphuric and nitric acids, but the first and second seem to be the most efficacious, and may be combined together as below,* or be given separately. The tonics generally employed are the different preparations of cinchona, myrrh, and

> * R. Aluminis gr. xij. Zinc. Sulphat. gr. ij. Confect. Rosæ q. s. Opii gr. ss. M.
> ft. Bolus ter quaterve die sumendus ex Liquor. Calcis Ziv.

CLASS II.

chalybeates, as advised under the head of Dyspepsia, together with cold bathing.

The Bristol Hot-well waters, when drank at the fountain-head, have long been celebrated for their good effects in this disease, and have by many been looked on as a kind of specific; they may therefore be resorted to, if the situation and circumstances of the patient will admit of it; but if not, he must be content to substitute limewater, which may be taken in the quantity of a pint or quart a day, mixed with an equal proportion of milk. By dissolving about half an ounce of gum. acaciæ in each pint of milk, some further advantages may possibly be derived.

The mephitic alkaline water has been much recommended in this disorder, and it is probable that Schweppe's soda water may be of service, as it is well calculated to relieve acidity in the stomach. The soda will be preferable to the vegetable alkali, as being less likely to act on the kidneys.

Administering large doses of opium has occasionally been found highly useful in this disease. Some cases recorded in the 4th volume of the Medical Transactions of the London College of Physicians by Dr. Warren, clearly show the very great influence which opium is capable of exerting over the morbid secretion of the kidneys in this disorder, and point it out as a remedy worthy of attention in addition to animal regimen.

The tinctura lyttæ is a medicine which has sometimes been employed in diabetes.

Rubbing the skin with oil, or any adhesive liniment, so as to put a stop to the supposed absorption of fluids thereby, has been much recommended in diabetic cases. From experiments made by Dr. Gerrard, of the Liverpool Infirmary, as well as by Dr. Rollo, it does not appear, however, that there is any absorption of fluids by the skin in this disease, for the body gained nothing by immersion in a warm bath: this remedy seems therefore of a doubtful nature.

To assist the effects of the means which have been advised, gentle exercise on horseback, along with frequent friction over the kidneys, by means of a flesh-brush or flannel, when not in a blistered state, together with warm clothing next to the skin, ought to be used. The patient is at the same time to abstain from all strong drink, to make use of animal food as much as possible, instead of vegetable, and by all means to avoid external cold, as any thing that checks the perspiration cannot fail to determine a large quantity of fluid to the kidneys. While we pursue these steps, we are to obviate costiveness, and keep the body perfectly open, either with rhubarb or an infusion of senna.

When diabetes is symptomatic of hysteria, hypochondriasis, or asthma, the proper remedies for the primary disease should be administered.

The mode of treatment which has just been laid down, is, with some small improvement, that which has been pursued by most

DIABETES.

practitioners, but it must be acknowledged to have proved in many instances very ineffectual. This being the case, it is proper to make mention of the plan recommended by Dr. Rollo, which is said to have often performed a cure under the most unpromising circumstances.

The indications to be attended to, he supposes to be, to destroy the saccharine process going on in the stomach; to promote a healthy assimilation; to prevent a supposed increased absorption by the surface; to diminish the increased action, and to change the imagined derangement of the kidneys.

To answer these indications, Dr. Rollo enjoins a diet consisting wholly of animal food, abstaining rigidly from every kind of vegetable matter from which sugar may be produced; he likewise enjoins hepatized ammonia to be taken daily in the doses hereafter to be mentioned; the skin to be anointed with prepared lard; exercise to be avoided ; antimonial wine with opium to be taken at night; an ulceration about the size of half-a-crown, to be formed opposite to each kidney; and the bowels to be kept open by aloes and soap.

Dr. Rollo at first was in the habit of using the potassæ sulphuretum ;* but was induced to substitute the hepatized ammonia, under the supposition that the alkali of the former had an improper effect on the kidneys.

We are informed by Mr. Cruikshank, chemist to the Ordinance, in some observations added to Dr. Rollo's publication, that the hepatized ammonia, which promises to be a valuable medicine, is easily prepared by making a stream of pure hepatic gass pass through the liquor ammoniæ carbonatis Pharm. Londinensis, until no further absorption is perceived, or until the alkali is saturated. The hepatic or sulphurated hydrogene gas should be obtained for this purpose from artificial pyrites, or sulphuret of iron, and the muriatic acid. We are further informed, that the easiest method of making the artificial pyrites, is to raise a piece of iron in a smith's forge to a white heat, and then to rub it against the end of a roll of sulphur; the iron at this temperature immediately combines with the sulphur, and forms globules of pyrites, which should be received into a vessel filled with water. Those globules are to be reduced to powder, and introduced into the proof, to which a sufficient quantity of muriatic acid is to be added. The dose to an adult should not at first exceed three or four drops, three or four times a day, and this dose is to be gradually increased, so as to produce slight giddiness. It should be dropped from the phial at the time of using it into a little distilled water, and be taken immediately. When we cannot procure hepatized ammonia, we must be content to

* R. Potassæ Sulphuret. gr. x. Confect. Rosz q. s. M. ft. Belas ter in die sumendus. Vel

R. Potassæ Sulphuret. gr. x. Aq. Menth. Ziss. Syrup. Zingib. Zi, M. ft. Haustus ter in die capiendus.

substitute the carbonate of ammonia, which may be given in the form of pills, ordering about twelve to be taken daily, each containing about four grains of the ammonia.

A case of diabetes mellitus is recorded in the thirteenth volume of the Medical Journal, by Mr. Earnest, surgeon to the Sheffield General Infirmary, which was successfully treated by putting the patient on a diet consisting principally of animal food with a generous allowance of porter, giving at the same time the nitric acid in the proportion of from one to three drachms of the acid to two pounds of water, with about an ounce of sugar, daily. We are further informed by him, that in three other cases of excessive polydipsia he had known the nitric acid essentially useful. Under a failure of the other means which have been noticed, it will therefore be advisable to pursue this plan.

The nitric acid, no doubt, is productive of considerable advantage in mitigating the thirst and heat, and thereby lessening the quantity of urine; but of itself, it ought to be considered as incompetent to destroy the saccharine impregnation of this fluid, or to arrest the other characteristic symptoms of the discase. A total abstinence from all vegetable food is likewise absolutely necessary.

Numerous indeed are the cases now recorded by different medical writers very clearly demonstrative of the great efficacy of the animal regimen in diminishing the quantity and changing the properties of diabetic urine, and in relieving the concomitant circumstances; and from the repeated observations and experiments which have been made by some of our most eminent physicians, we may, I think, be justified in drawing the inference, that an abstinence from vegetable, and the employment of animal food, together with the nitric acid, opiates, blisters to the loins, and the warm or tepid bath, comprehend the general and most successful method of cure, and are capable of removing the disease in question in its incipient state, when unaccompanied with any dangerous organic affection; and that even in the most acute and aggravated instances of the complaint, a steady perseverance in the proper regimen will arrest the progress of the diabetic symptoms, and bring the patient into a state of convalescence; but that the cinchona, astringents and alkalies, either alone or combined with sulphur (such as the hepatized ammonia,) afford little assistance in subduing diabetes, or even arresting the progress of its characteristic symptoms.

We are informed, however, by Dr. Ferriar* that he has cured three confirmed cases of this disease by a combination of cinchona, uva ursi, and opium, taken three times a day, in the proportion of a scruple of each of the former, to half-a-grain of the latter, and that from the great success he had met with from this medicine, he found it unnecessary to try Dr. Rollo's plan. The doses were

* See the New Edition of his Medical Histories and Reflections.

taken with lime-water, which was also directed for the patient's common drink.

In order to restore the patient to general health and strength an admixture of vegetable and animal food is to be gradually and cautiously entered upon, as soon as ever the saccharine impregnation of the urine, and the voracious appetite, have disappeared. After the cessation of the diabetic symptoms, great attention should be paid to the state of the primæ viæ, as the tone of the stomach remains for some time much impaired, and the bowels also become torpid, and are liable to inflammation, if evacuations be not speedily procured.

The phenomena which diabetes mellitus exhibits in its progress and the great degree of vascularity and enlarged size of the kidneys, which are observed on dissection, have induced some to suppose that an inflammatory action takes place in these organs; which view of the disease, if well founded, would evidently direct to a mode of treatment the very reverse of what has hitherto been pursued. Instead therefore of tonics, astringents, cold bathing, and a stimulating diet of animal food, a mild antiphlogistic regimen, with occasional evacuations, and topical remedies, suited to the habit of the patient and the degree of local affection, would promise, they think,* to fulfil the intentions of the practitioner with success.

Several cases of diabetes which were treated successfully by an antiphlogistic regimen, and very copious depletion by venesection, employed under the most unpromising circumstances, such as a feeble low pulse, loss of strength and spirits, cold and œdematous extremities, &c. are recorded by a late writer,† and they seem to support the opinion, that an inflammatory action does really take place in the kidneys of those labouring under this disease.

In the second of these cases it appears that the operation was repeated again and again, until above 180 ounces of blood had been abstracted; and the result was a perfect restoration of health. During this time the animal diet was employed, but not rigidly: various medicines were also occasionally interposed; but the great agent, and that to which the attention was almost exclusively directed, was bleeding. A very visible change was observed in the appearance of the blood during this process; at first it was black and had only a very small proportion of crassamentum; but, as more and more of it was taken away, it gradually acquired the appearance which it exhibits in persons who labour under inflammatory fever. The same practice was followed with the same result in all the succeeding cases; the condition of the blood was changed, and the health was restored as in the former instance, and it is to the bleeding alone that any essential benefit is attributed.

A case is also recorded in one of the numbers of a periodical

^{*} See No. lxvii. of the Medical and Chirurgical Review.

⁺ See Cases of Diabetes by Mr. Robert Watt, of Glasgow.

CLASS 11.

work,* which was treated by venesection frequently repeated in an elderly man of seventy-two with success.

ORDER IV.

VESANIÆ

I MPAIRED judgment, without pyrexia or coma, is the character of this order.

MANIA, or MADNESS.

THE definition of mania which has hitherto been generally given, is, delirium unaccompanied by fever; but this does not seem altogether correct, as a delirium may prevail without any frequency of the pulse, or fever, or without mania, as happens sometimes with women in the hysteric disease.

Some have attempted to give a definition of mania, by making it consist in the raising up in the mind, images not distinguishable from impressions on the senses; or, as it may be expressed, intensity of idea, converting imagination into implicit belief, and producing incorrectness of association, incoherence of expression, or incongruity of action. I think mania may be termed a false perception of things, displayed most generally in the opinion formed by the patient of his nearest friends; in a want of due connexion of the train of thought, marked by an incoherence or raving; and in a resistance of the passions to the command of the will, accompanied, for the most part, with a violence of action, and furious resentment at restraint.

In mania, the mind is not perfectly master of all its functions; it receives impressions from the senses which are very different from those produced in health; the judgment and memory are greatly impaired, if not wholly lost; and the irritability of the body is much diminished, maniacs it is supposed, being capable of resisting the usual morbid effects of hunger and watching. It has also been a generally received opinion, that they can likewise resist the morbid effects of cold; but we are assured by Mr. Haslam,† apothecary to Bethlem Hospital, that they possess no such exemption. He tells us, that those under strict confinement in that receptacle, are particularly subject to mortifications of the feet; and that those who are permitted to go about in the hospital, are always to be found as near to the fire as they can get, during the winter season. Mr. Haslam's observation is confirmed by Professor Pinel:1

ORDER IV.

MADNESS. HE MACHOAN

and we are cautioned by him against the belief, that the power of resisting cold is universally great. He affirms, that seldom a year has passed, during which no fatal accident has taken place, from the action of cold upon the extremities, at the Asylum of Bicêtre in Paris, to which he is physician.

Great insensibility certainly prevails in some states of madness, and a degree of cold which would create much uneasiness to persons of sound mind, might not incommode maniacs; but experience has shown, that they suffer equally from any severity of weather. Some indeed refuse all covering; but these occurrences are not common: and it may be presumed, that, by a continued exposure to the atmosphere, such persons might sustain with impunity, a low temperature which would be productive of serious injury to those who are clad according to the exigencies of the season. Such endurance of cold is probably more the effect of habit, than of any condition peculiar to insanity.

Some writers contend, that insanity is a disease wholly of the mind, and not of the body; whereas others suppose, that mania in general depends on a physical origin, or arises from disorganization, or morbid action of some part of the body; which supposition is somewhat supported by the appearances frequently to be observed in the head on dissection. But every species of madness, whether it has originated in the mind or the body, becomes the same by continuance. In madness, both the mind and the body must ultimately be diseased; for a disease of the mind soon produces one in the body.

There are two species of madness, viz. the melancholic, and furious. In both these states, the association of ideas is equally incorrect. Between melancholic and furious madness there seems however to exist an intermediate species of the disease. Great eccentricity or singularity, dejection of spirits, and violent tendency to immoral habits, notwithstanding the inculcation of the most correct precepts, and the force of virtuous example, may be regarded as only slighter shades of the disorder. By some writers the disease has been distinguished into many varieties; but probably the best division would be into chronic and acute, periodical and habitual.

Madness is occasioned by affections of the mind, such as anxiety, grief, the love of an absent object, the pain of jealousy, sudden frights, violent fits of anger, the disappointment of ambition, the haughtiness of pride, prosperity humbled by misfortune, religious terror or enthusiasm, the frequent and uncurbed indulgence of any passion or emotion, and by abstruse study. In short, it may be produced by any thing that affects the mind so forcibly as to take off its attention from all other affairs. A very frequent cause of insanity arises from the pain of some imaginary or mistaken idea, which may be termed hallucinatio maniacalis. Violent exercise, frequent intoxication, a sedentary life, the suppression of periodical and occasional discharges and secretions, repelled eruptions,

CLASS II.

injuries and malconformation of the head, excessive evacuations, mercury largely and injudiciously administered, and paralytic seizures, are likewise enumerated as remote causes. Mania sometimes arises in consequence of painful protracted parturition. Certain diseases of the febrile kind, particularly phrenitis, have been found to occasion madness, where their action has been very violent, or accompanied by delirium.

In some cases, mania proceeds from an hereditary predisposition or constitutional bias; and of all the maladies to which the human frame is liable, and which can be entailed on posterity, mental derangement is surely the most deplorable. It is an indisputable fact, that the offspring of insane persons are more liable to be affected with insanity, than those whose parents have enjoyed sound minds; which shows that a predisposition or constitutional bias to the disease may be entailed by either parent. Moreover, it frequently occurs, that the descendants from an insane stock, although they do not exhibit the broad features of madness, shall yet discover propensities equally disqualifying for the purposes of life, and destructive of social happiness.

Some late writers on mania have, however, presumed to deny the fact of hereditary predisposition or constitutional similarity between parent and progeny;* but this surely is to fly in the face of truth, and to inculcate a doctrine very injurious to society, by throwing individuals off their guard, and encouraging them to intermarry with the descendants, or offspring of insane persons.

From the predisposition or bias entailed by persons of an insane stock on their children, and the great pressure of the times, the enthusiasm of certain sectaries, but more particularly the methodists, and the various exciting causes which have been enumerated, mania appears to be a disorder of much more frequent occurrence than formerly.

All inquiries respecting the proximate cause of mania are involved in such a cloud of obscurity, that I shall not venture to advance any opinion on it. Many physicians have attempted indeed to account for the production of insanity from the morbid appearances observed on dissection; but these vary exceedingly in different cases, and even when they are the most marked and constant, they only serve to denote the progress and ultimate effects, rather than the actual condition wherein the disorder consists. We only know for certain, that in the majority of maniacal persons that have been opened after death, more or less organic injury of the brain has been discovered, and that the said organic injury seems to be, for the most part, the consequence of an inordinate determination of blood to the head.

Two constitutions are particularly the victims of madness, the sanguine and melancholic; by the difference of which, its appear-

^{*} See Dr. Adams's Treatise on Hereditary Diseases. ----- Essay on Insanity by George N. Hill.

ance is somewhat modified. It attacks persons of all complexions and colours of hair; but out of 265 patients who were examined by Mr. Haslam,* at Bethlem Hospital, 205 were of a swarthy complexion, with dark or black hair; the remaining 60 were of a fair skin, and light brown or red haired. A particular species of insanity, as sometimes occurring about the age of puberty, especially in those who have possessed a good capacity and lively disposition, and among females more than men, is noticed by this gentleman : they become by degrees listless and inactive, and the faculties are gradually obliterated until at last complete, and incurable idiotism ensues.

Children and persons of weak intellectual powers are never subject to madness; for how can a person despair who cannot think.[†] On this subject, Mr. Locke has a beautiful distinction. The difference, he says, between a madman and a fool, is, that the former reasons justly from false data; and the latter, erroneously, from just data.

The most common form of insanity is the intermitting, or that in which the paroxysms of the disease are divided by lucid intervals. The accession of the paroxysms is far from being regular, but most usually they begin soon after the summer solstice, continue with more or less violence during the heat of summer, and terminate towards the decline of autumn. Mania comes on at different periods of life; but in the greater number of cases it makes its first attack between thirty and forty years of age, probably because people at this period are more liable to be acted upon by the remote causes of the disease, or that a greater number of such causes are then applied. At this age people are generally established in their different occupations; are probably married, and have families; their habits are strongly formed, and the interruptions of them are consequently attended with greater anxiety and regret. Under these circumstances, they feel the misfortunes of life more exquisitely.

Sometimes mania, however, instead of being only temporary, or occurring in paroxysms, which go off and return again at certain periods, continues during the whole of the person's life without any intermission, and the patient sinks at last under the violence of the conflict, without any abatement of the symptoms; or a state of perfect idiotism ensues.

In no two patients is the disease ushered in, or continued, with precisely the same appearances; for the different propensities and habits of different patients lead, of necessity, to a difference of idea and of expression in each. The precursory symptoms of a maniacal paroxysm are, however, very frequently as follow. The patient complains of a sense of tightness at the region of the stomach, want

* See his Observations on Madness.

* See Philosophy of Human Nature by John Duncan.

of appetite, costiveness, and a sensation of heat in the bowels. He is subject to a kind of uneasiness, which he cannot describe or account for ; experiences a degree of fear that sometimes amounts to terror, and feels either little disposition or absolute incapacity to sleep. Soon after these appearances, incoherence and incongruity of idea are betrayed in his outward conduct, by unusual gestures. and by extraordinary changes in the expression and movements of his countenance. He generally holds his head erect, and fixes his eyes and attention upon the heavens. He speaks with a deep hollow voice, walks with a quick and precipitate step, then stops suddenly, as if arrested by the most interesting and profound contemplations. Some maniacs are remarkable for good humour and mirth, which they express by fits of loud and immoderate laughter. There are others again, whose taciturnity is perpetual; who express their afflictions by tears, or who sink, without a tear, under the distressing influence of solitary anxiety. This happens in melancholia, to which there are usually added, fondness for solitude. timidity, fickleness of temper, great watchfulness, flatulency in the stomach and bowels, costiveness, and a small weak pulse Furious madness is marked by severe pains in the head, redness of the face, noise in the ears, wildness of the countenance, rolling and glistening of the eyes, grinding of the teeth, loud roarings, violent exertions of strength, absurd incoherent discourse, unaccountable malice to certain persons, particularly to the nearest relatives and friends, a dislike to such places and scenes as formerly afforded particular pleasure, a diminution of the irritability of the body with respect to the morbid effects of cold, hunger, and watching, together with a full quick pulse.

Insane persons are said to be usually worse in the morning; but perhaps this is not so generally the case as has been supposed. In many instances, at the commencement of the disease, they are more violent in the evening, and sometimes so the greater part of the night. It is indeed well known, that the majority of patients of this description have their symptoms aggravated by being placed in a recumbent position. They seem of themselves to avoid the horizontal posture as much as possible, when they are in a raving state, and when so confined as that they cannot be erect, will support themselves on the breech.

Of the organs of sense which become affected in those labouring under the insanity, the ear has been observed particularly to suffer; few lunatics become blind, but numbers were noticed by Mr. Haslam to be deaf; and those who were not actually deaf, were troubled with difficulty of hearing and tinnitus aurium.

Mania is to be distinguished from phrenitis, by the absence of pyrexia and head-ach; and from delirium, by the state of the pulse, and not being conscious of external objects when roused, and even then the person soon relapses into a state of inattention; whereas in mania he is frequently sensible, and is often planning the means of preventing or revenging supposed injuries. A modern writer* thinks that insanity is distinguished from delirium by the derangement of the intellectual faculties not being connected with bodily disorder, and that it is this circumstance which constitutes the distinction between the two maladies.

An intermittent fever supervening madness of long standing, has been known in some instances to have proved a cure for the disease, the senses have returned when the fever terminated. When madness has arisen in consequence of some other disorder, and when its attacks are slight, and do not return very frequently, a radical cure may possibly be effected; but when it takes place in consequence of an hereditary disposition, or is attended with great melancholy, and a fixed attention to one particular object, be it love or religion, we should not entertain much hope. The difficulty of relieving religious madness is acknowledged by all authors, and many cases have been evidently derived from methodism in its various forms. It is indeed very obvious that those sects which are most accustomed to call up all the human passions in order to assist the propagation of their doctrines, must be most exposed to the inconveniences which result from the too violent operation of those passions. Patients who are in a furious state, recover in a much larger proportion than those who are melancholic. Insane persons are found to recover in proportion to their youth. Under every form of the disease, the hope of a recovery is usually proportionate to the time which has elapsed from its actual commencement, to the period of its being subjected to a regular treatment; advanced age always rendering the prognosis more dubious and unfavourable. Where insanity supervenes on epilepsy or palsy, a cure is seldom effected. When the furious state is succeeded by melancholy, and the violent paroxysm returns after this shall have continued a short time, the hope of recovery is but small. A person labouring under furious madness, who is attacked with small-pox is generally destroyed. By the books of Bethlem Hospital it appears that not quite a half, but rather more than a third of its patients are discharged cured of their insanity.

Insanity, after continuing for a longer or shorter period without relief, commonly terminates in fatuity. This destruction of mind is almost always incurable. Sometimes, however, young persons, after having remained in a state of complete fatuity for months, or even years, are suddenly seized with a paroxysm of insanity, on the cessation of which, they are restored to reason.

It has been observed by those who superintend mad-houses, that the number of females annually brought in considerably exceeds the number of males. The natural processes which women undergo of menstruation, parturition, and of preparing nutriment for the infant, together with the diseases to which they are subject at these periods, and which are frequently remote causes of insanity

* See Practical Remarks on Insanity by Mr. Crowther.

as likewise the sedentary life they usually lead, and the exquisiteness of their feelings, may perhaps serve to explain their greater disposition to this malady. Women affected with mania in consequence of a puerperal state, recover in a larger proportion than patients of any other description: indeed the insanity subsequent to parturition is generally curable, if the curative attempts be rational. From whatever cause this disease may be produced in women, it is to be considered as unfavourable to recovery, if they are worse at the period of menstruation, or have their catamenia either in very small or immoderate quantities.

A curious circumstance attending mania is, that by its access other diseases are often cured. Some cases of anasarca, which were removed by an attack of mania, are mentioned by Dr. Darwin ;* all of which (he thinks) were affected by the increased energy of some parts of the system, owing to the addition of volition to the sensorial powers of irritation, or association.

The morbid appearances most generally to be observed on opening the heads of maniacal subjects are, an opacity of the arachnoid membrane, and occasionally a thickening thereof: a preternatural determination of blood to the membranes as well as the substance of the brain itself; together with an effusion of water into the ventricles, and between its membranes, and convolutions. Exclusively of these, ossification of some of the arteries, or a preternatural hardness of the substance of the brain is occasionally observed. Sometimes the pineal gland has been discovered charged with sabulous matter. Mania has ever been found on dissection to be connected with a morbid state of the brain and its membranes; but whether this peculiar state ought to be regarded as the cause or effect, is a point not yet satisfactorily ascertained.

From the anatomical observations of Dr. Greding it appears, that the greater number of insane people fell into a state of atrophy or decay, towards the close of their life, as it was observed that of one hundred maniacs, sixty-eight died in this way. Of all diseases, hydrothorax appeared to be that to which maniacs are most subject, for out of one hundred of them, seventy-six laboured under it. We are informed by the same gentleman, that consumption from an ulcerated state of the lungs appears to be another disease which frequently terminates the existence of insane people, as it was found that of one hundred maniacs, there were forty who laboured under phthisis pulmonalis.

Mr Haslam has observed that maniacs are more liable to attacks of apoplexy and palsy than other diseases.

Insane people are very subject to mortification of the toes, feet and nates, when closely confined, which shows their susceptibility to the effects of cold. The helpless insane, and bed-ridden patients, are very liable to be attacked with a mortification of the buttocks. It therefore appears a most advisable point that all asylums for the insane should be heated throughout by steam. In the internal economy of all such buildings, this would be an important and humane improvement.

The treatment of mania consists in the management of the patient, in humouring the subject of the mental disease, and the aid which medicine may afford; but although the first is of the greatest consequence, still where the mental faculties are only partially affected, the assistance of medicine is of high importance.

It should always be the object of the superintendant and keeper, to gain the confidence of the patient, and to awake in him proper respect and obedience, which is to be effected by discipline of temper and dignity of manners. Tyrannical severity may excite fear in the lunatic, but it will be mingled, probably, with contempt. In the management of insane persons, the superintendant must endeavour to obtain a complete ascendency over them. When this is once effected, he will be enabled, on all future occasions, to direct and regulate their conduct according as his judgment may suggest. He should possess firmness, and, when occasion may require, should exercise his authority in a peremptory manner. He should never threaten but execute, and when the patient has misbehaved, should confine him immediately; and as example operates more forcibly than precept, it will be best to order the delinquent to be confined in the presence of the other patients, be the institution a public or private one. Such a conduct will display authority; and the person who has misbehaved, becomes awed by the spectators, and more readily submits. When the patient is a powerful and strong man, two or more keepers should assist in securing him; for when the maniac finds his strength or skill in the contest prevail, he is sure to make the most of such an advantage, and the consequence of his victory has sometimes proved fatal to the keeper.* When coercion is absolutely necessary, such an overpowering force ought to be employed as to preclude all possibility of successful resistance, by which means every idea of making any at all will most commonly be extinguished.

The keeper should convince the maniac, that all impropriety of conduct will be restrained by force. A prudent and vigorous coer cion will generally restrain the fury, and sometimes restore rationality very speedily. He must then be treated with lenity and kindness, and with the manners due to his station in life, which will ensure the respect of the pupil to his master, upon which every indulgence consistent with safety and propriety may be allowed. It is obvious, therefore, that a system of intimidation without cruelty, of restraint without indignity, of rigid order and discipline, combined with lenity and conciliation, is the only rational and successful method of combating the extravagances of lunatics.

At many asylums, for the reception of insane persons, but more

* See Observations on Madness by Mr. Haslam. 54

CLA33 11.

particularly those of a public nature, there is too much reason for apprehending that severe and harsh treatment is not unfrequently resorted to, and the strong principle of fear, sternly and indiscriminately applied, has been the only means adopted for correcting the wanderings of reason or the diseased ebullitions of passion. By an experiment made in an asylum near York, named the Retreat,* it has, however, been ascertained that much better effects have resulted from a system, the prevailing feature of which is kindness, and even certain degrees of indulgence; and that the proportion of old or hopeless cases which have been discharged from thence cured, very far exceeds that from St. Luke's or Bethlem.

At the Retreat, the convalescents of gvery class are frequently introduced into the society of the rational parts of the family. They are also permitted to sit up till the usual time for the family to retire to rest, and are allowed as much liberty as their state of mind will admit. Although the effect of fear is not excluded from this institution, when indispensably necessary, yet the love of esteem is considered as a still more powerful principle.

At Laverstock, in the immediate vicinity of Salisbury, there is an asylum for the reception of lunatics, under the direction of Mr. Finch, and which is conducted with great kindness and lenity, to those placed under his care. The house is pleasantly situated, commands an extensive prospect over a fine open country, and has a considerable portion of ground attached to it, where the patients are aired, and take exercise without being exposed to the view of any persons passing by. The paupers are kept distinct from the others, and the sexes separate, and throughout the whole institution the strictest attention is paid to cleanliness, and the keeping up a free ventilation. The patients are well fed, are treated with kindness and conciliation, and are allowed every indulgence and recreation consistent with their safety and welfare. As amusements within doors, billiards, cards, books, &c. are supplied them bowls, cricket, greyhounds, walking, riding on horseback and in a carriage, are the out-door amusements; but the two latter of course only to those whose fortunes will admit of such expense. Bodily restraint is never used except on the most urgent occasions, and then the mildest only is employed. The very high and favourable opinion I entertain of the humane, kind, and benevolent manner in which Mr. Finch conducts this Asylum, has been strongly corroborated by the testimony of Mr. Whitfield, on his examination before a Committee of the House of Commons, + who says, that no words can characterize it in too high terms.

Under slight attacks of mania, where the degree of irritation is trifling as well as during a state of convalenscence, it will not be necessary to confine the patient within doors in fine weather, taking care, however, at the same time, to put it out of his power te

^{*} See Description of the Retreat, near York, by Samuel Tuke.

⁺ See Report of the Evidence before them.

ORDER IV.

escape, or do any injury either to himself or others. His mind is to be soothed, and his attention diverted as much as possible, by getting him to engage in some exercise or amusement, that will employ both body and mind at the same time, and that will divert the latter from pursuing any train of thought. In melancholia, this plan will be doubly necessary, and we may likewise allow entertaining books, cheerful company, amusing scenes, music of the exhilarating kind, playing at billiards or even cards. If the patient is fond of gardening, the employment of some portion of his time in this way will prove both healthy and agreeable.

In the management of insane persons, the value of exercise and employment is to be highly estimated. Female patients may be employed in sewing, knitting, or domestic affairs, and many of the convalescents may assist the attendants. Of all the modes by which patients may be induced to restrain themselves, regular employment is perhaps the most efficacious, and those kinds of it ought doubtless to be preferred, both on a moral and physical account, which are accompanied by considerable bodily action; that are most agreeable to the patient, and which are most opposite to the allusions of his disease. At the Lunatic Hospital, at Charenton, in France, the experiment has been made to induce the patients to act plays for their amusement. To these exhibitions their friends were invited, and a beneficial effect was produced thereby.*

In violent states of mania, the patient should be confined alone in a dark and quiet room, so that he may not be affected by the stimuli of light and sound, such abstraction more readily disposing to sleep. To prevent him from committing any violence, his hands ought to be properly secured with manacles, and he may likewise be confined by one leg, or he may be strapped by the hands and legs in a large chair fastened to the floor. As an horizontal posture tends to increase the fulness of the vessels in the brain, this should be avoided in the day-time. The strait waistcoat is another mode of confinement well calculated to prevent maniacs from doing any injury either to themselves or others; but in the furious state, and particularly in warm weather, it is apt to irritate and increase that restlessness which patients of this description usually labour under. Where malevolence forms a prominent feature, and the person is very furious, close confinement in the manner just detailed, is doubly necessary; but chains are not to be used on any occasion.

In some asylums, but more particularly in the Ward at Guy's Hospital, appropriated to insane persons, where bodily restraint is deemed absolutely necessary, instead of the strait waistcoat, in hot weather, a strong leather belt is substituted, which is girded round the body, with a small strap round each arm, and this allows the patient the use of his hands without occasioning heat, as the strait waistcoat does. This mode of restraining violent patients appears therefore decidedly preferable to the other.

* See Paris par Monsr. Sangur.

CLASS II.

The straw on which such persons lie as are insensible to the calls of nature, ought to be changed very frequently, and the strictest attention paid to their bodily cleanliness and that of their apartments, by frequent washings, and proper ventilation throughout the day. The wet patients at Guy's are lodged on bedsteads lined with lead and sloping to one corner, which occasions the urine to run off without any offensive smell remaining, as is the case in other houses.

In slighter cases, where the patient is in a condition to be sensible of restraint, he may be punished for any improper behaviour by confining him to his room; by degrading him, and not allowing him to associate with the convalescents, and by withholding those indulgences he has been accustomed to enjoy: the infliction of corporeal chastisement ought never to be resorted to. All violence and harsh treatment on the part of the domestics should strictly be proscribed, being a law of fundamental importance and highly essential to the prudent and successful management of all institutions for insane persons. Moreover any confinement of the patient beyond what is absolutely necessary, will inevitably tend to create such an irritation of mind as might greatly interfere with the cure.

In most public asylums there is an insufficiency of the number of keepers in proportion to the number of persons entrusted to their care, which unavoidably leads to a proportionably greater degree of restraint than the patients would otherwise be under, and this unnecessary restraint must greatly tend to retard recovery. Another evil by which the recovery of patients is not unfrequently retarded, is, that many of such asylums receive a greater number of insane persons than can comfortably be accomodated, in consequence of which several are lodged in the same room, and not unfrequently two or more are put into the same bed.* Moreover, in some of the asylums, they do not pay proper attention in separating those patients who are violent and outrageous from those who are quiet and inoffensive; nor those who are insensible to the calls of nature, from those who are cleanly and orderly. The congruating insane persons together in this promiscuous way, is certainly an evil of pernicious tendency.

Insane persons should be made to rise early, to take such exercise as their condition will admit of, and have their food served up to them at stated times. Independently of such regularity contributing to health, it also renders them more manageable. In all cases of madness it will be proper to remove the patient from those objects with which he was formerly acquainted, as these might call up ideas and the various associations; and on this account, a change of situation, and removal from his friends, will be advisable; for it is a fact well known to those who superintend lunatics, that patients are seldom or never recovered at home. It not unfrequently

* See Report from the Committee of the House of Commons on Madhouses in England. happens, indeed, that maniacs, who have been brought immediately from their families, and who are said to be in a violent and ferocious state at home, become suddenly calm and tractable, when placed in a lunatic asylum. On the other hand it is equally a fact, that there are many patients, whose disorder speedily recurs after having been suffered to return to their families, although they have for a length of time conducted themselves, under confinement, in a very orderly manner. The restraint, cunning and dissimulation which many insane persons are capable of, are well known to those who are conversant with them; but the ignorant are apt to cry out against secluding them from society, because they probably happen to conduct themselves with propriety before strangers, and in short conversations, appear coherent and rational.

To attempt the complete seclusion of a maniac at his own house, in the bosom of his family, is by no means desirable; and indeed it is seldom practicable: for a patient confined at home, naturally feels a degree of resentment, when those whom he has been accustomed to command, refuse to obey his orders, or attempt to restrain him.

It is true indeed, that various objections have been raised against sending maniacs to a place of confinement, both among the highest and lowest classes of society. A principal one is, the fear of severe and cruel treatment, and the hazard of rendering the disorder permanent; but these apprehensions appear groundless; for there must be some grievous defect in the mode of amending the disordered mind, if correct sentiments and rational and orderly behaviour are not inculcated by the habit of self-denial and strong efforts of the will. Let the appeal be fairly made by visiting a maniac at his own house, or at a large establishment, appropriated for the reception of such persons.

It has been asserted, that some maniacs have been cured by being compelled to constant, and even hard labour; and as a forced attention to the conduct of any bodily exercise is a certain mean of diverting the mind from pursuing any train of thought, it is probable that such exercise may be useful in many cases of mania

Monsieur Pinel, in his Treatise on Insanity, tells us, that at the principal hospitals in Spain, the maniacs capable of working, are distributed every morning into separate parties. An overlooker is appointed for each class, who apportions to them all, individually, their respective employments, directs their exertions, and watches over their conduct. The whole day is thus occupied in salutary and refreshing exercises, which are interrupted only by short intervals of rest and relaxation. The fatigues of the day prepare the labourers for sleep and repose during the night. Hence it happens, that those whose condition does not place them above the necessity of submission to toil and labour, are almost always cured; whilst the grandee, who would think himself degraded by exercises of this description, is generally incurable. The skilful physician will always endeavour to investigate the maniacal idea or hallucination, as it may not only acquaint him with the probable designs of the patient, from whence may be deduced the necessity of confinement, but also may sometimes lead to the most effectual plan of cure. A late writer* on mania, who has long kept an establishment for the reception of lunatics of both sexes, has recorded a number of striking examples, where, by humouring the subject of the mental disease, the most happy effects ensued, and the patient were perfectly restored to reason and health. To assist the young practitioner in apply a judicious moral treatment under similar circumstances, I transcribe one of the cases, which is as follows:

Case 2d, Mr. ----, aged 40, of a spare and melancholic temperament, remarkable for general and almost universal acquired knowledge, and always possessing singular equanimity, had injured his health by too close an attention to extensive mercantile concerns. At length he was observed to be very attentive to every feeling, of which he made minute descriptions to his family: this increasing, he became a prey to empiricism, read several ridiculous popular pamphlets, and was soon worked up to a belief that his body was the common receptacle of disease : pills, potions, powders, unctions, lotions, and mercurial girdles, were employed and dismissed in succession. The metallic tractors for a time amused him, till it was proved to the patient and to his friends who witnessed the experiments, that these expensive baubles possessed no more properties than a rusty nail. All the fears of the patient became at length concentred into one, from the contemplation of, and conversation on which, no arguments could divert him: he believed all his sufferings arose from repelled itch; a formal consultation of medical men was therefore determined on, who having previously agreed on the propriety of humouring the subject of the mental disease, were unanimously of opinion the conjecture of the patient was just. A medical plan was laid down; some rubefacient applications to different parts of the body occasioned crops of eruptions from time to time, which were washed with some simple preparation. This farce continued a few weeks, and the patient at length was perfectly restored to health and reason.

A number of cases tending to show the great utility of investigating the maniacal idea or hallucination, are likewise reported by Dr. Darwin in the 4th volume of his Zoonomia, page 66.

With regard to the diet of maniacs, it is only necessary to observe that it should be light, nourishing, and easy of digestion, the quantity being in proportion to the age and vigour of the patient, and the degree of bodily exercise which he may be in the habit of using. Although temperance is strictly to be enjoined, still wine may be allowed in moderation during a state of convalescence, and

* See Practical Observations on Insanity, by J. M. Cox, M. D.

MADNESS.

particularly in melancholia. The criterion of the proper quantity should be that which does not affect the temper of the patient, nor exasperate his aversions. Maniacs who are paralytic, require to be kept warm, and to be allowed a more nutritious diet, and cheering beverage, than insane patients of any other description. In the winter months they suffer extremely.

Lunatics sometimes refuse all food for many days, so as to endanger their lives. In private receptacles it is usual, Mr. Haslam says, to have recourse to the operation of what is called spouting, whereby the front teeth are commonly broken and destroyed. To prevent this, he recommends an instrument,* by which, food may be conveyed into the stomach with great facility, and without any injurious consequences to the teeth.

Bleeding has been much employed in mania. In paroxysms of madness, which are preceded by a heightened complexion, wildness and prominence of the eyes, and exuberant loquacity, or where there is obvious plethora, or evident determination and congestion about the head, a free use of the lancet, no doubt, is often attended with a happy effect; but bleeding, practised as it frequently is, without rule or bounds, among maniacs, often exasperates the complaint, and reduces the patient to a state of extreme debility, occasioning periodical and curable mania to degenerate into idiotism. Where absolutely necessary drawing blood from the jugular veins will be preferable to taking it from the arm, or we may draw it from the head, by applying six or eight cupping-glasses to the scalp, after having it shaved. From eight to sixteen ounces may be drawn off in this way, and the operation be repeated as circumstances may require.

Against mere insanity, unaccompanied by bodily derangement, medicine appears to be almost powerless; but where an insane person happens to be diseased in body as well as mind, medicine is not only of as great importance to him as to any other person, but much greater, as diseases of the body are commonly found to aggravate those of the mind.

For the purpose of obviating the fulness and tension of the vessels of the brain, purging is generally adopted, and medicines of the drastic kind, such as hellebore, are often made use of; but more advantage will be derived from a frequent exhibition of the potassæ tartras and other saline cooling purgatives, which are the principal medicines to be depended upon in mania.

Indeed, gentle purgatives[†] are of the utmost importance in the treatment of insanity, and as constipation is a common occurrence

* See his Observations on Madness.

† R. Infus. Sennæ Zjss.—Zij. Potassæ Tartrat. Zij. Tinct. Jalapæ Zjss. Syrup. Rhamni Zj. M. ft. Haustus Catharticus.

CLASS 17.

with maniacs, those who have their superintendance should regularly inquire into the state of their bowels. In obstinate cases the submuriate of mercury joined with a few grains of the extract. colocynth. c. may be used. In periodical mania, the paroxysms are usually preceded by obstinate costiveness; and a dose or two of some purgative medicine, at an early period, will frequently put a stop to the progress of the attack; which fact ought to have due weight. Moreover, it has frequently happened, that a speedy convalescence has ensued in mania after the coming on of a diarrhœa, and in a few instances it has proved a cure.

At the commencement of the paroxysms of furious madness, where there is high excitement, both purging and venesection will undoubtedly be proper; but in melancholia, where there is extreme depression of both strength and spirits, neither of these remedies should be employed. In such cases, cinchona and other tonics will be most advisable. All debilitating means ought to be avoided, as tending to aggravate the symptoms of the disease, and to increase the probability of supervening idiotism.

Emetics have been recommended by some physicians* in mania, but by the generality of them they have been disapproved of, as being likely to increase the determination to the head, and occasion apoplectic or paralytic attacks. We are told by Mr. Haslam, that from many years' observation and administration of many thousand emetics to insane persons at Bethlem Hospital, he has not been enabled to place any confidence in this class of medicines, as a cure for insanity, admitting at the same time, that the lunatic, whose stomach was in a disordered state, has been equally benefited with a person in his senses, by the operation of a vomit. In my opinion, emetics ought not to be administered, except with the view of removing symptoms that may be concomitant with mania. Small and frequent doses of antimonium tartarisatum, so as to excite a slight degree of nausea, and thereby determine to the surface of the body, may however be serviceable in those cases where there is a high degree of excitement.

Cold bathing, by diminishing irritation, is a remedy by which maniacs have been relieved, and sometimes entirely cured, especially when applied in a certain manner. This consists in throwing the person into cold water by surprise, by detaining him in it for some length of time, and pouring water frequently on his head, while the whole of the body, except the head, is immersed; and thus managing the process, so as that, with the assistance of some fear, a refrigerant effect may be produced. That the external application of cold may be of service, we may have full experience, from the benefits which have been received, in some maniacal cases, from the application of ice and snow to the naked head.

Mr. Haslam mentions, that he has known in many instances, paralytic affections to have ensued in a few hours after cold bathing, especially where the patient has been in a furious state, and of a

See Observations on Insanity by J. Cox, M. D.
 Essay on the Cure of Insanity by G. N. Hill.

MADNESS.

ORDER IV.

plethoric habit. In other cases, he has known vertigo, or a considerable degree of fever, to ensue after a cold immersion.

In all cases of furious madness connected with plethora, there can exist no doubt that a cold bath will prove prejudicial.

Warm bathing has been recommended by some physicians, and others again have disapproved of it. By the majority it seems to be thought hurtful to maniacs. It probably may be most useful to those of a rigid melancholic temperament. The late Dr. Willis was of opinion,* that warm bathing might be useful to lunatics, but that cold bathing could seldom be required.

At the Retreat or asylum at York for the reception of insane persons, warm bathing has been used for several years, and is still considered of greater importance and efficacy, in most cases of melancholia, than all the other medical means which have been employed.[†]

A novel method of treating insanity is practised by Messrs. Lucett and Delahoyde, at their reception for lunatics at Sion Vale. The process employed by these gentlemen is, however, kept concealed from the public; but it appears from the statement of a Mr. Tardy, that he was engaged in the management and employment of this process with Mr. Lucett prior to the latter's connexion with Mr. Delahoyde, and that during this they treated some cases of mental derangement with variable effects, but striking enough to countenance and encourage further inquiry. The treatment employed by them in one case, he says, were warm immersion and warm affusion on the head, conducted in such a manner by a considerable column of water, as to produce a slight concussion upon the shaven vertex. The bath was at first 90°, and subsequently increased to 108°. The patient was kept in the bath about four minutes on the first trial, and afterwards from 30 to 40 minutes. The effects produced were a decrease of the velocity, but an increase of fulness of the pulse; a quieting of disturbed and erratic mental action, followed by calm sleep of several hour's continuance.

Opium, when administered to madmen during a violent paroxysm, has hardly ever been found to procure sleep; but on the contrary, has rendered those who have taken it much more furious; and where it has for a short time procured rest, the patient has, after its operation, awoke in a state of increased violence. Opium, to prove serviceable in maniacal cases, ought to be administered in very large doses, such as about two hundred drops of its tincture. It seems, however, at best to be but a doubtful remedy.

An extensive friction, with a liniment consisting of six or ten grains of opium well triturated with a small quantity of prepared lard, has been recommended for the purpose of inducing sleep in maniacs, where its internal administration might be prejudicial.

^{*} Report of the Select Committee appointed to inquire into the state of Lunatics.

⁺ Description of the Retreat by Samuel Tuke.

CLASS II.

Where frictions fail, we might possibly employ opium in the form of fumigation with some advantage.

Where the patient appears much reduced from the want of sleep, but still we dare not give opium from having found it prejudicial, we may make trial of the extractum papav. albi.

With regard to the medical properties of the hop, or lupulus communis, the experiments made on it, show that it is evidently narcotic, inducing sleep like opium; but it seems rather to dispose to laxity of the bowels, than costiveness. In this disease, as well as in some painful cases, where an opiate is greatly wanted, but where it cannot be exhibited in any of the usual forms, without producing untoward symptoms, a strong infusion of the hop used both internally and externally, has frequently, it is said, been found to soothe pain; and finally, to procure a calm, tranquil sleep. The best preparation, however, of the hop, appears to be the tincture, made by digesting four drachms of the lupulus communis in ten onnces of rectified spirit. The dose may be from forty drops to one hundred.

The sedative effects of the digitalis point it out, we have reason to presume, as an useful and powerful remedy after frequent purging and phlebotomy in cases where great excitement and increased tone prevail in the nervous and arterial systems. It has therefore been used in mania, and not unfrequently with success.* When the derangement is accompanied, and in some degree regulated, by an accelerated circulation, a use of foxglove will be highly proper. A few drops of the tincture, or half a grain of the powder, are to be given at first, and the dose to be gradually increased till the desired effect is produced. To make this permanent, it will however be necessary to keep the constitution for some length of time under the influence of the medicine.

A case of mania, preceded by strong epileptic fits of frequent recurrence, and induced by a long and intemperate use of spirituous liquors, some time ago came under my care, wherein, by adopting this plan, the mental affection, as well as the spasmodic, entirely ceased. On discontinuing a use of the digitalis, the patient commenced a course of the oxyd of zinc joined with stomachics, whick completed the cure.

Camphor is a medicine which has been much recommended by some physicians in mania, while by others it is said to be useless.

I understand that Dr. Willis gave the camphorated mixture at the same time with the extracts of conium, hyoscyamus, and other narcotics. Might not a combination of it with digitalis prove advantageous?

Blisters and other drains, such as issues, or a seton, have likewise been employed in this disease; and, when recent, may probably

^{*} See Observations on the Digitalis Purpurea, by Dr. Currie, vol. iv. article second, of Memoirs of the Medical Society of London.

have a good effect. In cases of long standing they have been found ineffectual.

Dr. Munro, in his Observations on Mania, mentions that a blister, when applied to the head itself, seldom proves useful: and the same circumstance has been noticed by other physicians. When we have recourse to blisters, it will be most advisable therefore to apply them to the neck, or back. To keep up a sufficient discharge from them, I have found the ceratum sabinæ far preferable to the unguentum lyttæ.

In the cure of insanity, quietness, and the abstraction of all stimuli, are in general to be enjoined; yet there appear to be exceptions, Dr. Cox* very judiciously observes, both with regard to light and other stimuli; for in some cases total darkness aggravates all the symptoms, excites fear, dread, and apprehensions; though in others it may be had recourse to with an intention of producing these effects. It appears a curious circumstance, that the conversion of religious melancholy into furious madness is an occurrence that sometimes happens, and when it does, is generally followed by recovery, which has suggested the propriety in some cases that have resisted more common means, of producing a degree of excitement by means of stimuli; in fact, keeping the patient for some successive days in a state of intoxication. This plan, we are told, has often occasioned an alleviation of symptoms, and sometimes restored the sufferers to reason.

In cases of mental derangement, originating from the passions of grief, sorrow, or religious fear, and in which the system has sunk into apathy and dullness, the stimulus of galvanism, or of gentle electricity, affords some prospect of relief, more especially if the patient be not very far advanced in life. When we have recourse to the first of these remedies, it will be best to employ a pile consisting only of a few plates at first, that the brain may not be subjected to too violent an action. The same must be carefully guarded against when we resort to electricity.

Dr. Cox speaks highly of swinging as a remedy in mania, and he recites many cases where the happiest effects were derived from making use of it. We are told by him, that it may be employed in the common oscillatory way, or in a circular manner of whirl; the patient at the same time sitting erect, or lying horizontally. On persons in health, he observed these swings to produce only the common effects; but in proportion to the motion communicated, and sooner by the circular than by the oscillatory, and in the horizontal than in the perpendicular position. In some maniacal cases, independent of these more obvious effects, he noticed that swinging often repeated, had the singular property of rendering the system sensible to the action of agents, whose powers it before resisted. One of its most valuable properties was, its proving a mechanical anodyne. This effect I have myself observed.

After a very few circumvolutions, Dr. Cox has witnessed its sooth-

* See his Observations on Insanity.

ing, lulling effects: the mind has become tranquil, and the body quiescent; a degree of vertigo has often followed, and this has been succeeded by the most refreshing slumbers : an object the most desirable in every case of madness, and procured with the utmost difficulty in general. Maniacs, he has noticed, are not usually sensible to the action of the common oscillatory swing, although it affords an excellent mode of secure confinement, and of harmless punish-By the protracted action of the circular swing, or whirl, he ment. has sometimes seen the patient almost deprived of his locomotive powers; and although it required the combined strength and address of several experienced attendants to place him in it, still he has been taken out of it by a single person : the most profound sleep has followed, and this has been succeeded by convalescence, and a perfect recovery, without the assistance of any other means. One of the most constant effects of swinging is a greater or less degree of vertigo, attended by pallor, nausea, and vomiting, and frequently by an evacuation of the contents of the bladder.

Where insanity attacks patients of a delicate habit with previous consumptive or pulmonic symptoms, swinging has in many instances proved highly beneficial.

It has been mentioned in the preceding pages, that insane people when closely confined, are very subject in winter to a mortification of the toes, feet, and nates, and that the helpless and bed-ridden patients are very liable to be attacked with mortification of the buttocks. In all cases of this nature, we are told by Mr. Crowther,* who is surgeon to Bethlem Hospital, that the treatment usually adopted (consisting of hot fomentations, lint dipped in stimulating lineaments applied warm, and over the whole a poultice of the grounds of stale beer and oatmeal) invariably failed; whereas by substituting an embrocation of rectified spirit, lowered with water, according to the degree of sensibility of the parts, and afterwards covering them with soft lint spread with the ointment here† prescribed, not a single death arising from a mortified state of the nates afterwards happened.

When madness has taken place in consequence of great debility and weakness, as sometimes happens at the close of typhus mitior, all evacuations whatever ought to be avoided, a nutritive and restorative diet should be allowed, and a regular course of the cinchona bark and other bitters, together with chalybeates, be entered upon; the patient taking at the same time, such daily exercise in the open air, either in a carriage or on horseback, as his strength will admit.

Where insanity occurs during the puerperal state, the child should be brought frequently to the mother, and applied to her breast, if

- · See his Practical Remarks on Insanity.
 - † R. Unguent. Basil. Nigr. Empl. Lythargyr. cum Resin. ää Zij. Bals. Terebinth. Zi. M.

she will suffer it, and this, whether she at first attends to it or not; as by a few trials it frequently excites the maternal affection, and removes the disease.

The mind is apt to be much affected, both after abortion and delivery, and in some instances the woman becomes either melancholic or mad, the latter being more frequent. This mania is in general sudden in its attack, and is often preceded by great palpitation and some other nervous affections. The disease, although frequently tedious in such cases, is oftener got the better of than any other species of mania.

Upon a general principle, a blister ought to be applied in the neighbourhood of the head, and a free discharge be kept up from it. The bowels are to be carefully attended to, and no indurated fæces be allowed to remain in them. Through the day, the camphorated mixture may be given, and at night we may exhibit a full dose of the extractum hyoscyami. The patient is at the same time to be kept in every respect as quiet as possible.

Insanity has sometimes been pretended for the purpose of evading justice after the perpetration of murder. The principal means for the detection of such pretenders to madness are, a consideration of their probable motives for counterfeiting this state; a strict examination of their conduct when they suppose themselves to be alone, and not overlooked, contrasted with their behaviour when they are conscious of being observed; the existence of that peculiar fotor in the exhalations, which so generally accompanies the true maniacal state; and the manner in which the subject is affected by the administration of drastic drugs.

INCUBUS, OR NIGHT-MARE.

THIS is evidently a nervous affection, and comes on during sleep, with a sense of considerable weight and oppression at the chest, the person making many efforts to speak and move without effect, until, after many deep groans and much moaning, he at length awakes greatly frightened, and feels a considerable palpitation at the heart, with tremors, anxiety, and lassitude.

The causes which give rise to this complaint, are chiefly anxiety, grief, despondency, and intense thought; but it is sometimes occasioned by making use of food of a hard indigestible nature for supper. In most cases it may, however, be considered as arising from the impression of dreams, or a distemperature of thought, and therefore is not attended with any danger. A spasmodic constriction of the diaphragm and muscles of the chest is by many assigned as the proximate cause of incubus.

Those who lead an inactive sedentary life, and are of a lax fibre, are most predisposed to its attacks.

When indigestion, or any weakness of the stomach, prevails, a course of tonics, as advised under the head of Dyspepsia, will be highly proper, to which may be added a daily use of some cordial volatile medicine. If there is no contra-indication to cold bathing, this may prove a good auxiliary.

Such as are subject to this affection, should be careful, by way of prevention, not to indulge in gloomy reflections; but, on the contrary, to keep their mind as cheerful and tranquil as possible; they should likewise avoid a sedentary life, and all such food as is apt to prove hard of digestion, but more particularly for supper.

CLASS III.

CACHEXIÆ, OR CACHECTIC DISEASES.

DEPRAVED state of the whole, or greater part of the body, without any primary febrile or nervous affection constitutes this class.

ORDER I.

MARCORES.

EMACIATION of the whole body is the character of this order.

ATROPHIA, OR ATROPHY.

This disease is marked by a gradual wasting of the body, unaccompanied either by a difficulty of breathing, cough, or any evident fever at first, but usually attended with a loss of appetite and impaired digestion, depression of spirits, and general langour.

The causes which comonly give rise to it are, a poor diet, unwholesome air, excess in venery, scrofulous disposition, fluor albus, severe evacuations, continuing to give suck too long, a free use of spirituous liquors, mental uneasiness, and worms; but it frequently comes on without any evident cause.

Young persons of both sexes, who are of a delicate make, and at the same time grow very fast, are apt to be attacked with this complaint, before they arrive at the age of puberty. It is particularly prevalent in large and populous cities where children are deprived of ready access to exercise in pure air, or where they are confined in crowded school-rooms. Children also who are employed in manufactories where their occupation and confinement are such as to weaken and enervate them, are very liable to be attacked with it.

Sluggishness, lassitude on the slightest exertion, depravity and loss of appetite, wasting of the muscular flesh, paleness of the countenance, with bloating, swelling and prominence of the belly, œdema of the lower extremities, an irregular and generally costive state of the bowels, a change in the colour and odour of the fæces, and fetid breath, mark the beginning of the disease. When these symptoms have continued for a little time, they are followed by alternate paleness and flushing of the countenance, heat and dryness of the skin, a feeble and quick pulse, thirst, fretfulness, great debility and disturbed sleep.

Atrophy, arise from whatever cause it may, is usually very difficult to cure, and not unfrequently terminates in dropsy.

In attempting, however, to effect this, we should endeavour to find out the cause from which it has originated, and to remove it, if possible. If occasioned by worms, these must be destroyed by the vermifuge medicines advised under that particular head; if by sensual excesses, or the continuing to give suck too long, these must wholly be discontinued; if from severe evacuations, these must be suppressed; if from an impoverished diet and unwholesome air, these must be quickly changed; if from a scrofulous disposition, deobstruents, purges, and tonics must be had recourse to in due turn, (see Scrofula,) and if from a venereal taint, which is sometimes the case, we must then resort to a use of mercury, with the decoctum sarsæ and other auxiliaries as recommended under the head of Syphilis, together with a milk diet.

In all cases of atrophy the patient should make use of food that is nutritive and easy of digestion, and it should be taken frequently, but in small quantity at a time. He should likewise breathe a pure, dry, and wholesome air; taking such moderate exercise every day on horseback, as his strength will admit.

To assist the digestive powers, it will be proper to put him under a course of stomachic bitters, cinchona, and chalybeates. Due evacuations by stool ought to be strictly attended to. Mild laxatives repeated at certain intervals will therefore be necessary. They will preserve the bowels in proper action, carry off faces which had began to be offensive and hurtful, and prevent accumulation. Gentle vomitings, with the cupri sulphas as mentioned under the head of Phthisis Pu⁴monalis, might possibly, by their stimulus, prove of infinite service. The myrrh mixture, recommended in the cure of the same disease, would be likely to produce a good effect.

In this complaint, cold bathing will be proper, but the patient should beigin with a tepid bath, reducing it gradually to a cool, and at length to a cold temperature.

When there is a disposition to ædematous swellings of the legs and feet, we should combine diuretics with whatever tonics we administer, as advised in Anasarca. In children of a scrofulous habit, atrophy is often accompanied with an enlargement of the mesenteric glands; and then indigestion, costiveness, or purging, irregular appetite, flushed cheeks, or a total loss of colour, impaired strength and spirits, remitting fever, and a hard and tumid belly, with emaciated limbs, prevail.

In a general way, the principal indications in such cases are, to remove the obstructions in the lymphatic system, and effect a resolution of the indurated glands of the mesentery; to carry off the viscid matter; and lastly to strengthen the system and establish a good digestion, as well by means of proper diet as by medicines.

Among the first, and as general deobstruents, are mercurial and antimonial remedies, neutral salts, soap, steel, and hemlock, to which perhaps may be added with propriety, frictions to the abdomen, and the employment of a tepid salt water bath. The hydrargyri submurias is the best mercurial we can employ, and may be joined with some purgative medicine, such as rhubarb : this combination may be continued in small doses daily, or every other day, till there shall be some favourable change in the feel and size of the belly. When we do not like to have recourse to mercury, we may administer rhubarb, joined with potassæ tartras as a purge. Occasional gentle emetics may be good auxiliaries.

The emaciated state to which the patient is generally reduced, even although we should be fortunate enough to remove the obstruction, will require the aid of tonic remedies. To strengthen the stomach and alimentary canal, and promote a good digestion, the only means by which a nutritious chyle can be obtained, and the body kept in a healthy state, we should have recourse to bitter infusions* joined with aromatics, cinchona and steel.[†] To these may be joined daily frictions of the belly, limbs and spine. Where the obstructions are removed, the cold bath will be a proper remedy.

Where atrophy arises as a consequence of suckling, the curative indications are to restore the wasted strength, to relieve the affection of the lungs, and to quiet or remove the fever. The first

 R. Infus. Gentian. Ziijss. Tinct. Cardam. Zss. Potassæ Carbonat. Zss. M. Capiat Cochl. j. Infantis bis terve in die.

Vel

Vel

 B. Infus. Cinchonæ Zijss. Tinct. Columb. Zij.
 Potassæ Carbonat. Dj. M.
 Cochl. j. bis in die sumendum.

- R. Rad. Columb. Contus. 3iij. Aq. Bullientis Živ. Post horas tres Cola.
- et adde Tinct. Cinnam. C. 3ss. Sodæ Subcarbonat. 3ss. M.
- + R. Ferri Carbonatis gr. ij. ad. v. Pulv. Columb. gr. viij. M. ft. Pulvis mane et vespere capiendus.
 - R. Pulv. Cinchon. gr. x. ad. 3ss. Ferri Sulphat. gr. j. ad. iij. ft. Pulv. pro dos. bis in die repetendus.

point then is, for the woman to avoid the exciting cause, and therefore the child must be weaned immediately : she must live on milk, broths, jellies, sago, blanc-mange, salep, Indian arrow-root, and tapiocha, with eggs, and a moderate quantity of animal food for dinner. Wine in moderation will likewise be proper. To add to the effects of a restorative diet, a course of the cinchona or other bitters, with the sulphuric acid, myrrh, and chalybeates, as advised for dyspepsia, may be entered upon.

If the affection of the lungs appears to be of an inflammatory nature, and marked by hardness of the pulse, oppressed breathing, or a fixed pain in some part of the thorax, bleeding to the amount of three or four ounces may be necessary, which ought to be drawn from as near the painful part as possible by means of leeches; but if none of these symptoms are present, we should be content with applying a succession of blisters about the thorax. Where there is any inflammatory action, the diet must be confined to vegetables and milk, omitting the cinchona and other medicines, and substituting laxatives, and the saline mixture with nitre, combined with small nauseating doses of tartarized antimony.

The fever is to be removed by shortening the paroxysms when they come on, and during the intervals by preventing their recurrences by the means pointed out under the heads of Intermittent and Remittent Fevers.

The Atrophia Ablactatorum belongs to the order Marcores, but is inserted among the infantile diseases.

PHTHISIS, OR PULMONARY CONSUMPTION.

PULMONARY consumption is accompanied with general emaciation, debility, pain in the side or chest, some degree of dyspncea after walking or speaking, and a cough, which usually proves most troublesome towards morning. In an advanced stage, purulent expectoration ensues with hectic fever and diarrhœa.

Pulmonary consumption does not often occur until after the age of puberty, but in some cases it is evidently formed before that period by tubercles arising. Women are more subject to it than men, as well from their going more slightly clad, as from the greater delicacy of their organization.

The causes which predispose to this disease are very numerous; the following are, however, the most general: hereditary disposition; particular formation of the body, obvious by a long neck, prominent shoulders, and narrow chest; scrofulous diathesis, indicated by a fine clear skin, fair hair, delicate rosy complexion, large veins, thick upper lip, a weak voice, and great sensibility : certain diseases, such as catarrh, pneumonic inflammation, hæmoptoe, syphilis, scrofula, small-pox, and measles; particular employments

CACHEXIÆ, OR CACHECTIC DISEASES.

GLASS TH.

exposing artificers to dust, such as needle pointers,* stone-cutters, millers, &c. or to the fumes of metals or minerals under a confined and unwholesome air;† violent passions, exertions, or affections of the mind, as grief, disappointment, anxiety, or close application to study, without using proper exercise; playing much on wind instruments; frequent and excessive debaucheries, late watching, and drinking freely of strong liquors; great evacuations, as diarrhea, diabetes, excessive venery, fluor albus, immoderate discharge of the menstrual flux, and the continuing to suckle too long under a debilitated state; and lastly, the application of cold, either by too quick a change of apparel, keeping on wet clothes, lying in damp beds, or exposing the body too suddenly to cool air, when heated by exercise; in short, by any thing that gives a considerable check to the perspiration.

In enumerating the causes of phthisis a late writer mentions‡ that moist air is a very frequent one; he supposes it to operate by occasioning general relaxation and debility, and observes that the frequency of the disease in Holland has been attributed to this cause. It has not however been satisfactorily proved that phthisis is really frequent among the Dutch. The reverse indeed has been stated; for Dr. Beddoes, in his Essay on pulmonary Consumption, quotes Dr. Cogan, a physician who practised many years in Holland, as remarking on the infrequency of coughs and colds in that country, in comparison with England; and consumption has been said to be much more rare in the fenny parts of Lincolnshire than in the high lands in the same county.

The more immediate or occasional causes of phthisis are hæmoptisis, pneumonic inflammation proceeding on to suppuration, catarrh, measles, asthma, and tubercles, (which in nineteen cases out of twenty depend on a scrofulous habit,) the last of which is by far the most general. The connection between scrofula and pulmonic consumption is obvious, and generally acknowledged; the latter being often no more than constitutional symptoms ingrafted upon

* In the fifth volume of Memoirs of the Medical Society, we are informed by Dr. Johnson, that persons employed in the pointing of needles, by dry-grinding them, are quickly affected by pulmonary complaints, such as cough, and purulent or bloody expectoration; and that they scarcely ever attain the age of forty years. We are also told by Dr. Willan in his Reports, that hair-dressers, bakers, masons, bricklayers, labourers, laboratory men, coal-heavers, and chimney-sweepers, are very liable to obstinate pulmonit diseases, as are likewise in an equal degree, the dressers of flax, and feathers, and workmen in the warehouses of leather sellers. Many persons thus engaged, struggle with a hard tormenting cough, until it terminates in consumption, whereas by a timely removal into purer air, and having recourse to a suitable regimen, they might soon have been restored to health.

+ Mr. Polwhele, in his history of Cornwall, mentions, that the miners there are very subject to consumption, and that more than one half of their population fall a sacrifice to it, owing as he supposes, to their working in what are termed damps, in which the air is mephitic, or unfit for respiration.

1 See Dr. Wilson's Treatise on Febrile Diseases, vol. iv.

442

ORDER I.

the scrofulous diathesis. At the time when scrofula disappears from the surface of the body, it frequently falls upon the lungs.

Various causes have indeed been assigned for the increasing prevalence at the present time of this distressing disease in the United Kingdom; and among others, the disuse of wood fires, and the general adoption of mineral coal for fuel, has of itself been thought sufficient by some persons to account for it. But the great and sudden changes of temperature or variableness to which our climate is subject, ought properly to be considered as the real cause of the frequency and prevalence of this disease; and there is great reason to suspect that the warmth and closeness of our apartments, together with the present scanty, light, and flimsy attire of our modish females, very much increase the liability to this complaint. In an economical point of view, as saving an expenditure of fuel, the ingenious contrivances of Count Rumford and others, undoubtedly are very efficacious for the purpose; but in the winter, when we leave such apartments to go into the open air, the sudden change of temperature, which we experience, often amounts to 25 or 30 degrees; the entrances to the lungs and glottis consequently fall into torpor, from the stream of cold air which is constantly passing between them for the purpose of respiration; and when we re-enter our apartments, the blood rushes with violence into these vessels, previously rendered torpid by the cold, and, like the pain our hands experience on coming near a fire, after being exposed to cold, we feel a sensation of heat about the glands of the throat: this local inflammation spreads, and we experience all the usual symptoms attendant on a recent catarrh.

In noticing the causes of the vast prevalence of phthisis pulmonalis, I think I may put down the increase of scrofula among us, and we therefore meet with more cases of tubercular consumption than of any other kind. The predisposition to scrofula is inherited by children from their parents, and at some period or other of their life the disease shows itself either in inflammation of some gland that suppurates and breaks externally; or in tubercles in the lungs that proceed to suppuration and ulceration, and terminate in consumption.

That consumptive mortality has very considerably increased in Great Britain within the last century, cannot be denied; and, according to the calculations of a modern writer,* the annual victims to consumption in this island are not less than fifty-five thousand persons out of a population of eleven millions.

By attending to the thick purulent expectoration connected with hectic fever, the disease may readily be distinguished from all others.

All over the Levant, not only the natives but also the physicians entertain an opinion that phthisis is a disease of a contagious na-

^{*} See Remarks on the progressive Increase of Consumption, &c. by W. Woolcombe; M. D.

CACHEXIE, OR CACHECTIC DISEASES.

CLASS III,

ture; and in the Venetian states there is a law, I understand, which directs the clothes and even furniture of those who have died of consumptions to be burnt. Under the same idea, it is customary among the Sicilians to desert the consumptive patient, and when he dies, they burn his bed and bed-clothes, and well ventilate and fumigate the apartments in which he lay. It does not seem probable, however, that phthisis pulmonalis is infectious, at least it is not regarded so among us at present, although Morgagni, Van Swieten, and of a still later date, Morton,* were of that opinion: but it often occurs in a family from an exposure to the same occasional causes, or from a similarity of constitution, and hereditary predisposition. The only way in which I conceive the disease can be conveyed from one person to another, if at all possible, is by sleeping constantly in the same bed with one who labours under it, in its ulcerative stage, accompanied with fetid expectoration and cadaveroussmelling night-sweats, and so inhaling his breath. Two or three seemingly well-marked cases of this nature have fallen under my own observation. Respecting the question of contagion in this disease, the late Dr. Heberden observest that he has not seen proof enough to say, that the breath of a consumptive person is infectious; and yet he has seen too much appearance of it to be sure that it is not; for he has observed several die of consumptions, in whom infection seemed to be the most probable origin of their illness, from their having been the constant companions, or bedfellows, of consumptive persons. Viewing the subject in this light, it would therefore be advisable to avoid being too closely inmated with patients in the last stage of pulmonary consumption.

The proximate cause of phthisis is supposed to be an ulcer in the lungs.

Climate, occupation, and temperament will diversify the form of phthisis; but for practical purposes, it may be sufficient to distinguish carefully between pulmonary consumption which occurs in persons of the strumous temperament, and that which attacks constitutions of a different description from accidental causes, such as an exposure to cold, or as the consequence of other diseases. The most common, and most destructive form of the disease, is, the strumous or tubercular phthisis.

The incipient symptoms of phthisis will vary with the cause of the disease; but when it arises in persons of a strumous temperament or from tubercles, it is mostly thus marked: It begins with a short dry cough, that at length becomes habitual, but from which nothing is spit up for some time, except a frothy mucus that seems to proceed from the fauces. The breathing is at the same time somewhat impeded, and upon the least bodily motion is much hurried; a sense of straitness, with oppression at the chest, is experienced; the body becomes gradually leaner, and great

* See Phthisolog. Lib. ii. Cap. 1.

+ See his Commentaries on the History and Cure of Diseases.

444

langour with indolence, dejection of spirits, and loss of apetite prevail.

In this state the patient frequently continues a considerable length of time, during which he is however more readily affected than usual by slight colds; and upon one or other of these occasions the cough becomes more troublesome and severe, particularly by night, and is at length attended with an expectoration, which towards morning is more free and copious. By degrees the matter which is expectorated, becomes more viscid and opaque, and now assumes a greenish colour and purulent appearance, being on many occasions streaked with blood. In some cases a more severe degree of hæmoptysis attends, and the patient spits up a considerable quantity of florid frothy blood.

The breathing at length becomes more difficult, and the emaciation and weakness go on increasing. With these, the person begins to be sensible of a pain in some part of the thorax, which, however, is usually felt at first under the sternum, particularly on coughing.

At a more advanced period of the disease a pain is sometimes perceived on one side, and at times prevails in so high a degree, as to prevent the person from lying easily on that side; but it more frequently happens, that it is felt only upon making a full inspiration, or coughing. Even where no pain is felt, it often happens, that those who labour under phthisis cannot lie easily on one or other of their sides, without a fit of coughing being excited, or the difficulty of breathing being much increased.

At the first commencement of the disease the pulse is often natural, or perhaps is soft, small, and a little quicker than usual; but when the symptoms which have been enumerated have subsisted for any length of time, it then becomes full, hard, and frequent. At the same time the face flushes, particularly after eating; the palms of the hands and soles of the feet are affected with burning heat; the respiration is difficult and laborious, evening exacerbations become obvious, and by degrees the fever assumes the hectic form.

This species of fever is evidently of the remittent kind, and has in many cases exacerbations twice every day. The first occurs usually about noon, and a slight remission ensues about five in the afternoon. This last is, however, soon succeeded by another exacerbation, which increases gradually until after midnight; but about two o'clock in the morning a remission takes place, becoming more apparent as the morning advances, and in the advanced stage of the disease terminating in a profuse sweat, which however is usually partial. During the exacerbations the patient is very sensible to any coolness of the air, and often complains of a sense of cold, when his skin is, at the same time, preternaturally warm. Of these exacerbations, that of the evening is by far the most considerable.

CLASS III.

From the first appearance of the hectic symptoms, the urine is high-coloured, and deposits a copious branny red sediment. The appetite, however, is not greatly impaired, the tongue appears clean, the mouth is usually moist, and the thirst is inconsiderable. As the disease advances, the fauces put on rather an inflamed appearance, and towards the termination are beset with aphthæ, and the red vessels of the tunica adnata become of a pearly white. During the exacerbations a florid circumscribed redness appears on each cheek; but at other times the face is pale, and the countenance somewhat dejected.

At the commencement of hectic fever the belly is usually costive; but in the more advanced stages of it, a diarrhœa often comes on, and this continues to recur frequently during the remainder of the disease; colliquative sweats likewise break out, and these alternate with each other, and induce vast debility. The degree of heat in which the patient is kept has often a great effect on the diarrhœa; for by exposing him to cool air in the morning, the sweat may be much diminished, but the diarrhœa will be increased; and on the other hand, if the diarrhœa be relieved by opiates and astringents, the sweating will be aggravated: thus they frequently alternate for a long time, but in a few instances they are both severe at once.

In the last stage of the disease the emaciation is so great that the patient has the appearance of a walking skeleton; his countenance is altered, his cheek-bones are prominent, his eyes look hollow and languid, his hair falls off, his nails are of a livid colour, and much incurvated, and his feet and ankles are affected with œdematous swellings. To the end of the disease the senses remain entire, and the mind is confident and full of hope. It is indeed a happy circumstance attendant on phthisis, that those who labour under it are seldom apprehensive or aware of any danger; and it is no uncommon occurrence to meet with persons labouring under its most advanced stage, flattering themselves with a speedy recovery, and forming distant projects under that vain hope.

Shortly before death the extremities become cold. In some cases a delirium precedes that event, and continues until life is extinguished.

The cause of hectic fever is generally supposed to be the absorption of vitiated purulency, but possibly it may proceed from other causes. It appears however that hectic fever generally attends an extensive suppuration, and it is of little consequence whether it be occasioned by the absorption of pus, or by the inflammation which precedes the suppuration.

As an expectoration of mucus from the lungs may posibly be mistaken for purulent matter, and may thereby give us reason to suspect that the patient labours under a confirmed phthisis, when he really does not, it may not be amiss to point out a sure criterion, by which we shall always be able to distinguish mucus from pus-

446

The physical world are indebted to the late Mr. Charles Darwin for the discovery, who has directed the experiment to be made in the following manner:

Let the expectorated matter be dissolved in sulphuric acid and in caustic lixivium, and add pure water to both solutions. If there is a fair precipitation in each, it is a certain sign of the presence of pus; but if there is not a precipitation in either, it is certainly mucus.

The oxymurias hydrargyri he found to coagulate mucus, but not pus.

Sir Everard Home, in his Dissertation on the Properties of Pus, informs us also of a decisive mode of distinguishing accurately between this and animal mucus.

Pus, he observes, is of the consistence of cream, its colour is whitish, and it has a mawkish taste. When cold, it is inodorous; when warm, it has a peculiar smell. Examined by the microscope, it consists of semi-opaque globules, and a transparent colourless fluid, which is coagulated by muriate of ammonia. Pus may be evaporated to dryness, without coagulating. Its specific gravity is greater than that of water. It does not putrify readily; nor is it easily diffused in cold water, but in warm water it is speedily diffused, and remains so after it cools. Animal mucus and all chemical combinations of animal substances, appear in the microscope to be made up of flakes. This property was first noticed by the late Mr. John Hunter.

Pulmonary consumption is in every case to be considered as attended with much danger; but it is more so, when it proceeds from tubercles, than when it arises in consequence either of hæmoptysis, or pneumonic suppuration. In the last instance, the risk will be greater where the abscess breaks inwardly, and gives rise to empyema, than when its contents are discharged by the mouth. Even cases of this nature, have, nevertheless, been known to terminate in immediate death. The impending danger is generally to be judged of, however, by the violence of the hectic symptoms; but more particularly by the fetor of the expectoration, the degree of emaciation and debility, the colliquative sweats, cedema of the legs, aphthæ and diarrhœa. The disease has, in many cases, been found to be considerably retarded in its progress by pregnancy, but when this is over, is hastened to a rapid termination, and in a few, has been alleviated by an attack of mania. Some people get a little better in summer, and relapse in winter.

The morbid appearance most frequently to be met with on the dissections of those who die of phthisis, is the existence of tubercles in the cellular substance of the lungs. These are small tumours which have the appearance of indurated glands, are of different sizes, and are often found in clusters. Their firmness is usually in proportion to their size: and when laid open in this state, they are of a white colour, and of a consistence nearly approaching to cartilage. Although indolent at first, they at length become inflamed, and are at last changed into little abscesses, or vomicæ, which breaking and pouring their contents into the bronchia, give rise to purulent expectoration, and thus lay the foundation of phthisis.

Such tubercles, or vomicæ, are most usually situated at the upper and back part of the lungs; but, in some instances, they occupy the outer part, and then adhesions to the pleura are often formed.

When the disease is partial, only about a fourth of the upper and posterior part of the lungs is usually found diseased; but in some cases, life has been protracted till not one-twentieth part of them appeared, on dissection, fit for performing their function. A singular observation, confirmed by the morbid collections of anatomists, is, that the left lobe is much oftener affected than the right.

Experience having taught, that it is only in the early stage of phthisis that remedies are likely to be employed with success, we ought by all means to pay the greatest attention to the first appearance of the symptoms.

Where a spitting of blood occurs in a person of a phthisical habit, or in one born of phthisical parents, we are to endeavour by every possible means to prevent ulceration from taking place, which is to be done by employing the means for moderating the hæmorrhage, and likewise preventing any future return of it, as advised under the head of Hæmoptysis; and these means and precautions ought to be continued, and extended beyond the period at which phthisis proves chiefly fatal, which is usually between the twentieth and thirtieth year of his age.

The phthisis which ensues from pulmonic inflammation proceeding on to suppuration, is only to be prevented by pursuing the means that will procure a resolution of such inflammation. Of these, particular mention has been made in the cure of peripneumony, to which head I beg leave to refer the reader.

When a person of a phthisical habit, or born of parents who have had the same disposition, is about the age of twenty, or sooner, attacked in the spring of the year, or summer, with the symptoms which have been enumerated in the first stage of the disease, and this even in the very slightest degree, we have just grounds to apprehend that tubercles have either formed, or are about to form, in the lungs: in such a case, we are to exert our utmost endeavours to prevent their formation, and consequent inflammation and suppuration, for by so doing, the disease may be kept under for many years, if not entirely subdued.

To effect these purposes, we must have recourse to a strict pursuance of the antiphlogistic plan, such as bleeding, keeping the body open with gentle laxatives, and the use of a spare regimen.

The propriety of the first of these remedies, viz, blood-letting, has, however, of late years been much disputed, and it has indeed fallen a good deal into discredit. That blood-letting, and the rest of the antiphlogistic plan, may formerly have been carried much too far in many cases, I readily admit; but certain it is, that for some

years past, the opposite system has been carried to an equally hurtful excess.

In the inflammatory, and first stage of phthisis, where the patient complains of a difficulty of breathing with pain in his breast or side, has hot restless nights, with a hard contracted pulse, and a cough, there can be no doubt but that bleeding may be of infinite service, provided the quantity taken away bears a just proportion to his strength and habit, and to the severity of the symptoms; but having recourse to it under the stage of ulceration, where the expectoration has become purulent, and where great debility prevails, with night-sweats, and repeating the operation frequently, even in small quantities at a time, as was formerly practised, must evidently prove highly injurious. At an early period, we have in view to procure a resolution of the inflamed tubercles; but in confirmed phthisis this hope no longer exists.

During the first and inflammatory stage of the disease it will be advisable, in compliance with the antiphlogistic plan, to employ gentle laxatives, should the bowels be costive.

When there is any febrile heat with a cough or pain in the chest, we may give diaphoretics, such as small doses of tartarised antimony or the pulvis antimonialis, repeated three or four times a day, together with the saline mixture and nitre.

It will be necessary to pay a proper attention to regimen. The diet should consist of such things as are nutritive and easy of digestion; as, preparations of the different farinacea with milk, most kinds of vegetables and fruits, poached eggs, light puddings, custards, jellies, and animal broths. The different kinds of shell-fish (but more particularly oysters, lobsters, crabs, prawns, and crayfish) may also be proper. Where the symptoms are but triffing, and the patient cannot well refrain from animal food, he may then be allowed such as is of the lightest nature, and most easily digested. All fermented liquors, but more particularly spirituous ones, are to be avoided.

Milk of itself is a valuable remedy in phthisis. That of the ass is usually preferred to any other; but it cannot always be obtained: besides, it is generally taken in a very small quantity; whereas, to produce any effect, it ought to make a considerable part of the patient's diet. Instead of taking half an English pint night and morning only, as is usually practised by phthisical patients, they ought to take it at least four times a day, eating a little bread with it, so as to make it a kind of meal.

If the milk should happen to purge, it may be mixed with a little of the powder of prepared crabs claws, or with a small quantity of the confectio rosæ Gallicæ.

The best effects have been known to proceed from a long-continued use of women's milk, which is indeed the best of all others for consumptive persons: but as it is not to be obtained in a sufficient quantity, we are generally obliged to substitute either asses' milk, or that of cows.

The milk of cows, although not so easily digested as that of asses or mares, may be rendered much lighter by allowing it to stand for some time, and then taking off the cream.

In cases of incipient phthisis, a free use of butter-milk has frequently been attended with much advantage. In order to make it sit easy on the stomach, it should at first be taken sparingly, and the quantity gradually be increased.

To assist in preventing an inflammation of the tubercles in the lungs, it will be necessary that the patient avoids any particular irritation of the part affected, which may arise from the violent exercise of respiration, as in singing, playing on wind-instruments, or making long and loud declamations; he is likewise to avoid going into crowded rooms, the air of which, from being inhaled by many different people, becomes at length very unfit for respiration, particularly in those whose lungs are already in a weak and irritable state; he is to refrain from placing his body in such a position, either in reading, writing, or following his ordinary occupation in life, as that the capacity of the thorax shall be the least straitened in consequence of pressure against it : he is to shun all kinds of bodily exercise which require much exertion, and, in particular, he is carefully to guard against any exposure to cold, which never fails to determine a greater quantity of blood to the lungs, and other internal parts, than what is natural.

With the view of guarding against any diminution of cutaneous perspiration, in consequence of the application to cold, he should wear a flannel waistcoat nest to his skin, together with sliders of the same, and stockings of cotton or worsted. Such a dress may be found a little irksome at first; but time soon reconciles it, and in the end renders it truly desirable and comfortable.

Where the patient cannot bear flannel next the skin, he may make trial of calico, which will keep up a more equable temperature on the surface of the body than linen, and guard against the action of external cold. He is by all means to avoid exposing himself to the piercing north-east winds of this country.

In our climate, tubercles are evidently induced and accelerated in winter, and retarded in summer. A person gets a dry cough in winter or spring, which goes off as the summer advances, and was regarded as a catarrh, but was tubercles forming; if therefore such a person could be removed to a warm climate before the winter comes on, he might escape an attack at this period, and by continning there for a few years, may be perfectly recovered. Going to a warm climate is not merely avoiding what might be hurtful, it is applying a remedy which has the best chance to prove beneficial.

It may justly be admitted, that the cold and variable temperature of the winters in England is the great source of phthisis in this country, and, when the disorder is once formed, greatly contributes to its fatal termination; and that a warm and equable temperature in some measure prevents the formation of the disease, and, when it has taken place, possesses considerable power in retarding its progress.

If the patient's circumstances will admit of his removing from this climate to one in which the temperature is warm during winter, he ought therefore to comply therewith. The island of Madeira, Malta, Lisbon, Italy, or the south of France, have been recommended as proper places.

To persons liable to catarrhal or consumptive complaints, the most important properties of the climates of other countries are warmth and equability of temperature, especially in the winter months. The islands of Madeira and Malta present, numerically, a mean temperature for the winter months, as favourable for an invalid as can possibly be desired.

A female writer* of some celebrity informs us, she is convinced by experience that the lives of many consumptive patients might be saved were they sent by sea to Leghorn, advised to winter at Pisa, cautioned againt travelling much by land, and above all things, interdicted from crossing the Apennine and Alps, which people very frequently do, in order to spend the summer months in Swisserland, one of the most unequal climates in Europe. She thinks, that in pulmonary complaints, Pisa is entitled to a decided preference over Nice, Massa, Florence, Rome, or Naples, or indeed to any other place in Europe from the beginning of October till the end of April. She was advised to travel over-land to Italy, and therefore she passed over to France. Nice was recommended to her as the best winter climate, and she therefore spent many months in that city: but experience soon convinced her that she might have adopted a more eligible plan; for long journeys over-land on the continent are, to consumptive persons, dangerous experiments, owing to the accommodations being so very indifferent that it is scarcely possible for an invalid to sleep at an inn out of a great town without suffering. To consumptive persons and invalids in general, she therefore recommends the going to Italy by sea in a vessel bound for Leghorn, and so wintering at Pisa.

When the patient's circumstances or business will not admit of his removing to a more temperate climate, he must endeavour to pass his winter in some place which is dry and well sheltered from cold bleak winds, where the air is free and pure, and the soil of a gravelly nature. The mild and sheltered vales of Devonshire, but more particularly Sidmouth, and Penzance in Cornwall, offer desirable situations of this nature. In the summer the person may remove to a more elevated situation.

With the enjoyment of a free and pure air, he should take daily moderate exercise either in a carriage or on horseback, but more paarticularly the latter. By taking it in progressive journeys through different parts of the country in fair and settled weather, the efficacy of the remedy, great as it may be at other times, would

CLASS 111.

be much increased; for in such a tour, the mind would find an ample store of amusement, and be diverted from any train of unpleasant thought. The pursuit of some object at the same time, might probably add to the effect. All violent exertions, such as dancing, &c., liberties in diet, and going to crowded public places, are most cautiously to be avoided.

If the disease has made considerable progress, and the patient is thereby prevented from exposing himself out of doors, during the winter and spring, he must be contented to live in chambers subject to very little change from the atmosphere, and heated from 62 to 65 degrees, which temperature will be most suitable. A stove may be employed for the purpose, and a preference should be given to one of porcelain (like the German and Russian stove,) over one of iron, as a very unpleasant smell is occasioned by the latter. Dr. Buxton* is of opinion that in the common shop stove, or ironing stove used in laundries, we possess all that is necessary for the purpose of the proposed remedy.

Under the principle of amusing the mind, and at the same time of having a desirable end to be obtained, many phthisical patients are yearly sent to the Hot-wells at Bristol. The waters of these wells have long been extolled for their supposed good effect in consumptive cases; but in my humble opinion they are by no means deserving of the credit ascribed to them, as, during a residence of some time at and near these wells, I cannot charge my memory with a single instance, where any person labouring under a confirmed phthisis experienced much relief from their use alone.

That many persons who have been of a phthisical habit have derived benefit from resorting to the Bristol Hot-wells, I am ready to admit; but this should not be attributed wholly to the waters. The horse exercise, which is taken daily by such patients, on a fine airy down, where most beautiful views and rich landscapes are presented to the eye on every side; the salubrity of the air; the healthfulness of the situation, and the frequent attendance on the different amnsements which are furnished at these wells, and those at Clifton, prove beyond all doubt most powerful auxiliaries. Places of public resort are food to the mind of convalescents, and serve to keep it in the same active state that exercise does the body, preventing thereby that indulgence in gloomy reflection, to which the want of cheerful scenes and agreeable company is apt to give rise in those who have an indifferent state of health.

The opinion which I have here offered on the efficacy of the Bristol Hot-wells waters, seems however by no means to accord with that entertained of them by a gentleman, who some time ago published a dissertation on their chemical and medical properties.[†]

^{*} See his Essay on the use of a regulated temperature in winter cough and consumption.

⁺ See Dr. Carrick's Dissertation on the chemical and medical Properties of the Bristol Hot-well Water.

On the subject of pulmonary consumption, he observes, that the utility of a journey to Bristol, undertaken while a cure is yet practicable, is demonstrated by hundreds of examples annually, where the disease is prevented in many, and suspended or mitigated in others. I agree, however, with Dr. Beddoes,* that the fine things which medical men put into their pamphlets about the water of the places where they constantly or occasionally reside, are to be received with a large share or weight of allowance. Nay, I am decidedly of opinion that at least three-fourths of the cures attributed to all mineral waters, ought rather be placed to the account of a difference in air, exercise, diet, amusement of the mind, and the regulations productive of greater temperance, than to any salutary or efficacious properties in the waters themselves.

Respecting the composition of the Bristol water, it appears, from the author's experiments, to consist of the following principles: a wine gallon of 231 inches is impregnated with

Muriated magnes	ia	1000	-	7 1-4 grains
Muriated soda	- 1	Saund in	115-00	4
Vitriolated soda	-	Mar Han	15-11	11 1.4
Vitriolated lime	-	its to B	11/2-122	11 3-4
Carbonated lime	-	terest - tak	(Lelli	13 1-2
				and the smaller
Making togothon	of	colid n	atton	17 9 1 amaina

Making together of solid matter 47 3-4 grains.

Carbonic acid gas	Ment.	110-16	30	cubic inches
Respirable air -	1-10	-	3	

Making together of gaseous fluids 38 cubic inches.

On the supposed virtues of this water in phthisis, there has indeed prevailed much diversity of opinion, and many have denied that it possesses any peculiar power superior to simple water. Dr. Saunders† thinks, that although it is by no means a cure for consumption, still it will be found to alleviate some of the most harassing symptoms in this formidable disease. He observes, it is particularly efficacious in moderating the thirst, the dry burning heat of the hands and feet, the partial night-sweats, and the symptoms that are peculiarly hectical; and thus in the early stages of phthisis it may probably contribute to a re-establishment of health; and even in the later periods it may considerably relieve, when the prospect of a cure has long been doubtful, if not hopeless.

Short voyages on sea have been much recommended to consumptive persons, under the idea that sailing is of all modes of exercise or conveyance the smoothest and most constant. The good effects produced by sea voyages seem to depend, however, chiefly on the purity of the air, assisted somewhat probably by the occasional vo-

* See his Manual of Health, p. 337.

+ See his Treatise on Mineral Waters, p. 125.

ORDER I.

CLASS III.

miting, which persons unaccustomed to be on board of a ship, usually experience.

Swinging is another species of exercise much recommended to phthisical patients. The use of what are called dumb bells might perhaps likewise prove serviceable.

To remove inflammation from the lungs, and prevent the tubercles from proceeding to suppuration, the application of a blister will be highly proper; and that it may be rendered perpetual, it should be shifted from the chest to the side, and from the side to the chest, whenever the discharge ceases to be plentiful. Issues or a seton are frequently inserted in the side, or between the scapulæ; and in cases of incipient phthisis sometimes produce a good effect. Topical bleedings by means of leeches and cupping might likewise be resorted to with advantage in this stage of the disease. Both blisters and topical bleedings will afford considerable relief where there is a fixed pain in the breast or sides, which is increased upon coughing.

Previously to the tubercles becoming much inflamed, perhaps they may be relieved, or be entirely removed by a solution of the muriate of lime, beginning with a drachm a day, and gradually increasing the dose.

On the recommendation of Dr. Beddoes, factitious airs some years back were employed in the early stage of phthisis, and as auxiliaries they undoubtedly proved serviceable; but from their virtues having been overrated, and an almost sole dependance placed upon them in many cases, they fell into disrepute, and other remedies have been substituted in a very rapid succession. Oxygen reduced by an addition of bydrogen, and other aërial fluids, with carbonic acid gas, are those which were chiefly used. With these the air of a room may easily be impregnated by means of the apparatus invented by Mr. Watt of Birmingham.

Where there is any difficulty in procuring the proper apparatus and materials, so as to prevent the possibility of adopting the most expeditious, or, upon the whole, the most advantageous methods of procuring the aërial fluids, the practitioner will do well in consulting Tiberius Cavallo's Essay* on the medical properties of factitious Airs, in which a substitute is recommended.

The following are his observations on the gases, and they are highly judicious:

"In the use of oxygen," he says, "we have a singular stimulus, which admits of its being rendered more or less active by dilution with various proportions of common air. In its pure, or nearly pure state, it is a powerful exciter of suspended animation, and when diluted with a considerable quantity of common air, it is a gentle stimulus, which, by invigorating the various parts of the animal body, by communicating firmness to the solids and energy to the fluids, does frequently obliterate the causes of morbid habits.

"The use of azotic gas, and of the various species of hydrogen

gas, produces a diminution of the irritability of the animal fibre to any degree, and hence it becomes useful in a variety of those disorders which depend on an increased irritability, such as inflammations, coughs, spasms, &c. In the use of carbonic acid gas we have a powerful antiseptic, and, in certain cases, a solvent of considerable efficacy.

"The use of pure oxygen air is confined to the purpose of exciting the dormant powers of suspended animation, and it is therefore to be administered to children born apparently dead or overlaid; to persons suffocated by drowning, by steam of charcoal, by foul air, &c. whenever the circumstances of the case may indicate a possibility of recovery.

"Those cases excepted, the respiration of pure, or nearly pure, oxygen air, is almost always attended with unfavourable symptoms, such as a preternatural heat, especially about the region of the lungs; a quickened and feverish pulsation, inflammation, &c. And these symptoms come on after a longer or shorter use of the oxygen air, according to the particular constitution of the experimenter, and the purity of the gas.

"But when the oxygen is diluted with much common air, viz, in the proportion of one to eight, and even as far as one to twenty, it then is a safe and useful remedy, whose principal action consists in giving tone, elasticity, and consistence to the fluid as well as to the solid parts of the body, and of course it promotes all the natural consequences of those effects, viz. it quickens languid circulation, it strengthens the organs of digestion, promotes secretions, invigorates debilitated habits, and assists nature in throwing off bad humours, and other lurking causes of diseases."

Our author concludes with the following observations :

" After a careful consideration of the preceding general and comprehensive prospect of the medicinal use and efficacy of the aerial fluids, we may easily regulate the measure of our hopes by the standard of reason and experience. The idea of finding in them a remedy capable of curing consumptions in their various stages must be laid aside, and the hope of healing all sorts of internal ulcers will naturally vanish. A use of reduced atmosphere does undoubtedly diminish the irritability of the fibre, and a diminution of irritability favours the healing of certain ulcers, but by no means of them all: nay, in some cases it will even produce the contrary effect. The use of oxygen air has been found advantageous in many of those disorders that are called nervous, and it has undoubtedly strengthened and invigorated debilitated or emaciated habits; but it would be absurd to expect that it should prove beneficial in all cases of emaciation and debility, since those visible effects are often produced by causes that may be rather fomented than checked by the use of oxygen air."

The only remark I have to add to these judicious observations, now fully established by the repeated trials of others, is, that the

CLASS III.

confidence placed by certain practitioners in the efficacy of artificial atmospheres, seems entirely to be done away.

The vapour of spiritus ætheris sulphurici dropped into warm water, has, in some cases of phthisis pulmonalis, been inhaled with considerable advantage to the patient.

Earth-bathing, and stabling with cows, have been recommended by Dr. Beddoes in cases of incipient phthisis. Having had no experience of these remedies, I must beg leave to pass them over, it being sufficient that I have mentioned them. The former of these, we are given to understand by Van Swieten, in his Commentaries on Boerhaave, is much adopted in Granada, Andalusia, and other parts of Spain, in the cure of phthisis pulmonalis, and was first used in this country by the late well-known empiric Dr. Graham.

One of the latest remedies which has been introduced into practice for the cure of phthisis, is the digitalis purpurea. To speak properly, it is however, rather the revival of an old remedy long laid aside, than a new one. Concerning the virtues and mode of operation of this medicine, a variety of opinions have been entertained; some attributing to it the power of diminishing secretion, and of exciting the action of the absorbents; and others again, looking upon it as only useful from the power it possesses of lessening the action of the heart and arteries. Foxglove has indeed been generally considered as a direct sedative; and by this power, producing a rapid diminution in the frequency of arterial pulsation. A modern writer* contends, however, that it is a powerful stimulant; that it increases the strength and frequency of the pulse, and if continued sufficiently long, produces flushed face, headach, hot skin, restlessness, and other symptoms of febrile action. These are effects, which indeed we have never before heard attributed to this drug, being diametrically opposite to what they are by all others believed to be.

The chief advocates of foxglove[†] are men of considerable eminence in their profession, and their report is certainly highly in its favour. They seem however to be too confident of having discovered a specific (if I may be allowed the term) for this dreadful disease; and until it is determined that the digitalis alone, and not conjointly with other medicines, has uniformly cured pulmonary consumption, and that it produces effects on the human system different from all others of the same class, we are by no means authorized to consider it in so very favourable a light.

Dr. Beddoes, in his Essay on Consumptions, after having informed us that his own experience has fully verified the observations of the two first gentlemen mentioned below, used the following forcible words:

"I daily see many patients in pulmonary consumption advancing

^{*} See Dr. James Saunders on Pulmonary Consumption.

⁺ Dr. Fowler, of Stafford, Dr. Drake, Dr. Beddoes, Dr. Mossman.

ORDER I.

towards recovery with so firm a pace, that I hope consumption will henceforward as regularly be cured by the foxglove, as ague by the Peruvian bark. Could we obtain a single auxiliary for foxglove, such as we have in many instances for the bark, I should expect that not one case in five would terminate as ninety-nine in an hundred have hitherto terminated. But I believe a majority of cases will yield to simple foxglove. It is evident that no new cases need be suffered to advance beyond the first stage, without the application of this medicine, and few into it."

Dr. Drake speaks of it thus:* "It has for several years been given in pulmonary hemorrhage with effect, and certainly will continue to be, with the intelligent, whatever may be the result of its trial in phthisis. I am happy, however, to say, that the success which has hitherto attended the exhibition of the digitalis in phthisis, has been very considerable; several patients in its confirmed state have been cured by this remedy; almost all have been relieved; life has even been protracted by it; and when death has taken place, whilst the system was under its influence, it has been free from pain or struggles; my expectations have been answered, and Dr. Fowler, I understand, from further trials, is fixed in his former favourable opinion."

Dr. Mossman says,[†] "I have prescribed the digitalis very extensively for upwards of twelve months, and during the last six of that period 1 have had very ample experience of its powers. I am now fully persuaded, that, by a judicious management of the plant variously combined, I can obviate pneumonic inflammation with as much certainty as I can arrest the progress of an intermittent fever, by means of the bark of cinchona. Again I am persuaded, that, if pulmonary consumption be divided into four stagesd, the digitalis will very certainly cure the three first, and as certainly alleviate the distressing symptoms of the last."

In the primary stages of the complaint, Dr. Mossman is of opinion that this remedy approximates to a specific. He thinks that it possesses in itself[‡] a power directly sedative, and that the application of this power, by lessening the irritability of the muscular fibre, will explain its salutary operation in the cure of pulmonary consumption.

From the observations of all these gentlemen, as well as from those of other physicians. I the digitalis must certainly be admitted to be a very powerful remedy in phthisis; and although it is by no means to be regarded as a specific, still it must be allowed to have, in many instances, procured the most beneficial effects.

In its early stage, when the powers of the system are not broken

* See Medical and Physical Journal, vol. ii. page 418.

+ Ibid. vol. iv. page 309.

See his Essay on Glandular Consumption.

§ See Dr. Kinglake's Remarks on the Effects of Digitalis, vol. iii. page 120, of the Medical and Physical Journal.

CLASS III.

down, it promises to be productive of very essential service by moderating the pulse and by diminishing the hectic fever, the most distressing of all the symptoms, and that which seems to hurry on the patient to a fatal termination. After the purulent stage is completely formed, it has appeared to me, however, not to produce any considerable or permanent good effects; but even in this stage of phthisis it has been thought by some physicians to alleviate the sufferings of the patient.

It does not seem that any evil of magnitude can arise from its use in tubercular consumption, if properly exhibited; that is to say, if given in moderate doses about twice a day, and increased in a gradual manner, until it produces a sensible effect on the system.

The most unpleasant symptoms consequent on a liberal and longcontinued use of this medicine, are vertigo, nausea, and sickness. In one case where the stomach and head were soon disordered by even a small dose, we are informed by Dr. Drake,* that a little lemon-juice produced an immediate good effect, removing both the sickness and vertigo, and enabling him to throw in a larger quantity of the tincture with ease and safety. A few drops of tinct. opii with each dose of the tincture of digitalis, he mentions, will sometimes prevent the rejection of the latter from the stomach; but he has not found it very effectual in removing the sensation of languor, or the affection of the head.

The preparation of the digitalis used by Dr. Fowler, of Stafford, is a decoction,[†] of which he directed his patients to take half an ounce twice, thrice, and, in a few instances, four times in the 24 hours. That used by Dr. Drake was the saturated tincture, in the proportion of five ounces of proof spirit, to one ounce of the leaves coarsely powdered, without any dilution of the colour or diminution of strength or taste. Of this saturated tincture he at first gave his patients from fifteen to twenty drops twice a day, which, in some cases, he gradually increased to ninety or an hundred drops with safety, even in patients greatly debilitated, before either sickness or iregularity of the circulation took place.

Dr. M'Lean, of Sudbury, in Suffolk, is another gentleman who has favoured us with his sentiments on the foxglove; and although he does not speak of it in such high terms as those of whom I have made mention in the preceding pages, and allows its powers to be limited even in the very early stages, still he is ready to acknowledge

* See Medical and Physical Journal, vol. ii, page 419.

† R. Fol. Digital. Purpur. Recent. Zij. Coque ex Aq. Puræ Oj. ad Colat. Zvijss. et adde Tinct. Cardamom. Zss. M.

R. Fol. Digitalis Purp. Siccat. 3j. Infunde in Aq. Pur. Bullient. Zviij. et cola.
ft. Infusum. Dos. Zss. ad Zvj.

that he found it a valuable remedy in consumption.* He says, "It will sometimes cure, when the most approved remedies fail. When of itself it is insufficient to subdue the disease, it will prove a valuable auxiliary to other means. It has always with me quieted and soothed the sufferings of the patient more or less; and where it ultimately failed, it lengthened the duration of life, and smoothed the avenues to death." He goes on with observing, "This is all I apprehend it will be found capable of performing; but this is doing a great deal. Those who expect wonders from it, or that it will *in* general cure consumption, will be disappointed."

The preparation of the digitalis, recommended and used by Dr. M'Lean, is that of the tincture made according to the formulæ† here advised; but he gives a preference to the last, as having the plant in its perfect state. He begins with from ten to fifteen drops three times a day, increasing two drops every second day, until the habit feels its influence. He then desists, and afterwards diminishes in the same gradual manner, or augments the dose according to the effect. By these means, he observes, the body may, with the greatest safety, be kept under its influence for weeks and even months. From Dr. M'Lean's report it appears, however, that he never was able to exceed a greater dose than thirty drops repeated three times a day.

With respect to the supposed mode of action of the digitalis, instead of allowing, with Doctors Darwin, Fowler, and Drake, that its good effects depend always upon its power of diminishing secretion and promoting pulmonary absorption, he observes, that it is equally, and indeed more efficacious in cases where there is no in crease of mucus or pus. He attributes the good effects of the remedy in question to its power of correcting the diseased condition of the whole frame, and the train of morbid phenomena resulting from it. His words are, "It is to these I have been disposed to attribute, in a great degree, its salutary effects in this deplorable malady. If it frequently possesses such a control over the heart, as to reduce its contractions from 120, and even 140, to 50 in a minute; if it allays, as it does in a most extraordinary manner, the cough, and irritation of the lungs, and indeed of every part, the advantages thence resulting will be incalculable. The vessels of the diseased lungs will be placed in a condition of secreting bland, healthy fluids; every organ in a state of performing its healthy

* See Medical and Physical Journal, vol. ii. page 117.

R. Folior. Digital. Purp. Exsic. 3j. Spirit. Ten. 3viij. M.
Digere leni calore per dies septem, dein cola. Vel
R. Folior. Digital. Pupur. Recent. 3iv. Spir. Rectif. 3v. M.

Digere per dies septem leni calore, dein cola.

CACHEXIE, OR CACHECTIC DISEASES. CLASS III.

functions; and thus the unison and harmony which constitute the healthy standard, will be established throughout the body"

In oposition to the theories of Doctors Drake and Fowler, and to that of Dr. M'Lean, with respect to the mode of action of the digitalis, there are some practitioners who allow of its having no other powers than those of a sedative nature. This opinion seems by no means to be well founded. The modus operandi of this plan does not seem, however, to be clearly understood as yet.

Let its powers depend upon what they may, certain it is, that its success is proportioned to its early exhibition: and that therefore in every case, where the disease arises in a phthisical habit, or is clearly marked, it ought to be had recourse to, without any further loss of time. As the saturated tincture recommended by Dr. M'Lean appears to be its best preparation, we should give it the preference.

In administering foxglove, it will be necessary to attend to the state of the pulse under different positions of the body; for it appears by the report of some physicians, that there is a considerable difference of its velocity in the erect and recumbent postures. A case is recorded in the third volume of the Edinburgh Medical Journal, page 271, in which, after taking this medicine, the pulse was not lessened in frequency, when the patient stood erect, being upwards of an hundred. When he sat down, it fell considerably, and when lying on his back, it fell much more. When sitting, it was reduced to seventy-five : and when lying, to forty. The experiment was repeated many times, and always with the same effect. The like singularity is noticed by Dr. Hamilton in his Treatise on Digitalis.

Hemlock is a remedy which has been much recommended in glandular affections. As a narcotic, it may be useful in some cases of tubercular consumption, but opium most likely will answer this purpose better. It may be given conjoined with myrrh in the form of pills* when we wish to make trial of it.

Muriate of Barytes is another remedy which has been much recommended by some physicians in incipient phthisis, as well as scrofula. It is best given in the form of the solutio muriatis barytæ, at first in doses of five or six drops, which may afterwards be increased to twenty, twenty-five, or thirty, twice, or thrice a day.

In that variety of the disease which appears to be occasioned by an enlarged and indurated state of the abdominal viscera, or the lymphatic glands of the mesentery, we are told by Dr. Wilson-

† See his Treatise on Febrile Diseases, vol. iv.

* R. Pulv. Fol. Conii.

--- Gum. Myrrh. ää 3ss.

Mucilag. Gum. Acac. q. s. M. ft. Massa in pilulas viginti distribuenda quarum duas sumat bis terre in die.

ORDER I.

that he found mercury a valuable remedy, and that he has seen the patient saved by it even at an advanced stage. Mercury is, indeed, a remedy which has been much recommended, and sometimes employed in the early stages of phthisis pulmonalis by a few physicians in America, but more particularly by Dr. Rush. I think however it promises no relief except in the cases Dr. Wilson used it. In all others, it may be more likely to aggravate the disease than amend it.

In the early stage of phthisis, the exhibition of an emetic every second or third day, is usually attended with a very happy effect, and seems indeed to be one of the most powerful remedies we know of. As such it never should be neglected, with an exception to pregnant women. From the cupri sulphas having been found to excite vomiting readily and easily, without relaxing the stomach, irritating the intestines, or greatly fatiguing the patient, it has been more generally used in phthisical cases than any other medicine of the same class. The dose is from three grains to ten or fifteen, in proportion to the age of the patient, dissolved in two or three ounces of water. A vomiting is excited soon after it is received into the stomach, on which the patient may drink a pint of water.

Dr. Marryatt* seems to have been one of the first who recom mended the employment of the cupri sulphas as an emetic in phthisical cases. He advises it to be combined with tartarised antimony, in the proportion of seven grains of each, which he directs to be divided into three powders, one of which is to be given twice or thrice a week. When any diarrhœa attends, he gives one grain of the cupri sulphas with five grains of ipecacuanha. During the operation of the medicine he advises nothing to be drank, for which reason he calls it the dry vomit.

Dr. Senter, in his remarks[†] on phthisis pulmonalis, assures us, that he has restored more persons labouring under hectic fever from glandular suppuration, by vomiting every second or third day with the cupri sulphas, and giving in the intervals, as much as the stomach would bear of Dr. Griffiths's myrrh mixture (hereafter to be mentioned,) than by all other methods he has ever read of or tried. He looks upon the sulphate of copper, to be one of the most safe and efficacious emetics, joined with ipecacuanha, that the materia medica furnishes us with, and advises from seven to ten grains of each, made up into pills, to be taken in the morning fasting, without drinking any thing afterwards.

To the good effects of the mode of treatment pursued by Dr. Senter, I can bear ample testimony, having adopted it in many cases of incipient phthisis with infinite advantage.

As the cough often proves troublesome in the first stage of the disease, as well as in the last, it may be found necessary to make

^{*} See his Therapeutics.

[†] See Transactions of the College of Physicians of Philadelphia, vol. i. part I.

CLASS III.

use of some demulcent.* In such cases, the patient, besides using these medicines as necessity may render needful, should take for ordinary drink what is here† recommended. In this stage of the disease, opiates would be likely to prove prejudical, and we should resort to them only in those cases where the rest at night is much disturbed. The extractum papaveris in doses of five grains or more, should be preferred to opium. The digitalis, by allaying the irritation of the lungs, in consequence of its retarding the circulation through them, may be of much advantage in appeasing the cough.

Hyoscyamus and the humulus lupulus have been employed with advantage, where opium cannot be administered; but we are told by Dr. Duncan, senior,‡ that of all the substitutes for opium which he had ever used in practice, he had found none of so much benefit in phthisis particularly, as the preparations formed from the inspissated white juice of the common garden lettuce, or lactuca savita of Linnæus. Dr. Duncan thinks favourably of the effect of inhaling the vapour of sulphuric æther, in which the dried leaves of conium maculatum have been macerated, and he recommends it as particularly relieving the cough and dyspnœa, and promoting expectoration.

The lichen Islandicus is a favourite remedy with the continental physicians, and is daily employed by them in the routine of phthisical cases. The most usual form of exhibiting it is in that of a decoction with milk; or, when this disagrees with the stomach, in water. It is not used, however, indiscriminately in every species of phthisis, nor in every stage of that disorder. It is chiefly recommended in those instances where the cough is attended with purulent expectoration; in cases preceded by, or accompanied with hæmoptysis; in incipient phthisis, where from relaxation there is an increased discharge of mucus from the bronchia; in the sequelæ of measles attended with a quick small pulse, pain of the breast, emaciation, violent cough, and purulent expectoration. Of late the lichen Islandicus has become a fashionable remedy likewise among our own physicians, and I have myself prescribed it in several cases of phthisis, but without any evident beneficial effect. It

‡ See his Observations on Pulmonary Consumption.

* B. Decoct. Hordei žv. Misturæ Ammon. žij. Acet. Scillæ Zij. Syrup. Tolutan. Zij. M. ft. Mistura cujus sumat Cochl. j. vel ij. tusse urgenti. *Vel*R₀. Ol. Amygd. Dulc. Mucilag. Gum. Acaciæ ää Zij. Aq. Fontan. Zij.

Aq. Fontan. Zij. Vin. Antimon. M. xxx. Syrup. Althææ Zj. M. R. Cetacci Zij.
Vitel. Ovi q. s. ad Solut. et adde
Aq. Pulegii Zv.
Potassæ Nitrat. Dj.
Syrup. Tolutan. Zss. M.

Vel

† R. Decoct. Hordei Oij. Gum. Acaciæ Ziij. Syrup. Limon. Zjss. M. ft. Potus.

ORDER I.

seems indeed better calculated for an article of diet than a medicine.

Such are the means which should be had recourse to during the first stage of phthisis. In the second, and latter stages, we are to counteract if possible, the effects of the absorbed matter: to mitigate the most distressing symptoms, such as the cough, diarrhœa, and colliquative sweats; and lastly, to put the body into as good general health as possible by air, moderate exercise, and a proper course of mild nutritive diet.

No antidote against the poison which especially operates here having been found out, and it appearing that too great a degree of inflammation may have a share in preventing the ulcer from healing, and in urging on its fatal consequences; it has been proposed to employ means for moderating the inflammation in this stage of the disease, as well as in the first. With this view, small bleedings frequently repeated have been advised by some physicians. Drawing off blood, when this disease has arrived at the stage of ulceration, is, in my opinion, exhausting the vital stream very unnecessarily; is adding to debility, and must, therefore, be very improper. The same reasoning will hold good against a use of purgatives.

When we want to lessen the action of the heart and arteries from the pulse being very frequent, and the patient much troubled with fushing heats, in consequence of hectic fever, we should employ the digitalis, instead of having recourse to such debilitating means; this having been found capable, as has already been observed, of reducing the pulse from 120, and even 140 strokes in a minute, to something below the natural standard.

Dr. Bourne, of Oxford, has published some cases of pulmonary consumption, in which he made trial of the uva ursi; and the dose in which he mostly exhibited it to his patients, was from eight to fifteen grains of the powder three times a day. He is of opinion that it has a very sensible effect in diminishing the hectic fever, and in abating the increased frequency of the pulse dependant thereon. It appears that he was first induced to make use of it in phthisis, from having remarked its good effects in a disease of the urinary organs, attended with a discharge of muco-purulent matter along with the urine, and accompanied with all the usual characteristics of hectic fever. The uva ursi is possessed of considerable astringency, and to the taste is slightly bitterish; but neither its sensible properties, nor its immediate effects on the system, point it out as a medicine of great activity, particularly in phthisis pulmonalis.

In the second stage of the disease, the employment of emetics must be duly persisted in, every second or third morning, in the manner advised during the first stage.

As detergents, different balsamics have been much used in the ulcerated stage of the disease. Balsam of copaiba, in the dose of from twenty to thirty drops twice or thrice a day, may be tried. Myrrh is, however, the medicine which is employed with the greatest success in those cases of hectic fever which are unattended by any great degree of heat or thirst, and which do not show manifest signs of inflammation. The preparation* used by the late Dr. Moses Griffiths seems to be preferable to all others. If at any time it should be thought too heating, the spirituous water may be omitted, as the solution may be made without it; but it is a doubt if it will agree so well with the stomach of patients in general.

The myrrh may gradually be increased to seventeen or eighteen grains for a dose, the potassæ subcarbonas to ten, and the ferri sulphas to four. But it is always best to begin with small doses, and, as the symptoms abate, to give two draughts a day, containing eighteen or twenty grains of myrrh, twelve of the potassæ, and five or six of the ferri sulphas, which is the largest dose that should be taken. This medicine, although a little nauseous at first, is nevertheless seldom rejected by the stomach, or excites any kind of disturbance in the habit afterwards.

Where hectic heats and flushings prevail in a high degree, and the pulse is very frequent, it probably might be most advisable to omit the last article entirely.

Dr. Beddoes has expressed a wish that we could obtain a single auxiliary to foxglove, as that then he should expect that not one case in five would terminate as ninety-nine in an hundred have hitherto done. I would propose this myrrh mixture of Dr. Griffiths, and vomiting twice a week, with the cupri sulphas, as mentioned in the preceding pages. A proper dose of the tincture of digitalis may be added to each of the myrrh draughts, and so be given together. This plan of proceeding I have adopted in several cases, and with mach seeming advantage.

Should the mixture not sit easy on the stomach, or be objected to on account of its nauseous taste, we may then form the myrrh and other ingredients into pills,[†] and give the digitalis in about an ounce of the infusion of quassia.

The cinchona bark has been employed in the ulcerated stage of phthisis; but if ever it proves serviceable, it can only be when the

* R. Myrrhæ Zj. Solve terendo in mortario cum Aquæ Alexiter. Simpl. Zvjss. Spirit. Pimentæ Zvj. dein adde. Petassæ Subcarbon. Zss Ferri Sulphatis gr. xij. Syrup. Zij. M.

ft. Mistura, in Haustus quatuor distribuenda, quorum unum capiat mane, hore quinta post meridiem, et hora decubitas.

+ B., Myrrh. Pulv. 3ij. Ferri Sulphat. Dj. Potassæ Subcarbon. 3j. Extract. Gentian. 3jss. Syrup. Simpl. q. s. M.

ft. Massa in pilulas LXX. distribuenda quarum sumat iij .- iv. ter in die.

ORDER I.

morning remissions of the fever are considerable, and the noon exacerbations well marked. In all other cases it will be likely to prove prejudicial.

The reason why pulmonary ulcers are prevented from healing, is their being constantly exposed to the air. It is remarkable that matter produced by suppuration may be concealed in the body many weeks, or even months, without producing hectic fever; but as soon as the wound is opened, so as to admit air to the surface of the ulcer, a hectic fever very quickly supervenes.

The suckling of children longer than is consistent with the mother's ability, is sometimes a cause of pulmonary consumption; but more particularly among the lower class of females, who are of a tender and delicate constitution. In such cases the cinchona bark given early in moderate doses, and merely as a tonic, is often attended with the best effect.

Where a disposition to consumption arises in consequence of any enfeebling evacuation, such as a considerable abscess, fluor albus, or the like, without any inflammation of the lungs having yet taken place, cinchona will likewise prove serviceable, and may be given as advised below.* After inflammation has come on, or ulceration has commenced, it would not fail to prove injurious, by increasing the cough and the tightness and oppression of breathing.

To counteract the effects of absorption, vegetable acids, such as oranges, and other fruits yielding an acid but not acrid juice, have been much recommended. When they do not affect the bowels they may be given freely with the powder of sarsparilla. Fresh subacid fruits, although supposed to be usually laxative, are often useful in the diarrhœa of hectics, by their antiseptic quality.

In this stage of the disease, as well as in the incipient, we are to obviate inflammation, and divert the matter, if possible, by means of blisters, issues, or a seton.

To palliate the cough, which is very apt to prove troublesome, and to assist the expectoration, we may have recourse to demulcents as before advised. If the patient's rest is much disturbed by night, we may employ opiates; and although they are supposed to increase the phlogistic diathesis, and in some degree to check the expectoration, still they amply compensate for these by the ease and sleep they procure.

In slow-hectic fever attended with frequent flushings and profuse night-sweats, and with much coughing and fetid purulent expectoration, Seltzer water will often in a high degree check the violence of perspiration, diminish the discharge from the lungs, and correct

 R. Potassæ Subcarbon. Bij. Succ. Limon. Zj. Decoct. Cinchon. Zv. M.
 ft. Mistura, cujus capiat Cochl, ij. bis terve in die.

R. Decoct. Cinchon. 3v. Liquor. Ammon. Acetat. 3j. M. ft. Mistura. its fetor; and under the operation of this medicine the patient will for a time be able to gain quieter nights, and a better appetite. Seltzer water mixes well with milk, and will not soon coagulate it; which mixture has been strongly recommended in cases of hectic fever with expectoration. In very irritable habits it may be highly necessary to dilute the water in this way, as in its simple state it might prove too powerful.

When the sweats are profuse, the infusum rosæ, with a sufficient quantity of diluted sulphuric acid, will be a good medicine to check them, and may answer instead of Seltzer water. When a diarrhœa arises, it is to be stopped by astringents combined with opium, as recommended under that head. For common drink, the patient may take the mistura cornu usti, and arrow-root.

By the consent between the intestines and skin, twenty grains of Armenian bole given on going to bed to hectic patients, will frequently check their tendency to sweat as well as to purge, and the more certainly if joined with one grain of opium.

The aphthous sores in the mouth which frequently arise in the latter stage of phthisis, are to be cleansed by washing, or rincing the fauces often with an infusion of cinchona, having a little borax dissolved in it. (See Cachexia Aphthosa.)

The strength is to be supported by food of a light nature, but which is at the same time highly nutritive; and the different exercises, such as sailing, and riding in a carriage or on horseback, but more particularly the latter, should be taken daily in fine weather. When the inflammatory diathesis is subdued, chalybeates, combined with myrrh and the carbonate of potash, may be given with much advantage. The liquor calcis will be a good menstruum for dissolving the myrrh.

Should we be so fortunate as to subdue the disease by the means which have been pointed out, it will be indispensibly necessary for the patient to persevere in employing the regimen recommended in the treatment of this complaint, for a considerable length of time after every symptom has disappeared; and he should return to his former manner of living with the utmost caution.

Some practitioners, from considering pulmonary consumption as entirely of a scrofulous nature, disapprove highly of the antiphlogistic plan, by bleeding and a spare diet, even in the first stage of the disease. Instead of these, they recommend a nutritious diet, consisting shell-fish and animal food ; the use of conium and sarsa in powder as medicines; warmth in the dress, by wearing flannel next to the skin, and at the same time heating the patient's room to the West India point, when he cannot remove to a warmer climate; the application of blisters, and frequent smart riding on horseback by way of exercise.

With regard to the remedies usually employed in the treatment of phthisis, Dr. Ferriar has observed, that the digitalis with the ferri sulphas, myrrh, cinchona and other tonics, may be most proper in those cases of consumption which arise from scrofula; while the

digitalis with opium, mucilaginous medicines, and diuretics may be opposed to the florid consumption.

CACHEXIA AFRICANA, OR NEGRO CACHEXY.

THIS disease, known by the name of mal d'estomac among the French, and by that of dirt-eating in our West India colonies, is frequently to be met with among negroes, but more particularly those imported from Africa. Mons. Sonnini makes mention, in his Travels through Egypt, that a propensity for eating earth is a disease frequently to be met with likewise among the Egyptians. Between it and chlorosis there is in many respects a great similarity; but they differ in this circumstance, that the latter only affects females, and that principally about the age at which menstruation ought to commence; whereas the former affects males as well as temales, and is often to be met with in children of six or seven years old, as I have seen happen in various instances.

Cachexia Africana evidently arises from a want of due energy or vigour in the system, induced by various debilitating causes, as grief and despondency, occasioned by their being separated from their famalies and friends, and reduced to a state of bondage; by poor diet, hard labour, and harsh treatment. With some the disease is however constitutional, and proceeds from general relaxation, a vitiated state of the stomach, and bad digestion. Negroes imported from the coast of Africa, who are of an inactive indolent habit, and children of lax fibres, and who have been badly nursed and afterwards neglected, are most liable to its attack.

Nostalgia, in which there prevails an unaccountable desire of returning to one's own country, is a disease somewhat similar to the negro cachexy. The Swiss are said to be particularly liable to it, and when taken into foreign service, very frequently desert from this cause. Its effects on the Africans are more violent, and not unfrequently impel them to dreadful acts of suicide. Sometimes it plunges them into deep and incurable melancholy, which induces the unhappy sufferers to end a miserable existence by a more tedious, though equally certain method, that of dirt-eating.

Cachexia Africana shews itself by a fondness for solitude, and an indulgence in grief and despondency; together with a loss of appetite, constant pain in the stomach, difficulty of breathing upon the least bodily exertion, paleness of the face and palms of the hands. whiteness of the tongue, with an appearance like stains of ink upon it, whiteness of the lips, drowsiness, inactivity, unwillingness to attempt and inability to perform motion, and general debility. The tunica adnata is of a glassy whiteness, the skin of an olive complexion and cold to the touch; the eyelids, face, and extremities show evident signs of an extravasation of water in their cellular membrane: and the unhappy sufferer can only breathe in an erect posture, from water being likewise collected in the chest and cavity of the abdomen. The stools are at the same time of a white or clay colour, the urine is scanty, and the pulse is always small, and generally becomes quicker as the night approaches.

In consequence of the vitiated state of the gastric juice and impeded digestion, a morbid acidity prevails, and a symptom arises from this cause, which with some has given name to the disease, viz. a habit of eating dirt, chalk, or whatever will obtund acrimony.

This vitiated action is propagated througout the whole alimentary canal; the lacteals are abraded by acrimonious fluids, and no longer possess the power of absorbing healthy chyle; hence the lymphathic glands become indurated and inflamed : the liver also is enlarged and of scirrhous hardness; the blood, poor, vapid, and colourless, no longer stimulates the heart and arteries to action; hence asphyxia and sudden death.

Fatal consequences usually attend this disease. On dissection, the stomach is often found much enlarged and thickened in its coats, the liver is of an increased size, scirrhous, and always preternaturally white; biliary concretions are sometimes met with in the gall-bladder; the bile is never of a healthy appearance, but usually of a thin watery consistence, and of a slightly yellow or fresh colour; the mesenteric glands are indurated and scirrhous, and polypous concretions are occasionally found in the heart.

The proper indications of cure seem to be, first, to strengthen the general system, and give due energy to the constitution; and secondly, to correct the morbid acidity which prevails.

To answer the first of these purposes, the patient must be allowed a generous and nutritive diet, consisting principally of animal food and wine, or weak fermented liquours. Cane juice boiled to the consistence of a thin syrup (as in in the first process of sugar-making) is also of a very restorative nature, and ought during crop-time to be allowed liberally. With a generous diet, the patient should be made to take moderate exercise daily, as a want of this will not fail to increase the general debility, and add to the disease. Warm clothing, with occasional frictions by means of flannels, will likewise be proper.

To assist the effects of these means, we must put the patient under a course of stomachic bitters, joined with aromatics, different preparations of the cinchona bark, with myrrh and chalybeates, as advised under the head of Dyspepsia.

The antihectic mixture of Dr. Griffiths (see Phthisis) will be likely to prove a most valuable remedy in this disease.

The second indication is to be answered by alkalies and absorbents, as likewise recommended under the head of Dyspepsia. The exhibition of an emetic of the cupri sulphas once or twice a week, as advised in phthisis, seems likewise proper.

When costiveness prevails, it ought to be removed by an use of some warm stomachic laxative, such as the tinctura rhei composita, or tinctura aloes composita.

If the disease has been of such standing as to be attended with

anasarcous swellings, besides using the means already recommended, we must have recourse to diuretics, as advised in dropsy.

Where it is accompanied with a retention of the menses, we must endeavour to promote these by calling in the assistance of emmenagogues. See Chlorosis.

In order that the depravity of appetite may not be indulged, the patient should be lodged in a room which has a boarded floor, and where he cannot possibly get any dirt: and when he goes out for exercise, he should be accompanied by an attendant, who will not permit him to eat it.

Dr. Chisholm, in his ingenious Essay on this disease,* says it is remarkable, that negroes, who are subject to it, have been much benefitted by living in a low situation, near marshes, which quickly prove fatal to whites; and he had long observed this before he formed any theory on the subject. He adds, perhaps the hydrocarbonic air may act as a cordial; it is perhaps the nervous æther itself. It has been remarked by medical writers, that the attack of remittent marsh fevers is frequently preceded by an unusual flow of spirits.

From my own observations during a long residence in the West Indies, I am ready to admit with Dr. Chisholm, that mountainous situations do not agree with cachectic negroes as well as low ones; but I cannot with him attribute the effect to the influence of marsh effluvia. Noxious vapours arising from stagnated waters and marshy grounds, acted upon by a powerful sun, prove, in warm climates, a never-failing source of disease under all circumstances, and under every condition of the body. The cachectic negro cannot endure the cold, chilling, and damp air of mountainous situation; but in a low one (the more remote from marshy grounds or stagnant waters the better) he feels warm and comfortable, and breathes a pure dry air, moderated in its temperature by the refreshing and reviving breezes which come off the sea.

CACHEXIA APHTHOSA, OR CHRONIC THRUSH.

CHRONIC thrush is a disease very frequently to be met with among the inhabitants of our West India colonies, many cases of it having occurred during my practice there, but which is likewise apt to prevail in those northern countries where the cold is combined with a considerable degree of moisture, or where the soil is of a very marshy nature. It may in some cases be considered as an idiopathic affection, but it is more usually symptomatic.

It shows itself at first by an uneasy sensation or burning heat

* See the New-York Medical Repository.

† The common species of aphtha, as principally affecting infants, is included among the diseases peculiar to them; but in Dr. Cullen's nosological arrangement it stands among the Exanthemata.

ORDER I.

CLASS III.

in the stomach, which comes on by slow degrees, and increases gradually in violence. After some time, small pimples, of about the size of a pin's head, appear on the tip and edges of the tongue, and these at length spread over the whole inside of the mouth, and occasion such a tenderness and rawness of the parts, that the patient cannot take any food of a solid nature ; neither can he receive any vinous or spirituous liquor into his mouth, without great pungency and pain being excited ; little febrile heat attends, but the skin is always remarkably dry and without the least moisture on it ; the countenance is pale, the pulse is smaller and more languid than in health, and a general coldness is felt over the whole body, but more particularly in the extremities.

These symptoms will continue probably for some weeks, the general health being sometimes better and sometimes worse, and then the patient will be attacked with acid eructations, and a vomiting of acrid phlegm, as likewise with a severe purging, which greatly exhausts his strength, and produces considerable emaciation of the whole body. After a little time, these symptoms cease and he again enjoys better health; but sooner or later, the acrid matter shows itself once more in the mouth, with greater virulence than before and makes frequent translations to the stomach and intestines, and so from these to the mouth again, until at last the patient is reduced to a perfect skeleton.

General relaxation, exposure to cold combined with great moisture, obstructed perspiration, and an acrimony of the humours, are supposed to be the causes which give rise to the chronic thrush. Elderly people and persons with a shattered constitution are most liable to its attacks.

Even at an early stage of the disease, it is often difficult to effect a permanent cure; but when it has been neglected, is of long standing, or has made its attack in an advanced period of life, it will most probably, after a time terminate fatally.

The principal appearances to be observed on dissection are the aphthæ, which extend through the whole of the alimentary canal. The muscles throughout the body are relaxed and flaccid, and their connecting cellular membrane is divested of any fat.

It will in all cases be advisable to begin the cure with giving a gentle emetic, to dislodge the acrid phlegm with which the stomach is usually loaded; and if any acidity prevails afterwards (which may be known by sour belchings attended with a degree of heat and pain,) a little magnesia, or a small quantity of the absorbent mixture* here recommended, may then be taken occasionally.

> B. Magnes. Corbonat. 2j. Aq. Puræ Zvss. Spirit. Cinnam. Ziij. Liquor. Ammon. 3j. M.
> Capiat Cochl. ij. pro re nata.

ORDER I.

Wherever we suspect the disease to have arisen, or to be kept up from the ingesta, then, besides an emetic, it may be right to cleanse the primæ viæ by some gentle cathartic; as the irritating matter, when permitted to accumulate in the alimentary canal, increases the morbid affection of the intestines. A combination of rhubarb with magnesia will be a proper laxative; manna and the cassia fistularis will likewise be suitable remedies. Medicines of this nature are however to be administered only in the first stage of the disease, as the risk of inducing excessive purging more than counterbalances the chance of advantage from them. In an advanced stage of the disease, where it is found necessary to evacuate the intestines, emollient clysters may be employed.

When the purging shows a tendency to become excessive, we should, in order to put a stop to it, have recourse to astringents joined with opiates, agreeable to the prescriptions below,* or as advised under the head of Diarrhœa; besides which, the patient should drink about a pint a day of the mistura cornu usti, or the same quantity of lime-water with an equal proportion of milk.

Where there is no tendency to excessive purging, opiates perhaps may be omitted, unless they be necessary to procure sleep. Where symptoms denoting a tendency to visceral inflammation show themselves, opiates would be improper.

With the view of determining the humours to the surface of the body, it will be right to give frequent small doses of some diaphoretic, such as the pulv. ipecac. compos.: and to assist their operation, flannel should be worn next to the skin. Should these fail in exciting a proper perspiration, and the patient continue to waste in flesh, a tepid bath may prove serviceable, and where a natural one can be procured, it ought to have the preference.

To remedy the inconvenience arising from the soreness of the mouth and tongue, these should be washed frequently with some kind of healing astringent gargle.[†]

When the rectum is affected, mild injections are proper, and

* R. Confect. Catechu Zij. Aq. Cinnam. Zij. —— Puræ Ziij. —— Tinct. Kino Zij. —— Opii M. xl. M. ft. Mistura cujus sumat Cochl. ij. vel iij. ter in die.

Vel

R. Mistur. Cretæ Ziv. Spirit Cinnam. Zj. Tinet. Catechu Zij. Opii M. xl. M.

- R. Infus. Rosæ Zvj. Aluminis Zjss. Mel. Optim. Zj. M. ft. Gargarisma.
- R. Zinc. Sulphat. gr. x. Aq. Rosz Zviij. M.
- R. Decoct. Hord. Comp. 3vj. Mel Rosæ 3j. Aluminis 3j. Tinet. Myrrh. 3ss. M.
- R. Sodæ Borae. Zjss. Aq. Fervent. Zv. Mellis Rosæ Zj. M.

produce effects similar to those of gargles in the fauces: they should consist of mild mucilaginous and gently stimulating decoctions, such as veal broth, boiled with rice and bruised turnips, or turnipradishes, which will likewise prove an excellent article of diet.

In the mildest cases of the disease, a decoction of the cinchona bark is often used internally, and with much advantage. In those cases where it puts on an alarming appearance, this preparation should be employed as a gargle, and the powder be administered in as large doses as the stomach will bear. If it excites a purging, a few drops of tinct. opii may be added to each dose.

The diet in this disease should consist only of such things as are light and nutritive; as milk, mucilaginous soups, jellies, preparations of barley, sago, rice, Indian arrow-root, plantains, bananas, &c. Port wine diluted with water may be used for ordinary drink.

To restore the lost vigour and tone of the system, astringent bitters, with chalybeates, myrrh, and other tonics, may be used as advised under the head of Dyspepsia, together with such moderate daily exercise as the strength will admit of. If the patient's circumstances will allow of his removing to a cold climate where the air is dry, he should do it before the disease becomes inveterate.

ORDER II.

INTUMESCENTIÆ.

SWELLING of the whole or a great part of the body externally.

I. INTUMESCENTIE ADIPOSE, OF FATTY SWELLINGS.

POLYSARCHIA, OR CORPULENCE.

CORPULENCE, when it arrives at a certain height, becomes an absolute disease. The increase of the omentum particularly, and the accumulation of fat about the kidneys and mesentery, swell the abdomen, and obstruct the motions of the diaphragm; whence one reason of the difficulty of breathing, which is peculiar to corpulent people; while the heart and the large vessels connected therewith, are in like manner so encumbered, that neither the systaltic nor subsultory motion can be performed with sufficient freedom, whence weakness and slowness of the pulse; but when the whole habit is in a manner overwhelmed with an oily fluid, the enlargement of the cellular interstices will necessarily interrupt the general distribution and circulation throughout the nervous and vascular systems, impeding the action of muscular fibres, and producing insensibility, somnolency, a disposition to apoplexy, and death.

The general exciting cause of obesity, independent of peculiarity

CORPULENCE.

of habit, is certainly a free indulgence of the appetite in the use of nutritive food and fermented liquors, since it is only among those who enjoy the means of obtaining the comforts of life without hard labour, that this state is observed. The citizen in easy circumstances, the indolent rector, the opulent farmer (and especially their wives who enjoy their feeding without anxiety or much exercise) the masters and mistresses of well frequented inns, and the sergeants of regiments in peaceable quarters or of the militia, &c. are those whose rotundity of belly, marks the superabundance of their ingesta, and who upon the least exertion perspire and wheeze under a load with which they have voluntarily encumbered themselves.

When a person of a constitution which is predisposed to obesity, is enabled to indulge in good feeding, leads a calm indolent life, free from mental inquietude, and sleeps much, corpulence generally ensues. The causes of corpulence being thus well understood, the means of prevention and removal are not less obvious : in this the patient must in a great degree minister to himself: the prevention and cure will depend upon the proper regulation of his diet, exercise and sleep. Medicine will only be necessary to obviate particular symptoms, or diseases arising from, or connected with it.

The disease frequently however steals on so imperceptibly, that it becomes invererate before people begin to think of pursuing any means for obviating it.

To get rid of too much fat without any injury to the constitution, the patient should in a very gradual manner diminish the usual quantity of his aliment, taking less nutritious substances for food; he should drink as little as he can with ease to his sensations, and particularly of malt liquors; he should use regular and daily active exercise; abstain from suppers; take short rest; sleep but few hours, and rise early every morning. To assist these means, and compress the bowels (increasing their absorption probably thereby,) he may put a proper bandage on the belly, so that it can be tightened or relaxed with ease. An under-waistcoat with two or three rows of buttons will answer this purpose very well. By a rigid pursuance of these means for a due length of time, I have no hesitation in affirming, that the most corpulent and unwieldy man may be reduced within moderate bounds with an acquisition of health, strength, and vigour both of body and mind.

The case of Mr. Thomas Wood, Miller, which is published in Vol. 2d. of Medical Transactions of the College of Physicians, is strongly illustrative of what may be accomplished in circumstances of the greatest corpulence, and diseases consequent thereon, by a rigid adherence to the plan just recommended.

As medicines, diaphoretics, with an occasional use of moderate purging, have been employed. Soap is recommended to melt down and facilitate the absorption of the fat in corpulent people; but, probably, the potassæ subcarbonatis would be more powerful. Diuretics might possibly be used with advantage. The aërated alkaline

CLASS HI.

water, which is supposed to render the fat more fluid at the same time that it determines to the kidneys, may be taken by the patient for his ordinary drink.

Vinegar and lemon-juice are too frequently used by young women to reduce corpulence; but an excessive use of acids is apt to destroy the digestive powers, and in the end to bring on a train of dyspeptic complaints.

Before I take leave of the subject, it seems necessary to observe that every practice for the prevention or removal of corpulence must be entered upon gradually, and persevered in with caution, for not a few, anxious to obviate this affection hastily by a free use of acids and other improper means, have fallen martyrs to their imprudence.

II. INTUMESCENTIÆ FLATULOSE, OR FLATULENT SWELLINGS.

EMPHYSEMA.

THIS disease consists in a collection of air in the cellular membrane. In general it is confined to one place; but in a few cases it spreads universally over the whole body, and occasions a considerable degree of swelling.

It sometimes arises spontaneously, which is however a rare occurrence, or comes on immediately after delivery, without any evident cause; but it is most generally induced, by some wound or injury done to the thorax, and that affects the lungs; in which case, the air passes from these, through the wound, in the surrounding cellular membrane, and from thence spreads sometimes over the whole body.

Emphysema is attended with an evident crackling noise, and elasticity upon pressure : and sometimes with much difficulty of breathing, oppression, and anxiety.

We are to consider it as a disease by no means unattended by danger: but more probably from the causes which give rise to it, than any hazard from the complaint itself.

The intentions of cure which we should have in view must be, first, to remove the causes of the disease; secondly, to relieve the urgent symptoms; and thirdly, to evacuate the collected air.

To answer the first of these, the assistance of surgery will be necessary, as arising most commonly from a wound or other injury done to the thorax, which at the same time affects the lungs, as in the case of a fractured rib, the ragged edges of which penetrate the pleura and substance of the lungs, and thereby admit of an extravasation of air into the cellular membrane. In such cases the air is to be evacuated by scarifications into the cellular membrane in different parts of the body, as circumstances may require, assisted by proper pressure with the hand.

Violent dyspnœa and anxiety are to be relieved by bleeding and

ORDER II.

laxatives; and the pain and uneasiness arising from the distention, by relaxing applications to the skin, such as the unguentum cetacei.

TYMPANITES, OR TYMPANY.

TYMPANY consists in a violent distention either of the intestines or cavity of the abdomen, by wind. In the former instance it has been supposed to arise from the sudden suppression of diarrhœa, or dysentery, or as a consequence of febrile diseases, or the sudden drying up of long-continued discharges; from cutaneous eruptions, or a use of crude vegetable aliment; and in the latter from an erosion of the intestines, the effect also of preceding complaints.

Tympanites intestinalis sometimes comes on suddenly, at others it is more slow in its progress, and preceded (be the cause what it may) by great flatulency, borborygmi and a frequent expulsion of the air upwards and downwards, attended with colic pains. As it advances, the abdomen becomes considerably distended, and retains the same figure under every variation of position. The swelling does not yield much to pressure, and in what it does it soon recovers its former state; it feels very elastic, but no fluctuation can be perceived. The urine at first is not altered either in quantity or quality; but in the advanced stage of the disease a change takes place in both respects, and dysuria and even ischuria sometimes comes on. The body is usually very costive, the appetite is impaired, thirst, heat, and pyrexia attend, and general emaciation ensues.

In time, the respiration becomes difficult, with much anxiety and cough; the strength is exhausted, the belly is enormously swelled, and the patient is not unfrequently destroyed in consequence of supervening gangrene.

In tympanites abdominalis, the swelling is more equal than in the former species, the tension greater; it is more elastic, and, upon percussion, sounds like a drum or bladder filled with air. Moreover, there are no discharges of flatus.

Tympanites is easily to be distinguished from ascites, by the absense of fluctuation, by the tense feel of the abdomen, by the quick re-action of the parts after removing the pressure of the finger, by the frequent desire to belch, and by the state of the bowels, and urine, at the commencement of the disease.

It is, almost in every instance, an obstinate and dangerous discase, slow in its symptoms, marking a total relaxation of the system, and therefore it frequently terminates in dropsy, showing the same emaciation of countenance, dry cough, and hectic state in the end. An unimpaired constitution with frequent explosions of flatus showing that the air is contained within the intestines, may be regarded in a favourable light.

When the wind is confined within the entestines, its evacuation

is to be attempted by introducing an unarmed clyster-pipe up the rectum, and keeping it there for some time, so as to take off the resistance of the sphincter: and by giving carminatives, essential oils, spice, and stomachics, which may be joined as in the following forms,* or as advised under the head of Dyspepsia; and when costiveness prevails, by an occasional use of laxative medicines, joined with aromatics and essential oils, or clysters[†] frequently repeated.

Should these gentle means fail in procuring sufficient evacuations, we must then employ active purgatives; ‡ and where there is great irritability of the stomach, with nausea, and frequent vomiting, it will be advisable to give them in the form of a pill, as being most likely to be retained. If the disease resists all our endeavours, and the bowels continue obstinately costive, with increasing distention, thirst, heat, and other symptoms of pyrexia, we should then have recourse to the lancet, in order to guard against supervening inflammation and its consequences. It is only in acute attacks, however, that we need dread such a termination.

Antispasmodics of the strongest kinds, such as assafætida, æther, &c., with infusions of horseradish and ginger, together with chalybeates, are remedies which have sometimes proved useful in tympanites, and therefore should not be neglected.

To excite the action of the distended intestines, it has been recommended, along with these remedies, to apply cold substances, such as iced water or snow, to the belly, after which it is to be bandaged tight with flannel. A case of severe tympanites some time ago came under my care, wherein very great benefit was de-

⁸ R. Pulv. Cinnam. Comp. Extract. Gentian. ãã gr. x. Ol. Anisi M. ij. Syrup. Zingib. q. s. M. ft. Bolus 4ta quaq. hora sumendus cum Cochl. magnis duobus Misturæ se- quentis.	 + B. Sem. Anis. Contus. 3üj. Flor. Athemidis 3ss. Coque ex. Aq. Fontan. Ojss. ad 3xij. Colat. adde Sodæ Sulphat. 3ss. Ol. Tercbinth. 3ij.—3ss. M. ft. Enema.
R. Aq. Menth. Pip. Misturæ Camphoræ ää Zijss. Spirit. Ætheris. Sulph. Ziss. Tinct. Card. C. Zss. M. Ved	‡ R. Tinct. Sennæ Comp. Zj. Jalapæ Zij. M. ft. Haustus. Vel
R. Infus. Cort. Cinchon. Zj. Tinct. Cardam. C. Spirit. Pimentæ ää Zij. Lav. Comp. Zss. M. ft. Haustus. Vel	 B. Pulv. Jalapæ Dj. Hydrargyr. Submur. gr. v. Ol. Essent. Anisi M. iij. Syrup. Simpl. q. s. M. fiat Massa in Pilulas v. pro dos distribuenda.
 R. Infus. Cort. Cascaril. 3j. Tinct. Columb. Spirit. Carui ãã zij. Ol. Anis. (supr. sacch. instil.) M. ij. M. ft. Haustus. 	Vel R. Extract. Colocynth. C. Jj. Hydrargyri Submur. gr. v. Ol. Carui M. iij. M. et in Pilulas v. divid. pro dos.

ORDER II.

rived from the frequent application of pounded ice to the abdomen. It is probable that frictions with turpentine, oils, the linimentum ammoniæ fortius, or the linimentum camphoræ and the hand, might afford some relief, and excite the intestines, when assisted by pressure and other proper means, to discharge the accumulated air. The application of a warm stimulating plaster, or even a blister, may be tried if these means fail.

It has been proposed as a query,* whether the cold bath continued long enough to become antispasmodic and relaxant, might not produce good effects in this disease, as well as in trismus?

To afford relief in desperate cases, where the air is diffused in the cavity of the abdomen, it may be necessary to have recourse to the operation of paracentesis or tapping with a small trocar. In this case, tonics will likewise be advisable.

During the continuance of the disease, that aliment which is least apt to prove flatulent, should be taken, and such things be given as will check the fermentation of the food. The mineral acids, and small quantities of ardent spirits, will have this effect.

Should we be so fortunate as to remove the disorder, the patient must pay particular attention to his diet, avoiding all food of a flatulent nature, and using only such as is light and easy of digestion. He is at the same time to guard against costiveness, by an occasional use of some stomachic aperient, and to invigorate his body by gentle exercise, and the other tonic means advised under the head of Dyspepsia.

III. INTUMESCENTIÆ AQUOSÆ, OR WATERY SWELLINGS.

HYDROPS, or DROPSY.

DROFSY is a preternatural or morbid accumulation of a serous or watery fluid in some part of the body, impeding or preventing the functions of life, and receives different appellations, according to the particular situation in which it is lodged.

When it is diffused through the cellular membrane, either generally or partially, it is called anasarca.

When it is deposited in the cavity of the cranium, it is called hydrocephalus.

When in the chest, hydro-thorax, or hydrops pectoris.

When in the cavity of the abdomen, ascites.

In the uterus, hydrometra; and within the scrotum, hydrocele.

Water is likewise encysted in the ovarium now and then, and is named ascites ovarii.

Infants, youth, and adults, are equally liable to these effusions in the various cavities of the body.

A modern writer + having remarked that in many cases of dropsy.

See Dr. Temple's Practice of Physic, page 234.
 See Observations on the Nature and Cure of Dropsy by J. Blackall, M. D.

the urine possesses the property of being coagulated by heat, instead of classing dropsical affections according to their situation, has divided them into those with coagulable, and those with uncoagulable urine.

The causes of these diseases are, a family predisposition thereto, frequent salivations, excessive and long-continued evacuations, a free use of spirituous liquours (which never fail to destroy the digestive powers,) scirrhosities of the liver, spleen, pancreas, mesentery and other abdominal viscera; preceding diseases, as the jaundice, diarrhœa, dysentery, phthisis, asthma, gout, intermittents of long duration, scarlet fever, and some of the exanthemata; a suppresssion of accustomed evacuations, the sudden striking in of eruptive humours, ossification of the valves of the heart, polypi in the right ventricle, aneurism in the arteries, tumours making a considerable pressure on the neighbouring parts, permanent obstruction in the lungs, rupture of the thoracic duct, exposure for a length of time to a moist atmosphere, laxity of the exhalents, defect in the absorbents, topical weakness, general debility, and whatever powerfully disposes the body to a state of relaxation.

Diminished absorption and increased effusion, or both united, may be considered as the proximate causes of the different species of watery swellings.

ANASARCA, OR DROPSY IN THE CELLULAR MEMBRANE.

THIS species of dropsy shows itself at first with a swelling of the feet and ankles, towards evening, which for a time disappears again in the morning. The tumefaction is soft and inelastic, and when pressed upon with the finger, retains its mark for some time, the skin becoming much paler than usual.

By degrees the swelling ascends upwards, and occupies the thighs and trunk of the body, and at last, even the face and eyelids appear full and bloated. When it has become pretty general, the viscera are affected in a similar way; the cellular membrane of the lungs partakes the affection, the breathing then becomes difficult, and is accompanied by cough, and the expectoration of a watery fluid; the urine is small in quantity, high-coloured, and deposits a reddish sediment; sometimes, however, it is of a pale whey colour, and more copious; the belly is costive, the perspiration much obstructed, the countenance yellow, and a considerable degree of thirst, with emaciation of the whole body prevails. To these symptoms succeed torpor, heaviness, and a slow fever.

In some cases the water oozes out through the pores of the cuticle; in others, being too gross to pass by these, it raises the cuticle in small blisters; and sometimes the skin, not allowing the water to escape through it, is compressed and hardened, and is at the same

time so much distended, as to give the tumour a considerable degree of firmness.

The disease is always to be regarded as admitting more readily of a cure, when it arises from topical weakness or general debility, than when it has been occasioned by visceral obstruction; as likewise when recent, than where it has been of long continuance. The skin becoming somewhat moist, with a diminution of thirst, and an increase in the flow of urine, are to be regarded as very favourable symptoms. In some few cases, nature makes powerful efforts of her own accord, and the disease goes off by a spontaneous crisis, either by a vomiting, purging, or an unusual discharge of urine; but this does not often happen. Concomitant organic disease, great emaciation, erysipelatous inflammation, much drowsiness, petechiæ and echymosis, hæmorrhage, febrile heat, great thirst, and a quick small pulse are very unfavourable symptoms.

On opening the bodies of anasarcous persons after death, the whole of the cellular membrane is found distended with an aqueous fluid; the glands and the liver indurated and often suppurated; and there are ossifications as well as polypi in the larger bloodvessels. The consistence of the blood itself is more or less altered according to the degree of the disease, and the intensity of its causes. The effused fluid is for the most part serous.

In the cure of anasarca we are to keep in view the three following indications :

1st, To remove the remote causes of the disease :

2dly, To evacuate the serous fluid already collected : and,

3dly, To restore the tone of the system, and strengthen the general habit.

In dropsical cases we should always carefully investigate whether the disease is an original one, or prevails as a symptom of some other; for by removing the cause we shall often be enabled to perform a cure. For instance, if it has arisen as the consequence of intemperance, a free use of spirituous liquors, exposure to a moist atmosphere, or the having had recourse to large evacuations, particularly by bleeding, these ought carefully to be avoided in future; or if it has proceeded from long-continued intermittents, obstructions in the abdominal or thoracic viscera, and the like, these should be obviated.

In the treatment of anasarcous swellings arising from the pressure of a tumour on some large lymphatic, the only thing that can be done is to remove it. When weakness of a limb, in consequence of a sprain or some contusion, has given rise to these swellings, the best method of cure will be to support the weakened parts, either with a laced stocking or a flannel roller, to prevent their yielding to distention, till in the course of time, and by the effects of cold bathing and moderate frictions, they recover their natural tone.

When œdematous swellings come on in consequence of any of the lymphatic vessels of a limb being cut, as sometimes happens in extirpating indurated glands from the axilla, small punctures made in the under part of the limb will afford immediate relief.

The treatment of the diseases on which dropsy may depend, has already been pointed out in various parts of this treatise, each under its distinct head; but unfortunately it may, and does sometimes depend on diseases which are incurable, such as polypi of the heart, ossifications of its valves and great vessels, erosions of the thoracic duet, and scirrhosity of the liver, spleen, &c. In such cases, medicine will avail but little.

To answer the second indication, of evacuating the serous fluid already collected, we must either have recourse to openings made immediately into the cellular membrane, or we must endeavour to excite certain serous excretions.

The openings most frequently used in anasarca are either slight scarifications or small punctures. In having recourse to these, we should however take care to avoid them in parts that are dependent, and they should be made so superficial as to extend to no greater depth than the cellular membrane, as deep incisions in dropsical parts are very apt to become gangrenous. To promote a discharge of the water by the several orifices, the parts may be bathed three or four times a day with some kind of emollient fomentation.*

At an early stage of dropsy, issues made with caustic below one or both knees, have sometimes been employed to evacuate the water from the upper parts; but they are by no means so safe as small punctures or slight scarifications, and if inserted in parts that have lost their tone, might terminate in gangrene.

With the like intention of drawing off the water from anasarcous limbs, blisters have sometimes been applied; but the objection which has been urged against the use of issues, applies equally to these, and therefore they should be resorted to with great circumspection and caution.

The application of colewort-leaves to the legs and feet of anasarcous persons, is another way which has been proposed for drawing off the water; but although they become imbued with moisture, still their effect is too triffing to be depended upon.

An excitement of the different excretions is the other mode which has been proposed for carrying off the fluid diffused throughout the cellular membrane. This is to be done by emetics, purgatives, diaphoretics, and diuretics, all of which by their evacuating effects, tend to increase the power of the absorbents.

Emetics+ have been much administered in dropsical cases, under

* R. Fol. Malvæ. Flor. Anthemidis ää Žjss. Aq. Fontan. Oiv. Paulisper Coque, et Cola pro fotu.

+ B. Vini Antimonii Zjss. Vel

- R. Oxymel. Scillæ 3vj. Vin. Ipecac. 3ss. M. ft. Haustus.
- R. Oxymel. Scillæ Zj. Antimon. Tartarizat. gr. j. Aq. Menth. 3ss. M. ft. Haustus.

the supposition that they greatly promote absorption, and in many instances they have certainly been attended with a very good effect. To employ them, however, with advantage, we ought to repeat them frequently. If they are found to weaken the patient, without procuring any mitigation of the disorder, we should then desist from using them.

An emetic of the cupri sulphas as advised under the head of Phthisis, or below,* appears to be the most proper, as having less tendency to exhaust, than any other used in common.

Purgatives are likewise much employed in dropsical cases, with the view of carrying off a portion of the water by stool, and of exciting absorption; and as the stimulus of those which are of a drastic nature† is most readily communicated to the system, so these are more generally used than those of a mild kind. The potassæ supertartras is, however, a purgative of this nature, which has been given with considerable success, but it is more usual to combine it with some of the drastics, such as jalap, elaterium, scammony, and gamboge,‡ than to give it alone. Evacuants, particularly of the drastic kind, are however, only admissible and useful where the habit is indolent, and the dropsy extensive, without much local determination.

To administer purgatives with the greatest advantage, they ought to be repeated at as short intervals as the patient can bear; for when purging is not carried to the degree of quickly exciting ab-

- R. Cupri Sulphat, gr. v. ad x. Pulv. Ipecac. gr. iv. M. ft. Pulv. secundo vel tertio quaq. mane sumendus.
- R. Scammon. gr. xij. Hydrargyr. Submur. gr. v. Potassæ Supertart. 3ss. Pulv. Zingib. gr. v. M. ft. Pulvis pro dos.

R. Pulv. Jalapæ. Scammon. ää xij. Cinnam. Comp. gr. x. M. ft. Pulvis.

Vel R. Gum. Gambog. gr. iij. Terito bene cum Tinct. Sennæ Comp. Zss. et adde Jalapæ Zij. Syrup. Zingib. Ziij. M. ft. Haustus.

R. Elaterii gr. j. ad iij. Pulv, Zingib. gr. x. Ol. Junip. M. iij. Syrup. Simp. q. s. M: ft. Bolus. R. Extract. Colocynth. C. Jj. Elaterii gr. j. Ol. Caryophil. M. ij. M. fiant Pilul. v. pro dos.

Vel

- ‡ R. Potassæ Supertart. Ziij. Gambog. gr. ij. Pulv. Nuc. Mosch. gr. x. M, ft. Pulvis.
 - Vel
 - B. Elaterii gr. i.—ij. Potassæ Supertart. Zij. M.
 ft. Pulvis pro dos. sumendus.
- § R. Potassæ Supertart. Zj. In Chartul. iv. distribuend. Capiat unam 3tia quaq. hora.

Vel

- B. Potassæ Supertart. Zij. Pulv. Zingib. Zj. Svrup. Simpl. g. s. M.
- Syrup. Simpl. q. s. M. ft. Electuarium de quo capiat æger Cochlearia duo minima omni quadrante hora donec alvus copiose respondeat.

sorption, the evacuation weakens the system, and thereby increases the afflux of fluids to the hydropic parts.

Diaphoretics are another class of medicines which have been employed in dropsy. In a few instances, sweating may perhaps have produced a good effect; but in general, it proves inefficacious, and only tends to add to general debility. On this account, diaphoretics are not much employed in dropsical cases, particularly where there is great weakness, and general relaxation of the system. Should the practitioner wish to make trial of them under the failure of other remedies, he can administer them as here* advised, directing the patient at the same time to be laid between blankets, with a shirt and trowsers of flannel next to his skin, and to drink plentifully of tepid liquors, of which none probably may be more proper than mustard-whey.

Another method of promoting a diaphoresis, and of thereby increasing absorption from the cellular membrane, is by warm air, or by warm steam. If the swelled legs of a dropsical patient are enclosed in a box, the air of which is made warm by a lamp or two, a copious sweat is soon produced by the increased action of the capillary glands, which is seen to stand on the skin, as it cannot readily exhale in so small a quantity of air, which is only changed so fast as may be necessary to permit the lamps to burn. At the same time, the lymphatics of the cellular membrane are stimulated by the heat into greater action, as appears by the speedy reduction of the tumid legs.

Possibly it might be well worth trying an experiment upon a person labouring under a general anasarca, by putting him into a room filled with air heated to about 120 degrees, which would probably excite a copious general diaphoresis, and an universal cellular absorption, both from the lungs and every other part. That air of so great a heat may be borne for many minutes without much inconvenience, has been demonstrated by the experiments made in heated rooms by Dr. Fordyce.

Another experiment of using warmth in anasarca and other diseases, might be, by immersing the patient in warm air, or in warm steam, received into an oil-skin bag, or bathing tub of tin, so managed, that the current of warm air or steam should pass round and over the whole of the body, except the head, which might not be exposed to it; and thus the absorbents of the lungs might be in-

R. Pulv. Ipecac. C. gr. xij. Confect. Rosæ q. s. M. ft. Bolus tertia hora sumendus. Vel

B. Camphoræ gr. v. Pulv. Antimonial. gr. ij. Confect. Aromat. gr. xij. M. ft. Bolus. Vel

- R. Pulv. Jacobi gr. v. pro dos. Vel
- B. Liquor. Ammon. Acetat. 355.
 Aquæ Puræ 3j.
 Vin. Antimon. M. xxx.
 Spirit. Ammon. Aromat. M. xx.
 Syrup. Zingib. 3ij. M.

ft. Haustus.

duced to act more powerfully by sympathy with the skin, and not by the stimulus of heat.*

By employing stimulants, we sometimes are able to increase the action of the absorbent vessels, and thereby occasion watery fluids to be absorbed from their cavities. As such, mercury has sometimes been made use of; but it is apt to leave a great degree of weakness behind it, and to prove thereby highly prejudicial. If mercury will cure the disease on which dropsy depends, then it will be a proper remedy, but not otherwise.

The parts affected with dropsy have been stimulated by rubbing them very well every morning with warm dry flannels; and the practice is certainly productive of a very good effect. Ammoniated liniment, and such other stimulating applications, can only prove useful in partial dropsies.

To remove swellings of the legs proceeding from a deficient action of the absorbents of the lower extremities, a warm saline pediluvium has often been used with success. The quantity of sea-salt should be about one thirtieth part of the water, which with about one-eightieth part of the sulphate of magnesia, or bitter cathartic salt, constitutes the medium strength of the sea-water round this island. In such a pediluvium, the legs should be immersed for half an hour every night for a fortnight, at the heat of about 96 or 98 degrees.

Dr. Reid, in his Treatise on Sea-bathing, recommends an universal warm bath of sea-water in œdematous swellings, and apparently has employed it with success. He advises friction at the same time to be diligently used in the bath on the tumid limbs, taking care always to rub them from their extremities towards the trunk of the body, and not in the contrary direction, as in this way the progress of the fluids in the absorbent system must be most facilitated, though these vessels are furnished with valves to prevent its return. In a warm bath of sea-water the stimulus of the salt is added to that of the heat.

The evacuation which will be attended with the least danger of inducing debility, and at the same time with the best effect, is the excretion by the kidneys; and it is on this account that diuretics are more generally employed in all cases of dropsy, than any other class of medicines. Even these often fail, however; but not unfrequently, we may presume, from their use being discontinued too soon.

Of the class of diuretics, none seems to be more active than the digitalis. Its power of increasing the discharge from the kidneys, and of succeeding in effecting a cure of dropsical affections, in consequence of the increased evacuation produced by it, has of late been clearly ascertained in a great variety of instances. On account

• This and the former experiment have been proposed by the late Dr. Darwin. See yol. ii. of his Zoonomia, article iv. Sorbentia.

CLASS III.

of its acting powerfully on the nervous system, destroying its mobility, and weakening the vital powers by repressing arterial action, it has, however, by some practitioners, been thought an improper remedy in dropsy; but even large doses of it have been given in this disease without any of those uncontrollable and dangerous effects which are said to deter many from its use, being observed to ensue.

It is a circumstance of curious and interesting moment, not perhaps very generally known, that a relaxed, weakened, and depressed state of the system, is the most favourable for displaying the full effects of digitalis. Dr. Withering* had early pointed out the fact, that in persons of tense fibres and great natural strength, labouring under ascites or anasarca, the digitalis seldom succeeded; and that, on the contrary, where the pulse was found feeble, or intermitting, the anasarcous limbs and body soft and yielding, the countenance pale, and the skin cold, the diuretic powers of the plant were more conspicuous.

We are informed by Dr. Maclean[†] that these observations fully accord with those which he made, and he adds that it seldom succeeds in those of a fat corpulent habit with a dull sluggish irritable fibre, while it speedily relieves those of a weak, delicate, irritable constitution, with a thin, soft, smooth skin, which in the anasarcous limb, is transparent.

When the urine is not serous, I have perceived that digitalis usually fails of success; on the contrary, I have found it to succeed where the habit was not entirely depraved, or the substance of the viscera not affected. When the organs of digestion fail, and there is frequent sickness or diarrhœa, and the bad habit of body is more remarkable than the extent or seat of the dropsy, its use has appeared to be injurious.

It may not here be unworthy of notice, that where the foxglove is given in such doses as to excite nausea, or to produce an evident narcotic effect, it does not then operate as a diuretic. In a long use of it, its narcotic effect seems to preclude its action as a diuretic. A diarrhœa supervening on the use of this remedy, is likewise found to stop its diuretic effect.

If the digitalis does not answer within the first fortnight, the best way will be to change it for some other diuretic; as it not unfrequently happens, that where we have failed with one remedy of this class, we shall be successful with a second or a third. No class of medicines is so uncertain in their effect as this, and it will often occur that a diuretic of very inferior expectation, will procure the effect we wish, after a failure of those which rank highest in power.

In employing the foxglove in dropsy, we may give it either in in-

* See his Essay on Digitalis, p. 189.

+ ----- Enquiry into the Nature, &c. of Hydrothorax, p. 251.

ORDER II. DROPSY IN THE CELLULAR MEMBRANE.

fusion or saturated tincture, as mentioned under the head of Phtisis; or we may give it in substance,* washing it down with a teacupful of any diuretic infusion.

The digitalis lutea has been found by Dr. Careno, of Vienna, to possess stronger diuretic powers than the digitalis purpurea, and without producing any of the usual noxious effects. He tells us[†] that he has succeeded in curing many dropsies with the digitalis lutea after the other species had failed.

The potassæ supertartras is another diurctic which is often employed in dropsical affections with a very happy effect. As possessing no deleterious qualities, and being easily managed by practitioners of the smallest judgment, a preference over the digitalis has been given to it by some. Whether it possesses as great an antihydropic power, has not been satisfactorily ascertained. The experiments of Dr. Home‡ and Dr. Ferriaro seem to assure us that it does; but from my own experience I am induced to conclude that it does not.

In some cases, however, the potassæ supertartras diminishes the swellings very speedily. It produces and increase of urine with watery stools; and for the most part lessens the patient's size more quickly than the increase of urine would lead us to expect. When it is likely to prove successful, it usually operates very early, producing, in general, an increased flow of urine within twenty-four hours; but its salutary effects have been known to have been delayed to the end of the third or fourth week. It is given in doses of from two drachms, to one or two ounces a-day, as by habit it loses a great deal of its effect. When the quantity is considerable, it will be best to divide it into three or four doses, instead of taking it all at once, which few stomachs will bear. In conjunction with gamboge, as before advised, it forms a powerful medicine, and, according to circumstances, may be made either to assist or take the lead of the digitalis.

From a junction of the potassæ supertartras with digitalis or squills || or both (See hydrothorax) interposing purgatives occasionally, the greatest advantages have been derived in some cases which occured in my practice.

+ See Memoirs of the Royal Academy of Berlin for 1794-5.

‡ Clinical Observations, Experiments, &c. 349.

§ Medical Histories and Reflections.

* R Pulv. Digital. Purp. gr. j.—jss. Confect. Aromat. gr. x. M. ft. Bolus mane vespereque sumendus.

R. Potassæ Supertartrat. 3ij. Pulv. Cinnam. Comp. gr. v. Digitalis gr. ss-j M. ft. Pulvis ter in die sumendus. R. Pulv. Digitalis. gr.—ss.—j.
 — Scilla gr. j.
 Potassæ Supertart. 3ij. M.
 ft. Pulvis ter in die adhibendus.

Vel

A total abstinence from drink has long been considered as highly necessary in all cases of dropsy: but in many instances the practice has been carried to a considerable length without any advantage. It seems, however, to have fallen a good deal into discredit, as large quantities of a watery liquors are often now allowed, where diuretics, but more particularly the potassæ supertartras are given. This mode of treatment seems indeed by far more proper than the former, as these medicines can hardly be carried in any quantity to the kidneys, without being accompanied with a large portion of water. When, upon a fair trial, the quantity of urine is not found to be increased by drinking water or other watery liquors,* their use may in that case be discontinued.

The different preparations of squill[†] have been used very much in dropscical cases; but although this medicine hase sometimes been attended with a good effect, still the advantages to be derived from it are by no means so certain as those we usually obtain from the digitalis or potassæ supertartras. A combination of squill and the

ORDER 11. DROPSY IN THE CELLULAR MEMBRANE.

submuriate of mercury* has been tried, but it has not been found to diminish the swellings in proportion to its diuretic effect.

The spiritus ætheris nitrici⁺ is another diuretic, and may be combined with other medicines of this class.

A decoction of green broom, drank in large quantities, is also a diurctic of considerable powers, particularly in anasarcous cases. It may therefore be used with the other remedies, which have already been advised.

Bacher's pills‡ (which consist principally of hellebore) are among the diuretics often employed in dropsy. Whenever they produce a discharge of water, they diminish the swellings; but in cases of long standing they evidently weaken the patient, however cautiously given.

The tobacco tincture is another remedy which has in some instances proved highly diuretic, when others have failed. Its use has been recommended by the late Dr. Fowler, of Stafford. Various other medicines are to be included in the list of diuretics, which may be resorted to in cases of need.

⁶ R. Piłul. Scillæ gr. vj. Hydrarg. Submur. gr. ¹/₄. ¹/₂. M. fiant pilulæ duæ nocte maneque capiendæ.

- R. Liquor. Ammon. Acetat. 3ss. Aquæ Fœnicul. 3j.
 Spirit. Æther. Nitrici 3jss.
 Lav. C. 3ss.
 Syrup. Zingib. 3jj. M.
 - ft. Haustus ter in die capiendus. Vel
 - R. Decoct. Hordei Zjss. Spirit. Junip. C. Zij. Æther. Nitrici Zj. Oxymel. Scill. Zij. M.
 - ft. Haustus.
 - R. Fol. Digital. Purp. 3ij. Aq. Bullient. Oss. Post horas duas Cola. et adde

Vel

- Spirit. Ætheris Nitrici Zj. M. Capiat Cochl. larg. ij. 4tis horis.
- R. Extract. Helleb. Nigr. Myrrh. Solut. ää 3ss. Pulv. Card. Benedict. 3jss. M.
- ft. Massa in Pilul. singul. gr. 12 distribuenda quarum sumat v. pro dos. 6ta quaq. hora.
- § R. Fol. Tabaci 3ss. Aq. Bullient. 3vj. Spirit. Vin. 3j. M. Capiat M. lx. ad cxx. pro dos:

R. Tinet. Tabaci. Spirit. Æther. Nitr. ää 3ij. Oxymel. Scillæ 3ss. Aq. Fœnicul. 3iij. M.

Capiat Cochleare medium ter quaterve in die.

Vel

R. Confect. Aromat. Jj. Aq. Pimentæ Zjss. Liquor. Potassæ Subcarb. M. xxx. ad. Zj. Spirit. Junip. Zij. M. ft. Haustus ter die sumendus.

Vel

R. Aq. Fænicul. Zjss. Tinct. Lyttæ M. xx. Spirit. Æther. Nitric. Zss.—3i. Syr. Cort. Aurant. Zij. M. ft. Haustus.

Vel

- R. Millep. Præparat. 3ij. Sapon. Venet. 3ss. Gum. Ammon. 3ij. Ol. Junip. M. xv. Syrup. q. s. M.
- Fiant Pilul. xij. e sing. drachma, quarum sumat v. ter die, superbib. Cyath. Infus, Bacc. Juniperi.

CLASS III.

Spanish flies will be likely to prove an useful and powerful remedy of this class, because they debilitate neither the general system, nor the parts upon which they immediately act. In the dropsical complaints of elderly people, with whom their stimulating power is not likely to be so active as with those who are young, they are particularly indicated.

Turpentine* is another stimulating diuretic which has been employed by some practitioners with much success when other remedies of a milder nature have failed. If we give the oleum terebinthina, we had better begin with about six drops, which dose may be repeated three or four times in a day. The quantity is to be gradually increased according to the state of the patient, and the effect produced.

The third indication which has been proposed for the cure of anasarca, is to strengthen the system. When the disease is in its incipient state, and perfectly recent, we may often be able to arrest its progress, by employing at an early period, proper means for effecting this purpose : but when it has been of long standing, we shall in general be obliged to wait until the water has been evacuated by the means which have been proposed.

The tonic remedies best adapted for strengthening the system, have already been fully noticed under the head of Dyspepsia, These therefore, when proper, must be had recourse to, together with moderate daily exercise, frictions every morning with warm flannels, and supporting the integuments of the lower extremities either by bandages or a laced stocking. If a preference is given to bandages, great care should be taken, in applying them not to make a greater compression on the upper part of the limb, than on the lower.

In some cases of dropsy, but more particularly in those where general debility has occasioned the disease, it may be proper to join diuretics to tonics, as in the manner here+ advised, and this plan we

* R. Pulv. Sem. Sinap. 3j. Olei Terebinth. M vj. ad xx. Syrup. Simpl. q. s. M.

- ft. Bolus ter quaterve die sumendus cum Cochl. largis iv. Decocti Genistæ. Vel
- R. Terebinth. Venet. (in Vitell. Ovi solut.) 355. Extract. Aloes Spicatæ gr. x.

Pulv. Cinchonæ 3ij. Fiant Pilulæ gr. iij. quarum æger tres sumat ter in die.

R. Infus. Gentian. C. 3j. Tinct. Cort. Cinchon. C. Ziij. -- Lyttæ M. xv. M.

6. Haustus ter die sumendus.

Vel R. Pulv. Myrrh. 3ss. Solv. in Aq. Pimentæ Zjss. et adde Spirit. Junip. C. Zij. Ferri Sulphat. gr. v. Potassæ Subcarbon. gr. x. Tinct. Digital. Purp. M. xv. M.

ft. Haustus.

R. Infus. Cort. Cuspariæ Ziss. Tinct. Columb. 3ij. Potassæ Acetat. 385. Spirit. Armorac. 3j. M. ft. Haustus.

Vel

Vel

ORDER II.

may adopt from the commencement of the disease, keeping the body open at the same time with some gentle aperient.

It not unfrequently happens that an erysipelatous inflammation which shows a tendency to gangrene, arises on anasarcous legs. Linen rags moistened in a strong solution of the acetate of lead in water, in the proportion of two drachms of the former to half a pint of the latter, will be a good application in all such cases, even in preference to the cinchona bark, in the form either of fomentations or poultices. In the inflammatory affection of the lower extremities, accompanying anasarca, Dr. Ferriar found much advantage from an infusion of digitalis used as a lotion.

The diet in all anasarcous cases ought to be light and nourishing, consisting chiefly of meats which are of easy digestion, and pungent aromatic vegetables, as garlic, mustard, onions, cresses, horseradish, shalot, &c. For common drink, the patient may use any of the diuretic infusions before recommended. If wine is wished for, Rhenish will be most proper. If he lives in a damp situation, he ought to be removed into a dry one, and, if possible, into a warmer climate.

ASCITES, OR DROPSY OF THE BELLY.

THIS disease is marked by a tense swelling of the abdomen, accompanied by an evident fluctuation.

The water is usually collected in the sac of the peritonæum, or

62

R. Infus. Digitalis 3vj. Tinct. Card. C. Spirit. Junip. aa Zij. M. ft. Haustus ter in die capiendus. Vel R. Infus. Quassiæ Zjss. Tinct. Cardam. C. 3ij. Digital. Purp. M. xv .- xx. M. ft. Haustus. Vel R. Gum. Myrrh. Pulv. 3j. Ferri Sulphat. 3j. Potassæ Acetat. Bij. Aq. Menth. 3vj. Tinct. Scillæ. Spirit. Æther. Nitric. aa 3jss. M. ft. Mistura cujus sumat Cochl. larg. iij. 4tis horis. Vel R. Pulv. Cinnam. C gr. x. ---- Gentian. gr. xv. - Digital. gr. j. M. ft. Pulv. mane vespercque sumendus.

Vel B. Pulv. Columb. - Zingib. ää gr. x. Potassæ Supertart. 3j. M. ft. Pulv. ter die capiendus. Vel R. Pulv. Zingib. - Cinnam. C. aa Zij. - Myrrh. Ferri Sulphat. aā 3j. Potassæ Subcarbon. 355. Ol. Junip. M. x. Syrup. Aurant. q. s. M. ft. Massa in Pil. CX. distribuenda, quarunt sumat iv. ter in die cum Cyatho Infusi Genistæ. Vel Ro. Extract. Cinchon. - Gentian aa 3j. Ferri Sulphat. 3ss. Potassæ Subcarbon. gr. xv. Syrup. Zingib. q. s. M. ft. Pilul. xxxvj. Capiat iij. vel iv. ter die cum Cyatho. Decocti, Bacc. Juniperi.

general cavity of the abdomen; but sometimes it is found entirely without the peritonzum, and between this and the abdominal muscles. Collections of water, in some instances, begin by sacs formed upon and connected with one or other of the viscera, as happens frequently in the ovaria of women. These form that disease which has been termed encysted dropsy. Hydatids have been supposed to give rise to them.

In addition to the causes which have been enumerated as productive of anasarca, certain local affections, as diseases of the viscera of the abdomen; scirrhosities of the liver, spleen, or pancreas; enlargement of the mesenteric glands, local injury, &c. do sometimes occasion ascites.

Ascites is often preceded by loss of appetite, sluggishness, inactivity, dryness of the skin, oppression at the chest, cough, diminution of the natural discharges of urine, and costiveness. Shortly after the appearance of these symptoms, a protuberance is perceived in the hypogastrium, which extends gradually, and keeps on increasing, until the whole abdomen becomes at length uniformly swelled and tense.

The distention and sense of weight, although considerable, vary somewhat according to the posture of the body, the weight being felt the most in that side on which the patient lies, while at the same time the distention becomes somewhat less on the opposite one. In general the practitioner may be sensible of the fluctuation of the water, by applying his left hand on one side of the abdomen, and then striking on the other with his right. In some cases it will be obvious to the ear.

As the collection of water becomes more considerable, the difficulty of breathing is much increased, the countenance exhibits a pale or bloated appearance, an immoderate thirst arises, the skin is dry and parched, and the urine is very scanty, thick, high-coloured, and deposits a lateritious sediment. In the general dropsy, the urine coagulates like the diluted serum of the blood, whilst in that which proceeds from unsound viscera, it is usually high-coloured, scanty and on cooling deposits a pink coloured sediment. With respect to the pulse, it is variable, being sometimes considerably quickened, and at other times slower than natural. Although ascites is sometimes accompanied by fever, still it is frequently absent. It has, however, been observed, that during ascites, the derangement in the general system is greater than in other species of dropsy.

The principal difficulty which prevails in ascites, is the being able to distinguish with certainty when the water is in the cavity of the abdomen, or when it is in the different states of encysted dropsy. To form a just judgment we should attend to the following circumstances:

When the preceding symptoms give suspicion of a general hydropic diathesis; when at the same time some degree of dropsy appears in other parts of the body; and when, from its first appear-

ORDER IL

ance, the swelling has been equally diffused over the whole belly, we may generally presume that the water is in the cavity of the abdomen. But when an ascites has not been preceded by any remarkable cachectic state of the system, and when at its beginning, the tumour and tension had appeared in one part of the belly more than another, there is reason to suspect an encysted dropsy. Even when the tension and tumour of the belly have become general, yet if the system or body in general appear to be little affected; if the patients strength be not much impaired; if the appetite continue pretty entire, and the natural sleep be little interrupted; if the menses in females continue to flow as usual; if there be yet no anasarca, or, though it may have already taken place, if it be still confined to the lower extremities, and there be no leucophlegmatic paleness or sallow colour in the countenance; if there be no fever, nor so much thirst or scarcity of urine, as occur in a more general affection; then according as more of these different circumstances take place, there will be the stronger grounds for supposing the disease to be of the encysted kind.*

By carefully attending to the symptoms of pregnancy, and which are enumerated under that head, we cannot fail to distinguish it readily from every species of dropsy.

Ascites is always to be considered as of very difficult cure, let the cause have been what it may. The urine being little diminished, or becoming more copious; the swelling of the abdomen subsiding, the skin ceasing to be dry, the strength originally little impaired, and the respiration becoming free, may be regarded in a favourable light; on the contrary, intense local pain, great emaciation, sympathetic fever, the disorder having been induced by a diseased state of the liver, or other abdominal viscera, are to be looked upon as very unfavourable circumstances. Dropsy of the encysted kind, generally terminates sooner or later in the destruction of the patient.

The usual appearances to be observed in dissections of those who have died of ascites, are scirrhosities in the liver, spleen, and mesenteric glands. In some few cases, the pancreas has likewise been found in a similar state, but this does not often happen.

Polypi are not unfrequently found in the large blood vessels, as well as ossifications in various parts of these organs. The consistence of the blood itself is more or less altered according to the degree of the disease, and the intensity of its causes. The effused fluid is for the most part serous, notwithstanding it frequently presents material differences both in colour and consistence, as well as in the acrimony of its quality. In some cases, the water, instead of being collected in the general cavity of the abdomen, in one large body, is lodged in distinct small cysts or hydatids.

* These remarks are taken from Dr. Cullen's First Lines of the Practice of Physic, as conveying a clear idea of the distinguishing signs between ascites and encysted dropsy.

CLASS III.

In the treatment of ascites we are to attend to the two following indications:

1st, To evacuate the accumulated fluid; and,

2dly, To prevent any fresh collection.

To answer the first of these intentions, it has been customary to have recourse to purgatives of a drastic nature, or to diurctics, with the occasional use of emetics, in the same manner as has been fully noticed under the head of Anasarca, and to which I must beg leave to refer the reader, in order to save the trouble of recapitulation.

A singular method which has been recommended for procuring a discharge by urine in ascites, is by long-continued gentle friction of the abdomen with the fingers dipped in oil; which operation is to be repeated daily. The only effect to be derived from the oil appears to be that of preventing an excoriation of the skin.

We should give a fair trial to these remedies, with the view of increasing the natural secretions, and particularly to diuretics, and where any particular one of this class does not promote an increased flow of urine, we ought to make trial of another.

If all means fail, and the pressure and tension of the abdomen become insupportable, or if we have reason to suspect the pressure of the water upon the kidneys prevents the diuretics from having a due effect on them, we must then resort to tapping. This mode of evacuating the water is undoubtedly the most ready, but it has no disposition to eradicate the disease. The operation is considered by some as not being likely to be attended with injurious consequences, and is by a few practitioners, advised as the first step to be pursued; but as erysipelatous inflammation, terminating in gangrene, has not unfrequently arisen in the wound, it would seem best to make trial of other means, before we have recourse to it. In drawing off the water, a proper degree of pressure should be made on the abdomen by means of a broad bandage and this ought to be kept up for some time.

By giving a smart purgative the day after the performance of the operation, when there is no great debility present, and repeating it two or three times, with an interval of a few days between each dose, I have, in a few instances, prevented any fresh accumulation of the water, and in a great many very much retarded it.

The re-accumulation is sometimes obviated by removing the causes which induced the disease, and by strengthening the tone of the parts in particular, and of the system in general. For instance, if the disease proceeds from chronical visceral obstruction, by mercury administered internally, as well as applied externally to the abdomen by friction; or by the union of squill with hydrargyri submurias. If from relaxation, by tonics, aromatics, and stimulants combined with diuretics, as directed for anasarca, together with a nutritive diet, exercise and pure air.

It has been mentioned that partial or encysted dropsy often takes place, and in a few instances the womb itself has been imagined to form the seat of collections of a watery fluid like other

cavities of the body. Probably this never happens, however, except where the fluid is contained within white small bladders of various sizes, known by the name of hydatids. The appendages to the womb, or ovaria, are indeed very frequently the seat of dropsy, and the disease is met with at every period of life, but more frequently after puberty than before.

A dropsy of the ovarium is at first inconsiderable, and is attended with no very disagreeable symptoms. It increases gradually in bulk, and is originally confined to one side only, and more generally the left one. Until the tumour has acquired a considerable size, the patient's health suffers no very visible diminution; it then induces pain, and numbress in the thigh corresponding with the side in which the swelling is situated, and by degrees the body becomes wasted, the appetite bad, and the strength greatly impaired.

The progress of the disease varies in different cases. In some, dangerous symptoms have ensued soon after the disorder becomes apparent; whilst others have laboured under it for a year or two previous to its destroying the patient. Nothing can be more uncertain than the progress, and termination of the complaint; for experience has proved that under the most apparently desperate circumstances, the health has been in some measure restored, or life protracted for a considerable time, while on the other hand, where no urgent symptoms have been manifest, a sudden aggravation of the disease has occurred, and a rapid advance to a fatal termination has taken place.

Nothing satisfactory can be offered respecting the causes of a dropsy of the ovaria, as women of every condition, and age, are found to be afflicted with it.

Dropsy of the ovarium is to be distinguished from ascites by attending to the symptoms which have been already enumerated under the head of the latter. Great caution will be requisite in not mistaking pregnancy for this complaint, as fatal consequences might ensue therefrom. Fortunately the two are readily distinguished from each other.

Sometimes hydatids also form in the cavity of the abdomen. These to appearance consist of membranous bags, the coats of which are so thin as to be semi-transparent, and to have no visible muscular structure. From the effects produced by the different parts of these bags, while the animal is alive, being exactly similar to the contractions and relaxations of the muscular fibres in the human body, we have great reason to conclude, however, that these membranes are possessed of a similar power.

The hydatid, from its apparent want of muscles, and other parts which generally constitute an animal, was for a long time denied its place in the animal world, and considered as merely the production of disease; we are, however, at present in possession of a sufficient number of facts to ascertain, not only that it is an animal, but that it belongs to a genus of which there are different species.

Encysted dropsy of every kind is to be treated in the same man-

CLASS INF.

ner as ascites. In that of the ovaria, every means which can promote general health, and an increased action of the kidneys ought to be employed, as noticed under the head of anasarca. In addition to tonics and diuretics, the bowels may be kept open by laxative salts, where costiveness prevails. While this plan is pursued, the belly should be firmly compressed by a flannel roller, or some proper bandage.

If these means fail in unloading the patient of the accumulated fluid, (which is the case in most instances,) and dyspnœa and the other symptoms become urgent; the water must be drawn off by tapping, still persevering in the use of the diuretic and tonic medicines. Most likely the water will accumulate again after a time; if so, the operation must be repeated; but in a few instances, it has not accumulated afresh. The fluid in dropsical ovaria, however, is more frequently contained within hydatids than in a single sac, which may be known by the inequality of the tumour, but even in these cases, tapping may be beneficial, and at any rate will afford a temporary relief.

In hydrocele, the point we wish to obtain is, the obliteration of the cavity of the tunica vaginalis. To effect this, various methods have been proposed, such as excision, incision, seton, tent, caustic, and the injecting of vinous or other liquors, having previously discharged the water by a trocar.

This last method of treating the disease has been particularly recommended by Sir James Earle. It is however by no means a modern invention, as we find it advised by Monsieur Lambert in his Œuvres Chirurgicales, published near a century ago at Marseilles. He used a strong solution of muriated mercury in limewater, and enumerates many cases in which it proved successful. We are informed by Mr. Bell,* that in Scotland, rectified spirit some time after this, was employed for the same purpose, but that the violent pain and inflammation which it excited, soon occasioned its being laid aside.

The injection employed by Sir James Earle is red wine, diluted with a fourth or fifth part of water. Notwithstanding what he has asserted on the subject, Mr. Bell affirms, that it is not near so certain a remedy as either of the other ways, and that the pain which is saved in the operation, is not worth consideration, when put in compatition with the certainty of a cure. Besides the uncertainty of this, he enumerates the following objections: The inflammation may sometimes arise to such a height as to produce suppuration within the cavity; when this happens, besides the pain and risk attending the inflammation, an incision, equally extensive for discharging the matter, will be necessary, as if the mode of cure by incision had been adopted at first. It does not admit of an examination of the testis with accuracy. The strength of the injection ne-

* See his Treatise on Hydrocele, and other Diseases of the Testis.

cessary for producing inflammation of the tunica vaginalis may be more than the testis can bear.

Under such a diversity of opinion, experience alone can determine at last in favour of one or other of the methods proposed, simple incision being that recommended by Mr. Bell.

HYDROCEPHALUS, OR WATER IN THE HEAD.

PTREXIA, violent and continued pain in the head, particularly across the brow, stupor, dilatation of the pupils, suffused redness of the eyes, great sensibility and aversion to light, suddenly interrupted sleep, with screaming, nausea, vomiting, and obstinate costiveness, with the dejections glossy and of a dark green colour when procured by medicines, the pulse at first preternaturally quick, afterwards becoming inordinately slow, and convulsions, are the pathognomic symptoms of this disease. One of the earliest criterions is the patient being uneasy on raising his head from the pillow, and wishing to lie down again immediately.

Hydrocephalus is almost peculiar to young children, being rarely known to extend beyond the age of twelve or fourteen, and it seems more frequently to arise in those of a scrofulous and rickety habit than in others, or least among those having the peculiarities of skin, complexion, and features, which indicate scrofula. It is an affection which has been observed to pervade families, affecting all or the greater part of the children at a certain period of their life; which seems to show, that in some cases it depends more on the general habit, than on any local affection or accidental eause.

It is to be distinguished from apoplexy by its being attended with fever, and from simple typhus, by the paroxysms being very irregular, with perfect intermissions, many times in a day. Whatever difficulties there may be in the early stage, particularly in infants, there is no disease more easily distinguished in the more advanced stages, than hydrocephalus; indeed, how can we mistake, when we see a child rolling its head on the pillow, or perhaps sawing the air with one hand, while the opposite side is palsied; with a hectic on the cheek, his eyelids half concealing the pupil, and the eyes deprived of their vivacity by the filmy covering of the cornea; the complete dilatation of one or both pupils, and the suffusion of the adnata; drawing a long sigh; frequently grinding his teeth; quite incoherent, or in a state of complete insensibility; with a burning fever on his skin, or sweat forced from every pore, and all these symptoms alternating with, and at last finished by a palpitating breathing, and violent convulsions?*

The disease has generally been supposed to arise in consequence either of an immediate affection of the sensorium, from some general disease, as fever, or of injuries done to the brain itself, by blows,

* See Essay on Hydrocephalus Acutus, by J. Cheyne, M. D.

CLASS III.

falls, &c.; from scirrhous tumours or excrescences within the skull; from original laxity or weakness in the brain, or from the brain morbidly sympathizing with a distant part. There is, however, reason to believe, that the disease, in by far the greater number of cases, owes its origin to a degree of inflammation, which produces a morbid accumulation of blood, and generally an extravasation of watery fluid before death. Nosologists have been accustomed to place hydrocephalus among dropsies, and I have followed their example, although it ought to stand, I think, among the diseases connected with inflammation, and indeed it is only in this stage that remedies are likely to prove successful.

In the majority of cases of hydrocephalus, the affection of the brain has been considered by a few writers^{*} as only secondary, and depending on a primary diseased state of the digestive organs.

With respect to its proximate cause, very opposite opinions are still entertained by medical writers, which in conjunction with the equivocal nature of its symptoms, prove a source of considerable embarrassment to the young practitioner.

Dr. Beddoes says he believes it to belong to inflammations, and that at an early period he should be inclined to bleed as largely as in pneumonia.

Dr. Withering observes, that in a great many cases, if not in all, congestion and slight inflammation are the precursors to the aqueous accumulation.

Dr. Rush thinks, that, instead of its being considered an idiopathic dropsy, it should be regarded only as an effect of a primary inflammation, or congestion of blood in the brain. It appears (he says) that the disease in its first-stage is the effect of causes which produce a less degree of that inflammation which constitutes phrenitis; and that its second stage is a less degree of that effusion which produces serous apoplexy in adults. The former partakes of the nature of the chronic inflammation of Dr. Cullen, and the asthenic inflammation of Dr. Brown.

There are others again who view the subject in a very different light. Dr. Darwin supposes inactivity or torpor of the absorbent vessels of the brain to be the cause of hydrocephalus internus; but he confesses, in another part of his work, that the torpor of the absorbent vessels may often exist as a secondary effect.

Dr. Whytt, who has published an ingenious treatise on the disease, observes, the immediate cause of every kind of dropsy is the same; viz. such a state of the parts as makes the exhalent arteries throw out a greater quantity of fluids than the absorbents can take up. From what he afterwards mentions, he evidently considers this state as consisting in debility.

As many cases are accompanied with an increased or inflammatory action of the vessels of the brain, and others again are observed to prevail along with general anasarca, it seems rational to allow

^{*} See Essay on Hydrocephalus Acutus, by J. Cheyne, M. D.

⁻⁻⁻⁻ Dr. Yeat's Letter to Dr. Wall on the Disease termed Water in the Brain.

that hydrocephalus is, in some instances, the consequence of congestion or slight inflammation in the brain; and that in a few it arises either from general debility or topical laxity. In children labouring under extreme debility, the vessels of the brain in common with those of the body in general become greatly relaxed, and in this state effusion into the ventricles may, and no doubt does sometimes take place. In admitting these as incontrovertible facts, I am at the same time induced to suppose that the cases of its occurring from mere debility are rare.

The great analogy subsisting between the symptoms which are characteristic of inflammation, and those which form the first stage of the acute species of hydrocephalus (for the disease has been divided into the chronic and acute by some writers,) together with the good effects often consequent on blood-letting, and the inflammatory appearance which the blood frequently exhibits, seem to point out strong proofs of the disease being in most instances an active inflammation, and that rarely occurs from mere debility, as a primary cause.

The progress of the disorder has by some been divided into three stages.

When it is accompanied by an increased or inflammatory action of the brain, its first stage is marked with many of the symptoms of pyrexia, such as langour, inactivity, loss of appetite, nausea, vomiting, parched tongue, hot dry skin, flushing of the face, headache, throbbing of the temporal arteries, quickened pulse, aversion to light and sounds, and watching ; which symptoms always suffer an exacerbation in the evening, but towards morning become milder.

Many of these appearances are not observable when no inflammatory action of the brain is discernible. In these cases, the countenance of the child is strongly expressive of distress and suffering, its temper is irritable and fractious, it has a great propensity to bed and a recumbent position, has pains over the eyes, with an aversion to being moved, and as the disease advances, it rolls its head from side to side, or throws its arms over it. It often sighs, and its breathing is extremely irregular, particularly when asleep. It is averse to take any thing, either liquid or solid, especially the latter; and apparently, it suffers from constant nausea, but what is thrown up consists merely of the food and drink which have been taken. The urine has nothing remarkable in its appearance ; but it is retained longer than usual: great costiveness prevails, and no stool is voided without the aid of purgatives, either given by the mouth, or thrown up as clysters; and in general the most powerful medicines of this class are requisite to produce the desired effect. Motions when obtained, are commonly of a dark green colour, with an oiliness or glossy bile, rather than the slime which accompanies worms; and their smell is more of a cadaverous nature than that arising from feculent matter. The disease at length makes a remarkable transition, denoting the commencement of the

second stage. The child screams frequently, and without being able to assign any cause; its sleep is much disturbed; there is a considerable dilatation of the pupils of the eyes, which do not contract on being exposed to light: the pulse becomes slow and unequal, and perhaps lethargic torpor, or double vision ensues.

In the third stage, the pulse returns again to the febrile state, becoming uncommonly quick and variable, and coma, with squinting and convulsions, succeed. When the accumulation of water is very great, and the child young, the sutures recede a considerable way from each other, and the head, towards the end, becomes much enlarged.

We are not, however, to expect, that these stages will follow each other in all cases in a regular and increased progress; for a child has sometimes appeared in health on the very night on which it was seized with convulsions by which it was destroyed a few days afterwards.

The disease commonly terminates in three weeks from the date of the first symptom; but in some instances, its termination is extended to four, five, or six weeks. Like every disease of the brain, its duration is, however, uncertain, for in some cases it has run its course in a few days.

When recoveries have actually been effected in hydrocephalus, after effusion has taken place, we ought probably to attribute more to the efforts of nature than to the interference of art, but by an early recourse to antiphlogistic means during the inflammatory stage, we may sometimes succeed in removing the disorder. In most instances it is to be regarded as of difficult cure, but the chance of this is nearly in proportion to the duration of the symptoms.

When the patient cannot bear to be raised up in bed without great uneasiness, it is a bad symptom. So is deafness, which there is reason to believe is now and then mistaken for stupor. When the dilatation of the pupil of either eye, or squinting, is very apparent, or the pupils of both eyes are much dilated, a fatal termination is denoted. Apoplectic stertor, coma with loss of sight, great enlargement of the head, difficult respiration, a weak intermitting pulse, and involuntary evacuations are also very unfavourable symptoms.

An accumulation of water in the ventricles of the brain is one of the most common appearances to be observed on dissection. In different cases this is accumulated in greater or less quantities. It sometimes amounts only to a few ounces, and occasionally to some pints. When the quantity of water is considerable, the fornix is raised at its anterior extremity in consequence of its accumulation, and an immediate opening or communication is thereby formed between the lateral ventricles. The water is of a purer colour and more limpid than what is found in the dropsy of the thorax or abdomen. It appears, however, to be generally of the same nature with the water that is accumulated in these cavities. In some instances, the water in hydrocephalus contains a very small proportion of coagulable matter, and in others it is entirely free from it.

When the water is accumulated to a very large quantity in the ventricles, the substance of the brain appears to be a sort of pulpy bag, containing a fluid. The scull, upon such occasions, is very much enlarged in size, and altered in its shape, and it appears exceedingly large in proportion to the face. On removing the scalp, the bones are found to be very thin, and there are frequently broad spots of membrane in them. These appearances are, however, only to be observed where the disease has been of long continuance.

In some cases, where the quantity of water collected is not great, the substance of the brain has appeared to be indurated, and in others softened. We frequently find, within the cranium, the veins, particularly those of the membranes on the surface of the brain, and lining of the ventricles, gorged with dark blood; sometimes considerable adhesions between thickening of the membranes, and minute and florid vessels upon the pia mater: collections also of a viscid tenacious matter have been discovered in cysts upon its external surface, and tumours have been found attached to its substance.

Dr. Rowley is of opinion, that there exists a species of hydrocephalus where the water is collected between the tunica arachnoides and the pia mater, without any effusion in the ventricles of the brain;* but no such morbid appearances have ever, I believe, been discovered on dissection.

The treatment to be adopted in the first stage of this disease should vary according to the symptoms which are present. If it is marked by an increased or inflammatory action in the vessels of the brain, which is usually the case, we should by all means recommend bleeding, but more particularly from the neighbourhood of the part, and this at the first onset of the disease; for when our fears as to the real nature of the complaint are awakened, not a minute should be lost in prescribing the remedies from which benefit is to be expected. The necessity of blood-letting in such cases seems very obvious, and it ought to be carried to such an extent as to answer a determinate end; viz. that of lessening topical congestion, and diminishing arterial action. Opening the temporal artery or jugular vein will be the most advisable way of drawing off blood in these cases; but where this cannot be done, we must have recourse to the application of three, four, or more leeches to each temple, or to cupping, with previous scarification, which may, probably, be preferable to the application of leeches, both on account of the promptness with which the blood can be drawn, and the greater certainty of obtaining the quantity desired. It may be performed on the scalp, or behind the ears, or the nape of the neck, or between the shoulders.

In abstracting blood from infants, a due consideration must be

See his Treasise on the Membranous Dropsy of the Brain.

paid to their age. The repetition of both general and topical bleeding, should depend on the appearance the disease exhibits; and as long as it is marked by an inflammatory action in the vessels of the brain, or shows symptoms of local congestion, these operations ought to be repeated from time to time.

When the disease seems to have arisen from topical weakness or general debility (which, as before observed, does not often happen,) and is of course unaccompanied by any febrile symptoms, or when it has arisen from a family constitution, or as a consequence of scarlatina, which sometimes occurs, or is advanced into its third stage, bleeding would be improper.

Purgatives by lessening the determination to the head, will be necessary where the symptoms point out an increased or inflammatory action in the vessels of the brain. They will likewise be proper, where there is foulness of the bowels, indicated by the stools being either of a cadaverous smell, or dark and slimy. After bleeding, they ought to be resorted to immediately. Jalap combined with the submuriate of mercury, or the supertartrate of potass with gamboge or scammony, as advised under the head of anasarca, may be taken in doses proportionate to the age of the child, and be repeated occasionally in the advanced stages.

In every stage of the disease, and let the cause have been what it may, blisters appear to be highly adviseable, from the great discharge which they occasion from the vessels of the head; and with this view we may apply a cap blister over the whole head, keeping up a copious discharge from it as long as we can. When it heals fresh ones may be put on the forehead, occiput, and sides of the head in succession. Of late it has been recommended to apply them in the course of the sutures, and to keep up a discharge by means of an issue; but as the ceratum lyttæ is capable of exciting a proper discharging surface, it appears preferable, its application being much less troublesome than that of an issue.

The ceratum sabinæ is now and then employed for the purpose of keeping up a proper irritation. Some recommend the blistered parts to be dressed with mercurial ointment.

The application of caustic to the bregma is preferred, by a late writer* on hydrocephalus, to blisters, and as it is a more powerful stimulus, and more permanent in its effects, it may, probably, be more useful. The caustic usually employed by him was the lunar reduced to a powder, put on the surface of any adhesive plaster, spread on strong leather, of the size and shape of an elongated half crown, and renewed every twelve hours, until it produces a sufficient eschar, destroying the skin of the part; after which a suppuration and separation of the eschar is promoted by the usual surgical dressings

Where much thirst with universal heat prevails, we may give small doses of antimonials, as advised under the head of Simple Fever, together with refrigerants, such as the nitrate of potass, and the saline medicine.

* See Treatise on Hydrocephalus, by J. Carmichael Smyth, M. D.

Cold applications to the head, such as iced water or linen cloths wetted in vinegar and water, and renewed as often as they become warm and dry, have been recommended by some practitioners. That they may not interfere with blistering, we ought, in having recourse to them, to apply the blister to the nape of the neck, or between the shoulders.

Such is the plan of treatment to be adopted when the disease has not run on to the second stage, so as to produce the effusion of water, the natural consequence of inflammation of the cavities of the body.

In the second stage, when effusion has taken place in the cavities of the skull, it will be requisite to produce such an excitement of the vessels of the brain, as may be likely to occasion a re-absorption of the fluid. With this view, mercury both internally exhibited, and externally applied, is usually employed; but it is very doubtful that mercurial frictions are attended with any benefit. The internal use of mercury has been regarded by some physicians as a specific in hydrocephalus, and some cases which occurred in the practice of Dr. Percival and Dr. Dobson, are said to have been cured by it, but experience has convinced me and many others that when administered alone, or uncombined with other medicines, it more frequently fails than succeeds.

A combination of the submuriate of mercury combined with a few grains of jalap, in doses proportionable to the age of the child, and administered so as to procure daily a copious discharge of green, mucous stools, seem in my opinion to promise fairer for success than giving it alone so as to excite what is called a mercurial action in the system.

The submuriate of mercury combined with the pulvis antimonialis, is a medicine which is reported* to have been given with much advantage, in several desperate cases of this disease.

A combination of mercury with fresh squill, having been employed by Dr. Carmichael Smyth, in hydrothorax, with a happy effect, he has been induced to recommend it in hydrocephalus.[†]

The foxglove has been suggested as a remedy in hydrocephalus; but it has not yet received the sanction of experience. To what particular state of the disease it may be adapted, whether it might relieve by administering arterial action, or by its power as a diuretic, on the same principle that it succeeds in the cure of dropsy, is uncertain, and only to be ascertained by further trials and observation. Its exhibition in any of the forms advised under the heads of Phthisis and Anasarca, with the external application of about half a drachm of the unguentum hydrargyr. fort. might probably be attended with good effects, when either remedy given separately might fail.

The best way of administering it will be, to begin with a moderate dose (eight or ten drops of the saturated tincture,) and to every succeeding dose, which may be given at an interval of six hours, an

+ See his Treatise on Dropsy of the Brain.

[·] See Dublin Med. and Physical Essays, Article, 1st Number.

addition of two or three drops may be made, so that in a day or two the system will be affected. We should proceed with caution, ascertaining, while augmenting it, the effect of the medicine after each increased dose.

A discharge from the nose ought at the same time to be promoted, by causing the patient to snuff up the powder of asarabacca, white hellebore, or the like.*

The erect posture is requisite throughout the disease as much as possible, but when the little patient is in bed, his head should be raised considerably by pillows stuffed with horse-hair or chaff, to avoid warmth.

Slight electric shocks passed through the head, twice a day, have been found useful in some cases which were thought to depend on debility.

It has been proposed as a query, whether frequent vomiting might not be likely in hydrocephalus, as well as in anasarca and ascites, to act powerfully in promoting the absorption? In all cases of encysted dropsy, I should apprehend that but little advantage was likely to be derived from the action of emetics, but more particularly in that of the head.

After the declination of the disease, every means of supporting the child's strength is to be embraced, which is to be done by tonics as recommended for the cure of anasarca, soups, animal jellies, and even wine, together with pure air and proper exercise.

It has been ascertained, by experiment, that the brain of a sheep may be punctured with impunity in cases of hydrocephalus, so as to allow the escape of the serous fluid dilating the ventricles.[†] Where the symptoms are such as to render the fact of the collection of water unequivocal in the human subject, and where death must *inevitably* follow, unless the ventricles can be unloaded: Query, would it not be justifiable to apply the trephine, and afterwards puncture the ventricles?—Hippocrates, indeed, suggested the use of the trepan in this disease, and a few cases are on record of the external form of the disease, or that in which the water is not confined within the ventricles, being cured by incision after the application of the trephine.

HYDROTHORAX, OR DROPSY OF THE CHEST.

OPPRESSION of breathing, particularly on motion and when in an horizontal posture, difficulty of lying on the side where effusion

+ See London Medical Repository, vol. iv. p. 869.

* R.	Folior. Exsiccat. Asari Majoranæ
	Florum Exsiccat. Lavend. ää Zss. Simul in pulverem tere. Fiat Pulv. Sternutatorius.
Ŗ.	Pulv. Sacchar. Alb. gr. x. — Veratri Rad. gr. iv. M.

does not exist, sudden startings from sleep, with anxiety, and palpitations at the heart, irregularity of the pulse, cough, occasional syncope, paleness of visage, anasarcous swelling of the lower extremities, thirst, and a diminution of urine, which is high coloured, and on cooling deposits a pink or red sediment, are the characteristic symptoms of hydrothorax; but the one which is more decisive than all the rest, is a sensation of water being perceived in the chest, by the patient, on certain motions of the body, or as if the heart were moving in a fluid.

By percussion with the hand upon the chest, when the patient is in an erect position, and also by pressure upon the abdomen, which considerably aggravates the sense of suffocation for the moment, as well as the other symptoms which attend on hydrothorax, we may be able in many cases clearly to ascertain the accumulation of water in the chest. The former is strongly recommended as a test by Covissart, and the latter by Bichat, both of them being men of eminence. By combining both means we may be able to determine more decisively, than by adopting either singly.

The diseases with which hydrothorax is most likely to be confounded are, empyema, angina pectoris, asthma, and organic affections of the heart, or aneurismal dilatations of the large vessels connected with it; but by a close attention to the symptoms which have been pointed out under these heads, we shall be able to distinguish between them with tolerable accuracy.

The causes which give rise to the disease are pretty much the same with those which are productive of the other species of dropsy. In some cases it exists without any other kind of dropsical affection being present, but it prevails very often as a part of more universal dropsy.

Hydrothorax is frequently a disease of advanced life, and, like other dropsical affections, it often succeeds debility, however induced. It chiefly attacks males who have addicted themselves to free living, especially to potations of any intoxicating liquor. Such as have long suffered from gout and asthma, are peculiarly liable to it.

It frequently takes place to a considerable degree before it becomes very perceptible; and its presence is not readily known, the symptoms, like those of hydrocephalus, not being always very distinct. In some instances the water is collected in both sacs of the pleura, but at other times it is only in one. Sometimes it is lodged in the pericardium alone; but for the most part it only appears there when at the same time a collection is present in one or both cavities of the thorax. Sometimes the water is effused in the cellular texture of the lungs, without any being deposited in the cavity of the thorax. In a few cases the water that is collected is enveloped in small cysts of a membranous nature, known by the name of hydatids, which seem to float in the cavity; but more frequently they are connected with, and attached to particular parts of the internal surface of the pleura.

Hydrothorax often comes on with a sense of uneasiness at the

CACHEXIÆ, OR CACHECTIC DISEASES.

lower end of the sternum, accompanied by a difficulty of breathing, which is much increased by any exertion or motion, and which is always most considerable during night, when the body is in an horizontal posture. Along with these symptoms there is a cough, that is at first dry, but which, after a time, is attended with an expectoration of thin mucus. There is likewise a paleness of the complexion, and an anasarcous swelling of the feet and legs, together with a considerable degree of thirst, and a diminished flow of urine; occasionally the face swells and pits upon pressure, especially in the morning, and these signs of disease are accompanied by debility and loss of flesh. Under these appearances, we have just grounds to suspect that there is a collection of water in the chest. The symptoms which have been described, gradually increase, but their progress is slow, and a considerable time elapses before the disorder is fully formed.

The difficulty of breathing at length becomes excessive. The patient can seldom remain in a recumbent posture for any time, and the head and upper part of the trunk must be supported almost erect. The sleep is frequently interrupted on a sudden by alarming dreams, out of which the patient quickly starts up in bed, with a sense of impending suffocation. Convulsive efforts of the muscles subservient to respiration, resembling an attack of spasmodic asthma, with violent palpitations of the heart, generally accompany the paroxysms, which are also frequently excited by the most trifling voluntary motion, or by a fit of coughing.

When afflicted with these distressing symptoms, the patient is under the necessity of continuing erect, with his mouth open, and he betrays the utmost anxiety for fresh air. His face and extremities are cold; the pulse, with little exception, is feeble, irregular, and intermits in a degree seldom experienced in other disorders, and a pain, or sensation of numbress frequently extends itself from the heart, towards the insertion of the deltoid muscle of one or both arms. Excepting a livid hue of the lips and cheeks, the countenance is pale, and indicates a peculiar anxiety and ghastliness of appearance, and together with the upper parts of the body is usually covered with a profuse clammy sweat. Drowsiness, coma, or delirium, occasioned by the difficult transmission of the blood through the lungs, and want of sleep, frequently attend the latter periods of hydrothorax, and from the same cause the expectoration is sometimes bloody. Now and then a sensation of water floating about can be distinctly perceived by the patient, on any sudden change of posture.

No person has yet been able to point out the individual signs by which we can with certainty ascertain in which cavity of the chest the water is lodged, but some ingenious observations or data on this head have been offered by a late writer on hydrothorax.*

Our prognostic in hydrythorax must in general be unfavourable, as it has not been often cured, and in many cases will hardly admit

* See Dr. L. Maclean's Enquiry into the Nature, Causes and Cure of this Direase, p. 63.

ORDER II.

even of alleviation, the difficulty of breathing continuing to increase, until the action of the lungs is at last entirely impeded by the quantity of water deposited in the chest. In some cases, the event is suddenly fatal, but in others it is preceded, for a few days previous to death, by a spitting of blood. Now and then hydrothorax ends in general dropsy, by which it is indeed sometimes accompanied from the beginning. But it more commonly impedes the action of the heart or lungs before universal dropsy has taken place, and destroys the patient apparently by suffocation in consequence of the increased pressure of the accumulated fluid on the lungs or by apoplexy from the pressure of dark venous blood on the brain, not unfrequently accompanied with serous effusion, either on its surface, or in its ventricles.

Dissections of this disease show that in some cases the water is either collected in one side of the thorax, or that there are hydatids formed in some particular part of it; but they more frequently discover water in both sides of the chest, accompanied by a collection in the cellular texture, and principal cavities of the body. The fluid is usually of a yellowish colour, possesses properties similar to serum, and, with respect to its quantity, varies very much, being from a few ounces to several quarts. According to the quantity, so are the lungs compressed by it; and where it is very considerable, they are usually found much reduced in size. When universal anasarca has preceded the collection in the chest, it is no uncommon occurrence to find some of the abdominal viscera in a scirrhous state.

The treatment of hydrothorax is to be conducted on the same general plan with that of anasarca; viz. by emetics, purgatives, and diuretics. With respect to emetics they do not seem however well calculated to afford any considerable degree of relief, and as the great desideratum in the cure of this disease is to evacuate the water without increasing the weakness still farther, purgatives, particularly those of a drastic nature, such as scammony, gamboge, &c. are not advisable. If the bowels are confined at any time, aperients of the saline class may be given from time to time as the occasion may require. Possibly a combination of potassæ supertartras and hydrargyri ...abmurias* taken at night, with something of a more active nature† in a liquid form the following morning, if necessary, would produce very beneficial effects.

The medicines most to be relied upon in hydrothorax are diuretics, and that which formerly was chiefly employed in this species of dropsy, is the squill, because, besides its diuretic effect, it possesses that of promoting an evacuation from the glands of the lungs;

- * B. Potassæ Supertartrat. gr. x. -- xx. Hydrargyri Submur. gr. ij. -- iv. Pulv. Zingib. gr. v. Syrup. Simpl. q. s. M.
 - ft. Bolus hora decubitus sumendus.
- † R. Infus. Sennæ 5x. Potassæ Tartrat 3j.—3i. Tinet. Jalapæ 3ij. Sprup. Rhamni 3j. M. ft. Haustus.

CLASS III,

in administering it, we should push it to as large a quantity as the stomach will bear without exciting nausea. Any of the forms recommended under the head of Anasarca may be prescribed, and besides the powder, we may try either the oxymel, vinegar or tincture; the ingredients indeed with which the squill is combined in the two former may, perhaps, add to its virtues.

If, after a sufficient length of time, we should fail to procure any good effects from a use of the squill, we ought then to make trial of the digitalis, as advised under the same head, and that of Phthisis.

Dr. Maclean offers it as his opinion* that digitalis exerts no diuretic operation on the urinary organs, but that as a successful agent in dropsy its effects are confined to the absorbents, and probably in a certain degree extended to the exhalents. When it increases the urinary secretion with promptness in dropsy, he thinks it may be attributed wholly to its restoring the impaired or lost function of the absorbing lymphatics, and probably by lessening serous effusion at the same time.

In administering this medicine the principal circumstances to be regarded are the age, strength, peculiar habit of the patient, stage of the disease, and degree of urgency of the symptoms. If the disease be far advanced, and immediate danger is indicated, the dose should be such as to produce a speedy effect. In general, a grain of the powder, or an ounce of the infusion⁺ taken three times a day, viz. morning, noon, and night, may be regarded as a full dose for an adult of moderate strength. If the herb be in perfect preservation and genuine, the habit will most likely feel the influence of this quantity in a few days. In female constitutions, or in males whose strength has been much reduced, this quantity should not be given oftener than twice in the day, evening and morning, and in young subjects, the dose ought to be reduced still farther in proportion to the age. Perhaps it would be best not to continue the use of digitalis for any length of time, but to stop for certain short intervals, as we shall thereby guard against its producing any deleterious effects, and prevent its disordering the stomach, or habit at large. During a course of this medicine, the state of the pulse, the stomach, the bowels, and sensorial functions ought to be watched attentively.

If it acts powerfully on the bowels, and produce either pain, griping, or a number of copious watery evacuations following one another in quick succession, attended with extreme faintness, languor, and prostration of strength, its use must be discontinued for

* See p. 158 and 160 of his Enquiry into the Nature, &c. of Hydrothorax.

 R. Fol. Digit. Purp. Incis. 3is	Ro. Infusi Digitalis Purp. Zi.
Canel. Alb. Contus. 3j.	Aq. Menth. Pip. Ziij.
Aq. Fervent. 3viij. Infunde per horas quatuor in va	Potassæ Subcarbonat. gr. xv.
dein liquorem effunde. Infusum.	Spirit. Æther. Nitrici Zss.—Zi. M.
It. Infusum.	ft. Haustus bis terve de die capiendus.

a day or two, and from ten to fifteen drops of the tincture of opium be given in some cordial water, repeating this dose at proper intervals, according to the frequency of the evacuations and the consequent debility. A lax state of the bowels has, however, been observed to be very favourable to the successful exhibition of digitalis, and other diuretic medicines.

When foxglove disorders the stomach, and in consequence of its unguarded or injudicious use, produces alarming symptoms, frequent doses of the confectio opii in small bulk, as in that of a pill, with warm cordials in very small quantity, (for the stomach immediately rejects every thing in large draughts) warm volatile anodyne embrocations to the epigastrium, and spirituous fomentations to the feet, will be found in general effectual means. If the stomach rejects every thing, rich broth clysters in small quantity, with from 80 to 150 drops of tinctura opii, may be thrown up, and repeated according to circumstances.

When after a fair trial of both squill and digitalis, the flow of urine is not increased although these medicines have been employed in increased doses, we must have recourse to diuretics of another class, such as the saline. Those in ordinary use are the potassæ subcarbonas, potassæ acetas, broom-ashes, and potassæ supertartras, the latter having been much used of late years, and frequently with great success in several species of dropsy, (See Anasarca.) We may give this drug either by itself, or combine it with squill and digitalis,* or with the other diuretics noticed under the head just referred to.

At the same time that we have recourse to these means, weshould apply blisters to the chest, shifting them from one side of it to the other, whenever they show a disposition to heal up; to prevent which, they ought to be dressed with some kind of stimulating ointment, such as the ceratum sabinæ.

The breathing will not only be somewhat relieved by the frequent application of a blister, but the irritation excited by it in the urinary passages, may possibly tend to facilitate the operation of the diuretic medicines.

Where hydrothorax is complicated with convulsive breathing

 * R. Fol. Digital. Purp. Exsiccat. Pulv. gr. vj. Potassæ Supertart. 3 vj. Pulv. Cinnam. Comp. Jj. M. ft. Pulv. in Chartulas vj. distribuend. 	 B. Pulv. Digitalis Purp. Scillæ äå gr. ix. Extract. Gentian. Jj. Ol. Junip. M. vj. Syrup. Simpl. q s. M. ft. Massa in pilulas xij. distribuenda quarum unam capiat ter de die cum Haustu Sequenti.
quarum unam sumat bis terve de die in Infusi Baccarum Juniperi Cyatho. <i>Vel</i>	R. Potassæ Supertart. Zi.—Zij. Aq. Fervent. Ziss. Spirit. Junip. Zij. Tinct. Cinnam, C. Zi. M. ft. Haustus.

resembling the common periodic asthma, it may be relieved by giving a grain of opium every hour for two or three doses, with about a drachm of æther in cold water, continuing the digitalis as before recommended.

When the accompanying cough is so urgent as to prevent sleep and aggravate every other symptom, as sometimes happens, opiates combined with squills and other expectorants may be administered.

If the patient is far advanced in life, and his strength much exhausted, or if the disease has been of any standing, and considerable debility has ensued, it will be necessary to administer tonics, combined with diuretics, as recommended in the treatment of anasarca, or as prescribed below.* For preventing farther accumulation when the water has been removed, and giving strength and energy, they will also be proper.

In a letter from Mr. Barr, of Birmingham, to Dr. Beddoes,[†] we are informed of the happy effects which were derived in a case of hydrothorax, from the aid of pneumatic medicine, in conjunction with other remedies, which of themselves had availed nothing.

He states, that his patient's face was become pale and emaciated, his eyes stared as if taking a last conscious view of their objects, his legs were swelled to such a degree that the skin was become much inflamed, and in danger of bursting; he had a continued tenesmus, and made very little urine; he could not endure an horizontal posture for a moment, but was under the necessity of being bolstered upright in bed through the night; even then, he slept little, and that little was disturbed and unrefreshing, for he frequently started from his sleep, under an impression of immediate suffocation.

One quart of oxygen, mixed with nineteen of atmospheric air, was directed to be inhaled every day; but as the symptoms were very urgent, it was thought right to join the use of those active medicines which had been prescribed for him before to no effect. He was ordered to take half a grain of digitalis in substance every evening, and four ounces of a decoction of the cortex cuspariæ in the course of each day.

On the third night after inspiring the fictitious air, he found him-

+ See his Considerations on the Medicinal Use and Production of Factitious Airs.

* R. Myrrh. Jij. Ferr. Sulphat. Potassæ Subcarbonat. ää 3ss. Extract. Anthemidis. Ji. Syrup. Simpl. q. s. M.

ft Pilulæ xxxvj. Capiat ij. ter in'die cum Cochl. magnis duobus Misturæ Scquentis. ORDER II.

self more composed, he could remain longer in one posture, and the startings during sleep seemed both less frequent and less violent.

Every night he was sensible of amendment; in ten days he could bear the removal of several of the pillows that bolstered him up in bed, and he could sleep for three or four hours without one starting fit. The swellings of his legs began now to subside, the tenesmus was entirely removed, the quantity of urine was considerably increased, and he could walk up stairs with much ease; his appetite and cheerfulness began to return, and the pale face of disease to give place to the florid countenance of health.

In the course of the second week the quantity of oxygen had gradually been increased to two quarts a day, diluted as before. In four weeks from the patient's beginning to inspire the vital air, not a vestige of the disorder remained, except weakness: he could lay his head as low in bed as when in perfect health, and sleep the whole night; no swelling of the legs remained, no difficulty of breathing upon ordinary exertion, and every function was performed with regularity and ease. He discontinued the use of all medicines except a laxative pill occasionally, and at the age of sixty seemed to possess uncommon strength, agility, and vivacity.

Such is the report made by Mr. Barr, of the effects of vital air, in hydrothorax, which from having proved so highly beneficial, we may employ as an auxiliary mean.

That aliment which contains the greatest quantity of nutriment in the smallest bulk, and which requires at the same time, the least effort of the digestive organs to convert it into animal juices, reason and experience point out as the best in hydrothorax. The food should be well masticated, and the free motion of the diaphragm never interrupted by a full meal. During a course of diuretic medicines the patient should drink freely of liquids, and particularly of such as are supposed to increase the flow of urine.

If all our endeavours to carry off the water, or promote its reabsorption, prove fruitless, and a fluctuation is evidently perceptible, and particularly when lodged in the pericardium, we should then perform a paracentesis of the thorax. Where it is loose in the sacs of the pleura, or in the pericardium, we may with the assistance of diuretics joined with tonics, possibly effect a cure by means of this operation; but where it is accumulated in bydatids, or in the cellular texture surrounding the bronchiæ, we shall derive no advantage from it.

The practice of evacuating water contained in the thorax by an incision, is of as ancient a date as the days of Hippocrates. For the mode of performing the operation, I beg leave to refer to Mr. Bell's System of Surgery.

Before the evacuation of the water, the patient's situation seldom admits of much bodily exertion. Somewhat, however, may be done by the frequent and diligent use of a flesh-brush, or by friction with flannel all over the body, but especially over the chest, and as near the seat of the complaint as possible. From the circulation

CLASS III.

of blood being very languid in the feet, and legs, these parts are in general very cold, and ought therefore to be enveloped in worsted or fleecy hosiery stockings, being well rubbed every morning and night.

The great coldness of the bodies of dropsical subjects, and the total want of perspiration, evidently point out the necessity of warm clothing, and there are no cases in which a flannel covering will prove more beneficial, or more grateful to the sensations of the patient.

As soon as the evacuation of the water, or the relief of urgent symptoms will permit, no day should elapse without the patient either walking, riding on horseback, or in an open carriage; for the frequent but gentle agitation of the body, and the moderate exertion of the muscles, together with the salutary influence of a pure healthy atmosphere, will assist greatly in giving tone, vigour, and energy to the whole frame. The lungs of some persons who labour under hydrothorax are however extremely susceptible of a cold frosty air, it being no sooner respired, than they are seized with a cough, and wheezing, and experience a painful sense of constriction about the chest. Under such circumstances it will be better to keep within doors.

IV. INTUMESCENTIÆ SOLIDÆ, OR SWELLINGS OF THE SOLID PARTS.

RACHITIS, OR RICKETS.

THE characteristic marks of this disease are, an uncommon size of the head, swelling of the joints, flattened ribs, incurvation of the spine, distortion of the cylindrical bones, protuberance of the belly, and general emaciation.

Rickets is an hereditary disease in some families, though parents that have been a flected with it, have sometimes a healthy and robust offspring. In some instances, I think, it can be traced to a venereal taint, which though not the immediate cause, is very often an exciting one of it and scrofula. At least it is certain that syphilis transmitted from parents to their children, appears in the latter in a manner very different from that in which the former are affected. We find that the children of the indigent and profligate are those most generally afflicted with rickets; but at the same time it must be allowed, that there are many circumstances which conduce to this disease; such as a damp and cold residence, impure air, inattention to cleanliness, bad nursing, want of due exercise, a deficiency of food and debility. Difficult dentition, and the pain and bowel complaints arising from it, may favour, in a powerful manner, the action of the exciting causes of rickets.

The proximate cause of the disease is now supposed to be a deficiency of the phosphate of lime, or animal gluten, in the bones;

RICKETS.

hence the latter are deprived of that necessary strength and solidity in consequence of the prevailing debility in the vessels, so that the former, instead of being conveyed to the bones, is deposited in other parts of the body. Thus we find particles of lime often evacuated in the urine.

The disease seldom appears before the ninth month, and very rarely shows itself after the second year of a child's age. It is more frequently met with among the children of the poor than in those of higher rank, and seems to be almost solely confined to cold climates where much moisture prevails, which seems to indicate that a peculiar atmosphere has a great share in giving rise to it.

It usually comes on slowly, and the first appearances of it to be observed are, a flaccidity of the flesh, emaciation of the body, paleness, and loss of colour in the cheeks, if they have been rosy, and a slight degree of tumefaction of the face. The head at the same time appears large with respect to the body, and the sutures and fontanelle are preternaturally open. The head continuing to increase in size, the forehead becomes at length unusually prominent, and the neck appears very slender in proportion to the head. Dentition is at the same time very slow, and much later than usual; and the teeth that do appear soon spoil, and are apt to fall out. The ribs lose their convexity, the sternum protrudes in the form of a ridge, the spine is incurvated, and the epiphyses at the several joints of the limbs become swelled, while at the same time the limbs between the joints appear to be more slender than before, and from their inability to support the weight of the body, become somewhat flexible, and at last much distorted.

With these symptoms, the child experiences a great diminution of its strength, is averse to making the least exertion, and is unable to walk. Its appetite is not often much impaired, but its stools are usually frequent and loose, and its abdomen appears uncommonly full and tumid. With regard to its mental faculties, the understanding is most generally very mature, but in a few cases stupidity or fatuity ensues. At the commencement of the disease there is no fever present; but in its more advanced stage a frequent pulse, with other febrile symptoms of a hectic nature, attend.

In some cases the disease proceeds no further, and the child gradually recovers its health and strength, the limbs being left, however, in a distorted state. In others it continues to increase, till at last every function of the animal economy becomes affected, and the tragic scene is closed by death.

Cretinism (which is to be met with very generally among the inhabitants of that part of Switzerland nearest to Italy, in the deepest vallies of the Alps, where the atmosphere is extremely humid, in consequence of numerous waterfalls and rivulets that emit powerful exhalations through the influence of the sun's heat, while they are secluded from the access of every drying wind) is a disease which has been supposed to be only as high a degree of rachitis as human nature can possibly sustain.* This opinion is corroborated by an observation that the different stages or degrees of the evil correspond with the variations in the atmosphere. Those, for example, who inhabit the deepest and most recluse vallies are reduced to the lowest state of imbecility and idiotism; in those who are somewhat more elevated, the mental powers are not so completely obtunded; and others still more elevated, and of course less exposed to exhalations, will probably be deformed merely with wens or swellings about the joints, and other symptoms of rachitis. Those who are nearer to the summits are perfectly exempt from all these appearances.

Cretinism is, in many instances, connected with goitre, or bronchocele, (See this disease.) An enlargement of the thyroid gland is indeed a striking feature in the unsightly aspect of the cretin, but it is not a constant attendant; for cretinism is frequently observed without any affection of the thyroid gland, and this gland is often much enlarged without any affection of the intellectual faculties.

The production of cretinism by the bad quality of the air and food, the neglect of moral education, and other evils attendant upon poverty and indigence, and the deformity becoming so general in those regions by a seclusion from the rest of mankind, and by perpetual intermarriages, is supported by facts so strong and pointed, that the greater number of cases in mountainous districts, may safely be ascribed to these causes, instead of to the use of snow water, as a few have supposed. That a use of snow water produces either goitre or cretinism, is an absurd idea, for persons born and living in places contiguous to the glaciers, who drink no other water than what flows from the melting of snow and ice, are not afflicted with these disorders, and they are observed frequently in places where snow is unknown.

The causes of cretinism begin to operate upon the system soon after, and perhaps even before birth: the want of energy in the parent is communicated to the offspring, the children become deformed and cachectic very early in life, the growth and development of the body are impeded, the abdomen becomes enlarged, and the glands swelled in various degrees; moreower, the powers of the mind remain dormant, and are at length obliterated, partly from the want of proper organization, and partly from the total neglect of every thing like education.

The head of the cretin is deformed, his stature diminutive, his complection sickly, his countenance vacant and destitute of meaning, his lips and eyelids coarse and prominent, his skin wrinkled and pendulous, his muscles loose and flabby, and frequently he is affected with an enlargement of the thyroid gland, or goitre, which greatly adds to his unsightly aspect. The qualities of his mind cor-

• See Dr. J. F. Akerman's Inquiry into the Causes of a singular Deviation from the human Species in the Alps.

RICEETS.

respond to the deranged state of his body, and the disease prevails in all the intermediate degrees from excessive stupidity to complete fatuity.

Cretinism was observed in Chinese Tartary by Sir George Staunton in a part of that country much resembling Savoy and Switzerland in its Alpine appearance. Dr. Abercrombie mentions* that many cases of it are to be met with in the Pyrennees, and les Cevennes of France.

A race of Cretins existing in the South of France has lately been presented to the notice of the profession,[†] under the appellation of Cagotts. In this part of France, this degraded race is widely extended : the individuals of it, deformed with bronchocele, have an indistinct articulation, an air of stupidity, a sallow complexion, and an extreme apathy to all external objects. The Cagotts are pretty much the same as the Cretins of the Alps; they both present the same degree of imbecility, the last remains of the intelligence of man, together with the last traces of the human form.

The rickets, although attended with much distortion of the bones, and various other unpleasant symptoms, very seldom proves fatal; and we are only to regard it as attended with danger where the distortion becomes so great as to affect the office of the lungs and other organs; or where the enlarged size of the head shows that it contains a considerable quantity of water within it; or where the food is passed unchanged by digestion, which denotes a highly diseased state of the mesenteric glands. Children at the breast are more exposed to peril than those that have reached three or four years.

Various morbid affections of the internal parts are to be observed on opening the bodies of those who have died of this disease. The brain has been commonly discovered in a flaccid state, with effusions of a serous fluid in its cavities. The lungs have been found in a morbid condition, seemingly from some inflammation that had come on towards the close of the disorder; the spleen and liver are flaccid and enlarged; the intestines are pale, or rather whitish; all the lymphatic glands, especially those of the mesentery and bronchia, are enlarged, and the latter sometimes suppurated; the bones, reduced to a fibrous state, are flexible, bent in several directions, and easily cut. With respect to the muscular parts, they have been found very soft and tender, and the whole of the dead body without that degree of rigidity which is so common in almost all others.

In the cure of the rickets we should proceed on the plan of invigorating the system by bracing the solids, and promoting digestion and the formation of good chyle. For this purpose, we must have recourse to such medicines as possess a tonic power, together with frequent immersion in cold water, the effects of which may be much

^{*} See his Inaugural Dissertation on Alpine Idiotism.

^{† -} the Translation of Travels in the Pyrennees by Mons. Ramond.

increased by frictions with flannels, a free, open, and dry air, a generous nutritive diet, with wine, and proper exercise by carrying the child in an horizontal posture. An erect one might be apt to increase the deformity.

As children cannot easily be prevailed upon to take the cinchona bark, or any kind of bitters, for the purpose of invigorating the system, myrrh* and the metallic tonics must be employed. The most proper of these are the ferri carbonas, ferrum ammoniatum, and zinci oxydum, which may be given as advised below, t together with a few grains of rhubarb. The quantity of this is to be increased or diminished according to its effects; and the dose of the ferri carbonas, ferrum ammoniatum, and zinci oxydum, may be augmented gradually.

Where the child can be persuaded to take the cinchona, we may give it at the same time with the metallic tonics either in substance, decoction, or infusion, or we may try the extract dissolved in a little Port wine.

To assist the effect of these remedies, a gentle emetic should be given occasionally, but more particularly in those cases where the appetite and digestion are considerably impaired. The moderate agitation of the abdominal viscera produced by this medicine, will greatly tend to remove the obstructions of the mesenteric glands. The bowels are to be kept gently laxative with rhubarb joined with a small quantity of any neutral salt.

When the rickets are accompanied with mesenteric obstructions, deobstruents with small doses of rhubarb, and repeated frictions on the abdomen, will have a beneficial effect.-See Scrofula and Atrophia.

In cases of difficult dentition we should resort to the means advised under this head, and in those of worms to vermifuge medicines. In venereal taints we may prescribe tonics combined with mercurials.

* R. Myrrh. Optim. Pulv. Columb. ää gr. iv.-x. Ferri Sulphat. gr. i. M. ft. Pulvis ex pauxillo syrupi bis quotidie

- capiendus.
- + R. Vin. Ferri M. xx. ad lx. ex Cochl. ij-Decoct. Cort. Cinchon. bis in die.

Vel

Vel

R. Ferri Carbonat. gr. vj. Pulv. Rhei gr. iv. Sacch. Alb. Pulv. gr. viij. M ft. Pulv. mane et vespere sumendus.

- R. Tinct. Ferri Ammoniat. 3j. Capiat. Cochl. min. j. in Aquz frigidæ Cyatho bis in die. Vel
- R. Ferri Ammoniat. gr. ij .- v. Confect. Rosæ q. s. M.
- ft. Bolus bis terve in die capiendus. Vel
- R. Zinci Oxydi gr. iv.-xij. Pulv. Cinnam. C. gr. xxiv. Sacch. Alb. Jij. M. ft. Pulv. in Chartul. xij. dividend.
- quarum unam capiat hora decubitus et mane quotidie. Vel
- R. Tinct. Ferri Muriat. M. iij .- vi. Infus. Cort. Cascaril. Zi. M.
- ft. Haustus ter in die adhibendus.

RICKETS.

Absorbents have been employed in rachitis by some practitioners, it is said, with considerable success, and may therefore be combined with the tonics before recommended

In rickets, the principal advantage is to be derived however from general treatment: the patient, if a resident in a city, is to be removed to the country, where an elevated and dry situation should be chosen; he is to be supplied with a nourishing diet, and a moderate quantity of wine. But as the poor, among whom the disease is most frequently observed, cannot change their residence, they should be placed in the highest apartment of the house, which should be kept well ventilated.

The bed on which a ricketty patient lies should consist of a hair mattrass or oaten chaff, or it might be made of dried fern-leaves, among which some aromatic herbs were mixed. Such beds are better than those made of feathers; for they do not yield to the weight of the body, and they are much drier. If the patient be very young, he should be placed on his back, so that the weight of his body may have as little influence as possible on the bones; but as it is painful to remain constantly in this position, he may be allowed to sit up now and then, but not on a soft chair : he is to be placed on a seat capable of making a uniform resistance, with a high straight back, and without arms. He should not be allowed to walk for a considerable time; at first he will be incapable of doing so without assistance, and the strings and ribands necessary for supporting him, contribute, by pressing on the parietes of the thorax, to deform that cavity.

Mechanical means have been proposed for obviating the effects of this disease, but it is nearly fruitless to attempt using any machines with very young children, and it is also impossible to confine them on their back in bed; besides it would be extremely injurious to keep them constantly in this posture: the continued extension of the limbs, and the inactivity of the muscles, would add to the general debility, and consequently increase the disease. Splints applied to the limbs, strong leather boots, and the apparatus for the spine, are really useful only in those cases where the patient is of a certain age, and when the progress of the disease is gradual, and the strength not too much exhausted; and even in most of these cases the inactivity necessarily occasioned by these machines, is productive of disadvantages which are not compensated by their good effects. Apparatuses of this kind may probably therefore be fitter for correcting vicious attitudes contracted by children of a weak frame, than deformity arising from rickets.

Mr. John Veirac, surgeon at Rotterdam, in his Treatise on the Rickets, which obtained a premium from the Society of Arts and Sciences at Utrecht, asserts that the acidity of the milk in the stomachs of infants, is incorporated with the mass of blood, and insinuates itself into the very substance of the bones. We are informed by him, that the blood in these cases after death, effervesces with the liquor ammoniæ c. The cure he recommends, corresponds

CLASS III.

with this theory, and consists in the exhibition of alkaline medicines.

Mons. Bonhomme of Paris, in his Memoir on the Nature and Cure of Rachitis,* advises a similar mode of treatment. According to this gentleman the disorder arises, on the one hand, from the developement of an acid, approaching in its properties to the vegetable acids, particularly the oxalic, and on the other, from the defect of phosphoric acid, of which the combination with animal calcareous earth, forms the natural basis of the bones, and gives them their solidity. From this opinion he infers, that the proper treatment of rachitis must turn on two principal points, viz. to prevent the developement of the oxalic acid, and to re-establish the combination of the phosphoric with the basis of the bones.

These intentions, he thinks, may often be accomplished by the internal use of phosphate of lime and phosphate of soda, and by the external use of alkaline lotions. In this Memoir, he relates several cases, in which these practices were apparently attended with the best effects. A powder was formed of equal parts of phosphate of lime and phosphate of soda, and taken by infants twice a day, to the extent of a scruple for a dose. The alkaline solution was made, by dissolving half an ounce of common potass in a pound of very pure spring water. When this solution is to be used, the skin must first be rubbed with a dry cloth, or a piece of fine flannel. After this precaution, the diseased parts are to be washed carefully with the warm solution, and at length wiped so as to leave no trace of moisture. This wash must be repeated at least twice a day.

We are further informed by Monsieur Bonhomme, that he has seen various instances of children cured of their disposition to rachitis, merely by washing with the alkaline liquid, but he considers the internal remedies as possessing superior efficacy.

He contends, that the calcareous phosphate taken internally, is really transmitted by the lymphatic passages, and contributes to ossification, and that the internal use of the calcareous phosphate, whether alone or combined with the phosphate of soda, powerfully contributes to restore the natural proportions in the substance of the bones, and thereby accelerates the cure of rachitis. In support of these opinions, he relates various experiments made on young fowls, some of which took a proportion of calcareous phosphate with their food. After an exact comparison, there could (he tells us) be no doubt of the efficacy of calcareous phosphate in favouring the progress of ossification.

* See Dr. Duncan's Annals of Medicine for 1797.

ST MART I MAR HAVE Y & J

ORDER III.

IMPETIGINES.

A DEPRAVED habit, producing preternatural affections of the skin, or external parts of the body, characterizes this Order.

SCROFULA.

SCROFULA consists in hard indolent tumours of the conglobate glands in various parts of the body; but particularly in the neck, behind the ears, and under the chin, which after a time suppurate and degenerate into ulcers; from which, instead of pus, a white curdled matter, somewhat resembling the coagulum of milk, is discharged.

The first appearance of the disease is most usually between the third and seventh year of the child's age, but it may arise at any period between these and the age of puberty; after which it seldom makes its first attack. It most commonly affects children of a lax habit, with a smooth, soft, and fine skin, fair hair, rosy cheeks, and a delicate complexion; but it is occasionally met with in those of a dark one. It likewise is apt to attack such children as show a disposition to rachitis, and marked by a protuberant forehead, enlarged joints, and a tumid abdomen.

Scrofulous persons are often comely and handsome, and rather distinguished for acuteness of understanding and precocity of genius. They are however seldom robust, or able to endure much fatigue without having their strength greatly exhausted, and their flesh much wasted; but when they once begin to regain these, their convalescence is usually rapid.

Scrofula prevails most in those climates where the atmosphere, is cold and humid, where the seasons are variable, and the weather unsteady. From latitude 45 to 60 is the principal climate of this disease. A long continuance of inclement weather may increase any predisposition to scrofula; and in persons already much predisposed to it, any uncommon, though temporary exposure to wet and cold, is sometimes an exciting cause of an immediate attack. Besides climate, and exposure to moist air and atmospherical vicissitudes, every other circumstance which weakens the constitution, and impairs the general strength of the system predisposes to scrofula; thus, breathing impure tainted air unfit for respiration, and living upon food of an unwholesome and indigestible nature, which does not afford due nourishment to the body, favours an attack of scrofula, by reducing the strength of the system, and making the person weakly. The neglect of due personal cleanliness and of salutary exercise, indolence, inactivity, the want of warm clothing, confinement in cold damp habitations, &c. may all be regarded as

so many exciting causes, and satisfactorily account for the prevalence of the disease among children employed in large manufactories, as at Manchester, &c.

Scrofula is by no means a contagious disease, but beyond all doubt is of an hereditary nature, and is often entailed by parents on their children. The patient it is true is not born with the disease, but only with a greater aptitude to receive certain morbid impressions, which may bring the latent disposition into action. There are indeed some practitioners who wholly deny that this* or any other disease can be acquired by an hereditary right; but that a peculiar temperament of body, bias, or predisposition in the constitution to some diseases, may extend from both father and mother to their offspring, is, I think, very clearly proved; for example, we very frequently meet with gout in young persons of both sexes, who could never have brought it on by intemperance, sensuality, or improper diet, but must have acquired the predisposition to it in this way.

A remarkable circumstance attending the transmission of scrofula, is, that although it is an hereditary disease, it does occasionally pass over one generation and appear again in the next, so that the grandfather and grandson (the first and third generations) shall both be scrofulous, while the intermediate one which holds the more intimate relation of father and son, and connects the two others together, shall be exempted from any attack of the disease.

The matter which scrofulous sores generate, does not seem to possess much acrimony; for if the sore be of a limited extent, the system does not suffer by its continuance; nor do the neighbouring parts seem to be much affected by its vicinity. Neither is it contaminating, as has been proved by Mr. Kortum,[†] who attempted to transfer scrofula from one person to another by inoculation; but although he took great pains to insert the matter completely, and although he repeated the experiment frequently, yet all his attempts failed of success; as no disease was communicated, nor even any evident irritation excited at the place where the matter was inserted. All apprehension of scrofula being propagated by contagion or contact, appears therefore to be a groundless prejudice.

The late Dr. Cullen supposed scrofula to depend upon a peculiar constitution of the lymphatic system. One of the most frequent symptoms of this disease is undoubtedly an enlargement of the lymphatic glands, and the frequency, and often universality of such swellings, have induced some physicians to suppose scrofula as depending upon a morbid affection of the lymphatic system, but many other parts of the body which show little of a glandular structure, are very often the primitive seats of scrofula. A modern

* See Essay on the Diseases of the Absorbent System, by W. Goodlad.

+ De Vitio Scrofuloso, p. 218.

writer,* considers scrofula as a disease arising from, and generated by disorders of the digestive organs, but this opinion is ill-founded. Some writers have attributed much influence in its production to the habitual use of impure water, among whom is the late Dr. Heberden. In my opinion, scrofula is a disorder closely connected with a delicate constitution, lax fibres, and debility.

It is a disease of very frequent occurrence in this country, particularly in large manufacturing towns, appearing under various forms, and in different degrees of severity, from a state of mildness, which hardly betrays any perceptible external symptoms, to a state of violence, which produces the most miserable objects of human wretchedness; and whenever it mingles with any accidental or local complaint, it makes all the symptoms worse and more difficult to cure: this happens particularly in syphilis.

The attacks of scrofula seem much affected or influenced by the periods of the seasons. They begin usually some time in the winter and spring, and often disappear, or are greatly amended, in summer and autumn. The first appearance of the disorder is commonly in that of small oval or spherical tumours under the skin, unattended by any pain or discolouration. These appear in general, upon the sides of the neck, below the ear, or under the chin; but in some cases, the joints of the elbows or ankles, or those of the fingers and toes, are the parts first affected. In these instances we do not, however, find small moveable swellings, but, on the contrary, a tumour almost uniformly surrounding the joint, and interrupting its motion.

After some length of time, the tumours become larger and more fixed, the skin which covers them acquires a purple or livid colour, and being nuch inflamed, they at last suppurate and break into little holes, from which at first a matter somewhat puriform oozes out; but this changes by degrees into a kind of viscid serous discharge much intermixed with small pieces of a white substance, resembling the curd of milk.

The tumours subside gradually, while the ulcers at the same time open more, and spread unequally in various directions; after a time, some of the ulcers heal; but other tumours quickly form in different parts of the body, and proceed on in the same slow manner as the former ones, to suppuration. In this way the disease goes on for some years, and appearing at last to have exhausted itself, all the ulcers heal up, without being succeeded by any fresh swellings; but leaving behind them ugly puckerings of the skin, and scars of considerable extent. This is the most mild form under which scrofula ever appears.

In more virulent cases the eyes are particularly the seat of the disease, and are affected with ophthalmia, giving rise to ulcerations in the tarsi, and inflammation of the tunica adnata, terminating not unfrequently in an opacity of the transparent cornea.

* See Essay on Scrofula by Mr. Richard Carmichael, p. 26.

In similar cases the joints become affected; they swell, and are incommoded by excruciating deep-seated pain, which is much increased upon the slightest motion. The swelling and pain continuing to increase, the muscles of the limb become at length much wasted. Matter is soon afterwards formed, and this is discharged at small openings made by the bursting of the skin. Being, however, somewhat of an acrimonious nature, it erodes the ligaments and cartilages, and produces a caries of the neighbouring bones. By an absorption of the matter into the system, hectic fever at last arises, and in the end proves fatal.

The bones also of scrofulous persons partake of the general disease in the constitution: they seem to contain a smaller proportion of animal earth, and a larger of gelatinous matter, than what accords with the composition of a healthy bone, on which account they are exceedingly susceptible of a morbid action. The diseases to which they are most liable, are general and partial enlargement, inflammation, suppuration, and exfoliation. They are also easily fractured, which facility is much increased, especially in the long bones, by the deficiency of solid substance; for the cylindrical shell is preternaturally thin, and therefore mechanically weak, so that the bone breaks upon the application of an inconsiderable force.

A diseased state of the vertebræ, which in consequence of the softness of their bodies occasions a protrusion of their spinal processes, and a compression of the medulla, is generally allowed to be closely connected with scrofula.

The primary attacks of scrofula often admit of an apparent cure, while their sequellæ are secretly laying the foundation of diseases which undermine the patient's constitution, and unexpectedly manifest their insidious effects at a distant period of time, when no suspicion was entertained of their existence.

When scrofula is confined to the external surface, it is by no means attended with danger, although, on leaving one part, it is apt to be renewed in others; but when the ulcers are imbued with a sharp acrimony, spread, erode, and become deep, without showing any disposition to heal; when deep-seated collections of matter form among the small bones of the hands and feet, or in the joints; or tubercles in the lungs, with hectic fever, arise, the consequences will be fatal.

On opening the bodies of persons who have died of this disease, many of the viscera are usually found in a diseased state, but more particularly the glands of the mesentery, which are not only much tumefied, but often ulcerated. The lungs are frequently discovered beset with a number of tubercles or cysts, which contain matter of various kinds. Scrofulous glands, on being examined by dissection, feel somewhat softer to the touch, than in their natural state; and when laid open, they are usually found to contain a soft curdy matter mixed with pus. Examinations after death of those who have laboured under a diseased state of the spinal column have shown that almost all the glands are found in an enlarged, diseased, and

often suppurated condition, and that cysts are also discovered, connected with the diseased vertebræ that contain curdy, purulent, and other matter of unequal consistence.

Scrofula is a disease, the cure which is of acknowledged diffieulty. Its treatment naturally divides itself into two periods. The first is, that in which, without any local sore or other marked symptoms of disease, there is sufficient evidence of a scrofulous predisposition prevalent in the system. The other is that, in which some local sore, or other scrofulous symptom, which requires appropriate management, that may either concur with the general treatment of the constitution, or interfere with it, has actually taken place.

As scrofula is greatly promoted by the slow operation of a number of circumstances, which produce a gradual change in the constitution, there is great reason to expect benefit from placing the patient in a different situation of circumstances. If, for instance, the continuance of improper diet has seemed to favour the appearance of the disease, an amelioration of it will naturally counteract this tendency. A similar advantage will be derived from substituting the respiration of pure salubrious air, instead of what is tainted and unwholesome; and in like manner, every management conducive to health, and that will invigorate the body, will contribute to correct the disposition to scrofula.

The languor and debility which prevail in scrofula, naturally indicate the necessity of employing a plentiful supply of wholesome nourishment, in such quantity as the stomach can bear, without being overloaded, and of this light animal food ought to form a fair proportion. The quantity must be regulated by the appetite and powers of digestion. Milk, puddings, rice, and other farinaceous substances ought to constitute the remainder of the patient's diet. Where there is occasional atony in the stomach and languor, a moderate allowance of wine will be likely to prove salutary, but it will be best to give it between meals, with a bit of bread or cake.

To ward off an attack of the disease in those who show a predisposition to it, it will be advisable that they take every day regular and moderate exercise, continued sufficiently long to dispose them to rest, without inducing any degree of fatigue. When the patient is either too young or too weakly to take sufficient exercise, by exertions of his own, external friction assiduously applied, and persisted in for a length of time, are usually substituted, and, in young children in particular, have been practised in many cases with a very good effect.

Another highly important external application is bathing the body. The bath may be either warm or cold, simple, or impregnated with various medical substances. Cold bathing, especially in the sea, is a remedy universally employed in scrofula, and apparently with the greatest advantage in many cases; for it appears not only to improve the person's health and strength, but likewise to promote the disper-

sion of enlarged glands, and the resolution of indolent swellings in the joints, even after they have attained a considerable size. But in order that cold bathing may be practised with safety and advantage, the constitution should have vigour to sustain the shock of immersion without inconvenience. If the immersion be succeeded by a general glow over the surface of the body, and the patient feels cheerful, and has a keen appetite, we may conclude that the bath agrees with him; but if he shivers on coming out of the water, continues chilled, and becomes drowsy, we may be assured that the cold bathing will not prove serviceable, and ought therefore to be discontinued. In all weakly patients the immersion should be momentary.

When any doubt is entertained with regard to the probable effects of cold bathing, it will be a prudent precaution to premise the use of a warm bath, which is often serviceable in those cases of scrofulous weakness, which forbid the employment of a cold one. One great advantage of warm bathing is to relieve a certain dryness of the skin, which often accompanies scrofulous emaciation and weakness, and occasions much oppression and distress. A small number of immersions is, in general, sufficient to accomplish the object, and to prepare the patient for the safe and beneficial use of the cold bath ; though, when a great degree of scrofulous debility prevails, it may be necessary to continue the warm bathing, at the rate of two or three immersions a week, for some length of time.

At the commencement of a course of warm bathing, an immersion from twelve to twenty minutes, with a temperature of water varying from 90 to 100 of Fahrenheit's thermometer may be recommended; but persons much accustomed to the practice of warm bathing, in general remain longer at a time in the bath, and use a higher temperature of heat.

To promote the efficacy of the warm bath, frictions, with some stimulant substance, are often employed, and with advantage, particularly in certain cases of scaly scrofulous eruptions, and some of the more solid kinds.

The clothing of scrofulous patients ought to be of such a nature, as completely to protect the wearers against any inclemency of the weather, and to keep them comfortable and warm: a flannel dress ought therefore to be worn next to the skin in cold weather. The reason why weakly people so sensibly feel the vicissitudes of weather in this country is, that in general they are too thinly clad, and this inconvenience has been much increased of late, by the airy and light modern attire, adopted by our fashionable females. In very bad cases, a change of climate may be advisable, but where circumstances will not admit of this, artificial warmth by fires or a stove must be substituted.

Every weakly scrofulous person, who wishes to recruit his health and strength, should retire to bed betimes each night, rise early in the morning, and, if possible, select for his residence a situation where the air is pure and dry. It is indeed the unavoidable lot of the poor in large towns, and particularly in manufacturing ones, to inhabit cellars or other cold, confined, damp, and ill-ventilated places.

It is generally recommended to scrofulous persons, who use seabathing, to drink a little of the water daily, that it may act as a gentle purgative, and empty the intestinal tube of all feculent matters. When not at the sea-side, a solution of any of the neutral salts, such as the potassæ tartras, potassæ sulphas, &c. may be substituted.

The submuriate of mercury is, however, by far the most celebrated of all the purgative medicines, which have been employed in the treatment of scrofula, and it is undoubtedly a serviceable remedy in many stages of the disease. To enjoy its beneficial effects however, with safety, we must be careful to avoid giving it in so large a quantity, as to produce the specific effects of mercury to any extent; for it is well known that any deep mercurial impression on the system, aggravates every symptom of scrofula. The hydrargyri submurias, however, when given cautiously in moderate doses, so as to act merely as an alterative, or gentle purgative, agrees well with scrofulous complaints, and greatly contributes to discuss tumours and resolve indurations of such a nature. But to produce the desired effect, this alterative course must be continued for a sufficient length of time, carefully watching its effect, lest it should exceed the prescribed bounds, and produce any ptyalism, or severe purging. The dose must be regulated by the age of the patient, and other circumstances. A few weeks trial will be sufficient to determine the probability of its removing or relieving the complaint.

It recent cases of obstruction, the submuriate of mercury joined with tartarized antimony,* has been used with benefit; and during the progress of the disease, where there is much irritation, or where there are deep-seated affections of the joints, opium has been added.

Other alteratives, such as the hydrargyrus cum sulphure, † Plummer's pill, ‡ as likewise antimonials, with decoctions of guaiacum, sarsaparilla, sassafras, dulcamara, and mezereon, together with the Lisbon diet-drink (which is a combination of these,) have likewise been much employed, but usually without any seeming advantage.

Muriated barytes is said to have been given in some cases of

- R. Pulv. Cretæ Præparat. 3j. Hydrargyri Submuriat. iij.—vj. Antimon. Tartarizat. gr. ij. M. ft. Pulvis in Chartulas xij. dividend.
 - quartam sumat j. bis in die.
- † R. Hydrargyr. cum Sulphur. gr. xv. Pulv. Antimon. gr. j. M.
 - ft. Pulv. nocte et mane sumendus.
- t R. Hydrargyr. Submuriat. Antimon. Sulphuret. Præcip. aa 358. Gum. Guaiac. 3j. Bals. Copaib. q. s. M.
 - ft. Massa in Pilulas xxx. distribuenda, quarum capiat j. vel ij. omni nocte.

CLASS III.

scrofula with success. The proper dose is from three to ten or twelve drops twice a day, according to the age of the person. Beyond a certain dose, it is apt to occasion sickness, tremors, and a loss of power.

The muriate of lime, we are given to understand by Dr. Wood,* has been much employed at the Newcastle Infirmary in lieu of the muriate of barytes, and with two great additional advantages; viz. its action was more immediate, and no bad consequences attended an over-dose, while at the same time its efficacy was decisive. He used it at first in the form of crystals, by dissolving three grains in an ounce of water; but he found the process of crystallizing the salt to be too tedious and difficult for general use, and that it did not possess any advantage over a fluid solution of the carbonate of lime in muriatic acid. Of the solution prepared agreeably to the Edinburgh Pharmacopœia, about a drachm for adults, and thirty drops for children, given in water twice or thrice a day, will be a sufficient dose.

A late writer on scrofulat tells us, however, that the muriate of lime had been employed by his colleague Professor Thomson of Edinburgh, in various cases of this dssorder, without having derived benefit from it in a single instance. I can say little in its praise, as in the cases I have employed it, no evident amendment or advantage was derived from it.

Medicines of the narcotic tribe, but more particularly hemlock. have also been used for the cure of scrofula, both in the stage of swelling, and that of ulceration. From my own experience of hemlock, as well as the report made of it by others, it appears when administered internally, to prove often serviceable in discussing swellings of this nature; and it likewise appears, in some cases of ulceration, to have afforded relief by being employed externally either in the form of poultice, or fomentation, or both. As an internal remedy in the ulcerated stage of scrofulous tumours, it seems to be inefficacious. It has, however, been considered by a modern writer, as an useful auxiliary in cases of great irritation, particularly if it be combined with calomel or preparations of iron, when either of these remedies is indicated.

To enjoy the full benefit of the curative powers of hemlock, it will be necessary to give it to the full extent that the constitution can bear with impunity. The limit of the dose, therefore, is to be measured by its effect in producing incipient symptoms of giddiness or nausea, which disturb the functions of the head and stomach.

* See the Edinburgh Medical Journal, vol. i. p. 147.

 Treatise on Scrofula by Mr. J. Russel, p. 85.
 Essay on the Diseases of the Vessels and Glands of the Absorbent System by W. Goodlad.

> B. Extract. Cinchon. 3ij. ----- Conii. 3j. M. fiant Pilul. XL. quarum sumat ij .-- iij. bis vel ter de die.

ORDER III.

The course requires to be continued many weeks, before the good effects of its operation are perceptible.

The juice of the fresh leaves of the tussilago or coltsfoot, is said to have been given with some advantage. When it cannot be procured in the fresh state, a strong decoction of the dried leaves may be substited.

Lime-water and alkalies, as the sodæ subcarbonas, carbonate of ammonia, &c., are enumerated among the remedies often used in this disease, and administered, no doubt, under the supposition of an acid acrimony prevailing in the fluids. In some instances, a junction of soda with cinchona has been attended with a very good effect.

In a small work* lately published, the successful treatment of several severe cases of scrofula, by means of the internal use of caus-. tic alkali in doses proportioned to the age of the patient, with the external application of small quantities of mercurial ointment at the same time, and which are mentioned to have resisted all other remedies, is laid before the public. The annexed formulat is what was employed. The water is directed to be boiled in a tin kettle, adding the lime by little at a time; the whole being properly slacked, the pearl ashes are to be put in, the whole to be well stirred together, and then to be put into an earthen jar or pot well glazed on the inside, with a wooden spicket and faucet fixed in it to draw it off when wanted. The dose is a small tea-spoonful, or a drachm by measure for children from four to six years old; one tea-spoonful and a half for those from six to eight; two tea-spoonfuls for those from eight to fifteen; and in the like proportion to those of more advanced age. The medicine is to be taken twice a day in a little malt tea, barley water, or thin gruel

Burnt sponge is another remedy which has been much administered in scrofula, and frequently with advantage. It may be given either in the form of a bolus or draught 1 A more active medicine, however, is the sodæ subcarbonas, which is now employed in lieu of the former, of which indeed, it is the basis. The dose, in

* See Observations on Scrofula by Mr. J. Brandish.

† R. Calc. Viv. Recent. Hij. Ciner. Clavellat. American. Hvj. Ligni Combust. Hij. Aquæ Bullient. Cong. vj. M.

- ‡ R. Spong. Ust. Jj.—3ss. Pulv. Rhei gr. iij. Mel. Optim. q. s. M. ft. Bolus bis in die sumendus.
 - Vel
 - R. Spong. Ust. Bj. Confect. Aromat. gr. x. Aq. Menth. 3j.-3jss. M. ft. Haustus.

these cases, is from ten or twenty grains to a drachm, twice or thrice a day.*

To invigorate the constitution, it will be necessary in the cure of scrofula to employ such medicines as are supposed to impart strength to the body. Of the vegetable class, the cinchona is the most esteemed ; but previous to its use, and to insure the full benefit from it, the bowels must be previously cleared of any morbid accumulation of fæces, either by the submuriate of mercury or neutral salts, in the manner before mentioned. The cinchona seems, however, best suited to those cases where there are extensive ulcers or large abcesses, with copious exhausting discharges of purulent matter; and in general, to communicate that degree of energy to the actions of the system, which tend to support and confirm the patient's strength. If the stomach will bear the powder, it will be the best mode of exhibiting it; but should it disagree, then either a decoction or infusion of it may be substituted, or we may try the extract properly dissolved.

If none of these preparations agree with the patient or we wish after a time to change the medicine, some of the other vegetable tonics, such as columbo, cascarilla, gentian, myrrh, &c. (for various formulæ of these see Dyspepsia,) may be given; and to add to their efficacy, we may conjoin some agreeable aromatic, such as the tinctura cardamomi, or tinctura cinnamomi composita.

Of the mineral tonics, iron, and the sulphuric and nitric acids, are most valued for their virtue in the cure of scrofula. The latter are palatable, grateful to the stomach, and agree with all forms and stages of the disease, being peculiarly adapted to that state of fever which is connected with the putrid sloughs that are often formed on the inside of large tumours when first exposed to the air, and to that state of weakness which disposes to copious perspiration upon any moderate degree of exercise. Dr. Mosman informs us, + that he found muriated barytes, and the nitric acid, to increase the appetite, and impart vigour to the system; but he never saw them exhibit any beneficial effect on the morbid glands. A few drops of either of the acids may be given, with each dose of the cinchona, or other vegetable tonics. Of the preparations of iron, the carbonate,

+ See his Essay on the Nature, Origin, and Connection of Scrofula and Glandular Consumption.

- R. Sodæ Subcarbonat. Ziij. Pulv. Cinchonæ Zjss. Mucilag. Gum. Acaciæ q. s. M. ft. Electuarium cujus sumat quantitatem nuc. moschatæ ter in die.
- Vel R. Decoct. Cinchon 3x. Tinct. Card. C. Zij. Sodæ Subcarbon. gr. xv. M. ft. Haustus bis terve de die sumendus.

R. Sodæ Subcarbonat. Zij. Aq. Puræ Ziv. Tinct. Lav. C. 3ss.

Syrup. Cort. Aurant. 3ij. M. Capiat Cochl. larg. ij. ter quaterve in die.

GRDER III.

ferrum ammoniatum, and muriated solution, have been found most efficacious. We may give doses of these proportioned to the age of the patient, twice or thrice a day. To derive the full benefit from tonic medicines in scrofula, it will be advisable occasionally to administer the vegetable and mineral at the same time in combination. (See formulæ thereof under the head of Dyspepsia.) About ten grains of the ferrum ammoniatum, in the space of twentyfour hours, will be sufficient for an adult, and so in proportion for children.

Iron is less liable than cinchona to oppress the stomach with indigestion, or to produce accumulation in the bowels, and on these accounts is a more unexceptionable medicine in scrofula than the latter. During the use of tonics, a few grains of rhubarb, with one or two of the submuriate of mercury may be given now and then.

Mineral waters of the sulphureous and chalybeate class may likewise prove serviceable in the treatment of the disease under investigation.

Arsenic is another mineral production which has been employed in scrofula with some advantage, and is said to contribute greatly to the cure of scrofulous ulcers. From one to five drops of a solution of this (see Intermittents) may be given to children twice or thrice a day, according to their age, and from five to ten, or more, to grown persons, diminishing the quantity, if it affects the bowels.

Besides employing medicines internally to correct the cachectic state of the fluids and strengthen the system, we are often obliged likewise to make use of external applications.

Upon the first appearance of any tumour, it will always be advisable to disperse it, if possible, as we shall thereby relieve the patient from the risk of some very troublesome consequential symptoms. The discutients commonly employed are, different saturnine applications, the liquor ammoniæ acetatis, solutions of the muriate of ammonia, camphorated and ammoniated oils, a mixture of fresh bile with saponaceous liniment, plasters of soap, ammoniacum, and mercury, sea-water poultices, hemlock, mercurial ointment, electricity, and likewise blisters. The quercus marinus or sea-tang, bruised, and made into a poultice, is an application much recommended. These may be tried in rotation, and where one fails, another may probably succeed. Where sea-bathing can be obtained, it will prove the most efficacious of all remedies.

It is only, however, in the incipient stages of the attack, and before effusion has attained a stationary state, that any benefit is to be expected from discutient applications: for after the parts have lost their activity, and have become indolent, these remedies will have little or no power over them.

The topical detraction of blood, by means of leeches, will prove a powerful mean in those cases of large glands which lie superficially, or adhere to the surface, and which are attacked with inflamination, that threatens to terminate in suppuration, but it is only under such circumstances that local detractions of blood are advisable. During the incipient or inflammatory stage of scrofulous glandular swellings, an occasional gentle purgative to keep the bowels soluble, and consisting of a few grains of rhubarb joined with calomel, may prove serviceable.

In a case of some years' standing, in which the glands of the neck, had become enormously enlarged, and the tumour was attended with excruciating pains, much relief was obtained by anointing the parts morning and night with an ointment composed of one drachm of tartarised antimony rubbed with an ounce of lard, even after considerable doses of opium administered internally had failed to alleviate the pain. After using the ointment a few days several pustules of a considerable size appeared on the tumour, being the usual consequence of its application.

Galvanism and smart electrical shocks passed through scrofulous tumours of an indolent nature, particularly when occupying glands in the neck, have in some instances had a good effect in dispersing them.

Repeated frictions simply with the hand without any substance interposed, except perhaps a little flour to prevent the abrasion of the skin, and continued for a considerable length of time each day, have been much recommended in indolently enlarged glands, and in some instances apparently with a very good effect.

A case of this nature in a young lady, whose knee became much enlarged after an attack of scarlatina, and which had resisted the repeated applications of leeches, and tepid water poured over it, while the submuriate of mercury, hemlock, lime, &c. were given internally without the least advantage, and which was at last effectually cured under the care of Mr. Grovenor, of Oxford, by assiduous frictions with the bare hand, excercise on foot, and an occasional use of calomel, is recorded in the 29th No. of the Edinburgh Medical and Surgical Journal.

The application of blisters to glandular swellings of this nature, has sometimes proved effectual in occasioning them to suppurate quicker than they otherwise would have done. Where the activity of the inflammation is on the decline, and the swelling of a gland has become indolent and stationary, the stimulus of a blister imparts fresh vigour of action, which possibly may dispose the swelling to suppurate. In some instances, both blistering and electricity have, however, been attended with a direct contrary effect, and have occasioned them to disperse.

When we fail in our attempts to disperse scrofulous swellings, and a suppuration has commenced, we are to promote and expedite this as much as we can. Poultices, and other warm applications, have little effect, however, in bringing forward these kind of tumours, and when long used, they tend to weaken and relax the parts so much, that the sores which ensue, are rendered difficult of cure. Washing the parts with strong brine has sometimes been employed with success, and has expedited the formation of matter in scrofulous swellings.

SCROFULA.

Where tumours are situated upon any of the large joints, and suppurate, or there are deep-seated collections which gradually increase, without showing any tendency to advance towards the surface, the matter should be discharged by making an opening with a lancet or trocar, or by passing a seton through them, which probably may be the preferable way; but where they are situated so as that no harm can arise from the matter remaining in them, they ought always to be suffered to break of themselves; because the scrofulous matter is liable to be rendered more acrid by communication with the air, and the ulcers usually prove more tedious and difficult to cure, when the tumours are opened, than when they are allowed to evacuate their contents spontaneously.

To correct the discharge, repress or destroy any luxuriant fungous growth, promote a proper suppuration, and dispose the ulcers to heal, it is usual to employ gentle escharotics, such as the hydrag. nitrico oxydum, verdegris, and burnt alum, which may either be sprinkled over them, or be applied mixed up with some mild ointment, as the unguentum ceræ. Where there is a languid action in any sore, which suspends its progress towards amendment, and renders it stationary, the use of gentle stimulants will be proper. A solution of the neutral or metallic salts, as the muriate of ammonia, oxymuriate of mercury, nitrate of silver, or the sulphate of zinc, will stimulate the ulcer to shoot forth granulations. A solution of the latter, in the proportion of from half a drachm to one drachm to about eight ounces of water, is considered by Mr. Goodlad* to be the best application that can be made to scrofulous sores that have suppurated and opened.

The application of linen cloths dipped in cold water, sea-water, or lime-water, and renewed as frequently as they become dry throughout the course of the day, with that of some mild plaster or ointment, such as the ceratum plumbi superacetatis, spread upon fine lint, by night, is a mode of treatment much recommended in scrofulous ulcers.

If these fail in healing the ulcers, the linen rags may be moistened with a solution of two drachms of the plumbi superacetas in a pint of water, from which application I have seen very good effects derived. Dr. Darwin used powdered oak-bark mixed with white lead.

Scrofulous ulcers which had resisted many other remedies, have healed under a weak solution of nitric acid in water.

In sores which are spreading and irritable, the application of an aqueous solution of opium or of hemlock, and afterwards of a solution of zinc, may be beneficial.

Where the granulations rise above the surface, and are broad and flabby, and where pressure cannot be applied, the sorrel poultice has proved useful.

In sores of an ugly, gleeting, and ill-conditioned appearance,

* See his Tract on Scrofula: 67

CLASS III.

much benefit has been obtained by the application of a poultice made with crumbs of bread moistened with a solution of about an ounce of the crystals of soda in a quart of water.

Painful and deep-seated ulcerations, the consequence of a scrofulous habit, and which are attended with much local irritation, have been relieved by a use of the Malvern water. Applied to the sore, it moderates the profuseness of the discharge, corrects the fector which so peculiarly marks a caries of the bone; promotes the granulating process and a salutary exfoliation of the carious part; and by a long perseverance in this course, very dangerous and obstinate cases have at last been enterely cured. Inflammation of the eyes, especially the ophthalmia, which is so troublesome in scrofulous habits, often yields to this simple application.*

It has already been observed, that diseases of the vertebræ, which in consequence of the softness of their bodies occasion a protrusion of their spinal processes, and a compression of the medulla, are frequently connected with scrofula. In such cases Mr. Pott depended principally on a drain by issues, applied on each side of the projecting spinal process, and in some of them successfully treated in this manner, confinement to an horizontal position was unavoidable. Sir James Earle, fully aware that issues were ineffectual unless the superincumbent weight was removed from the morbid part, and objecting to the horizontal position, from its being irksome to the patient, "weakening and relaxing, and consequently retarding the cure," as he expresses it, endeavoured to substitute a mean betwixt the confinement to bed, and the pressure from an erect position. He therefore recommended and employed a form of machinery, which should take off the incumbent weight from the diseased vertebræ, and transfer it to the pelvis. Mr. Baynton,† (who is the latest writer on diseases of the spine,) having compared the opinions and practice of Mr. Pott and Sir James Earle, and from facts collected from the writings of other surgeons of eminence, has been induced to conclude, that a system of resting in an horizontal position, regulated by scientific principles, will accomplish the cure of diseases of the spine, after the failure of drains and machinery steadily continued a number of years under the direction of skilful surgeons; and to substantiate the efficacy of the mode of treatment which he advises, he has recited the history of some cases which fell under his care. He is induced to suppose that the success which attended the cases treated by Mr. Pott, by issues made with caustic, conjoined with an horizontal position during the greatest part of the cures, as the patients could not bear to remain upright, was more owing to the uninterrupted rest they enjoyed, than to the effects of the drains from the neighbourhood of the diseased portion of the spine.

Great doubts have, indeed, been entertained by other practition-

^{*} See Dr. Saunders's Treatise on Mineral Waters.

⁺ See his Account of a successful Method of Treating Diseases of the Spine.

ORDER III.

ers respecting the efficacy of caustics in caries of the spine, and have recommended in their stead occasional cupping, repeated blisters, aperients, the muriate of lime, a milk diet, and long-continued repose in an horizontal position, and particularly at the commencement of the disease.

DISEASED MESENTERIC GLANDS.

CHILDREN of a serofulous habit are very often affected with a discased state of the mesenteric glands, the little patient usually complaining of a deep seated lancinating pain within the abdomen, which gradually enlarges, while the other parts of the body are emaciated. (See Atrophia.) The countenance becomes altered, the eyes seem glassy and sunk in their sockets, the nose is sharpened, the cheeks are of a marble whiteness, unless when they are flushed with hectic fever, and the whole body is indeed of the same hue. Sometimes the lips are swelled, and of a deep red colour, and sometimes the angles of the mouth are beset with small ulcers. The state of the bowels is variable, though more commonly relaxed than otherwise. When they are relaxed, the stools consist chiefly of frothy mucus tinged with bile, by which discharge an excoriation of the verge of the anus is now and then produced.

Although the appetite is tolerably good, nay often voracious, in children whose mesenteric glands are thickened and diseased, neither health nor strength result from it; the more food that is taken the worse the child is generally, as it oppresses without nourishing the system. Until the obstructions are removed, no healthy appearance can therefore take place.

In the advanced stage of the disease, the child is fretful, peevish, and inactive. There is usually an accession of fever towards the evening, the pulse being at that time generally about 120, while at other times of the day it is seldom less than 100 in a minute. There is but little thirst, and the tongue suffers no change, except perhaps being now and then streaked with white at the sides. The skin is dry to the touch and rough, and the cuticle is not unfrequently thrown off in scales.

This diseased state of the mesenteric glands is to be distinguished from enteritis, by there being no vomiting or difficulty in procuring evacuations with the ordinary quantity of medicines, and but little pain being perceived on pressure; and it may be known from the febris infantum remittens, by the accession of fever being attended with restlessness rather than an inclination to sleep; by the excretions not being particularly changed from their natural appearance; by the accession of fever occurring only in the evening, and by the duration of the complaint; whereas in the remitting fever the paroxysms are attended with drowsiness, the evacuations are unnatural, both in smell and colour; the accessions of fever

CLASS III.

are very irregular, as well in their recurrence, as in their duration; and the disease has more the character of an acute, than of a chronic one.

The disorder attacks children from the age of a few months to ten or twelve years; and the earlier it appears, the greater will be the danger. In all ages, the prognostic should be guarded, and for the most part be unfavourable; for the disease is generally far advanced before it becomes an object of medical attention, owing to its gradual progress, and being attended with scarcely any pain at first. An improvement of the colour and look of the countenance; the evening accession of fever being less severe, and its duration shortened; increase of the flesh and appetite, and a diminution of the size of the abdomen, are to be regarded as favourable signs. The most unfavourable symptoms are, a rapid increase of the emaciation, the evening accession of fever being severe and continuing through most of the night, the abdomen being much enlarged and tense, and the cuticle peeling off.

In the treatment of this diseased state of the mesenteric glands. gentle action upon the intestines by aperients will be highly proper, and therefore it will be necessary to give one of the submuriate of mercury* in a dose proportioned to the age of the child twice every week. On the intermediate days, some slight tonic may be administered twice or thrice a day. (For these, see Atrophia.) If the bowels are confined between the doses of aperients, they ought to be opened with a solution of some of the neutral salts; but we are at the same time to be cautious not to exhaust the strength of the patient by the exhibition of active purgatives. The less severe the evening accession of fever appears, the more free we may be in the exhibition of tonics, and the less necessity will there be for the use of purgatives: on the other hand, the more severe the evening paroxysm, the greater caution will be necessary in the exhibition of tonics, and the less restraint be required in the use of purgatives. In addition to these means, frictions night and morning over the whole abdomen may greatly assist the cure.

Exciting the surface to healthy action by warm bathing every second or third night will be likely to afford some relief.

The diet should be milk, gruel, sago, and other kinds of farinaceous food, with an admixture of dressed vegetables. Provided the patient exceeds the age of two or three years, a small quantity of animal food may be allowed. Animal broths, jellies, &c. may be given to all that are weaned.

Exercise in the open air should be especially recommended, and as that of the sea usually proves beneficial to such patients, where a residence near the coast is practicable, it should be adopted.

* R. Hydrargyr. Submuriat. gr. ij.—iv. Pulv. Rhei gr. iv.—x. M. ft. Pulvis Catharticus.

R. Hydrargyri Submur. gr. ij.—iv. Potassæ Tartrat. gr. viij.—Jj. M.

ORDER, III.

Where the disease gives way, and a decided diminution of the fever, pain and enlargement of the abdomen, has taken place, we may recommend sea-bathing at first with a bath heated to about 80°, and so reduce the heat gradually, until at last the patient can safely bear the sea water at its usual temperature. If it should be winter, the water may be heated to about 65 or 70 degrees.

SYPHILIS, OR THE VENEREAL DISEASE.

THE part of the world where this disease first originated has been much disputed, some looking upon it as of French extraction, and others supposing it to have been brought from America by the soldiers of Christopher Columbus. Be this as it may, it is certain that it was first observed at the siege of Naples in the year 1493, and that from thence it spread very rapidly throughout France, Spain, Germany, and other kingdoms.

The syphilitic poison is peculiar to the human species, and produces no effect whatever on any of the brute creation, as has incontestibly been proved by repeated experiments, from whence we might infer that it was intended not only as a check against any deviation from the rules of connubial chastity, but likewise as an incentive (if I may be allowed the expression) to the gay and young, to form, at an early period of life, a satisfactory and honourable alliance, by which they may be enabled to gratify the passions implanted in them by nature, and propagate the species without the risk of disease.

Syphilitic poison cannot, as happens in other eruptive complaints, such as the small-pox, measles, &c. be conveyed in the form of vapour, or, in other words, by breathing air which is contaminated by a person labouring under it. To give rise to syphilis, it is necessary that the matter or poison should be applied to some part which is soft or covered with a mucous membrane, or else to some place where there exists either an excoriation, ulcer, or wound.

It has been doubted whether it is possible for the disease to be communicated from the mother to the infant in utero. However rare such an occurrence may be, still it is very possible, and many well-authenticated cases are on record to substantiate this fact.

Venereal matter is always sure to occasion a conversion of the mucus of the part, or of the fluids of the wound or ulcer to which it has been applied, into matter similar to itself; and when a sufficient quantity has been produced, it excites an inflammation in the mucous membrane or glands, or in the wound or ulcer, and is then absorbed into the system, and but very seldom before. Instances have indeed occurred in practice where absorption has taken place without any apparent effect of this kind being produced : they are however very rare. The infection is almost always sure to show itself first in that part to which the matter is applied; and as syphilis most generally arises in consequence of an intercourse between the sexes, so the symptoms usually show themselves first in or about the organs of generation. Where a child at the breast communicates the contagion to its nurse, her nipples and breasts will be the parts first affected; and on the contrary, where it is the nurse that infects the infant, then its lips and other parts of its mouth will show the first symptoms of the disease. In like manner if the infection is conveyed to an accoucheur, in consequence of having a slight scratch on any of the fingers of the hand with which he officiates, the wounded part will show the first appearances of the disease by becoming inflamed, soon after which the glands in the axilla of the same side will swell, be painful, and indurated.

Syphilitic matter, by being applied to the body, produces in the eourse of time either a local or a constitutional disease. By the former is meant, an affection confined solely to those parts to which the poison was first applied; and by the latter is to be understood a general taint of the whole system and mass of fluids. Syphilis is therefore generally sure to show itself in both sexes, either as a local affection under the form of a gonorrhœa or chancre, or else as a constitutional one, under that of a confirmed lues venerea.

Between a local and a constitutional affection there are however certain appearances, which are apt to take place in the absorbent vessels and glands nearest in situation to the parts affected with ulceration, and produced, no doubt, by the passage of the venereal matter through them. When the former become affected, a hard, red, inflamed line, somewhat similar to a cord, may be felt running all along the back of the penis; and when the latter are affected, which more usually happens, an induration, swelling, and inflammation of the glands themselves will take place, and a bubo will be the consequence. As, in most instances, the matter is applied first to the parts of generation, in consequence of an intercourse between the sexes; so, of course, the glands of the groins are most usually the seat of this symptom.

By a gonorrhœa virulenta, or clap, is to be understood a secretion and discharge of matter from the mucous membrane, and glands of the urethra, in consequence of the application of syphilitic matter to them. By a chancre is meant a venereal ulcer, the nature of which is to be much inflamed, to be very painful and sore, to be unequal at the bottom, to have prominent edges of an ash colour, and to show no kind of disposition whatever to heal when left to itself, but, on the contrary, to spread very much; and by a lues venerea is implied an affection of the whole habit and mass of fluids, in consequence of an absorption of the poison into the constitution, which produces certain effects on various parts of the body, while diffused in the circulation.

Although a gonorrhœa and a chancre are both of them local af-

fections on their first appearance, still there is this material difference between them, that as, in the first, there is a formation of matter without any breach in the solids, and in the latter there is always a breach, so the first may go on for some time without degenerating into an affection of the whole system, and may at last effect its own cure; whereas the latter is never attended with this happy effect; but, on the contrary, affords great reason to fear, that in those cases where the virus is not corrected by a timely use of proper antidotes, an absorption of the matter will take place, and in due time give rise to a confirmed lues.

In mentioning this distinction between a clap and a chancre, I wish not, however, to be understood to mean, that the former never terminates in, or occasions a taint of the whole system. In some cases, where a gonorrhœa has been of long standing, it has been attended with this effect, owing most probably to the formation of some little ulcer in the urethra; not but that I conceive it possible for absorption to take place without ulceration. The application of venereal matter for any considerable length of time, to a part that is of a soft and spongy nature, like the glans penis, may in some instances, I apprehend, be productive of a constitutional taint, without the existence of any previous ulceration.

It has been disputed whether or not the matter secreted in a clap, is of a similar nature with that secreted from a chancre, and whether or not it is possible for a person labouring under the one or the other, to communicate to a healthy subject a different species of the disorder from that with which he is infected. That a gonorhea, chancre, and confirmed lues, all arose from the same original infection, may, I think, readily be admitted; and that the matter produced both in gonorrhœa and chancre is of the same nature, ought not to be doubted, as daily observation must convince those who are frequently consulted in venereal cases, and who have given themselves the trouble to investigate the nature of the complaint which the person laboured under, who propagated the infection, that the matter from a gonorrhœa may and often does give rise either to a clap, chancre, or confirmed lues, and that the matter secreted from a chancre will do the same. The event depends, most assuredly, on the state of the parts, and the constitution of the patient, together with other accidental circumstances at the time the poison is applied, and not on any difference in the nature of the matter secreted in the one or the other affection.

I am aware that the doctrine I have here supported, by no means accords with that which has been advanced by Mr. Benjamin Bell, and a few other modern practitioners of eminence; for these gentlemen consider gonorrhœa and lues as arising from different specific contagions. By the greater number of the profession however, they are still considered as the same. When facts, supported by accurate experiments and observation, are brought forward to convince me that they are separate poisons, I shall be ready to adopt the new opinion, but not until then.

CLASS III,

When a person labouring under the venereal disease forms a connection with another who is free from it, and who happens to have any little excoriation, ulcer, or wound, about the parts of generation, it is probable, that if the poison is conveyed to the healthy subject, it will be most likely to show itself under the form of a constitutional affection; as in this case the matter is applied so as readily to be absorbed into the system, in a manner similar to what happens in the small-pox; whereas if it is applied to a part that is spongy, or to a surface covered with a mucous membrane, and where neither excoriation, ulcer, nor any wound exists, then the most probable consequence will be either a gonorrhæ or a chancre.

In offering this as my opinion, 1 wish not to be understood that I mean to assert, this will invariably be the case. Much (as has already been observed) will depend on the state and irritability of the parts at the time the poison is applied, as also on the habit of the person, and other accidental circumstances.

Another remark which may be added on the nature of the venereal poison is, that there seems to prevail in some constitutions a greater liability to be infected by it, than in others, as two men having been connected with a diseased woman, within a very short space of time, one of them shall contract infection from her, and the other shall escape with impunity.

GONORRHŒA VIRULENTA.*

No certain rule can be laid down with regard to the time that a clap will take before it makes its appearance after infection has been conveyed. With some persons it will show itself in the course of three or four days; while with others there will not be the least appearance of it before the expiration of some weeks. It most usually is perceptible, however, in the space of from six to fourteen days, and in a male begins with an uneasiness about the parts of generation, such as an itching in the glans penis, and a soreness and tingling sensation along the whole course of the urethra; soon after which, the person perceives an appearance of whitish matter at its orifice, and also some degree of pungency on making water.

In the course of a few days the discharge of matter will increase considerably, will assume most probably a greenish or yellowish hue, and will become thinner, and lose its adhesiveness; the parts will also be occupied with some degree of redness and inflammation: in consequence of which, the glans will put on the appearance of a ripe cherry, the stream of urine will be smaller than usual, owing to the canal being made narrower by the inflamed state of its internal membrane, and a considerable degree of pain and scalding heat will be experienced on every attempt to make water.

• This disease belongs to Class IV. Locales, Order IV. Apocenoses, in the systematic arrangement of Dr. Cullen; but I have judged it preferable not to separate the varieties of syphilis from each other.

ORDER III.

Where the inflammation prevails in a very high degree, it prevents the extension of the urethra on the taking place of any erection, so that the penis is at that time curved downwards with great pain, which is much increased, if attempted to be raised towards the belly, and the stimulus occasions it often to be erected, particularly when the patient is warm in bed, and so deprives him of sleep, producing in some cases an involuntary emission of semen. The above symptoms denote the presence of a chordee.

In consequence of the inflammation, it sometimes happens, that at the time of making water, owing to the rupture of some small blood-vessel, a slight hemorrhage ensues, and a small quantity of blood is voided. In consequence of inflammation, the prepuce likewise becomes often so swelled at the end, that it cannot be drawn back; which symptom is called a phymosis: or that, being drawn behind the glans, it cannot be returned; which is known by the name of paraphymosis. Now and then, from the same cause, little hard swellings arise on the lower surface of the penis, along the course of the urethra; and these perhaps suppurate, and form into fistulous sores.

The adjacent parts sympathizing with those already affected, the bladder becomes irritable, and incapable of retaining the urine for any length of time, which gives the patient a frequent inclination to make water, and he feels an uneasiness about the scrotum, perinæum, and fundament. Moreover the glands of the groin grow indurated and enlarged, or perhaps, one of the testicles becomes swelled and inflamed; in consequence of which, he experiences excruciating pains, extending from the seat of the complaint up into the small of the back, he gets hot and restless, and a small symptomatic fever arises.

Where the parts are not occupied by much inflammation, few or none of the last mentioned symptoms will arise, and only a discharge with a slight heat or scalding in making water, will prevail.

In consequence of the inflammation of gonorrhœa extending along the urethra, it sometimes happens that the mucous membrane of the bladder becomes thickened, indurated, and ulcerated, and pours out a considerable quantity of muco-purulent matter, which added to the urine, gives to it the appearance of whey.

If a gonorrhœa is neither irritated by an irregularity of the patient, nor prolonged by the want of timely and proper assistance, then in the course of about a fortnight or three weeks, the discharge, from having been thin and discoloured at first, will become thick, white, and of a ropy consistence, and from having gradually begun to diminish in quantity, will at last cease entirely, together with every inflammatory symptom whatever: whereas, on the contrary, if the patient has led a life of intemperance and sensuality, has partaken freely of the bottle and high-seasoned meats, and has at the same time neglected to pursue the necessary means, it may then continue for many weeks or months, and on going off, may leave a weakness or gleet behind it, besides being accompanied with the risk of giving rise, at some distant period, to a constitutional affection, especially if there has been a neglect of proper cleanliness; for where venereal matter has been suffered to lodge between the prepuce and glans of the penis for any time, so as to have occasioned either excoriation or ulceration, there will always be danger of its having been absorbed.

Another risk arising from the long continuance of a gonorrhœa, especially if it has been attended with infiammatory symptoms, or has been of frequent recurrence, is the taking place of one or more strictures in the urethra. These are sure to occasion a considerable degree of difficulty as well as pain in making water, and instead of its being discharged in a free and uninterrupted stream, it splits into two, or perhaps is voided drop by drop. Such affections become, from neglect, of a most serious and dangerous nature, as they not unfrequently block up the urethra, so as to induce a total suppression of urine.

We may rest assured that inflammation in the urethra, is the usual source of all strictures, and for the most part, this is excited by gonorrhœa; occasionally it has, however, arisen from some other cause producing continued irritation in the parts, as for instance, from some previous disease in the bladder, or prostate gland. Most commonly the course of the complaint is this. The gonorrhea has arisen, and gone on unchecked until the inflammation being at its height, there is a purulent secretion, and probably chordee: the disease which was at first seated near the orifice of the canal, has spread backwards; but by the use of appropriate remedies, the pain and other inconvenient symptoms which the patient had experienced, are ameliorated; still, however, the irritation does not entirely subside. Some pain, and heat in voiding urine are still perceived, and from time to time, there flows a gleety discharge; but this gleet is not the effect of mere relaxation of the vessels, allowing a profuse discharge, as is too often supposed; it is the vestige of inflammation in a milder, and more chronic form. When this state of the parts is allowed to continue, a pretty firm stricture will at length be formed. The degree and firmness of the contraction will hold a strict relation to the length of time, and the frequency of the occasional increase of the irritation, pain, and discharge.

Where a gonorrhœa has been of long standing, warty excrescences are likewise apt to arise about the parts of generation, owing to the matter falling and lodging thereon; and they not unfrequently prove both numerous and troublesome.

Having noticed every symptom which usually attends on gonorrhea in the male sex, it will only be necessary to observe, that the same heat and soreness in making water, and the same discharge of discoloured mucous matter, together with a slight pain in walking, and an uneasiness in sitting, take place in females as in the former; but as the parts in women which are most apt to be affect-

ed by the venereal poison, are less complex in their nature, and fewer in number, than in men, so of course the former are not liable to many of the symptoms which the latter are; and from the urinary canal being much shorter, and of a more simple form in them than in men, they are seldom, if ever, incomoded by strictures.

With women it indeed often happens, that all the symptoms of a gonorrhœa are so very slight, that they experience no other inconvenience than the discharge, except perhaps immediately after menstruation, at which period it is no uncommon occurrence for them to perceive some degree of aggravation in the symptoms.

Women of a relaxed habit, and such as have had frequent miscarriages, are apt to be afflicted with a disease known by the name of fluor albus, which it is often difficult to distinguish from gonorrhœa virulenta, as the matter discharged in both is in many cases of the same colour and consistence. The surest way of forming a just conclusion, in instances of this nature, will be to draw it from an accurate investigation, both of the symptoms which are present, and those which have preceded the discharge; as likewise from the concurring circumstances, such as the character and mode of life of the person, and the probability there may be of her having had venereal infection conveyed to her by any connection in which she may be engaged.

Not long ago it was generally supposed that gonorrhæa depended always upon ulcers in the urethra, producing a discharge of purulent matter; and such ulcers do indeed occur, in consequence of a high degree of inflammation and suppuration; but many dissections of persons who have died while labouring under a gonorrhæa, have clearly shown that the disease may, and often does exist, without any ulceration in the urethra, so that the discharge which appears, is usually that of a vitiated mucus, thrown out from the mucous follicles of the urethra. On opening this canal, in recent cases, it usually appears red and inflamed, its mucous glands are somewhat enlarged, and its cavity is filled with matter to within a small distance from its extremity. Where the disease has been of long continuance, its surface all along, even to the bladder, is generally found pale and relaxed, without any erosion.

In the cure of a gonorrhœa we are to be directed by the symptoms which are present, and by the state of the disease at the time that advice is applied for. If at the commencement of the complaint the patient should experience much pain, heat, and difficulty in making water, together with other inflammatory symptoms, and he is at the same time of a full plethoric habit, it may be advisable to have recourse to antiphlogistic means, as bleeding, keeping the body open with gentle purgatives, allaying irritation by means of sedative injections,* drinking copiously of mucilaginous

> * R. Ol. Amygdal. Ziv. Liquor. Plumbi Acet. M. xx. M. ft, Injectio.

diluting liquors, such as barley-water, linseed-tea, or solutions of gum. acaciæ in milk; making use of a very spare regimen; abstaining from all kinds of fermented and spirituous liquors, and avoiding exercise; but if an inflammatory diathesis does not exist, nor any great degree of ardor urinæ prevail, it then will be unnecessary to have recourse either to general bleeding from the system, or to purging.

In avoiding purging when not necessary, we are, however, to take care not to run into the opposite extreme, by suffering costiveness to prevail, as the lodgment of indurated faces, as well as the voiding of them, might prove a stimulus to the urethra. In every stage of gonorrhœa it therefore will be advisable to keep the body pefectly open, by a regular use of some mild laxative,* that is not of an irritating or drastic nature.

Nitre is a medicine which is often employed where there is any heat of urine; but this is very erroneous, for it cannot fail to increase the pain in making water, by its stimulus on the excoriated or inflamed urethra.

Among the symptoms attendant on gonorrhœa, it has been mentioned that phymosis and paraphymosis are sometimes present. In such cases it will be necessary to have recourse to emollient fomentations, together with the application of poultices, composed of linseed-meal, or crumb of bread, mixed up with a solution of the plumbi superacetas or a sufficient quantity of the liquor plumbi acetatis diluted with common water, which are to be laid on cold; and the patient is at the same time to keep as much as possible in a recumbent position; or, if obliged to walk about, he should support the penis up to the belly, by means of a proper bandage.

In those cases both of phymosis and paraphymosis accompanied by considerable inflammation, it will be advisable previous to

Vel R. Aq. Fontan. Ziv. Tinct. Opii Vinos. M. xl. M. Vel B. Liquor. Plumbi Acet. M. xx. Aquæ Rosæ Zviij. M. Vel R. Aq. Distillat. Ziv. Acid. Muriat. M. viij. M. Vel R. Thez Virid. Herb. 3ss. Aq. Fervent. Ziv. Col. Vel R. Mucilag. Gum. Acaciæ O). Olivæ äå Zij. Tinct. Opii Vinos. M. l. M. Vel

R. Liquor. Ammon. Acetat. 3J. Aquæ Fontan. Ziv. M. R. Confect. Sennæ Zjss. Potassæ Supertart. Zij. Pulv. Jalapæ Zss. Syrup. Simp. q. s. M. ft. Electuarium cujus sumat Cochl.

minim. j. mane et vespero.

Vel

 B. Mannæ Optim. žss. Potassæ Tartrat. Zij. Ap. Fervent. Zij. Tinct. Jalapæ Zi. M. ft. Haustus.

Vel R. Magnes. Sulphat. Zij. Aq. Fervent. Zvij. Tinct. Sennæ C. Zj. M. Capiat Cochl. magna iv. pro dos.

ORDER III.

adopting the foregoing steps to draw blood freely from the arm, to administer cooling purgatives every other day, and to observe a strict antiphlogistic regimen with rest. Local blood-letting so useful in other inflammations would not be advisable here, for if the matter which flows from beneath the prepuce should happen to come in contact with the wounds inflicted by the leeches, troublesome sores might ensue. Where a considerable degree of stricture is present, the division of the prepuce may be necessary and proper, provided the patient is not of an irritable habit or unhealthy.

In phymosis, besides pursuing the plan just recommended, it will be advisable every now and then to inject a little warm milk and water between the prepuce and glans penis, for the purpose of washing off any matter that may have lodged there, and which, if suffered to remain for any length of time, might produce ulceration. Where phymosis is accompanied with chancres, it will be proper to inject mercurials (such as the oxy-muriate, in the proportion of one grain to an ounce of water) inside the prepuce. No preparation of mercury should, however, be employed either externally or internally, where erysipelatous inflammation of the penis supervenes on phymosis, paraphymosis, or chancre.

Where a chordee attends on gonorrhœa, rubbing the parts with a strong solution of opium, or the tinctura opii, and keeping linen pledgets, dipped in the same, constantly applied (taking care to renew them, however, as often as they become warm,) will greatly tend to remove both the pain and the spasmodic contraction. The most certain method of preventing this unpleasant symptom, is to give the patient an opiate draught at bed-time, consisting of at least fifty or sixty drops of the tincture of opium in one ounce of camphor mixture.

In consequence of the inflammation running high, and extending a considerable way up the urethra, a tumour sometimes forms in the perinæum. In this case we should endeavour to disperse it by means both of general and topical bleedings, but more particularly the latter; by the application of saturnine poultices, such as before mentioned; by frequently administering laxative medicines, and by making use of a very spare regimen. Rubbing mercurial ointment on the part has been advised in cases of this nature; but it is seldom attended with a good effect.

Where the inflammation shows no disposition to remit from adopting these means, but on the contrary seems to proceed with haste to a suppuration, the evacuation of the matter externally should be promoted, to prevent its making an opening into the urethra.

Sometimes the bladder becomes affected in consequence of the inflammation extending to it; in which case the patient is troubled with a frequent inclination to make water, without the ability of voiding it, together with pain in the organ itself, and a considerable degree of tension over the os publis. To remove this affection, it will be necessary to have recourse to general bleedings, copious dilution, and emollient fomentations and clysters, &c. as advised under the head of lschuria. In some cases of an obstinate suppression of urine, and where the endeavour to draw it off, has failed, by placing the patient in a warm bath, and bleeding him ad deliquium animi, the surgeon has been enabled to pass the catheter with great ease.

The tinctura tabaci administered in a little linseed-tea in doses of thirty drops, repeated twice or thrice a day, has proved an excellent remedy in dysuria arising in gonorrhœa, either from too early an use of astringent injections, or any other cause.

It has already been mentioned, that in consequence of the inflammation of gonorrhœa extending along the urethra, the mucous membrane of the bladder sometimes becomes thickened, indurated and ulcerated, so as to occasion it to pour out a considerable quantity of muco-purulent matter, which, added to the urine, gives it the appearance of whey; and moreover, that there is often a discharge of blood also. An obstinate case of this nature came lately under my care, and arose from an imprudent use of strong astringent injections, and an internal one of the tinctura lyttæ.

The cure of this chronic species of inflammation is to be effected by injecting the bladder with emollient decoctions and oil;* by the use of uva ursi taken in the dose of a drachm three times a day; by balsamics;[†] and by a regular course of soda-water.

The prostate gland as well as the bladder, is sometimes affected also in consequence of gonorrhœa, and an inflammation arises in it, which is known by a pain and heat in the perinæum extending into the rectum, and a frequent desire to make water, without the ability of voiding more than a few drops at a time. To obviate this, we should make use of topical bleedings, by the application of several leeches to the perinæum, together with a warm hip bath and emollient fomentations and poultices, and we should keep the patient's body open with laxative medicines and clysters. Where

* B. Amyli Zij. Aq. Fervent. Zv. Tinct. Opii Vinos. Zj. M. ft. Injectio.

R. Liquor Calcis Ziv. Ol. Lini Recent. Zss. Liquor. Plumbi Acetat. Zss. M.

† R. Terebinth. Canadensis. Bals. Copaib. ãā 3j. Sacchar. Alb. 3ss. M. Dein adde paulatim Aq. Distillat. 3viij. Tinct. Opii M. xxx. M.

Tinct. Opii M. xxx. M. ft. Emulsio de quo sumat æger Cochlearia iij. magna ter in die. Vel

B. Terebinth. de Chio gr. iij.
Saponis Hispanic. gr. v.
Pulv. Gentian. q. s. M.
Fiant Pilulæ iij. ter in die sumendæ.

Vel

R. Extract. Conii gr. ij. Resin. Flavæ gr. vj.

Bals. Copaib. q. s. M. Fiant Pilulæ iij. ter in die capiendæ.

there is great pain and irritation, we may employ anodynes, both by the mouth, and by adding them to the clysters.

In those deplorable cases where a total suppression of urine arises and we are obliged to resort to an operation from an inability of drawing it off either by a catheter or hollow bougie of elastic gum, I think we should puncture the bladder above the pubes in preference to any other mode.

It seldom happens that a hemorrhage of any consequence takes place in gonorrhœa; but when there does, it is to be suppressed by injecting sedatives and astringents into the urethra, such as a solution of plumbi superacetas or zinci sulphas, in rose-water; by the application of pledgets dipped in the same, externally, and by keeping the body at rest. Where these means prove insufficient to stop the hemorrhage, we must apply a sufficient pressure.

Practitioners who aim at popularity, by endeavouring to make hasty cures of gonorrhœa, are much in the habit of employing astringent injections on its first appearance. A frequent consequence, however, of this mode of practice is, that although the discharge is, perhaps, speedily suppressed, the person is soon afterwards attacked with an inflammation and swelling in one or both of the testicles.

Such a consequence being observed too frequently to arise from this treatment, it seems proper to notice, that, previous to an use of astringent injections, we should take care to remove every inflammatory symptom whatever, by a strict pursuance of the antiphlogistic plan; and that, in employing them after we have effected this, we ought to make them only of a moderate degree of astringency at first.

During the inflammatory stage it will be most proper to employ those of a sedative nature, as before advised; but on its going off, any of the astringent ones* here recommended may be substituted.

An injection of the sulphate of zinc in the proportion of about a grain or two to each ounce of water, though perhaps one of the

* R. Zinc. Sulphat. Dj. Aq. Rosæ Zviij. M. ft. Injectio.

- Vel **R.** Plumbi. Superacet. gr. xv. Zinc. Sulphat. gr. x. Aq. Distillat. Zvj. M.
- R. Aluminis Rup. 3j. Aq. Rosæ Zvj. M.
- R. Cupri Sulphat. gr. viij. Aq. Fontan. Zviij. Vel
- R. Æruginis gr. viij. Ol. Olivæ Ziv. M.

R. Calaminæ Præpar. Hjss. Bals. Copaib. Hij. Mucilag. Gum. Acaciæ Zij. Aq. Distillat. Živ. M.

Vel

- R. Bals. Copaib. Zij. Mucilag. Gum. Acaciæ Zss. Liquor. Calcis Ziv. Vel
- B. Opii Jij. Camphoræ 3ss. Zinc. Sulphat.
 Plumbi Superacet. ää Jj. Aq. Bullient. žxvj. M.

CLASS III.

most active and successful of any we usually recommend, is apt in persons of an irritable habit to produce occasionally, great pain, an increase of the discharge, and a peculiar liability to swelling of the testicles. Under such circumstances, we are informed by Mr. Henry,* that he was induced to make trial of an injection, composed of eight or ten grains of the acetate of zinc, dissolved in four or six ounces of water, or of a thin mucilage of quince-seeds, or a decoction of linseed or of barley, the success of which exceeded his expectations, and far surpassed that of any, the use of which, he had ever witnessed.

The following is one of the methods advised for preparing the acetate of zinc: To a solution of zinci sulphas in six or eight times its weight in water, add a solution of the acetate of lead in twice its weight of water, as long as any precipitation ensues, or a little longer, in order to ensure the complete decomposition of the sulphate of zinc; throw the whole upon a linen strainer, and wash off the soluble part by repeated affusions of distilled water, then evaporate and crystallize.

Some surgeons are much in the habit of employing injections of a mercurial nature; but in recent cases, and during the inflammatory stage of gonorrhœa, they are equally as improper as those of the astringent kind. When the inflammation has somewhat abated, and the discharge still continues in a virulent form, as likewise in those cases where there is reason to suspect that there are ulcerations in the urethra, mercurial injections[†] will be likely to be attended with a very good effect, by easing the ardor urinæ, lessening the discharge, and shortly removing the complaint altogether.

There are a few who totally deny that gonorchea has a venereal origin; and there are others again, who contend that it is a peculiar species of the venereal disease; but at the same time they look on it as a local complaint, in which there is no danger of the system becoming affected by an absorption of the matter. They moreover regard it as a disease which will be sure to wear itself out, and at last effect its own cure, and therefore they neglect giving any medicine with the view of counteracting or destroying the syphilitic virus. The impropriety of proceeding in this manner, and the many injurious consequences which frequently result from it, must be too apparent to require my dwelling on them. Experience must have convinced the prudent surgeon, that in order to guard against any disagreeable consequences, and ensure a perfect cure,

* See Medical and Physical Journal, vol. ir. p. 53.

+ R. Hydrarg. Oxymuriat. gr. ij. Solv. in Spirit. Rectif. 3 ij. et adde Aq. Distillat. 3 viij. Ammon. Muriat. gr. vj. M.

R. Mucilag. Gum. Acaciæ Zij. Hydrargyr. Submur. Zj. Terantur simul in mortario, et adde Aq. Calcis Zvj.

Vel

545

it will be advisable, in most cases of gonorrhœa, to make use of a proper quantity of mercury, in some shape or other.

In making this observation, I by no means wish to infer, however, that a clap can in no instance effectually be removed without mercury. In those cases where the disease is recent and perfectly mild, and where neither excoriation nor ulceration has taken place, it probably may continue a local affection, and at last effect its own cure; but as we cannot discriminate those cases in which the matter will not be absorbed into the system, from those in which it will, it appears to be the safest and most advisable plan to have recourse to mercury in all severe cases of gonorrhœa, as, by so doing, we shall guard against any unpleasant consequences, which, whenever they ensue from neglect, will be sure to hurt the practitioner in the esteem of his patient.

As soon, therefore, as we can procure an abatement of the inflammatory symptoms, we may begin with an use of mercury, as well as of astringent injections, regulating the dose according to the effect it produces. If we give the pilula hydrargyri, in preference to any other preparation of this medicine, we may begin with one consisting of about five grains every night, which is to be continued until either a coppery taste is perceived in the mouth, or the gums become slightly affected. On the event of either of these, the pill is to be taken only every second or third night, which will be sufficient to saturate the system, and effectually destroy the syphilitic virus.

If the pilula hydrargyri occasions a purging, we may substitute one composed of a combination of the submuriate of mercury and opium,* or of the hydrargyri oxydum rubrum,† as advised here, or directed in the treatment of confirmed lues. If these likewise purge, we must then have recourse to mercurial ointment, half a drachm of the strongest kind of which should be rubbed into the hams and groins every night, till the mouth becomes affected in either of the ways before mentioned. Whatever preparation of mercury we may employ, it ought by all means to be continued for some short time after the disappearance of every symptom, during the whole of which period the patient is cautiously to avoid any exposure to cold.

In the Contributions of Medical Knowledge, published by Dr. Beddoes, there is a curious paper by Mr. Addington, of West Bromwich, on the cure of gonorrhœa virulenta, by large doses of the oxymuriate of mercury. Three grains of this are dissolved in an ounce of rectified spirit of wine; half of this solution is taken un-

 R. Hydrargyr. Submur. Camphoræ ää Dj. Opii gr. xij. Syrup. q. s. M.
 fant Pilul. xx. quarum sumat j. vel ij. mane et nocte quotidie.

 + R. Hydrargyr. Oxydi rubri 3ss. Opii gr. x. Mel. Optim. q. s. M. fiant Pilul. N. xij. Capiat j. vel ij. bis in die.

CLASS III.

diluted at going to bed; it produces a copious salivation for an hour and a half, or longer, during which the patient spits a quart. Some aperient salts are to be taken on the second day after this operation, and on the evening of that day he is to repeat the draught, and the salts on the day but one following. Mr. Addington witnessed that three or four doses frequently removed a venereal gonorrhœa in a few days without any disagreeable consequence, and was informed that hundreds have been cured by it.

It will be difficult to account for the action of this medicine in any other way, than by supposing it to be owing to the consent of parts between the throat and the urethra.

Upon the plan of diminishing the irritability of the system, as well as of the parts particularly affected, opium has been much used in gonorrhœa, not only by injecting a watery solution of it frequently up the urethra, throughout the course of the day, but likewise by giving it by the mouth every night towards bed-time. This practice is certainly attended with very good effects, and ought therefore to be adopted more generally than it is.

In consequence of a sympathy of the parts affected, or the having imprudently used any severe exercise, or had too early recourse to strong astringent injections, it sometimes happens, that inflammation and swelling attack one of the testicles, showing themselves at first, by a similar affection of the spermatic vessels and epididymis.

In these cases we must rigidly pursue an antiphlogistic mode of treatment, by bleeding from the system, where an inflammatory diathesis seems to prevail, and by topical bleeding by means of leeches where it does not; besides which, we should give the patient a brisk purge* every third or fourth day, and confine him to a very spare regimen, and to a recumbent posture.

To abate the swelling and inflammation, the parts may be bathed several times a day with some discutient embrocation,[†] and afterwards be covered with small pledgets dipped in the same, which are to be renewed as often as they become dry or warm. By night a poultice of linseed or rye-meal, moistened with a solution of the plumbi superacetas, may be kept to the part; but it is also to be applied cold; and in order that the testicles may not at any time hang by their own weight, the scrotum should be supported by a suspensory bandage.

During the continuance of the inflammation and swelling, it will

R. Pulv. Jalapæ 3ss. Hydrargyr. Submuriat. gr. v. M. ft. Pulvis.

+ R. Ammon. Muriat. 3ij. Acid. Acetic. 3ij. Spirit. Camphorz 3j. Liquor. Plumbi Acet. 3ss. M. Vel Ro. Liquor. Ammon. Acetat.

R. Liquor. Ammon. Acetat. Spirit. Rectif. Aq. Distillat. ää Zij. M. Vel

B. Plumbi Superacet. 3ss. Aq. Rosæ Ziv. Tinct. Opii Zij. M. be advisable to omit the use of mercury, and to employ in its stead cooling medicines, such as the nitrate of potash;* and in order to allay irritation, we should give an opiate every night at bed-time.

Almost every case of inflamed testicle will terminate favourably, by paying proper attention to this plan; but when, either from improper treatment, neglect, or any untoward circumstance, a suppuration has ensued, the matter must be discharged by making an opening into the most dependent part of the abscess, and the remainder of the treatment must be the same as in collections of pus in other parts of the body.

Emetics have been much administered in inflammation of the testicle, but they seem to afford most relief in those cases where the swelling is unaccompanied by any hardness. The cupri sulphas may be employed as advised under the head of Phthisis, when we judge vomiting to be proper.

Where a hardness remains after the inflammation and swelling have subsided, poultices of hemlock, and its use internally joined with the cinchona bark, together with the application of mercurial unction every night, will be the most likely remedies to remove it.

The matter discharged in genorrhœa, being in some instances of an acrid and virulent nature, is apt, by lodging between the prepuce and glans penis in men, and on the labia pudendi in women, to occasion an excoriation and ulceration in these parts. To prevent such consequences, it will be right to pay strict attention to cleanliness, by washing them at least twice a day. When they take place, we must employ lotions† of plumbi superacetas, or the liquor plumbi acetatis, sufficiently diluted with water, suspending the penis at the same time to the abdomen, by means of a proper bandage.

Warty excressences now and then appear about the external organs of generation in both sexes, as a consequence of gonorrheea and chancres. They are of various sizes, appearance, and consistence, adhering sometimes by a narrow base, and sometimes by a broad one. Wherever a ligature cannot be applied round them, from the broadness of their base, or their being very numerous, they may either be touched with caustic, or be destroyed by the frequent application of other stimulants, such as acetic acid (see lues,)

R. Potassæ Subcarbonat. Jj. Succ. Limon. Žss. Aq. Fontan. Žj. Potassæ Nitrat. gr. xv. Vin. Antimon. M. x. Syrup. Simpl. Zij. M. ft. Haustus ter de die sumendus. *Vel*R. Potassæ Supertart. Zij. Nitrat. Zij. M. et in dos x. divid. quarum sumat anam ter quaterve in die. † R. Plumbi Superacet, 3ss. Aq. Distillat. Zvj. M.

Vel

R. Spirit. Camphoræ 3ij. Liquor. Plumbi Acet. 3j. Aquæ Distillat. Oj. M.

CACHEXIÆ, OR CACHECTIC DISEASES. CLASS III.

a solution of the oxymuriat of mercury, ammonia muriata, or savine powder. This last has been found to succeed when all the other usual remedies have failed. It acts by producing a considerable discharge from the surface, by which the excrescence is gradually wasted without causing an eschar, like a caustic application. Moreover, it gives little or no pain, and is never productive of inflammation, which not unfrequently follows the use of either a solution of the oxymuriat of mercury, or pure potash, or any of the potent caustics.

In consequence of inflammation, certain parts of the urethra are apt to become contracted, and to occasion strictures, which cause the urine, instead of flowing in a free and direct stream, to split into two, or to be voided drop by drop. The most usual way to remove these is, by a regular and long-continued use of a bougie; and probably, if made of the elastic gum, might be preferable to those in common use. Were all such as are afflicted with these complaints, not to neglect this remedy, we should seldom, if ever, meet with those dreadful cases of suppressed urine which occur in practice.

In making use of bougies, it will, however, be necessary to attend to the following rules:

Ist, To begin with one of a moderate size, and so to increase it very gradually; but previous to its introduction, I would recommend it to be held near a fire for a short time, so as to soften it, and then to bend it in the shape of a catheter, so as to adapt it to the curvature of the urethra, by which means its passage will be greatly facilitated.

2dly, To employ no force in introducing it; but where we meet with great resistance, to be content with merely suffering its point to press against the stricture, for a short time each day, with the hope that by a perseverance in this plan a dilatation of the contracted part may at last be effected.

3dly, To wear it at first, only for about half an hour, gradually increasing the time, as the parts can bear it without irritation.

4thly, Never to pass it into the bladder, except at first to ascertain the extent of the disease, but merely to carry its point some small distance beyond the stricture or strictures.

5thly, To guard against its slipping into the bladder, by bending its end, and tying it with a cotton thread fastened to the penis.

6thly, To avoid all exercise during its introduction; and,

7thly, To continue its use for a considerable length of time after the disappearance of the stricture, and again to have recourse to it, on the least return of obstruction.

In those cases where a bougie, even of the smallest size, cannot be passed, as likewise in those which are of such long standing as to preclude the hope of a perfect recovery from its use, it has been proposed to make use of caustic. 'This was first advised by the late Mr. John Hunter, and since his time, has been much urged by Sir Everard Home. It appears from the report of this gentleman,

that Mr. Hunter, fully sensible of the many inconveniences which attended the application of caustic to strictures in the urethra, by means of a canula, as at first practised, had for some years previous to his death, adopted a more improved mode of applying it; and that he himself has continued to make use of it ever since, without having ever found it to be attended with disadvantage.

This improved mode of applying the caustic is thus managed: take a bougie, of a size that can readily be passed down to the stricture, and insert a small piece of lunar caustic into the end of it, letting the caustic be even with the surface, but surrounded every where laterally by the substance of the bougie. This should be done some little time before it is required to be used; for the materials of which the bougie is composed, become warm and soft by being handled, in inserting the caustic; and therefore the hold the bougie has of the caustic, is rendered more secure after it has been allowed to cool and harden.

This bougie, so prepared, is to be oiled and made ready for use; but previous to passing it, a common bougie of the same size is to be introduced down to the stricture, to clear the canal, and to measure exactly the distance of the stricture from the external orifice; this distance being marked upon the armed bougie, it is to be passed down the stricture, immediately upon withdrawing the other. When it is found in contact with the obstruction, it is to be steadily retained there, with a moderate degree of pressure at first, and less as it is longer continued, since the bougie becomes soft by remaining in the urethra, and readily bends if the pressure is too great.

The time it is to remain, must depend a good deal upon the sensations of the patient, and the length of time the parts have been diseased; but on the first trial, it should not be for more than a minute, as it then gives greater pain than on any future application. The pain produced by the caustic is not felt so immediately as it would be natural to expect: the first sensation arises from the pressure of the bougie on the stricture, a little after there is the feeling of heat, and then the parts become painful.

As soon as the caustic begins to act, the surgeon who applies it is made sensible of it by the smaller arteries of the parts beating with unusual violence, which is very distinctly felt by the finger and thumb that grasp the penis.

After the caustic has been withdrawn, it is desirable that the patient should make water, as, in that way, any of the remains of the dissolved caustic are washed off; but it sometimes happens that no water will flow at the first effort. When that is the case, it should not be urged, as it is not of any great consequence.

It happens not unfrequently, that at the first time of making water, some blood passes along with it; this is also of no bad consequence, but is rather favourable; as when it has occurred, the stricture usually proves to be so far destroyed, that at the next trial the bougie passes on to the bladder. Every other day appears, in general, to be as often as it is prudent apply the caustic.

CLASS III,

By this mode of arming the bougie, strictures in the membranous part of the urethra may have caustic applied to them, which cannot be done by a silver catheter, unless made flexible, and even in that state it is liable to many objections.

It appears that Mr. Hunter made use of caustic only in cases of impervious stricture; but Sir Everard Home, from a number of facts, thinks it established as a general principle, that the irritable state of a stricture is kept up, and even increased by an use of the bougie, but lessened and entirely destroyed by the application of lunar caustic: hence he recommends the use of the caustic in many cases likewise of spasmodic stricture, in preference to the bougie. In speaking of the comparative effects of the bougie and caustic, he observes, that, from what he has seen, he thinks he may safely infer, that the caustic is a mode of cure more extensively useful, milder, quicker, more effectual, and more permanent than the bougie.

So general and indiscriminate an use of caustic, as is here recommended by Sir Everard Home, appears to me to be injudicious, and likely, in many instances, to be productive of injurious effects.

No doubt the caustic bougie may be, and often is, applied to strictures without exciting any particular inconvenience or trouble, but still the application of so active a remedy to so delicate an organ, will sometimes give rise to disagreeable symptoms; and accordingly, during the employment of it, various circumstances will frequently occur to embarrass, or even disappoint our hopes of a cure. Most commonly the pain excited is not very acute, but occasionally it is severe, owing to a degree of inflammation and tenderness in the urethra, at the time the caustic is applied.

The best means to remove any unpleasant symptoms will be a light diet, rest, opiates, injections, cooling laxatives, and the warm bath. Should a suppression of urine be the consequence of the application of the caustic, the same means ought to be resorted to. Should a swelling of the testicle arise, it will be proper to desist from the remedy, and to employ the usual means for reducing this affection, such as topical bleeding with leeches, rest, an antiphlogistic regimen, cooling laxatives, and saturnine applications, with a suspension of the parts. But one of the most troublesome circumstances attending the employment of caustic for the cure of strictures, and which is apt more or less to embarrass the surgeon and to alarm the patient, is a profuse hæmorrhage. The quantity of blood lost is sometimes very considerable, and the hæmorrhage may return from time to time, for several days. Nothing, however, is to be apprehended from the quantity lost, except a temporary faintness and debility. To check its profuseness, we may employ cold applications, rest, internal astringents, and laxatives. Gentle pressure in the perinaum will frequently put a stop to the discharge, and in severe cases we can use some slight styptic injection, such as a solution of alum, or the sulphate of zinc.

Where a paroxysm of fever attends the application of the caustic bougie, and the patient is seized with rigors, succeeded by heat and profuse sweating, as now and then occurs, the only treatment necessary is, the administration of a smart purge, followed perhaps by a full dose of opium, and exciting and keeping up a free perspiration by the use of warm diluent drinks.

In very irritable habits, it might probably be a good plan to give a full dose of opium an hour or so previous to the application of caustic to the strictured parts.

The practice of applying caustic should, I think, be confined to such strictures of the urethra as are either utterly impervious, or so contracted as to be incapable of dilatation by the common bougie; for the urethra, even in its healthy state, being tender and irritable, and connected with parts of great importance in the system, all violent remedies ought to be applied to it with the greatest caution. The invariable rule to be followed, should be to endeavour to dilate all strictures by means of a common bougie before any attempt is made to effect their removal with caustic.

The bougie armed with caustic should be kept as a remedy of reserve to be employed in those more difficult and complicated cases, in which the former has failed, or to which it is inapplicable. It must, however, be admitted, that the dilatation effected by the common bougie is seldom more than a temporary cure, particularly in strictures of long standing; for although the passage may be dilated sufficiently for the urine to pass, yet there remains the original tendency for contraction, which generally returns sooner or later on any exposure to cold, or act of intemperance.

Two other methods of applying caustic to strictures in the urethra, where such an application seems necessary, have been proposed, the one by Mr. Cartwright, and the other by Mr. Whately, and these were fully noticed in the first edition of this work; but as, after a fair trial, they have been found to possess no superior advantages over the method recommended by Sir Everard Home, and are more complicate, I have thought it unnecessary to give a particular detail of them here.

In a second tract more lately published by Mr. Whately on strictures in the urethra, he tells us that he has discovered a more efficacious, and at the same time a less hazardous and painful remedy for the disease in question than lunar caustic. It is the potassa fusa; and with this he directs a bougie to be properly armed, but much in the same manner as recommended by Sir Everard Home. This innovation has not, however, been looked upon by the best surgeons as an improvement; for whatever tends to weaken the action of the caustic, will at the same time destroy or lessen its effects on the stricture.

It has been considered by one or two practitioners as an important distinction between the use of the potassa fusa and of the argenti nitras, that a certain lubricity is given to the urethra by the solution of the first forming a soap with the secretions, so as readily to admit the bougie into the narrow part of the canal : whereas the argenti nitras coagulates the secretions, and when it has been ap-

CLASS III.

plied to a stricture with the intention of burning it, and acting as a caustic, the part touched by it becomes dead, rough, and no longer smooth and lubricated.

Caruncles and excrescences in the urethra sometimes arise as a consequence of gonorrhœa, but they are usually situated towards its extremity, and never any length within it. They are to be removed by the bougie and caustic, as well as strictures.

Where a spasmodic constriction of the urinary passage ensues in gonorrhœa (which is known by its suddenly taking place without any previous appearance of interruption, and its being as suddenly removed,) we must have recourse to emollient applications, such as fomenting with flannel cloths wrung out in a warm infusion of camomile-flowers and bruised poppy-heads, and rubbing the penis with tinctura opii and æther combined. Where these fail, a warm bath, together with the internal use of opium, in considerable doses, must be employed. A combination of the submuriate of mercury with opium, has been attended with a very happy effect in many cases of a retention of urine in gonorrhœa from spasmodic strictures in the urethra. Two grains of the former, with one of the latter, may be given every second hour for six hours, unless the desired effect is produced sooner. To prevent any return of the complaint a pill of the same nature may be continued night and morning for a few days.

In suppressions of urine arising from spasm, it is observed under the head of Ischuria, that the profession is indebted to Mr. Cline for the discovery of a very efficacious remedy. This is the tinctura ferri muriatis, which we are instructed to give in doses of ten drops, repeated every ten minutes, until some sensible effect is produced. After six doses the urine usually flows freely, the patient previously becoming a little sick and faint.

If we are foiled in overcoming the spasmodic contraction by these means, we may endeavour to introduce an elastic gum catheter, but no violence should be used in passing it.

The enema nicotianæ* has proved eminently useful in many cases of suppressed urine arising from spasm, where all other means have failed: the effect is often powerful and decided; the patient becomes faint and sick, the pulse sinks, his whole body is bathed in perspiration, and in a few minutes the urine will often flow in a moderate stream.

In consequence of the repeated attacks of a gonorrhœa, and the debility of the parts occasioned thereby, it not unfrequently happens that a gleet or small discharge remains behind, after all danger of infection has ceased. In recent cases, the disease may in general, easily be removed; but in those of long standing, where the mucous glands have suffered much relaxation, or where there is

> ⁸ B. Fol. Nicotian. 3ss.—3j. Aq. Bullient. 3xj. Col. ft. Enema.

either a stricture or callosity, it may continue for life in spite of our best endeavours to cure it, having however certain intervals.

This is, nevertheless, to be attempted by a frequent use of astringent injections, and even by those of a stimulant nature, as acrid solutions of ammonia muriata, mercury, verdigris, balsam of copaiba, &c.,* employing the last class more seldom, however, than the former; as likewise by forming an issue, or putting a seton in or near the perinæum, thereby diverting the discharge elsewhere. Besides using injections, we may employ remedies internally.† To give vigour to the whole system, and restore the tone of the parts at the same time, the patient should enter on a course of chalybeates, as advised under the head of Dyspepsia, assisted by cold bathing, country air, and a restorative diet.

The tinctura ferri muriatis, when steadily employed, frequently produces very permanent benefit in gleets. From twenty to thirty drops may be given for a dose thrice a day in an ounce of the decoctum cinchonæ. No remedy proves more efficacious, however, than the prudent administration of cantharides.[‡]

In every case where the disease is obstinate and stricture suspected, the introduction of a bougie will be proper to ascertain it, and when satisfied as to its real existence, we ought to advise a perseverance in the use of bougies. The caustic in the manner practised by Sir Everard Home may be resorted to should these not prove effectual.

CHANCRES.

The second local form under which the syphilitic poison has been mentioned to show itself, is that of a chancre: this is distinguished by a want of disposition to heal, a thickened base and cir-

あったいのであるのであってい	 R. Hydrargyr. Oxymuriat. gr. ij. Ammon. Muriat. gr. x. Aq. Distillat. 3x. M. ft. Inject. Vol R. Æruginis gr. x. Ol. Olivæ Ziv. M. ft. Inject. Vol R. Bals. Copaib. Zij. Mucilag. Gum. Acaciæ Zj. Liquor Calcis Zv. Tinct. Lyttæ III. viij. M. ft. Inject. F. Bals. Copaib. Zj. Capiat Cochl. min. bis terve in die puax. sacch. albi. Vol R. Tinct. Benzoes C. codem mode 	 Vd R. Terebinth. Vulg. 3ij. Pulv. Rad. Rhei 3j. M. Fiant. Pilul. xxxvj. quarum sumat ij. vel iij. bis terve in die. Vel R. Terebinth. Venet. 3iij. Hydrargyr. Submuriat. 3ss. Pulv. Cinchon. 3j. M. Fiant Pilul. L. Capiat iij. vel iv. mane et vespere. Vel R. Zinc. Sulphat. 3ii. Terebinth. Vulg. q. s. M. Fiant Pilulæ lk. quarum sumat j. vel ij mane et nocte. R. Tinct. Lyttæ 3i. Capiat. M. triginta ter die in quovie
	R. Tinct. Benzoes C. codem modo.	Capiat. M. triginta ter die in quovi- vehicule.
		U

cumscribed inflammation, with other characteristic marks already noticed.

The parts most apt to be affected with these ulcerations in men, are the prepuce, the frænum, and in the angle between the glans and body of the penis; and in women, about the nymphæ and clitoris; but in some instances they have extended into the vagina, and even so far up as the os uteri. Syphilitic matter, by being applied to other parts of the body covered with a mucous membrane, such as the lips, nostrils, &c. may give rise to chancres there also; but being most usually applied to the organs of generation, in consequence of an intercourse between the sexes, these are generally the seat of such ulcers.

A chancre makes its appearance either with a slight inflammation, which afterwards ulcerates; or there arises a small pimple or pustule filled with a transparent fluid, which soon breaks and forms into a spreading ulcer. The period at which it makes its appearance after infection, is very various, being most commonly in five or six days, but in some cases not till after the expiration of as many weeks.

As there is always a risk that an absorption of matter may take place from a chancre, and possibly very speedily, it will not only be necessary to attend to the ulcer, but likewise to secure the constitution by an use of such remedies as are well known to possess the power of counteracting the syphilitic poison.

In cases of a very recent nature, chancres may often be removed by the application of caustic, or by washing them with a weak solution of hydrargyri oxymurias in rectified spirit; but where they are extensive, and have been of some standing, it will be necessary to dress them daily with ointments composed of hydrargyri nitrico oxydum, or the submuriate of mercury spread upon fine lint. When much pain and irritation prevail, opiates will have a good effect.

In some cases of obstinate chancres of an inveterate and corroding nature, which have not benefited by the dressings just advised, much advantage has been derived from the application of a poultice composed of the inner soft part of a loaf of wheaten bread, moistened with a solution of the sulphat of soda in boiling water, in the proportion of one ounce of the former, to four pounds of the latter.

To give chancres a disposition to heal kindly, it will be highly necessary to attend strictly to cleanliness. Mr. John Hunter, in his Treatise on the Venereal Disease, seems however to have thought this unnecessary; for he says he is inclined to believe that no matter of whatever kind can produce any effect on the part that formed it; neither can the matter of any sore, let it be what it will, ever do hurt to that sore; and from thence he draws the conclusion, that the wiping or washing away matter under the idea of keeping the parts clean, is in every case absurd.

Where chancres exist along with phymosis, the cure will be both

tedious and uncertain, and cannot often be effected by simply throwing up injections of a cleansing nature from time to time, between the prepuce and glans. The more certain method will be, to make an incision through the former, or to perform the operation of circumcision.

Chancres sometimes appear on the nipples of women who suckle infected children, and excite much pain. To lessen the irritability of the parts that are diseased, it will be proper to bathe the ulcers twice or thrice a day with a strong solution of opium in water, and afterwards to dress them with the unguentum cetacei, to which a proper quantity of hydrargyri submurias has been added.

Besides topical applications, it will be necessary to secure the constitution from becoming affected at some after-period, in consequence of an absorption of the matter from the ulcers, by having recourse to mercury, which must be used either externally or internally, as shall be found most suitable to the constitution and convenience of the patient. In employing it, we are however to avoid exciting any degree of salivation, and therefore we are to introduce it gradually into the system, carefully watching its effects. The length of time it ought to be used, will depend on the virulence of the disease and other accidental circumstances ; but at any rate, we should never totally desist from its use, until the expiration of several days after the disappearance of the ulcers.

Where erysipelatous inflammation of the penis supervenes to chancre, mercury should neither be exhibited internally, or be used externally in any form whatever.

In consequence of the irritation of venereal virus in a debilitated constitution, aggravated perhaps by an excessive or injudicious exhibition of mercury, more particularly in a crowded hospital, it not unfrequently happens that chancres become phagedenic. They commence with a livid redness of the part, succeeded speedily by vesication and ulceration, which extends laterally and sometimes penetrates deeply. The ulcer has a corroding appearance, is highly painful, discharges a great quantity of matter, and is often attended with fever. In all such cases stimuli would be injurious, and when used have been known to re-excite the morbid actions of the sore in such a degree, as to occasion the death of the patient. The ulcerated parts should be well fomented morning and evening with flannel cloths wrung out in a decoction of bruised poppy-heads, and the powdered bark of cinchona, and afterwards be covered with an emollient poultice mixed with carbon (See Gangrene.) Internally we may give opium freely, and at stated intervals, as likewise some light preparation of cinchona bark joined with sarsaparilla and a mineral acid. Wine in moderate quantities will also be proper.

A peculiar eruptive disease arising from the exhibition of mercury, has lately attracted the attention of some practitioners in

Ireland;* and although of frequent occurrence, no doubt, in the London hospitals, it does not appear to have been particularly noticed by any surgeon belonging thereto, except by Mr. Pearson.+ Mr. Benjamin Bell, indeed, in his Treatise on the Venereal Disease, very accurately describes it, 1 although, from the manner in which he speaks of it, the cases he had seen could not have been of a severe nature.

The disease is generally supposed to be produced by exposure to cold, while the system is under the influence of mercury; yet as its occurence is infinitely too rare to be the necessary consequence of so common a cause, probably a peculiar idiosyncracy, or unknown state of the constitution of the person affected, may be necessary for its production. It seems nearly allied to the genus Ervsipelas, and has by some been named the Erythema Mercuriale.

This complaint sometimes shows itself by a heat and itching about the scrotum, and the upper and inner parts of the thighs, which, on examination, appear faintly red and are somewhat rough. On other occasions, the heat, redness, and roughness, are first to be observed in the groins, and at the bend of the arms. In most cases the anterior parts of the body are affected before the posterior, and the lower extremities suffer prior to its appearance on the trunk of the body; yet there is not so much of constancy and regularity in the order in which it proceeds, that the upper extremities are not occasionally attacked, as early as the thighs. The redness beginning on the extremities makes a slow and gradual progress over the whole body, no part being exempted from it. Its increase is attended with great tenderness of the skin, a troublesome itching, and an evident tumefaction of the parts affected. The swelling is not unlike that which attends ervsipelas. and it lias been as considerable as that which accompanies the small-pox. The temperature of the skin is increased, the tongue is white, and the pulse frequent; but neither the functions of the stomach nor of the sensorium commune are evidently disturbed by this complaint.

The lepra mercurialis is always a vesicular disease, although the vesicles which contain a pellucid fluid are at their first appearance so small that they cannot easily be distinguished from papulæ without the aid of a convex glass: they are then seen to be distinct, each vesicle surrounded by a circle of redness, and if they are not ruptured at an early period, they acquire the size of a large pin head, at which time the contents are opaque. The rupture of the vesicle is succeeded by the discharge of a thin acrid fluid that irri-

- * See a Description of the mercurial Lepra, by Dr. Moriarty; and an Essay on a peculiar eruptive Disease arising from the Use of mercury, by George Alley. + See Observations on the Cure of Lues Venerea.

 - + his Treatise on Gonorrhœa Virulenta and Lues Venerea, vol. ii. p. 288,

ORDER III.

tates the surface which it touches, and greatly increases the patient's sufferings, and as the disease proceeds, he is excoriated almost from head to foot. The quantity of the discharge is in proportion to the extent of the excoriated surface; it is always considerable, and renders the linen which absorbs it, stiff and unyielding. As the fluid discharged becomes thicker and more adhesive, it emits an offensive scent similar to that which arises from the secretions of the sebaceous glands, when under the influence of disease.

The lepra mercurialis does not invade the whole surface of the body at once, but occupies the different parts of it successively, so the several portions of the skin affected by it, exhibit a more or less advanced state of the disease at the same time : hence while the part first attacked is discharging the adhesive matter, the thin acrid fluid may be flowing from another portion. From this representation it must be obvious that the exact period observed by this disease cannot be easily ascertained; nor indeed does it appear to be limited by any regular term of duration. When it has affected but a small part of the body, it often terminates in ten or twelve days: but when it has been universal, the patient seldom recovers completely in less than six, eight, or ten weeks.

When the discharge ceases, the loosened cuticle acquires first a pale brown colour, and then becomes nearly black, separating in large flakes, and leaving a faint redness on the exposed surface. The first desquamation is often succeeded by a second, or even a third; but in these latter desquamations, the cuticle is more of a white colour, and separates in farinaceous-like scales, so that the surface of the skin appears as if it were covered with a white powder. The effects of the lepra mercurialis are not however confined to the destruction of the epidermis. All the hair of the body, the beard, the hair under the axillæ, and on the regio pubis, and the greater part of the eye-brows and hair of the head, have been known to separate, and leave the parts as smooth as in a state of infancy. The disease ceases after a time, but it is doubtful whether any remedies have the power of interrupting its regular course or of abridging its duration.

The mode of treatment however which has been recommended, consists in desisting from the further use of mercury, and in employing such remedies as will serve to support the patient without increasing fever, and such topical applications as may lessen the irritation arising from the perpetual loss of skin. Keeping the bowels open with saline purges; exciting a gentle determination to the surface of the body by diaphoretics; allaying irritation by means of an opiate at night; and frequent warm bathing, will be proper in most cases. Where the disease assumes a putrid type, the bark of cinchona, with wine and some of the mineral acids, may be necessary. Starch powder, meal, or flour, will be the best topical applications. The use of saturnine applications to so large an exposed surface, might be injurious.

CLASS III,

A case which is reported in the 18th No. of the Edinburgh Medical and Surgical Journal by Dr. Rutter of Liverpool, evidently shows, however, that mercury does not appear to be the sole cause of erythema in a high degree, for an eruption exactly of a similar nature took place when his patient had neither taken, or used in any manner whatever, a single particle of mercury.

We have hitherto been accustomed to look upon mercury as the only certain antidote against the venereal poison; but the nitric acid has lately been recommended as possessing a similar power. Mr. W. Scott, surgeon at Bombay, seems to be the first who employed it in syphilis. He tells us, he has had such extensive experience of its good effects, that he looks upon it to be by no means less effectual than mercury in removing that disease in all its forms, and in every stage of its continuance; and from its not producing many of the inconveniences that arise from an use of that metal, he thinks it may in some respects be preferable. He observes, that mercury introduced into the circulation, is attended by many disagreeable effects, that render it often necessary to give over its use before it has answered the desired intention; but that the nitric acid may be taken a long time, without any material injury to the health, and without producing inflammation and a flow of saliva, as from an use of mercury, but merely a temporary soreness in the gums and teeth.

On the recommendation of this gentleman, many practitioners have been induced to employ the nitric acid in the primary affections of syphilis, such as chancre, gonorrhœa, &c. and with some success. A few, however, have not made a favourable report of its effects; but more particularly Mr. Blair, surgeon to the Lock Hospital.

The nitric acid, at any rate, may assist the use of mercurials as well as opium in the cure of venereal ulcers, although it should not be solely depended upon.

A matter of much importance and worthy of notice, is, that the nitric acid has not been perceived to excite the action of other diseases, more especially scrofula, one of the greatest inconveniences attending a mercurial course, and by which many have had their constitution ruined, and others have lost their life.

The sensible effects generally produced by an use of this acid, are an increase of the appetite, costiveness, the mouth and tongue becoming moist and white, with a slight soreness in the gums, the urine being of a light straw colour, clear and increased in quantity; and the blood, when drawn, exhibiting the same appearances as under active inflammation, the coagulum being covered with a tough coat of coagulable lymph. In a few instances, a burning sensation in the stomach has been observed; but this has only happened where the dose has been too great.

The mode of administering the nitric acid is to give one drachm of it diluted in a quart of an infusion of lemon-peel in warm water every day; and where this quantity does not seem to produce the desired effect, to increase it gradually to two or more drachms.

A course of this medicine requires no particular regimen nor confinement.

Mr. Scott, it appears, has since used the nitric acid much diluted with water externally, as a warm bath, either partially or generally, with great success, at Bombay, in venereal cases.

Nitric acid is known to contain about four parts of vital air, united to one of azote, with a certain proportion of water, and is supposed to remove the symptoms of syphilis by oxygenating the body to a considerable degree, producing thereby a general increased action of the whole system.

А Виво.

It has already been observed, that between a local and a constitutional affection there often arises a kind of intermediate state, and that in consequence of an absorption of venereal matter from some surface to which it has been applied, the glands situated nearest to the parts thus affected, are apt to become indurated, swelled, and inflamed, and so to give rise to a bubo; and the parts of generation usually coming first in contact with the matter, so the glands in the groins are the most general seat of this particular symptom. In most cases, the syphilitic virus is absorbed from a chancre, or ulcer, in the urethra; but instances have occurred, where a bubo has arisen without either gonorrhœa or any kind of ulceration, and where the matter appears to have been absorbed, without any evident erosion of the skin or of the mucous membrane.

A bubo comes on with a pain in the groin, accompanied with some degree of hardness and swelling, and is at first about the size of a kidney-bean, but continuing to increase, it at length becomes as large as an egg, occasions the person to experience some difficulty in walking, and is attended with a pulsation and throbbing in the tumour, and a great rendess of the skin. In some cases, the suppuration is quickly completed; in others it goes on very slow; and in others again, the inflammatory appearances go off without any formation of pus. In a few instances, the glands have been known to become scirrhous.

As many other swellings in the groin, such as a rupture, aneurism, lumbar abscess, and scirrhous affection of the glands, may be mistaken for a bubo, it will always be advisable, in doubtful cases, to inquire whether or not the patient has lately been afflicted either with a gonorrhœa or chancre; and whether or not he has lately laboured under any other complaint that might have given rise to the swelling. It may likewise be advisable to attend to the progress which the tumour has made. By a due consideration and investigation of these circumstances we cannot fail to form a just conclusion as to the real nature of the disease.

The following are the characteristics of a venereal bubo: the swelling is usually confined to one gland; the colour of the skin where inflammation prevails, is of a florid red; the pain is very acute; the progress from inflammation to suppuration and ulceration is generally very rapid; the suppuration is large in proportion to the size of the gland; and there is only one abscess.

A bubo is never attended with danger where the inflamed gland proceeds on regularly to suppuration; but in particular cases it acquires an indolence after coming to a certain length, arising from a scrofulous taint; or, by being combined with erysipelas, it terminates in phagedenic ulceration, and occasions a great loss of substance. This termination is however more frequently met with in hospitals than in private practice, and may partly be attributed to the contaminated state of the air of the wards wherein syphilitic patients are lodged.

The many inconveniences that ensue from allowing a venereal bubo to suppurate, should induce the practitioner to exert his utmost endeavours to prevent it from proceeding to such a state, and to occasion its speedy resolution or dispersion, if possible. To effect this, it will be proper, where the skin is occupied by much redness and inflammation, and the tumour by a throbbing, to draw off a sufficient quantity of blood immediately from the neighbourhood of the inflamed part, during the first days of the disease, by means of four or five leeches; the patient at the same time keeping his body open with some gentle laxative, using a very spare diet, and avoiding exercise. After the leeches have ceased to bleed, the parts may be wetted frequently throughout the course of the day with linen pledgets dipped in any of the sedative embrocations advised for a swelling of the testicle, and by night be covered with a poultice of linseed or rye-meal, moistened either with a diluted solution of plumbi superacetas, or the liquor plumbi acetatis.

If the tumour is unattended by any inflammatory symptoms, then topical bleeding may not be necessary, as probably the timely application of mercurial ointment will be sufficient to disperse it. To give this its due and proper effect, it should not, however, be applied immediately upon the tumour, but be rubbed in on the inside of the thigh which is affected.

With regard to the quantity to be used, no express rule can be laid down, as some constitutions are readily affected by mercury, and others again are neither very quickly nor sensibly operated upon by it. In all cases it will be most advisable to begin with a small quantity of about the size of a hazel-nut, and so to increase it daily, until it comes to that of a moderate-sized walnut; which course is to be pursued every night, until the tumour and induration have entirely subsided. Indeed, if it is continued for some little time after the disappearance of both, it will be attended with a more certain effect.

Should the salivary glands become affected from an use of the unction, and any degree of salivation ensue, the patient ought immediately to discontinue it for some days, keeping his body open with gentle laxatives, and washing his mouth and throat frequently with a gargle composed of borax and honey,* dissolved in water. The borax will not only act as an astringent, but will diminish the irritable state of the glands, by its sedative power. To assist in lessening the irritation, it will be advisable, during a course of the unction, to give an opiate every night at bed-time.

If a bubo is too far advanced to be dispersed at the time that assistance is applied for, or obstinately continues its course to suppuration, in spite of our best endeavours to prevent it, we are then to assist the formation of proper pus by a full diet, and the application of emollient poultices. When this is formed, the tumour may be opened by a lancet or caustic, and the ulcer be brought to a proper digestion, by suitable dressings and the internal use of mercury, taking care, however, not to carry it to the extent of producing salivation.

In those cases where there prevails a scrofulous disposition, it frequently happens that the sore does not heal kindly, but, on the contrary, spreads from the glands to the cellular substance, inflames the skin and contiguous parts, assumes a foul spongy appearance, and is accompanied by much pain and a discharge of an highly acrid matter; or should the ulceration heal in one part, it shortly afterwards breaks out in another, and becomes extensive.

Cases of this nature have been most successfully treated by fomenting the ulcerated parts twice a day with a strong decoction of the leaves of hemlock or of bruised poppy-heads, and then covering them with some emollient cataplasm, or that advised for chancres of a corroding and phagedenic nature. Where the ulcers have a fungous appearance, and discharge a thin acrid sanies, a little of the hydrargyri nitrico oxydum may now and then be sprinkled over them, which will seldom fail to promote proper pus, and will by no means excite pain. As internal medicines, we may administer the bark of cinchona joined with the nitric acid, together with a decoction of mezereon, which may be taken in the quantity of a quart daily.

Opium has been much employed in these untoward cases, partly on the supposition of its being possessed of some specific power in the cure of syphilis; but its utility seems to depend entirely on its narcotic quality, and its allaying the pain and irritation, with which such sores are uniformly accompanied, when the discharge is thin and acrid.

71

R. Borac. Sodæ 3ij.—3ss. Mel. Optim. 3j. Aq. Fervent. 3viij. M. ft. Gargarisma. R. Aluminis Zij. Decoct. Hord Oij. Mellis Rosz Zij. M. Hemlock has likewise been resorted to in these cases, and sometimes with advantage; it may therefore be taken internally. We may begin with about two grains of its extract in the form of a pill, and so increase the quantity daily, until it shows its effects on the system by producing a slight degree of giddiness.

Buboes in scrofulous habits, or when accompanied with erysipelatous inflammation, are very apt, particularly in hospitals where the air of the ward is much contaminated by many mercurial breaths, to degenerate into phagedenic ulcerations, which extend in a short time over a considerable space, and not unfrequently lay bare a large portion of the thigh and lower part of the abdomen, and even the testicles themselves. In cases of this nature the ulcerated parts should be well fomented two or three times a day with flannel cloths wrung out in a warm decoction of bruised poppyheads and the cinchona bark, and afterwards be covered with an emollient poultice, and occasionally with the cataplasma carbonia mentioned under the head of Gangrene. The use of mercury should immediately be desisted from, employing in its stead large and frequently repeated doses of the bark of cinchona, joined with sarsaparilla, together with opium, so as to keep up a constant effect.

The patient is at the same time to be supported with a generous diet and wine, and, if possible, to be removed into a purer air, without which our endeavours may not be crowned with success.

In all cases of bubo, as well as of chancre and gonorrhœa, where mercury is used either internally or externally, it will be necessary for the patient to abstain from food of a high-seasoned and salted nature, and from all kinds of spirituous and fermented liquors; and as any exposure to cold, while under a course of this medicine, is very apt to bring on a salivation, when it would not otherwise have arisen, he ought most carefully to avoid getting wet, or exposing himself to moist cold air, taking the precaution at the same time to adapt his clothing to the season of the year.

THE CONSTITUTIONAL DISEASE.

A CONSTITUTIONAL taint is the third form under which it has been mentioned that the syphilitic poison is apt to show itself, and which always arises in consequence of the matter being absorbed, and carried into the circulating mass of fluids. The absorption of it may, however, take place in three ways:

1st, It may be carried into the circulation without producing any evident local effect on the part to which it was at first applied :

2dly, It may take place in consequence of some local affection, such as either gonorrhœa, chancre, or bubo : and,

3dly, It may ensue from an application of the matter to a common sore or wound, similar to what happens in inoculating for the small-pox.

The most general way, however, in which a constitutional taint is produced, is by an absorption of the matter, either from a chancre or bubo.

When syphilitic matter gets into the system, some symptoms of it may often be observed in the course of six or eight weeks, or probably sooner; but in some cases it will continue in the circulating mass of fluids for a few months, before any visible effects are produced. The system being completely contaminated, it then occasions many local effects in different parts of the body, and shows itself under a variety of shapes, many of which put on the appearance of a distinct disease. We may presume that this variety depends wholly on the difference of constitution, the different kinds of parts affected, and the different state these parts were in, at the time the matter or poison was applied.

The first symptoms usually show themselves on the skin, and in the mouth and throat. When the matter is secreted principally in the skin, reddish and brownish spots appear here and there on its surface, and eruptions of a copper colour are dispersed over different parts of the body, on the top of which there soon forms a thick scurf or scale. This scurf falls off after a short time, and is succeeded by another; and the same happening several times, and at length casting off deep, an ulcer is formed, which discharges an acrid fetid matter.

When the poison is secreted in the glands of the throat and mouth, the tongue will often be affected, so as to occasion a thickness of speech; and the tonsils, palate, and uvula, will become ulcerated, so as to produce a soreness and difficulty in swallowing, and likewise a hoarseness in the voice. In a venereal ulcer of the tonsils, a portion of its substance seems as if it was dug out; it is moreover very foul, and has a thick white matter adhering to it (like a slough) which cannot be washed off. By these characteristic marks it may in general readily be distinguished from any other species of ulceration in these parts.

If the disease affects the eyes, obstinate inflammation, and sometimes ulceration, will also attack these organs.

The matter sometimes falls on deep-seated parts, such as the tendons, ligaments, and periosteum, and occasions hard, painful swellings to arise, known by the name of nodes.

When the disease is suffered to proceed, and is not counteracted by proper remedies, the patient will, in the course of time, be afflicted with severe pains, but more particularly in the night-time; his countenance will become sallow; his hair will fall off; he will lose his appetite, strength, and flesh; his rest will be much disturbed by night, and a small fever of the hectic kind will arise. The ulcers in the mouth and throat being likewise suffered to spread, and to occasion a caries of the bones of the palate, an opening will be made from the mouth to the nose; and the cartilages and bones of the nose being at length corroded away, this will sink on a level with the face. Some constitutions will bear up for a considerable time against the disease, while others again will soon sink under the general weakness and irritation produced by it. If the disorder is recent, and the constitution not impaired by other diseases, a perfect cure may easily be effected; but where it is of long standing, and accompanied with the symptoms of irritation which have been mentioned, the cure will prove tedious, and in many cases uncertain, as the constitution and strength of the patient may not admit of his going through a course of medicine sufficient to destroy the poison; or his health may be in such a state, as that only a very small quantity of mercury can be administered, even at considerable intervals.

The general appearances to be observed on dissections of those who die of lues, are caries of the bones, but more particularly those of the cranium, often communicating ulceration to the brain itself; together with enlargements and indurations of the lymphatic glands, scirrhus of several of the organs, particularly the liver and lungs, and exostosis of many of the hardest bones.

We have always been accustomed to consider mercury as the most certain antidote which we are acquainted with, to the syphilitic poison; from whence it is evident, that it will absolutely be necessary to have recourse to it, in all cases where the system becomes tainted.

The manner in which mercury removes the disease, is not yet satisfactorily ascertained; but in the opinion of some physicians, its action has been supposed to be chemical, the remedy combining with and destroying the virus; for it has been found, that venereal matter applied by inoculation, readily propagated chancre, but if mixed with a variety of mercurial preparations, no infection followed. The same effect of mercury over variolous matter, has been noticed under the head of Inoculation for the Small-pox.

A few who rank as regular practitioners, besides those who act as quacks, fully sensible of the credulity of mankind, have endeavoured to make the vulgar believe, that, by repeated examinations of the various productions of nature, they have each of them been able to discover a specific of a milder and more innocent nature than mercury for the venereal disease; and puffing hand-bills and advertisements daily announce that they can perform a radical cure without giving one grain of this mineral. A fair analysis of such of these nostrums as have been found at all serviceable in cases of this nature, has, however, clearly detected the falsity of these men's assertions, and proved, beyond a possibility of doubt, that their new-discovered specifics are but some active preparation of mercury, under a disguised shape.

Mercury may be introduced into the system in two ways, viz. either by any external application of it in the form of unction, or by giving some preparation of it internally; and it may be used to such an extent as to excite a salivation, or with such moderation, as only to give a tendency that way, without suffering it to proceed so far, which, in all cases, will be the safest and most advisable plan. A third method, or alterative course, has been adopted by some practitioners; but although this may answer in primary affections, still it is by no means calculated to cure a confirmed lues.

There are some persons who are but little affected by mercury when applied externally to the body in the form of unction, as the absorbent vessels will not readily receive it; and there are others again whose internal absorbents will not take up a sufficient quantity, to produce much effect either on the disease, or the constitution; in which case the medicine passes off by the bowels, occasioning sickness at the stomach, and griping pains.

To administer mercury judiciously, it ought therefore to be used in the way that is most suitable to the constitution of the patient. If, on a trial, the external application of it should produce no effect, either on the disease or constitution, then it should be administered inwardly: on the other hand, if its internal use fails, or produces any disagreeable effect on the stomach and intestines, then the external application ought to be substituted. Indeed the skin not being so essential to life as the stomach, is capable of bearing the application of mercury to it, much better than the latter.

Although the quantity of mercury to be introduced into the system for the cure of a lues, must always be in proportion to the virulence of the disease, still in throwing it in, we should neither proceed with haste or violence, nor administer it in large or too frequent doses. In all cases it will be most prudent to begin with a small quantity, whether given internally or applied externally, and to increase it gradually, so as that the system shall be inured imperceptibly to the remedy; and as soon as the patient perceives a copperish taste in the mouth, with a great foetor of breath, and a more than ordinary secretion of saliva, he ought then to proceed cautiously, and, where necessary, wholly to desist from its use for a day or two, returning to it, however, as soon as these sensations have somewhat abated.

To use the medicine so as to give a tendency to salivation, without proceeding any length, and to keep it constantly at that point, during the whole course, is what he is to aim at.

Mercury, when introduced hastily, and in large doses, into the constitution, is apt to produce sensible and disagreeable effects upon particular parts of the body. It often occasions a swelling and inflammation in the mouth, tongue, and salivary glands, and thereby produces a profuse salivation. It likewise affects the stomach and intestines, and excites nausea, griping pains, and diarrhœa: and in some instances it produces profuse sweats and great debility.

Introducing mercury into the system, so as to give rise to any of

CACHEXIE, OR CACHECTIC DISEASES.

GLASS III.

these effects, will therefore be highly improper. Unless the disease is proceeding so fast in its course as that it might be attended with some risk to the patient, to wait until it was checked by introducing it gradually; or unless he is so irritable to the effects of mercury, as that even the smallest quantity used internally, or applied externally, affects his mouth, it will be wrong to occasion a salivation, as the cure will in general be rendered thereby more tedious, as well as uncertain, instead of being hastened.

To prevent a salivation, it will be necessary, besides beginning with small doses of mercury, and proceeding gradually, that the patient should take care not to stimulate the salivary glands, either by rubbing the skin over them, and keeping it too warm with flannel; or by applying any thing of a stimulating nature to the mouth; and he should likewise avoid as much as possible any exposure to cold; for this being applied while the body is in an irritable state from the use of mercury, is likewise apt to occasion inflammation and tumefaction of these glands, and so to give rise to a salivation.

The person who is under a course of mercury, should abstain from all salted and high seasoned meats, confining his diet to plain animal food that is of light digestion, to thin broths, preparations of sago, barley, and rice, custards, light puddings, milk, vegetables, ripe fruits, &c. He should avoid all spirituous liquors and acids; and if he drinks wine, the quantity ought to be very small, and always diluted with a proper proportion of water.

The late Mr. John Hunter seems, however, to have thought an attention to diet, under such circumstances, wholly unnecessary; for in his Treatise on the Venereal Disease he says, that the manner of living under a mercurial course need not be altered from the common, because mercury has no action upon the disease, which is more favoured by one way of life than another; and he adds, " I see no reason why mercury should not cure the venereal disease, under any mode whatever of regimen." He asks, what effect eating a hearty dinner, and drinking a bottle of wine after it, can have over the action of mercury upon a venereal sore, either to make it affect any part sensibly, as falling on the glands of the mouth, or prevent its effect on the venereal irritation? In answer thereto, I have only to say, that a use of mercury never fails to render the body irritable; so any thing of a stimulating nature applied to the salivary glands while under a state of increased susceptibility and irritability, will be likely to occasion an inflammation and tumefaction in these parts, and thereby provoke a salivation; an event which should ever be avoided, when it can possibly be dispensed with.

When we make use of unction for the cure of syphilis, without intending to excite a salivation, we may direct the patient to rub thoroughly into the hams and thighs, about half a drachm of the

unguentum hydrargyri fortius* every night; and this course he is to continue until a coppery taste is perceived in the mouth, with somewhat of an increase of saliva. As soon as these are perceptible, he must go on gradually, and should they seem to proceed to a greater height than what is intended, instead of using the ointment every night, he ought then to have recourse to it only every other night. On the contrary, should the quantity of ointment here directed, be insufficient to produce any apparent effect on the mouth, he must then increase it gradually every night, until he can attain the desired point.

If we employ mercury internally, with the same view of not bringing on a salivation, we may then give one or two of the pilula hydrargyri every night at bed-time; or instead of these, we may recommend some of the other active preparations of mercury, such as the hydrargyri submurias,[†] the hydrargyri oxydum rubrum,[‡] or hydrargyri oxymurias,[§] which may be taken in small doses at first, and so be augmented gradually, as may be found necessary. Along with these remedies we may recommend the patient to drink about a quart a day of the decoctum sarsaparillæ compositum, which will tend to carry off the mercury by the skin and kidneys. Where any of its preparations affect the bowels, and excite either a purging or griping, a sufficient quantity of opium should be given at the same time to prevent these consequences.

When from the urgent nature of the case, we are obliged to employ mercury so as to excite a salivation, we must introduce it into

* By putting six ounces of quicksilver into a proper sized mortar, with about two ounces of strong mercurial ointment, (if rancid the better) and rubbing them briskly together, the globules of quicksilver, disappear in a few minutes; and by continuing to rub it well for five or six minutes longer, an union will be so far accomplished that the lard may be gradually added. By this simple process a pound of strong mercurial ointment may be well made in ten or twelve minutes, which, according to the usual method, requires as many hours. A knowledge of this fact may prove of high utility to apothecaries and druggists. See No. 7. of the Medical, Surgical, and Pharmaceutical Repository, p. 53.

R. Hydrarg. Submuriat. 3j.	1 R. Hydrargyr. Submur. 3j.
Pulv. Corn. usti cum Opio 3ij.	Antimon. Tartarizat. gr. v.
Syrup Simpl. q. s. M.	Opii Purificat. 3ss.
Fiant Pilul. L. Capiat j. vel ij. pro	Mel. Optim. q. s. M.
dos.	Fiant Pilul. xxx. Capiat ij. bis in die.
Vel	出来。MARCIAL ARAPAS STARKA 1000 ARAPA
R. Hydrarg. Submur.	‡ B. Hydrargyr. Oxydi Rubr.
Camphoræ äā Bij.	Opii.
Opii gr. x.	Camphoræ āā zj.
Mel. Optim. q. s. M.	Syr. Simpl. q. s. M.
Fiant Pilul. xx. quarum sumat j.	Fiant Pilul. L. quarum sumat æger
vel ij. mane et nocte quotidie.	j. vel ij. omni nocte hora decubi-
Vel	tus.
C D Hudeseveri Oremunist	or will be marken the profile
S R. Hydrargyri Oxymuriat. gr. viij.	

Spiritus Rectif. Ten. Oj. Solv. ft. Solut. cujus capiat semi unciam mane et vespere. the system in a gradual manner, by beginning with a small quantity, and augmenting it daily, taking care to observe its effects with great attention. If we use unction (to which a preference ought always to be given where we mean to excite a salivation,) we may direct the patient to rub in, as has before been advised, about a drachm of it every night previous to his going to bed. If the salivary glands do not become affected after a few days application of the ointment, he can then increase the quantity each night, until a sufficient flow of saliva is procured.

During the continuance of the spitting, the pulse should never exceed 95 or 100 in a minute; neither should the quantity of the saliva which is discharged, be greater than two or three pints in twenty-four hours. Under such a course, the body is to be enveloped in flannel, and the patient to drink plentifully of diluent liquors. To alleviate the soreness of his mouth and gums, he may use some soothing gargle* three or four times a day.

If we give mercury internally, with the intention of exciting a salivation, we must proceed in the same cautious manner, increasing or diminishing the dose, according to the effect produced.

When a salivation comes on quicker, or proceeds with greater violence than we could wish, not withstanding all our precautions, we must not only lessen the quantity of mercury, but we must also give one or two gentle purges, and keep the chamber somewhat cooler than before. Sulphur has generally been supposed to possess a power of checking the rapid effects of mercury; and therefore, where a salivation comes on with great rapidity and violence, we may have recourse to it in doses of from half a drachm to one drachm twice a day, besides taking the steps just mentioned.

In mild cases of syphilis it probably will require from four to six weeks perseverance in the use of mercury to effect a cure; but in cases of long standing, and a more confirmed nature, it may be necessary to continue it for eight or ten weeks, or even longer. Whether we attempt the cure by salivation, or in the milder way, by giving a tendency to it, without proceeding that length, we should always recommend the patient to persevere in the plan, even for some short time after the departure of the symptoms, in order that he may be ensured of a perfect cure; for the venereal action may to appearance be stopped, and the symptoms vanish, and yet all return again; the virus not having been completely subdued.

As soon as the use of mercury is left off, the diet may be amended, a purge or two be exhibited, and a return to the free air be gradually made; after which, tonics, with country air and exercise, will greatly tend to recruit the strength.

In the progress of the disease, it is often found necessary, besides

* R. Decoct. Hord. Zvj Mel. Rosæ Zj. Tinct. Opii Zj. M. ft. Gargarisma.

employing mercury in order to counteract or destroy the virus in the system, to attend to particular symptoms; for the removal of which, a topical treatment may likewise be requisite. The tonsils, uvula, and other parts of the fances, as likewise the nose, are frequently discovered in a state of ulceration, where the disease has been of long standing. In such cases, the parts should be well cleansed by washing them twice or thrice a day with some proper gargle;* after which, the fumes arising from myrrh and the hydrargyri sulphuretum rubrum thrown upon a hot iron, may be brought into contact with them by means of an inverted funnel.

When eruptions ulcerate, washing them with submuriate of mercury and water, or the hydrargyri oxymurias and liquor calcis, and dressing them with mild mercurial ointment, will be most proper; making use, at the same time, of a decoction of mezereon-root, as advised in those cases where nodes arise.

Venereal pains, blotches, and scaly eruptions will be removed most readily, by employing sudorifics at the same time with mercury. About a quart of the decoctum sarsaparillæ compositum, or of the Lisbon diet-drink,[†] the qualities of which have been the subject of so much encomium, may therefore be drank daily with this view. In preparing this last, the powdered antimony and pumice-stone are to be tied in seperate pieces of rag, and boiled along with the other ingredients. It is probable that the operation of these medicines, where the patient is not under a salivation, may be assisted by going into a warm bath now and then; but in having recourse to this remedy, the patient must observe the greatest precaution not to take cold, by wrapping himself up in very warm clothing on his coming out of the bath.

If the pains are so severe as to interrupt his rest by night, he should take an opiate[†] on going to bed.

Nodes on the bones are to be relieved by rubbing them every night with a small quantity of mercurial ointment, or by wearing a plaster of the same nature over them, assisted by a decoction of the woods, or mezereon, together with opiates, where the pain is great.

72

^a **R.** Hydrarg, Oxymuriat. gr. iij. Solve in mortario vitreo cum Spirit. Rectif. Zss. et adde Decoct. Cinchon. Zvj. Tinct. Myrrh. Mel. Rosæ ää Zss. M. ft. Gargarisma.

R. Sarsaparillæ Concis.
 Rad. Chinæ ää Zj.
 Nucum Juglandis cortic. siccatarum xx.
 Antimonii Zij.
 Lapid. Pumicis Pulv. Zj.
 Aq. Distillat. Ox.
 Coque ad dimidium et Colà.

‡ R. Liquor Ammon. Acetat. 3ss. Aquæ Menth. Virid. 3j. Vin. Antimon. 11. xxx. Tinct. Opii M. xxxv. Syr. Papav. Somnif. 3j. M. ft. Haustus.

§ B. Rad. Mezerei Contus. Zij. — Glycyrrhizæ Zj. Aq. Distillat. Oij. Coque ad dimidium et col. Capiat Oss. ad Oj. in die.

In inveterate cases, where the surface of the bone becomes carious, it will be found necessary either to make an incision through the integuments and peritoneum the whole length of the diseased part, or to apply a caustic to it for the purpose of procuring an exfoliation; but this last will require great caution and skill, and in applying it, some expertness will be requisite, to prevent it from spreading to a greater extent than what is intended, or may really be necessary.

Acetic acid will remove corns in one or two applications with the greatest certainty, and, if not carefully managed, the surrounding cuticle also, which it happens to touch. To large verrucæ or warts with broad bases, the same application will be effectual. Those that are pendulous with narrow necks may be removed with scissors; and after the oozing of blood has ceased, they may be touched with the sulphat of copper, or a solution of lunar caustic. See Gonorrhœa.

Ophthalmia sometimes prevails as a consequence of syphilis, and requires a topical treatment. Where the eyes are much inflamed, it will be advisable to apply two or three leeches to each temple, and likewise to give one or two cooling purgatives. Should the inflammation and pain not abate, we may then apply a large blister to the back of the neck, or a small one behind each ear. Besides these means, the eyes may be bathed two or three times a day with some cooling collyrium, as advised under the head of Ophthalmia, and the irritation of light be avoided, either by confining the patient to a dark room, or obliging him to wear a large green shade over his eyes.

Where syphilis falls on the bones of the nose, besides making use of mercury, with the decoctum sarsaparillæ compos. or the Lisbon diet-drink, we should employ detergent lotions,* which may be applied to the parts by means of a syringe. When combined with ulcerations of the tonsils, palate, or uvula, we must likewise make use of fumigations and gargles, as before recommended.

In those cases where ulcers of a phagedenic nature present themselves, we must omit the use of mercury for a time, and have recourse to the cinchona bark, with wine, and a nutritive diet, removing the patient at the same time into a pure air, if his situation is any way close or confined. Occurrences of this nature happen more frequently in hospitals than in private practice, and are owing, in a great measure, to the vitiated air which prevails in the wards set apart for venereal patients, as has already been mentioned.

> R. Hydrarg. Oxymuriat. gr. iij. Solve in Mortario Vitreo cum Spir. Rectif. Zss. et adde Decoct. Cinchon. Zvj. Tinct. Myrrh. Zij. Mel. Rosæ Zss. M. ft. Lotio.

In broken constitutions, where ædematous swellings of the legs have begun to manifest themselves, a perseverance in a mercurial course ought not to be pursued. In such distressing cases, a generous diet, country air, and regulated exercise, are the best remedies, entirely omitting the use of mercury till the contitution is renovated. Where dropsy has actually taken place, nitrous acid, given in as large doses as the stomach and bowels can bear, conjoined with digitalis or squill, may be of great service.

Other remedies have been recommended, as possessing specific effects in syphilis, besides mercury. These are the oxygenated muriate of potash and the different acids, but more particularly the nitric, which has been noticed in pointing out the proper treatment of chancres. It remains further to observe, that from the trials I have made of it, it appears to be well calculated to remove many of the primary symptoms of this disease, and may therefore be used in all such cases with safety, and most likely with the assurance of much advantage; but in a confirmed syphilis it ought never to be solely relied on. Its inefficacy in all such cases has been fully substantiated, not only by Mr. Blair,* but by various other practitioners of eminence. Many allow it, however, to possess a palliative power, and almost all admit its salutary effects in remedying the disordered state of the system, arising from the excessive use of mercury.

The lobelia, or blue cardinal, is another new remedy which of late has been recommended for the cure of syphilis; but its effects are by no means sufficiently established to place any great dependance upon it. It is given in the form of decoction,[†] the patient beginning with half a pint twice a-day. After some little time, the same quantity is to be taken four times a-day, and to be continued so long as its purgative effect is not too considerable. When the case is otherwise, it is to be discontinued for three or four days, and then to be had recourse to again till the cure is completed.

The effects of this decoction are evidently purgative, as will be observed from what has just been mentioned.

Another new remedy is the decoctum astragali,[‡] which has been very extensively used in Germany, and is said to possess powerful effects as an antisyphilitic. For a more praticular account of its virtues I must beg leave to refer the reader to the London Medical Journal.

The decoctum dulcamaræd is likewise another new remedy which

* See his Essay on the Venereal Disease, Part III.

† R. Rad. Lobeliæ Syphilitic. Siccæ Manip. j. Aq. Distillat. Oxij. Coque ad Oviij.
‡ R. Rad. Astragal. Excapi Zj. Aq. Fontan. Oiij. Coq. ad Oij. Bibat. in die.

> § R. Stipitum Dulcam. Recent. Zij. Aq. Fontan. Oiv. Coq. ad Oij. et Col.

is highly spoken of in anomalous diseases originating in lues venerea. The dose is half a pint in twenty-four hours, mixed with an equal quantity of milk.

The treatment of syphilis in infants is noticed among the other diseases to which they are subject.

SIBBENS.

SIBBENS OF SIVENS is a disease which was first noticed by Dr. Gilchrist, and we are told by him that it was then confined to the west of Scotland. He supposes that its spreading is chiefly owing to a neglect of cleanliness; but from the report of others we are informed, that it is commonly got by drinking from the same cup, smoking from the same pipe, sleeping in the same bed, or handling the sores of such as labour under it.

The first appearances of the disease are usually to be observed in superficial ulcerations on the tonsils and uvula, together with an aphthous eruption in the inside of the mouth, cheeks, and lips. Sometimes a hoarseness attends this state of the parts, and excrescences, similar to a raspberry, arise from them. From these the name of Sibbens is derived.

Soon after the affection of the mouth has taken place, small pustules are to be discovered on the skin, which break after a time, and leave behind them a dry livid crust, beneath which ulcers form that bear some resemblance to a chancre, as they spread more in depth than in breadth.

Instead of ulcerations, collections of matter in the form of boils, or critical abscesses, sometimes appear in different parts, which degenerate into sores of a superficial kind, discharging a thin acrid secretion. These are soon filled up with fungous excrescences, which shoot up in the form of a raspberry, like those of the mouth and throat.

It is seldom that the bones become affected in consequence of the sibbens; but in those cases, the gristly parts of the nose have suffered by erosion.

By the natives the disease has been supposed to have some connection with the itch; by others it has been thought to bear a great affinity to syphilis; but undoubtedly it has a greater resemblance to the yaws than to any other disease whatever, and possibly might have been introduced into the west of Scotland by some persons from the coast of Africa or the West Indies, where the yaws is a very prevalent disorder, being, however, chiefly confined to negroes, mulattoes, and others of a mixed race, but white people are sometimes attacked by it.

I am indeed firmly of opinion that sibbens is not a distinct disease from the yaws, but merely a variety, and that the triffing dissimilitude which may be observed between them is wholly to be attributed to the difference of climate, mode of living, diet, colour ORDER 111.

of the skin, &c. A late friendly communication from Dr. Collingwood, of Sunderland, has strongly corroborated this opinion. He informs me that about the year 1769, a West Indian vessel was wrecked on the coast of Wigton, in Cumberland, some of the crew of which were saved, and hospitably received into the houses of those who resided near the spot, and that very soon afterwards the disease in question was communicated to the inhabitants, and became frequent. Dr. Collingwood being then a resident at Wigton was called upon for advice, and he treated every case as had been recommended in the yaws by men of experience, and with the greatest success. I am further informed by Dr. Collingwood, that a few years ago he made a tour of the south-west of Scotland for near 150 miles, and that he repeatedly inquired for the sibbens among the practitioners, the younger of whom had never seen such a disease, while those of more advanced years assured him that it had wholly disappeared.

Dr. Adams, in his Observations on Morbid Poisons, informs us that the sivvens is to be distinguished from lues, by the venereal ulcer being attended with a callous edge and base; whereas that of sivvens consists only of the clean phagedenic ulcer. Moreover the former retains much longer its copper appearance, and afterwards becomes elevated, having more the colour of the skin, and the scab, when formed, more scaly... In sivvens, the appearance is very rarely pustular, and he never could detect pus under the cuticle; he therefore conceives pus still less in quantity than in syphilis. He adds, it is universally admitted that sivvens never attacks the bones, but by spreading from the soft parts, and that it yields earlier to mercury than syphilis.

Sibbens is to be cured exactly in the same manner as the yaws, both as to its topical and constitutional treatment. During the first stage of Sibbens, we ought to employ diaphoretics, with warm bathing to determine the noxious matter to the surface of the body; but in the second stage where the eruptions begin to dry off, it will be necessary to put the patient under a gentle course of mercury with the occasional aid of some mild purgative.

FRAMBESIA, OR THE YAWS.

This is a very common disease among the negroes in our sugarcolonies, and imported, no doubt, originally from Africa. It never spreads, by miasma floating in the air, but may be quickly propagated by cohabiting or otherwise coming in contact with such as are affected by it; hence although white people do not seem so susceptible of its influence as those of colour, they nevertheless sometimes become tainted.

It may likewise be communicated by the application of matter from a yaw pustule or sore, to a wound in a person who has not before had the disease; and it is no uncommon occurrence for ne-

groes to inoculate themselves, with the view of obtaining a long exemption from labour. It is one of those complaints which affect the same person but once in his life-time.

The yaws are sometimes preceded by pains in the limbs, which somewhat resemble those of rheumatism, and are particularly sewere round the joints: these pains are attended with languor and debility, and frequently continue for many days, without any further appearance of disease. After a time, these precursory symptoms are succeeded by a degree of pyrexia, sometimes attended with rigors, although, in other instances, the fever is slight and scarcely noticed.

For the most part the patient complains of head-ache, loss of appetite, and pains in the back and loins, which are rather exacerbated towards evening. When these symptoms have continued for a few days, they are followed by an eruption of pustules, more or less numerous, which appear in various parts of the body, but especially upon the forehead, face, neck, arm-pits, groins, pudenda, and round the anus. The eruption of these pustules is not completed over the whole body at one time, neither do they show themselves in any regular succession on the different parts; but while one crop is falling off, a fresh one is making its appearance in another place. Every new eruption of pustules is usually preceded by a slight febrile paroxysm. On the first appearance of the pustules or pimples, they are not larger than a pin's head, but gradually increase till they attain the size of a sixpence, or even of a shilling. The pustules are filled with an opaque whitish fluid, and when they burst, a thick viscid matter is discharged, which forms a foul and dense crust or scab upon the surface. From the larger kind of pustules there frequently arise red fungous excrescences of various magnitudes, from the size of a pea to that of a large mulberry, which fruit, owing to their rough granulated surfaces, they somewhat resemble. These fungi, though they rise considerably above the surface of the skin, have but a small degree of sensibility; they never suppurate kindly, but discharge a sordid glutinous fluid, which forms an ugly scab round the edges of the excrescence, and covers the upper part of it, when much elevated, with a white slough. When these eruptions appear upon any part of the body covered with hair, the colour of this is gradually changed from black to white. In general, the number and size of the pustules are proportioned to the degree of eruptive fever. When the febrile symptoms are slight, there are few pustules; but they are mostly of a larger size than when the complaint is more violent and extensive.

The duration of the yaws is very uncertain, but is generally supposed to depend a good deal on the habit of body at the time of receiving the infection.

In some cases they arrive at their full size and maturity in the space of four or five weeks; but in others, they have taken two or three months. When no more pustules are thrown out, and when those already upon the skin no longer increase in size, the disease is supposed to have reached its height. About this time it happens on some part of the body or other, that one of the pustules becomes much larger than the rest, equalling the size of a half-crown piece; it assumes the appearance of an ulcer, and instead of being elevated above the skin like the others, it is somewhat depressed; the surface is foul and sloughy, and pours out an ill-conditioned ichor, which spreads very much by corroding the surrounding sound skin: this is what is called the master or mother yaw. If proper attention be not paid to keep the surface of the ulcer clean, the matter becomes yery acrid, and when near a bone sometimes affects it with caries.

When the excrescences appear upon the soles of the feet, they are prevented from rising by the resistance of the thick hard epidermis, and give so much pain, that the person affected is unable to walk. The fungi thus situated are called by the negroes in the West Indies, tubba, or crab yaws. They are sometimes so large as to cover a great part of the sole of the foot; at other times they are not larger than a shilling: like corns, they are frequently affected by different states of the atmosphere, but more particularly by rainy weather.

Where a judicious mode of treatment has been adopted, the yaws, although a very loathsome complaint, seldom proves either difficult or tedious of cure, and even in the worst of cases is never attended with immediate danger; but where the eruptions have been repelled into the system by external applications, or too early an use of mercury has been resorted to, the cure is often greatly protracted, and in some cases rendered uncertain. Where the disease has been suffered to pursue its course without any assistance, foul ulcers of a considerable extent are apt to be formed, which induce great debility, and often occasion a caries of the bones.

Having clearly ascertained the disorder to be the yaws, the negro ought to be sent immediately to some very private part of the estate, where he can have no possible communication with such as never had it. This precaution is by no means sufficiently attended to, as those who labour under the disease are too frequently suffered to associate and mix in friendly intercourse with other negroes, by which means it is propagated from one to another, instead of being eradicated.

During the eruptive stage of the disease we are to assist the efforts of nature in determining the noxious matter to the surface of the body, by giving some mild diaphoretic,* which may be washed

^{*} **B.** Pulv. Contrayerv. gr. x. Camphoræ gr. iij. Sulph. Sublimat. gr. xv.—3ss. Syr. Simpl. q. s. M.

ft. Bolus mane et nocte sumendus.

R. Pulv. Gum. Guaic. 3ss. — Antimonial. gr. ij. Sulphur. Sublimat. gr. xv—3ss. M. ft. Pulvis.

Vel

down with about half a pint of the decoct. sarsaparillæ compositum. With these remedies the patient should make use of a warm bath about twice a week, confining himself at the same time to a vegetable diet. He ought to be comfortably and warmly lodged, and his system be invigorated by taking daily exercise proportioned to his strength.

In the second stage of the disease, where the eruptions begin to dry off, it will be advisabe to employ mercury, so as to produce an alterative effect. A weak solution of the hydrargyri oxymurias,* is the medicine which I have found to answer best on this occasion; and in order to disguise its nauseous taste, it may be given in a little milk. The decoctum sarsaparillæ compos. may be used at the same time. Both are to be continued until the scabs become perfectly dry and fall off; at which period they are to be omitted, and then a few doses of any aperient salt, or other gentle purgative, should be given. If the mouth becomes much affected by the mercury, its use must either be discontinued for a time, or the dose be lessened.

It has already been observed, that there usually remains one large eruption after all the rest have dried away; and this, by degenerating into a foul ulcer, discharges an ichorous matter. The best application for its cure is the unguentum hydrargyri nitrico oxydi. An ointment composed of the carbon of iron with citric acid, and prepared lard, is much employed in the West India Islands, and with great efficacy.

From the thickness of the cuticle in the feet, when the yaws appear there, the discharge is apt to be confined. When they break, they are difficult to heal, often ulcerating the whole sole, and thereby rendering the person incapable of walking. A poultice of the fresh cassava-root, which is of the narcotic tribe, and well known in every West India island, is the best application in such cases.

Hard swellings of a very painful nature, which do not suppurate, sometimes appears likewise in the soles of the feet, as a consequence of the yaws, and occasion lameness. To remove them, the patient should bathe his feet in warm water, until the swellings become somewhat soft; they then should be seared with a hot iron, which produces an eschar and sore that is readily healed by dressing it with some gentle escharotic.

Inoculation has been proposed for this disease, and probably it might be rendered thereby more mild in its symptoms, and quicker in its progress; but as many negroes pass through life without the yaws, and they never prove fatal when judiciously treated, it

* R. Hydrargyr. Oxymuriat. gr. iij. Spirit. Rectif. Zvj. M. Sumat semiunciam mane et vespere. Vel

 R. Hydrargyr. Oxymuriat. gr. xxv. Spirit. Vin. Gal. Žj. Vin. Antimon. Tinct. Opii ää Žj. M.
 Capiat M. xx—xxx. mane et nocte quotidie.

ORDER III.

ELEPHANTIASIS.

is not likely that the owners of the West India estates will be ready to submit to the unnecessary loss of labour, which would be incurred by having recourse to the operation, the disease requiring in some cases many months to go through its regular course.

ELEPHANTIASIS.

This disease evidently derives its name from the appearance which the leg and foot put on at an advanced period, and somewhat resembling those of an elephant. The cells of the adipose membrane, which cover and connect the muscular fibres of these parts; seem to be its seat. In most instances, it is confined to one leg, but I have met with cases where both were affected.

Elephantiasis has generally been supposed to arise in consequence of some slight attack of fever, on the cessation of which, the morbid matter falls on the leg, and occasions a distention and tumefaction of the limb, which is afterwards overspread with uneven lumps and deep fissures. Some authors in treating on this disease, confound, and blend it with lepra, in which the constitution is generally affected, the whole of the skin becoming thick, rough, and scaly, and assuming a yellow colour, the hair falling off, small elevations arising in different parts of the body, particularly on the face, which in time degenerate into wide spreading ulcers that discharge a fetid corrosive matter, and have a dusky red margin, occasioning extreme debility and inducing hectic fever; but from having met with many cases during my residence in the West Indies, where elephantiasis was confined entirely to the lower extremities, and unaccompanied by any of the symptoms just detailed, I have given it a distinct consideration.

It sometimes comes on gradually without much previous indisposition, but more generally the person is seized with a coldness and shivering, pains in the head, back, and loins, and some degree of nausea. A slight fever then ensues, and a severe pain is felt in one of the inguinal glands, which after a short time becomes hard, swelled, and inflamed. No supuration however ensues, but a red streak may be observed running down the thigh from the swelled gland to the leg, and along the course of the lymphatics. As the inflammation increases in the parts, the fever generally abates, and perhaps after two or three day's continuance, goes off. It however returns again at uncertain periods, leaving the leg at last greatly swelled with varicose turgid veins, the skin rough and rugged, and a thickened membrana cellulosa. Scales appear also on the surface, which do not fall off, but are enlarged by the increasing thickness of the membranes; uneven lumps, with deep fissures, are formed; and the leg and foot become at length of an enormous size, somewhat resembling in appearance those of an elephant.

A person may labour under this disease many years without finding much alteration in the general health, except during the

continuance of the attacks; and perhaps the chief inconvenience he will experience, is the enormous bulky leg which he drags about with him. The incumbrance has indeed induced many who have laboured under the disease to submit to an amputation; but the operation seldom proves a radical cure, as the other leg frequently becomes affected.

Dr. Hillary observes,* that he never saw both legs swelled at the same time. Instances where they have alike acquired a frightful and prodigious size, have, however, frequently fallen under my observation as well as that of other physicians.

From the report of a modern writer,[†] it appears that the inhabitants of Cochin, on the coast of Malabar, are very much afflicted with an enlargement and swelling of one leg, somewhat similar to elephantiasis; and as the disease is not to be met with in other parts of India, it has the appellation of the Cochin leg. The swelling is always confined to one leg, and reaches from the ankle to the knee; the dimensions of the leg in every part being so large as to equal, if not exceed, the thigh of the same person; but no inconvenience or pain is felt in walking.

A particular species of elephantiasis is said to be endemial in the island of Barbadoes. By Dr. Hendyt it has been denominated the glandular disease : he tells us that it is not incident to the inhabitants of the other West India islands and that a person who has suffered from it in Barbadoes may have fresh attacks of it if he remains there; but that by removing to any other place, he may be certain of preserving himself from any return of the disease. In this assertion Dr. Hendy is certainly mistaken, for I have met with it in both of the islands of St. Christopher's and Nevis. Moreover, a gentleman from the former of these islands, who came to Europe for the recovery of his health, in consequence of both his legs being affected with this species of glandular disease, not long ago applied " to me for advice; and although he had been in England nearly two years and had consulted several of the faculty, still both limbs were very much enlarged, and but very little diminution of size had taken place.

By Dr. Hendy we are informed that the disease is truly characterized by the appearances it produces on the lymphatic system. These are almost universally a certain cord, which is hard or red (often both,) extending in the ordinary direction of the lymphatic vessels towards the lymphatic gland. The part affected swells, and puts on a shining and œdematous appearance; it does not, however, often pit to the touch, though strongly pressed with the finger, except only when the disease is recent; the effect of pressure is then the same as in cases of anasarca. The joint nearest to the affection becomes stiff and contracted in consequence of the neighbouring inflammation and swelling.

· See his Treatise on the Diseases of Barbadoes.

+ --- Parsons's Travels in Asia and Africa, p. 228.

t - his Treatise on the Glandular Disease of Barbadoss.

When the concomitant fever abates after a duration, which varies in different patients, it leaves the local swelling and inflammation, which continue for a few days afterwards. The swelling indeed seldom entirely subsides, particularly when the lower extremities are affected. There are some instances, however, in which these enlargements have totally disappeared.

The lymphatic gland has in several instances been left enlarged and indurated. Sometimes the inflammation in the gland proceeds to suppuration. The inflammation that takes place in the lymphatic vessels is of the erysipelatous kind, and sometimes terminates in mortification. At other times, however, it resembles rheumatism, and in several instances, abscesses have been formed in the cellular substance. Ulcers which are difficult to cure, are in some cases the consequence of these abscesses.

Dr. Hendy conceives that the lymphatic vessels being inflamed and obstructed, will be incapable of absorbing and transmitting the lymph deposited in the cellular membrane by the exhalent arteries; that an undue accumulation of this fluid in consequence taking place, the skin will be distended; that the great distention will crack the skin, and suffer the lymph to ooze through the fissures, and that this fluid drying, occasions the scaly scabby appearances exhibited in those cases. He illustrates his opinion by an appeal to the late Mr. Hewson's experiments, by which we are taught that the lymph deposited in the cavities and vessels of an healthy animal, will always jelly on being exposed to the air.

The occasional cause of the disease is referred by Dr. Hendy chiefly to cold, and he considers the peculiar dryness of the atmosphere of Barbodoes, arising from its being cleared of woods, with which the other West India islands abound, as the circumstance which renders the people of Barbadoes particularly liable to this complaint. What the real cause may be, I will not pretend to determine, but I think it may be owing more likely to some peculiarity in the waters of that island. The inhabitants of certain districts abounding with saline and mineral springs, are more frequently afflicted, we well know, with diseases of the glands in the neck, such as the goitre and Derbyshire neck, than persons residing in other situations.

Although there is some little difference in the appearance of the two species of elephantiasis here described, still both require the same mode of treatment.

Notwithstanding that the fever which precedes the inflammatory affection of the groin sometimes runs high, still it seldom will be necessary in elephantiasis, to have recourse to the lancet, in order to moderate it. Should any great degree of nausea prevail, it may be advisable to give an emetic; and after its operation, if the body should be costive, some gentle purgative may be administered.

To promote a moderate perspiration, the diaphoretics advised under the head of Simple Fever may be prescribed; to assist the

effect of which the patient should drink plentifully of warm diluting liquors. The parts affected are to be well fomented with cloths dipped in a warm infusion of emollient herbs, and afterwards be wrapped up in flannel. At the commencement, warm bathing might possibly be of use.

When the fever goes off, the cinchona may be given with advantage; and it is probable that an issue put into the thigh might be serviceable.

If suitable means have been neglected on the first attack of the disease, and the leg has become much enlarged, with a scaly and irregular surface, no cure can be expected. It is probable, however, that gentle alteratives,* with warm bathing, might somewhat retard its progress. The decoct. sarsaparillæ, mezerei, or lobeliæ syphiliticæ (see Lues and Leprosy,) might also be used with advantage.

A case of elephantiasis reported by Mr. Ward, of Manchester, in the 9th vol. of the Medical and Physical Journal, page 545, induces me to recommend a trial to be made of the effect of pressure. The best mode of applying it, is that advised by Mr. Baynton, in the cure of ulcers, and which is fully detailed in the treatment of these complaints; but previous to the application of the strips of adhesive plaster and bandage, it will be advisable to wash the tumid parts very well with tepid water and soap, at least two or three times a week.

It appears from some late accounts that the Hindoo physicians use arsenic internally in the treatment of elephantiasis. They make it into pills with pepper in the following manner:

Take of white arsenic, fine and fresh, one part; of picked black pepper, six parts.

Let both be very well beaten together for a considerable time in an iron mortar, and then reduced into an impalpable powder in one of stone, with a stone pestle; and thus completely levigated, a little water being mixed with them, make pills of them as large as tares or small pulse, and keep them dry in a shady place.

They direct one of these pills to be taken morning and evening, with some betel-leaf, or, in countries where this is not to be had, with cold water. If the body be cleansed from foulness and obstructions by gentle cathartics and bleeding, before the medicine is administered, the remedy, we are told, will act more speedily.

When an amputation of the diseased limb is submitted to, in consequence of the great incumbrance, a proper discharge should, for very obvious reasons, be promoted from the other leg by means

* B. Antimon. Sulphureti Præcipit. Jij. Hydrargyr. Submuriat. Jj. Pulv. Gum. Guaiac. Zj.

Pulv. Gum. Guaiac. Zj. Syrup. Simpl. q. s. M. Fiant Pilulæ No. xxx. Capiat j. vel ij. mane et nocte quotidie cum Decoct. Sarsaparil. Compos. Oss. of an issue, or from the end of the stump itself, provided the amputation has been made below the knee.

LEPRA, OR LEPROSY.

LEPROSY consists in an eruption of copper-coloured spots dispersed over various parts of the body, with some degree of insensibility in them, together with a glossy and scaly appearance of the skin, thickening of the lobes of the ears, falling off of the hair, hoarseness of the voice, offensiveness of the breath, and ulcerations in various parts.

Monsieur Sonnini informs us,* that the leprosy, whatever may be its nature, is not in Egypt considered as a contagious disease, and that lepers are not there, as in Turkey, secluded frem society. The Egyptians take no precautions to preserve themselves from infection, nor do they consider that this indifference is attended with the smallest danger. In so doing, I must say they lie under a great error, for the disease is very readily propagated from one person to another by contact or cohabitation, as I have often witnessed during my residence in the West Indies.

He further mentions, that from a variety of observations it appears, that persons afflicted with the leprosy have ardent dispositions towards the physical instances of love: and he quotes an instance of a leper, who, on the very night of his death, was several times hurried away by the warmth of his temperament. He tells us, he has noticed at Canea, in the island of Candia, great numbers of lepers, both men and women, banished without the gates of the city in miserable hovels, where they abandoned themselves to the greatest excesses of voluptuous irritation. They were sometimes to be seen satisfying their disgusting and impetuous lust in open day, by the side of the roads leading to the town near which they lived; but he observes, it is only those who are troubled with that species of leprosy which is confined to the joints, that have this disposition to venery. Those afflicted with the other species of leprosy which Hillary has distinguished in his Treatise on the Diseases of Barbadoes, under the title of Leprosy of the Arabs, have no such propensity. The sufferings these undergo deprive them at once of every kind of desire, as well as of the means of gratification, supposing they even possessed the power. This remark of Mons. Sonnini is well founded.

The disease arises sometimes from an hereditary taint, or predisposition, being in that case entailed from one generation to another; but it more commonly proceeds from infection, communicated either by cohabiting, or otherwise coming in contact with those who labour under it in a high degree. That a predisposition

* See his Travels through Egypt, p. 559.

to the leprosy is often derived from the parents, I have had the most convincing proofs, having seen it affect many persons of one family, although they have been kept apart from each other.

The leprosy shows itself in numerous copper-coloured spots dispersed over the whole body, which are attended with a degree of insensibility, and these keep increasing gradually both in size and number, perhaps, for some months, without occasioning any great alteration in the general state of health. As the disease advances, however, the skin begins to grow rough and scaly; the features of the face become greatly enlarged, especially above the eye-brows, the hair of which, and the beard, fall off; the alæ of the nose swell and become scabby; the nostrils ulcerate; the voice is boarse, and the pronunciation nasal; the lobes of the ears are greatly thickened, and affected with tubercles and dry scabs; and sometimes ulcers are produced upon the fingers and toes, which at last separate joint after joint; the breath is highly offensive; fetid virulent sores arise in various parts of the body, which becomes at length a putrid mass; it wastes daily, and nature at last sinks under the weight of misery.

This is the form under which the leprosy is usually met with in warm climates among negroes, a race of people seemingly more liable to its attacks than whites; but in cold climates it always appears under a much milder form, and is never attended with the violent symptoms just enumerated, seeming to be merely a local disease of the cutis, its vessels and glands.

Although, by paying a proper attention to regimen, and administering alteratives, we may be able somewhat to retard the progress of the disease, and thereby prolong the life of the patient; still when the habit becomes generally tainted, all means will be likely to prove inefficacious. When it arrives at the stage of ulceration, it is highly infectious by contact.

In dissections of leprosy, all the organs have been discovered in a state of putrescency except the heart.

If any relief is to be afforded in this disease, it is chiefly to be obtained by the regular and rigid observance of a vegetable diet, commenced on the first appearance of its approach. As soon, therefore, as any symptom of it is observed, the patient should be debarred from fish, butter, and all sorts of animal food whatever, substituting fruits and vegetables of various kinds; and this course ought to be persisted in for the remainder of his life. At the same time that he gives up the use of animal food, he ought likewise to avoid all heating liquors, such as wine and spirits. Besides paying much attention to diet, he is likewise to take a due proportion of moderate exercise, and to keep his body regularly open by efficient laxatives.

Small doses of mercury joined with antimony have been given at an early period of the disease, but I cannot say I ever saw any good effect derived from their use. A solution of hydrargyri oxymurias

ORDER III.

and Plummer's pill,* are the preparations most in repute, and with these the patient may drink about a pint a day of the decoctum sarsaparillæ compositum. A decoction of elm-bark taken in the same quantity daily, has proved highly serviceable in some cases of incipient leprosy. A beer made from the essence of spruce fermented with molasses or syrup, and used for ordinary drink, has likewise proved beneficial in some instances.

Strange remedies, such as viper and lizard broths, have been recommended in the cure of leprosy; but on all the trials which I have known made with them during my practice in the West Indies. they proved wholly inefficacious.

Arsenic has lately been proposed as a remedy, which we are given to understand is much used in Asia in this disorder. The arseniate solution or liquor, as mentioned under the head of Intermittents, in the dose of about six drops three times a day, increased gradually to twelve or fifteen; or the pills as advised under that of Elephantiasis, may be employed: and, indeed, as the disease is accompanied by symptoms of general debility, the remedy appears well calculated to prove serviceable.

As a putrid disposition evidently prevails in leprosy, might not a long-continued course of the bark of cinchona, joined with muriatic or nitric acid, be likely to produce a good effect? In incipient cases, I think, there can be no doubt but that the cinchona bark, with the mineral acids, might be of service. Possibly the oxygenated muriate of potash may be a good auxiliary. If tried, it ought to be given in the form of solution.

To counteract the corrosive effect of the matter discharged from the sores, as well as to lessen the disagreeable sensation in the skin, the surface of the body should be washed frequently with some saponaceous solution, or with lime-water in a tepid state. The ulcers ought to be regularly dressed with some absorbent ointment.

To prevent the leprosy from spreading, it will be necessary to avoid any kind of close communication with persons who are infected. It is too customary with proprietors and managers of estates in the colonies to turn such negroes adrift on the public, and being thus exhonerated from labour and servitude, they range about, and infect all those with whom they either cohabit or associate. It is true, indeed, that the legislative body in many of the islands has enacted laws for the prevention of this evil; but from a neglect in the magistrates and constables to enforce them, they are wholly disregarded, and the disease has become a very frequent one.

The mild species of leprosy met with in cold climates is to be removed by small doses of mercury, conjoined with antimony, as in

> B. Hydrargyri Submuriat. Antimon. Sulphuret. Præcip. ää 3ss. Guaiac Gumm. Resin. 3ij. Syrup. Simpl. q. s. M. fiant Pilelæ lx. Capiat j.—iv. omni nocte hora decubitus.

Plummer's Pill, given so as to produce an alterative effect, assisted by warm bathing and a decoction of the woods, mezereon, lobelia syphilica, and the decoc. dulcamaræ or decoct. astragali, as mentioned under the head of Syphilis. These will cleanse and soften the skin. The mineral solution may prove a good remedy in many cases of lepra, and we may add the nitric acid as an auxiliary to it. The conjoint effect of these medicines, possibly, may accomplish, what either seperately would not. A gentle aperient of the saline class ought to be repeated at due intervals, during the progress of the cure. As a vehicle for both the mineral solution and nitric acid, we may employ the decoctum ulmi, of which the patient may drink a pint daily.

It sometimes happens that the skin of leprous persons in this country is so tender and irritable, as to be disagreeably affected by even the mildest applications. In these instances, a strong infusion of the bruised leaves of fresh digitalis, with a small proportion of the liquor plumbi-acetatis dilutus, has proved highly soothing and curative.

Harrogate water has been found very serviceable, not only in a great variety of cutaneous complaints of a trifling nature, but likewise in many of the more obstinate and painful disorders of the skin, such as the elephantiasis and leprous eruption. These complaints receive material advantage by employing the warm bath, which accordingly makes part of the plan of the cure; and during its use, very moderate doses of the water warmed, and repeated at proper intervals, will materially assist in keeping up that full perspiration which is promoted by the bathing, and always continued for some hours, by confining the patient in bed after immersion, wrapped up in flannel. In this respect, however, the cold sulphurreous waters are not so advantageous as those which are naturally hot; for the former being artificially warmed, must lose some of the sulphureous gas, on which part of their efficacy, even when applied externally, must depend ; but we have no natural springs of this kind in our country. They are, however, to be met with at Aix la Chapelle in Germany, and in our two colonies, the islands of Jamaica and Nevis. Persons resident in these places, who labour under leprous eruptions, should not fail to avail themselves of the the advantages to be derived from these waters.

We are informed by Dr. Kinglake,* that, in several cases of chronic eruption on the cuticular surface, which had resisted the warm bath, the internal and external use of the oxymuriate of mercury, antimonials, guaiacum, and likewise the nitric acid, he performed complete cures by giving the patient ten drops of the sulphuric acid three times a day in a teacupful of pure water, and by washing the eruptions with a solution of the same mixed in water, in the proportion of half a drachm of the former to one pint of the latter. This was done by dipping a small piece of linen in the liquid,

" See Medical and Physical Journal, vol. iv. p. 482-

585

and moistening with it the parts affected. He observed that the external application was productive of severe pain at first, but this inconvenience daily diminished. The dose of sulphuric acid abovementioned is calculated for a child of three years of age, but adults may take thirty drops thrice a day in half a pint of water, gradually increasing the quantity to a tea-spoonful or two. If attended with any purgative effect, a small addition of tinctura opii may be made.

PLICA POLONICA VEL TRICHOMA, OR PLAITED HAIR.

PLICA Polonica is a disease in which a morbid matter is deposited upon the hair, and binds it together in such a manner, that to unravel it is impossible. In Poland, Lithuania, Hungary, Transylvania, Prussia, Russia, and Tartary, it is endemial; but the scalp is not its only seat, for it sometimes extends to the hairs of the pubes.

The exciting causes of the disease are uncertain, as neither the air, water, nor food seem to have any effect in producing it; nor are cleanliness and regular combing of the hair, it is said, any defence against it. Certain it is, however, that it prevails only among the lower class of people, from whence many have conceived that it is to be considered merely as a consequence of uncleanliness. From some observations made by Mr. Frederick Hoffman, surgeon to the Prussian army, it appears that a predisposition to it may be transmitted from parents to their offspring; and he observes* that as no other cause can be assigned for the disease, it is probable that it arises, according to the general opinion, from contagion; a contagion, which, like that of psora, can be communicated by contact only.

I confess that I look on Plica Polonica as a severe local disorder arising from a great length of hair, and neglect of combing it, and produced evidently by sweat, dirtiness, and vermin; for the hair when kept short, and due cleanliness is observed, never contracts plica, as I am informed. The military police enforces this on the Polish militia and recruits every year, and if any of them happen to have the plica, their locks are cut off, and their heads shaved without scruple or danger

We are told by Mons. Alibert, physician to the Hospital of St. Louis at Paris,[†] that as the Poles rarely comb and scarcely ever wash or clean their hair, and as they wear warm fur caps, the disease in question is much favoured thereby. By the heat, he says, an afflux of humours is determined towards the head, which thus

[•] See his Observations on Plica Polonica, Vol. IV. Part II. of the Memoirs of the Literary and Philosophical Society of Manchester.

[†] See his Description des Maladies de la Peau.

becomes a common sewer to all the organs of the body, whilst by its nastiness the pores are so obstructed, that the exuberant fluids are forced through the canals of the hair. He observes, that plica is sometimes communicated by contagion, and sometimes by suckling, but he has noticed at the same time that strangers are but little liable to be affected by it.

The nature of this disease was narrowly investigated by Mons. Larrey,* Inspector General of the French Army, when at Warsaw, and he was fully satisfied that it is a local and factitious complaint, produced by dirt and neglect; likewise that it is not contagious, and may be cured with facility, notwithstanding the absurdities which prejudice has set forth to the contrary.

According to Monsieur de la Fontaine,[†] an eminent physician at Warsaw, the proximate cause of the disease seems to be a peculiar morbid matter, which is clammy and acrid, has its seat in the lymph, and is deposited critically upon the hair.

An opinion universally prevalent with the Polish peasants is, that the disease is a salutary effort of nature to expel a morbid matter from the body, and that to interrupt the course of it, would be productive of danger; hence they make no attempt to cure or even palliate the complaint. This opinion is, however, erroneous, as will appear from what I have already mentioned, as well as from the occurrence afterward recited.

Both sexes have been observed to be equally liable to the attacks of plica. It more usually comes on during infancy, than after the age of puberty. Besides the human species, other animals, such as the horse, and those of the canine species, as dogs, wolves, and foxes, are said to be subject to this complaint.

The accession of the disease we are told is commonly preceded by general lassitude and heaviness, pains in different parts of the body, particularly in the head and eyes, and some degree of febrile affection, all of which diminish or cease immediately on the appearance of the plica. Most usually the hairs of the head are alone affected, and that only in particular parts. In these the hairs grow considerably longer than in the rest, they often seem greatly enlarged in their diameter, and are much knotted and entagled; being also covered with the viscid matter which issues from their roots, and which assists in gluing them together.

In proportion as the quantity of this gluten, and the implication of the hair increase, it is still more and more difficult to clean and comb it; hence a degree of phthiriasis is produced, and the head contracts an extremely fetid smell, to which, however, the Polish peasants are so much accustomed, that they endure it without complaint, or any manifest inconvenience.

In consequence of frequent scratching, the nails of the fingers

^{*} See his Memoires de Chirurgie Militaire et Campagnes.

[†] See article the first, vol. the 1st, of the Annals of Medicine for the Year 1796, by Andrew Duncan, M. D.

being imbued in the matter, now and then become diseased; they increase in thickness, change their colour, and are unequal on their surface.

The disorder frequently continues for life, when neglected; but is not found to be attended with fatal consequences, except perhaps from an injudicious mode of treatment.

In the beginning of the disease, we are recommended by Mons. de la Fontaine to employ resolvent, attenuant, saponaceous, demulcent, and emollient remedies, to prepare the morbid matter for a crisis. If these be not sufficient, he adds extract of aconite, or hemlock, the submuriate of mercury, or some antimonial. In general, he says, antimony is a specific in this disease. If it be complicated with lues, muriated mercury in small doses produces the very best effects, but salivation is highly detrimental in every case.

These remedies can only be employed when no fever is present; in this case, blood-letting and evacuants must be used very cautiously. Mons. de la Fontaine compares the disease to the small-pox, and observes, that when the fever is too weak to produce the eruption, it must be increased: when it is too violent, it must be diminished. Hence, the strength of the patient must often be supported with a generous diet. To bring about a crisis, we are advised to make use of sudorifics.

If the morbid matter be deposited on the surface of the body, it occasions malignant and obstinate sores, which give a great deal of trouble. Antimony should always be an ingredient in whatever medicine we administer.

When our endeavours prove inadequate to produce the crisis, inoculation of the disease will often, it is alleged, effect it. This is performed by putting on a cap which has just been worn by one who has a recent plica. After a complete crisis, the plica separates from the head, and remains attached only by the sound hair. If it has become dry, and all symptoms have ceased, it may be cut off.

External remedies are always proper and necessary; such as the application of warmth to the head in the form of vapour, warm bath or fomentation: washing the head with a warm solution of soap will likewise prove serviceable. Hair-powder rubbed with mercury will be a good remedy to destroy the vermin. Where the patient is much incommoded by a head ache, the application of a blister to the neck or between the shoulders, may possibly relieve it.

It has before been stated that the opinion generally entertained in Poland, that there is danger in cutting off the hair in this disease, and promoting the cure by external remedies, is wholly erroneous. The following fact, which occurred at Breslaw, and communicated by Dr. De Carro, of Vienna, in a letter to the Editors of the Bobliothéque Britannique, fully establishes this assertion.

"Some years ago, one third of the recruits of the regiments of artillery brought from South Prussia were attacked with Plica Polonica. An order was received from Berlin to send to that city all those that were infected, and to take care that the disease was not communicated to others. This order, it appears, was not agreeable to the commanders of companies, as it would have occasioned the loss of at least two hundred young soldiers. M. Hœnel, surgeon-major to the artillery regiment, became mediator in the cause; he made the recruits be brought on the ramparts, and ordered that a general shaving should be made. In a little time, a pile of plica was accumulated; these trophies were then cast into a ditch, and the heads of the men carefully washed with soap and water daily for some weeks : by this simple method those dirty Polanders were speedily transformed into good soldiers, without having in the least suffered by the loss of this precious ornament of their heads."

This statement clearly points out the absurdity of the opinion entertained by the generality of the Polanders, and shows that the disease in question may be cured with as much safety as tinea capitis. It likewise evinces that many of the external remedies which have been advised in the latter, may be employed with advantage in the former: indeed tinea capitis and Plica Polonica seem, I think, to be very similar diseases.

SCORBUTUS, OR SCURVY.

THE characteristics of this disease as affixed by Dr. Cullen, are debility: bleeding of the gums; spots of different colours on the skin, for the most part livid, particularly at the roots of the hairs, occurring in cold countries, after living on putrescent salted animal food, with a deficiency of recent vegetable matter.

The scurvy is a disease of a putrid nature, much more prevalent in cold climates that in warm ones, and which chiefly affects sailors, and such as are shut up in besieged places, owing, as is supposed, to their being deprived of fresh provisions, and a due quantity of acescent food, assisted by the prevalence of cold and moisture, and by such other causes as depress the nervous energy, as indolence, confinement, want of exercise, neglect of cleanliness, much labour and fatigue, sadness, despondency, &c. These several debilitating causes, with the concurrence of a diet consisting principally of salted or putrescent food, with foul water, will be sure to produce this disease. It seems, however, to depend more on a defect of nourishment, than on a vitiated state; and the reason that salted provisions are so productive of the scurvy, is, most probably, because they are drained of the nutritious juices, which are extracted and run off in the brine. As the disease is apt to become pretty general among the crew of a ship, when it has once made its appearance, it has been supposed by many to be of a contagious nature; but the conjecture seems by no means well founded. The circumstance arises most probably from the men being alike exposed to the exciting causes of it.

A preternatural saline state of the blood has been assigned as its proximate cause. It has been contended by some physicians, that the primary morbid affection in this disease, is a debilitated state of the solids, arising principally from the want of aliment.

Various theories have indeed been advanced with respect to scurvy. By Sir John Pringle it has been supposed to be owing to a putrescency of the blood. By Dr. Lind, Dr. Blane, and Dr. Millman, it has been looked upon as a disease of debility, having its origin in the weakness of the organs of digestion, or in the gradual diminution of the vital power by the remote causes: or that it is owing rather to a defect of nourishment than to a vitiated state of it. Dr. Trotter, reasoning from the experiments of Dr. Goodwin concerning the action of dephlogisticated air on the blood, infers that the black colour of this in scurvy is owing to the abstraction of this principle (dephlogisticated air,) and that fresh vegetables cure the disease by restoring to the blood this lost principle. Dr. Beddoes supposes scurvy to be owing to a gradual abstraction of oxygen from the whole system, just as death is produced in drowning, by withholding all at once the same substance from that blood which is to pass the posterior cavities of the heart. Of the two causes of scurvy, want of fresh vegetables, or want of air sufficiently furnished with oxygen, Dr. Beddoes thinks the latter is by far the most powerful. Captain Cook's unexampled success in preserving his crews from the scurvy during his two last voyages, seems to have been owing in a great measure to his extreme care in keeping every part of the ship well ventilated. The crew on many occasions were reduced to salt provisions, and much longer out of sight of the land than many other ships which have been dreadfully afflicted with the scurvy. In his last voyage there did not appear among the men any symptom of this disorder; and in his second, only one man had it in any considerable degree.

The scurvy comes on gradually, with heaviness, weariness, and unwillingness to move about, together with dejection of spirits, anxiety, and oppression at the præcordia, considerable loss of strength, and debility. As the disease advances in its progress, the countenance becomes sallow and bloated, respiration is hurried by the least motion, the teeth become loose, the gums are spongy, swelled and bleed upon the slightest touch, the breath is very offensive, livid spots appear on different parts of the body, old wounds which have been long healed up, break out afresh; severe wandering pains are felt, particularly by night; the skin is dry; the urine small in quantity, turning blue vegetable infusions of a green colour; and the pulse is small, frequent, and towards the last, intermitting; but the intellects are for the most part clear and distinct. In some cases of scurvy, and even in its incipient state, nyctalopia has been observed as one of the attendant symptoms.*

By an aggravation of the symptoms, the disease, in its last stage, exhibits a most wretched appearance. The joints become swelled and stiff, the tendons of the legs are rigid and contracted, general emaciation ensues, hemorrhages break forth from the nose, ears, anus and other parts of the body, fetid evacuations are discharged by stool, and a diarrhœa or dysentery arises, which soon terminates the tragic scene.

Scurvy, as usually met with on chore, or where the person has not been exposed to the influence of the remote causes before enumerated, is unattended by any violent symptoms; as slight blotches with scaly eruptions on different parts of the body, and a sponginess of the gums, are the chief appearances to be observed.

In forming our judgment as to the event of the disease, we are to be directed by the violence of the symptoms, by the situation of the patient with respect to a vegetable diet, or other proper substitutes, by his former state of health, and by his constitution not having been impaired by previous disorders.

The person being capable of muscular motion, with little reduction of strength, the health not injured by previous disease, the skin moist, the pulse slow, a gentle bilious diarrhœa, the absence of ulceration, and the petechiæ, if any appear, being of a bright red colour, are to be looked upon as favourable circumstances; whereas great prostration of strength, flushed countenance, quick weak pulse, extreme oppression at the præcordia, fetid and involuntary evacuations, petechiæ and maculæ of a dark livid colour, and profuse hemorrhages of dissolved blood, denote the highest degree of danger.

Dissections of scurvy have always discovered the blood to be in a very dissolved state. The thorax usually contains more or less of a watery fluid, which in many cases possesses so high a degree of acrimony, as to excoriate the hands by coming in contact with it. The cavity of the abdomen contains the same kind of fluid. The lungs are black and putrid ; and the heart itself has been found in a similar state, with its cavity filled with a corrupted fluid. In many instances, the epiphyses have been found divided from the bones, the cartilages separated from the ribs, and several of the bones themselves dissolved by caries. The brain seldom shows any marks of disease.

From experiments made on the blood and urine of scorbutic patients, it appears that three ounces of blood, on cooling, consisted of two ounces of coagulum and one of serum. The coagulum was composed of two parts; that on the top, about the sixteenth of an inch, was of a florid red, and tough; that in the bottom, of a deep red, approaching to black, and easily divided. The serum, with respect to colour, was not uncommon. Vinegar

* See Dr. Blane's Works on the Diseases of Seamen.

did not alter the colour of the black part of the coagulum. By the addition of lemon-juice, it became somewhat lighter; on the admixture of a solution of nitre in vinegar it became of a florid red; the same took place with nitre and lemon-juice. By the carbonate of ammonia and diluted sulphuric acid, the coagulum was turned black, and was again rendered florid by the addition of nitre in the juice of lemons, and in vinegar.

To counteract the principal remote causes of the disease, viz. the effect of salt provisions, and the want of fresh meat and vegetables, every ship bound on a long voyage should be supplied with an ample store of flour, pearl-barley, groats, peas, oat-meal, rice, sago, vermicelli, portable soup, potatoes, sour krout (which is cabbage fermented with vinegar,) raisins, currants, 'prunes, and other dried fruits, various spices, many kinds of medicinal herbs, as balm, mint, penny-royal, sage, &c. together with sugar, treacle, honey, essence of spruce, and fresh wort. High encomiums have indeed been passed on the efficacy of this last by all the navigators who have made trial of it, and they seem by no means to have been unworthily bestowed; but as its salubrious qualities are greatly impaired by becoming damp and mouldy, every possible care should be taken to prevent this from happening.

Besides the articles which have been enumerated, the ship should likewise be supplied with a sufficient store of spirituous and fermented liquors, as rum, brandy, beer, and porter, together with wine, cider, vinegar, and other acids, but more particularly the concrete juice of lemons, limes, and oranges, together with these fruits in their natural state.

If it can be avoided, salted provisions should by no means be constantly served out to the crew; but fresh animal food, with a due proportion of such farinaceous substances as the ship is supplied with, or of such fresh vegetables and fruits as have been procured at whatever ports it may have touched, ought to be delivered out to the men. The vegetable food with which seamen are principally supplied, consists of flour, biscuit, and peas, and it very frequently happens that a great deal of the former which is served out to crews on board of his Majesty's ships, is in a decayed state, and by no means equal to the support of their strength. The biscuit likewise which is furnished them is often too old, is worm-eaten, and has lost much of its nutritive quality.

The health of seamen may be supposed to depend considerably on the goodness and purity of the water which they drink, as well as on the nutritive quality of their food; but it too frequently happens, by an inattention in laying in the store of this necessary article, that it very soon becomes both putrid and offensive, and in this state they are obliged to make use of it. Nothing has been found so effectual for preserving water sweet at sea, during long voyages, as well charring the insides of the casks before they are filled; and certainly it would be highly advisable for our Admiralty Board to issue orders for the universal adoption of this process throughout the navy. Care ought at the same time to be taken that the casks should never be filled with sea-water, as sometimes happens, in order to save the trouble of shifting the ballast, because this tends to hasten the corruption of the fresh water afterwards put into them. When the water becomes impure and offensive at sea, from being ignorant of the preservative effect produced on it by charring the casks previous to their being filled, it probably may be sweetened by putting a little fresh charcoal into each cask before it is tapped.

To preserve seamen in health, and prevent the prevalence of scurvy, it will further be necessary to keep the ship perfectly clean, and to have the different parts of it daily purified by a free admission of air, when the weather will admit of it, and likewise by frequent fumigations agreeable to the plan mentioned under the head of Typhus Gravior. This precaution will more particularly be necessary for the purification of such places as are remarkably close and confined.

The coldness and moisture of the atmosphere are to be corrected by sufficient fires.

Cleanliness on board of a ship is highly necessary for the preservation of the health of seamen; but the custom of frequent swabbings or washings between the decks, as is commonly practised, is certainly injurious, and greatly favours the production of scurvy and other diseases, by a constant dampness being kept up.

The men should be made to air their hammocks and bedding every fine day; they should wash their bodies often, and they should change their linen and other clothes frequently. In rainy weather, on being relieved from their duty on the deck by the succeeding watch, they should take off their wet clothes, instead of keeping them on, and lying down in them, as they are too apt to do. In fine pleasant weather, and after their usual duty is over, they should be indulged in any innocent amusement that will keep their minds, as well as bodies, in a state of pleasant activity, and perhaps none is more proper than dancing; which makes a fiddle, or a pipe and tabor, desirable acquisitions on board of every ship bound on a long voyage.

No seaman labouring under any disease, especially one of a contagious nature, should be suffered to remain among those that are in health. On the contrary, he ought quickly to be removed to the hospital or sick room, a place which every ship that has a number of men on board, should by all means be furnished with; and this should be situated in an airy and dry part of it.

While speaking of the means of preserving the health of seamen, it may not be improper to observe, although not immediately relating to the disease I am here treating of, that in warm climates the crews of ships are healthier at sea, when the air is dry and serene, and the heat moderated by gentle breezes, than when rainy

.

or damp weather prevails; and they usually enjoy better health when the ship is moored at a considerable distance from the shore, and to windward of any marshy ground or stagnant waters, than when it is anchored to leeward of these, and lies close in with the land. Masters of vessels stationed at, or trading to any parts between the tropics, will therefore act prudently, when they have arrived at their destined port, to anchor a considerable distance from the shore, and as far to windward of all swamps, pools, and lakes, as can conveniently be done; as the noxious vapours which will be wafted to the crew, when the ship is in a station of this nature, will not fail to give rise to diseases among them.

When unavoidably obliged to submit to such an inconvenience, some means ought to be adopted to prevent disagreeable consequences from ensuing. For this purpose, a large sail should be hoisted at the foremast or most windward part of the ship, so as to prevent the noxious vapours from coming abaft; the cabin, steerage, and between the decks should be fumigated now and then, and the seamen be made to smoke tobacco freely.

Unless absolutely necessary, it will be improper to permit any of the crew to sleep from on board, when stationed off an unhealthy shore; but when necessity obliges them to do so, for the purposes of wooding or watering, a tent or marquee should be erected, if a proper house cannot be procured, and this should be pitched on the driest and highest spot that can be found, being so situated as that the door shall open towards the sea. Under cover of this, a sufficient number of hammocks are to be suspended for the accommodation of the men by night, as they should by no means be suffered to sleep on the ground.

If the tent happens unfortunately to be in the neighbourhood of a morass, or has unavoidably been pitched on flat moist ground, it will be adviseable to keep up a constant fire in it by day, as well as by night; and as a further preventive against those malignant disorders which are apt to arise in such situations, the men should be directed to smoke freely of tobacco, and to take a wine-glass full of the tinctura cort. cinchonæ composita every morning on an empty stomach, and the same quantity again at night.

Nothing is more productive of disease in warm climates among seamen, than an immoderate use of spirituous and fermented liquors, as they are too apt, while under a state of intoxication, to throw themselves on the bare ground, where perhaps they lie exposed for many hours to the influence of the meridian sun, the heavy dews of the evening, or the damp chilling air of the night. The commander of a ship, who pays attention to the health of his crew, will therefore take every possible precaution to prevent his men from being guilty of an excess of this nature; and likewise that they do not lie out in the open air, when overcome by fatigue and hard labour. The different voyages of that celebrated navigator Captain Cook, as well as that of the unfortunate La Pérouse, incontestibly prove that by due care and a proper regimen, seamen may be preserved from the scurvy and other diseases which have formerly been inseparable from long sea-voyages, and that they can support the fatigues of the longest navigations in all climates, in all latitudes, in the midst of fogs, and under a burning sun.

In all long voyages, it ought to be our object not only to find out and employ the most effectual means to cure the disease when it shews itself, but likewise to prevent its arising at all, as the taint never fails to give a fatal or malignant tendency to the other disorders incident to seamen, such as ulcers, dysentery, &c; and with this view, our preventive plan ought to commence from the first day on which the sailing stock of fresh vegetables and ship's beer is expended; since from many experiments it appears, that much greater success is likely to attend our endeavours in this way than by reserving them for the period in which the marks of a scorbutic diathesis begin to manifest themselves.

When, from a want of the proper precautions before pointed out, the scurvy makes its appearance among a number of men, be it on board of a ship or in a close garrison, we are then to counteract its effects, first by obviating the putrid state of the system, and secondly, by restoring it to its former vigour.

The first of these is to be accomplished by a diet of fresh animal and vegetable food, but more particularly the latter, consisting of garden and water-cress, mustard, horse-radish, common radish, scurvy-grass, celery, endive, and lettuces, all of which may be eaten in their crude state, together with spinach, beet, carrots, turnips, cabbages, cauliflowers, brocoli, asparagus, the young shoots of hops, &c. which may be prepared by any common process of cookery. To these may be added, a free use of ripe fruits, especially those of a subacid kind, such as oranges, shadocks, and others of this class. For ordinary drink, the patient may use milk, or its productions, as whey, butter-milk, &c. or else an infusion of malt, or spruce.

Such things are however only to be procured on shore, and therefore cannot be obtained for a ship's crew, unless they remain in port. When at sea, other substitutes must be resorted to.

One of the most effectual of this kind has been found to be lemonjuice, with which most ships belonging to Government, and bound on a long voyage, are, I understand, now supplied. Where fresh vegetables are not to be obtained, we ought to have recourse to this. To render its effects more certain, and prevent it from irritating the bowels, we should mix it with a sufficient quantity of water and sugar, which will make a pleasant drink usually known under the name of sherbet. If a due proportion of wine is added, it will render it still more antiseptic. The quantity of juice used during the first three or four days, ought not to exceed two ounces daily, but it may afterwards be increased to three or four per diem.

In Dr. Trotter's Medicina Nautica is inserted a letter from Mr. A. Baird, surgeon of the Hector ship of war, communicating to him the wonderful benefit derived from the use of lemon-juice in a voyage to and from the East Indies, during which, although the scurvy became very prevalent, he did not lose a single man. His words are, "When I consider the alarming progress which the scurvy was making among the Hector ship's company previous to the administration of lemon-juice as a preventive, the sudden check that disease met with afterwards, and the powerful effect of the acid in very bad cases; I think I shall not be acused of presumption, when I pronounce it, if properly administered, a most *infallible remedy* both in the cure and prevention of scurvy.

Where the fresh juice cannot be procured, we may substitute with the greatest advantage the citric acid in a concrete form, as first prepared by Mr. Coxwell. We are informed by Dr. Trotter,* that he has experienced its powers against scurvy to be equal to any effect he has ever observed from the recent fruit, in its most perfect state. Other practitioners have reported alike favourably of it. It takes from sixteen to eighteen parts of water to bring the concrete acid to the standard of lemon-juice. It is obtained after the manner of Scheele,† by combining the fresh vegetable acid with lime, and then precipitating by means of the sulphuric acid.

Dr. Trotter observes, that Government mistake in making their contract for lemon-juice for the use of the navy, as what is furnished is often adulterated with the acetous acid, and sometimes contains the pulp, which renders it liable to ferment. Lemon and lime juice, he says, should be procured in Portugal and the West Indies, and in each place be combined with calcareous earth. It may be imported in barrels, and in that state be sent to sea, when the separation of the liquid acid is so easy a process, as to require no trouble, and the medicine will be always in the best state. Combined with calcareous earth, the acid will remain unchanged for a great length of time.

It has been common to employ the fossil acids in this disease; but there is some reason to doubt if they are of any service, and it is certain they are not effectual remedies. Moreover, they can hardly be thrown in in such a quantity as to be useful antiseptics.

In a Treatise on Scurvy by Mr. D. Patterson, surgeon in the navy, we are informed, that, from certain reasons, he was induced to try a solution of the nitrate of potash in common vinegar, in several cases of this disease, which with inexpressible pleasure he saw to succeed in every one of them; and from frequent trials of it, he is convinced that the scurvy may be cured at sea, without the

* See Medical and Physical Journal, vol. iv. p. 184.

+ See Creff's Journal for 1784.

assistance of recent vegetable matter. If this turns out as stated, the discovery will indeed prove of great national advantage.

Mr. Patterson supposes, that the good effects of the nitrate of potash in mitigating or removing the disease, are to be accounted for solely from the dephlogisticated or vital air it contains, and that it may be rendered more active by being combined with an acid. He allows common vinegar to be of little or no utility, when given by itself; yet supposes that if it was charged with dephlogisticated or oxygen air, it might prove highly beneficial; and this he presumes to be effected by the addition of nitre. The following is his method of preparing this new remedy, and making use of it.

At first he dissolved two ounces of nitre in one quart of the ship's vinegar, and gave half an ounce of the solution (which he named acidum nitrosum, or nitric vinegar) to some twice, to others thrice in the day, and as frequently bathed their blotched and ulcerated limbs with the same. From the good effect it had, and from its not producing the smallest degree of nausea, colic, or diarrhea, he was induced to augment the dose to an ounce, and to repeat it as often as before.

Finding by far the greater number of scorbutics, who were under his charge, bore the increased dose of the medicine, without expressing the least uneasiness, he now, instead of two, dissolved four ounces of nitre in one quart of vinegar, and gave from half an ounce to two ounces of this strong solution twice, thrice, or four times in the day, if they were either blotched, stiff, or ulcerated. In this manner, we are informed, he continues to use it.

He adds, "Some patients cannot bear the nitric vinegar without the addition of water; while others, without the least inconveniency, bear it undiluted. The discharge by stool, or the presence of gripes and nausea, guide me with respect to increasing or diminishing the dose of the nitric vinegar; but at the same time, it is not a slight degree either of nausea, colica, or diarrhœa, that renders an alteration in the quantity of the medicine necessary. Toa great number of scorbutic patients, eight ounces of this strong solution, containing one ounce of nitre, have, in the course of the day, as long as such a quantity was necessary, been administered to each with the greatest success. Also, a circumstance no less curious than pleasing, large and frequently repeated doses of this medicine have been given in cases of dysenteria scorbutica, and instead of increasing, I have always found it remove the disease. Sometimes, notwithstanding the free use of the nitric vinegar, I have known constipation take place to a considerable degree; in which case I have found intermediate doses of the potassæ supertartras necessary and highly advantageous. This very constipated state generally occurred where the disease was far advanced; but in a few particular cases, in delicate habits, and where the disease was not far advanced, I perceived even small doses of the nitric vinegar ruffle the stomach and intestines; to prevent or remove which, I have found two, three, or four grains of camphor, with each dose of the medicine, very effectual."

The effects of the medicine are as follow : "During a course of the nitric vinegar, the belly in general is kept gently lax; the discharge of urine is increased, and changes from an alkaline to a healthy nature; the skin becomes open and more agreeable to the touch; the chilliness is changed to a pleasing warmth; and the pulse acquires steadiness and healthy strength. Sleep comes to be more and more natural. The sallow and the gloomy is gradually changed into a clear and cheerful countenance. By degrees, the inflammation of the mouth and nose subsides; the gums heal and get firm. The lower extremities lose, faster than could have been supposed, their livid hue; they gradually become softer, less painful, and more flexible, and ulcers put on a healthy appearance and skin over. The great oppression about the breast and stomach gives way, and the cough and the breathing become less laborious. The appetite and the sense of taste are restored; the depression of spirits and the lassitude are not remembered; the strength increases, and, at last, health returns."

Mr. Patterson, in comparing the effect of vegetable acid with that of the nitric vinegar, writes as follows: "In the month of July 1794, at sea, a small quantity of limes were purchased, by order of Admiral Murray, for the use of the scorbutics at that time on board; but instead of depending altogether on their power, I gave them only to a certain number, on purpose to compare their effect with that of the nitric vinegar, which was more generally administered; and from what I have seen of both, and after having weighed all circumstances, I am at present inclined to decide in favour of the latter."

Such is the report made by Mr. Patterson on the effect of these two acids; and as he seems to attribute the good effect of the remedy which he most approves of, to the nitre it contains, and not to the vinegar, I beg leave to propose the following query: Might not a solution of the nitrate of potash in lemon or lime juice (which of themselves are powerful remedies in scurvy) be preferable to a solution of it in vinegar, or even to these acids, given by themselves?

By the means which have been pointed out, together with some other auxiliaries, such as spruce-beer, fresh infusions of malt or wort, sugar, and the succus cochleariæ compositus, we are induced to suppose that we shall in most cases, even in those of a desperate nature, be able to obviate the putrid tendency of the system, and effect a cure. Introducing oxygen into the system, by any kind of means, may likewise prove a good auxiliary.

It appears that the gases were used by the celebrated navigator La Pérouse in his voyage round the world; but he very wisely observes, that bottles-full of them might be swallowed without doing seamen a thousandth part of the good they receive from good slices of roast beef, turtle, fish, fruit, herbs, &c.

CLASS III.

In the course of the disease, particular symptoms may arise which will require a seperate treatment. Pains of the belly are to be allaved by emollients and opiates; oppression at the chest and impeded respiration by blisters, for bleeding is never to be used; contractions of the hams and calves of the legs are to be relieved by fomenting the parts with warm vinegar and water, and by the application of emollient poultices and frictions; sponginess of the gums and looseness of the teeth are to be obviated by washing the mouth frequently with gargles of an astringent and antiseptic nature;* and foul ulcers are to be cleansed and healed by washing them with lemon-juice, or a tincture consisting of equal parts of that of myrrh and cinchona bark, and then dressing them with some kind of digestive ointment, or a poultice of sorrel, (See Ulcers.) Some navy surgeons report that they have known the most obstinate ulcers of a scorbutic nature cured by applying a paste of oatmeal and water to them, the surface being sprinkled with the liquor plumbi acetatis. In very bad cases of ulceration, it is probable that the application either of the cataplasma effervescens, or cataplasma carbonis, as mentioned under the head of Gangrene, might be attended with a very good effect.

Dr. Harness, physician to the British fleet in the Mediterranean some years ago, informs us,[†] that after the failure of other remedies in the cure of scorbutic ulcers, and those where there was a tendency to mortification, he found the application of the gastric fluid of graminivorous animals to have been productive of the happiest consequences.

If, in the course of the disease, the bowels should not be loosened by the use of fresh vegetables, and costiveness prevail, we may then advise the taking a decoction of tamarinds with a little of the potassæ supertartras to obviate it. Where the skin is dry and parched, a gentle diaphoresis may be excited by a decoction of the woods joined with antimony, as advised in lues venerea, or by camphor, combined with the pulvis ipecacuanhæ compositus.

To answer the second indication of restoring the former vigour of the system, the patient should be put under a course of cinchona bark, with the mineral acids, chalybeates, and other tonics, as directed under the head of Dyspepsia. He should at the same time breathe a pure, temperate, and dry air; take such daily exercise as his strength will admit of, use a generous nutritive diet of fresh animal and vegetable food, and lead a life of a great regularity and temperance.

It has been generally supposed, that scorbutic patients require land air, and land recreations, for their more speedy and effectual

+ See Dr. Duncan's Annals of Medicine for 1797.

* R. Infus. Rosæ Zvj. Aluminis Zjss. Mel. Optim. Zj. M. ft. Gargarisma:

R. Decoct. Cinchonæ Zvj. Tinct. Myrrh. Zjss. Acid. Muriatic. M. xv.-xx. M. recovery. Dr. Trotter, in his Medicina Nautica, endeavours to controvert this opinion. His words are, "There is not at present an officer in the fleet, that, in doing justice to either his people or his country, would prefer the cure out of a ship. Nay, there is often the most urgent necessity for keeping them on board, till they acquire a certain degree of strength In the very weak stage, a scorbutic patient cannot bear the external air, which has been long observed, and recently confirmed by five men dying in the boat belonging to the Prince of Wales ship of war, between the Downs and Deal hospital."

An instance is mentioned in Mons. Charpentier Cossigny's Voyage to Canton, of a German soldier of twenty-eight years of age, who expired suddenly when the crew came in sight of the island of Roderigo, and who, although he had some slight symptoms of the scurvy, was not so ill as to be entered on the sick list. M. Cossigny observes, that he has seen other scorbutic patients, on inspiring the land air, lose all their strength, and die while they were carrying to the hospital. He conjectures, that the density of the land air stifled the German soldier, his lungs having lost their elasticity, &c. Dr. Trotter's sentiments are corroborated by this gentleman's remarks.

In those painful affections of the skin, of the kind usually termed scorbutic eruptions, that rise often without any very obvious cause, that chiefly depend on the habit of body, and make their appearance at stated intervals, in painful ulcerations of the skin producing a discharge of lymph, and an abundant desquamation, a long-continued course of Cheltenham water is often attended with a very good effect. Where the disease is inveterate, it may be necessary to have recourse to alterative medicines, such as a combination of mercury with antimony (see Herpes,) together with the decoctum ulmi, nitric acid, spruce-beer, &c., and a diet consisting chiefly of vegetables and milk. Sea-bathing will also be proper.

ICTERUS, OR JAUNDICE.

JAUNDICE is characterized by a yellowness of the skin, more especially observable in the tunica conjunctiva of the eyes, a bitter taste in the mouth, a sense of pain or uneasiness in the right hypochondrium, whitish or clay-coloured faces, and the urine obscurely red, tinging things dipped into it of a yellowish colour.

It takes place most usually in consequence of an interrupted exerction of the bile, from an obstruction in the ductus communis choledochus, which occasions its passing again into the blood-vessels. In some cases it may, however, be owing to a redundant secretion of the bile.

The causes producing the first of these are, the presence of biliary calculi in the gall-bladder, and its ducts; inspissated bile, spasmodic constriction of the ducts themselves; and lastly, the pressure made by tumours situated in adjacent parts: hence jaundice is often an attendant symptom on an inflammation or scirrhosity of the liver, pancreas, &c., and frequently likewise on pregnancy. The proximate cause of icterus is absorption, or regurgitation of the bile into the vascular system.

Chronic bilious affections are frequently brought on by drinking freely, but more particularly of spirituous liquors; hence they are often to be observed in the debauchee and the drinker of drams. They are likewise frequently met with in those who lead a sedentary life, and who indulge much in anxious thoughts.

A slight degree of jaundice often proceeds from a redundant secretion of the bile, and a bilious habit is therefore constitutional to some people, but more particularly to those who reside long in a warm climate.

By attending to the various circumstances and symptoms which present themselves, we shall, in general, be able to ascertain with much certainty the real nature of the cause which has given rise to the disease.

We may be assured by the long continuance of the complaint, and by feeling the liver and other parts externally, whether or not it arises from any enlargement or tumour in this viscus, the pancreas, mesentery, or omentum.

Where passions of the mind induce the disease, without any hardness or enlargement of the liver, or adjacent parts, and without any appearance of calculi in the fæces, or on dissection after death, we are naturally induced to conclude that the disorder was owing to a spasmodic affection of the biliary ducts.

Where gall-stones are lodged in the ducts, acute lancinating pains will be felt in the region of the parts, which will cease for a time, and then return again; great irritation at the stomach and frequent vomiting will attend, and the patient will experience an aggravation of the pain after eating. A pain at the top of the shoulder or right arm, is another diagnostic of concretions in the gallbladder and ducts.

When calculi are passing through the common duct into the duodenum, the symptoms are not so obscure and uncertain as when lodged in the gall-bladder. Sometimes the attack is preceded by, or accompanied with, a sense of coldness in the back and lower extremities. The person is seized with a sudden violent pain, exactly where the common duct enters the intestine. The pain is often so circumscribed, that the patient is apt to say, he can cover the extent of it with a finger, and sometimes it shoots through the back, and extends up between the shoulders. Persons thus seized cannot endure a recumbent posture, but are obliged to sit up with the body bent forward, which seems to afford a slight mitigation of the pain. In most cases, the stomach is so irritable, that every thing is immediately rejected. Sometimes bile is brought up, but not always; neither is vomiting a constant attendant. The intestines are invariably constipated; indeed, the whole canal appears to share in the spasmodic state induced on the duodenum by the irritating cause.

If the bile is completely obstructed in its passage into the intestine, the faces will be of a light clay-colour, and the skin and eyes become yellow, from a regurgitation of the bile into the system, Although the pain is more exquisite than in hepatitis, and is sometimes accompanied with great disturbance in the general system. such as heat of the skin, quickness of the pulse, thirst, white tongue, high-coloured urine with a dark coloured lateritious sediment, still inflammation seldom occurs. Sometimes the disorder continues several hours, and then a remission of pain ensues, either in consequence of the calculus entering the duodenum, or otherwise falling back into either of the ducts, or gall-bladder. After an interval of some days, or perhaps weeks, the paroxysm possibly returns again, indicating that the obstructing cause has not been removed.

Biliary calculi are of various sizes, from a pea to that of a walnut, and in some cases are voided in a considerable number, being, like the gall, of a yellow brownish, or green colour. They vary also with regard to their figure and hardness. Some are very rough and angular; at other times they are oval or round, and their surface smooth. Although these concretions have been generally found in the gall bladder and ducts, yet they are sometimes met with in the pori biliarii and parenchyma or spongy and cellular substance of the liver.

The experiments made by Dr. Saunders on biliary calculi prove them to consist chiefly of a resinous matter with a little earth (apparently calcareous) combined with the mineral and volatile alkali.

The jaundice comes on with languor, inactivity, loathing of food, flatulency, acidities in the stomach and bowels, and costiveness. As it advances in its progress, the skin and tunica conjunctiva of the eyes become tinged of a deep yellow; there is a bitter taste in the mouth, with frequent nausea and vomiting; the urine is very high coloured, and tinges linen yellow; the stools are of a grey or clayey appearance, and a dull obtuse pain is felt in the right hypochondrium, which is much aggravated by pressure with the fingers. Where the pain is very acute, the pulse is apt to become hard and full, and other febrile symptoms to attend.

The disease, when of long continuance, and proceeding from a chronic affection of the liver or other neighbouring viscera, is often attended with anasarcous swellings, and sometimes with ascites. Petechiæ and maculæ sometimes appear in different parts of the body; the skin, before yellow, turns brown, or livid; even passive hemorrhages and ulcerations have broken out, and the disease has in some instances assumed the form of scurvy.

Where jaundice is recent, and occasioned by concretions obstructing the biliary ducts, it is probable that, by using proper means, we may be able to effect a cure; but where it is brought on by tumours of the neighbouring parts, or has arisen in conse-

CACHEXIA, OR CACHECTIC DISEASES. CLASS 14,

quence of other diseases, attended with symptoms of obstructed viscera, our endeavours, most likely, will not be crowned with success. Arising during a state of pregnancy, it is of little consequence, as it will cease on parturition. A gradual diminution of the sense of weight and oppression about the præcordia; a return of appetite and of the digestive powers; the stools becoming copious and easily procured; the urine being secreted in a larger quantity, and ceasing to tinge linen of a yellowish colour, are to be regarded as favourable circumstances. A violent pain in the hypochondrium, or epigastrium, attended with a quick pulse, loss of strength and flesh, with anasarcous swellings of the extremities, chilliness, watchfulness, melancholy, or hiccup, denote great danger.

On opening the bodies of those who die of jaundice, the yellow tinge appears to pervade even the most interior part of the body; it is diffused throughout the whole of the cellular membrane, in the cartilages and bones; and even the substance of the brain is occasionally coloured by it. A diseased state of the liver, gali-bladder, or adjacent viscera is usually to be met with. Calculi are sometimes found in the biliary ducts.

As jaundice occurs in almost every morbid condition of the liver, and as its occurrence evidently does not depend upon a specific morbid action of that organ, some physicians have been induced to consider it only as a symptomatic affection. Under the general appearance of jaundice, we ought therefore, by a careful investigation, to ascertain, as far as we are able, the real condition of the liver; for certainly such a discrimination must appear indispensably necessary, when it is considered, that the mode of treatment must be varied, according to the cause by which such an appearance is induced.

The cure of the disease, unpromising as it may at times appear, is nevertheless to be attempted, first by restoring the interrupted passage of the bile through the duct; secondly, by carrying it off by the intestines; and thirdly, by relieving the particular symptoms. Whether the passage of the bile is obstructed by biliary concretions, or by spasmodic constriction of the ductus communis choledochus, the same plan nearly must be adopted.

Concretions, when of a large size, frequently excite, by their great distention of the biliary duct in their passage through it, not only acute pain, but very often a considerable degree of inflammation likewise. When this is the case, much fever is apt to attend. To guard against such consequences, it will therefore be advisable in full plethoric habits, where the symptoms run high, to take away a quantity of blood proportionable to the state of the pulse, the severity of the pain, and the age of the patient.

Having adopted this step, we should next direct him to be put into a warm bath, in which he may be allowed to continue until some degree of fainting is excited; he is then to be removed to bed,

602

and to take an opiate, which may be repeated every four or six hours until ease is procured; and as the stomach is generally so irritable during the attack, that every thing taken into it is immediately rejected, especially fluids, it will perhaps be the best way to administer it in a solid form, as that of a pill. Besides these means, we may advise the constant application of a bladder filled with warm water, immediately over the region of the part which is most painful. Throwing up emollient clysters may serve as internal fomentations. Small nauseating doses of antimonials, or of the pulvis ipecacuanhæ compositus, together with a free use of diluting liquors, might probaly afford some relief.

With the intention of pushing forward biliary concretions, vomiting has been much employed in jaundice. In recent cases, where we have no reason to suspect the concretion to be of any great magnitude, and where the pain is not acute, this remedy may be attended with a good effect, by compressing, during its operation, the distended gall-bladder and biliary vessels; but in cases attended with acute pain, and a considerable degree of fever, by which we are made acquainted with the presence of inflammation, vomiting would certainly be very likely to prove injurious.

An interesting case of inflammation of the gall-bladder, proceeding from biliary calculi, and terminating in suppuration, which at length pointed externally, came under my observation some years back. The patient was a woman of about forty years of age, who for a considerable time had been severely afflicted with pain in the stomach, febrile heat, faintings, and a purging. After a month or so, there arose a swelling near the navel, which, upon being opened, discharged a quantity of yellow matter for many days. The pain becoming very acute in the tumour, the surgeon was induced to introduce his probe into the orifice of the wound, when to his astonishment he found a hard gritty substance at the bottom of it, which upon being discharged a few days afterwards proved to be a gall-stone of the size of a common nut. This was shortly succeeded by another, and in due time the woman's health was perfectly restored.

In many instances, it seems probable, that there is not much pain produced whilst a calculus of a moderate size is lodged in the gallbladder, or even in the biliary ducts, until it arrives at that part where the common duct perforates the intestine; which opinion seems confirmed from cases reported by writers of the first respectability, where biliary calculi have been met with on dissection in the gall-bladder of persons who never were incommoded during their life-time with any symptoms that indicated the presence of such a complaint.

Purgatives have been much used in the jaundice, not only with the view of obviating costiveness, but also with that of exciting the action of the biliary ducts, by increasing that of the intestines. Some physicians have, however, judged them useful only where there is a slow and bound belly; while others again assure us, that

CLASS III.

drastic purges, whose action is both brisk and of long continuance, have proved highly serviceable.

Regular stools, with a soluble state of the bowels, are certainly necessary to a person afflicted with the jaundice; and in more than one or two instances I have known it to be completely removed by a diarrhœa supervening of its own accord.

Where the disease proceeds either from calculi, or from sparmodic stricture, it seems rational therefore to presume, that, after having pursued the steps before recommended, we may make use of purgatives,* with much advantage; and in these cases I have certainly experienced their beneficial effects very frequently; but where jaundice arises in consequence of some chronic affection of the liver, or other adjacent viscera, active purgatives would be likely to do harm by inducing much debility. In instances of this nature we may substitute aperients, such as any of the neutral salts

With the intention of dislodging biliary concretions, gentle exercise, but more particularly that of riding on horseback, together with frictions, have been much advised, and certainly will be very proper, except during the paroxysms. Electrical shocks passed through the liver in the course of the common duct, may likewise prove a good auxiliary in promoting the passage of the calculus.

The warm bath and anodynes, by their relaxing and antispasmodic powers, have proved highly useful in the jaundice, when proceeding either from calculi or spasmodic strictures; and therefore when either of these causes is suspected to have given rise to it, they should by no means be neglected.

When a biliary concretion remains stationary, in spite of all our

Contraction of the second	A CONTRACTOR OF
* D	Pulv. Rhei gr. xx.
Ŋo.	
	Sapon. Alb. 385.
	Hydrargyr. Submur. gr. xij.
	Syrup. Simpl. q. s. M.
Fiant	Pilul. xxiv. Capiat. ij. vel iij. hora decubitus.
	Vel very many Vel
R.	Hydrargyr. Submur. gr. v.
alth mitch here	Pulv. Jalapæ 389.
	Mel. Optim. q. s. M.
ft.	Bolus.
Car and the second	Vel
D	
TX-	Pilul. ex. Aloe cum Myrrh. 3ss.
	Hydrargyr. Submuriat. gr. iv. and the second biotection of
Submission in an	Syrup. Zingib. q. s. M.
Fiz	ant. Pil. vj. pro dos.
	Vel
B.	, Gum. Scammon. Pulv. gr. vx.
and markage	Posassæ Supertartrat.
	Pulv. Zingib. āā gr. xij.
ft	Pulvis.
	Vd
, D	. Ol. Ricini Zi.
Pr.	. On Michail 31.

604

endeavours to dislodge it, and promote its being voided by stool, we may attempt its solution, however unsuccessful or inadequate the means may prove.

Dr. Darwin* made experiments on some fragments of a bilestone with weak spirit of marine salt, a solution of mild alkali, a solution of caustic alkali and oil of turpentine, without being able to dissolve them. After some time these were all put in boiling water, and then the oil of turpentine dissolved the fragments, but no alteration was produced upon those in the other fluids, except some little change of their colour. Upon putting some other fragments of the same bile-stone into sulphuric æther, they were quickly dissolved without additional heat. Dr. Darwin therefore asks whether æther mixed with yolk of egg or honey, might not be given with advantage in bilious concretions?

We are informed⁺ that a mixture of æther and spirit of turpentine is a remedy which has been employed by many practitioners on the continent as a solvent of biliary concretions with the most decided success; but more particularly by Monsieur Durande, who affirms that of late he has cured all whom he met with suffering from gall-stones. The plan adopted by him is, after having continued the use of emollient and aperient remedies, to give his patients a mixture of three parts of sulphuric æther and two of spirit of turpentine, in the dose of two scruples or a drachm every morning; and upon this he directs them to take some emollient drink, such as milk whey, yeal broth, &c. &c. We are told in the publication alluded to, that M. Durande has seen biliary concretions perfectly dissolved, and discharged by stool in the form of a yellow matter resembling peas, by this method. As the remedy, however, is apt sometimes to occasion nausea and other distressing symptoms, it should be administered with due caution, lest the pain should be increased by it; and before having recourse to its aid, the proper steps for obviating inflammation ought assiduously to be adopted.

Should we discover that jaundice has arisen in consequence of an inflammatory affection of the liver, we must, at an early period, have recourse to the usual means for carrying it off by resolution; viz. by venesection, topical bleedings, the exhibition of cooling saline purgatives from time to time, and the application of a blister over the part, which ought to be renewed in a quick succession, if the disease does not soon abate, (See Acute Hepatitis;) but where these have either failed or been neglected, and it has proceeded on to a chronic state of enlargement and scirrhosity, pressing thereby on the biliary ducts, we must then resort to an use of mercury both externally and internally, as advised under the head of chronic inflammation of that viscus.

In cases of this nature, as well as in those of jaundice, arising

* See Zoonomia, vol. ii. p. 4. † See Soemmering de Concretione Bilis.

CACHEXIE, OR CACHECTIC DISEASES.

from biliary concretions, it has been much the practice to employ neutral salts,* together with alkalies,† soap, and other deobstruents.‡ Soap has, indeed, been looked upon as a kind of specific in jaundice, and has therefore been employed in considerable quantities. Hemlock has also been used, but most probably without any good effect. Combining it either with cinchona bark or mercury might possibly make it more efficacious.

The symptoms which usually prove most distressing in this disease, are the pain in the epigastrium, sickness at the stomach, and costiveness.

The two former of these will generally be removed by bleeding, the warm bath, fomentations applied to the part, the exhibition of

 * R. Infus. Gentian. C. 3jss. Tinct. Cinchon. 3j. Potassæ Tartrat. gr. xv. Pulv. Rhei gr. v. M. ft. Haustus mane, hora meridian a et ves pere sumendus.

† R. Sodæ Subcarbonat. 3ij. Pulv. Cinchonæ Zj. — Rhei Zss.

Mucilag. Gum. Acaciæ q. s. M. ft. Electuarium cujus sumat nucis moschatæ quantitatem ter in die.

Vel

R. Sodæ Subcarbonat. Sapon. Venet. ää Zij. Contunde simul et fiant pilulæ xx. Capiat ij. vel iij. bis in die.

Vel

 Decoct. Cinchon. 3x. Tinet. Columb. 3ij. Potassæ Subcarbonat. gr. xij. M.
 ft. Haustus mane iterumque hora ante prandium stomacho vacuo sumendus.

Vel

- B. Potassæ Subcarbonat.
 Sacchar. Alb. ää Ziij.
 Aq. Fontan. Zvj.
 Tinct. Lav. C. 3ss. M.
 ft. Mistura. Capiat. Cochl. j. tertia vel
- quarta hora.

 \$ B. Sapon. Alb. 3ss. Pulv. Rhei gr. iv. Ol. Junip. M. iij. Confect. Aurant. q. 6. M.
 ft. Bol. ter die sumendus cum Cochl. iv. Infus. Gentian. C. B. Gum. Ammoniac.
Sapon. Venet. ää 3j.
Ol. Junip. M. v.
Syrup. Zingib. q. s. M.
Fiant Pilulæ xxiv. quarum sumat iv. ve v. bis die.

Vel

R. Pulv. Rhei. — Cinnam. C. ää 3j. Saponis Optim. 3ij. Ol. Junip. M. v. Syrup. Zingib. q. s. M.

ft. Massa in Pilulas lxx. dividenda, quarum sumat iij. vel iv. mane et nocte.

Vel

B. Sapon. Venet. 358. Aq. Cinnam. 3jss. Syrup. Althææ 3ij. Tinct. Lav. C. 3j. M.

ft. Haustus mane et vespere sumendus.

§ R. Pulv. Cinchon. Extract. Conii āā Zij. Syrup. Zingib. q. s. M. Fiant Pilul. lx. Sumat. iij.—xij. in die.

Vel

 R. Pilul. Hydrargyri 3ss.
 Extract. Conii 3ij. M.
 Fiant Pilul. lx. quarum sumat iij. mane et nocte.

Vel

R. Extract. Conii 3ij.
Sapon. Venet. 3j. M.
Fiant Pilul. l. Capiat ij.—v. bis terve in die.

Vel

606

ORDER III.

JAUNDICE.

emollient clysters, and opiates, as before advised. Where they fail, the application of a large blister may possibly be attended with a better effect. Should the nausea and vomiting continue in spite of these means, we may then give the saline medicine in the act of effervescence, or something of a cordial antispasmodic* nature, that may be likely to abate the irritation in the stomach.

Costiveness is to be removed by gentle laxatives, such as are here advised.[†]

When the disease is of a chronic nature, and attended with anasarcous swelling, it will be proper to employ diuretics, as recommended under the head of Dropsy, strengthening the general system at the same time with astringent bitters, chalybeates, mineral waters, a nutritive generous diet, and gentle daily exercise, but more particularly on horeback. Moderate quantities of both soda and Seltzer waters will be proper.

In the progress of the disorder, it sometimes happens that a spontaneous diarrhœa arises, and prevents the future absorption of the bile into the mass of fluids. As long as it continues moderate, and induces no debility, it may be allowed to go on; but where it attacks with violence, or takes place in a constitution much injured and enfeebled, it should be checked by having recourse to the means advised under that particular head.

When a putrid disposition shows itself, this must be counteracted by proper antiseptics. (See Scurvy.) In jaundice arising from a scirrhosity of the liver, we must adopt the steps recommended in chronic hepatitis.

A variety of other different remedies have been mentioned as possessing a good effect in jaundice, but many of them have been found on trial to be perfectly inert. Among the rest, raw eggs have been proposed as a solvent.

Dr. Darwin mentions the case of a gentleman between forty and fifty years of age, who had laboured under the jaundice about six-

 R. Confect. Aromat. Zj. Aq. *ontan. Zvss. Spirit. Pimentæ Zss. — Ammon. Aromatic. Zss. Tinct. Opii M. xl. M.
 ft. Mistura cujus capiat Cochl. ij. vel iij. urgenti nausea.

 R. Ol. Ricini Zij. Mucil. Gum. Acaciz Zj.
 Tere simul et adde Aq. Anethi Zj. Tinct. Jalapz Zij. M.
 Capiat dimidium pro re nata. Vel

R. Pulv. Jalapæ Ji. Potassæ Supertart. Jij. ft. Pulvis pro dos.

Vel

R. Fruct. Tam. Zvj. Decoque ex Aq. Fontan. Zv. ad Žijss.
Colat. adde Mann. Optim. Zss. Potassæ Tartratis Zij. M. ft. Haustus.

Vel

 R. Aloes Spicat. Zjss. Sapon. Venet. Zj. Potassæ Subcarbonat Zss. Syrup. Rhamni q. s. M.
 Fiant pilul. xxxvj. Capiat iij. vel iv. hora decubitus. weeks without pain, sickness, or fever, and had taken emitics, cathartics, mercurials, bitters, chalybeates, æther, &c., without any apparent advantage. On a supposition that the obstruction of the bile might be owing to a paralysis or torpid action of the common bile-duct, and the stimulants taken into the stomach seeming to have no effect, he directed half a score of smart electric shocks from a coated bottle, which held about a quart to be passed through the liver and along the course of the common gall-duct, as near as could be guessed, and on that very day the stools became yellow; the electric shocks being continued a few days more, the patient's skin became gradually clear. In cases where we have reason to suspect the obstruction on the bile to be owing to a torpid action of the bile-duct, and where other means have failed in promoting the desired intention, we should therefore make trial of electricity

Jaundice which arises from simple obstruction of the gall-ducts, is often removed by the internal as well as external use of Bath waters.

The complicated diseases which are brought on by a long residence in hot climates, affecting the secretion of bile, the functions of the stomach and alimentary canal, and which generally produce organic derangement in some part of the hepatic system, likewise receive much benefit from the Bath water, if used at a time when suppurative inflammation is not actually present. Whenever there is an increased heat of the skin and quickness of the pulse, during the paroxysms excited by biliary concretions, these waters should not to be taken until the acute symptoms subside.

Cheltenham water is another remedy which has been found of essential service in obstructions of the liver, and the other organs connected with the functions of the alimentary canal. Persons who have had their biliary organs injured by a long residence in warm climates, and who are suffering under the symptoms either of excess or deficiency of bile, and an irregularity in its secretion, receive remarkable benefit from a course of this water judiciously exhibited. Its use may be here continued even during a considerable degree of debility; and from the great determination to the bowels, it may be employed with advantage to check the incipient symptoms of dropsy and general anasarca, which so often proceed from an obstruction in the liver. In full sanguine habits, the water of the saline spring only should be drank. Dr. Saunders recommends drinking it warm.* Cheltenham water, besides, containing salts of a purgative nature, is likewise a chalybeate. The iron is suspended entirely by carbonic acid, of which gas, the water contains about an eighth of its bulk.

A diet consisting chiefly of vegetables appear to be best calculated for persons labouring under jaundice, or in whom bilious concretions are apt to form.

Together with an use either of the Bath or Cheltenham waters,

* See his Treatise on Mineral Waters.

great advantage may be derived from regular and sufficient exercise daily, particularly on horseback, as nothing will tend more to prevent the bile from stagnating and becoming inspissated, which it is apt to do in those persons who lead a studious or sedentary life.

CLASS IV.

LOCALES OR LOCAL DISEASES.

AFFECTION of a part, not of the whole body, characterizes this Class.

ORDER I.

THE DYSÆSTHESIÆ.

DEPRIVATION or loss of some sense, from the fault of the external organ.

NYCTALOPIA, OR NIGHT BLINDNESS.

In this disease the sight is perfectly clear and distinct in the daytime, but a total blindness takes place by night, from which occurrence it derives its name.

The disorder is peculiar to the inhabitants of tropical climates, and the southern parts of Europe, being rarely, if ever, met with in cold ones; and has been supposed to proceed from torpor of the retina and optic nerves, which suffer so much from the strong reflected rays of the sun by day, as not to be susceptible of the faint or weak light which the night furnishes. It is a frequent concomitant to scurvy between the tropics. In some cases, it is symptomatic of derangement in the chylopoietic organs, but more particularly in the hepatic system.

It becomes apparent towards evening with a dimness of sight, which gradually increases as the night approaches; and the darker it gets, so much the more indistinct does vision become. It is, in general, unattended by any other symptom, except that perhaps a more than ordinary sense of fulness is now and then perceived in the forepart of the head and over the eyes.

Nyctalopia seldom proves a disease of much importance, or of long duration; but, on the contrary, generally admits of an easy cure.

Evacuation, both by bleeding and purging, has been recommend-

ed by such writers as have taken notice of this disorder; but as it is supposed to depend upon a relaxed state of the optic nerves or paralysed condition of the retina, these remedies appear to be improper, and those we employ ought to be such as will strengthen the tone of the parts. With this view, the eyes should be washed several times a day, by means of an eye-cup, with cold water, or some gentle astringent collyrium;* the patient at the same time wearing a green silk blind over his eyes, and avoiding all exposures to the sun, or any great glare of light

Blisters applied to the temples, tolerably close to the external canthus of the eye, and repeated several times, will expedite the cure, unless depending on scurvy, in which case they will have little effect until that complaint be removed.

If the internal use of any medicine is necessary in Nyctalopia not dependent on scurvy, or on any derangement of the chylopoietic organs, but merely on a peculiar state of the optic nerves or retina, it is probable that the cinchona bark, joined with valerian and chalybeates, might be the most proper.

GUTTA SERENA, AMAUROSIS OR DIMNESS OF SIGHT.

GUTTA Serena (a species of blindness, wherein the eyes remain fair and seemingly unaffected) consists in a dimness of sight, whether the object be near or at a distance, together with the representation of flies, dust, &c. floating before the eyes; and the pupil is generally deprived of its power of contraction.

It is supposed to depend on some affection of the optic nerves; but its causes are nevertheless said to be various: some of which are, from their nature, incapable of being removed. Thus, in one case, the blindness has been found to be occasioned by an encysted tumour, which was situated in the substance of the cerebrum, and pressed on the optic nerves near their origin: in a second, by a cyst, containing a considerable quantity of water, and lodging itself on the optic nerves, at the part where they unite: in a third, by a caries of the os frontis, occasioning an alteration in the optic foramina; and in a fourth, by malformation of the optic nerves themselves.

In some cases, the defect of vision has been attempted to be accounted for by supposing a defect in the optic nerves, disqualifying them for conveying the impression of objects through the eyes to the brain, as, upon the minutest inspection by dissection, nothing has been discovered either in the structure of the eyes, or in the state of any of the component parts contributing to the faculty of

> * R. Zinc. Sulphat. gr. vij.--xv. Aq. Rosæ Ziv. M.

vision, which could at all obstruct the performance of their proper office.

Mr. Ware, in his treatise on this disease, mentions that a dilatation of the arterial circle, surrounding the cella turcica (which is formed by the carotid arteries on each side, by branches passing from them to meet each other before, and by other branches passing backward to meet branches from the basilary artery behind,) may likewise be a cause of gutta serena. The anterior portion of this circle passes over the optic nerves, which undoubtedly may therefore become compressed, when any enlargement of these vessels takes place.

A dilatation of the artery which passes directly through the centre of the optic nerve to the retina, may, it is presumed, likewise become a cause of defective vision.

The proximate cause of amaurosis is generally allowed to be the insensibility of the retina.

Violent contusions of the head; apoplectic fits; sudden flashes of lightening; frequent exposure to the rays of the sun; severe exercise and strong passions, especially terror and anger; drunkenness; immoderate venery; and all those causes which predispose to nervous and paralytic affections, may give rise to amaurosis.

Gutta serena, although considerably relieved in some instances, proves generally an incurable disease.

Its treatment is usually regulated on the plan of stimulating either the parts themselves, or the system in general. The first is to be done by applying blisters and issues behind the ears or at the back of the neck, and continuing them for a considerable length of time; by promoting a discharge from the nose by means of errhines,* and by stimulant collyriums.

Electricity has been employed in some cases with the happiest effect, when other remedies have failed, by passing very slight shocks through the forehead twice a day, and afterwards drawing sparks from the parts surrounding the eye or eyes; which plan ought to be persevered in for a proper length of time. Galvanism has likewise been resorted to with advantage. Dr. Darwin records† the case of a lady who laboured under gutta serena, and whose sight was restored by these means. He adopted the experiment of Volta, by employing two rods, one of them of zinc, about the size of a writing pencil, and the other a silver pencil-case, about the same size; and by putting the end of the zinc rod in contact with the external corner of one eye, and the end of the silver pencil-

† See Zoonomia. Vol. iii. Class I, 2, 3, 5.

* B. Pulv. Asari Composit. Pharmacop. Londinensis.

R. Hydrargyr. Vitriolat. gr. j. Pulv. Glycirrhiz. gr. vj. Rad. Veratri gr. ij. M. case in contact with the external corner of the other eye, and the repeatedly making the other ends touch each other; sparks were visible in the eyes both at the time of contact and at the time of separating the two rods. He mentions that she took valerian and columbo at the same time, and perfectly regained her sight in about three weeks.

Mr. Ware informs us, that in several instances of common gutta serena, he observed considerable relief to be obtained by the use of a snuff composed of ten grains of turbith mineral, with about a drachm of the pulvis sternutatorious; or in the place of that, the glycirrhiza, or saccharum commune.

Stimulants have been applied immediately to the eyes, in some cases of gutta serena, with a good effect, but more particularly in those which seem to depend upon an inirritability of the optic nerve. In such cases, an infusion of dried capsicums in water, in the proportion of one grain to the ounce, may be made use of, dropping a few drops into the eyes morning and evening. The severity of the pain may be great at first from this application, but, by perseverance, it will be found to abate. The vapour arising from warm rectified spirit passed through a tube and received into the eyes, has sometimes produced a good effect.

To stimulate the system, it is customary to have recourse to mercury, which is to be used and to be continued until it produces some sensible effect. In that form of the disease which is accompanied with a contracted state of the pupil, and which has been produced, probably, by an internal ophthalmy, Mr. Ware is of opinion, that it may best be relieved by the internal use of the hydrargyrus oxymuriatus, a quarter of a grain for a dose.

Where the disease seems to arise from a dilatation of the anterior portion of the circulus arteriosus, as before mentioned, he thinks the cause may often be removed by topical bleeding, purging, blistering, &c. but unfortunately we have no criterion to distinguish this from other causes; and this state of the parts can only be inferred from a plethoric habit of body in the patient.

In those cases which seem to depend upon a relaxation of the optic nerve, the means advised under the head of Nyctalopia may be proper.

We are informed by Dr. Richter, professor of medicine in the university of Gottingen, in a publication which bears the title of Medical and Surgical Observations, that he has lately restored to sight several patients who laboured under gutta serena. In all those cases, he thinks the cause of the disease seemed to be seated in the abdominal viscera; for he cured them all, he says, by means of medicines which remove obstructions in the viscera and evacuate. He affirms, that in this way he has not unfrequently performed a complete cure, in cases where he hardly expected it, and in some where the disease had actually continued for several years.

DEAFNESS.

After vomiting, he recommends the pills mentioned below;* and he says, it is often necessary to persevere in the use of these remedies six or eight weeks before any amendment is perceived. A gradual increase of the dose is also requisite. A disappearance of the fiery sparks from before the eyes, and of the sensation of tension in their balls, are the first symptoms he observes of amendment, which give reason to hope for success in the cure of gutta serena.

Costiveness should carefully be obviated in all cases of amaurosis.

PARACUSIS, OR DEAFNESS.

DEAFNESS is occasioned by any thing that proves injurious to the ear, as loud noises from the firing of cannon, violent coids particularly affecting the head, inflammation or ulceration of the membrane, hard wax, or other substances interrupting sounds; too great a dryness or too much moisture in the parts; or by atony, debility, or paralysis of the auditory nerves. In some instances, it ensues in consequence of preceding diseases, such as fever, syphilis, &c.; and in others, it depends upon an original defect in the structure or formation of the ear. In the last instances, the person is usually not only deaf, but likewise dumb.

It is often difficult to remove deafness, but more especially where it prevails as a consequence of a wound, ulcer, or inflammation of the tympanum. Where it proceeds from malconformation, it admits of no cure.

When deafness is occasioned by wax sticking in the ear, or by any defective or diseased actions of the glandulæ cerumineæ, a little of either of the remedies here† advised may be dropped into it; or be applied at the end of a small dossil of cotton every morning and night, previously syringing it with a little warm milk and water, or soap and water. If a thin acrid or fetid discharge accompanies the difficulty of hearing, it will be advisable to apply a small blister behind the ear, and to render it perpetual by dressing it with the unguentum lyttæ.

When the disease proceeds from cold particularly affecting the head, the patient should be careful to keep this warm by night ;

R. Gum. Ammon.
Asafætid.
Pulv. Rad. Valerian.
Summitat. Arnic.
Sapon. Venet. ää Zij.
Antimon. Tartarizat. gr. xvilj.
Syrup. q. s. M.
ft. Pilul. pond. gran. v. quarum sumat

ij, ter in die.

† R. Fellis Bovis 3iij. Balsam. Peruv. 3j. M.

R. Sodæ Muriati 3j. Aquæ Distillat. q. s. ad solutionem.

Vel

+ Warm Loah & touter

the effects of which may be increased by putting the feet into warm water previous to his getting into bed, and taking some proper diaphoretic. Indeed, from whatever cause the disorder may originate, it will always be proper to keep the head warm.

If deafness seems to be owing to a debility of some part of the organ, or arises in consequence of a nervous affection, it is then to be removed by stimulants* dropped into the ear; by drawing sparks with an electrical machine; by galvanism, and by cold bathing. Ether dropped into the ears of some people who are deaf, seems to possess a twofold effect; one, of dissolving the indurated wax; and the other, of stimulating the torpid organ: but it is liable to excite some degree of pain unless it be freed from the sulphuric acid, some of which arises along with it in distillation. To purify it from this, it should be rectified from manganese.

In that particular species of deafness which depends on a defective energy of the auditory nerve, we are told by Mr. Wilkinson that galvanism is capable of effecting a cure. He observes that this species of deafness is ascertainable by the common practice of placing a sonorous body in contact with the teeth. If the communication of sound should not be thus rendered more distinct, we may conclude that the defect originates in the nerve; seeing that, provided the deafness has been owing to any derangement of the other parts of the ear, the sound, transmitted by the medium of the teeth through the connecting bony substance to the seat of hearing, would have been distinctly perceived.

In several cases, where the deafness seemed to have arisen from a relaxation of the membrana tympani, attended by a diminished secretion of cerumen, Mr. Wilkinson experienced good effects from the employment of galvanism, which not only induced a grateful warmth in the meatus, but also considerably augmented the secretion of wax.

Where the disease is the effect of fever, it usually goes off as the patient regains his strength.

To assist the hearing of persons who are deaf in a high degree, we may recommend the use of an ear-trumpet, vulgarly so called.

Tobacco smoke is a remedy which has been employed in some cases of severe and long continued deafness, but more particularly

+ See his Elements of Galvanism.

R. Ol. Amygdal. Dulc. 385. Terebinth. M. xl. M. Vel
R. Ol. Olivæ 355. Liquor. Ammon. M. xxx. M. Vel
B. Ol. Amygdal. 3i. Camphoræ 3i. Solve. Vel

1997 4 189 181

R. Æther. Rectificat.

DEAENESS.

OBDER I.

by Mr. Grosvenor, of Oxford, Surgeon, with great success and efficacy. The mode of using it is, to fill the mouth with the smoke of the strongest tobacco, instantly to close the mouth, and nose, and then for the person to make all possible effort as if he meant to force the smoke through the nose, which must be prevented by holding the nostrils very tight : this forces the smoke through the Eustachian tube into the ear. The efforts are to be repeated till one or both ears give a seeming crack, immediately on which the hearing returns. We are informed by Mr. Grosvenor,* who had been exceeding deaf for a long time, that the first night he made trial of tobacco smoke, after the third effort, the right (which was his best) ear, gave a violent crack or pop, and to his great astonishment, he immediately heard. He repeated the process every evening, till the right ear regularly cracked, when the hearing always improved. After some evenings, the left ear cracked also, and he now hears tolerably well with it : whereas before it was scarcely possible to make him hear, even with the assistance of a trumpet. He has found that as he continues the practice each evening, it is longer before the effect takes place. In addition to deafness, Mr. Grosvenor, it appears, was troubled with an incesnoise in the head and ears, which he found to decrease as his hearing improved. Before using the tobacco smoke he could not hear his clock strike the hours, whereas he now hears every tick it makes

Mons. de Saissy, surgeon at Lyons, has been successful in some cases of deafness by making injections into the hollow of the tympanum, through the Eustachian tube.

In that species of deafness which arises from an obstruction of the Eustachian tube, Mr. Astley Cooper recommends the puncturing of the membrana tympanum.⁺ He was led to this operation by reflecting that, as an aperture in this membrane did not appear to injure the power of the ear, and a small opening would be sufficient to admit a free passage of air to and from the tympanum, perhaps a substitute might be thus easily found for the Eustachian tube, and the membrane by such an aperture be restored to its natural functions. He observes that there are several causes by which a closure of the Eustachian tube may be produced.

It may arise, first, from a common cold affecting the parts contiguous to the orifices of the tube, and thereby preventing the free passage of air into the tympanum. The deafness thus produced, however, is often only temporary; but the frequent recurrence of such attacks may produce a permanent enlargement of the tonsils, which by their pressure on the Eustachian tubes, will occasion a constant deafness.

Secondly, the scarlet fever causes ulcers in the throat, which,

^{*} See Supplement to Vol. lxxxiv. Part I. of the Gentleman's Magazine.

⁺ See Philosophical Transactions of the London Royal Society for 1801.

in healing, frequently close the Eustachian tube, thereby producing lasting deafness.

Thirdly, A venereal ulcer in the fauces, by the cicatrix it produces, often occasions a closure of the Eustachian tube, causing a deafness, which nothing but the operation here spoken of can relieve.

Fourthly, he has known the closure of the tube produced by an extravasation of the blood in the cavity of the tympanum.

Lastly, He met with one instance of a stricture in the tube, which although it did not entirely obstruct the passage of the air, yet rendered it extremely difficult. In this the gentleman who was the subject of the disease, in order to enable himself to hear, was under the necessity of forcing air from the mouth into the cavity of the tympanum, which pressed the membrana tympani towards the meatus; then by pressing gently on the ear, he forced out a part of the air which the tympanum contained; thus giving the membrane liberty to vibrate, and producing an immediate increase in the power of hearing.

As the operation will not afford relief in any cases of deafness, except such as arise from a closed Eustachian tube, Mr. Astley Cooper is anxious that it should be performed in those only which are clearly of that description. The criteria by which he judges whether the tube is closed or open, are the following :

"First, If the person in whom it is suspected to be closed should feel, in blowing the nose violently, a swelling in the ear, from the membrane being at that time forced outward, the tube is open; for, when closed, no such sensation is produced.

"Secondly, The Eustachian tube may be closed, yet the beating of a watch may be heard, if it be placed between the teeth, or pressed against the side of the head : and if it cannot be heard when it rests upon the teeth, this operation cannot relieve, as the power of the auditory nerves must have been destroyed.

"Thirdly, It is right to enquire if the deafness was immediately preceded by any complaint in the throat.

"Lastly, In a closed Eustachian tube there is no noise in the head like that which is known to accompany nervous deafness. This species of deafness generally approaches in a gradual manner; the person hears better at one time than at another; a cloudy day, a warm room, agitated spirits, or the operation of fear, produce a considerable diminution in the powers of the organ. In the open air, the hearing is better than in a confined situation; in a noisy than in a quiet society; in a coach when it is in motion, that when it is still. A pulsation is often felt in the ear: a noise resembling sometimes the roaring of the sea, and at others the ringing of distant bells, is heard. This deafness begins generally in a diminished secretion of the wax of the ear, which the patient attributes to some unusual exposure of the head to cold; and this continues as long as the disorder remains."

ORDER II.

DYSOREXIÆ.

FALSE or defective appetite.

BULIMIA, OR CANINE APPETITE.

This disease is the direct opposite of anorexia, as the patient is affected with an insatiable and almost perpetual desire of eating, in which if he is not indulged, he is apt to fall into fainting fits.

With its real causes we seem not to be very well acquainted. In some cases it has been supposed to proceed from an acid in the stomach; and in others from too great a sensibility or peculiar affection of its nervous coat. In most instances it ought, in my opinion, to be considered as depending more frequently on monstrosity than disease.

In the third volume of the Medical and Physical Journal^{*} is reported an extraordinary and well-attested case of this nature in a French prisoner, who in one day consumed of

Raw cow's udder 4lbs. Raw beef . . 10 Candles . . . 2

Total . . . 16 lbs. Besides five bottles of porter.

It appears from Dr. Cochrane's report of this case, as inspector and surgeon of the prison in Liverpool, where this cannibal was confined, that the fæces were by no means in proportion to the ingesta, and indeed seldom exceeded those of other men, and that with the ordinary allowance of drink, the quantity of urine was not more than a quart a day: neither was it more offensive than that of other men, but there was a constant propensity to exhalation from the surface of his body, and soon after his getting into bed he was usually attacked with such a profuse sweating, as to oblige him to throw off his shirt. In this case it is therefore evident that the recrementitious parts of the aliment were evacuated principally by the skin, and the same may probably happen in most cases of bulimia.

Another singular case of voracious appetite has been reported to the National Institute by M. Percy, a surgeon in chief to the French army. A young man from the neighbourhood of Lyons.

> * See page 209. 78

named Tarare, and who early in life belonged to a troop of strolling jugglers, accustomed himself to swallow flints, enormous quantities of broken victuals, baskets-full of fruits, and even living animals. The most alarming symptoms endured in consequence were not sufficient to overcome this dangerous habit, which became at last an imperious necessity.

Enrolled at the commencement of the late war in one of the battalions of the army of the Rhine, he sought for the necessary supply of food around the moveable hospital. The refuse of the kitchen, the remains of the messes, the rejected matters, or corrupted meats, did not suffice him. He often disputed with the vilest animals their filthy and disgusting meal: he was perpetually in search of cats, dogs and even serpents, which he devoured alive. He was obliged to be driven by force or threats of punishment from the dead room and the places where the blood drawn from the sick was deposited. It was in vain attempted to cure his ravenous appetite by giving him fat, acids, opium, and even pounded shells. The disappearance of a child of sixteen months' old, gave birth to horrible suspicions of him, and he fled. Five or six years afterwards he was admitted into the Infirmary of Versailles in a consumptive state, which succeeded his enormous appetite. He soon after died.

Mons. Tessier, chief surgeon of the Infirmary examined the body, notwithstanding an abominable odour exhaled from it. The stomach was of an extraordinary capacity; the intestines were ulcerated and remarkably distended, and the gall-bladder was of a very large size.

Tarare was small in stature, flabby, and weak; his countenance had nothing ferocious in it. When he had fasted for a time, the skin of his belly could be almost wrapped round him; and when full he appeared as if dropsical. A thick vapour issued in torrents from his mouth; all his body smoaked; the sweat flowed abundantly from his head; and, like other voracious animals, he slept during the time of digestion.

When a ravenous appetite is occasioned by an acidity in the stomach, this ought to be corrected by an emetic, with the after-use of alkalies.

Where the power of the stomach in quickly dissolving, assimilating, and disposing of the aliment, is so great as in the cases just mentioned, we may probably be able to allay its contractile force by oil, fat meats, opiates, and a free use of tobacco, which may both be chewed and smoked. The liquor potassæ administered in doses of about five-and-twenty or thirty drops in a little veal broth, and repeated twice or thrice a day, might probably have a good effect.

A medical friend has communicated a case of bulimia to me, which was cured by confining the patient to a diet consisting wholly of eggs boiled to a very hard consistence; and these he carried constantly about with him, in order to satiate his appetite whenever it became craving.

FUROR UTERINUS, OR NYMPHOMANIA.

THIS disease comes on with melancholy, lascivious casting about of the eyes, and frequent sighing; and as it increases the face becomes red and flushed, and the woman makes use of libidinous gestures and speeches, and shews an immoderate desire for coition.

It frequently arises either from inflammation of the pudenda, or from an acrimony in the fluids of the parts. In most instances it ought to be considered as a high degree of hysteria, or as a species of madness.

When the disease is the consequence of local inflammation, we must resort to bleeding and cooling laxative medicines, together with refrigerants, such as nitre, and the topical application of sedative lotions.* Internally we may likewise employ camphor combined with opium,† or the extract of bella-donna. If these fail, small doses of the plumbi superacetas.

If it proceeds from acrid matter, the patient must drink plentifully of cooling demulcent liquors. Injections of the same nature may also be thrown up the vagina; the parts be washed with a sedative lotion as just advised, or be anointed with some soothing liniment; \ddagger and opium be administered in small and frequently repeated doses.

The diet is to be cooling and light, consisting principally of vegetables and milk; and every thing that might prove an additional stimulus should be avoided.

As the clitoris is the seat of pleasure during the act of coitus, nymphomania might possibly be cured by extirpating this organ. The following case which is recorded by a French writer is much

§ See Nosographie Chirurgicale, per Anthelme Richerand, M. D. &c.

^e B. Aq. Distillat. Ziv. Liquor. Plumbi Acetat. M. xxv. Tinct. Opii Vinos. M. xl.

Vel

B. Liquor. Ammon. Acetatis.
 Aquæ Distillat.
 Spirit Rectif. ää Zij.
 Tinct. Opii Vinos. M. L. M.

† B. Camphoræ gr. vj.—xij. Potassæ Nitrat. gr. x. Opii gr. ss. Confect. Rosæ q. s. M. ft. Bolus ter quaterve die sumendus.

Vel

R. Extract. Belladon. gr. i.—iss. Misturæ Camph. 3x. M. ft. Haustus bis terve in die sumendus.

‡ B. Unguent. Cetacei. Cerati Plumbi Superacet. ãã 3ss. M. Vel

B. Zinci Sulphat. Plumbi Superacetat. ää gr. xv. Adipis Præparat. 3ss: Opii Pulv. 3ss. M. to the purpose. A young woman was so addicted to masturbation that she was nearly exhausted by marasmus; sensible of the danger of her situation, yet not possessed of sufficient fortitude, or else irresistibly impelled by the pleasurable sensations to which she yielded, she could not command herself, and excited profuse emissions. Her parents took her to Professor Dubois, and upon the authority of Levret, he thought it advisable to propose amputation of the clitoris, which the patient and her parents agreed to. The organ was removed with one stroke of a bistoury, and the bleeding prevented by an application of the cautery. The operation completely succeeded, and the patient was cured of her fatal habit, quickly recovering her health and strength.

DEFECTIVE APPETITES.

ANOREXIA, OR LOSS OF APPETITE.

A WANT of appetite and loathing of food is not usually an original affection, but prevails as a symptom of some other disease, such as dyspepsia, and is therefore to be obviated by aromatics, bitters, cinchona joined with sulphuric acid, chalybeates, &c. as advised under that head.

In spontaneous anarexy, where the stomach is loaded with bile or crudities, an emetic in the evening, with some kind of stomachic purgative the next morning, will seldom fail to effect a cure.

ANAPHRODISIA, OR IMPOTENCY.

In some cases this disease is owing to an original defect in the organs of generation; but it more usually arises either from topical weakness, brought on by excess in venery or onanism; or from great debility in the system, produced by severe evacuations, preceding diseases, or the want of nutritive food. In a few instances it may be occasioned probably by a want of sufficient confidence, or a degree of fear at the time of coition.

Where the disease proceeds from an original defect in the organs of generation, it will not be possible to effect a cure. When it depends upon some disease of the parts, this must be removed by the means which have been pointed out as most proper.

If it arises in consequence of general weakness, the system is to be strengthened by a generous nutritive diet; by cold bathing both general and topical; by the cinchona bark, myrrh, chalybeates, and other tonics, as advised under the head of Dyspepsia. Stimulants,

ORDER IV.

SQUINTING.

such as the tinctura lyttæ,* might likewise be of service if given in small doses.

ORDER III.

DYSCINESIÆ.

UBSTRUCTED or depraved motions, from fault in the organs.

STRABISMUS, OR SQUINTING.

SQUINTING is generally owing to one eye being less perfect than the other; on which account the person endeavours to hide the worst eye in the shadow of the nose, that his vision by the other may not be confused. Sometimes the habit is acquired, and cannot afterwards be easily corrected.

Where squinting has not been confirmed by long habit, and one eye is not much worse than the other, we are told[†] the defect may often be obviated by making the child wear, for some hours every day, a piece of gauze stretched on a circle of whalebone over the best eye, in such a manner as to reduce the distinctness of the vision of this eye to a similar degree of imperfection with the other; or the better eye may be totally darkened by a tin cup covered with black silk for some hours daily, by which means it will be gradually weakened by the want of use, and the defective eye will be gradually strengthened by using it.

In most cases of strabismus we shall be enabled to afford essential relief by the simple process of binding up the sound eye every day for two or three hours, so as to oblige the patient to make use of the debilitated organ, and according as it is more or less indisposed, to keep the other more or less veiled, continuing the process until the diseased eye can fully and properly perform its functions.

ORDER IV.

APOCENOSES.

UNUSUAL flux of blood or other humours, without pyrexia, or increased impetus of the fluids.

+ See Darwin's Zoonomia, Vol. iii. Class 1. 2. 5. 4.

^a R. Pulv. Lyttæ gr. xviij. Opii Camphoræ ää gr. xxxvj. Confect. Rosæ Caninæ q. s. M. Fiant Pilulæ xxxvj. Capiat j.—ij. omni nocte hora decubitus.

R. Decoct. Cinchon. Zi. Tinct. Cinnam. C. Zij. Lyttæ M. xij. M. ft. Haustus bis in die sumendus.

Vel :

621

EPHIDROSIS, OR IMMODERATE SWEATING.

THIS is usually a symptomatic affection, but it nervertheless sometimes prevails as an idiopathic disease, and then is commonly owing to general weakness and debility, accompanied with a preternatural determination to the surface of the body. It is generally to be met with in the last stage of pulmonary consumption.

The cure is to be effected by covering the body lightly with apparel and bed-clothes; by keeping the chamber of a moderate temperature; by determining from the surface of the body, by means of diuretics and gentle laxatives; and, lastly, by strengthening the system by chalybeates and other tonic medicines, cold bathing, and the means advised under the head of Dyspepsia, avoiding at the same time too long an indulgence in bed, and a use of warm slops.

In the colliquative sweating which attends hectic fever and phthisis pulmonalis, the diluted sulphuric acid is much employed.

ENEURESIS, OR INCONTINENCY OF URINE.

THIS disease usually proceeds either from relaxation or a paralytic affection of the sphincter of the bladder, induced by various debilitating causes, such as too free an use of spirituous liquors, masturbation, and excess in venery; or it arises from compression on the bladder, from a diseased state of the organ, or from some irritating substance contained in its cavity.

When it prevails in consequence of relaxation in the parts, the cure is to be attempted by general and topical cold-bathing, but more particularly the latter; by blisters applied to the perinæum, and by an internal use of chalybeates and other tonics, as advised under the head of Dyspepsia. The uva ursi taken from a scruple to half a drachm twice or thrice a day, drinking about half a pint of lime-water after each dose, may likewise be of some service.

Should the disease be owing to a paralysis of the bladder, besides applying a blister to the perinæum and making use of electricity to the parts, we should give the patient medicines of a stimulating nature, such as the tinctura lyttæ.

When it is occasioned by an extraneous substance lodged in the bladder, such as a stone, we cannot effect a cure but by removing this.

As arising from pregnancy, it is only to be relieved by delivery; but possibly it may be palliated by confining the woman as much as possible to an horizontal posture.

To prevent in men the urine from galling and excoriating the parts it will be necessary for the patient to wear some vessel

ORDER IV. INVOLUNTARY EMISSION OF THE SEMEN.

adapted to the penis that will receive it as it drops; or be may employ a jugum penis, which will obviate its being evacuated involuntarily. Women may use a sponge so fastened as to absorb the moisture.

GONORRHEA DORMIENTIUM, OR INVOLUNTARY EMISSION OF THE SEMEN.

An involuntary emission of semen during sleep sometimes proceeds from general debility, but is more usually the effect of a weakness of the seminal vessels in consequence either of excessive venery or onanism. In a few instances it may probably be occasioned by a repletion of the vessels.

The disease is often difficult to remove, and in many cases proves incurable.

Its cure, however, is to be attempted by the patient's abstaining from the remote causes depending upon his will; by a generous and nutritive diet: by cold-bathing both local and general; by balsams;* by chalybeates,† the cinchona bark, and other astringent bitters, as advised under the head of Dyspepsia; and by the application of a blister to the perinæum.

In preventing an involuntary discharge of semen, and obviating the debility of the parts, a use of Spa water has often proved very serviceable. It is a strongly acidulous chalybeate water, containing more iron, and especially more carbonic acid, than any we have in this country.

LEUCORRHEA, FLUOR ALBUS, OR WHITES.

This disease is marked by the discharge of a thin white or yellow matter from the uterus and vagina, attended likewise with some degree of foetor, smarting in making water, pains in the back and loins, anorexia, and atrophy. In some cases the discharge is of so acrid a nature, as to produce effects on those who are connected

R. Bals. Copaib. 3j. Vitel. Ovi. Uni. Terantur in mortario marmor. et adde gradatim Tinct. Benzoes C. 3ss. Aq. Fontan Zvss. Syrup. Althææ Zss. M.

fr. Mist. cujus sumat Cochl. ij. ter quaterve in die.

+ R. Gum. Oliban. <u>Myrrh</u> Extract. Gentian. ãã 3j. Ferri Sulphat. Jj. Bals. Copaib. q. s. M.

Bals. Copaib. q. s. M. ft. Massa in Pilul. L. distribuenda, quarum sumat iv. ter in die.

Vel

623

- with the woman, somewhat similar to venereal matter, giving rise to excoriations about the glans penis and preputium, and occasioning a weeping from the urethra.

To distinguish leucorrhœa from gonorrhœa, it will be very necessary to attend to the symptoms. In the latter the running is constant, but in a small quantity; there is much ardor urinæ, itching of the pidunda, swelling of the labia, increased inclination to venery, and very frequently an enlargement of the glands in the the groin; whereas in the former, the discharge is irregular, comes away often in large lumps, and in considerable quantities, and is neither preceded by, nor accompanied with any inflammatory affection of the pidunda.

Immoderate coition, injury done to the parts by difficult and tedious labours, frequent miscarriages, immoderate flowings of the menses, profuse evacuations, poor diet, an abuse of tea and other warm slops, an inactive and sedentary life, and other causes giving rise to general debility, or to a laxity of the parts more immediately concerned, are those which usually produce the whites, vulgarly so called, from the discharge being commonly of that colour.

Fluor albus, in some cases, indicates that there is a disposition to disease in the uterus, or parts connected with it, especially where the quantity of discharge is very copious, and its quality highly acrimonious. By some, the disorder has been considered as never arising from debility of the system, but as being always a primary affection of the uterus. Delicate women with lax fibres, who remove from a cold climate to a warm one, are, however, to my knowledge, very apt to be attacked with it, without the parts having previously sustained any kind of injury.

The disease shows itself by an irregular discharge from the uterus and vagina, of a fluid, which in different women varies much in colour, being of a white, green, yellow, or brown hue. In the beginning it is, however, most usually white and pellucid, and in the progress of the complaint, acquires the various discolourations, and different degrees of acrimony; from whence proceeds a slight smarting in making water. Besides the discharge, the patient is frequently afflicted with severe and constant pains in the back and loins, loss of strength, failure of appetite, pain in the stomach, dejection of spirits, paleness of the countenance, chilliness, and languor.

The sleep is disturbed by fearful dreams, and affords but little refreshment. The woman becomes pale and emaciated, her eyes are dull, and a flushing of the face is alternated by a ghastly paleness. In process of time, the feet and ankles swell, palpitations, and a difficulty of respiration are experienced, the mind is dejected, apprehensive, and occasionally affected with melancholy. Very frequently the functions of generation are greatly injured, and sterility is often the consequence thereof. Hysteria also in a greater or less degree, is generally a concomitant of leucorrhœa, the urine is turbid, and the menstrual discharge is sometimes scanty, and even suppressed : at others, it is too copious, irregular, or attended with much pain.

The disease is seldom removed but by artificial means, and where these are long deferred, it proceeds to waste the constitution with accumulating mischief. Every symptom becomes highly aggravated, the eye-lids and face swell, are bloated and disfigured, the body is wasted and debilitated, and hectic fever with its doleful train, and dropsy in every form supervene, and terminate a miserable existence. In some cases, prolapsus uteri, and ulcerations, are to be met with.

Where leucorrhœa terminates in death, the internal surface of the uterus appears, on dissection, to be pale, flabby, and relaxed; and where organic affections have arisen, much the same appearances are to be met with as have been noticed under the head of Menorrhagia.

The proper indications of cure to be observed in fluor albus, seem to be, to increase the action of the absorbents of the uterus and vagina, by restoring the tone of the parts; to correct the acrimony of the discharge, diminish its quantity, and alleviate other urgent and distressing symptoms; and thirdly, to strengthen the system when the disease is complicated with general debility and relaxation.

The first of these intentions is to be effected by as astringents, administered by the mouth, and likewise thrown up into the vagina and uterus, in the form of injections.* Alum, sulphate of zinc, gum kino, and catechu, are the astringents which are most employed as internal remedies; and these may be given either separately, or combined with some tonic, such as the cinchona, bitters, chalybeates, and the sulphuric acid, as advised below,[†] or recommended under the head of Menorrhagia, together with partial cold bathing, by sprinkling or sponging the loins and thighs with cold water.

^{*} R. Zinc. Sulphat. 3j. Plumbi Superacet. gr. x. Aq. Distillat. Oj. M. ft. Inject. *Val*^{*} R. Decoct. Cort. Quercus Oj. Aluminis 3j. M. *Val*^{*} R. Gall Contus. 3ss. Aq. Fervent. Oij. M.
^{*} R. Aluminis Pulv. 3j. Ras. Nuc. Mosch. 3ss. Terr. Catechu 3j. Pulv. Cinchon. 3ss. Syr. Zingib. q. s. M.

ft. Electuarium cujus sumat quantitatem juglandis ter in die.

Vel

R. Alum. Pulv. gr. x. Terr. Catechu gr. v. Gum Kino gr. vj. Confect. Rosæ q. s. M. ft. Bolus ter quaterve in die sumendus.

Vel

B₂. Extract. Cinchonæ Gum Kino ää Zj. Aluminis Zss.
Ras. Nuc. Mosch. Dj. Syrup. Simpl. q. s. M.
ft Massa in Pilul. xxxvj. divid. quarum sumat iij. bis terve in die ex Cyatho Seri Aluminosi.

Besides astringents, it has been usual to employ, in this disease, such stimulating medicines as are most commonly determined to the urinary passages, which, from their vicinity to the uterus, have often been found to afford considerable relief. Turpentine, and other balsams, such as bals. copaibæ, terebinthina Canadensis, with many more of a like nature, have been used on the occasion.* The tinctura lyttæ has likewise been much administered with the same view; and, indeed, in several obstinate cases, I have given it with much advantage. It may be joined with some tonic, as below.

The application of a blister to the sacrum, has in some cases been attended with advantage.

Stimulating the intestines and rectum, by giving small doses of rhubarb, or the pilulæ aloes cum myrrha, every night on going to bed, for a considerable length of time, has likewise been found serviceable.

Gentle emetics have also been supposed to be of singular utility in fluor albus, not only by cleansing the stomach and bowels, and making a revulsion of the humours from the inferior part of the body, but likewise by their exciting all the powers of the constitution to a more vigorous action.

To answer the second intention, of correcting the acrimony of the discharge and lessening its quantity, a diligent attention must be paid to cleanliness, by washing the parts frequently with cold water. or a little milk and water, and then throwing astringent injections up the vagina. These may consist of a strong infusion of green tea or a solution of alum, or sulphate of zinc in the proportion of a drachm of the latter to a pint of water, or the decoctum quercus, or infusum corticis granati. When there are excoriations either

Vel

Vel

R. Terebinth. Vulg. 3ij. Pulv. Cinchon. 3vj. Mel. Optim. 3j. M. R. Gum. Oliban. Pulv. Bals. Copaib. āā 3ss. ft. Electuarium. Capiat Zij. pro dos. bis Pulv. Rhei 3j. terve in die. - Gentian. 3ss. Confect. Rosæ 3iij. Syr. Zingib. q. s. M. Vel R. Terebinth. Vulg. 3ij. Pulv. Rad. Rhei 3j. ft. Elect. cujus nuc. moschatæ magnitudi-- Cinnam. C. 3ss. M. nem sumat bis in die. fiant Pilul. L. quarum sumat ij. ad iij. bis in dic. R. Bals. Copaib. 3j. Vitell. Ovi. Un. Terantur in Morta-Vel R. Zinc. Sulphat. 3ss. rio marmor. et adde gradatim Pulv. Catechu 3 ij. Aq. Fontan. Zvij. Mellis Despum. 3j. Tinct. Lyttæ 3j. M. Capiat Cochl. med. ij. ter in die. Terebinth. Vulg. q. s. M. ft. Pilul. xLv. Capiat ij. vel iij. mane et vespere.

> + R. Infus. Gentian. C. 3j. Tinct. Cinchon. 3ij. ---- Lyttæ gut. x .-- xx. M. ft. Haust bis terve in die sumendus.

externally or internally, the liquor plumbi acetatis, diluted sufficiently with water, may be employed as a wash.

The pains in the back and loins are to be relieved by enveloping them with the emplastrum picis compos. spread upon coarse linen or leather, and by avoiding a standing posture of long continuance, much walking, dancing, or any other violent exertion.

Languor, debility, and faintings, are to be obviated by a generous nutritive diet, consisting of milk, with isinglass boiled up in it, blanc-mange, jellies, eggs, sago, gelatinous broths, and light meats, together with cordial medicines, but more particularly Port wine.

To strengthen the general system, where the disease is complicated with universal debility, besides the restorative means just mentioned, we must have recourse to bitters of an astringent and stomachic nature, the chincona bark, preparations of steel, the use of mineral waters, cold bathing both topical and general, and other tonics, as advised under the head of Dyspepsia.

Women that are afflicted with fluor albus, should avoid all the remote cause of the disease, and by no means indulge in the use of tea, and other warm slops of a relaxing nature; they should lie on a mattress in preference to a feather-bed: they should avoid too free an indulgence in sensual gratification, and they should rise early, and take such daily exercise as their strength will admit, particularly on horseback. Where there is much languor, with a considerable degree of chilliness, it is probable that frictions with flannels might afford some relief. In winter, they ought to wear a flannel shift or sliders.

ORDER V.

EPISCHESES.

SUPPRESSION of excretions.

OBSTIPATIO, OR COSTIVENESS.

COSTIVENESS is to be considered either as constitutional or symptomatic; but in general, it prevails as the latter.

The word implies a retention of the excrement, accompanied with an unusual hardness and dryness, so as to render the evacuations difficult, and sometimes painful.

Sedentary persons are peculiarly liable to this complaint, especially those of a sanguineous and choleric temperament; or who are subject to hypochondriac affections, the gout, acute fevers, and a diseased state of the liver and spleen.

LOCAL DISEASES.

CLASS IV.

Costiveness is frequently occasioned by neglecting the usual time of going to stool, and checking the natural tendency to those salutary excretions; by an extraordinary heat of the body, and copious sweats; by receiving into the stomach a larger proportion of solid food, than is proper for the quantity of fluids swallowed; by a free use of opium, and by taking food that is dry, heating, and difficult of digestion. Drinking freely and frequently of Port wine may likewise occasion costiveness.

With the defect of stools, there sometimes exist nausea, want of appetite, flatulency, pains in the head, and a degree of febrile heat.

The disease is to be obviated by an attention to diet; by observing certain regular periods; and, where these fail, by having recourse to laxatives.

The diet of such as are of a costive habit, ought to consist a good deal of vegetables and ripe fruits, and their ordinary drink of malt liquors.

With respect to the second object to be attended to, a habit of regularity should be endeavoured to be established by the person's going at a certain hour or hours each day, and making proper efforts at each period for promoting an evacuation. If a natural inclination arises at any time, this ought likewise to be encouraged.

The laxatives most proper for obviating costiveness are those which afford the least irritation,* but which will at the same time procure one or two motions daily.

Persons of a costive habit of body, and particularly pregnant women, are very apt to make use of Anderson's Pills, which are composed wholly of aloes, with a little oil of aniseed to prevent the griping effect of the former; and, indeed, these pills have acquired an extensive reputation. In phlegmatic constitutions, they may indeed be used occasionally with some advantage possibly; but in pregnant women, or those of a bilious habit, where the bowels are naturally irritable, they cannot fail to do harm. Their operation is confined, in a great measure, to the lower part of the rectum, and they are thereby apt to induce piles. The use of every purgative

Q.	R. Potassæ Tartratis Zss.	Vel
	Mann. Optim. 3ij.	R. Ol. Ricini zvj.
	Aq. Fervent. Züj.	Mucil. Gum. Acaciæ Zij. Terantur
	Tinct. Jalapæ Zij. M.	simul in mortario, et adde
	Capiat dimidium pro dos.	Aq. Cinnam. 3ss
	Vel de Roselares	Tinct. Sennæ C. 3j. M.
	R. Fol. Sennæ 3ij.	ft. Haustus.
	Aq. Font. 3x.	Vel
	Coque ad Zvj. et al al or al	R. Elect. Sennæ Zij.
	Colat. adde	Potassæ Supertart. Zij.
	Potassæ Supertart. Zij.	Pulv. Jalapæ 3j.
	Syrup Rhamni 3ij M.	Syrup. Zingib. q. s. M.
	Sumat 3ij. pro dos. et repetatur post	ft. Electuarium cujus sumat quantitatem
	horas tre, si sit necessitas.	juglandis hora somni.

medicine moreover creates a necessity for its repetition, and by this repetition the bowels lose their energy, their delicate nerves become torpid to the stimulus of the food and drink, and the secretions formed from them. A natural discharge of the contents of the bowels ought therefore to be solicited by those of costive habit, in preference to the use of any kind of purgative whatever.

In those cases where inveterate costiveness has once taken place, and the usual simple remedies have proved abortive, carbon or charcoal divested of heat has been administered with uncommon success. It is reported to have procured the desired relief in every instance. Three drachms of it finely levigated may be mixed with three ounces of the electuarium sennæ, adding about two drachms of the carbonate of soda. Of this mixture from half an ounce to one ounce may be taken as circumstances require.

ISCHURIA ET DYSURIA, OR A SUPPRESSION AND DIFFICULTY OF URINE.

WHEN there is a frequent desire of making water attended with much difficulty in voiding it, the complaint is called dysuria or strangury; and when there is a total suppression of urine, it is known by the name of ischuria. Both ischuria and dysuria are distinguished into acute, when arising in consequence of inflammation, and chronic, when proceeding from any other cause, such as ealculus, &c.

The causes which give rise to these diseases are, an inflammation of the urethra, occasioned either by venereal sores, or by a use of acrid injections, inflammation of the veru-montanum, bladder or kidneys, considerable enlargements of the hemorrhoidal veins, a lodgement of indurated fæces in the rectum, spasm at the neck of the bladder, the absorption of cantharides applied externally or taken internally, excess in drinking either spirituous or vinous liquors, or particles of gravel sticking in the neck of the bladder, or lodging in the urethra, and thereby producing irritation. Gout, by being translated to the neck of the bladder, will sometimes occasion these complaints. In many instances the obsruction to the flow of urine is in a great measure owing to a diseased action of the muscles; in some of them it is entirely to be attributed to this cause.

A very frequent cause however of both dysuria and ischuria is an enlargement, or other diseased state of the prostate gland, a complaint with which men in advanced life are very apt to be afflicted. It is usually excited by full living of every kind, inebriety, indulging to excess with women, or producing frequent excitement in the seminal vessels by masturbation, severe attacks of gonorrhœa, a confined state of the bowels, and exposed to cold. Indeed, whatever increases the circulation of the blood in these parts beyond the healthy standard, may become a cause of inflammation in this gland, the blood vessels of which, lose their tone in an advanced period of life. From various dissections made by Sir Everard Home,* it appears that when the prostate gland becomes diseased, it is not its body or lateral portions which in general are principally enlarged, but its middle lobe, which gradually becoming of an increased size, presses inwards towards the cavity of the bladder in the form of a nipple, pushes the internal membrane of the bladder before it, obstructs the flow of urine, and gives rise to dysuria and tenesmus, with many constitutional symptoms.

In dysuria there is a frequent inclination to make water, attended with a smarting pain, heat, and difficulty in voiding it, together with a sense of fullness in the region of the bladder. The symptoms often vary, however, according to the cause which has given rise to it. If it proceeds from a calculus in the kiney or ureter, besides the affections mentioned, it will be accompanied with nausea, vomiting, and acute pains in the loins and region of the ureter and kidney of the side affected. When a stone in the bladder or gravel in the urethra is the cause, an acute pain will be felt at the end of the penis, particularly on voiding the last drops of urine, and the stream of water will either be divided into two, or be discharged in a twisted manner, not unlike a cork-screw. If an enlargement or scirrhus of the prostate gland has occasioned the suppression or difficulty of urine, a hard indolent tumour unattended with any acute pain may readily be felt in the perinæum, or by introducing the finger in ano.

Dysuria is seldom attended with much danger, unless by neglect it should terminate in a total obstruction. Ischuria may always be regarded as a dangerous complaint, when it continues for any length of time, from the great distention of the bladder, and often consequent inflammation which ensues. In those cases where neither a bougie nor a catheter can be introduced, the event in all probability will be fatal, as few patients will submit to the only means of drawing off the urine before a considerable degree of inflammation and tendency to gangrene have taken place.

When dysuria has arisen in consequence of the application of a blister, as sometimes happens, nothing more will be necessary than to direct the patient to drink plentifully of warm diluent liquors, such as a thin solution of gum. acaciæ, linseed tea, or barley-water. When it proceeds from any other cause, and the symptoms are violent, besides the means just mentioned, flannel cloths wrung out in a warm decoction of emollient herbs, or a bladder filled with warm water, should be kept constantly applied over the region of the pubes, and emollient clysters should be injected frequently, both with a view of acting as an internal

See Philosophical Transactions for 1806. Part I. Art. 8th.
 Practical Observations on the Diseases of the Prostate Gland.

ORDER V.

fomentation and of dislodging any indurated fæces that may be collected, and which by their pressure and stimulus will of themselves often produce a strangury, or difficulty of making urine.

In ischuria it will always be advisable to guard against the taking place of any degree of inflammation, by drawing off from the arm a quantity of blood proportionable to the age and habit of the patient, at an early period of the complaint, besides having recourse to emollient fomentations and laxative clysters.

Where inflammation is supposed already to exist at the neck of the bladder or prostate gland, it will likewise be proper to make use of topical bleeding by applying several leeches to the perinæum.

If the suppression does not give way to these means, the patient should be put into a warm bath, and having kept him in it for about ten minutes or a quarter of an hour, he is then to be taken out, and the introduction of a metal catheter or one of flexible gum (which is preferable) to be attempted. Where an oval tub can be procured for the purpose of bathing him, it ought to be preferred, as then the introduction of the catheter may be attempted in the bath, and possibly with a more decisive effect. In some obstinate cases of ischuria, and where every endeavour to draw off the urine has failed, by placing the patient in a warm bath, and bleeding him ad deliquium animi, the surgeon has been enabled to pass a catheter with the greatest ease imaginable.

In all cases it will be necessary to introduce the catheter with gentleness: even a moderate force, improperly directed, is capable of injuring the urethra in such a manner as to render the operation almost impracticable; and it must be obvious to every surgeon, that long continued and violent attempts have a tendency to increase the inflamed state of the urethra; but besides this, a laceration of its membranous parts is apt to arise so as to endanger the making of an artificial passage by the catheter.

In a retention of urine, proceeding from an enlarged or diseased state of the prostate gland, and where there is a fulness in the region of the bladder, with a turgidness of the parts, having premised copious bleeding both general and topical, no time should be lost in introducing the catheter and drawing off the water. In doing this, three things are, however, to be attended to. 1st, To avoid bringing on spasms of the urethra; 2dly, To conduct the point of the instrument over the prominence at the neck of the bladder; and, 3dly, To employ an instrument that is fitted to be retained in the bladder should much difficulty have occurred in the introduction, as less disturbance is likely to arise from an instrument remaining therein, than will be produced by repeating the operation of introducing it, where any degree of violence is committed upon the parts.

The instrument should be soft and smooth, rounded at the point, and as large as the canal will easily admit, that it may more readily disengage itself at the turn into the bladder : the apertures in its side should be wide to render them less liable to be clogged with mucus or blood, and it should be pliant, that it may adapt itself to the form of the parts, and give little disturbance while retained : another desirable property for it to possess, we are told by Sir Everard Home,* is a permanent curvature at the point, even to a greater degree than is usually given to the common silver catheter. The only instrument which possesses these requisites is the elastic gum catheter. To acquire the proper curvature, it should be kept upon an iron stilet of a proper shape.

In some cases of an enlargement of the lobes of the prostate gland, even a flexible gum catheter with a stilet cannot pass along the urethra on account of spasm, but by having given it a considerable curvature by its being kept a sufficient time upon a stilet, and then introducing it in a flexible state without the stilet, we shall succeed, and be able to draw off the water. Hard metallic instruments should never be employed in cases of diseased prostate, when the others will answer the purpose.

Sir Everard Home gives the following directions for passing the catheter in cases of diseased prostate. It should be introduced either towards the left or right side with the handle nearly in an horizontal line, and when it reaches the membranous part of the urethra, the handle should be gently and gradually brought towards the perpendicular line, the point all the time being kept in motion ; and when it is nearly upright, the handle should be depressed. When the flexible catheter has no stilet, a good deal of dexterity is often required. If the catheter without the stilet cannot be made to pass, it ought to be tried with one, and if it is still prevented from going on, by introducing a finger into the rectum, and pressing upon the curved point of the catheter, we may give it a right direction, so as to guide it into the bladder. When necessary to introduce the finger in ano, a recumbent posture must be employed, but, in other instances, Sir Everard Home prefers the standing position.

In every instance of the complaint, whether arising from stricture, gravel, inflammation, or spasm, opiates will prove highly serviceable, and ought therefore to be administered not only by the mouth along with diuretics⁺ of a mild or bland nature every

* See his Observations on the Diseases of this Gland.

+ R. Mucilag. Gum. Acaciæ Zjss. Ol. Olivæ Zij. Terantur simul in mortario, et adde Spirit. Æther. Nitrici. Zj. Tinct. Opii ffl. xx. M.	
ft. Haustus. Vel R. Potassæ Acetat. 388. Ag. Fænicul. 5xj.	
Spir. Junip. 3i. Tinct. Opii M. xx. Syrup. Althææ 3ij. M. ft. Haust. 4ta quaq. hora sumendus.	

three or four hours, but likewise in clysters repeated very frequently.*

Injecting sweet oil, or even warm milk and water frequently up the urethra, will often afford relief, especially if the suppression has been occasioned by a small piece of gravel, which has stuck in the canal.

In both ischuria and dysuria arising from gravel or a stone in the bladder, besides adopting this step, we should have recourse to the means advised expressly under these heads.

Making the patient stand on a cold stone floor, and applying snow or ice to the region of the pubes, have been known to remove a suppression of urine when other remedies have failed. Throwing a little cold water on the thighs has sometimes enabled the person to pass urine in a tolerable stream although before suppressed.

When all these means prove unsuccessful, an enema of an infusion of tobacco⁺ will often be attended with a powerful and decisive effect, as I have experienced in two or three instances: the patients became faint and sick, the pulse sunk, profuse perspiration broke out, and soon afterwards the urine flowed in a small stream. From the great depression of the powers of life which tobacco clysters are apt to occasion (even to an alarming degree sometimes) due caution must be observed in repeating them. A bougie medicated with tobacco is reported by Dr. Shaw, of Philadelphia, to have been employed by him with great success in several cases of retention of urine arising from stricture. The tinctura tabaci administered in doses of thirty drops twice or thrice a day in a teacupful of linseed-tea has proved an excellent remedy in many cases of dysuria.

The tinctura ferri muriatis is a remedy which often proves efficacious in suppressions of urine arising from spasm, and may be given in doses of ten drops, repeated every ten minutes, until some

- * R₀. Bals. Copaib. 3ij. Vitel. Ovi. q. s. ad solut. et adde Decoct. Malvæ Compos. Zxij. Ol. Ricini Zss. Tinct. Opii. M. L.—C. M. It. Enema. Vel
 - R. Terebinth. Vulg. Ziij. Vitel. Ovi. q. s. ad solut. et adde Decoct. Malvæ Compos. Zxij. Ol. Olivæ Zj. Tinct.Opii 111. xxx.-L.-M. ft. Enema.
 - t. American

+ R. Tabaci 3ss.—3i. Aq. Fervent. 3x. Col. ft. Enema. sensible effect is produced. After six doses the urine usually flows freely. To the good effect of this medicine I can myself bear testimony, having tried it in some cases of spasmodic suppression with success.

In Ischuria, particularly where it is of a chronic nature, camphor has been found a very valuable medicine, and may be given as advised below,* administering a dose of the oleum ricini now and then.

In morbid conditions of the bladder in which a suppression of urine is apt to rise, and to recur frequently, the extract of hyoscyamus may prove a good medicine, beginning with doses of four or five grains, and so gradually increasing the quantity according to the state of the distress and the effect produced. When a diseased condition of the bladder is supposed to be condected with, or dependent on scrofula, possibly hemtock may be of some service; but to derive benefit from it in such cases, it should be used in as large doses as possible. Gentle courses of mercury, conjoined with hemlock, have sometimes been beneficial in the like cases; but where, under a morbid condition of the bladder, the inflammation and irritation are great, and verging to a state of scirrhus or ulceration, mercury would certainly be injurious. See Cystitis.

In desparate cases, where all the means which have been advised prove ineffectual, where no catheter can be passed, and where imminent danger is to be apprehended from the vast distention of the bladder, recourse should be had, before it is too late, to the operation of puncturing it with a trocar.

Those who are subject to the affections here treated of, ought carefully to guard against all exposure to cold, and particularly getting wet in the feet : they should lead a temperate life, avoid all severe exercise, especially on horseback; and they should use every precaution against receiving any venereal taint. Those who are liable to a suppression or difficulty of urine, either from strictures or caruncies in the urethra, will act prudently in wearing a bougie for an hour or two every day.

In the first stage of an enlargement of the prostate gland, the best means to resort to are frequent bleedings from the perinæum by means of leeches, or from the loins by cupping, assisted by cooling purgatives from time to time, opiate clysters, and the use of a tepid hip bath of 94 or 95 degrees of temperature once in the twenty-four hours. Quietness, abstinence, and all the other common

> * B. Camphor gr. v. Hydrargyr. Submuriat. gr. ss.—j. Opii gr. j. Confect. Aurant. q. s. M.

- ft. Bolus bis in die sumendus.
- B. Camphoræ gr. vj—x. Solve in Lactis Vaccinæ Ziss. it. Haustus. Capiat secunda quaque hora.

ORDER V. INTERRUPTION OF MENSTRUAL FLUX.

means for allaying irritation, are to be employed at the same time. On no account should bougies or catheters, particularly of the metallic kind, be introduced; since when done in the most adroit manner, they cannot fail to produce some disturbance which the parts are not in a state to bear, and if an instrument is unskilfully passed, it will increase the swelling, and probably bring on a complete retention of urine.

In a more advanced stage of the disease, the treatment should consist in keeping the urine in a state of dilution by means of watery mucilaginous drinks, the bowels open by gentle aperients, the diseased parts smoothed by suppositories and clysters of warm water, and medicines of the narcotic kind administered internally.* Of these, opium, the compound powder of ipecacuanha, hemlock, and hyoscyamus, are most to be depended upon. A temporary relief may be experienced by a hip bath of common or salt water at a low temperature. The insertion of a seton or issue in perinao might perhaps retard the progress of the complaint. The patient should abstain from every kind of food and liquor of a stimulant nature; he should carefully avoid horse exercise, or violent exertion of any kind, and he should sit an a chair with a cushion which is hollowed out in the centre; moreover, he never should retain his urine, for any length of time, so as to distend the bladder by an accumulation of it.

Where ulceration takes place in the prostate gland, the case is marked by an increased secretion of very viscid mucus mixed with pus, and sometimes with blood; a frequent desire to make water, and more or less with a stinging pain at the neck of the bladder and glans penis. Ulceration of this gland is usually the consequence either of small irregular pieces of gravel escaping from the bladder, but entangling themselves just behind the veru montanum, so that the sharp points wound the membrane, and by degrees sink deeper into the substance of the gland, and become fixed in that situation; or of the incautious use of instruments, more especially of the metallic kind, in attempts to pass them into the bladder, or it ensues in consequence of the formation of an abscess in the substance of the gland.

Cases of ulceration in the prostate gland are truly deplorable, and all that can be done is to mitigate the sufferings of the patient by narcotics, &c. recommending him at the same time strictly to follow the plan already detailed.

AMENORRHEA, OR INTERRUPTION OF THE MEN-STRUAL FLUX.

AMENORRHEA is to be considered as of two kinds: the one where the menses do not begin to flow about the period of life at which

> * R. Opii gr. ij. Extract. Conii gr. iv. M. ft. Pilula in ano introducta.

they generally appear, and the other where, after having made their appearance, they cease to return at their usual periods, from other causes than conception. The term of retention has been applied to the former, and that of suppression to the latter.

Menstruation seems evidently to give a disposition to the female organs of generation to be acted upon by the male semen, so as to fit them for impregnation, as women seldom, if ever, bear children before they have menstruated, and few, or none, ever become pregnant after the total cessation of this discharge. Whether or not the blood, which should have passed off by menstruation, contributes to the formation and nutriment of the foctus in utero, is looked upon as a matter of doubt: that it does not, is the opinion most generally entertained.

In warm climates, menstruation takes place at a much earlier period of life than in cold ones, as in the former it often makes its appearance at the age of ten or eleven years; whereas in the latter it is seldom to be observed before fifteen or sixteen. It also ceases much sooner with women who reside in warm climates, than it does with those who are inhabitants of cold ones: as in the former, menstruation is not often to be observed after the age of forty; whereas in the latter it seldom stops before that of forty-five, and is in many instances extended to fifty years.

Some women begin to menstruate without any previous indisposition; but with most of them the first appearance of the discharge is preceded by a swelling or enlargement of the breasts, together with a sense of fulness at the lower region of the belly, pains in the back and inferior extremities, and some slight hysteric affections; all of which cease as soon as the flow of blood takes place.

For the two or three first times of its appearing, it is apt to be somewhat irregular, both as to the quantity of blood which is discharged, and the period of its return; but after these, it usually observes stated times, nearly the same quantity is lost at each visitation, unless some irregularity ensues.

To ascertain the quantum generally discharged with exactness, is impossible, as this varies in different women, and greatly depends on the constitution. Those of a delicate habit and lax fibre have a more copious and a longer continued discharge than women of a robust constitution. In general, however, the menses continue to flow from four to six days, and the quantity of blood discharged is about five ounces.

Pregnant women, and those that suckle children, do not usually menstruate during such processes.

CHLOROSIS, OR RETENTION OF THE MENSES.

THE cause of this disease seems to be a want of power in the system arising from weakness, to propel the blood into the uterine vessels, with a force sufficient to open their extremities, so as to ORDER V.

allow of a discharge of blood from them; but the origin of the weakness which appears at this particular period of life we are wholly unacquainted with. Some have referred it to a certain state or affection of the ovaria, between which and the uterine vessels there is a seeming connection.

The mere want of the discharge may not produce the disease, for frequently it does not appear until 17 or 19 years of age without producing any morbid affection. This is not be considered as morbid, unless the system is evidently deranged thereby. In many cases, however, morbid symptoms do appear, which are evidently connected with the defect of the menses, and go off upon its discharge.

The supposed connection of chlorosis with defective menstruation as its cause, and with the restraints imposed by the laws of society on certain natural appetites and passions, has been combatted by a late writer,* and he thinks that the leading symptoms may be readily explained by a reference to the state of the primæ viæ. Costiveness always precedes and accompanies the other symptoms. This induces, he says, the feculent odour of the breath, disordered stomach, depraved appetite, and impaired digestion, which preclude a sufficient supply of nourishment at a period of growth when it is most wanted.

In reporting this gentleman's ideas on this subject of chlorosis, I cannot avoid observing at the same time, that since the publication of his work on the utility of purgative medicines, it has become too prevalent to attribute a long catalogue of diseases as consequential affections upon a disordered state of the digestive organs, or chylopoietic viscera, many of which, in my humble opinion, arise from other causes.

Heaviness, listlessness to motion, fatigue on the least exercise, palpitations at the heart, pains in the back, loins, and hips, flatulency and acidities in the stomach and bowels, costiveness, a preternatural appetite for chalk, lime, and various other absorbents, together with many dyspeptic symptoms, usually attend on chlorosis.

As it advances in its progress, the face becomes pale, and afterwards assumes a yellowish hue, even verging upon green, from whence it has been called green sickness; the lips lose their colour; the eyes are encircled with a livid areola; the whole body has a leucophlegmatic appearance, with every indication of a want of power and energy in the constitution; the feet are affected with œdematous swellings; the breathing is much hurried by any vigorous exertion of the body; the pulse is quick, but small : and the person is apt to be affected with a cough and many of the symptoms of hysteria. Sometimes a great quantity of pale urine is discharged in the morning, and not unfrequently, hectic fever attends.

* See Observations on the Utility of Purgative Medicines in several Diseases, by Dr. James Hamilton, of Edinburgh. To procure a flow of the menses, proves, in some cases, a very difficult matter; and where the disease has been of long standing, various morbid affections of the viscera are often brought on, which at length terminate fatally. By marriage, and a change in the mode of life, the disorder has in several instances been removed

Dissections of those who have died of chlorosis, have usually shown the ovaria to be in a scirrhous or dropsical state. In some cases, the liver, spleen, and mesenteric glands, have likewise been found in a diseased condition.

The cure of the disorder is to be regulated on the plan of increasing the tone of the general system, and of exciting the action of the uterine vessels by stimulants.

The first of these is to be effected by a generous nutritive diet, with a moderate use of wine; by gentle and daily exercise, but more particularly on horseback; by associating with agreeable company, so as to keep the attention engaged, and the mind tranquil and amused; by inhaling dephlogisticated air or oxygen gas; and by a regular use of tonic medicines, as the cinchona, infusum gentianæ compositum, infusum quassiæ, &c. together with chalybeates,* various forms of which will also be found under the head of Dyspepsia.

Previous to a use of these medicines, it may, however, be advisable to give a gentle emetic, for the purpose of cleansing the stomach, and freeing it from acidities and inactive fluids

Chlorosis (a disease which is at all times much relived by steel, and will bear it, even where there is a considerable degree of feverish irritation) is often entirely removed by a course of Bath water; and its use as a warm bath will greatly contribute to remove that languor of circulation and obstruction of the natural evacuations, which constitute the leading features of this troublesome disorder. Women of an irritable habit should not, however, drink more than a pint a day.

Tunbridge-well water is another chalybeate which frequently proves serviceable to chlorotic women. To those of a weak irritable stomach, the fresh drawn-water is apt to prove too cold, and to

- * R. Myrrh. Pulv. 3ss. Ferri Sulphat Dj. Potassæ Subcarbon. gr. xv. Extract. Gentian. Dj. Syrup Zingib. q. s. M.
 - ft. Massa in pilulas xxiv. dividenda quarum duas sumat bis terve de die cum Cochl. magnis duobus Misturæ sequentis.
 - R. Infus. Gentian. Comp. 3vj. Tinct. Cinchon. C.

ft. Mistura.

Vel R. Tinct. Ferri Muriatis Zj. Cujus sumantur M. decem ter de die ex cyatho Aquæ frigidæ. Vel

- R. Pulv. Myrrh. Ji. Solve in Spirit. Cinnam. 3ij. et adde Aq. Pimentæ 3x.
 Ferri Sulphat. gr. v.
 Potassæ Subcarbonat. gr. viij.
 Syrup. Zingib. 3i. M.
- ft. Haustus ter in die adhibendus.

ORDER V.

occasion a nausea or sickness, which always defeats the general intention of the medicine. This inconvenience is to be prevented by giving the water a tepid warmth, and to do this, it is by far the best method to put it into a bottle closely corked, and to immerse the whole in hot water, for by this mean but little of the carbonic acid escapes. During a course of this water, as well as of the former, it will be advisable to employ the warm bath occasionally; the propriety of which practice is proved by daily experience. A bath of about eighty degrees will be highly serviceable; a colder one might do injury.

Pyrmont and Spa waters may likewise be found useful in this disease. As the former of these is very strong, and contains a large excess of carbonic acid, it will bear dilution with boiling water sufficient to bring the whole to a moderate temperature; but with the mild weak chalybeates, such as that of Tunbridge, the method of warming it in the manner before mentioned is by far the best. In using the Spa water, it will be most advisable to begin with a moderate quantity, not more than half a pint for a dose, which may be repeated three or four times in the day, and be gradually increased till some effect is produced on the secretions. Many patients, but more particularly those on the spot, are in the habit of diluting with this water the wine that forms their common drink, which makes a pleasant and salutary beverage.

The second intention of cure, (viz. of exciting the action of the uterine vessels,) is to be promoted by the exercises of walking, dancing, and jumping, by frequent friction, by putting the feet often into warm water, by heat applied to the organs of generation and lower region of the belly, in the form either of steam or stupes, by compression of the iliac arteries in obstinate cases, and by electric shocks passed through the region of the pelvis: the last of which, by being used at the same time, is more likely to be attended with a good effect. In all cases, venery is however the most certain and natural remedy.

Stimulating the rectum by purgatives is a mean which is likewise usually employed in chlorosis, to excite the action of the uterine vessels. Those most in use are the drastic resins, such as aloes and scammony, which may be given as advised below.* Mercury is sometimes employed as a stimulant and deobstruent in this dis-

 R. Pilul. Aloes cum Myrrh. Zj.	Vel
in Pilulas xij. divid. quarum sumat	R. Tinct. Aloes Comp. 3ss.—3j. pro dos.
iij. vel. iv. pro dos.	Vel
<i>Vel</i> R. Pilul. Galban. C.	B. Pulv. Scammon. cum Aloe 3ij.
Aloes Spicat. ää Zj.	Sapon. Venet. Jj.
Syr. Rhamni q. s. M. ft. Massa in Pilulas xxiv. distribuenda,	Syr. Rhamni q. s. M.
quarum capiat iij. vel. iv. hora de-	fiant Pilul. xxviij. quarum sumat iij. vel
cubitus.	iv. pro dos.

case, and the preparation of it most used is the hydrargyri submurias; but it is by no means universally approved of as a safe medicine. When given in cases of this nature, it ought to be combined with drastics.*

Some practitioners are in the habit of giving these stimulating purgatives twice a week; but the preferable way seems to be that of employing them in a small but sufficient dose every night, when the patient retires to rest, so as to keep up a regular and sufficient alvine evacuation.

The author of the observations before quoted, tells us, that he has found the purgative plan very successful in chlorosis, but that it requires great assiduity and perseverance frequently to accomplish the end desired. The formation of this and many other diseases, he thinks, may be prevented wholly by promoting at all times, where nature is defective, a regular and sufficient alvine evacuation.

Besides purgatives, other stimulants, under the name of emmenagogues, such as savin, &c. have been employed in the cure of chlorosis; but they seem better calculated for a suppression of the menses, than for a retention of them, as in this disease tonics and chalybeates are the most advisable. Should the practitioner, however, be disposed to make trial of them, he will find various forms of the same under the succeeding head.

If the desired effect is not produced by these remedies, we may, after a fair trial of them, recommend a tea-spoonful of the medicines advised below,[†] to be taken morning, noon, and evening, giving now and then an emetic of the cupri sulphas, as prescribed under the head of Phthisis Pulmonalis.

Should the patient, in the course of the disease, be troubled with acidities in the stomach, she ought then to have recourse to absorbents, as directed in dyspepsia.

The liquor pottassæ subcarbonatis, in small doses, frequently repeated, is a good medicine for paliating cardialgic paroxysms in chlorotic constitutions.

Where chlorosis is attended with symptoms similar to pulmonary consumption, it will be of considerable utility to administer a gen-

 B. Pulv. Scammon. cum Hydrargyri Submuriate 3j. Syrup. q. s. M. ft. Massa in Piłul. xij. distribuenda. iij. pro. dos. sumendæ. † B. Tinct. Cinchonæ Zjss. Ferri Muriat. Zj. 	Vel B. Pulv. Myrrh. 3ss. Solv. in Aq. Piment. 3iss. et adde Ferri Sulphat. Potassæ Subcarbonat ää gr. v. Tinct. Lyttæ M. x. M. ft. Haustus ter in die sumendus.
Lyttæ 3ss. M. Vel R. Tinct, Aloes C. Žjss. Helleb. Nigr. Castor. ää 3ij. Lyttæ 3j. M.	

ORDER V.

tle emetic occasionally, keeping the bowels open at the same time. Myrrh, combined with the sulphate of iron, may also prove of much service. If there is pain in the side, the application of a blister over the part, or some warm plaster, will be proper; and if the cough be troublesome, squills may be used as an expectorant, with an opiate at bed time. If the skin be permanently hot, or irregularly hot and cold, without any weakening perspiration, a tepid bath may be of some service, or we may substitute small doses of saline julep from time to time. In such cases, emmenagogues would be of no use; nay, they might be detrimental. A removal into the country, with pure air and moderate exercise on horseback, will greatly contribute to a re-establishment of the woman's health. The diet ought to be light and nourishing. In many instances, milk agrees well with the patient; but it is not necessary to restrict her from animal food of easy digestion. In the winter, she should be removed to the southern part of our island, or to a milder climate.

A SUPPRESSION OF THE MENSES.

Any interruption occurring after the menstrual flux has once been established in its regular course, except when occasioned by conception, is always to be considered as a case of suppression.

A constriction of the extremities of the vessels of the uterus, arising from accidental circumstances, such as cold, anxiety of mind, fear, inactivity of body, the frequent use of acids and other sedatives, &c. is the cause which evidently produces a suppression of the menses. In some few cases it appears as a symptom of other diseases, and particularly of general debility in the system. Herein there is a want of the necessary propelling force or due action of the vessels.

When the menstrual flux has been suppressed for any considerable length of time, it not unfrequently happens that the blood which should have passed off by the uterus, being determined more copiously and forcibly to other parts, gives rise to hemorrhages; hence it is frequently poured out from the nose, stomach, lungs, and other parts, in such cases. At first, however, febrile or inflammatory symptoms appear, the pulse is hard and frequent, the skin hot, and there is a severe pain in the head, back, and loins. Besides being subject to these occurrences, the patient is likewise much troubled with costiveness, colic pains, and with dyspeptic and hysteric symptoms.

Our prognostic in this disease is to be directed by the cause which has given rise to it, the length of time it has continued, and the state of the person's health in other respects. When suddenly suppressed in consequence of cold, it may easily be restored by pursuing proper means; but where the suppression has been of

641

long standing, and leucorrhœa attends, we ought always to consider such circumstances as unfavourable.

In those cases which have terminated fatally, in consequence of the long continuance of the disease, the same morbid changes in the ovaria and uterus are to be observed on dissection, as in those of a retention of the menses.

What we are principally to have in view in the treatment of this complaint, is to remove (if possible) the constriction which affects the extremities of the vessels of the uterus; and this is to be attempted by a use of relaxants, antispasmodics, and general stimulants, as advised under the head of Retention, with an exception to tonics and cold bathing, which appear to many of an ambiguous effect. In those cases, however, where the suppression is symptomatic of general debility, they may be used.

As relaxants, bladders filled with warm water, may be applied to the region of the pubes and adjacent parts, or warm vapours may be received on them, by making the patient sit on a chamber pan filled with hot water; and in order that these applications may have the due effect, they should be employed particularly at the time when nature seems to be making some effort to produce the discharge, which may be known by a sense of fulness in the organs of generation, a weight in the back and loins, and slight spasmodic pains in the uterus. Pediluvium and semicupium, will also be proper.

To increase the relaxing powers of these topical applications, we may at the same time give an opiate, particularly in the form of clyster, where there is much pain.

Such are the means we should pursue when the efforts of the system are concurring; but at other times, or during the intervals, we ought to have recourse to medicines, which, acting either by peculiarly removing spasm, or by increasing the general action of the system, have been denominated emmenagogues. Those most in use are castor, myrrh, black hellebore, savine, wood-soot, madder, and the submuriate of mercury.

In employing emmenagogues, the practitioner must be careful to discriminate those cases of suppression which are the consequence of a lax habit, and which, although not very frequent, now and then occur, from those which proceed from a constriction of the extremities of the vessels of the uterus; as, in the former, a liberal use of forcing medicines would be likely to prove injurious, and which can only be relieved by chalybeates, and other tonics.

Where it is proper to employ emmenagogues, they may be administered in any of the forms* here recommended.

ORDER V.

Women subject to, or labouring under a suppression of the menses, should carefully avoid all exposures to wet and cold, particularly in the feet, which parts ought to be kept not only dry, but warm.

Practitioners should be aware of the connection between suppression and pregnancy.

DYSMENORRHEA, OR DIFFICULT MENSTRUATION.

BESIDES the two deviations from the usual course of nature already mentioned, there sometimes occurs a third, viz. where menstruation, although not wholly suppressed, is nevertheless somewhat difficult, and accompanied with severe pains in the back, loins, and bottom of the belly.

This disease is supposed to be owing to a weak action of the vessels of the uterus, or spasm of its extreme vessels, and is to be obviated by chalybeates, warm bathing, both topical and general, together with the use of opiates, which should be employed as soon as the symptoms that denote its approach are apparent.

OF A CESSATION OF THE MENSES.

THE period of life at which menstruation ceases is always a very critical one to women, as the constitution then undergoes a very considerable change, and it not unfrequently happens, that chronic complaints then arise, which create much disturbance, and, after a time terminate fatally, if not counteracted.

R. Tinct. Helleb. Nig. 355. ----- Myrrh. 3j. -Lyttæ 3ij. M. Sumat ægra M. xxx. ter quaterve in die. Vel R. Tinct. Aloes Comp. 355. Castor. 3ij. M. Vini Ferri 3ss. Cochl. minim. j. ter die sumendum. Vel R. Tinct. Fuliginis Castor, āā Zss. M. Capiat Cochl. min. j. ter in die. Vel R. Rad. Rub. Tinct. 3 ss. Aq. Menth. Virid. 3jss. Tinct. Cinnam. C. 3ij. it. Haustus ter quaterve die sumendus. Vel

- B. Pulv. Myrrh. Compos. Jj. Ferri Ammoniati gr. v. Confect. Cort. Aurant. q. s. M.
- ft. Bolus bis in die capiendus. Vel
- R. Pilul. Galban. C.
 Ferri Sulphat. ää 3j.
 Extract. Sabin.
 Helleb. Nigr. ää 3j.
 Syrup. Zingib. q. s. M.
- ft. Massa in Pilulas xxxvj. distribuenda, quarum sumat æger iij. mane et vespere. Vel
- B. Ferri Carbonat.
 Pulv. Myrrh. C. āā 3j.
 Aloes Spicatæ. Extract. Jij.
 Sapon. Venet. Jss.
 Syrup. q. s. M.
- Fiant Pilul. xxxvj. Capiat iij. bis terve in die.

CLASS IV.

The menses seldom cease all at once, but for some time before their stoppage become somewhat irregular, both as to the periods and the quantity.

When they happen to disappear suddenly in women of a full plethoric habit, such persons should be careful to confine themselves to a more spare diet than usual; they should likewise take regular exercise, and keep their body open by a use of some mild laxative, such as the electuarium sennæ, the purgative quality of which may be increased, if not found sufficiently powerful, by adding a small quantity of powdered jalap.

Where the patient is sensible of a seeming fulness of the vessels, with giddiness and occasional pains in the head, small bleedings, by applying leeches to the temples, may likewise be advisable.

If ulcers break out in the legs, or any other part of the body, on a total cessation of the menses, they ought to be regarded as critical discharges, and should by no means be healed up without substituting some other drain by an issue.

Should any scirrhous or cancerous affection of the uterus take place on a stoppage of the menstrual flux, as sometimes happens, all that can be done in such a case is to have recourse to palliatives, such as opium, hyoscyamus, and conium, in the manner pointed out in the succeeding diseases.

ORDER VI.

TUMORES.

NCREASED bulk of a part with little or no inflammation.

SCIRRHUS AND CANCER.

A scirrhus is to be considered as the occult or primary stage of cancer, and is not an unfrequent consequence of inflammation when it has attacked, or occupied glands. The part becomes of increased size, is knotty, hard, and irregular to the touch, being however unattended with any discolouration of the skin, and acute lancinating pains are every now and then felt darting through the tumour. At length a tendency to cancerous ulceration becomes obvious.

A cancer is an ulcer of the very worst kind, with an uneven surface, and ragged and painful edges, which spreads in a very rapid manner, discharges a thin acrimonious matter that excoriates the neighbouring integuments, and has a very fetid smell, and which is usually preceded by a hard or scirrhous swelling of the part, if glandular.

The disease is most commonly confined to glands, and particu-

ORDER VI.

larly the testes and mammæ; but is nevertheless now and then to be met with in the uterus, as likewise in the face, and other parts, that are thinly covered with flesh, and which are at the same time a good deal exposed to external irritation, such as the lower lip, the angles of the eyes, the organs of vision, the alæ nasi, tongue, and penis. From a lodgement of soot in the rugæ of the scrotum, chimney-sweepers who have arrived at the age of puberty are very subject to a peculiar cancerous affection in this part, and first noticed by the late Mr. Pott.*

Cancer is most generally met with in persons advanced in life, and particularly in women about the period when the menses cease. The disease being often met with in unmarried females about this time of life, it has been thought by some that celibacy predisposes to the complaint. Women who have had no children, as likewise those who have had them, but not suckled them, are frequently affected with cancer. From several persons of one family having been afflicted with cancer, it seems as if there had been an hereditary predisposition, from some peculiarity or structure in these instances, to the disease. Climate appears to have some degree of influence in predisposing to cancer: in cold northerly regions, the disease is not only more frequent than in the southern parts of Europe, but seems likewise to be more intractable in its nature.

It has been observed by many surgeons that cancerous affections are most prevalent in persons of a scrofulous constitution.⁺

The experiments of Mr. Nooth‡ and others prove the nonexistence of specific cancerous matter. Mons. Alibert§ inoculated himself and some of his pupils with cancerous matter, and although in some instances inflammation of the part, and of the lymphatics proceeding from it occurred, yet nothing like scirrhus, or cancer succeeded.

A cancer arises most frequently from some external injury, such as a blow; but is now and then to be met with as the consequence of previous inflammation excited by other causes.

Irritation during the scirrhous state of a gland, without any wound, or breach of the skin, may be propagated to other glands, and these may take on a similar action with the gland first diseased, but absorption does not take place until the gland becomes ulcerated. When this is the case, the irritation from one gland to another goes on not only more rapidly, but absorption takes place from every part of the diseased surface.

A late writer || has offered it as his opinion that cancer is produced by hydatids. That these may be formed on a cancerous gland

* See his Chirurgical Works, p. 734.

† ---- Howard on Cancer.

---- Observations on the Treatment of Scirrhous Tumours on the Breast.

§ - Description des Maladies de la Pean.

--- Dr. Adams's Observations on Morbid Poisons.

cannot be disputed, but that they are generally to be met with, or are essential to the disease, cannot be admitted.

Cancer usually begins with a small swelling in the gland, unaccompanied by pain or any discolouration. It gradually increases both in size and hardness, in process of time is attended with lancinating pains, as if a sharp pointed instrument was entering the tumour, and with varicose swellings of the subcutaneous veins, together with an uneasy and painful sensation in the neighbouring parts. Sometimes it remains in this indolent and occult, or scirrhous state for a length of time, but in other instances, it proceeds on to suppuration with great rapidity, and forms an ulcer. Its progress will, however, depend much on the state of the person's constitution, and other like causes. It has been supposed that in proportion to the rapidity of the progress of any individual case, so is its degree of malignancy.

During the occult state of cancer, the pains recur at very irregular intervals, and are dependent upon causes, concerning which nothing satisfactory is known. If the disease is seated in the breast, and the female of such an age, that the catamenia have not altogether disappeared, she will usually suffer a considerable exacerbation of pain in the part about the times of their recurrence. The tumour will likewise undergo most likely a proportionally greater augmentation of bulk than during the same space of time at any other period.

When the tumour begins to form adhesions to the surrounding parts, and that the disease is in the breast, it is not uncommon to find one or more of the axillary glands on the same side of the body, somewhat enlarged.

As the disease approaches near the surface, the integuments which had hitherto retained their natural appearance, begin to look puckered, or as if they were drawn together in folds. From this cause, the nipple will be sometimes so retracted and sunk, as it were, in the surrounding parts, that its existence might be overlooked by a superficial observer.

When the disease has advanced further, the skin becomes inseparably united to the tumour beneath it, and in a little time more, it may be observed to have acquired a slight tinge of redness. The other characters of inflammation are also present, though some of them may be in an inconsiderable degree. After a time, the whole surface of the swelling puts on a purple shining appearance, and in this state it continues with but little change till ulceration is about to take place. From the great exacerbation which usually happens at this period, a degree of febrile irritation will often be excited in the system at large.

The superincumbent parts at length give way to ulceration, and the patient probably experiences a temporary relief from the diseharge of a small quantity of sanious, or ichorous matter. In general it is not until after some time, that the ulceration becomes deep and excavated; for under mild treatment it has been known ORDER VI.

to continue superficial for some months. Sooner or later, however, the ulcer assumes the true carcinomatous characters. It penetrates deep towards the more central parts, while at its circumference, the edges appear hard, and elevated. The surrounding skin puts on a livid aspect, and from the surface of the sore, there is a considerable discharge of an irritating corrosive quality. Matter of a true purulent appearance is hardly ever furnished by carcinomatous ulcers. The odour of the discharge impresses the organ of smell with a peculiar, but indescribable sensation.

If the ulceration be extensive it will be observed, that while one part of the sore is undergoing a sloughing process, another will be active in throwing forth luxuriant granulations of a loose and spongy texture. These changes appear sometimes to alternate with each other, upon the ulcerated surface, and in their further progression, give rise to considerable hemorrhages from the erosion of the vessels.

From the derangement which is occasioned in the functions of the lungs by the morbid condition of the parts, there gradually comes on dyspnœa attended by cough and some degree of emaciation, which symptoms are usually followed at no great distance by a fatal termination, and this frequently without any remarkable alteration in the external appearance of the diseased part.

Cancer of the breast is chiefly a disease of middle and advanced life: from forty to fifty years, is perhaps, the most frequent period at which it makes its appearance.

The female organ which is most likely to suffer from cancer, next to that of the breast, is the uterus, and like the former, it is a disease of comparatively rare occurrence before the period of life at which the catamenia usually disappear. The early symptoms of this complaint somewhat resemble those of polypus and prolapsus uteri: among them may be enumerated a sense of weakness, with pain or uneasiness in the loins, leucorrheal discharge, and a sense of bearing down. To these may be added weight and fulness in the region of the pelvis, with acute shooting pains across the cavity, and more or less of derangement in the functions of the chylopoietic viscera. There is also a pain in coitu, and on an examination with the finger, the os uteri is discovered to be partially thickened and indurated, with an increase of size in its aperture. . It sometimes happens, however, that the enlargement begins higher up in the cervix uteri, the os uteri remaining closed. In both cases the uterus appears to be situated lower in the vagina, than is usual in the healthy unimpregnated state, and when supported upon the finger, a sensible addition to its weight is to be perceived.

After ulceration has taken place, there will be a constant discharge of an offensive sanious matter from the vagina. If an examination be again instituted, the os uteri will be found more open, and with ragged irregular edges. Pressure upon these parts will now occasion some degree of pain, and a little blood will commonly be observed to come away upon the finger. About this time the vagina undergoes a considerable deviation from its natural structure; it becomes somewhat hard to the feel, and its rugæ cease to be distinguishable. At the superior part, it will frequently be affected with carcinomatous ulceration, communicated from the os uteri by the continuity of surface.

As the different functions of the body become more and more disordered, emaciation increases with rapidity. Frequent retching and vomiting, with torpidity or irregularity of the bowels arise, mental dejection and despondency ensue, and a sort of hectic fever is constantly present. Towards the latter period of the disease, if the ulceration of the vagina becomes extensive, there will frequently be an enlargement of the absorbent glands in the groin, and this sometimes arives to such a degree as to occasion œdema of the whole lower extremity. It seldom happens that the hemorrhage from the ulcerated parts is in so violent a degree as to prove fatal of itself.

The progress of scirrhus of the testicle is usually slower than where the disease occurs in other glandular parts, yet it is capable of being more or less accelerated, according to the degree in which the different causes of irritation, whether local or constitutional, are permitted to have influence. The tumour goes on gradually to increase in size, and is attended with nearly the same symptoms and appearances that have been described as appertaining to the cancerous breast. The acute darting pain is at first confined to the precise site of the swelling, but afterwards extends in the direction of the spermatic chord to the abdomen, and even up the spine and in the loins.

In process of time the shape of the gland becomes totally obscured, and nothing remains to be distinguished but the enlargement, which is remarkable on account of its weight, excessive degree of hardness, and its surface being studded more or less with protuberant inequalities.

When the disease begins to extend, it proceeds from the testicle to the epididymis, and thence by the lymphatic vessels of the chord, till it arrives at the lumbar glands. In this course there is produced great thickening and induration of the different parts through which it passes. An irregular or knotted feeling of the spermatic chord is another, and very striking effect, of the extension of the disease. Some time after the lumbar glands have been contaminated, derangement in the functions of the various neighbouring viscera are perceptible, and at this time a prominent tumour may be distinguished through the parietes of the abdomen, consisting of a cluster of these enlarged lymphatic glands. In process of time, cancerous ulceration of the testicle ensues, and in some instances is extended to the scrotum.

Scirrhosity of the prostate gland is a disease with which men far advanced in life are very apt to be afflicted, but particularly those who imprudently produce an excitement of the seminal vessels by annatural means, or onanism. After a time, sharp lancinating pains are felt darting through the gland now and then, the flow of urine becomes considerably obstructed, and dysuria, and occasionally tenesmus, with other distressing symptoms, arise.

At length ulceration ensues, and the patient sinks gradually under a state of misery and pain, or he is cut off by a total suppression of urine.

The cancer with which chimney-sweepers are sometimes attacked, generally begins in the rugæ of the scrotum in the form of a wart. This, from the itching and uneasiness it at first occasions, and from the part being frequently rubbed in the act of climbing and descending the chimneys, is often scratched and otherwise irritated: thus a constant stimulus is supplied in addition to the action of the soot on the part. If the head of the wart is picked or rubbed off, another is soon formed, and at length there is not only a horny crust, but a thickened base beneath, proceeding inwards, until a large fungus or a spreading ulceration is produced, which at length occasions the testicle also to become affected.

Cutaneous cancer is most frequently observed to occupy the lower lip, the angles of the eyes, the alæ nasi, and penis. At its commencement it usually appears under the form of a small preternatural enlargement, or elevation of the skin. Sometimes it is so hard to the touch and in consistence as nearly to approach to the nature of horn, while on other occasions, it will bear a much nearer resemblance to a common wart. In a few instances, it will put on the appearance of a small discoloured pimple.

Under whatever form the disease may first appear, a degree of surrounding hardness will invariably be found to take place. Some degree of shooting pain from time to time, is likewise experienced in the part. In many cases, ulceration seems to be materially accelerated by the accidental irritation of the patient's fingers, which are often, although unconsciously applied in the vicinity of the disease. Sometimes, however, a sort of scale is generated so as to form a covering to the little tumour, and this will be removed, and again be renewed several times in succession, before ulceration is perfectly established.

When the part has once arrived to a state of ulceration, it quickly puts on those characters of malignancy, which have occasioned it to be classed as a species of cancer. The surface of the sore, possesses, indeed, the common appearance of carcinomatous ulceration, and there is a discharge from it of sanious or other ulcerated matter. In cutaneous ulcer, it seldom happens that the lymphatic glands begin to enlarge or grow painful, till after the diseased part has been in a state of ulceration for a considerable time, which forms a striking point of difference between this disease, and that which has its seat in glandular structures.

Cancer of the tongue, like cutaneous cancer, seems to admit of a certain degree of variability in its appearance, which is, however, most commonly that of a small hard tumour, situated on the upper surface of the tongue, and at no great distance from its anterior ex-

82

tremity. The tumour usually possesses a firm connection with the subjacent parts, and before arriving at a state of ulceration, it is not unusual to see it attain a size equal at least to that of a common hazel-nut.

Another form under which this disease sometimes shows itself at an early period, is that of a little discoloured pimple, having a disposition to bleed very freely from the slightest causes; but there is likewise a third case, where carcinomatous ulceration suddenly breaks out upon the tongue without the part having previously suffered any morbid change of structure, or presented any unnatural appearance sufficient to attract notice.

The pain attendant on the disease in its different stages, though varying in degree, is yet always of that peculiar darting kind which belongs to cancer. When first complained of, it is only slight and partial, but gradually increasing in severity as the disorder advances, it will in time, extend so as to be felt both about the fauces and base of the skull. The disease may continue a long time even in an ulcerated state, without the health appearing to suffer very materially from it. The entire destruction of a great portion of the tongue will sometimes be produced by cancerous ulceration before death takes place, in consequence of the disease.

Cancer of the tongue is more frequently met with in those who are pretty far advanced in years than in subjects under the age of puberty.

Scirrhous tumours are often removed with perfect safety, and thereby prevented from degenerating into true cancers, when extirpation is not delayed too long; but after a tumour of this description has ulcerated, thereby assuming the carcinomatous character, and has afforded an opporturity for an absorption of the matter into the system, there is every reason to suppose that a complete cure can seldom, if ever, be effected; for although we remove the diseased part, still the virus will be likely sooner or later to show itself in some other glandular place. Under such circumstances, extirpation will, therefore, in all probability, be attended with no lasting advantage.

Sir Everard Home* has observed, that with respect to the internal structure and appearance of the breast affected with a scirrhus, if a section is made of such a tumour in an early stage, where the structure is seen to advantage, it puts on the following appearances. The centre is the most compact, harder to the feel, has a more uniform texture that the rest of the tumour, and is usually of the consistence of cartilage. This middle part does not exceed the size of a silver penny, and from this in every direction, like rays, are seen ligamentous bands of a white colour, and very narrow, looking in the section like so many irregular lines passing to the circumference of the tumour, which is blended with the substance of the sur-

See his Observations on Cancer.
 Mr. Fearon's Treatise on this Disease.

rounding gland. In the interstices between these bands the substance is different, and becomes less compact towards the outer edge. On a more minute examination, transverse ligamentous bands of a fainter appearance, form a kind of net-work, in the masses of which the new formed substance is enclosed.

In a further advanced stage of the tumour, the whole of the diseased parts has a more uniform structure : no central point can be distinguished, the external edge is more defined and distinct from the surrounding gland; and the ligamentous bands, in different directions, are very apparent, but do not follow any course that can be traced.

No regular distinction of structure can be made in parts affected with carcinomatous ulceration. In the centre, however, is a small irregular cavity, filled with a bloody fluid, the edges of which are ulcerated, jagged, and spongy.

When any gland has become enlarged, indurated, and shows a tendency to scirrhus, we should, from the earliest period, use our utmost exertions to discuss it if possible, or at least to prevent its further increase. Applications of a discutient and sedative nature should be had recourse to without delay; pressure of any kind should be guarded against, particularly from the stays, if the breast is the part affected; the bowels must be kept free and open by gentle purgatives, administered from time to time, and a cooling regimen be enjoined, cautioning the patient to abstain from all vinous and spirituous liquors, and from other stimuli of every kind.

It will at the same time be necessary to draw blood from the vicinity of the diseased gland, or glands, by means of several leeches, which operation we ought to repeat frequently. They should never be applied to the skin immediately covering the tumour, for ulceration has been known to have been greatly accelerated, when leeches have been suffered to draw blood from the surface of an inflamed scirrhus or cancer. By being applied in the neighbourhood every good purpose will be secured, and the danger of exciting a comparatively dormant disease, be avoided.

In the incipient stage of scirrhus, and in addition to the means just recited, blisters have sometimes been applied with the view of promoting a considerable serous discharge from the neighbourhood of the part. In a posthumous work* of the late Mr. John Howard's, and published by Dr. Gower, we are informed that the author was strongly of opinion, much may be done in all incipient scirrhous tumours by repeatedly blistering the part, having however premised the frequent application of leeches, the use of discutient and sedative applications, with occasional purgatives, and a cooling diet.

If blistering is ever thought of, this circumstance ought to be cautiously kept in view, viz. the skin which covers the tumour should be in an uninflamed state, and not have taken on the

* See Mr. Howard's Practical Observations on Cancer.

shining purplish hue of cancer, the excoriation being likely to heal kindly. If applied when the skin is in an irritable and inflamed state, it might tend to ulcerate the part, and prematurely bring on cancerous mischief, as happened in a case of scirrhous mamma which lately came under my inspection. The blister was applied by an ignorant pretender to a knowledge of curing such diseases; ulceration ensued, and spread most rapidly, whereby the unfortunate woman was soon destroyed.

Immersion of the body in a warm bath, by directing the circulation to the surface of the body, and increasing both the sensible and insensible perspiration from the cutaneous glands and pores, might perhaps be employed with some advantage in scirrhous tumours.

To allay pain and irritation, and probably thereby retard the progress of the disease, we may employ opium, which we may give internally, and likewise apply externally mixed with the different preparations of lead that we use as sedatives and discutients.*

If the means which have been pointed out, are not, after a fair trial, attended with the benefit and relief that were wished for, we may then recommend a slight course of mercurial unction, either immediately over, or in the neighbourhood of the diseased gland, together with small doses of the hydrargyri submurias internally, joined with antimony. In the early stage of the disease, a slight course of mercury, conformable to the plan just mentioned, and assisted by a decoction of vegetable substances which possess a diaphoretic effect, such as gualacum, sassafras, sarsaparilla, and mezereon, of which the decoction sarsaparillæ compositum is composed, has in some instances been attended with a good effect.

With regard to the use of mercury in scirrhous tumours, it is necessary however to mention, that, when either given internally or applied externally, it can only be of service in the first or early stage of the disease, when simple obstruction, and not altered organization, has taken place. By its tendency to hasten ulceration (a natural consequence of its action) it will be likely to prove highly prejudicial in all cases which are verging on cancer.

Hemlock is a medicine which, since the days of Stork, has been much employed in every stage of cancer, and there is reason to suppose sometimes with advantage. To derive this with the greater certainty, however, we should make use of it during the occult or

Vel

R. Spirit. Camphoræ 355. Aceti Distillat. 31 Liquor Flumb. Acet. 31. Tinct. Opil. 31j. M. R. Cerat. Plum. Superacet. Zi. Opii in pulv. trit. 3ss. M. ft. Unguentum.

Vel

R. Empl. Plumbi.

652

scirrhous state, and before ulceration has commenced. In administering hemlock we ought always to begin with a small dose, and so augment it gradually, till the patient experiences some little inconvenient effects on the head and stomach, such as nausea and vertigo, when the quantity is to be lessened, or the medicine wholly be desisted from for a short time. The extract is the most active preparation, and this may be given in pills of two grains each, in the number of from one to ten or twelve in the twenty-four hours.

Bella-donna and hyoscyamus are medicines of the same class with conium, and the timely use of these has sometimes proved advantageous in glandular tumours and indurations that are likely to become cancerous.

Where no advantage seems to be derived from any of the means which have been advised, but, on the contrary, the tumour is proceeding hastily on to ulceration, the only effectual remedy then left is the complete removal with the knife, not solely of the indurated part, but of the whole glandular substance of the breast so as to secure against a relapse; and this we should not fail to enforce most strenuously to the patient, provided the tumour is moveable and not attached to bony parts, and its local situation does not render the operation improper. If there be one or more enlarged lymphatic glands in the direction of the axilla, these are also to be cautiously removed.

The causes of the failure of operations for the removal of scirrhi, proceed either from the constitution having been already involved in those diseased actions which were local in their origin, or from the diseased parts not having been perfectly and entirely removed by the surgeon. All carcinomatous tumours ought therefore to be removed at an early stage when the usual remedies fail in arresting the disease, and in performing the operation, the surgeon should not be contented merely to dissect away the diseased part from its neighbouring connexions; but a portion even of these should be cut away, so as to secure the patient against a recurrence of the disease.

To destroy the living powers of the morbid growth in scirrhous tumours, and to effect its consequent separation from the sound parts which are immediately adjacent, caustic applications, and particularly those composed of arsenic, have been much employed by itinerants and quacks; but when we seriously reflect on the danger and uncertainty which necessarily attend their operation, they must be held cheap in the estimation of the profession, and a decided preference be given to the knife.

As the female breasts are liable to enlargements and indurations from external injuries, exposures to cold during a puerperal state, and such other causes as by inattention might possibly be mistaken for a scirrhus, it will certainly be necessary in all doubtful cases to scrutinize minutely into the rise of the tumour, the symptoms and appearances with which it is attended, and the progress bat it has made, in order that we may ascertain the real existence of the disease in question, previous to our having recourse to an operation.

Where this has been neglected, and the inflammation has proceeded on to suppuration and ulceration, we are then to endeavour to correct the foctur and acrimony of the discharge; to defend the adjacent parts from its effects; and to quiet the pain and lessen the irritability of the sore.

The first of these intentions is to be answered by washing the ulcer with the dephlogisticated muriatic acid diluted with three times its weight, or more, according to the irritability of the sore, and the smarting it occasions, as recommended by Dr Crawford; and then applying a carrot poultice, or one composed of an infusion of malt, oatmeal, and yeast, as directed under the head of Gangrene. The cataplasma carbonis (which is composed of about half a pound of the common bread poultice, with two ounces of wood charcoal in very fine powder) is another application which has likewise been found highly useful in sweetening fetid ulcers, and obtunding the acrimony, and may perhaps be preferable to the fermenting cataplasm, as this, by lying on the part some hours, becomes more offensive than the smell it was intended to correct.

The chardoal should be taken fresh from the fire, and powdered very fine as soon as cool; when it is immediately to be put into a bottle and corked, in order that it may not be exposed to the air.

The application of carbonic acid gas, or air in its elastic state, has been much used in the ulcerated stage of the disease, and often with a seeming happy effect, as we are informed by Dr. Ewart, of Bath,* who employed it agreeably to the following process:

The neck of a bladder was cut off, so as to make a circular aperture in it, of such dimensions as to correspond nearly with the size of the ulcer of the breast. A round hole of the same size was cut in a piece of soft leather, spread with adhesive plaster, and large enough to surround the ulcer ; the cut end of the bladder was introduced through the hole in the leather, and its edges folded back, and stuck to the plaster on the opposite side, forming somewhat of the shape of a round hat, the plaster resembling the rim, and the bladder, when distended, the crown. In order more effectually to cement the adhesion of the bladder to the plaster, and to make i air-tight, narrow circular strips of plaster were applied round their junction both inside and without. The large plaster was then fixed on the mamma, the aperture in its centre, with the bladder attached to it, being placed exactly over the ulcer, no part of which was touched by the plaster. A small orifice was made at the fundus of the bladder, sufficient to admit a tube of about a quarter of an inch diameter, which communicated with the top of an inverted cylinder,

* See his History of two Cases of ulcerated Cancer of the Mamma, one of which has been cured the other much relieved, by a new Method of applying carbonic acid Gas. suspended upon water, which cylinder was filled with carbonic acid gas. The bladder being closely squeezed, to expel from it the atmospheric air it contained, and the above-mentioned tube being inserted into the orifice formed to receive it, and tied by a ligature passed over the bladder, the inverted cylinder was pressed down in the water, so that the carbonic acid air was made to rush through the tube, and distend the bladder; the tube being then withdrawn, the orifice of the fundus of the bladder was tied, to prevent the escape of the carbonic acid air, which was thereby kept in contact with the ulcer. As often as the bladder collapsed, so as to show that much of this air had got out, it was filled in the same manner as before; and this operation was repeated sometimes twice, sometimes three times a day, according as it appeared necessary. A proof of this simple apparatus fully answering its purpose, was, that the bladder, when filled at night, was for the most part found to contain a considerable quantity of its air the following morning.

The second indication, of defending the adjacent parts from being acted upon by the acrimony of the discharge, is to be effected by the strictest attention to cleanliness, and by dressing or covering them with mild cerates, composed of calamine, or the superatcetate of lead: and

The third indication, of quieting the pain, and lessening the irritability of the sore, is to be answered by fomenting it with a decoction of poppies, and then applying a cataplasm of hemlock, as likewise by an internal use of opium or hyoscyamus at the same time.

If the part affected will admit of it, the tumour should be suspended, so as to keep it as easy as possible night and day. It should be kept neither too warm nor too cold, as both extremes would be injurious.

Henbane, nightshade, and others of the narcotic class, have also been employed in external applications as well as hemlock. When used in this way, the leaves may be boiled in milk, so as to form a decoction, sufficiently strong, and with this the part must be frequently fomented. The gastric liquor of graminivorous animals applied to putrid and cancerous ulcers, has sometimes been attended with benefit.

Applications of a caustic nature have been much used in the ulcerated stage of cancer, and they have been employed under a variety of forms; but their principal ingredients are well known to be either arsenic or the oxymuriate of mercury. The most noted are the Arundel powder, Guy's powder, and Plunket's powder,*

* R. Ranunculi Acris Fol. Flammulæ Vulg. ää Zj. Arsenic. Alb. Lævigat. Zj. Sulphuris Sublimati Jv. M. the last of which is a composition of crow's-foot, dog's-fennel, and arsenic. It is prepared and applied as follows: the crow's-foot and dog's-fennel being fresh gathered and bruised, the other ingredients are to be added, and the whole beaten into a paste. This is to be formed into balls, and dried in the sun. When used, they are to be powdered, mixed with the yolk of an egg, and applied, on a piece of pig's bladder, to the surface of the cancer. In this state the caustic is to remain, till the eschar separates spontaneously. When this remedy is used in cancers of the nose or lips, the greatest circumspection will be necessary, lest a portion of the arsenic should be swallowed.

A caustic composed of one ounce of powdered antimony and half an ounce of powdered arsenic, fluxed together in a crucible, and afterwards reduced to powder, was very extensively used by the late Mr. Justamond in his treatment of cancers, and often with a most happy effect. By an addition of powdered opium, this remedy may be reduced to any degree of mildness. Equal parts of white arsenic and sulphur form a caustic application that is very powerful.

A good method of using arsenic is by mixing about two or three grains of it with a drachm of pulvis calaminæ, and strewing a little of the powder on the cancer every day till the whole is destroyed and sloughs off.

Whenever caustic is applied, it will be necessary to give considerable doses of opium to allay the irritation and pain it occasions, and we should also use anodyne fomentations, composed of a decoction of bruised poppy heads.

Arsenic seems to possess in cancer, powers which are peculiar and distinct from those of other caustics. If applied to the skin it will not affect it; but if this is abraded, it will produce an eschar to a certain degree, but it will be superficial. When continued for any length of time, the eschar will not be increased, yet the parts beneath the eschar will be found sloughed to a degree and extent proportionable to the strength in which the mineral has been applied : in short, to accomplish this end in the application of arsenic, it is not necessary that it should be in contact with the whole of the part it is intended to destroy.

Arsenic, besides being applied externally in cancers, has likewise been administered internally, and sometimes with a seeming good effect. Where the practitioner is desirous of making a trial of it, he can give it in a solution, as mentioned under the head of Intermittent Fever. A poultice made with crumb of bread, and moistened with some of this solution, diluted to the proportion of one grain of arsenic to a quart, might probably prove a very good external application, as well as the former, which have been noticed.

A saturated solution of muriated barytes in doses of from three or four, to ten or twelve drops, twice a day, in any convenient vehicle, has been recommended by Dr. Crawford, in cancers and

6.5.6

scrofulous affections. In the early stage of cancer, it seems to have been frequently used with some advantage, but never in its last stage.

Some cases of cancer were published a little time back by Mr. Carmichael,* wherein he had employed different preparations of iron with some success, and which under a failure of other means may therefore be tried. For internal use, he is inclined to prefer the sub-oxyphoshate of iron to the carbonate, which like all the other salts of this mineral, answers best when given in small doses, and frequently repeated, and he thinks the best manner to exhibit this preparation, is to blend it with white of egg, and to add a small portion of pure fixed alkali, which will render the iron more soluble in the stomach, afterwards forming the whole into pills with a little powdered liquorice. When the carbonate of iron is employed, it may be given in doses of five grains, repeated every four or five hours. After trying a variety of cathartics for the purpose of obviating the costiveness which a course of ferruginous medicines is apt to occasion, Mr. Carmichael discovered that aloes answered the best, and moreover that this cathartic in combination with iron has a far greater effect than if given in a more considerable quantity alone. He experienced that half a grain of aloes, combined with four grains of the carbonate of iron in the form of a pill, and taken three times a day, was perfectly sufficient to keep the bowels free and open.

The preparations of iron which Mr. Carmichael had used externally in ulcerated cancers are the carbonate, the phosphate, oxyphosphate, acetate, and arseniate. He says, that the best mode of applying these preparations of iron possibly may be to blend them with water to the consistence of a thin paste, with which the surface of the ulcer should be covered, and the application in general be renewed in twenty-four hours. In occult cancers, he has used a solution of the sulphate of iron as an external application, and commonly in the proportion of an ounce of the salt to a pint of water; he prefers, however, the acetate of iron diluted with eight or ten times its weight of water. These embrocations are applied by means of folded linen, over which a piece of oiled silk should be placed to prevent the fluid from injuring the clothes. From the use of arseniate of iron Mr. Carmichael has also found considerable advantage. It has indeed been doubted, by some practitioners of eminence, if the cases reported by Mr. Carmichael, in which the preparations of iron have been successful, were truly cancerous.

We are told, however, by Dr. Denman,[†] that there is scarcely a class of medicines, in the Materia Medica, with some of which he has not made repeated trials in all the different stages of cancer,

* See his Essay on the Effects of Carbonate and other Preparations of Iron upon Cancer.

+ See his Observations on the Cure of Cancer, p. 77.

but the benefits derived from the use of any of them have been very little indeed, if compared with those obtained by the use of preparations of iron, and generally that all other medicines have been wholly unavailing.

The common effects of iron, when used in cases of ulcerated cancer, are a speedy mitigation of pain, an amendment in the appearance of the sore, and the correction of the fœtur, with a diminution in the quantity of discharge. Even in hopeless cases it renders the progress of the malady less horrible and distressing, we are told, than when it is treated in any other manner.

Carcinomatous ulcers of the tongue have been successfully treated by a course of the nitric acid. A case of this nature, where the ulceration was of considerable magnitude, is reported in the 141 No. of the London Medical Journal, which, after having resisted various remedies, was completely cured by nitric acid.* An opiate was given at night, and to prevent the acid from corroding the teeth it was directed to be sucked through a tube. In fourteen days after the exhibition of this medicine, healthy granulations were perceived to shoot out at the bottom of the ulcer, which gradually healed from this time, and in the course of three months, although half the tongue had been in a state of ulceration, it was perfectly healed. Nothing was applied to the diseased part but a lotion composed of extractum conii, spt. rectificatus et aqua pura, to which little or no efficacy was ascribed.

In cancerous ulcers of the face the expressed juice of the carduus tomentosus Linn. (the woody-headed thistle or friar's crown) has been employed with much advantage by the continental physicians, and particularly by Dr. Handel. He ordered his patients to anoint the parts affected with the fresh juice six or eight times every day, and he found that in the course of a fortnight it checked the progress of a most malignant cancer of the face, but it produced no relief whatever where the female breast was affected with that loathsome disease.

In the cancer scroti, to which chimney-sweepers are peculiarly subject, extirpation bids fair for effecting a complete cure, if done before the virus has seized the testicle, and the habit is tainted. A case of this nature some time ago came under my care, in which the diseased part was removed by ligatures; the patient having been, some months before his application to me, discharged from the Winchester hospital, for refusing to submit to an extirpation of the part with a knife, to which, undoubtedly, a decided preference was due. The cure, however, proved as complete a one as I ever witnessed, although the case was somewhat deplorable, the patient being far advanced in life, and much emaciated by disease, pain, and poverty.

> * R. Acid. Nitric. Dilut. Ži. Mellis Žij. Aq. Purz Oij. Capiat Cochlear, iij. szepe in die.

In every species of open cancer, the air should be excluded as much as possible; a covering of double oiled silk may therefore be applied over the dressings.

A new process by mechanical pressure has lately been suggested, and indeed practised with some success, for the cure of scirrhus and cancer by Mr. Samuel Young,* and the means employed by him to effect the pressure, have been plaster straps, sheet lead forming shields of various thickness, tin plates, linen compresses, and the use of appropriate rollers. The strength of the application is to be progressive, commencing in most cases with the use of straps only, in some by single, and in others by double layers. The force of their application controlled by the existing circumstances, and the sensations of the patient. Scirrhus of the breast may be specifically compressed by the use of the pressure plates, and the adjustment of the linen compress, including at the same time a general pressure of the whole. In cases of open cancer, the wound is to he filled with powdered chalk, and the surface well dusted with hair-powder, after which the pressure is to be applied as in the case of scirrhus. Irritable parts should be defended by some goldbeater's skin. The best composition for the straps was found by Mr. Young in equal parts of common strengthening and soap plasters, mixed and spread somewhat thinly on linen.

The plaster should be uniformly smooth; and in the application of the straps, which ought to be long and commanding, it is of the first importance that all wrinkles should be avoided, and that an equal surface of resistance should be given. In the direction of specific pressure on the diseased part, all sorts of partial stricture ought to be avoided.

The effects produced by Mr. Young's plan of treatment are certified by some other practitioners who have been eye-witnesses to it, that there is a very rapid stop put to the ravages of the disease, whether in a state of scirrhosity or ulceration; the discharges are gradually lessened, and from being of a most acrimonious kind, become bland and salutary. Besides, there is evidently a gradual decrease of the tumefaction and induration, and the whole not only assumes an appearance of amendment, but a promise of recovery. These are indeed very great advantages.

In a case which lately occurred at the Middlesex Hospital, Mr. Young's plan of treatment was adopted, and was found to have exceeded the expectations of the most sanguine.

FUNGUS HÆMATODES OR MEDULLARY SARCOMA.

A DISEASE has of late attracted the attention of some surgeons, and has been pretty generally classed, and treated as a cancerous

* See Cases of Cancer and Cancerous Tendency successfully treated by Mr. Samuel Young, Surgeon. affection in whatever parts of the body it may have been known to occur; but although in its history it has some analogy to cancer, still its symptoms and appearances on dissection are so different from those of cancer, that it cannot, I think, with propriety, be considered as a disease arising from the same morbid alteration of structure. By some writers,* it has been named the Fungus Hæmatodes; by others,† the Medullary Sarcoma: and others again, have given it the appellation of Spongoid Inflammation. Mr. Burns,‡ who has adopted the latter name, mentions it as appearing only in the superior and inferior extremities; but this probably from his not having met with any other cases of it; whereas, the other writers describe it as occurring likewise in the ball of the eye, testicle, liver, lungs, uterus, female breasts, and other parts.

The progress of fungus hæmatodes, as well as of cancer, is generally slow. When ulceration has taken place, neither of them discharge a purulent matter, but a thin fetid ichor, and occasionally they bleed profusely. They both sometimes assume a fungous appearance, and during their progress contaminate the absorbent glands, which are in the course of circulation : they are also equally destructive, communicating the disease to the neighbouring parts, whatever the nature of these may be, whether cellular membrane, skin, muscle, periosteum, or bone.

Fungus hæmatodes is generally a disease of early life, whereas cancer is usually confined to those who are advanced in years. Cancer, moreover seems to be confined to a very few organs of the body, and to a few textures, whereas fungus hæmatodes has been detected in parts where no true scirrhous structure has been ever met with.

On dissection, fungus hæmatodes presents a very different series of phenomena from the scirrhous tumour. When it appears on the external parts of the body, and has not yet acquired a considerable bulk, instead of being hard and unyielding it is soft and elastic, and has a tolerable equal surface. Its form, when removed from the body, is accurately circumscribed, having generally a distinct covering of condensed cellular membrane. In place of the hard fibrous looking substance (the principal component part of scirrhous tumours) the morbid growth in fungus hæmatodes consists of a soft pulpy matter, which mixes readily with water, and is somewhat hardened by acids, and by being boiled in water. It has been compared to medullary matter in consistence and colour. When the skin or covering of fungus hæmatodes has been eroded in the progress of the disease, instead of the morbid growth being destroyed by ulceration, a fungus arises from it, and the tumour seems

^{*} See Practical Observations on Surgery, by Mr. Hey, of Leeds, 1803.

General Observations on Fungus Hæmatodes, by Mr. J. Wardrop, of Edin-

⁺ See Surgical Observations, 1804, by Mr. Abernethy.

⁻ His Dissertation on Inflammation.

to increase more rapidly in bulk. If the fungus hæmatodes is not interrupted in its progress, both the original tumour, and the fungous mass growing from it, attain a considerable size, and the fungus, which is of a dark red or purple coloured mass, of an irregular shape and of a soft texture, is easily torn, and bleeds profusely when slightly pressed, or otherwise injured.

A want of success has generally attended all efforts in the cure of fungus hæmatodes, in whatever part of the body the disease has existed. One successful case of it came, however, under my care some years ago, during my residence at Guildford, in Surry.

The patient was a man of about forty years of age. The fungus had attained the size of a small cauliflower, and at times bled profusely. It had been of some months standing when I first saw it, was of a deep red or purple colour, discharged a fetid ichorous matter, and was seated in the left hypochondrium. The tumour and excrescence were removed by one or two applications of arsenic reduced to powder, and combined with sulphur and opium, and the wound healed up kindly in due time by the common and usual dressings. About a year after the man was carried off, as I have since understood, by some complaint seemingly unconnected with his former disease.

Where the fungus has a narrow pedicle, and we are enabled to apply a ligature with tolerable ease, possibly it may be most advisable to resort to it in the first instance, taking care to make it only of such tightness, as not to cut the vessels, but merely impede their circulation. When the fungus with the surrounding ligature falls off, should any slight hemorrhage ensue, a saturated tincture of galls or some other styptic may be employed to suppress it. Should the surface show any disposition to renew the fungus, the part may be sprinkled with arsenic combined with opium as before mentioned, which application may be renewed a second time after the slough is thrown off, if requisite.

OF BRONCHOCELE.

This disease is marked by a tumour on the forepart of the neck, and seated between the trachea and skin. In general, it has been supposed principally to occupy the thyroid gland.

It is a very common disorder in Derbyshire, but its occurence is by no means frequent in other parts of Great Britain, or in Ireland. Among the inhabitants of the Alps, and other mountainous countries bordering thereon, the Valois, the Volteline, at Lucerne, Berne, Fribourgh, in some parts of Piedmont, in the valleys of Savoy and at Milan, it is a disease which is very often met with, and is there known by the name of Goitre. The cause which gives rise to it, is by no means certain, but by some writers it has been attributed to a use of snow water.

From its having been observed that the inhabitants of districts

abounding with saline and mineral springs are more frequently affected with diseases of this sort than persons living in other situations, it has been supposed, that the waters descending from these mountains with which the dissolved snow mixes itself, may also be impregnated with some saline or mineral ingredients capable of producing this singular affection in the throat.

Dr. Saunders observes,* that snow water has long lain under the imputation of occasioning those strumous swellings in the neck, which deform the inhabitants of many of the Alpine valleys; but that this opinion is not supported by any well-authenticated indisputable facts, and is rendered still more improbable, if not entirely overturned, by the frequency of the disease in Sumatra, where ice and snow are never seen; and its being quite unknown at Chili and in Thibet, though the rivers in these countries are chiefly supplied by the melting of the snow with which the mountains are always covered. Certain experiments have moreover proved that the water of dissolved snow is, perhaps, the purest of any which can be procured.

The disease in question is evidently of too local a nature to be attributed solely to an habitual use of snow water, nor can it be brought on by using water impregnated with calcareous earth, as some have imagined ;† for the same effects are not uniformly produced where such water is used. A predisposition to bronchocele is, I think, often entailed by parents upon their children, as well as that glandular affection known by the name of scrofula; which fact is corroborated by the strongest evidence, as I know a family consisting of seven, all of whom were attacked with it before they arrived at the age of puberty; the father having been afflicted with it at an early period in life. This family resided at Crondall, in Hampshire, and were the only persons in the place who laboured under it. The predisposition to the disease must, therefore, have been entailed on the children by the parent. Where we meet with the disease in particular districts, may we not therefore with good reason attribute its frequency of occurrence rather to the inhabitants of those regions being somewhat secluded from the rest of mankind, and intermarrying among each other, thereby entailing the predisposition to it on their offspring, than to any peculiarity in the artieles used for diet? See Cretinism.

In those situations in the vicinity of mountains, where the discase is found to be endemial, it has been attributed by some to a peculiarity in the air, and it has indeed been found more generally prevalent among the lower class of people, and those who are most exposed to the unguarded influence of the weather, and various changes that take place in the air of such situations.

The swelling in bronchocele is at first without pain, or any evident fluctuation, and the skin retains its natural appearance; but

* See his Treatise on Mineral Waters.

+ - Coxe's Account of Switzerland.

BRONCHOCELE.

as the tumour increases in size, it grows hard and irregular, the skin acquires a yellow colour, and the veins of the neck become varicose; the face is subject to flushings, and the patient complains of frequent head-aches, and likewise of pains darting through the body of the tumour.

When the disease is of long standing, and the swelling considerable, we shall find it, in general, a very difficult matter to effect a cure by medicine or any external application ; and it might be unsafe to attempt its removal with the knife, on account of the enlarged state of its arteries, and its vicinity to the carotids ; but in an early stage of the disease we may often be able by the aid of medicine to effect a cure, particularly if assisted by frequent frictions over the tumour.

Bronchocele has by some practitioners been supposed to be a dropsical affection of the thyroid gland; and it is true that a great number of capsules filled with water have in one or two instances been found in it on dissection, but in general no such appearances are to be observed. In two cases examined by Mr. Benjamin Bell, this gland was evidently much diminished in size from the compression of the tumour, which was chiefly composed of condensed cellular substance, with effusions of a viscid brown matter in different parts of it. To me the tumour appears to be of a steatomatous nature.

Although some relief has been obtained at times, and the disease probably somewhat retarded by external applications, such as blisters, discutient embrocations, and saponaceous and mercurial plasters; still, a complete cure has seldom been affected without an internal use of medicine, and that which has always proved the most efficacious is burnt sponge. The form under which this is most usually exhibited is that of lozenge. Many persons labouring under bronchocele have been cured by this remedy, some of whom began to suffer much, and to be seriously alarmed on account of the difficulty of deglutition and respiration, with which their complaints were attended; but whether it cures in a shorter space of time by being administered in the form of a lozenge, so as to allow of its gradual solution, in preference to being swallowed at once, is a point not yet fully ascertained.

Dr. Cheston, of Gloucester, has found burnt sponge to succeed in various cases when employed agreeably to the annexed formula,* and subject to the following regulations, which appear to be an improvement on the methods recommended in the Coventry receipt under the sanction of Dr. Bates.[†]

When the tumour appears about the age of puberty, and before its structure has been too morbidly deranged, a pill, consisting of a

+ See the Pharmacopœia Chirurgica, p. 139.

* R. Spongiæ Ustæ 3ss. Mucilag. Acaciæ Gummi q. s. Fiat Trochiscus. grain or two of hydrargyri submurias, must be given for three successive nights, and on the fourth morning a saline purge. Every night afterwards for three weeks, one of the troches should, when the patient is in bed, be put under the tongue, suffered to dissolve gradually, and the solution be swallowed. The disgust at first arising from this remedy soon wears off. The pills and purge are to be repeated at the end of three weeks, and the troches had recourse to as before; and this plan is to be pursued till the tumour is entirely dispersed.

It appears to me, that we should stand a better chance of effecting both a speedier and more certain cure by administering the remedy more frequently than is here recommended by Dr. Cheston, and likewise in more considerable doses than are contained in the Coventry receipt;* for instances have occurred, where one lozenge was taken even twice a day for a length of time to no purpose; but when the number was increased to three, a good effect was soon evident.

The formula inserted below,[†] is the preparation of calcined sponge, which I have been in the habit of employing, and generally with the desired success. Care must be taken that no more syrup be used than is absolutely necessary to make the dry ingredients cohere; for which reason, it must be added slowly, and the mass must be well beaten. The lozenges are to be dried before the fire on a plate that has been slightly oiled, to prevent them from sticking, and must be kept in some vessel tied over with bladder. One of them is to be placed under the tongue morning and night, so as to admit of its gradual solution; and if after a short time no apparent benefit seems to be derived, the same may be repeated thrice or even four times a day.

Sulphurated potash dissolved in water (in the proportion of thirty grains to a quart daily) is a remedy which has been employed by Dr. Richter with success in some cases where calcined sponge failed. Occurrences of this nature will rarely happen, however, if the disease is counteracted in time.

We are informed by the Rev. Joseph Townsend, in his Guide to Health, that the disease is very frequent in the vale of Pewsey, and that during thirty years he never failed to cure it in all those who applied to him for advice. He mentions, that he formerly gave lozenges of burnt cork, burnt sponge, and pumice-stone, in equal parts, similar to Dr. Bates's Coventry remedy, and always found

* The quantity of calcined sponge in each bolus is only ten grains.

† Ro. Spongiæ Ust. 3vj. Pulv. Gum. Acaciæ 3j. Zingih 7se

Syrup. Simpl. q. s. M.

ft. Massa in Trochiscos duodecim distribuenda quorum uuus detineatur sublinguam, donec liqueseat.

ORDER VI.

QUINEA-WORM.

this sufficient without any other medicine or application; but latterly, considering that it is the alkali of these lozenges which combines with the fat collected on the thyroid gland, and making a soap, he has confined himself wholly to burnt sponge, which abounds with soda.

Whether burnt sponge administered in the form of lozenge, or swallowed at once, acts locally, and if it acts locally, whether it is conveyed to the thyroid gland by means of absorbents not hitherto discovered; or whether the thyroid gland is a mucous gland, and is stimulated to excretion by the action of this medicine on the neighbouring parts, has not been ascertained. Such theories have however been suggested.

From the remedy in question having been so frequently employed in scrofulous cases with advantage, I am induced to suppose that its effects are by no means of a local nature.

It has been observed, under the head of the last-mentioned disorder, that the sodæ subcarbonas being the basis of burnt sponge, is now frequently employed instead of it, and it is indeed a more active medicine. In bronchocele it may likewise be substituted instead of calcined sponge, and may be made up into lozenges in the same proportion and manner as has been advised with the latter.

In this complaint, galvanism and electricity may possibly prove beneficial, if employed as auxiliaries.

A case is recorded in the 13th volume of the Medical and Physical Journal p. 13, which resisted a long-continued course of burnt sponge, and was at last removed by a slight mercurial course of hydrargyri submurias. Under a failure of the means which have been mentioned, it may therefore be right to make a trial of the latter, directing a small quantity of the unguent. hydrargyr. fortius likewise to be rubbed in over the diseased part every night, as friction is to be considered as a powerful auxiliary.

DRACUNCULUS, OR GUINEA-WORM.

This disease consists in a small round worm, very much resembling the string of a violin, and of a white colour all over, except the head, which is black, that is discovered in different parts of the body, immediately between the muscles and cellular membrane. The arms, legs, and thighs, are however the most general scats of it, in which parts it is often found, of the length of one or two feet.

It is a disease chiefly to be met with among negroes that are brought from the coast of Africa, or sailors who are lately returned from thence, and has generally been supposed to arise from drinking or bathing in the waters of stagnant ponds or wells, where the animalcules or embryo worms are deposited. It is said also to be a

LOCAL DISEASES.

common complaint at Bombay, and all over that part of the coast of India,* particularly during the rainy season.

Mr. M'Gregor reports, in his Medical Sketches, that this malady prevailed very much on the voyage from India to Egypt, both among the troops and seamen; and it was only by separating the sick from the sound, and by a very strict attention to cleanliness, ventilation, and fumigation, that he was able to arrest its progress. He by no means, however, attributes its appearance to the water which was drank, as this came from different quarters, Bombay, Ceylon, and Madras; for the officers of the 88th regiment, as well as the artillery, drank the same water, he mentions, and yet escaped.

It is obvious, therefore, that the embryos of the worm must have punctured through the skin, and lodged in it among the men, previous, probably, to their embarkation.

Intestinal worms, possibly, may be produced by an internal use of certain waters, or mucilaginous vegetables, but that those in question can arise from such a cause, cannot readily be admitted; for after being received into the stomach, by drinking the water in which they are contained, they must become mixed with the chyle, enter the blood in a living state, and finally be deposited in the cellular membrane and interstices of the muscles, to be afterwards hatched, and produce the living dracunculi. In my opinion, they can only be caused by the embryo worms insinuating themselves into different parts of the body, and having formed a nidus, in due time acquire a considerable size. Several persons being exposed to their influence may become diseased, and induce us to suppose that the complaint is of an infectious nature.

The patient is usually sensible of an itching in the part or parts at first, and on a narrow inspection, a small bladder or blister may often be observed. The Guinea-worm does not produce, however, any acute pain, until it is near a state of maturity, at which period, the part in which it is lodged becomes swelled, inflamed, and very painful to the touch, and bears a strong resemblance to a boil, which is not much disposed to suppurate. The tumour, after having remained in an indolent state for a considerable length of time, breaks at last, and then the head of the worm may be perceived protruded from the orifice, which continuing to push a little forward every day, may at last be laid hold of with ease.

No injurious consequences attend on the disease when properly treated, although, when the inflammation is very considerable, there is often much fever present; but by breaking the worm, from being in too great a hurry to extract it, large abscesses and ill-conditioned ulcers are sometimes formed. In a few instances, mortification has ensued, and very large sloughs have been cast off; alarming hemorrhages have also occurred. Frequently after extracting one worm from a patient, a second, or third, or even a

* See No. XLII. of the Edinburgh Medical and Surgical Journal, p. 151.

ORDER VII.

НЕАВ-АСН.

fourth will appear; and after getting one out of the leg, another may be observed in one or both hands, or in the other leg.

While the tumour remains in a hard indolent state, it will be necessary to keep an emollient poultice constantly applied to it, in order to bring it to a speedy and proper suppuration. When it breaks, and the head of the worm protrudes so far as that it can be laid hold of with ease, a piece of cotton rolled up like a quill, is then to be tied to it, and as it advances, it is to be daily twisted gently round, until the whole is extracted, using at the same time the greatest precaution that it may not be broken. The wound is then to be covered with dry lint, over which is to be laid a pledget of tow, spread with the ceratum resinæ.

We are informed by Mr. M'Gregor that the native practitioners are much more successful in getting out the worms than Europeans. After long feeling with their fingers for the body of the worm, they make an incision as nearly as they can judge over its middle, and pulling the worm by a duplicature of it, draw out both ends at one time.

In the treatment of the Guinea-worm mercurial ointment has been rubbed on the parts affected by some surgeons, and electrical shocks have been passed through the tumours, but without any good effect. An internal use of medicine is necessary only where the inflammatory symptoms run high, and then cooling purgatives with the rest of the antiphlogistic plan must be resorted to. We are told by Dr. Chisholm* that an internal use of mercury is highly necessary, and in order to destroy the insect or its ova, the remedy must be employed so as to pervade the system. In the many cases which came under my care during my practice in the West Indies, perfect cures were, however, effected without the use of mercury.

As the malady has been said to spread from a neglect of cleanliness, the greatest attention should be paid to ventilation, and frequent washings and fumigations, in all situations where it makes its appearance. Those who may be unavoidably exposed to its influence, should bathe often in the sea or some river.

ORDER VII.

DOLOROSI. PAINFUL AFFECTIONS.

CEPHALALGIA, OR HEAD-ACH.

THIS affection is, in some instances, general over the whole of the head; at other times it is confined to a particular side; and now and then cases occur, where the pain occupies so small a part, that it

* See the Edinburgh Medical and Surgical Journal, No. XLII.

may readily be covered with the end of the finger, which has been called Clavis Hystericus.

The causes which give rise to the head-ach are most usually indigestion, foulness of the stomach, the hinderance of a free circulation of blood through the head, long exposures to the sun, translations of gouty and rheumatic matter from other parts of the body, the stoppage of some long-accustomed evacuation, inebriety, and lastly, too great a determination of blood to the head. Head-ach is, however, more frequently a symptomatic affection than a primary one, and often arises in consequence of a fever, or of hypochondriasis, hysteria, or some other nervous disease.

The symptoms which attend on a pain in the head, usually vary according to the cause which has produced the complaint.

Where a head-ach is symptomatic of some other disease, it will readily cease on a removal thereof, as in the case of fever. Where the pain comes on suddenly, is acute, and attended with a noise in the ears, giddiness, and a loss of speech, it denotes an attack of apoplexy or palsy. When it arises in hypochondriacal or hysterical persons, is very acute, and accompanied with much throbbing of the temporal arteries, it is apt to terminate in madness. A headach proceeding from some fixed nervous affection, is difficult to be removed entirely, and the patient is liable to frequent returns of it.

Between the head and stomach there is a great sympathy; wherefore it happens, that where there is a foulness in the stomach, the head is frequently affected with pain. Where such a cause is apprehended to exist, it will by all means be advisable to give a gentle emetic; and if any costiveness prevails, this should be removed by some proper laxative.

Where the disease proceeds from an over-fulness of the vessels, or from too great a determination of blood to the head, a proper quantity may be drawn off by opening the jugular vein on the side most affected, or by the application of leeches to the temples; the patient afterwards taking care to use a spare regimen, to keep his body perfectly open, and to wear nothing tight about his neck. Those who are of a full plethoric habit of body, and who are troubled with severe and frequent attacks of the head-ach, will act prudently in having recourse to scapulary issues. To alleviate the pain at the time, linen cloths wetted in vinegar and water, or in camphorated spirits, may be applied to the forehead and temples.

When a head-ach arises from a translation of gout or rheumatism from some other part, it will be advisable to excite a slight inflammation in the extremities, by the application of small blisters, and at the same time to open the body by administering some stomachic purgative, as the tinctura rhei composita.

If a venereal taint is the cause of the head-ach, recourse must be had to mercury, as advised in syphilis.

In the head-ach which arises as a consequence of some nervous

TOOTH-ACH.

ORDER VII.

affection, the most proper medicines will be valerian, castor, assafætida, and æther, together with cinchona bark and steel, which may be administered as recommended in hypochondriasis, hysteria, and dyspepsia. Rubbing the temples-from time to time with a little æther may also have a good effect.

The habit is to be rendered at the same time more robust by gentle and regular exercise every day in the open air; by a diet consisting chiefly of animal food with a moderate quantity of wine, and by great regularity as to the hours of rest and rising, and likewise of meals.

Where a head-ach is attended with great pain, long want of rest, and a slight delirium, we may venture to give opiates in a considerable dose, provided proper evacuations have been premised.

Should we have reason to suppose that the head-ach has proceeded from a stagnation of serum in the vessels, or on the membranes of the head, perpetual blisters, issues, and mercurial purges, will then be necessary; and along with these we may employ errhines, such as the pulvis asari compositus.

In periodical head-achs, we are informed by Dr. Fowler, of Stafford, that he experienced the most happy effects from giving the solution of arsenic, as mentioned in the treatment of intermittent fevers. The best way in such cases will be, to begin with about three drops repeated twice a day, and so to increase the number gradually to eight or ten.

ODONTALGIA, or TOOTH-ACH.

THE tooth-ach consists in an acute pain in one or more of the teeth; but most generally it originates in one, and from that is diffused to the adjacent parts.

A caries of the tooth itself, acted upon by different irritating causes, such as the application of cold, or some acrid matter, is the most usual cause of this complaint; but in some cases it would seem to proceed from a rheumatic affection of the muscles and membranes of the jaw; and here the whole side of the face will be affected. When it takes place in pregnancy, it is to be considered as arising either from an increased irritability or from sympathy.

It may be presumed, that the acrid matter which occasions the tooth-ach, is produced by some vice that originates in the tooth itself. In some instances the caries appears first upon the external surface or enamel of the tooth, in one or more spots which are superficial; but in others it commences in the internal surface, or bony part: the former is, however, by far the most frequent. The caries, by spreading and corroding deeper, at length penetrates the substance of the tooth; and the external air, and other matters, getting into the cavity, stimulate the nerve, and thereby excite the tooth-ach.

The most effectual cure for this disease is extraction of the carious

CLASS IV.

tooth; but as this in some cases may not be advisable, and in others might be strongly objected to by the patient, it will often be necessary to substitute palliative means.

To relieve the urgency of pain, in those cases where there is an opening made into the substance of the tooth by the caries, it is usual to introduce either cotton impregnated with substances of a caustic nature, such as the essential oil of cloves, cajeput, nutmeg, &c. together with sulphuric or other mineral acids, or a small pill composed of opium and camphor. In some instances, the actual cautery has been employed to destroy the sensibility of the nerve.

To prevent a return of the pain when it has ceased, the hole in the tooth should be widened within by a proper instrument, and then be stopped with leaf gold, or leaf lead, by which operation it may often be preserved for many years without any further inconvenience to the person.

These are the remedies and means to be made use of when the disease is confined to a single tooth; but when the neighbouring parts become likewise affected, or there is no access for such an application to the nerve, in consequence of the tooth having no cavity in it, other measures are to be adopted.

Exciting an irritation in the neighbouring parts, by means of blisters applied behind the ears, or by rubbing the jaws with some kind of rubefacient liniment,* and afterwards keeping them warm with flannel, has often afforded much relief, in cases where the pain is somewhat diffused.

Promoting an increased excretion from the salivary glands, by means of pungent masticatories, such as horseradish, scurvy-grass, ginger, and pellitory-root, has likewise been adopted in similar cases with much advantage.

In those rheumatic affections of the maxillæ, to which many persons are subject under certain states of the atmosphere, and in which the pain is not confined in any one tooth, but occupies the whole jaw, the pyrethrum has often been peculiarly useful. When the tenderness or tumour of the gums renders the mastication of the root impracticable, a piece of lint, moistened in the tincture, prepared as below,† may then be applied to the most painful part, renewing it as the occasion may require; or the pill here‡ advised, may be held in the mouth until dissolved.

* R. Liniment. Ammon. Fort. $\overline{z}j$. Vel R. Spirit. Camphoræ $\overline{z}j$. Liquor. Ammon. $\overline{z}iij$. Essent. Ol. Bergam. M. x. M. († R. Pulv. Spirit Infund. p Po Cam Ol. Fort. Tince Fiat Tin

R. Pulv. Rad. Pyrethri 3x. Spirit. Rectif. Oj.
Infund. per dies decem et Cola. Postea adde Camphoræ 3j. Ol. Rorismarin. 5ss. Tinct. Opii 3j. M. Fiat Tinctura.

R. Pulv. Rad. Pyrethri Zj. Mucilag. Gum. Acaciæ q. s. M. Fiant Pilulæ xij. Washing the teeth every morning with a soft brush or piece of sponge, dipped in clear water; frequently removing the tartar from off them; and making use of some absorbent testaceous powder,* reduced to a very fine consistence, twice or thrice a week, are the best means for preserving the teeth. Where the patient is of a scorbutic habit, and the gums inclining to softness and sponginess, they may be washed now and then with what is here† advised.

Charcoal reduced to a fine powder is an excellent dentrifice, and by washing the mouth with a little of it diffused in water, it immediately takes away the bad smell from decayed teeth. A lump of the charcoal should be put a second time into the fire till it is red-hot; and when it becomes cool again, the external ashes are to be blown off, and it is to be immediately reduced to a fine powder in a mortar, and kept close stopped in a phial for use.

Tinctures composed of mineral acids diluted, and concealed under various artifices, and gritty substances, tinged of divers colours, are vended in the shops under pompous names, as dentrifices; but although they give a whiteness to the teeth, they nevertheless prove highly pernicious to the enamel, and ought therefore to be used with great caution.

FACIEI MORBUS NERVORUM CRUCIANS, OR PAINFUL AFFECTION OF THE NERVES OF THE FACE.

THIS is one of the most painful chronic complaints to which the human frame is subject; and although of rare occurrence, still practitioners have now and then the misfortune to meet with it, and to deplore the severe sufferings of the patient, and the inefficacy of any aid from medicine. It is the Trismus Dolorificus of Sauvage, or Tic Douloureux, by which name it is vulgarly known; but as the one which has been applied to it by a late writer‡ is more accurate and expressive of its real nature, I have been induced to adopt it. The term Neuralgia has been employed by a French nosologist of the present day, which indeed indicates with accuracy and precision the leading characters of the disease, and is at the same time consistent with a correct and philosophic nomenclature.

The late Dr. Fothergilly seems to have been the first author who noticed the disease; since which we have been furnished with some remarks on it by Dr. Haighton, in a paper inserted in the

‡ See a Systematic Account of this Disease by S. Fothergill, M. D.

§ Medical Observations and Inquiries, vol. v.

* R. Bol. Armen. Corn. Calcinat. āž zij. M.

+ R. Tinct. Cort. Cinchonæ Zij. _____ Myrrh. Zss. M. Medical Records and Researches, as likewise by Darwin in his Zoonomia. By some it has been supposed to be owing to a cancerous acrimony, but we may with greater reason attribute it to a diseased state of the nerves of the face or their covering. Its true cause has not however been satisfactorily ascertained, but it is well known that the several ramifications of the second branch of the fifth pair of nerves are the parts chiefly affected by it.

The most frequent seat of the affection is the nerves over the cheek-bone, just below the orbit ; the alæ of the nose, upper lip, teeth, and gums. When this is the case, it will be found to proceed from the second branch of the fifth pair of nerves, the superior maxillary nerve, which passes through the foramen rotundum, and whose branches are chiefly distributed to those parts. Sometimes the forehead and temple and inner canthus of the eye, and even the globe of the eye itself, are first affected, from the first branch of the fifth pair, the ophthalmic branch being the subject of the disease: and as there are some cases recorded in which the patient suffered much from an effusion of tears, it might probably arise from that branch of the ophthalmic which goes to the lachrymal gland, being the seat of the disorder. When the lower jaw and tongue are affected in addition to the parts already named, the third branch of the fifth pair, or lower maxillary nerve, is diseased. Perhaps as frequently as any of these nerves, is the portio dura of the seventh pair diseased; it gives off branches to most parts of the face, and they communicate with several of those of the fifth pair. The distinguishing mark of its being affected is, that besides the parts already enumerated, we find pain in the ear, the mastoid process, and the angle of the lower jaw. The disease is then chiefly confined to the fifth pair of nerves, of which most frequently the second branch only is affected, and the branches of the portio dura of the seventh pair. From the intimate connection, however, of most of the branches of these nerves with each other, the disease seldom continues long without extending its ravages; and in very inveterate cases, all the nerves may possibly be affected.

The only diseases with which Tic Douloureux can be confounded are the rheumatism, hemicrania, and tooth-ach. It is to be distinguished from the first of these by a paroxysm being excited by the slightest touch; by the shortness of its duration, and the extreme violence of the pain: neither are the symptoms similar; for in rheumatism, if acute, there is fever with redness and increased heat in the affected part, and generally some degree of swelling; if chronic, the pain is obtuse, long continued, and often increased at night; whereas none of these symptoms occur in the morbus crucians faciei.

From hemicrania it may clearly be distinguished by the circumstance of the pain in Tic Douloureux accurately following the ramifications of the affected nerve; and

It may be known from the tooth-ach by the shortness of the paroxysm, and the rapidity of its succession; and during the interval

ORDER VII. PAINFUL AFFECTION OF THE FACE.

an entire freedom from all pain; the seat of the pain, and its darting in several directions, according to the particular nerve affected, with an acuteness and poignancy differing from that of the toothach, which seems to strike deep, while the pain of the morbus crucians faciei is always more superficial and infinitely more lancinating; and lastly, the convulsive twitchings, which, though not always present, are very frequent, and are never experienced in odontalgia.

673

Stimulating and anodyne embrocations, blisters, topical bleeding by means of leeches, frictions with mercurial ointment,* preparations of quicksilver, particularly the submuriate, given in combination with opium, in doses sufficient to exhibit a decided constitutional influence,[†] and electricity, have been resorted to in the palliative treatment of Tic Douloureux; and the arsenical solution, extracts of hemlock, bella donna and opium in considerable doses, frequently repeated, as well as being applied externally in the form of liniment, the bark of cinchona, and the different medicines usually administered in nervous complaints, have at the same time been given internally with some temporary relief. Where the pain is excessive (as it usually is in decided cases of this disease) the extract of bella-donna given in a full dose of two, or even three grains, every three, four, or five hours, if the person is an adult, has proved highly efficacious, but as the shocks lessen in frequency and violence, it will be advisable to lessen the quantity.

The most successful mode, however, of exterminating this excruciating affection, is by a division of the nerve. The operation is fully justified by the extreme acuteness of the disorder, and by the considerable degree of success that has attended this mode of treatment. It is well known, however, that the operation, although a radical cure in the part immediately affected, does not always prevent a recurrence of the pain in the collateral branches of the nerves; and therefore, previous to having recourse to it, we should consider whether the nerve or nerves can be divided between the part where the pain originated, and the parts to which it afterwards extended. When this can be done, there will be a probability of operating with success; but when several parts are attacked at the same time, or where the pain extends in several directions from the part primarily impressed, there will be but little reason to expect advantage from an operation

When the portio dura of the seventh pair (which is distributed very extensively upon the face under the name of pes anserinus) is the seat of the disease, and which may be ascertained by the patient complaining of a pain that begins in the forepart of the cheek sometimes as high as the forehead, and extends itself in the direction of the ear, no relief whatever can be obtained by dividing the

^{*} See vol. iii. p. 272. of the Edinburgh Journal for a case of Tic Douloureux, successfally treated with mercurial ointment, so as to excite a copious ptyalism. † See vol. iv. p. 306, of the same Journal. — vol. vii. p. 381, of the New Med. and Phys. Journal.

second branch of the fifth pair, as such a division cannot possibly give any interruption to the communication between the sensorium and the seat of irritation.

GASTRODYNIA, OR PAIN IN THE STOMACH.

THIS disease often occurs in those who are afflicted with dyspeptic symptoms, such as heartburn, eructations, flatulency, &c.

In addition to what has been mentioned of these complaints under the head of Dyspepsia, it may be proper to notice that cardialgia originates from an inactivity of the stomach, whence the aliment, instead of being concocted by digestion, and converted into chyle, runs into fermentation, producing acetous acid. Sometimes the gastric juice itself becomes so acid as to give pain to the upper orifice of the stomach; and it is probable, that violent cardialgia is more frequently owing to an increase of the acidity of the gastric juice than to the acetous acid produced by fermenting aliment.

The heartburn, as arising from indigestion, is often an afflicting and pertinacious complaint, being not unfrequently attended with an emaciation of the body from the want of sufficient chyle. To obtain a temporary relief, we must have recourse to anti-acids, calcareous earths, alkaline salts, the aërated alkaline water, or Seltzer water. To check the fermentation in severe cases, we may employ the sulphuric acid in a diluted state, together with a due quantity of brandy or other spirit lowered with water: but for the purpose of procuring a permanent relief, we should endeavour to strengthen the digestion by the stimulus of a blister externally, and by the use of aromatics, bitters, and chalybeates internally, as advised under the head of Dyspepsia.

The diet should consist of such things as do not easily ferment, such as animal food, shell-fish, and biscuit. It appears by the experiments of Pringle and M'Bride, that the saliva swallowed along with our food greatly prevents its fermentation; and therefore dyspeptic persons should be particularly careful in well masticating what they eat.

Flatulency is to be obviated by carminatives and a due observance of the means just mentioned. Perhaps a waistcoat made so tight as slightly to compress the stomach and bowels, might prove serviceable in assisting the digestive process.

In gastrodynia attended with acute pain in the organ, we must have recourse to antispasmodics, particulary æther and opium in combination with stomachic bitters and chalybeates.

The oxyd of bismuth is a remedy which is reported to have been employed with considerable advantage in gastrodynia (see Dyspepsia.) The proper dose is from three to ten grains, with about twenty-five grains of gum tragacanth, repeated three times a day. We had better, however, begin with a dose of three grains, and so increase it gradually. I have myself used it with advantage in some cases.

SPRAINS.

ACCIDENTS of this nature happen most frequently in the wrists, knees, and ankles; and are usually occasioned by a slip, or some sudden effort or violent exertion.

Sprains of the tendons and ligaments are usually productive of an immediate painful and inflammatory swelling. In severe sprains there is often not only an increased action of the arteries in the inflamed part, but there is likewise an instantaneous effusion from the rupture of some of the small vessels. In general, we may suppose the effusion to be of the serous kind, as the skin is not altered in colour for some time after the accident; but it sometimes happens that the tumid parts are either of a deep red or leaden colour from the very first, owing to blood being extravasated from the ruptured vessels.

In the treatment of sprains, two circumstances are principally to be attended to: the first, to prevent, by all possible means, the swelling from arriving at any considerable magnitude; the second, to employ those remedies which are known to be powerful in removing inflammation.

To answer the first of these intentions, restringent applications, such as vinegar, ardent spirits, and the lees of red wine, may be made use of. By immersing the injured part in any of these immediately on receiving the injury, the effusion will be rendered much less than it otherwise would be, and may perhaps be altogether prevented. Plunging the sprained limb into the coldest water that can be procured as soon after the accident as possible, is often attended with the best effect, and may be advised as the first step, till one or other of the articles just mentioned can be procured.

To answer the second intention, of removing inflammation, we may have recourse to local blood-letting by the application of several leeches to the tumid part; and if the pain and inflammation do not subside readily, they may be applied again the next day. Should any degree of fever attend in consequence of the violence of the sprain, opiates, together with refrigerants, and the remedies which prove useful in other inflammations producing fever, ought to be admistered.

In cases where the accident is trifling, or after blood has been drawn off from the part affected, we may apply a solution of the plumbi superacetas or liquor plumbi acetatis properly diluted, by keeping linen cloths dipped in either of them constantly to it throughout the course of the day. At night, a poultice consisting of oatmeal and linseed-meal mixed up with vinegar, may be laid on. This last, however, will not be essentially necessary, except where uch tension and pain are present. With these and such other discutient applications,* proper rest will be necessary for the limb, which never should be kept in a pendent position.

Where a weakness remains in consequence of a sprain, pumping cold water upon the part every morning, and wearing a calico bandage for a considerable length of time, as a support to it, will be the best means to pursue.

LITHIASIS, OR, THE GRAVEL AND STONE.

THESE diseases depend upon a peculiar disposition of the fluids, and more particularly the secretion of the kidneys, to form a calculous matter, and have been supposed to be owing to the presence of an acid principle in them, termed the uric acid, which seems confirmed by the benefit derived from a course of alkaline medicines. A long use of fermented liquors, and of wines abounding with tartar, may possibly in some constitutions prove occasional causes of the gravel and stone. It has also been long supposed that water impregnated with sulphate and carbonate of lime, constituting what is called hard water, predisposes persons to be afflicted with the gravel and stone; but Dr. Henry, in his excellent thesis, looks upon this opinion as an unfounded prejudice. Instances have been adduced where a stone has arisen from the accidental introduction of some substance in the bladder, thereby forming a nucleus. That a morbidly increased secretion of gravelly matter frequently occurs independent of external causes, we have the most satisfactory proof in the hereditary disposition of many families to this complaint. The real causes of the formation of calculi remain, however, still unknown. An excess of uric acid is generally supposed to be the proximate one.

Those who are in the decline of life, and who have been much engaged in sedentary employments, as likewise those who are much afflicted with the gout, are in general very subject to nephritic complaints; but it is a matter of notoriety that the period of life from infancy to about fifteen years, is most subject to the formation of calculi in the bladder, and that the children of the poor are afflicted in a greater proportion than those of the opulent. From the difference in the structure of the urinary passages in the sexes, men

* B. Liquor. Ammoniæ Acetatis Liniment. Saponis ää Zj. M.

R. Liniment. Camphoræ Liquor. Ammon. Acetat. aā Zj. M.

Vel

Vel B. Ammoniæ Muriat. Zij. Acidi Acetici Spirit. Rectif. ää Oss. M. Vel

R. Olei Succin. Tinct. Opii aa Zij. Adipis Præpar. 3j. M. ft. Linimentum. are much more liable to them than women. In warm climates we seldom meet with instances of calculous concretions forming of any size either in the kidneys or bladder, as the particles of sand deposited from the urine usually pass off before they can adhere together, owing to the relaxed state of the parts, but in cold ones they are found frequently of considerable magnitude.

A very interesting case is reported by Sir James Earle in the Philosophical Transactions of the Royal Society for 1809, in which a calculus was found in the bladder larger than any of which we have an equally well-authenticated account. About ten years after the symptoms of calculus were experienced, lithotomy was performed, and the extraction attempted by Mr. Cline at the particular request of the patient. A considerable quantity of fragments was semoved, but the great mass of the calculus could not be extracted, and after a few days, death ensued. On dissection the bladder was found entirely filled, and even distended by the stone : it weighed forty-four ounces, and was sixteen inches in length. It seemed to have completely occupied the cavity of the pelvis, and to have projected beyond, and rested upon the pubes. The pelvis of the kidneys and ureters were much enlarged, and the latter appeared to have been the receptacles of the urine. The stone, on being analyzed, was found to consist of the triple phosphate of ammonia and magnesia, with phosphate of lime mixed with an unusually large quantity of animal matter.

A fit of the gravel is attended with a fixed pain in the loins, numbress of the thigh on the side affected, nausea and vomiting, and not unfrequently with a slight suppression of urine. As the irritating matter removes from the kidney down into the ureter, it sometimes produces such acute pain as to occasion faintings and convulsive fits.

The symptoms which attend on a stone in the bladder are a frequent inclination to make water, which flows in a small quantity, is often suddenly interrupted, and is voided towards the end with pain in the glans penis. The patient, moreover, cannot bear any kind of rough motion; neither can he make use of any severe exercise without enduring great torture, and perhaps bringing on either a discharge of bloody urine, or some degree of temporary suppression. With these symptoms he experiences pain in the neck of the bladder, tenesmus, itching and uneasiness in the anus, frequent nausea, and sometimes a numbness of one or both thighs, with a retraction of one of the testes.

As all attempts to dissolve a calculus in the kidneys or bladder have hitherto proved ineffectual (whatever certain persons actuated by selfish motives may have alleged to the contrary,) we are to consider the disease as capable of being removed in males only by lithotomy; an operation always attended with much danger; but more particularly so where the patient is advanced in years, the disease complicated with any organic affection of the parts, and the general health considerably impaired. Under such circumstances it indeed never should be attempted.

In females, calculi of a moderate size, as likewise extraneous substances which have accidentally escaped from the urethra into the bladder, have been extracted therefrom* by gradually distending the former by means of a bougie, observing to increase its size every day until the urethra has become sufficiently distended to allow the introduction of a pair of forceps. The knowledge of this fact, I have deemed worthy of being recorded, as it may induce many to make trial of a mild mean, instead of resorting hastily to severe operation.

When the preference is given to a palliative mode of treatment. instead of resorting to lithotomy, we must in that case have recourse to lithontriptics. These will prevent the farther accumulation of calculous matter. Of the class of lithontriptics, the fixed alkali seems to be the most powerful, and has indeed been most generally employed. It may be used both in its caustict and mildt state.

It has been satisfactorily ascertained that in the majority of cases, the nuclei of calculi originate in the kidneys, and that of these nuclei, by far the greater number consist of uric acid: the good effect therefore so frequently observed from the use of alkalies, arises, not from any actual solution of calculous matter, but from the power which they possess of diminishing the secretion of uric acid, and thereby preventing the enlargement of the calculus, so that while of a very small form, it may probably be voided by the urethra.

The alkaline aërated water is a preparation of the mild kind, which has been much extolled for its virtues in calculous and nephritic complaints, and is indeed pretty generally substituted instead of the liquor potassæ, and other active lithontriptics, the long exhibition of which is commonly attended with injurious consequences. The quantity of the aërated alkaline water usually taken is about a gill thrice a day, viz. before breakfast, dinner, and supper. When the stomach will bear a greater quantity, an English pint may be taken in a day. If it proves cold to the stomach, or occasions flatulency, a tea-spoonful or two of brandy may be added. Should the irritation of the urinary passages be great, it probably

* See the 138th No. of the London Medical Journal, p. 147.

+ R. Liquor. Potassæ M. xx .-- xxx. in Jusculi Cyatho ter in die. Sensim augeatur dosis.

Vel

terve in die.

R. Potassæ Aërati Sij. bis die in Aquæ distillat. Oj. solut. Vel

Vel

- Ro. Pilul. Sapon. gr. x. pro dos.
- R. Sodæ Subcarbonat. Bss.-3ij. bis R. Liquor. Calcis Oj. in die. Vel
 - R. Aq. Aërat. Alkal. Oj. in die.

may be of use to take a few drops of the tincture of opium with each dose; but this ought to be discontinued as soon as there is an abatement of the pain. No particular diet or regimen is necessary to be observed while using this medicine, farther than abstaining from acids, butter, and fat meats.

Alkaline salts, although possessed of acrimonious properties in their separate state, are nevertheless rendered perfectly mild and inoffensive to the system, by combining them with fixed air, as in the aërated water, and they are found by no means to lose their solvent quality. For the introduction of this water into medical practice, the world is indebted to Mr. Colbourne, of Bath, since which, its beneficial effects have been noticed, and strongly recommended by Dr. Falconer, Dr. Percival, and other writers.

When the machine for preparing the aërated alkaline water invented by Dr. Nooth, is not at hand, a medicine nearly similar may be prepared in the following manner: Dissolve grs. 20 of the subcarbonate of potash, in two or three table-spoonfuls of water, and add to the solution a table-spoonful of the juice of lemons. This mixture should be swallowed immediately, and is the proper dose, which may be repeated three or four times a day. It may however, be doubted, if the effects of this would be as powerful as the other. The method of preparing the aerated alkaline water with the machine invented by Dr. Nooth, differs from that just mentioned, in adding to each pint of water in the middle of the glass of the machine a quarter of an ounce of the fixed vegetable alkali.

The potassa aerata is a preparation somewhat of a similar nature, which is now used at St. Bartholomew's, and other hospitals, as a lithontriptic, and is given in the dose of two drachms, dissolved in a pint of distilled water twice a day. It consists of half an ounce of the subcarbonate of potash, five drachms of distilled water, and one drachm of subcarbonat of ammonia. The potash being dissolved in a water bath, the ammonia is to be added, and when the effervescence is at an end, the mixture is to be set by to chrystallize.

Dr. Duncan is of opinion that a solution of the super-carbonate of soda in pure water, (in the proportion of four scruples to a pint,) is preferable to the aerated soda water, on account of the carbonic acid gas not being disengaged on exposure to the atmosphere. On the addition of a small quantity of lemon or tartarous acid, a very pleasant effervescence is produced. The carbonate of soda, by being combined with an excess of carbonic acid gas in this preparation, is rendered not only more pleasant to the taste, but less liable to offend the stomach; and Dr. Duncan thinks it is the only form in which the soda can be exhibited in sufficient doses, and for so long a continuance as to derive much benefit from its use in calculous complaints.

Where alkalies fail to relieve the increased secretion of uric acid, and to prevent its formsng calculi in the kidneys, and where they disagree with the stomach, magnesia has been found* generally effectual, and it may be persevered in for a considerable time without inconvenience, where the tendency to form uric acid remains.

Muriatic acid given in doses of twenty or thirty drops three or four times a day, diluted with water, has been found in several cases where gravel was expelled from the bladder, to afford much benefit, and to appease the pain in micturition.[†] It is moreover said to have proved a powerful lithontriptic. The constant and uniform effect of the medicine after a few doses, is stated to be the appearance of a considerable quantity of calculous sediment in the urine. In one instance, two ash-coloured concretions were passed from the bladder. In both the fusible and bone-earth calculus, it will certainly prove an excellent remedy, but will be of no use in the uric acid calculus, as the reader will observe by perusing a little further.

It has long ago been observed, that gravelly or sabulous matter forms a constituent part of all urine: that it is kept in chemical solution in this fluid, and is eliminated by it out of the system. This matter was proved by chemists to be of an acid nature, and to be possessed of peculiar properties. By Scheele it was denominated lithic acid, but more significantly by Dr. Pearson, uric acid, as pointing out its origin. The composition of different calculi, however, has been shown to be very different. Dr. Wollaston has particularly designated four species: 1st, the fusible calculus, consisting of phosphoric acid, magnesia, and volatile alkali, and hence called by Fourcroy the ammoniaco-magnesian phosphate; 2dly, the mulberry calculus, consisting chiefly of the oxalate of lime; 3dly, the bone-earth calculus, made up of phosphate of lime or animal earth; and 4thly, the uric acid calculus. Calculi of the latter kind are, however, of far more frequent occurrence than the other sorts. The uric acid, or gravelly matter contained in urine is partly deposited on cooling; but (unless where it is in unusual quantity) commonly requires for the purpose, one, two, or three days, or till a beginning decomposition takes place.

Dr. Wollaston in noticing four species of calculus, has, at the same time, pointed out the means of distinguishing one from the other, when even a small fragment can be procured for chemical examination.[‡] The uric acid calculus is soluble out of the body in very weak alkaline preparations, and also in lime-water, but not acted upon by muriatic acid. The fusible calculus is partly soluble in water, highly so in the carbonic acid, and consequently more so

* See Observations on this subject in the Philosophical Transactions by Mr. Brande.

+ See Memoirs of the Medical Society, vol. v. Article 8. and vol. vi. Article 80.

t See vol. iv. p. 486, and vol. v. p. 306, of the Medical and Chirurgical Reveiw, for an account of the varieties of urinary calculi, and the valuable experiments of Dr. Wollaston and Dr. G. Pearson on the subject.

ORDER VII.

GRAVEL AND STONE.

in the weakest possible acid impregnations that can be employed; nothing more being necessary for the purpose than the addition of so many drops of weak muriatic acid as will scarcely impart an acid taste. The moriform calculi are the most difficult of solution, and are not acted upon by alkaline solvents; but Fourcroy found that nitric acid diffused in water, in time, dissolves them almost entirely, except the animal matter.

The bone earth calculi are soluble in muriatic acid.

In recommending the use of lithontriptics for calculi in the urinary organs, the physician ought therefore to endeavour to ascertain the nature of the concretion with which his patient is afflicted. Possibly some advantages might be derived, and the solution of a stone in the bladder attempted by means of injection through the urethra, consisting of the substances found to dissolve calculi out of the body and the operation of lithotomy thereby be avoided.

In violent paroxysms of pain, recourse must be had to fomentations applied both externally and internally;* and where these prove ineffectual, the patient should be put into a warm bath. With these means he should drink plentifully of diluting mucilaginous liquors, and take some proper opiate,† which he may repeat according to the urgency of the symptoms.

In cases of gravel the solution of the calcareous matter is to be attempted by the same means which have been recommended for a stone in the bladder. In those diseases which arise from a relaxation of the kidneys and bladder, the uva ursi[†] with the alkaline aerated water will be likely to prove highly serviceable.

Some inquiries by Sir Everard Home into the functions of the stomach, bled him to consider, that the generality of calculous

§ See the Philosophical Transactions for 1810.

B. Terebinth. Venet. 3i. Vitell. Ovi ij. vel q. s. ad solut. et adde Decoct. Malvæ Compos. 3xij. Magn. Sulphat. 3ss. Ol. Olivæ 3j. Tinct. Opii M xxx.—L. M. ft. Enema.

Vel R. Ol. Terebinth. Zj. Ovi Unius Vitell. vel. q. s. ad solut. Decoct. Avenæ Zxij. Tinct. Opii M xxx.—L. M. ft. Enema.

Vel R. Decoct. Sem. Lini Zxij. Sodæ Sulphat. Zss. Ol. Ricini Zij.—Zj. Tinct. Opii Zss.—Zj. M. ft. Enema.

- R. Aq. Fœnicul. Zjss. Liquor. Potassæ Subcarbonat. M xxv. Spirit. Æther. Nitrici Zss. Tinct. Opii M xx.—xxx, M. ft. Haustis 4tis horis sumendus.
- ‡ B. Pulv. Uvæ Ursi jj.—3ss. Aq. Puræ Zjss. Spirit. Junip. Zj. Syrup. Cort. Aurant. Zij. M. ft. Haustus ter in die sumendus.
- Vel R. Pulv. Uvæ Ursi 3ss. Pulp. Prun. Gallic. Zj.
- Syrup. Althææ q s. M. ft. Electuarium cujus sumat quant. nucis moschatæ ter in die.

86

LOCAL DISEASES.

complaints might possibly be prevented by introducing into this organ such substances as are capable of preventing the formation of uric acid, and that this mode of treatment would have many advantages over the usual method, which consists in attempting to dissolve the uric acid after it is formed. Magnesia was supposed by Sir Everard Home, from its insolubility in water to be well adapted to this purpose, as it would remain in the stomach until it should combine with an acid, or be carried along with the food towards the pylorus. Upon putting this theory to the test of experiment, it was found by a very careful examination of the urine, that in several instances where there was an increased formation of uric acid, magnesia diminished it in a much greater degree than had been effected in the same patient by a very liberal use of alkalies.

During an acute fit of the gravel, where nephritis ensues, or is to be apprehended, we should draw off a quantity of blood proportionable to the age of the person, after which he ought to be put into a warm bath. When taken out of it, flannel cloths wrung out in a warm infusion of emollient herbs, or bladders filled with warm water, may be applied immediately over the part; emollient and anodyne clysters* may be injected frequently, as advised for the stone, and opiates[†] be administered repeatedly until the pain and irritation are removed. To assist these means the patient should drink freely of mucilaginous diluting liquors, such as linseed-tea, solutions of gum. acaciæ and a decoction of barley; to which may be added a small quantity of the nitrate of potash if much febrile heat prevails, or there seems any tendency to inflammation.

If the pain and heat in the region of the kidney do not abate in twelve hours, and the pulse remains equally hard and frequent, the venesection may be again repeated.

When the pain has somewhat subsided, it will be right to give some opening medicine, such as the oleum ricini; but if the stomach should reject this, about two drachms of the sulphate of magnesia in linseed-tea, with or without four or five drops of the tincture of opium, may answer the intention.

Diuretics and blisters would be improper.

In local pains from the stimulus of any extraneous body, as in gravel descending along the ureter, the application of cold on or

* R. Decoct. Amyli žxij. Ol. Olivæ žss. Tinct. Opii M Lx. M. Pro Enemate.

 R. Opii Purificat. gr. j. Extract. Glycyrrhiz. gr. ij. M.
 f. Pilula 4tis vel 6tis horis repetenda. Vel R. Aq. Fœniculi 3jss.
 Tinct. Opii M xxxv.
 Syr Althææ 3ij. M.
 ft. Haustus quartis horis sumendus.

- Ro. Mucilag. Gum. Acaciæ 355. -Aq. Fænicul. 3j. Spirit. Ætheris Nitric 355.
- Tinct. Opii III xxx. Syrup. Althææ 3ij. M.
- fc. Haustus.

near the part affected may often be used with a very salutary effect. Dr. Darwin mentions a case of this nature where a gentleman who had laboured under excessive and continued pain from gravel in the ureter, found instantaneous relief very frequently in the day, by applying on the painful part a bag of snow, or pounded ice, and suffering it to dissolve. When these cannot be procured, cold may be generated by allowing æther to evaporate on the part so as to render the vessels torpid or inactive.

The diet of those who are afflicted either with the stone or gravel should be light and nutritive, carefully avoiding fermented liquors, wines abounding with tagtar, and all acids. Spring or soft water will be preferable to pump water. The alkaline aerated water will be very proper for those who are afflicted either with stone or gravel. From various experiments, we seem authorized in concluding, that acids of every kind are prejudicial, and give rise, in those disposed to these complaints, to the formation of gravelly and calculous concretions, by causing a separation and crystallization of the uric acid contents of the urine within the body.

It is, indeed, a matter of common observation, that calculous and gravelly complaints are aggravated by acid and acescent drinks of all kinds, and that alkaline substances alleviate these disorders.

Seltzer water has sometimes been employed with much advantage in diseases of the urinary organs, especially those which are attended with the formation of calculus. What solvent power it may exercise over those concretions is not yet determined; but it is certain that under the use of this remedy the mucous, sabulous, and often purulent discharge which accompanies the urine, is rendered less painful; and, in general micturition, is much less difficult.

Painful complaints of the kidneys and bladder connected with the formation of calculus, are said to be much relieved by an internal use of the Buxton water, and its use as a bath is found greatly to assist its employment as an internal medicine.

Many who have been much incommoded with gravely complaints have experienced relief by using the garden leek, prepared in the following manner.

Take a handful of the roots or fibrous parts, with a few sprigs of fennel, and boil them in two quarts of water over a gentle fire until the half is evaporated; then pour off the remainder, strain it, and drink about a pint a day.

ORDER VIII.

DIALYSES.

DISCONTINUITY of a part manifest to the sight or touch.

ULCUS, OR ULCER.

In including ulcers among the other diseases, it is by no means my intention to interfere with what belongs to the province of surgery, and only a few remarks will therefore be made on such as are accompanied by an affection of the system, taking notice at the same time of Mr. Baynton's new method of treating those of an obstinate nature.

Ulcers usually proceed from some external injury, such as a wound or bruise, being afterwards kept open by neglect or an improper mode of treatment; or they arise in consequence of inflammation, syphilis, scurvy, or some other disease.

When an ulcer is of long standing, and has become habitual, or seems to serve as a drain in carrying off some peccant humour from the body, it should by no means be healed up without substituting an artificial discharge in its stead, by means of one or more issues, as many have fallen martyrs to imprudences of this nature, but more particularly those who have been somewhat advanced in life. Where an ulcer is of a recent nature, it ought to be healed up as expeditiously as possible, with the assistance of precipitate and light bandages carried from the foot and ankle upwards.

Where the granulations rise above the level of the skin, the sulphate of copper may be substituted, as repressing them and leaving the surface more disposed for cicatribation. Sir Everard Home recommends the application of rhubarb in these cases, but its powers seem of rather too feeble a nature.

To sweeten fetid and foul ulcers, and dispose them to granulate favourably, a poultice composed of half a pound of the common farinaceous cataplasm, and two ounces of wood charcoal, well mixed together, is often employed with a happy effect. Carrots boiled a sufficient length of time, and then mashed into a pulp, so as to form a poultice of a proper consistence, are also used in cases of this nature with similar efficacy: their power possibly may be considerably increased by well washing or fomenting the ulcerated part with the liquor in which the carrots have been

ORDER VIII.

ULCER.

boiled. In ulcers requiring to be treated with powerful antiseptic remedies, the Cataplasma Effervescens of the Pharmacopœia Chirurgica (as directed to be prepared under the head of Gangrene) will be the most proper application.

The powder of the bark of Xanthoxylon (known in the West Indies by the name of Hercules's club) applied to the surface of inveterate ulcers, has lately been found to be a powerful remedy in cleansing and rapidly promoting the healing action after the sloughing process in them has been corrected.

In ulcers of long standing, and where the habit of body is vitiated, besides attending to the local affection, it will be right to endeavour to amend the depravity of constitution, by administering medicine of an alterative nature, such as the pilul. hydrargyr. submur. compos. a solution of the oxymuriate of mercury, and a decoction of the woods. Where we have reason to expect a venereal taint to be lurking in the constitution, these medicines will be indispensably necessary. See Syphilis.

In the malignant, foul, and fetid ulcers of seaman, warm cataplasms and emollient greasy applications usually produce pernicious effects; but stimulants very beneficial ones. The remedies of this description from which most advantage is usually derived are diluted rectified spirit or diluted rum, or brandy, solutions of the nitrate of silver, of the sulphate of copper, red oxyd of mereury, &c. Lemon juice is strongly recommended by Dr. Blane, and is used by navy surgeons with an excellent corrective effect in foul, dark colured, fetid, or scorbutic ulcers. The dressings to such sores should always be removed at least twice a day. A tight and well applied bandage of calico will greatly contribute to the cure.

Where ulcers arise in consequence of scurvy, the remedies advised under that head must be resorted to, besides attending to the sores.

It not frequently happens, that a combination of the different kinds of ulcer takes place, and that the callus is attended with a specific morbid action. The latter may be removed, and yet the ulcer may be intractable from assuming the former character. Whatever plan of treatment be adopted, it appears evidently the intention to reduce the sore to a state of a simple ulcer. Whether in this form, or attended with callous edges, the plan of treatment recommended by Mr. Baynton will be proper. He advises as follows:

The parts should be first cleared of that hair which is sometimes found in considerable quantities upon the legs, by means of a razor, that none of the discharges, by being retained, may become acrid and inflame the skin, and that the dressings may be removed with ease at each time of their renewal, which in some eases, where the discharges are very profuse and the ulcers irritable, may perhaps be necessary twice in twenty-four hours, but which I have, (he says) in almost every instance, been only under the necessity of performing once in that space of time.

The plaster should be prepared for spreading, by melting in an iron ladle over a slow fire, four ounces of common plaster of diachylon, with half a drachm of yellow resin; when melted, it should be stirred till it begins to cool, and then be spread thinly upon slips of smooth porous calico of a convenient length and breadth, by sweeping it quickly from the end that is held by the left hand of the person who spreads it, to the other end that must be held firmly by another person, with the common elastic spatula that is used by apothecaries; the uneven edges must then be cut off, and the pieces so prepared, cut into slips of from two to three inches in breadth, and of a length that will, after being passed round the limb, leave an end of about four inches.

The middle of the piece so prepared, should then be applied to the sound part of the limb, that is opposite to the inferior part of the ulcer, so that the lower edge of the plaster may be placed about an inch below the edge of the sore, and the ends should then be drawn over the ulcer with as much gradual extension as the patient can well bear; other slips should be secured in the same way, each above the other, until the whole surface of the sore and the limb are completely covered with the plaster, at least an inch above and below the diseased part.

The whole of the affected parts should then be defended with pieces of soft calico, three or four times doubled and very evenly applied; and a calico bandage of about three inches in breadth and four or five yards in length, or rather as much as will be sufficient to support the limb from the foot to the knee, should be applied with as much firmness as can be borne by the patient, and as much evenness as can be obtained by the attention of the surgeon, by passing it first round the leg at the ankle joint, then once or twice round the foot, and afterwards up the limb till it reaches the knee, observing that each turn of the bandage should have its lower edges so placed, as to be about an inch above the lower edge of the fold next below.

The whole of the parts that are at all affected should then be well moistened with cold spring water, poured from a large teapot; and it should, if the parts be much inflamed, or the discharges either acrid or profuse, be renewed as often as the heat of the parts may indicate, or perhaps at least once in every hour. The patient may then take what exercise he pleases, "as I have," Mr. Baynton says, "been generally told by mine, that they have been easier when they walked much;" and have generally found that their cures have not been retarded, but, on the contrary, most times accelerated by their exertions in that way; and I think it will be obvious, that cures which are obtained under such treatment, will be much more lasting than those that are accomplished in any way where the patient is confined to his bed.

Mr. Baynton adds, " I have chosen to apply the means here

recommended to those cases that have fallen under my care, at an early hour in the morning; that is before the ædema has come on, which so frequently attends such cases; first, with a view to restore the tone of the refluent vessels, by supporting their sides when in a natural state, and secondly, with the expectation of being able to bring the divided edges nearer together, whilst the parts are in that situation, and the skin relaxed, than it would be possible to do when the parts are distended by tumefaction.

"I have also preferred the use of calico to linen, from much experience of its superiority in many respects: it does not subject the parts to that inconvenient and undue stricture that is experienced in the use of linen; it is more pervious, and consequently prevents the formation of sinuses, which might be occasioned by a complete retention of the discharges, if accompanied by the pressure so much recommended; it appears to possess more of the accommodating properties of the true skin, and by its elasticity is well calculated to yield a little to muscular action, whilst it affords sufficient support to the parts; and lastly, it is much cheaper. I have before said, that porous calico will be found most useful, and I prefer that which being smooth and free from inequalities. is to be bought at about a shilling a yard, to that which is more expensive, and less pervious. As a bandage too, I think it much preferable to either linen or flannel; it is more elastic, soft, and accommodating than the former; and besides being less cumbrous and more cleanly than the latter, possesses the additional advantage of being a much better conductor of that morbid heat which so constantly affects inflamed parts, and which it is essential to remove."

The many cases cited by Mr. Baynton in his tract,* seem clearly to establish the superiority of this method of treatment over every other that has yet been adopted, and to prove that speedy cures may be obtained in the worst and oldest ulcers. of the poorest people, even where the true skin cannot be brought forward, so as in any degree to cover the denuded parts.

Mr. Baynton asks, to what circumstances are we to ascribe these facts? and goes on to say, they cannot surely be referred to the ingredients of the adhesive plaster, to the effects of the bandage, to the exercise that is used, nor to any constitutional interference, as the same effects have always followed the application of these principles, whether the patients have been young or old, robust or emaciated, temperate or disorderly; whilst ointments, composed of the same ingredients as the adhesive plaster, bandages, exercise, and all the means except the endeavour to bring the divided parts together, to which it may be supposed the cures can be attributed, had been tried in every way in most cases without any such advantages being obtained.

* See his Descriptive Account of a New Method of treating old Ulcers of the Legs.

CLASS IV.

This question Mr. Baynton answers himself, by referring to Mr. Hunter's doctrine on this subject, which teaches, that sores, in their progress of healing, are lessened in their extent, by a contraction of the newly formed granulations, and that this contraction is assisted by the mechanical effects of the adhesive plaster applied in the way just mentioned.

Another theory, as to the modus operandi of the remedy, has been suggested by Mr. Simmons,* surgeon to the Manchester Infirmary, who approves highly of the employment of adhesive plasters, as recommended by Mr. Baynton, and seems to consider it as one of the greatest improvements in modern surgery: he has found, that more can be accomplished by it in one week, than could be effected in several according to the old method.

Mr. Baynton, he observes, considers the efficacy of his plan as depending on the endeavour to bring the divided parts nearer together. But whoever attends to its effect, on an extensive old ulcer, on the interior part of the leg, for example, will see the impossibility of bringing the original skin to approximate. Admitting his facts, the benefit may be produced in two ways : *first*, by acting as a bandage, giving tone, and removing induration; and *secondly*, by keeping the ulcerated surface level with the surrounding skin. The process of skinning resembles the freezing of water, or the crystallization of salts, both of which are facilitated by an even surface, which is essential to the due configuration of the crystals. On the same principle it is, that the adhesive plasters are so efficacious. Such are this gentleman's sentiments on the modus operandi of the method proposed by Mr. Baynton, and they seem very plausible.

SCALDS AND BURNS.

In all accidents of this nature, it seems to be of the utmost importance to apply a remedy at the instant; for by this mean the violent anguish is allayed, and vesication, which in scalds at least is usually so considerable as to lay the foundation for a tedious curative process, is in a great degree prevented. Of the remedies most quickly to be procured on such occasions, plunging the part which has sustained the accident, without a moment's delay, into very cold water, or pumping upon it, is of the greatest service. The transition from torture to ease will be truely rapid. Water is always at hand, and after proper immersions in it for a due length of time, it may be sufficient to cover the injured parts with linen rags moistened therewith, passing over them from time to time streams of air by means of a small tube or bellows, until a sense of freezing or a considerable degree of cold arises. By this simple process, a large piece of skin that has been burned to the appearance of charring, and sur-

* See Dr. Duncan's Annals of Medicine for 1797, Article the 14th.

ORDER VIII.

rounded by a high degree of inflammation, has been perfectly cured in the course of a very short time, no sloughing or ulceration taking place, but the crust coming off dry, and leaving a sound surface.

Of late, the application of ice has been much recommended by Sir James Earle and a few other practitioners of eminence.

It has long been the practice of St. Thomas's Hospital, in cases of burns or scalds, to smear the parts well with a feather dipped in the oily liniment inserted below ;* but it seems a very inefficacious application, and I think it will be more advisable to apply linen cloths wetted with either cold water, or what is here† recommended, as long as the parts are occupied by heat and inflammation. When these subside, the liniment may be used, or we may employ the unguentem ceræ spread on fine lint as the dressing.

Ether, or rectified spirit, applied in such a manner as to favour its speedy evaporation, and thereby the abstraction of heat may be still more efficacious than the remedies already mentioned. When there is no exposure from a separation of the cuticle, the æther or rectified spirit somewhat diluted, may be evaporated from the skin, by keeping a piece of thin linen cloth wetted therewith over the parts aggrieved, and moistening it from time to time; but when the injured parts have been deprived of their natural covering, it will be adviseable to lay immediately over them a piece of thin bladder, and then the linen cloth, as before, keeping it continually moist by squeezing a sponge wetted with the evaporating liquid over it. As long as the pain and heat last, this process should be continued: but as soon as the inflammation is subdued, the process of evaporation must be discontinued; lest we should occasion a greater abstraction of caloric than is consistent with health.

To alleviate pain and procure rest, in cases where the injury is of an extensive nature, it will be right to have recourse to opiates.

When much febrile heat ensues, we should employ gentle laxatives and refrigerants; in short, the antiphlogistic plan should be strictly pursued.

If the parts become livid and black, so as to threaten the coming on of a mortification, then the cinchona bark and wine, with the other means advised under that particular head, must be resorted to.

Instead of the application of cold water, ice, and the other soothing means just mentioned, a plan of a directly opposite nature has

* ROlei. Olivæ. Ziij. Liquor. Calcis Zvj. M.] ft. Linimentum.

* R. Spirit. Rectif. Zij. Liquor. Calcis Oss. M. ft. Lotio. R. Liquor. Plumbi Acet. 3j. Spirit. Camphor. 3j. Aq. Distillat. Oj. M.

R. Liquor. Plumbi Acet. 3j. Aquæ Distillat. Oj. Spirit. Rectlf. 3ss. M.

87

lately has been recommended by Dr. Kentish.* He advises to apply stimulants externally, such as spirits of turpentine, the liquid volatile alkali, and æther so managed as to avoid the cooling process of evaporation.

In their application, we are directed to proceed as follows: The injured parts are to be bathed two or three times over with rectified spirit, camphorated spirit, or spirit of turpentine, heated by standing in hot water. After this, a liniment is to be applied on soft cloth, composed of the ceratum resinæ, softened with spirit of turpentine. This liniment is to be renewed only twice in twenty-four hours, and at the second dressing the parts are to be washed with proof spirit, or tinctura opii made warm. When a secretion of pus takes place, milder applications must be made, till the cure is effected.

To excite the system at the same time, he recommends the internal use of æther, brandy, opium, and other stimulants, which are to be given in proportion to the degree of injury, immediately after the accident, and to be repeated once or twice within the first twelve hours, and afterwards wine or ale till suppuration takes place, when it will be no longer necessary to excite the system.

On this mode of treatment, so highly spoken of by Dr. Kentish, I have to remark, that it requires further experience, and the concurrent testimony of other practitioners. Mr. Bell, has indeed lately favoured us with some observations,[†] which tend greatly to recommend it. His words are, "The superiority of the stimulating practice is manifested in this; that when the essential oil of turpentine is applied to a scalded or burned part, relief is, in most cases that I have seen, produced within half an hour, provided that the remedy is made use of as soon after the accident as possible; nor have I observed any case, under the above circumstances, where the pain was protracted more than two hours.

"In several slight cases where I have seen cold water made use of, it always required six, and not unfrequently eight hours, to free the sufferer from agony; for the moment the application of cold water ceased, the pain returned with much greater violence." He adds, "I recollect a case which an eminent surgeon, in Newcastle, Mr. Anderson, communicated to Dr. Kentish more than two years ago, and which is most decidedly in favour of what is here advanced. A lady had both her arms severely scalded with boiling water, from above the elbows down to the finger ends. The ol. terebinth. was applied to one arm soon after the accident, and the other plunged into cold water, which was renewed as often as it became warm. That arm to which the ol. terebinth. was applied, became perfectly easy in about half an hour; the other continued to give pain, when taken out of the water, even for an instant, for more than six hours:

* See his Essay on Burns.

+ See Medical and Physical Journal, vol. iii. p. 208.

ORDER VIII.

and as far as I recollect, it required a much longer time for its cure than the other."

By further information from Dr. Kentish,* we are given to unstand that the faculty in his neighbourhood+ have almost all adopted his mode of practice on the fullest conviction of its efficacy. It appears likewise that Mr. S. Hammick, jun. of the royal naval hospital at Plymouth, has favoured him with his opinion of its superior merit to every other means used in that extensive institution, where he has an ample field for experiment, from the frequent explosions of gunpowder on board his Majesty's ships. His words are, "I am decidedly of opinion that the practice of applying immediately to burns the spirit of turpentine, is the best I have ever yet seen adopted, as the process to suppuration is, in general, more rapid, and those irregular marks, or seams, found after other applications, are not to be met with after the turpentine; neither is the skin so disposed to crack, or break open again, as was formerly too often the case, producing the most troublesome and irritable sores."

In Dr. Kentish's second Essay on Burns, in which he attempts to refute the opinion of Sir James Earle, on the supposed benefit of the application of ice in such accidents, a number of additional proofs are brought forward to establish the superiority of his stimulant mode of treatment over that of cold applications. In the detail of practice he has however been induced to make some alterations from his original plan, notwithstanding that he therein pursues the principle of treatment recommended in his first Essay. His words are, "In the first species, where the action of a part only is increased, I have not found any thing better for the first application than the heated ol. terebinth. and the digestive thinned with the same. In superficial burns, when the pain has ceased, it will be advisable to desist from this application in about four-andtwenty hours, as that time, in many cases, will be sufficient, and at the second-dressing, a digestive sufficiently thinned with common oil, will be adequate to the case, and on the third day to begin with the ceratum calaminæ. I have frequently seen secondary inflammation excited by the remedy, which in the first instance puzzled and perplexed me considerably. I have likewise been informed of this consequence by several gentlemen. The most certain remedy for this unpleasant symptom is to apply a plaster with digestive thinned with oil, or a plaster of cerate, and over that a large warm poultice. This most effectually takes off the irritation of the part, and the cerate will finish the cure. Should there be much uneasiness of the system, an anodyne proportioned to the age of the patient should be given."

Mr. Parkinson, of Leicester, is another advocate for the stimulating plan, and speaks highly of the efficacy of rectified spirit in

* See Medical and Physical Journal, vol. iii. p. 262.

† Newcastle-upon-Tyne.

LOCAL DISEASES.

relieving the pain and inflammation occasioned by burning or scalding any part of the body.* The mode of treatment he recommends is to cover the parts with pieces of bladder, softened by dipping them in warm water, keeping the outer surface constantly wetted with the spirits. He mentions that the pain usually ceases in half an hour, but in deep and extensive burns the application must be continued for twelve or twenty-four hours, at the end of which time the inflammation will be found to be entirely removed. To heal the ulcer, a cerate of wax and oil may be applied.

In the second volume of Medical Facts and Observations, the late Mr. John Hunter has stated the communications of an eminent brewer at Edinburgh (Mr. David Cleghorn) on the subject of burns and scalds, which accidents have been very successfully treated by applying vinegar. The good effects of vinegar in these cases Dr. Kentish is inclined to attribute to the alcohol it contains.

Between the advocates for the adoption of a cooling treatment and those who recommend a stimulating one, there seems indeed a perfect opposition both in theory and practice. My opinion is, that the cooling treatment will be most advisable while the sensation of heat and pain exists; but when these are removed, and symptoms of debility occur, or when they primarily appear, I think the stimulant plan ought to have the preference.

Much certainly depends on the constitutional variety of the subjects, as well as on the different stages or degrees of the accident. Perhaps if no other inconvenience than a slight vesication of the injured parts is sustained, no remedy can be more aptly resorted to than the refrigerant application of cold water: but when the integuments are so burned that the cuticle is entirely destroyed, and the parts are affected with great vesication and pain, and there is at the same time inaction in the system, with symptoms of irritation, then the stimulant qualities of the terebinthinate application will certainly be preferable, as the sedative effects of cold under such circumstances might extinguish the vital principle.

HERPES.

HERPES consists in an eruption of broad itchy spots dispersed here and there over the skin, of a whitish or red colour, which at length run into each other, discharge a thin serous fluid, and either form extensive excoriations or ulcers. After a certain time scurfy scales appear, which peel off, and leave the under surface red; the same appearances are, however, renewed in a successive series, till the disease is either cured, or goes off spontaneously, which is indeed rarely the case. Being a complaint confined to the skin, it seldom happens that the general health suffers any great change.

Its causes may be referred to a want of cleanliness, a low diet,

* See Memoirs of the Medical Society, vol. v. article 7.

HEBPES.

ORDER VIII.

and a damp situation; but certain constitutions seem nevertheless particularly predisposed to herpetic eruptions.

The best remedies for these eruptions are ointments prepared from the oxyd of zinc,* and the white precipitate of mercury, with a small quantity of hydrargyri oxymurias, and lard, making use at the same time of lotions somewhat of a similar nature, as recommended in psora; or, as here prescribed,† being somewhat similar to the nostrum sold under the name of Gowland's lotion. I have frequently found a strong decoction of the fresh leaves of digitalis to be a very good wash for herpetic eruptions of a troublesome and extensive nature.

Where the disease is inveterate, it may be necessary to have recourse to the internal use of medicine, such as pills of the submuriate of mercury and antimony[‡], a solution of hydrargyri oxymurias, the liquor arsenicalis in the dose of six drops three times a day, increasing it gradually to twelve or fifteen; a decoction of elm bark, sarsaparilla, or guaiacum, or the sulphuric acid julep, together with a vegetable and milk diet, at least avoiding all salted meats. Some gentle aperient may be taken occasionally.

The effects of a tepid bath in promoting the natural excretions by the skin, render it very serviceable in curing herpetic eruptions : indeed in all cases of cutaneous foulness, it will be found a most important auxiliary to internal remedies. A bath prepared from, or saturated with the sulphuret of potass, has been employed with great success in the cure of herpes.

R.	Zinci Oxydi 3ss.	
	Adipis Præparat. 3j. M.	
ft.	Unguentum.	

B. Unguent, Hydrargyr. Præcipit. Alb.

Vel

- B. Unguent. Hydrarg. Nitratis.
- † R. Amygdal. Amar. Decort. Zij. Contunde in Mortario Marmoreo, dein bene terens gradatim adjice Aq. Distillat. Oj. et Cola. Liquori Colatæ adde Hydrargyr Oxymur. gr. xij. in Spiritus Rectificat. Zij. prius solut. M. ft. Lotio.
- R. Hydrargyr. Submuriat. Antim. Sulphuret. Præcip. ää 3j. Guaiac. Gummi-resinæ 3ij. Bals. Copaib. q. s. M.
 Fiant Pilul. lx. Capiat j.—iv. omni nocte hora decubitus.

Vel R. Antimon. Tartarizat. gr. xv. Hydrargyr. Submur. Zj. Opii Zss.

Syrup. Simpl. q.s. M.

- Fiant Pilulæ lx. Sumat æger j. mane et nocte.
- R. Pilul. Hydrargyri
 Pulv. Jacobi āā gr. ij.
 Syrup. Simpl. q. s. M.
- ft. Pilula omni nocte sumenda.
- § R. Acid. Sulphuric. Zij. Aq. Fontan. Zjss. Post effervescentiam adde

Syrup. Simp. Zij. M. Capiat Zj. vel Zij. bis terve in die ex Aquæ Puræ cyatho.

693

CLASS IV.

TINEA, OR SCALLED HEAD.

This disease consists in a chronic inflammation of the skin of the head, productive of a secretion of matter peculiar in its nature, and capable of propagating the complaint, if applied to the scalp of a healthy subject. At first, the eruption is confined, probably, to only a small portion of the head; but by degrees its acrimony is extended to the neighbouring parts, and at length the whole of the scalp is eroded, and beset with a scabby eruption. Dr. Willan has substituted the term Porrigo for that of Tinea, as being less objectionable, and considers this genus as consisting of several varieties.*

Children are principally affected with it, particularly those of the poor; hence it evidently arises from uncleanliness, from the want of a due proportion of wholesome nutritive food, and possibly from bad nursing. At any rate, these will very much aggravate the disease. In many instances it is propagated by contagion, either by using a comb imbued with the matter from the head of a person labouring under it, or by putting on his hat or cap.

When proper means are adopted, the disease seldom proves of difficult cure.

The treatment consists in shaving the head close, and afterwards covering it with an ointment made of sulphur and pitch, or muriated mercury and pitch, previous to the daily application of which it may be washed with a little of either of the lotions[‡] here advised. If these should fail, we may substitute astringent or stimulating applications, paying a cautious attention at the same time to the general health. As a covering for the head, we may use the oiled-silk cap.

In those scurfy eruptions of the head which are observed in children, and where a thin ichor pervades the cuticle and excoriates

See his Treatise on Porrigo and Impetigo.

R. Picis Liquid. Oss. Ceræ Flav. Zss. Sulph. Sublimat. Zij. M. ft. Unguentum.

Vel

R. Unguent. Picis Liquid Zij. Hydrargyr. Oxymuriat. gr. vj. M. ft. Unguentum. ‡ R. Tabaci 3ss. Aq. Fontan Oj. Coq. ad Oss. et Colaturæ adde

Liquor. Potassæ Subcarb. 3j. M. ft. Lotio.

Vel R. Potassæ Sulphuret. 3ss. Liquor. Calcis Oj. Liniment. Saponis 3j. M. ft. Lotio.

ORDER VIII.

ITCH.

the parts, the application of a little of the ointments marked thus* will be found of considerable utility, and will indeed seldom fail of effecting a radical cure. It should be applied every night, covering the parts with a bladder or linen, and again be washed off in the morning with soap and water.

In the cure of tinea capitis, cutting off the hair as close as possible, well washing the parts with warm soap and water, and afterwards sprinkling them pretty thick with powdered charcoal night and morning, has proved very efficacious.

Besides these external applications, it may sometimes be necessary to administer alterative medicines[†] at the same time. The doses must be varied according to the age, constitution, &c. of the patient; and if acidity abounds in the primæ viæ, some absorbent, such as the creta præparata, or magnesiæ carbonas, according as the bowels may be more or less affected, should be combined. In all cases, the body ought to be kept open. The occasional use of a tepid bath might probably be of some service.

The eruption in tinea has been known to give way to the internal use of sulphuric acid, where only wheat flour has been applied externally. It is said to have been frequently cured likewise by testaceous powders alone; two materials very different in their chemical properties, but agreeing in their power of promoting cutaneous absorption.

If the glands of the neck should happen to swell on the head becoming dry, we ought to advise the insertion of an issue in the neck, or the occasional application of a blister to it.

The diet in tinea capitis should be wholesome and nutritive, avoiding salted meats and fish.

PSORA, OR THE ITCH.

THE Itch is evidently confined to the skin, and never affects the general system, however great its irritation.

* R. Cret. Præparat. Hydrargyr. Præcipitat. Alb. ää Dj. Plumbi Superacet. 3ss. Unguent. Hydrargyr. Nitratis 3ij. Unguent. Picis Liquid. Zij. M. ft. Unguentum.

Vel

 R. Adipis Suillæ Zi. Æruginis. Hydrargyr. Præcip. Alb. žā Dj. M.
 ft. Unguentum.

- + R. Magnes. Carbonat. Hydrarg. cum Sulph. ää gr. v. Submuriat. gr. 1-4-1-2 M.
 - ft. Pulvis hora somni sumendus. Vel
 - R. Antimon. Sulphur. Præcipit. gr. i. Hydrargyr. Submuriat. gr. ss. Sacchar. Alb. Pulv. gr. v. M.
 - ft. Pulvis Mane et nocte capiendus. Vel
 - R. Hydrarg. Submuriat. 3ss. Antimon. Tartarizat. gr. xv. Opii Purificat. 3ss. Syrup. Simpl. q. s. M.
- Fiant Pilulæ lx. quarum sumat æger j. vel ii. omni nocte hora decubitus.

LOCAL DISEASES.

CLASS IV.

It arises most usually from infection, communicated by coming into immediate contact with the body of a person already affected, or by wearing the same clothes, or lying in the same bed-linen that he has done; but it is sometimes produced by unwholesome food, bad air, and a neglect of cleanliness. Those who reside in a cold mountainous situation, seem particularly predisposed to it; hence these united causes make it a disease of very frequent occurrence among the highlanders of Scotland.

The itch shows itself in small pimples about the fingers, wrists, hams, and waist, which after a short time become so many pustules, and are attended with such an itching, as to occasion a constant desire to scratch. When they break, the acrid fluid which they contained, falls on the neighbouring parts, and thereby spreads the disease over almost the whole body, if proper remedies are not used to check its progress. Where the pustules are very large, and attended with much inflammation, they are apt to run into boils. The animalcula which are seen in the pustules are the effect, not the cause of them; as all other stagnating fluids abound with microsgopic animals.

The remedy which has been employed with the greatest success in the cure of this disease is sulphur, which is not only used externally in the form of ointment, as in the unguentum sulphuris, but is sometimes also given internally. As its external use, although very efficacious, is however, attended with much inconvenience from the dirtiness of its application, as well as its disagreeable smell, other remedies are frequently substituted. The most efficacious of these are a solution of arsenic, or oxymuriate of mercury;* different combinations of the sulphuric acid,† white hellebore,‡ and a strong decoction of digitalis. In some cases of psora, I have succeeded by employing merely an infusion of tobacco as a lotion, two or three times a day.

Besides the hydrargyri oxymurias, other preparations of mercury have been employed with success, as in the formulæ specified

* B. Hydrargyr. Oxymuriat. gr. vj. Ammon. Muriat. gr. x. Aq. Distillat. Ziv. M. ft. Lotio.

Vel

R. Hydrargyr. Oxymuriat. gr. x. Ovi Unius Vitellum Adipis Præpar. Zij. M. ft. Unguentum.

† B. Acidi Sulphurici 388. Adipis Præparat. 3j. M. ft. Unguentum.

- t B. Veratri Pulv. 3j. Adipis Præpar. 3iv. M. ft. Unguentum.
 - Vel R. Pulv. Rad. Veratri Zj. Aq. Distillat. Oij. Decoque ad libram unam, et liquori frigefacto et colato adde Spirit. Rectif. Zij. M.
 - ft. Lotio frequenter utenda. Vel

R. Decoct. Veratri Zxij. Hydrargyr. Oxymuriat. 3ss. Ammoniæ Muriat. 3ss. M. ft. Lotio.

ORDER VIII.

below:* should any of these occasion heat, rash, or other effects of too powerful a stimulus applied to the skin, they are to be relieved by substituting a little plain lard, instead of the ointment, and this application is to be continued until the troublesome symptoms are perfectly removed.

That species of the itch which consists of small ulcers in the skin is readily cured by an internal use of the acid of sulphur, which increases the cutaneous absorption. The external application of sulphur, mercury, and acrid vegetables, acts on the same principles.

In that species of the disease which has been denominated Psoriasis Diffusa, the most beneficial effects have been derived from exhibiting the liquor arsenicalis, using warm bathing at the same time. The dose may be six drops three times a day, increasing it gradually to twelve or fifteen.

Such as are afflicted with the itch, should be debarred the use of high-seasoned dishes, salted meats, fish of all kinds, and heating liquors; their diet consisting principally of vegetables and milk, with a small proportion of animal food. They should shift their linen frequently, and pay the greatest attention to cleanliness. When the unguentum acidi sulphurici is used, the parts to which it is applied, should be covered with flannel instead of linen, on account of the destructive effects of the acid on vegetable substances.

In a paper read to the Medical Society at Paris, a new method of treating the itch has been proposed by Mons. Jadelot, which is by employing a bath prepared by adding to the usual quantity of water heated to about 98 of Farenheit's thermometer, four or five ounces of the sulphuret of potass. This bath is to be used once every day for five or ten days successively, according to the severity of the disease, the patient remaining in it nearly an hour each time. Considerable advantages are regarded by Mons. Jadelot as attached to this plan. The disease he thinks will be more expeditiously removed, and the cure more certain. It is less offensive, because the linen is not soiled with ointment; no sulphureous exhalation takes place from the patient, and the general habit is less impaired.

Fumigation has also been employed at Paris, by Dr. Gale, with success in the cure of psora, and this mode he prefers to all others, particularly in very bad cases. The fumigation is produced by throwing half an ounce of sulphur mixed with two drachms of nitre

 R. Hydrargyr. Præcipit. Alb. Zj. Hydrargyr. Submur. Zss. Sulphuris Sublimat. Zij.
 Ol. Essent. Lavend. M. xl. Adipis Præparat. Zij. M.

- It. Unguentum omni nocte hora decubitus applicandum.
- R. Hydrargyr. Præcipitat. Alb. Zij. Plumbi Superacetat. Potassæ Subcarbonat. ää gr. x. Adipis Præparat Žij. Essent. Bergamot. M. xx. M. ft. Unguentum.

Vel

88

into a warming-pan of hot coals, which is to be employed in the usual manner of warming a bed. The patient is then to strip naked, and get under the clothes, which are to be closely tucked round his neck and shoulders, so as to prevent as much as possible the escape of the gas. The process is continued about seven nights, and even the worst cases may be cured in this way, Dr. Gale says, without any inconvenience to the patient, who will usually sleep sound.

IMPETIGO, OR RING-WORM.

This is a cutaneous disease, chiefly occupying the scalp, but sometimes other parts of the body, and arises most frequently from coming in contact, or using the same comb, cap, or hat, with those already affected by it; but in some habits there seems a predisposition to it. It is a disorder more frequently met with in warm climates than in cold ones; is of a very contagious nature, and in inveterate cases is very difficult to eradicate.

It shows itself in small red pimples, which break out in a circular form, and contain a thin acrid fluid. When the body is heated by exercise, these itch intolerably, and upon being scratched, discharge their contents, which by falling on the neighbouring parts, spread the disease to a considerable degree. The original size of the circle formed by the pimples, is usually about that of a sixpenny piece; but in process of time it will become, by neglect, as large as the palm of the hand.

In some cases, the disease is so universal that the habit becomes tainted; the skin puts on a leprous appearance, is much disfigured with blotches, and the unhappy patient enjoys not a moment's ease from the intolerable itching and painful excoriations.

Where the disease is not of an inveterate nature, it may easily be removed by washing the parts affected with some kind of astringent lotion; * and where this fails, recourse may be had to the remedies advised for the cure of herpes. The application of mushroom catsup to the pimples is reported to be a very efficacious remedy. A poultice of the flowers of the ring-worm bush, French guayava tree (cassia alata,) is much employed in the West India islands, as are also lime juice and gunpowder.

It seldom happens that an internal use of medicine is necessary. Where the disease is very inveterate, some gentle alterative, such as the pilul. hydrargyr. submur. compos. with a decoction of the woods, may probably be most proper. See Herpes.

Many of the schools in the vicinity of London, and indeed throughout the whole kingdom, have of late, been much annoyed

> R. Zinc Sulphat. 3ss-3i. Plumbi Superacet gr. xv. Aq. Distillat. 3vj. M.

by the appearance of this disease among their youth under a very inveterate form, and chiefly occupying the scalp. This peculiarity owing, no doubt, to using the same comb for the intected and the healthy; and in this way it may very readily be communicated. By an inattention to this circumstance, I was once a witness of the disorder being very generally propagated through a large school of boys. They were in fact inoculated with the teeth of the comb imbued with matter from the head of the boy who was first affected, and who was an Indian or Creole lately arrived from the West Indies. A modern writer* has treated on this disease under the name of tinea capitis contagiosa, but in my opinion it is distinct from tinea.

The ring-worm generally appears on the head in a small circle of redness, which increases in diameter by degrees, and contracts a branny scurf, the hair separating at the roots from the slightest touch. After one circle has made its appearance, other similar circles may be expected soon to shew themselves, till they reach one to another, and at length occupy the whole of the scalp. Unless proper means are resorted to in time, glandular swellings will ensue, and sometimes ulcerations.

When the scalp is much affected, the treatment to be adopted should be, to shave the head every four or five days; to bathe it twice or thrice a day with the lotion of the sulphate of zinc; and to apply every night a little of the unguentum hydrargyri nitratis, washing this off again the next morning with warm water and soap and a bit of flannel. In inveterate cases, where glandular swellings or ulcerations attend we may advise alteratives internally, such as the hydrargyri submurias.

ACNE, OR BLOTCHED FACE.

According to Dr. Willan's arrangement, Acne belongs to the Order Tubercula, and the genus is characterized by an eruption of distinct, hard, inflamed tubercles; which are sometimes permanent for a considerable length of time, and sometimes suppurate very slowly and partially. They appear on the face, especially on the forehead, temples, and chin, and sometimes also on the neck, shoulders, and upper part of the breast; but never descend to the lower parts of the trunk, or to the extremities. As the progress of each tubercle is slow, and they appear in succession, they are generally to be observed at the same time in the various stages of growth and decline: and in the more violent cases, are intermixed with the marks and vestiges of those which have subsided. The eruption occurs mostly in persons of the sanguine temperament, and in the early part of life, from the age of puberty to thirty or thirty-five.

* See Mr. Wm. Cooke's Treatise on Tinea Capitis Contagiosa,

It is common to both sexes, but the most severe form of it is seen in young men.

Dr. Willan has noticed four varieties of this eruption, which he designates by the titles of Acne Simplex, Punctata, Indurata and Rosacea.

The Acne Simplex is an eruption of small vari which appear singly, and are not very numerous, nor accompanied by much inflammation, nor by any intermediate affection of the skin. Many of the tubercles do not proceed to suppuration, but rise gradually, become moderately inflamed, and again slowly subside in the course of eight or ten days, leaving a transient purplish red mark behind; but others go on to a partial suppuration, the whole process of which occupies from a fortnight to three weeks. The eruption recurs frequently at short intervals in some individuals; but in those who are more predisposed to it, it is more extensive, and perhaps never wholly disappears; at uncertain periods it is, however, more or less troublesome. Such persons often enjoy good health otherwise, and cannot refer the cutaneous complaint to any obvious exciting cause.

The affection being generally local, is to be treated by external applications, and the most proper are those of a gentle stimulating nature, such as lotions containing alcohol reduced or strengthened according to circumstances, by the addition of any distilled water, such for example as equal parts of spiritus tenuior and of rose or elder flower water. If the tubercles are much inflamed, and many of them pustular, the effect of a very acrid lotion would be to render them more confluent, and to produce the formation of a crust of some extent, as well as to excite an inflammatory redness in the adjoining skin.

As the inflammatory disposition subsides an additional stimulus is often useful, such as from half a grain to one grain, or even more of the muriate of mercury dissolved in each ounce of the spirit, or one drachm or more of the liquor potassæ, or of muriatic acid in six ounces. Acetous acid, and the liquor ammoniæ acetatis afford also an agreeable stimulant in proper proportions. Sulphur yields a small portion of its substance to boiling water poured upon it, and allowed to infuse for twelve or fourteen hours, a quart of water being added to about an ounce of broken sulphur. In slight cases a lotion of this nature has been found advantageous, and especially in removing the duskiness and roughness in the face connected with the disease.

Acne Punctata. In this variety of the disorder the eruption consists of a number of black points, surrounded by a slight border of cuticle. These are vulgarly considered as the extremities of small worms or grubs, because when they are pressed out, a sort of worm-like appendage is perceived attached to them, but in reality they are only concreted mucus or sebaceous matter, moulded in the ducts of the sebaceous glands into this vermicular form, the extremity of which is blackened by exposure to the air. In consequence of the distention of the ducts, the glands themselves sometimes inflame and form small tubercles with little black points on their surface, which suppurate partially, as in the foregoing species, but many of them remain stationary for a long period, without ever passing into an inflammatory state.

These concretions may be extracted by pressing on both sides of the specks, with the nails, until the hardened mucus is sufficiently elevated to be taken hold of. When the puncta are removed, the disease becomes Acne Simplex, and requires the same treatment with that species.

Dr. Underwood* has recommended the use of a solution of the earbonate of potass internally in these cases, and Dr. Willan was in the habit of occasionally prescribing the oxymuriatic acid. One or two tea-spoonfuls of this liquid, taken in a glass of water three times a day, for a considerable period, has sometimes appeared to benefit the health, and improve the colour and smoothness of the skin, but medicines of this nature are seemingly more adapted to the subsequent species of the complaint, particularly the Acne Rosacea.

Acne Indurata. The tubercles are larger, as well as more indurated and permanent in this species than in Acne Simplex. They are of a conical conoidal form, and are occasionally somewhat acuminated, as if tending to suppuration, being at the same time of a bright roseate hue; but many of them continue for a great length of time in a hard elevated state without any disposition to suppurate. Others, however, pass on slowly to suppuration, the matter not being completely formed in them for several weeks, and then only a few of the tubercles are removed by that process. They are frequently very numerous: sometimes two or three coalesce, forming a large irregular tubercle, which occasionally suppurates at the separate apices, and sometimes only at the largest. In whatever mode they proceed, the vivid hue of the tubercles gradually becomes purple or even livid, especially in those which show no tendency to suppurate. Upon the suppurating tubercles slight crusts form, which after a time fall off, leaving small scars surrounded by hard tumours of the same dark red colour; and these sometimes suppurate again at uncertain periods, and sometimes slowly subside and disappear, leaving a purple or livid discolouration, and occasionally a slight depression, which is long in wearing off.

The tubercles, even when they do not suppurate, but especially while they continue highly red, are always tender to the touch, so that washing the face, shaving, the friction of the clothes, &c. produce pain. The disease in its most severe form, exhibits the eruption nearly covering the face, breast, shoulders, and top of the

* See his Observations relative to Grubs in his Treatise on the Diseases of Children, vol. ii., p. 167, 5th Edition.

t

back, but does not descend lower than the ordinary tippet in female dress.

The general health does not usually suffer, even under this aggravated form of the eruption. Many persons, however, who are affected with the eruption are liable to disorders of the bowels and stomach, to hemorrhoids, and some to phthisis pulmonalis. Its first appearance too, is frequently ascribed to some irregularity of diet, or to some cold substance swallowed when the person had been overheated, and was in a free perspiration. Hence the appearance of the first eruption is not unfrequently somewhat sudden.

By a steady use of external stimulants, combined with a proper regulation of diet and exercise, the Acne Indurata is often greatly alleviated, and sometimes entirely removed. Even from the beginning, the eruption will bear a more acrid stimulus than in the inflamed Acne Simplex. A spirituous lotion, at first a little diluted, and containing the oxymuriate of mercury in the proportion of a grain or somewhat less to the ounce of the vehicle, is often extremely beneficial. An empirical preparation, vended under the name of Gowland's lotion, which is generally supposed to contain this mercurial salt in an emulsion of bitter almonds, has been much used, and where its strength happens to accord with the degree of irritability in the eruptions, it is doubtless beneficial in this species of the disease. Many other stimulants* may be substituted with a similar effect. In general it will be found requisite to augment the activity of all these applications, in the progress of the treatment, partly in consequence of the diminished effect of an accustomed stimulus, and partly on account of the increasing inertness of the tubercles, as the inflammatory state subsides, which must be determined by the appearances.

Frequent purgatives, which are often resorted to, are of no advantage, but on the contrary only tend to augment the disease in feeble habits. The copious use of crude vegetables in diet, which the misapplication of the term "Scurvy" has introduced, is likewise to be deprecated as well as the free use of vegetable acids, especially in constitutions predisposed to indigestion. It is a fact not easy to explain, that under many modifications of cutaneous inflammation, especially about the head and face, inflammation is immediately increased in sympathy with the offended stomach, when these substances are taken. In cases of Acne Indurata, the diet should be

 * R. Ol. Amygdal. Ži. Liquor. Potassæ Zij. Aq. Rosæ Zviss. M.
 ft. Lotio ter quaterve in die utenda. Ved
 R. Misturæ Amygdal. Amar. Zvss. Spirit. Camphoræ Zss. M.

ft. Lotio.

Vel R. Misturæ Amygdal. Amar. Zvj. Spirit. Rorismar. Ziss.

Hydrargyr. Oxymuriat. gr. iv. M.

ft. Lotio partibus affectis ter in die applicanda.

good, light, and nutritious, but not stimulating, consisting of animal food, with well dressed vegetables, and the farinaceæ, wine and fermented liquors being omitted, or taken with great moderation.

Internally, medicines are generally supposed to effect very little, but in some inveterate cases an increased amendment* has been observed, when in addition to the external treatment already noticed, small doses of soda, sulphur and antimony[†] were at the same time administered, and by which plan duly persevered in, the skin has been perfectly cleared.

Acne Rosacea. This species of Acne differs in many respects from the preceding. In addition to an eruption of small suppurating tubercles, there is also a shining redness, and an irregular granulated appearance of the skin in that part of the face which is affected. The redness commonly appears first at the top of the nose, and afterwards spreads from both sides to the cheeks. At the commencement, it is not uniformly vivid, but is paler in the morning, and readily increased to a deep and intense red after dinner, or at any time if a glass of wine or spirits be taken, or the patient be heated by sitting near the fire, or by active exercise. After some continuance in this state, the texture of the cuticle becomes gradually thickened, and its surface uneven or granulated, and variegated by reticulations of enlarged cutaneous veins, with smaller red lines stretching across the cheeks, and sometimes by the intermixture of small suppurating tubercles, which successively arise on different parts of the face.

Acne Rosacea does not often occur in early life, except where there is a great hereditary predisposition to it; in general it does not appear before the age of five and thirty or forty; but it may be produced in any person by the constant immoderate use of wine and spiritous liquor. In such cases the greater part of the face, even the forehead and cheeks are often affected, but the nose especially becomes tumid and of a fiery red colour, and in advanced life, it now and then enlarges to an enormous size, the nostrils being distended, or the alæ fissured, as it were divided into separate lobes. At this period of life too, the colour of the Acne Rosacea becomes darker and more livid; and if suppuration takes place in any of the tubercles, they are apt to put on an unfavourable appearance, and do not readily assume a healing disposition.

In young persons, however, who are hereditarily predisposed to this complaint, irregular acrid patches not unfrequently appear in-

* See Dr. Bateman's Practical Synopsis of Cutaneous Diseases, p. 288. 3d Edition.

† R Sulphur. Loti 3ss. Sodæ Subcarbon. Ji.—3ss. Antimon. Tartarizat. gr. i.—6th. M. ft. Pulvis mane nocteque sumendus. Vel R. Sodæ Subcarbon. gr. xxv. Sulphur. Loti Jij. Pulv. Antimon. gr. i. M. ft. Pulvis bis in die adhibendus. the face, which are often smooth and free from tubercles, and sometimes throw off slight exfoliations at intervals. If great temperance both in food and drink be not observed, these patches may be gradually extended until the whole face assumes a preternatural redness.

No danger, and but a trifling inconvenience accompanies Acne Rosacea, but those afflicted with it are usually solicitous to have it removed. For this purpose strong restringents and sedatives, such as a solution of the plumbi superaceta's, are often employed; but although these succeed in repressing the eruption, they are apt to aggravate the internal disorder, and to give rise to severe headach and other unpleasant complaints. Moreover, the stimulants which are beneficial, under proper regulations in most of the other forms of Acne are generally prejudicial in this, by greatly aggravating it. Where restringents are applied externally to the patches of reticulated veins, such only as very dilute spirituous or acetous lotions, with or without a small proportion of the acetate of lead; or simple ointments combined with alum, acetate of lead, &c. in very small quantities should be used.

The perfect cure of this species of Acne is seldom accomplished ; for whether it originates in a strong hereditary predisposition, or from habitual intemperance, the difficulties in the way of correcting the habit of body, are nearly insurmountable. The regulation, however, of the diet, is important in both; when the stomach or liver is disordered, the symptoms may sometimes be palliated by the liquor potassæ or other antacids, such as soda, &c. which seem also to have some influence in lessening inflammatory action in the skin. It will be advisable to keep the bowels regular and open by some gentle laxative, if they are torpid. A slight course of the submuriate of mercury joined with antimony, as in the pilulæ hydrargyri submuriatis, with a decoction of sassafras or elm bark might in some cases possibly prove serviceable. The liquor arsenicalis has sometimes been found beneficial; the patient may begin with eight drops twice a day, gradually increasing the dose to fifteen or twenty.

Should a severe head-ach, impaired sight, or other ill effects arise from a recession of the cutaneous eruption in consequence of restringents being applied externally, the insertion of an issue of one or two peas between the shoulders might be advisable.

CHIGRE.

THE Chigre is a kind of small sand-flea which proves very troublesome in the West Indies, by insinuating itself into the soft and tender parts of the fingers and toes, more usually than into other parts of the body, particularly under the nails, where it continues to increase in size, causing no farther pain than a disagreeable itching and heat. In process of time, however, a small

ORDER VIII.

CHILBLAIN.

bag or bladder is formed, in which are deposited thousands of nits or ova, that become so many young chigres, and, if not speedily extracted, create running ulcers. Some people have lost their limbs by amputation, nay even their lives, by having neglected to root out these vermin in proper time.

The moment therefore that an itching, redness, and heat more than usual are perceived in any part affected with a chigre, it will be advisable to extract it. This is usually done with a sharppointed needle, by some dextrous negro, who picks out the insect, and, if a cyst is formed, endeavours to take out this whole also; for by breaking it, troublesome ulcers are sometimes formed. The cavity is then usually filled up with tobacco-ashes or snuff.

In very inveterate cases, where, from neglect, either the hands or feet are much beset with chigres, it may be necessary, after the extraction of the several cysts, to wash the parts with a strong decoction of tobacco, or a solution of the sulphate of copper.

PERNIO, OR CHILBLAIN.

CHILBLAINS are painful inflammatory swellings, of a deep purple or leaden colour, to which the fingers, toes, heels, and other extreme parts of the body are subject, on being exposed to a severe degree of cold. The pain is not constant, but rather pungent and shooting at particular times, and an insupportable itching attends. In some instances, the skin remains entire, but in others it breaks, and discharges a thin fluid. When the degree of cold has been very great, or the application long continued, the parts affected are apt to mortify and slough off, leaving a foul, ill-conditioned ulcer behind.

Children and old people are more liable to be troubled with children than those of a middle age; and such as are of a scrofulous habit, are remarked to suffer severely from them.

The best mode of preventing these affections is to avoid with much care any exposure to wet or cold; wherefore those who are subject to them should be cautious, on the approach of winter, to cover the parts which are apt to be injured with woolen gloves and stockings, and not expose the hands or feet too precipitately, when cold, to a considerable degree of heat.

In common cases of chilblains, as soon as any part is perceived to be affected, it will be proper to rub it well with warm spirits of rosemary, to which a small addition of spirits of turpentine has been made; after which we may apply pieces of soft linen, moistened with camphorated spirits or any of the embrocations here advised,* and they are to be kept on constantly.

> R. Aluminis Zij. Acid. Acetici. Spirit. Rectif. Ten. ãã Oss. M. 89

WORMS.

When the swellings break and discharge a thin matter, or ulcerate, poultices and emollient ointments may be applied for a few days; but as these are apt to induce fungous excrescences over the sores, which it will be difficult afterwards to remove, they should not be persisted in long. The occasional application of caustic to the edges, and dressing the sore daily with the unguentum hydrargyri nitratis, will effectually prevent any luxuriancy of granulation. Should this be found of too escharotic a nature, its strength may easily be reduced by a small addition of the unguentum cetacei.

DISEASES NOT REFERRIBLE TO ANY PARTICULAR CLASS.

VERMES, OR WORMS.

THE human body is infested by three kinds of worms, viz. the ascarides, or small white worm; the teres, or round worm, and the tænia, or tape worm, which is flat, consists of many joints, and is usually of a considerable length. The last is, however, more rarely met with in this country than the others: but in Germany and Switzerland the inhabitants are much troubled with it. Different situations of the intestines have been mentioned as being occupied by each kind, particularly the rectum as the seat of the ascarides, where they are observed always involved in mucus; the teres occupy the small intestines and sometimes the stomach; the tænia the whole intestinal tube, more especially the ilium.

Unwholesome food, with a bad digestion, seems to be the principal cause of worms. They appear most frequently in those of a relaxed habit, and whose bowels contain a preternatural quantity of mucus, or slimy matter. Hence it is a disease most common to children; but they sometimes prevail in adults to a very high degree, particularly in those who live chiefly on a vegetable diet. The tape worm is not often met with in infancy or childhood; instances of it do, however, now and then occur.

R. Liniment. Camph. Saponis ää 358. Ol. Terebinth. 3iij. M. Vel R. Liniment. Sapon. 3iss. Tinct. Lyttæ 3ij. M. Vel

R. Liniment. Sapon.

Liquor. Ammon. Acetat. aa 3j.

_____ Ammon. 3ss. M.

WORMS.

Worms may readily be distinguished by the following symptoms, viz. variable appetite, fetid breath, acid eructations and pains in the stomach, grinding of the teeth during sleep, picking of the nose, paleness of countenance, hardness and fullness of the belly, slimy stools, with occasional griping pains, more particularly about the navel, heat and itching about the anus, short dry cough, emaciation of the body, slow fever, with evening exacerbations, and irregular pulse, and sometimes convulsive fits.

It is often a very difficult matter to expel worms from the body, but more especially the tænia. When they prove fatal, it is by their erosion of particular parts, and their inducing a tabid state.

In the cure of this disease we must have in view, first, the effecting the destruction and discharge of the worms; and secondly, the preventing their future generation.

The first of these is to be accomplished by certain remedies, known by the name of vermifuges, which all act in one of the three following ways.

1st. By simple evacuation or purging, as mercury, rhubarb, jalap, and aloes; as also the different strong bitters, as rue, tansy, and wormwood.

2dly. Mechanically, as the pulvis stanni, cowhage, &c. or,

3dly. Chemically, as lime-water, which loosens their adhesion to the intestines by dissolving the mucus in which they are involved.

We may begin with those which act mechanically,* and which have been found the most powerful; and after continuing them for two or three days, we may have recourse to those which have a purgative effect,† changing both after a continuance of some time, for those which act chemically.‡ Along with those which act

R.	Stanni Limatur.	† R. Hydrargyr. Submuriat. gr. iij v.
	Confect Absinth. aā 3ss.	Pulv. Rhei. gr. x. M.
		A divi kilici. git at this
0	Syr. Simpl. q. s. M.	
ft.	Electuarium, cujus sumat. 3j.	Vel
	omni mane, vel bis in die.	R. Pulv. Jalapæ gr. x.
	Vel	Hydrargyr. Submuriat. gr. iij. M.
R.	Stanni Limatur. 3ss.	
-/	Confect. Rutæ Aj.	Vel
		R. Olei Ricini ZssZj. pro dos.
6	Syr. Zingib. q. s. M.	IX. Oler Kielin 385-31. Pro dos
	Bolus.	
1	Stizolobii gr. vj.	Vel
R.	Stizolobii gr. vj.	Ro. Aloes Spicat Pulv.
	Limatur. Stanni gr. xv. M.	Pulv. Jalapæ ää Aj.
ft.	Pulvis, mane et nocte capiendus.	Syrup. Rhamni q. s.
	Vd	ft. Massa in pilulas xij. distribuenda
77		quarum sumat tres vel quatuor pro
Ŋo.	Stizolobii gr. ivviij.	
	Mel Optim. vel. Theriac. q. s. M.	dos.
ft.	Bolus.	and the second state of th
	Vel	t R. Liquor. Calcis. Oss. in dic.
R.	Stizolobii 3j.	the million current comments
	Syrup. Simpl. q. s. M.	Vel
5.	Flastuarium Capiat Cochl minimum	
ft.	Electuarium. Capiat Cochl. minimum	R. Pil. Saponis.
	mane primo per dies tres.	

mechanically, it will be proper to employ some kind of bitter infusions.*

If these means prove ineffectual, we may then make use of the Indian pink root, or spigelia, which has on many occasions been found a very powerful medicine. About ten grains of the powder may be given morning and night to a child of eight or ten year's old, to which age the doses of the preceding remedies are adapted. The spigelia is without doubt a poisonous and narcotic vegetable, and it is in all probability by virtue of this poisonous quality that it proves so beneficial in cases of worms.

By a proper use of stizolobium, siliqua hirsuta, or cowhage (the dolichos pruriens of Linnæus,) with the oleum ricini after every third dose as a purgative, we seldom however shall have occasion to seek relief from any other medicine, as in several hundred cases where I had used it during my practice in the West Indies, I never knew it once to fail. It appears to have been but very lately introduced into this country, which considering its wonderful vermifuge powers, is somewhat surprizing.

The stizolobium or siliqua hirsuta is a plant like the vine, long, slender, and creeping. The leaves are thin, pointed, and covered with a down. The flowers grow in clusters, and are followed by a pod, somewhat similar to the common pea in shape and size, and containing several purple beans. The pods are thickly covered by very fine stiff pointed hairs, which, upon being applied to the skin, produce an intolerable itching, and it is only this downy portion of the plants that is employed to destroy worms.

A decoction of the Geoffræa inermis, or cabbage-bark, is another remedy much used in the West Indies, but more particularly in Jamaica, for destroying worms, and often with a very happy effect.

For the destruction of ascarides it is very usual to throw up injections into the rectum that will prove obnoxious, and thereby dislodge them. Any of those recommended below⁺ may be tried.

Turpentine has been used with success in the form of clyster.

R. Rad. Gentian. Contus. Fol. Absinth. — Rutæ. Cort. Limon. ää 5ij. Aq. Ferventis Oj. Macera per horam unam, et cola.
R. Liquor. Calc. tepid. 3x, pro Enemate. Vel
R. Fol. Sabin. — Rutæ — Absinth. ää 3üj. Coq. ex Aq. Puræ Oj. ad 3x. Colat. adde Ol. Ricini 3ss. M.

ft. Enema,

R. Spicul. Stizolobii gr. x. Decoct. Avenæ Zvj-Zx. M. ft. Enema.

Vel

Vel

B. Alocs Vulgaris Pulv. 3j. Decoct. Avenæ 3x. M.

Vel

R. Tabaci 3ss. Aq. Fervent. 3x. Col.

About two drachms of it, blended with a decoction of oat-meal, may be thrown up at a time.

An injection of the down or hairy part of the stizolobium, mixed in a little thin gruel, might possibly have a very good effect. Dr. Darwin has proposed the introduction of a piece of candle up the rectum, well smeared with mercurial ointment, as a likely method to destroy ascarides.

A peculiar mode of employing tobacco in cases of worms has been recommended by Dr. Barton,* and which we are informed by him, has, in many instances, produced very happy effects. The leaves are pounded with vinegar, and applied in the shape of a poultice to the region of the stomach or abdomen. "In consequence of this application, worms are often discharged," he mentions, "after powerful anthelmintics have in vain been administered internally." A similar practice I know is adopted in the West Indies, where it is usual to apply a cataplasm of the expressed juice of the aloe-tree to the abdominal region, for the purpose of dislodging worms, and I have observed that in many cases the remedy seemed to prove a powerful auxiliary. Its efficacy has extended however only to cases of the round worm.

The male fern, or filix mas, which forms the basis of Madame. Noufler's celebrated remedy, is a medicine which has been much extolled for its destructive powers to the tape-worm, which, of all others, proves the most difficult to expel from the body. The dose for an adult is from one to two drachms. After two doses, it will be right to give a purge of the submuriate of mercury and jalap, in about the proportion of five grains of the former to five-and-twenty of the latter.

The common spirit of turpentine, it appears, † has recently been administered in doses from half an ounce to two ounces, with a very good effect in some cases of tape-worm, having caused many feet in length of the animal to be brought away, or expelled. When considerable doses of this medicine are given, it may be necessary to defend the kidneys and stomach from its action by ordering the patient to drink plentifully at the same time of emollient liquors. It frequently produces purging, and this speedily.

The pomegranate root has been found a very effectual remedy for destroying this species of worm.

Sulphureous waters, such as those of Harrowgate, in this country, and of the Islands of Jamaica and Nevis, in the West Indies, have been found, when drank upon the spot, to be very good anthelmintics.

Harrowgate water is a safe and powerful remedy against the

<sup>Reported in vol. viii. p. 428. of the Medical and Physical Journal.
Reported in No. 131 and 132 of the Medical and Physical Journal.</sup> See Transactions of the London Medical Society, Vol. I.
See Edinburgh Medical Journal for January 1807.

round worm and ascarides, when taken in such a dose as to prove a brisk purgative; and in the latter case, when used likewise as a clyster, the ascarides being chiefly confined to the rectum, and therefore within the reach of this form of medicine.

Those who are afflicted with worms should abstain from all crude vegetables and unripe fruits, making their diet consist chiefly of animal food that is light, nutritive, and easy of digestion.

After a proper course of the vermifuge medicines which have been advised, we should employ such others as have a tendency to strengthen the stomach and intestines; in order to prevent any worms from being generated in future; a relaxation of these parts being a constant attendant on the disease. The most proper tonics are the cinchona bark, astringent bitters, and chalybeates; various forms of which will be found under the head of Dyspepsia.

OF POISONS.

Poisons are of four kinds—mineral, vegetable, aerial, and animal. Mineral poisons are to be distinguished from vegetable ones by their action. The former corrode, stimulate, or inflame; the latter generally stupify, and leave no marks of inflammation. None of the mineral poisons terminate life, till after a most excruciating operation of two or three hours at least; whereas some of the vegetable class destroy in a few minutes. From the animal poisons the distinction is as striking; for, although in the plague, the mouth and throat are frequently affected in the same way, yet the local disease of the stomach is never present. The aerial poisons operate still more quickly than any of the other classes, and their action on respiration is so peculiar, that it can never be mistaken.

OF THE MINERAL POISONS.

THE chief of the mineral poisons are arsenic, oxymuriate of mercury, and lead.

Where arsenic has been administered, or taken perhaps in a mistake for some other medicine of a similar colour, a pricking and burning sensation will soon be experienced in the stomach, sudden and excruciating pains will be felt in the bowels, a severe vomiting will arise, the tongue, mouth, and throat will become rough and parched, and an unquenchable thirst will prevail, with much anxiety and restlessness. If the dose has been considerable and proper antidotes have not been employed in time, an inflammation of the stomach and intestines will be the consequence, which will soon terminate in gangrene, giving rise to much distention of the abdomen, coldness of the extremities, fetid vomiting and stools, hiccups, and lastly, the death of the person.

A case reported in the 5th volume of the Medical and Physical

Journal, p. 543, shows, that arsenic as well as some other metallic poisons, may be taken into the system by the absorbents, and thereby produce very baneful effects on the constitution.

There are two theories entertained with respect to the mode in which arsenic operates: the one is, that its deleterious properties are owing to the action of its sharp spiculæ on the stomach; the other, that it has a peculiar action on the nervous system. Neither of these seems, however, to be true to the extent meant to be inculcated.

The effects produced by swallowing oxymuriate of mercury in a considerable dose are pretty similar to those occasioned by arsenic.

The effects of lead introduced into the stomach and bowels have already been noticed under the heads of Colica Pictonum and Palsy.

From poisons of all kinds, more or less danger is always to be apprehended; but the degree will ever be in proportion to the quantity which has been swallowed, and to the time which has elapsed previous to any assistance being given.

When an animal is killed by arsenic, or the oxymuriate of mercury taken internally, the stomach is usually found to bear marks of inflammation, and it is a very general opinion that this inflammation is the cause of death, and that it is the consequence of the actual contact of the arsenic with the internal coat of the stomach ; but we are told by Mr. Brodie,* that as a general proposition, the first of these opinions is incorrect, as he has found in several cases the inflammation of the stomach so slight, that on a superficial observation it might have been easily overlooked, and that in most of his experiments with the poison of arsenic, death has taken place in too short a time for it to be considered as the result of inflammation. He is of opinion that vegetable substances when applied to wounded surfaces, affect the system by passing into the circulation through the divided veins, and he thinks that arsenic, in whatever way it is administered, does not produce its effects on the stomach until it is carried into the blood. In short, that the symptoms produced by arsenic may be referred to the influence of the poison on the nervous system, the heart, and alimentary canal.

In all cases of poison arising either from arsenic, oxymuriate of mercury, or any other mineral, it will be necessary to procure as speedy and quick an evacuation upwards as possible, by means of a strong emetic ;† drinking freely afterwards of diluting liquors, such as a decoction of barley, with gum. acaciæ, mutton and veal

* See his Observations on the Action of Poisons on the Animal System which were read before the Royal Society in February 1812.

† B. Zinc. Sulphat. gr. xv.---5ss. Pulv. Ipecac. gr. x. M. ft. Pulvis statim sumendus. Vel R. Antimon. Tartarizat. gr. ij. Zinc. Sulphat. gr. xv.—)j. ft. Emeticus. broths, linseed-tea and milk, in order to sheathe the parts, and prevent their being acted upon by the particles of the poisonous matter.

With the same intention, oil is not only frequently administered by the mouth, but likewise thrown up into the intestines in the form of clyster, mixed with a decoction of emollient herbs.

It appears, however, from numerous trials, that when arsenic is given to animals combined with oil, butter, or other fatty substances, they are destroyed much more quickly than when it is given in an aqueous vehicle. The use of fat bodies ought therefore to be interdicted during the first moments in cases of such a poison, and mucilaginous and gelatinous substances be employed in their stead.

Alkaline salts have been found to diminish the injurious effects of mineral poisons, and therefore in accidents of this nature it will always be advisable to make use of them without loss of time. For this purpose, dissolve about an ounce of the subcarbonate of potash, in half a gallon of water, and give the patient a teacupful frequently.

Where none of these salts are at hand, then a small quantity of wood-ashes, mixed up with boiling water, so as to make it of a sufficient strength, may be substituted, suffering the liquor to stand until it settles, and then filtering it through linen for use.

The potassæ sulphuretum is a remedy which will afford great relief in cases of poison both from arsenic and the oxymuriate of mercury as well as alkaline salts. The patient may therefore take a drachm of it in a pint of warm water.

Of all antidotes to the poison of the oxymuriate of mercury we are informed by a French writer* that he found albumen (which is only the white of egg dissolved in water and filtered) to be the most powerful and efficacious. It is to be properly diluted with water previous to use.

On the principle of removing inflammation in cases of mineral poisons, it may be advisable to employ copious bleeding, together with the application of a large blister to the epigastric region, keeping the bowels open at the same time with frequent doses of the oleum ricini. A successful case of this nature is recorded in the 2d volume of the London Medico Chirurgical Transactions.

Indeed when inflammation is only commencing from the absorption of the mineral, and the morbid symptoms have not yet reached to any alarming height, it would appear that after having administered an emetic to clear the stomach of the poisonous particles and then an oily purgative to evacuate the bowels, blood-letting is a remedy obviously pointed out.

In cases where the poison of verdigris has been recently swal-

^{*} See Traité des Poisons par M. P. Orfila, Docteur en Medicine, Tom. 1. Partie I.

lowed, emetics should first be given, and afterwards cold water, gently alkalized, ought to be drank in abundance.

By experiments made on animals by the French writer just quoted, it was ascertained that sugar exercises a chemical action on verdigris, and renders it insoluble in water. It was therefore used by him and others as an antidote to verdigris, and was found in all cases of this poison to allay the pain and other alarming symptoms, and to produce an immense quantity of liquid stools.

Those who have eaten povisions prepared in a copper vessel badly tinned, are occasionally attacked a short time afterwards with symptoms characteristic of the poisonous effects of the metallic substance, in which cases the exhibition of charcoal has proved highly beneficial when other remedies have failed.*

To obviate the deleterious effects of lead introduced into the stomach and bowels, the means which have been advised under the head of Colica Pictonum must be adopted. I would however mention here, that the sulphates of soda and magnesia, are antidotes to the salts of lead, and barytes.

Muriate of soda counteracts the corrosive effects of nitrate of silver.

Milk is the real antidote of muriate of tin, by which it is completely coagulated. The coagulum contains muriatic acid and oxide of tin, and is not deleterious.

Acetic acid is the best antidote against the effect of alkalies.

Calcined magnesia answers very well as an antidote to the corrosive action of mineral acids, if used very soon, or the patient may drink freely of luke-warm water to weaken the causticity of the poison, and then he may take a solution of the subcarbonate of potass or clean pearl ashes in water (about half an ounce of either of the former to a pint of latter) dividing it into six or eight draughts. Having neutralized the poison with the alkaline solution, or evacuated it by vomiting, we may then advise the patient to drink freely of milk should there be a burning heat in the stomach and bowels. Clysters of the same may also be injected frequently to sheath the intestinal canal.

The following are the tests by which arsenic may be discovered in the contents of the stomach, where it has been administered as a poison. First, if a few grains of it are thrown on a red hot iron, a smell like garlic will be perceived. 2dly. If a few grains are placed between two plates of copper, and subjected to a red heat, the copper becomes whitened. 3dly. Where the quantity is sufficient, some wheat may be steeped in a solution of it, and which, if given to chickens or small birds, will destroy them.

A simple and efficacious mean for detecting the presence of arsenic is that of Bergman. It consists in infusing a portion of the suspected matter in a solution of vegetable alkali : after stand-

ing an hour or two, pour upon it a solution of the sulphate of copper.

If any arsenic is present, the copper will be immediately converted into a beautiful green, and will soon be precipitated. In this way water, or the contents of a stomach supposed to contain arsenic, may be examined.

The precipitation of arsenic from any fluid in which it is dissolvmay also be made by an alkaline hydro-sulphuret.

Another process for discovering the presence of arsenic is by combining it with silver. This test has been strongly recommended by Mr. Hume, of Long-acre, under the title of the ammoniaconitrate of silver, and is thus prepared : Dissolve a few grains, say ten, of the nitrate of silver, called lunar caustic, in about nine or ten times its weight of distilled water; to this add, by a drop at a time, a solution of ammonia, till a precipitate is formed. Continue to add the ammonia, now and then shaking the bottle, till the precipitate shall be taken up, and the solution again become transparent, or nearly so, as the ammonia need not be in great excess, if in any; for, a solution of ammonia being lighter than water, the superfluous portion would remain on the surface of any fluid to which this test liquor may be applied.

This simple liquid, if kept in a phial with a glass stopper, wilk not easily spoil. Its application is very simple; for nothing more is required than to dip a strip of glass into this liquor, and apply it to the solution containing arsenic. Should the material suspected to contain arsenic be of a dry nature, such as a mixture of sugar, meal, bread, meat, or any other kind of food, let some boiling water be poured on the suspected substance, and filtrate the solution through paper. If a bright yellow colour appear on presenting the nitrate of silver, we may conclude, without reserve, that there is arsenic in the mixture under examination. It is said by Mr. Hume, that this test, by proper management, will prove the existence of white arsenic, even if dissolved in more than four hundred thousand times its weight of water.

For the discovery of the oxymuriate of mercury, the methods almost exclusively resorted to, are its precipitation by means of one of the carbonated fixed alkalies, or by lime water, which detach it under the form of an orange coloured, or orange yellow, sediment. Dr. Bostock has lately recommended muriate of tin.

The presence of lead may be detected by adding a little sulphuric acid, which will precipitate the mineral in the form of a white powder. Sulphuret of potash, or lime, may also be employed, which will occasion a blackish deposit.

When copper is taken into the stomach, the beautiful blue colour produced in its solutions by pure ammonia, is the most decisive and satisfactory evidence that can be required.

Such are the tests by which the practitioner will be enabled to form his opinion with tolerable accuracy, if called upon to appear

before a court of judicature in cases of supposed poison by any mineral.

Before I quit this subject, it may not, however, be amiss to notice a peculiar appearance which is now and then met with in the stomach on dissection, and which, in a case of judicial investigation, might be mistaken by the inexperienced practitioner for the effect of some mineral poison. I allude to the dissolved or eroded state in which a portion of this organ is at times found on anatomical inspections, and solely occasioned by the gastric juice. Several well authenticated instances have lately been brought forward, proving satisfactorily a solution of the coats of the stomach, either partly or wholly, by this secretion. Such a solution is most frequently met with in those who have been suddenly deprived of life when in full health, a circumstance first noticed by the late Mr. John Hunter; but still the occurrence is not confined to such cases alone; it has been found in those who have died of lingering and debilitating diseases.* This, however, is in contradiction to the opinion of some practitioners who have written on the subject; for they hardly conceive it possible that the coats of the stomach can be dissolved in a person labouring under a state of debility at the time of death, by the gastric juice. The fact appears, nevertheless, incontrovertible.

In the case of the young woman at Liverpool, whose body was opened under the supposition of being poisoned, and for which a trial was instituted, a hole of considerable size was discovered in the stomach; but as no particles of any metallic poison were found, and one of the physicians who was examined as an evidence suggested the possibility of the erosion being occasioned by the gastric juice, the prisoner⁺ was acquitted. The case and result gave rise to much medical controversy at the time.

OF VEGETABLE POISONS.

Some species of fungi, particularly the small argaric, denominated champignon by the French, nearly resembling mushrooms, as well

^{*} See Mr. Burns's Observations on Digestion of the Stomach after Death in the 22d Number of the Edinburgh Medical and Surgical Journal.

[†] Several experiments made by Dr. Bostock, of Liverpool, in consequence of the acquittal of this person, and recorded in the seventeenth Number of the Edinburgh Journal, ought to have some influence in all judicial proceedings, where the question of poisoning is agitated. He found that an animal may be suddenly killed by receiving a metallic poison into the stomach, and yet that the nicest tests may not be able to detect any portion of the poison, after death, in the contents of the stomach. A poison may, I think, produce fatal effects, and yet be so completely evacuated by vomiting and purging, as to leave no trace, discoverable by chemical analysis, in the contents of the alimentary canal. A case reported in the 26th Number of the Edinburgh Journal by Dr. Henry, confirms this opinion.

as laurel water, hemlock, nightshade, foxglove, and other plants of the narcotic tribe, by being taken through mistake, often prove a source of poison. In the West Indies similar accidents frequently happen from using the cassava root, in its crude state. In this state it acts as a most deadly poison: but by having its acrimonious juice carefully expressed, and being afterwards baked into thin cakes, it becomes a wholesome and nutritive kind of bread, much used in most of the islands, as also in Africa. Such is the wonderful effect produced by fire over this plant.

The symptoms occasioned by all poisonous substances of the vegetable class are, giddiness, confusion of sight, wildness of the eyes, palpitations, loss of memory and voice, stupor, nausea, vomiting, great distention of the stomach, universal twitchings and convulsions.

Under accidents of this nature we must attempt the immediate evacuation of the offending matter; but it is only quickly after the narcotic has been taken, and before it has excited its peculiar symptoms, that an emetic can be advantageously given, as the efforts to vomit might increase the dangerous determination of blood to the head. The most proper emetic will be a strong solution of the sulphate of zinc or tartarized antimony, as advised under the head of mineral poisons.

A very singular case is related in the French Dictionary of Medical Sciences among the Cas Rares of a man 60 years of age, who swallowed a piece of meat which stuck in the æsophagus, near the lower end of the tube. Alarming symptoms followed quickly, bu the surgeon could not displace the foreign body. He opened the median vein in the arm, and injected four grains of tartarized antimony dissolved in an ounce of water. About a minute afterwards, the patient vomited up the piece of meat. Query. Might not the same plan be adopted with advantage in cases of poison from opium and other powerful narcotics where the patient is deprived of sensibility, or the power of swallowing, or where there prevails very great torpidity of the stomach?

To counteract the effects of the poison, the patient should be made to drink copiously, if possible, of liquors strongly acidulated with the juice of lemons, vinegar, or sulphuric acid, giving the preference however to the former.

In very urgent cases, the opening of the jugular vein may be necessary, as by this means only can the dangerous accumulation of blood in the brain be relieved; but bleeding unnecessarily might not only retard, but endanger the recovery of the patient.

For the purpose of rousing the system from a state of torpor, particularly in cases where an immoderate dose of laudanum or opium has been taken, the patient is to be kept in constant motion on his legs, if capable of standing, but if not, by frequently shaking and moving his body. We may at the same time assiduously rub different parts of it with warm salt and other stimulating applications. To assist in producing such a degree of irritation as shall counteract the soporific quality of the poison, a large blister may be put between the shoulders, and sinapisms to the palms of the hands and soles of the feet. The nostrils may be irritated from time to time with a feather dipped in the liquor vol. cornu cervi.

With the like view of obviating the torpor of the stomach, and stimulating the whole system, it would appear advisable to give considerable doses of ammonia. Indeed we are informed by a modern writer,* that he has observed where any of the narcotic poisons, particularly opium or hyoscyamus, has been swallowed, and an alarming stupor has continued for many hours, notwithstanding every effort made by the by-standers, a spoonful of a strong solution of ammonia has awakened the patient, and enabled him by words to express the benefit he has received from it; and by a repetition of the medicine, as the stupor returns, the sensibility and irritability have been gradually restored.

There can be no doubt but that strong stimuli will be necessary as soon as the effects of the one constituting the disease, are observed to be subsiding, and the system discovers marks of sinking. In this state we ought therefore, not only to employ frictions externally with salt, as have been directed, and excite the action of the intestinal tube by irritating clysters, but we should give ammonia; with as much brandy as can be got down into the stomach, even by tea-spoonfuls at a time.

Where the cause of death is the cessation of the functions of the lungs as in cases of suffocation, inflating these organs, is generally recommended. Possibly the same mode of treatment might be employed with advantage as an auxiliary for the recovery of persons labouring under the effects of opium and other vegetable poisons.

It appears from some experiments made by Dr. Thompson,[†] 1st, that oxalic acid, taken into the stomach, acts as a virulent poison, although the exact quantity that will produce this effect has not been accurately ascertained. 2dly. That oxalate of lime does not produce any deleterious effect when swallowed; and 3dly, that a mixture of chalk and water, by producing oxalate of lime in the stomach, where oxalic acid has been previously swallowed, may be regarded as the antidote of that acid, when exhibited very soon after the poison has been swallowed.

OF AERIAL POISONS.

THE external appearances of persons suffocated by the deleterious fumes arising from charcoal, various metals, such as copper, lead, antimony, mercury, &c. as well as in consequence of sleeping in

- * See Dr. Stone's Treatise on the Diseases of the Stomach.
- + See No. 17, p. 388, of the London Medical Repository.

unventilated apartments, or respiring the foul air of wells, caverns, and mines, are as follow: The head, face, and neck are swoln; the eyes are propelled from their sockets; the tongue is protruded at one side of the mouth; the jaws are firmly closed; the face is of a livid, and the lips are of a deep blue colour; the abdomen is inflated; the body is insensible to pain, and the person appears to be in a profound sleep.

The first symptoms which the patient experiences on inhaling air vitiated with these deleterious fumes are, giddiness, head-ach, lethargy, fainting, convulsions, and general torpor.

Immediately on discovering a person who has been suffocated by any kind of deleterious fume, the windows and doors ought to be thrown open, and the body be undressed and exposed freely to cool air, being supported at the same time in a leaning posture on a chair : after a little time it must be covered with flannel or blankets: the face be sprinkled with vinegar, and the pit of the stomach with cold water. The legs may also be put into a cold bath; and as it is a well-known fact, that the recovery of the dogs which are made the subjects of experiment in the Grotto del Cani, is much favoured by their being plunged into a neighbouring lake, possibly a sudden immersion of the whole body in cold water might be of service. After each application of vinegar and water, the skin ought to be rubbed with flannel, or a soft brush, the temples and inside of the nostrils be stimulated by applying volatile spirits, and bottles filled with warm water be laid to the soles of the feet, then leaving the person for a few minutes in an undisturbed state. Farther, clysters consisting of vinegar and water will be useful; and on the return of life, an inclination to vomit should be promoted. by a feather dipped in oil, while gentle friction is to be continued, at intervals. The first symptoms indicating this happy change, will be, foaming at the mouth, and shivering of the whole body, especially after affusions of cold water.

Where the means which have been mentioned fail in re-animating the patient, it will be adviseable to employ the united powers of electricity or galvanism; repeated shocks of either of which, particularly the latter, may be passed through the chest. Blood-letting, and the artificial introduction of air into the lungs by means of a pipe or bellows adapted for the purpose, are also to be tried. If these efforts prove successful, so that the patient seems again to breathe, he may then inhale oxygen gas. When he is able to swallow, the most proper drink will be vinegar and water, or some other acidulated liquor.

In Russia, the common people are frequently deprived of sensation, by vapours arising from the following cause : Persons of rank, in that country, have doubled windows to their houses in winter, but those of the poorer classes are only single. During frosty weather, an incrustation is formed on the inside of those windows, from a condensation of the breath, perspiration, &c. of a number of persons living together in the same room. This mephitic crust is mixed with the noxious fumes of candles, and of the stove with which the chamber is heated. When a thaw succeeds, and this plate of ice is converted into water, a deleterious principle is disengaged, which produces effects similar to those arising from the fumes of charcoal.

The method of recovering persons affected by this effluvium is as follows: They are to be immediately carried out of doors, and placed on the snow, with no other covering but a shirt and linen drawers. Their temples and the region of the stomach are then to be well rubbed with snow, and cold water is to be poured down their throats. The friction is to be continued till the livid hue of the skin disappears, and the surface acquires its natural colour.

OF ANIMAL POISONS.

SEVERAL of these have already been mentioned, and their mode of operation noticed under the heads of Hydrophobia, Syphilis, Cancer, and Contagion. It only therefore remains to treat of the poison of venomous snakes, the viper, and some peculiar kinds of fish, the last of which in warm climates is frequently attended with fatal consequences.

In many parts of India, persons working in the fields are often bitten by venomous serpents; and as no puncture is to be observed very frequently, the poor fellows* are apt to attribute the uneasiness at first to the pricks of thorns, thistles, &c. A few minutes, however, never fail to exhibit the real state of the case; the unfortunate victim becoming sick, with cold sweats and stupor, and gradually sinking, perhaps occasionally convulsed, into the arms of death. Few, we are told, survive more than half an hour, and some die within a few mintues.

The symptoms which attend on the introduction of the poison of the rattlesnake into the blood are, nausea; a full, strong, agitated, pulse; swelling of the whole body; eyes much suffused with blood; sometimes copious bloody sweats; and often hemorrhages from the eyes, nose, and ears. The teeth chatter, and the pains and groans of the sufferer indicate approaching dissolution.

The poison of this reptile is generally of a yellowish, somewhat greenish colour, which becomes darker in hot weather. During the coupling season it is observed to be more active or virulent than at any other. So deadly are its effects, that it has been known to kill a dog in a few minutes.

When a person has been wounded by a venomous snake, the first step to be adopted is, to pass a tight ligature above the injured part (where capable of such an application,) so as to prevent the further absorption of the virus into the system, and then to eva-

* See Oriental Field Sports.

cuate that which has already been admitted by sucking the wound, as practised by the Creek Indians with impunity, and by afterwards promoting discharges of blood and serum from it by means of scarifications, cupping, excision, or the application of caustic.

In bites of the rattlesnake, cobra capello, &c. cutting out the wounded part as quickly as possible, and afterwards immersing the limb in warm water so as to encourage the bleeding, together with the internal use of opium to allay irritation and pain, have in some instances proved a successful mode of treatment.

Soap-lees, volatile alkali, and the spiritus ammoniæ succinatus, and eau de luce, have all been found excellent applications to wounds inflicted by the rattle and other venomous snakes, provided they have been used immediately after the accident. The last remedy is likewise used internally in the East Indies, in the proportion of a tea-spoonful to a wine-glassful of water, and by being repeated a few times, is said to be attended with a happy effect. The fresh juice of the rattlesnake-plantain applied to a wound of this nature, is said to be a powerful antidote against the poison of this reptile.

We are told by Captain Carver, in his Travels through North America, that so convinced are the Indians of the power of this antidote, that for a trifling bribe of spirituous liquour they will at any time permit a rattlesnake to drive his fangs into their flesh. He likewise speaks of salt as an effectual remedy against the bite of this reptile, provided it is applied immediately to the wound in a strong solution.

When through neglect the venom has been absorbed, all that can be done is to excite a strong perspiration, by means of emetics and powerful sudorifies. This, we are informed by Dr. Barton,* is effected in a violent degree by the juice of the garden-rue, which the Indians in Jersey give in the dose of two table-spoonfuls every two hours.

Where this is not to be obtained, or ready at hand, we may advise large doses of Venice treacle, with volatile aromatic spirit, and æther, which may be frequently repeated, the patient drinking a little warm rum and water after each.

The use of oil, as a remedy for the bite of serpents, as was long ago recommended in the Philosophical Transactions of the Royal Society of London; but from subsequent experience it seems to have received no sanction. Of late, however, its efficacy has been asserted, in cases of the bite of the rattlesnake, by Mr. J. Miller, of Pendleton county, North America, He observes, that in a great number of instances, olive-oil, taken inwardly, in the quantity of a few spoonfuls, and applied also to the bitten part, has proved itself fully adequate to the worst of cases, if timely exhibited.

In bites of other venomous serpents, the same mode of treatment

* See Transactions of the American Philosophical Society, held at Philadelphia, vol. iii-

must be adopted as has just been advised. The aristolochia, or snake-wood, taken inwardly in the form of infusion, and applied externally in that of poultice, is much used by the negroes against venomous bites; as is also a species of grass called chicken-foot, which is commonly mixed up by them with a little salt and spirits, so as to make a cataplasm of a proper consistence.

Dr. Bancroft mentions, in his History of Guiana, that the general remedy for the bites of poisonous animals is a cataplasm of the pulp of lemons mixed up with sea-salt, and applied to the wounded part; and this he has frequently found of use, when previous scarification had been employed.

In the sixth volume of the Asiatic Researches, there is a communication on the poison of serpents by W. Boag, Esq.; and after having taken an extensive view of the ancient methods of effecting a cure thereof, all shaded with doubt and suspicion, he ultimately recommends, as a specific in this dreadful malady, the argenti nitras; a remedy long ago proposed by fontana, who mixed the venom with this caustic, and found that it was thereby rendered entirely innocent. Mr. Boag supposes that the poison of serpents acts upon the blood, by substracting the oxygen, which it receives from the atmosphere in its passage through the lungs, and upon which its vitality depends.

In the second volume of the same work, page 323, we are favoured with an account by J. Williams, Esq. of the surprising efficacy of a remedy against the deleterious effects of the bite of several snakes, and especially of the cobra di capello. It consists in the external application to the bitten part, and likewise internal exhibition of liquor ammoniæ. We are told that the remedy has been found to put a sudden stop to the baneful effects of the poison of this reptile, and possibly that it may have a similar power in the bites of the rattlesnake, viper, &c. In the bite of a rabid animal, when the patient will not consent to have the wounded part excised, or even after it is cut out, this remedy might be tried.

Poisonous serpents are best distinguished from those that are innoxious by an accurate inspection of their teeth, the poisonous ones or fangs being usually of a tabular structure, and furnished with a small hole or slit near the tip: they are rooted into a particular bone, so jointed to the rest of the jaw on each side, as to permit the fangs to be raised or depressed at the pleasure of the animal. Above the root of each, is a glandular reservoir of poisonous matter, which, in the act of biting, is pressed into the tube, and discharged into the wound through the hole near the tip. In general, the fangs are single on each side, but sometimes they are double and even triple. There are usually small or young fangs situated at the base of the larger ones, ready to grow up and supply the place of any which may be lost by accident or violence. It may be said that innocent serpents have four rows of teeth in the upper jaw, two on the palate and the rest on each side, but that poisonous serpents have no ontward or side teeth but the fangs. Dr. Russel tells

ANIMAL POISONS.

us* that in serpents not venomous, there are three rows of common teeth in the upper jaw; in the poisonous kinds, the external row is wanting.

The symptoms which attend on a bite of the viper are, acute pain in the wounded part, together with a considerable degree of swelling, that is at first red, but which afterwards becomes livid, and diffuses itself over the neighbouring parts. After a short time, the constitutional symptoms make their appearance; the person becomes faint, the pulse is small and intermitting, nausea and vomiting ensue, the skin has a yellow tinge, and death not unfrequently is the consequence.

The treatment to be adopted in a case of this nature, must be pretty similar to that which has been advised for the bite of the rattlesnake, viz. preventing the absorption of the matter into the system, by means of a ligature above the part, and destroying the virulence of that which has been introduced into the wound, by scarifications, cupping, excision, caustic, or the application of soaplees, volatile alkali, or the spiritus ammoniæ succinatus; employing strong diaphoretics internally at the same time, in order to determine to the surface.

As an external application, a poultice of quick-lime with oil and honey, has been recommended, as has likewise a cataplasm of garlic. This last has also been given internally with advantage.

The bite of the snake or adder of this country is attended with symptoms of a similar nature, but they are not so violent, neither does it often prove fatal. Much the same treatment is to be adopted as in the former cases.

Europeans, on their first going out to the West Indies, and other tropical situations, usually suffer very much from the bite of moschetoes. They are a species of gnat, and on whatsoever part these pitch, they immediately produce small tumours, which are attended with so high a degree of itching and inflammation, that the person cannot refrain from scratching, by a frequent repetition of which he not uncommonly occasions them to ulcerate, particularly if he is of a robust and full habit.

To allay the itching and inflammation, the parts may be bathed frequently with a solution of opium in water, or with the liquor plumbi acetatis, sufficiently diluted. The liquor ammoniæ carbonatis is likewise a good application. It will at the same time be necessary to make use of some cooling laxative, and a spare diet.

Where pustules arise on the parts that have been bitten, opening them with a lancet about the third day, and letting out the watery matter will be proper.

. Those who suffer much from the bite of these insects, should wear gloves and long linen trowsers by day, in order to defend the extremities from their attacks; and by night, they should sleep

* See his Account of Indian Serpents.

under the cover of a net, which being usually made of thin lawn or gauze, is perfectly cool, and effectually shuts them out.

The topical applications for the bites of scorpions, centipedes, spiders, and wasps, are the same as advised for those of moschetoes. Olive oil, is, however, much made use of also as an external application.

In this country some kinds of fish, such as eels, salmon, herrings, and, in peculiar constitutions, muscles, lampreys, and even lobsters, independently of their putrescency, give a singular irritation to the system, and during their digestion in the stomach occasion a considerable efflorescence on the skin, sometimes partial, and at other times over the whole body; sometimes with a considerable febrile disorder, and at other times with very little. In warm climates we however, meet very frequently with fish possessed of the most deleterious quality. The barracuda (perea major,) king-fish (xiphias,) cavallee (scamber,) rock-fish (perca marina,) smooth bottle-fish (ostracion glabellum,) and yellow-bill sprat, are the fish most to be The latter possesses a poisonous virus to an extent aldreaded. most incredible, and has in several instances been known to destroy life in the space of half an hour, by exciting dreadful convulsions. The conger eel, as likewise the large white land-crabs that feed on the leaves of the manchineel-tree, are also frequently poisonous, and productive of violent cholera.

The cause of this deleterious quality in fish has given rise to various conjectures. Some are inclined to think there are two distinct varieties of the same fish; others impute it to copperas-banks on or near which the fish feed; and others again think that it proceeds from their particular food, which, although not hurtful to them, tinctures them nevertheless with a poison deadly to many other creatures. Of all these conclusions the last seems to be the best grounded, as it is an indisputable fact attested in innumerable instances, that when the fish is removed off the hook, if the precaution is taken to gut it immediately and salt it, it seldom or never creates any disorder, or at most only in a very slight degree, even if of ever so poisonous a nature. Except in the sprat and cavallee, no two distinct varieties of the same fish are to be observed; and with respect to copperas-banks in the West Indies, their existence is a mere supposition, never having been satisfactorily ascertained. Even if the fact was fully established, still it is well known that this substance, or a solution of it, is inevitably fatal to all fish.

The circumstances of the alimentary tube being more poisonous than any other part of fish, is certainly a strong confirmation that its deleterious quality is owing to the food; the muscular parts being only slightly tinctured by the chyle and blood conveyed to them, while the greater part of the poison remains in the guts. I think we may rest well assured that the poison lies in the intestinal tube, is assimilated with its food, and circulates without any detriment to the fish; and moreover that the longer the fish remains out of water, the more violent the poison becomes; but what really forms the basis of the poison has never been yet accurately ascertained. It is indeed a curious circumstance, that the same fish which is perfectly innocuous at one period, may and often is highly pernicious at another.

Certain and rapid death is almost sure to ensue from eating the yellow-bill sprat; but from a use of most other kinds of poisonous fish, the person is seized after a few hours with languor, heaviness and faintness, succeeded by great restlessness, flushings in the face, giddiness in the head, cardialgia, nausea, griping pains in the bowels, and a severe vomiting and purging. The burning which was felt at first only in the face and eyes, is at length extended over the whole body, but more particularly the palms of the hands and soles of the feet, and is often succeeded by an eruption or efflorescence, rising up in large bumps similar to bug-bites, or the nettle-rash. The pulse is usually hard and frequent at first, but it soon becomes low and feeble. With the ardor of the skin, there is invariably a prickly sensation in the hands when immersed in cold water, which particular symptom may always enable us to decide with confidence on the real nature of the disease.

In some cases the neck of the bladder, urethra, and sphincter ani are likewise affected with ardor, and the patient experiences a difficulty of making water, together with a considerable degree of tenesmus.

Some navigators, whose crews were much affected by eating fish of a poisonous nature, have informed us that a swelling of the salivary glands, accompanied by a profuse spitting, was a symptom which very frequently attended. In the few cases which fell under my care during my residence in the West Indies, no such symptom ever was apparent. In the advanced stage of the disease, I observed that the whole surface of the body acquired a deep yellow hue as in jaundice, and that the urine was likewise highly tinged of the same colour. Even the perspiration gave a deep yellow tinge to the patient's linen. These appearances took place in a very high degree in one or two cases, but more particularly so in my own, as I was so unfortunate as once to experience the deleterious effects of a poisonous rock-fish.

Where a large quantity of the poison has been taken, or it has been of so deadly a nature as to prove fatal, the patient generally goes off in strong convulsions; but where the quantity and nature of the poison has not been so powerful as to occasion death, and the violence of the disorder suffers some abatement, the body becomes emaciated, the cuticle peels off in various parts, but more particularly in the palms of the hands and soles of the feet; the hair drops, and acute shooting pains in the articulations of the wrists, knees, and ankles, and sometimes in the cylindrical bones, are felt for a considerable length of time. From the great debility which is induced, it not unfrequently happens that œdematous swellings of the lower extremities ensue.

The poison of fish is always attended with much immediate

danger; and even when the person does escape its deadly consequence, his consitution not uncommonly receives so severe a shock, that, in order to restore its wonted vigour, he will find it necessary to visit a cold climate. The necessity of this step I wofully experienced and some years elapsed before the desired end was obtained.

The intentions of cure in affections of this nature, are, first, to procure a discharge of the poison as quickly as possible; and secondly, to counteract or alleviate the effects that arise from it.

The first of these intentions is to be answered by giving a smart emetic of tartarized antimony or the sulphate of zinc, together with copious draughts of diluent liquors, as advised under the head of Mineral Poisons. Where the person is of a full plethoric habit, and capable of bearing evacuation, it may also be advisable, after the operation of the vomit, to give some proper purgative, as the oleum ricini, which, as oil is found highly useful of itself in many kinds of poison, may be attended with a double effect. Where there is great irritation of the stomach without much purging, we may substitute the submuriate of mercury,* which, being made into pills, may, from the smallness of bulk, be more likely to be retained.

To answer the second intention, we must employ such remedies as have been found to posses a power of counteracting the poison in some degree. Spirituous liquors and other strong cordials, have long been supposed to have a considerable power of obviating the deleterious effects of poisonous fish. The conclusion is, I think, well grounded, as it has been observed in most cases, that those who have taken a quantity of rum or brandy after eating fish of this nature, have suffered considerably less than those who neglected that precaution.

Dr. Clark, of Dominica, in a letter to Dr. Simmons, of London,[†] observes that capsicum (Cayenne pepper) has long ago been known to possess the power of counteracting the poisonous effects of fish. If this was really a fact, we should seldom or never hear of any accidents of this nature, as the negroes use a considerable quantity of the fresh capsicum with every article whatever of their food It is probable, however, that it may be employed with rectified spirit and other stimulants with some advantage.

An infusion of the sensitive plant has been mentioned as a remedy from which some benefit may be derived in cases of fish poi-

+ See vol. vii. of Medical Facts and Observations, p. 289.

* R. Hydrargyri Submuriat. gr. vj.—xij. Extract. Colocynth. C. gr. z. Opii gr. j. Syrup. Simp. q. s. M. fiant pilulæ v. pro dos. son. I have made trial of it, but cannot report any thing in its fa-

Besides employing stimulants internally, to counteract the effects of the poison, we should attend to the symptoms which are most urgent. If the vomiting and purging continue, although proper evacuations have been premised (which frequently happens,) we must then have recourse to opiates, administered by the mouth, as advised under the head of Cholera Morbus, and exhibited in clysters, along with mutton broth, or a solution of starch. Considerable doses of opium will be necessary likewise, where the patient becomes convulsed, and they will require to be frequently repeated.

To allay the heat and dryness of the skin, and determine to the surface of the body, it will be proper, after the irritation of the stomach has ceased, to give small doses of the pulvis ipecac. compos. pulvis antimonialis, or pulvis Jacobi, as recommended under the head of Simple Fever, together with a free use of diluent liquors. Where any degree of stranguary is present, these last will more immediately be necessary.

Under the supposition that the poisonous quality of the fish before noticed is occasioned by their feeding on the moss which grows on copperas banks, a late writer on the subject* tells us, that in the treatment of such cases during his residence in the West Indies, his object was to decompose the poison; to effect which, he almost entirely depended on alkalies in simple solution with water. He never tried, however, the volatile alkali, although he thinks there can be little doubt of its efficacy in counteracting the poison of fish, whatever the basis of it may be.

The pains in the joints are sometimes very obstinate, and yield only to a considerable lapse of time. Covering the parts with flannel, together with the frequent use of a tepid bath, and drinking mustard-whey, or a decoction of guaiacum or mezereon, will be the most likely means to afford relief.

To obviate the debility which arises in consequence of the disease, and restore vigour to the system, the patient must enter on a course of tonics, as recommended under the head of Dyspepsia; and where these do not prove sufficiently efficacious, he should remove, without further loss of time, to a cold climate.

As fish forms a great part of the diet of the inhabitants of the West Indies, and is daily served up at most tables, it may be of some importance to be able to distinguish those of a poisonous nature, from such as are wholesome. The surest criterion to judge by is to give the entrails to a dog, cat, or duck, and if after an hour or two no disorder arises, the fish may be eaten with safety. Another method much practised, however, is to put a silver spoon for

* See Dr. Chisholm's Communication, No. 16, of the Edinburgh Medical Journal.

some time into the water in which the fish is boiling, and if upon taking out the spoon, it appears unsullied, the fish is supposed to be safe; but if the colour be at all changed, it is then judged unwholesome. This test should never be depended upon.

From the observations of fishermen, it appears that fish which have no scales are most apt to prove poisonous. Those of uncommon magnitude are regarded by them as highly suspicious.

To obviate the poisonous effects of muscles, lobsters, oysters, eels, &c. a smart emetic should be administered as quickly as possible, and then the patient may take the acetous acid, and likewise milk.

OF SUSPENDED ANIMATION AND RESUSCITATION.

In consequence of drowning, and also of suffocation and strangulation, a considerable check is often given to the principle of life, without wholly extinguishing it. When it happens from the first of these causes, the circulation becomes gradually more feeble and slow, and much anxiety is felt about the præcordia; to relieve which, the person attempts to rise to the surface of the water; he then discharges a quantity of air from the lungs, and receives into them a very small portion of water, when he again sinks. After struggling in this manner for some short time, convulsive spasms arise, the organs of respiration cease to act, and he at last expires; soon after which the skin becomes of a purple or blue cast, particularly about the face and neck, and the body sinks.

It has been supposed, and the opinion is indeed still very general among the common people, that in the act of drowning, the water enters the lungs, and completely fills them. Experience, however, has shown, that unless the body lies so long in the water, as to have its living principle entirely destroyed, the quantity of fluid present in the lungs is inconsiderable; for upon drowning kittens, puppies, &c. in ink, or other coloured liquors, and after wards examining these viscera, it has been observed that very little of the coloured liquor has gained admittance to them. The circumstance may readily be accounted for by recollecting that the muscles which form the opening into the trachea are exquisitely sensible, and contract violently upon the least irritation, as we frequently experience when any part of the food or drink happens to come in contact with them.

When a person dies from suffocation, the symptoms are nearly the same as in apoplexy. (See Aerial Poisons.)

The phenomena which attend on strangulation are, convulsive paroxysms superadded to the apoplectic symptoms.

Livid and dark-brown spots on the face, with great rigidity and coldness of the body, a glassy appearance of the eyes, and a flaccid state of the skin, denote a perfect extinction of life; but the only certain sign is actual putrefaction; and therefore, in every case where this symptom is not present, and where we are unacquainted with the length of time the body may have been under water, every possible mean should be employed immediately upon its being found for restoring it to life, as the noble machine may be stopped, and the spring nevertheless still retain, in some degree, its elastic vigour.

Dissections of those who have died by drowning, shew that an accumulation of blood in the venous system, forms the great morbid change which takes place in accidents of this nature. The lungs are in a state of collapse, and the accumulation of blood is confined to the vena cava, the heart, and the parts of the venous system. In some cases, the stomach is found to contain a small quantity of water; in others, none is to be perceived. From the muscles of the trachea having lost the principle of life, upon which the power of muscular contraction depends, they become relaxed, the water enters the wind-pipe. In all instances, the external surface of the brain appears of a highly florid colour, without any great distention of vessels, or marks of effusion. It has been supposed, however, by many, that persons who die by drowning, suffer from the intervention of apoplexy. After a recovery from apoplexy, the person is generally paralytic, whereas, no such event follows the recovery from a suspension of life by drowning. In both hanging and drowning, the proximate cause appears to be the stoppage of air to the lungs, which the following experiment, made some years ago by an eminent medical professor at Edinburgh, clearly confirms. A dog was suspended by the neck with a cord, an opening having been previously made in the wind-pipe, below the place where the cord was applied, so as to admit air into the lungs. In this state he was allowed to hang three quarters of an hour, during which time the circulation and breathing went on. He was then cut down, without appearing to have suffered much from the experiment. The cord was now shifted below the opening into the wind-pipe, so as to prevent the ingress of air to the lungs; and the animal being again suspended, he was completely dead in a few minutes.

The appearances exhibited on dissection, in cases of strangulation and suffocation, are pretty similar to those in drowning, except the absence of water in the lungs and stomach: and that, in these instances, there is always a greater turgescence in the vessels of the pia mater.

The following are the means to be employed for the recovery of persons recently drowned.

As soon as the body is taken out of the water, it is to be speedily conveyed in men's arms, or placed upon a door, or in a cart upon straw, if the distance is considerable, to the nearest house, where it is quickly to be stripped of the wet clothes; to be wiped perfectly dry; and then to be laid between warm blankets, spread upon a mattress or a low table, and on the right side in preference to the left, in order that the passage of the blood from the heart may be favoured by the position. The head is at the same time to be covered with a woolen cap, being properly elevated with pillows, and bags filled with warm sand, or bricks heated and wrapped in flannel, are to be applied to the feet. The doors and windows of the apartment are to be thrown open, in order that the cool air may be freely admitted, and no persons but such as are necessary to give due assistance, should be allowed to enter it.

Having taken these steps, we should next endeavour to expand the lungs, and make them, if possible, re-assume their office. When not furnished with a flexible tube made of elastic gum, and of a sufficient length, or with the bellows invented by Mr. Hunter for this express purpose (which is of such a construction, that, by one action, fresh air is thrown into the lungs, and by another it is thrown out again, so as to imitate or produce artificial breathing,) we must be content with blowing in air by means of a common pair; or by inserting a pipe into one nostril, compressing the other, shutting the person's mouth at the same time, and then blowing through the pipe with a considerable degree of force. By any of these means, we may be able to inflate the lungs.

At the same time that the lungs are inflated, we should rub every part of the body with warm flannel cloths. On all occasions it will be the best way to divide the assistants into two sets; the one being employed in endeavouring to restore the heat of the body; the other, in instituting an artificial breathing in the manner just pointed out. Should the frictions not be attended with any effect, we ought to apply flannel cloths, wrung out in very hot water, over the heart and thorax, or we may put the person into a warm bath. A high degree of heat will not be necessary; a moderate degree will be sufficient. If the weather be under the freezing point, and the body, when stripped, feel cold, and nearly in the same condition with one that is frozen, it will be necessary at first, to rub it well with snow, or wash it with cold water; the sudden application of heat in such cases having been found very pernicious. In a short time, however, warmth must be gradually applied.

To assist in rousing the vital principle, it has been customary to apply various stimulating matters, such as common salt, and rectified and also volatile spirits, to different parts of the body; but, as the skin loses its sensibility in proportion as it is deprived of heat, and does not recover it again until the natural degree of warmth be restored, it is obvious, that previous to the restoration of heat, all such applications are useless. Rectified spirits evaporate fast, and thereby, instead of increasing warmth, as they are expected to do, carry off a part of the heat from the body. Volatile spirits are liable to the same objections, and are, besides, distressing to the eyes of the assistants. Common salt quickly frets the skin, and has, in some cases, produced sores which were difficult to heal after recovery. When there is reason to think the skin has, in some degree, recovered its sensibility, the wrists, ankles, temples, and parts over the stomach and heart, may be rubbed with a little of the linimentum ammoniæ carbonatis, which will evaporate but slowly, and produce no cold in being rubbed in. In cases of suspended animation, it has likewise been usual to stimulate the stomach and intestines; the former by means of some moderately warm liquor, such as negus highly spiced, introduced into the organ through a flexible tube, and the latter by means of injections.

Some time ago, it was the practice to employ the smoke of tobacco, but this, instead of answering our wishes, would prove injurious by further depressing the vital principle. Instead of it, we may recommend a clyster, consisting of a pint or more of water, moderately warmed, to which may be added a little volatile spirit, essence of peppermint, or rectified spirit.

Electricity is sometimes had recourse to, in order to promote a restoration of life; unless employed by insulation alone, it will, however, be more likely to do harm than good. The body may be completely insulated, by placing it on a door, supported by a number of quart bottles, whose sides are previously wiped with a dry towel, to remove any moisture they may have contracted. Moderate shocks are found to answer best, and these may, at intervals, be passed through the chest, in different directions. They may likewise be sent through the limbs, and along the spine, but it is doubtful how far it is safe to pass them through the brain, as many have recommended.

From some late experiments made by Professor Aldini, of the University of Bologna, on the body of a malefactor who was executed for murder in London, it would appear that galvanism, as an auxiliary, promises great advantages to the interests of humanity, in cases of apparent death by drowning, and others, of asphyxia. Before dissection, the corpse was made to exhibit very powerful muscular contractions, and these continued for upwards of seven hours. On the first application of galvanism to the face, the jaw of the deceased criminal began to quiver, and the adjoining muscles were horribly contorted, and one eye was actually opened. In the subsequent part of the process, the right hand was raised and clenched, and the legs and thighs were set in motion. We are further told, that it appeared to the uninformed part of the bystanders, as if the wretched man was about to be restored to life.

The mode recommended by M. Aldini for the employment of galvanism, as a mean of restoring suspended animation, is as follows. He immerses the hand in a solution of muriate of soda, and establishes an arc, one of the extremities of which is made to pass round the fore-arm, while the other is brought in contact with the bottom of the pile. He adapts to the extremity of another arc, an elastic probe, which is applied to one of the ears, moistened by means of a syringe with the same solution, and connects the other extremity of the arc with the summit of the pile.

Bleeding is a remedy which is sometimes employed in cases of a suspension of the vital powers from drowning. Where stupor, head-ach, &c. remain after the person has come to himself, it certainly will be advisable to draw off some blood, and possibly the best way of doing it, will be by the application of leeches to the temples; but where these symptoms do not prevail, or before the natural heat is restored to the body, bleeding in any manner will be more likely to do harm than good by hazarding the entire destruction of those feeble powers which yet remain, to increase and support which our best endeavours should be directed.

Hanging the patient by the heels, as is sometimes adopted by the ignorant in cases of suspended animation from drowning, under the mistaken principle that this is induced by the water taken into the stomach and lungs or both, is a most dangerous practice, calculated only to extinguish the spark of life, if any remained, and consequently to exclude every hope of recovery.

The means which have been advised are diligently to be persevered in for a considerable time, and the case by no means to be given up as irretrievably lost until at least after the expiration of four or five hours trial, as recoveries have been effected to this extent.

When the patient is so far recovered as to be able to swallow, he should be put into a warm bed, with his head and shoulders properly elevated with pillows. Warm wine whey, or any other light and nourishing drink, should now be given in moderate quantities at a time, and a gentle diaphoresis promoted by wrapping the feet and legs in flannels well wrung out of hot water. If the stomach and bowels feel distended and uneasy, a clyster composed of a pint of warm water, with about an ounce of purgative salt dissolved in it, and a little oil, may be administered. The general practice in this case is, to give an emetic; but from the powers of the machine being still very weak, the agitation of vomiting would appear somewhat hazardous. The patient should on no account be left alone, until the senses are perfectly restored, and he is able to assist himself, some persons having relapsed and been lost, from the want of proper attention to them, after the vital functions were, to all appearance, tolerably established.

In cases where life is suspended by hanging, the same means recommended for drowned persons are to be pursued, with the addition of opening the jugular veins, or applying cupping glasses to the neck, which will tend considerably to facilitate the restoration of life, by lessening the quantity of blood contained in the vessels of the head, and thereby taking off the pressure from the brain. Except in persons of a full plethoric habit, the quantity drawn off need seldom exceed an ordinary teacupful, which will in general be sufficient to unload the vessels of the head, without weakening the powers of life.

With regard to the method of treatment to be adopted in cases of general torpor from cold, the same caution and reserve in the application of heat do not appear to be so necessary as in those of benumbed or frost-bitten limbs. In the former, the principal indications to be kept in view are to communicate heat, and to excite the respiration and circulation. The patient may be safely brought into a warm room, provided it be, at the same time, well ventilated. He should be immediately chafed with warm flannels over the whole body, but more particularly the trunk; his nostrils, temples and epigastric region should be rubbed from time to time with liquor ammoniæ carbonatis, and his lungs be inflated. As soon as he has so far recovered as to be able to swallow, it will doubtless be proper to give him some warm and gently stimulating drink, by spoonfuls at a time.

While the body is cold, and the circulation and respiration are languid, I think blood-letting would be improper. If, however, after these functions and the natural temperature are restored, the patient should remain any time in a comatose state, with a strong full pulse, the propriety and necessity of venesection can hardly be doubted.

Before I close this subject, I think it proper to observe, that in all cases of drowning, as well as in every other instance where death appears to be the consequence of apoplexy, syncope, lethargy, hysteria, or asphyxia, &c. we should be cautious in not allowing the body to be interred until evident signs of decomposition or putrefaction are apparent; as the suspension of respiration, rigidity of the limbs, abolition of sensation and motion, the want of pulsation in the heart and arteries, coldness of the body and the collapse, opacity, and want of lustre in the eyes, are but equivocal symptoms of death, and ought not therefore to be relied on alone.

FROST-BITTEN.

IF a person has exposed his hands and feet to a very severe cold, the excitability of these parts will be so much accumulated, that if they are brought suddenly near a fire, a violent infiammation and even a mortification may take place, which has indeed often happened; or at any rate that inflammation called chilblain will be produced, from the violent action of the heat upon those parts; but if a person so circumstanced were to put his hands and feet into cold water, very little warmer than the atmosphere to which he had been exposed, or rub them with snow, which is not often colder than 33 degrees, the morbid excitability will gradually be exhausted, and no bad consequences will ensue. When the hands, feet, nose, or any other part of the body have therefore been exposed, to violent cold, so as to be frost-bitten, they ought at first either to be well rubbed with snow, or be put into cold water, and afterwards be subjected to warmth in the most gentle and gradual manner.

THE DISEASES OF PREGNANCY.

THREE different stages evidently exist during a state of pregnancy, each of which has a distinct set of symptoms; and when we reflect on the alteration which the constitution suffers in consequence of impregnation, and the vast distention and dislodgment of the uterus which prevail at a more advanced period, we cannot be surprised at the many complaints and irregularities which then arise.

The first stage of pregnancy is usually accompanied with a suppression of the menses, together with frequent nausea and vomiting, heart-burn, indigestion, peculiar longings, head-ach, giddiness, tooth-ach, and sometimes a slight cough; the breasts become enlarged, shooting pains extend through them, and the circle round the nipple alters to a dark brown colour. There often occurs likewise a feverish disposition, with debility, emaciation, irritability and peevishness of temper, and a total alteration of the countenance, every feature of which becomes much sharpened. Some women breed so easily as to experience hardly any kind of inconvenience whatever; whilst others again are perfectly incapable of retaining the least thing on their stomach, and are thereby reduced to a state of extreme weakness.

With some women, the vomiting will continue during the whole or greater part of the second stage of pregnancy, as well as the first; but this does not usually happen. Partial suppressions of urine, with a frequent inclination to void it; itching about the external parts of generation, costiveness, tenesmus, and the piles, are what they are chiefly incommoded by during this period. Most women quicken about the sixteenth week after conception, at which time the mother becomes sensible of the slight efforts of the child; and besides the complaints just enumerated, she will then he liable to sudden faintings, and slight hysteric affections.

According to the common received opinion, quickening so termed, has been generally understood to commence at the time when particular sensations are perceived by the mother, supposed to be occasioned by the first motion of the child. The most usual time of feeling any such symptoms is about the latter end of the ourth, or beginning of the fifth month of pregnancy; at this period the uterus filling up the pelvis slips out, and rises above the rim, and from that sudden transition, women of a delicate constitution and irritable fibre, are apt to faint, more particularly so if in an erect position.*

During the last three months, or third stage of pregnancy, general uneasiness, restlessness (particularly by night,) costiveness, œdematous swellings of the feet, ankles, and private parts, cramps, in the legs and thighs, difficulty of retaining the urine for any length of time, varicose swellings of the veins of the belly and lower

* See Obstetric Studies by Mr. James Hogben.

extremities, and the piles, are the affections which usually prove most troublesome. In weak delicate women of an irritable habit, convulsive fits sometimes arise, which are ever to be regarded in a dangerous light.

Nausea and vomiting.—It has been observed, that frequent nausea and vomiting are apt to prove somewhat troublesome to pregnant women, and in many cases to reduce them to a state of very great debility. As these most frequently arise immediately upon first getting out of bed in the morning, the patient should be recommended under such circumstances, never to rise until she has taken either a dish of tea, coffee, or whatever else she has usually accustomed herself to for breakfast.

If the vomiting should become at any time so severe as to threaten the bringing on a miscarriage, from the violence of straining, it may then be adviseable to direct two three table-spoonfuls of the saline medicine to be taken every now and then, in such a manner as that the effervescence shall ensue after it is swallowed; besides which the patient's body should be kept open with some gentle laxative. If these means do not succeed, we may order about six ounces of blood to be drawn from the arm, and which, if necessary, may be repeated in a week's time. The sickness, in such cases, depends on irritation, and is only to be removed with certainty by bleeding.

Local applications have been recommended to abate excessive vomiting. As such, a piece of folded linen cloth, moistened with tinctura opii, may be kept constantly applied to the region of the stomach. Probably a small addition of æther might increase its good effect. It sometimes happens that vomiting is incessant for many days together, accompanied with great prostration of strength and constant thirst, and at the same time an utter impossibility of retaining any thing on the stomach. In this state the application of leeches to the pit of it, and a constant attention to suffer nothing to be swallowed that can irritate, allowing the patient only asses milk, and that by single spoonfuls, have been found to afford relief. If a considerable degree of nausea prevails, without the ability of throwing up, fourteen or fifteen grains of pulv. ipecac. may then be given, experience having proved that gentle emetics may be administered with perfect safety to pregnant women.

Head-ach with Plethora.—When either head-ach, drowsiness, or a sense of fuliness in the vessels, proves troublesome, drawing off a few ounces of blood from the arm in robust women, will most likely be attended with advantage. In those of a weak, irritable habit, the application of a leech or two to each temple will be more advisable than bleeding from the system where the head-ach proves obstinate and resists the other means we have employed. The bowels are at the same time to be kept in a proper state by some gentle aperient.

Tooth-ach.—For the alleviation of the tooth-ach, the external as well as internal application of a few drops of the oil of cloves,

cajeput, juniper, or any other essential oil, will often prove effectual.

Heart-burn.—If the patient is incommoded by heart-burn (which usually proceeds from an acidity in the stomach,) half a drachm of magnesia may be taken morning and evening, to obviate it; and if this fails, we may then have recourse to the absorbent mixture advised below,* which Dr. Sims informs us[†] he has found the most efficacious of all remedies for the removal of this distressing symptom in pregnant women.

Longings — When peculiar longings arise in a state of pregnancy, they should always be gratified, if possible, as women are apt to miscarry from the anxiety these occasion, when not indulged in them : but that the child in utero can be marked by any depraved appetite of the mother, or be mutilated by any disagreeable object being presented to her, cannot be admitted. All aberrations from the usual form ought to be ascribed to the irregular operation of the powers concerned in generation, and are not produced by the imagination of the mother.

Hysteria.—Should any hysterical affection or sudden fainting arise, little more will be necessary than to expose the patient to a free open air, to place her in a horizontal position; and to give her a glass of cold water with a few drops of the liquor volat. cornu cervini, or a little wine sufficiently diluted.

Costiveness, Piles, &c.—Costiveness, partial suppressions of urine, and the piles, which attend on the second stage of pregnancy, are occasioned by the great pressure of the uterus on the rectum and bladder. The first and last of these symptoms are to be obviated by a daily use of some gentle laxative, such as a solution of manna, or the electuary advised below.[‡] Pills composed principally of aloes (such as Anderson's,) are too generally used by pregnant women for this purpose; but they are highly improper, as being of too stimulating a nature, and very apt to occasion hemorrhages and the piles. In troublesome piles, which are externally seated, the best application is leeches, and the irritation may afterwards be lessened by preparations of the plumbi superacetas. Ten grains of this dissolved in four ounces of rose-water, form a good lotion, with which the parts may be washed frequently.

+ See Medical and Physical Journal, No. viii. p. 206.

*	R. Magnesiæ 3j.
	Aq. Puræ Zvss.
	Spirit. Cinnam. Zuj.
	Liquor. Ammon. 3j. M.
	ft. Mistura, cujus sumat Cochl. larg. ij. vel iij. pro ze nata.
	R. Elect. Sennæ Zij.
	Potassæ Superatart. Zij.
	Pulv. Jalapæ Zss.
	Syrup. Rosæ q. s. M.
	ft. Electuarium, cujus sumat ægra molem nucis moschatæ
	hora somni vel pro re nata.
	A CARLES A CARLES AND A REAL CONTRACTOR AND A REAL AND A

If necessary, a little of the vinous tincture of opium may be added.

Diarrhea.—If diarrhœa arises in a pregnant woman, it should be treated just as at any other time (see this disease,) and after the stomach and intestines are cleared, astringents may be used, if there is no great degree of fever. If fever is present, that must be attended to chiefly, and be first removed.

Suppression of Urine.—When a suppression of urine takes place, which is apt to happen in the advanced stage of pregnancy, besides making use of emollient fomentations, clysters and gentle purgative medicines, such as the oleum ricini, the patient drinking plentifully at the same time of diluent liquors, it will be necessary to have recourse to chirurgical assistance, by drawing it off by means of a catheter morning and evening.

Retroverted Uterus.—It sometimes happens that a retroversion of the uterus ensues, in which case it becomes misplaced downwards and backwards, because the os uteri is tied forwards to the meatus urinarius, and there is no communication behind by which it is held to the rectum; but anteriorly, it is connected with the neck of the bladder, by close cellular substance; therefore whatever raises the bladder will raise the cervix uteri, and what raises this must, at the same time, depress the fundus: so that in a retroversion of the uterus, the urethra is drawn up close behind the symphysis pubis, and in the case now under consideration, the bladder rises, and draws up the os uteri with it.

The only period of pregnancy at which a retroversion of the uterus is apt to arise, is between the end of the third and fourth months; for in the early months of pregnancy, the uterus in length from the fundus to the cervix, is not so great as to fill the space between the sacrum and the neck of the bladder, and cannot for that reason produce suppression. This applies to all situations of the uterus in unimpregnated women, and women who are with child, till the close of the fourth month of pregnancy; after which, the uterus cannot be made to go down into the pelvis. When the uterus has once fairly ascended into the abdomen, it is impossible for it to return into the pelvis, until its volume has been diminished by delivery or abortion.

In most of these cases the suppression of urine is the only material object to be attended to; for the uterus being retroverted, the woman cannot make water; therefore it must be drawn off by the catheter. If necessary, this operation is to be repeated twice a day, till the uterus, by a gradual enlargement, recovers its natural situation, which will be preferable to any interference of the attendant to reduce it. Where it is impossible for him to attend twice a day for the purpose of draining off the water, the reduction may possibly be effected by the patient placing herself on her hands and knees, and then passing two fingers of one hand into the vagina, and a finger of the other into the rectum, by which means it is possible sometimes to succeed. Where the event is left to time,

Of. Minini ofter produces abortion

the uterus is sure to recover its proper situation; for which reason it is preferable to leave it.

In passing the catheter in cases of retroverted uterus, it will be necessary to attend to its curve, which curve is given by holding the instrument in one hand, and pressing the thumb on the other hand on one side, while it is gently drawn through the hand. The point of the catheter must be dextrously introduced close behind the pubes; for if some dexterity is not used, it frequently will not pass into the bladder.

Troublesome Itchings.—Where a severe itching about the parts of generation attends on pregnancy, it will be proper to keep the woman's body perfectly open with some cooling laxative, and to wash the parts three or four times a day, with a diluted solution of lead; such as the liquor plumbi acetatis dilutus: if much inflammation accompanies the itching, topical bleeding may be requisite.

Edematous Swellings.—The swellings of the feet, ankles, and private parts, which arise in the last stage of pregnancy, are occasioned by the pressure made by the womb, which now prevents the free return of the blood from the lower extremities. Gravid women are usually free from these complaints in the morning, but towards night they frequently suffer much from them. Slight scarifications with the edge of a lancet, to discharge the stagnated fluid, with the after application of flannels wrung out in a warm infusion of emollient herbs, have been employed in cases of great distention. In general, however, it will only be necessary that the patient does not keep her feet in a pendent position for any length of time.

Cramp.—Cramps of the legs and thighs are to be relieved by rubbing the parts with cold vinegar, with camphor dissolved in oil, or the liniments here* advised, the person wearing stockings in bed. At an advanced period of pregnancy, they are only to be relieved by labour removing the cause. Where the stomach is affected with spasms, proper doses of æther and tincture of opium, with the other means advised under the head of Hysteria, in cramps of that organ, will afford the greatest benefit. In such cases, the patient must carefully avoid every kind of food that is apt to prove flatulent or hard of digestion, and she must keep her body perfectly open.

Inability of Sleeping, and Restlessness.—Inquietude and inability to sleep prove troublesome complaints towards the latter period of pregnancy, the patient being obliged to rise frequently throughout

> * R. Spirit. Camphoræ Zi. Æther. Sulph. Tinct. Opii ää Zss. M. fr. Linimentum. 93

the course of the night, in order to expose herself to the influence of cool air. Nothing affords so great relief in cases of this nature as bleeding in small quantities, with the occasional use of some cooling laxative medicine. Opiates are never attended with advantage in such conditions.

Varicose Veins.—The veins of the legs, thighs, and belly, often become varicose in the last stage of pregnancy, and sometimes put on an alarming appearance from their great enlargement and distention. No bad consequences have, however, been observed to attend such a condition, and the only thing necessary to be done is to empty the vascular system by moderate bleeding, gentle purging, and a spare diet. Should the vein of any particular part become so distended as to prove troublesome, it may be advisable to apply a bandage of a moderate tightness, so as to give the necessary support to it.

Jaundice.—In some instances, the woman is affected with a pain in her side, and excessive sickness at the stomach and retchings, the skin assuming a deep yellow colour. It is only under these circumstances that the complaint proves distressing, and it is usually occasioned by the formation of one or more gall-stones, and the obstruction which they oppose to the usual and regular passage of the bile. The means most conducive to relieve the woman from this degree of the complaint, are blood-letting, warm fomentations to the painful part, and large doses of opium, with such laxatives as shall counteract the effects of the opiates.

Jaundice, or any other bilious affection, prevailing during a state of pregnancy, from the pressure of the uterus on the gallbladder or ducts, is to be obviated by keeping the body open with some gentle laxative, such as pills composed of rhubarb and soap.

Incontinency of Urine.—This is a very disagreeable complaint, as it keeps the woman constantly in an uncomfortable state. It is to be removed only by delivery, but may be moderated by a frequent horizontal posture. Its bad effects may be prevented by a scrupulous attention to cleanliness, and the use of a thick compress of linen, or of a sponge of considerable size.

Over-distention of the Abdominal Skin.— In the latter months of pregnancy, the integuments of the abdomen will sometimes become cracked and sore, the skin seeming to suffer from over-distention. In this case nothing is so effectual as a frequent use of warm oil by friction, and to give it somewhat of a medicated appearance, a little camphor may be added.

False Pains.—Pains somewhat resembling those of labour, and known by the name of false pains, are apt to come on at an advanced stage of pregnancy, and often to occasion an unnecessary alarm. In such cases, confinement in an horizontal position, bleeding, if plethoric, laxative medicines, if costive, and administering small and frequent doses of some opiate until the patient finds ease, will be necessary

alloman agid about 44 had mattate of for nancy long Varicore Viens on theday one of the bust on the died befor a lais hund court

Of Convulsions.—Cases of puerperal convulsions bear some likeness to epileptic fits, and it is only by being aware of the different degree of violence attending each, that at first sight we can distinguish them. A fit of puerperal convulsion is much more severe than one of epilepsy, and a paroxysm of the former is usually so violent, that a woman, who when in health was by no means strong, has been so convulsed, as to shake the whole room, and to resist the coercive powers of many attendants. No force indeed can restrain a woman when in these convulsions. The distortion of her countenance is beyond conception; in regard to deformitity of countenance, nothing bears any resemblance to the progress of this disease; the rapidity with which the eyes open and shut, and the sudden twirlings of the mouth, are inconceivable and frightful.

Puerperal convulsions seldom happen before the sixth month, but may occur at any time between this period and the completion of labour. They may arise as the first symptom of labour, or after the labour is finished. This species of convulsion depends on the state of the uterus, and has been observed to arise oftener during the first pregnancy than in any after one, particularly where the woman is unmarried.

The characteristics of puerperal convulsion are as follow :— The paroxysms occur periodically, like labour pains, so that there is a considerable space between them at first, but afterwards they become more frequent. They not only occur with the labour pains, but in the intervals between ; and whether there have been labour pains or not before they come on, we shall usually find the os uteri somewhat dilated, and it is sure to become still more so from the continuance of these convulsions. At length, if the woman is not relieved, and the convulsions continue without destroying life, the child is actually expelled by the contraction of the uterus, which power is capable of expelling it even after death.

The immediate symptoms are somewhat similar to those of the epileptic paroxysm. The woman suddenly loses all sensation and stretches herself out, the muscles then become extremely rigid, and are speedily afterwards thrown into violent convulsions, the face is distorted, the eyes are protruded, she gnashes her teeth and foams at the mouth. After the paroxysm is over, she remains in a comatose state, and has stertorous breathing similar to what takes place in apoplexy. At length, except in very aggravated cases, she slowly comes to herself, but without being conscious that she has been in a fit. After a longer or shorter interval, a fresh attack takes place in the manner just described, for it rarely happens that there is not a repetition of the paroxysm in all cases of true puerperal convulsion. During the fit, the skin becomes dark and purple, proving that the circulation through the lungs is not free, which purple colour leaves the woman after the fit is over. By the introduction of the hand into the uterus, when these convulsions have come on, it has been ascertained that this organ is contracted,

but with a tremulous undetermined sort of force, perfectly different from what takes place at any other time.

There are two cases of puerperal convulsion which are very distinct : one is a convulsion dependant on an irritable or excitable state of the nervous system : the other on a fullness of the vessels of the brain, or perhaps a slight extravasation from the vessels thereof. When puerperal convulsion arises from the latter cause, it is always preceded by some symptoms, which, if watched, will enable us to relieve, if the patient applies in time, but which is rarely done; and if these symptoms are neglected, at some period or another, convulsions will follow. In a woman strongly disposed to this complaint from such a cause, there will be a sense of great fulness in the head, giddiness in the advanced periods of pregnancy, drowsiness, and a sensation of weight when she stoops forward, imperfect vision, and atoms floating before the eyes. These symptoms strongly denote fulness of the vessels of the head, and if allowed to continue, may lead to extravasation, or puerperal convulsion; but if early attended to, may be removed, and premature labour prevented. Under such circumstances, the first step to be adopted is, to draw ten or twelve ounces of blood from the arm, repeating the operation the next day or so, if no alleviation takes place. After the first bleeding, the bowels should be opened by some mild purgative, such as the neutral salts and manna, which may be repeated every third or fourth morning, until the plethora is removed. With these means, the patient ought to abstain from all solid food, and wine, &c.

When these precautionary means have not been adopted, and puerperal convulsions have ensued, we are, on being called in, to open a vein immediately, particularly the jugular, or even the temporal artery, and to draw blood in a considerable quantity, being regulated therein by the appearance of the person, and her habit of body. From twelve to twenty ounces may be the extent of the first bleeding. If the disease goes on, and the os uteri does not admit of delivery from its not being dilated, the convulsions not abated or gone off, and the pulse in such a state as to admit of it, we should bleed again and again. Sixty ounces of blood have been drawn off in the course of the twenty-four hours under these circumstances, and with a happy effect. Women in such a state admit of divided bleedings very largely. On examining the bodies of women who have died of puerperal convulsions, the vessels of the brain are always found enormously turgid; in some cases blood is extravasated, and the heart is often perceived completely empty.*

After the first bleeding, the head should be immediately shaved and a blister of considerable size be applied to it. The next point to be attended to is to get the bowels to act as quickly as pos-

* See cases reported by Mr. Chevalier in the Medico-Chirurgical Transactions.

sible, and this will be effected by throwing up a solution of soft soap as a clyster, and then giving a strong solution of some neutral salt, as magnesiæ sulphas, potassæ tartras, or soda tartarizata, with an infusion of senna.

If it is a case of convulsion, depending upon irritation, we may likewise bleed, but we must proportion the quantity accordingly. Eight or ten ounces of blood will be sufficient, and where more may appear necessary, it will be best to draw the remainder by applying leeches to the temples. In cases dependant on irritation. opium will be very proper, and it ought to be given to the highest possible extent, the form of a clyster being that to which we ought to give a preference. We are at the same time not to neglect the bowels, which should be kept perfectly open. Dr. Denman proposes that a clyster containing six grains of opium should be administered under the supposition that by putting a stop to the contractions of the uterus, the convulsive contractions in other parts of the body may also cease. From the tendency of opium to affect the brain, some practitioners have strongly objected to its use in puerperal convulsions. By throwing it into the intestines, it will not, however, be so likely to affect the sensorium as when received into the stomach.

Some physicians recommend the use of a warm bath, while others again disapprove of it. The pediluvium, or the application to the soles of the feet of bottles filled with warm water, may, at any rate, be proper.

The warm bath is strongly recommended by Dr. Denman among the means for preventing convulsions in women previous to, or during their confinement. He states that from its occasional use, women will often find much benefit, and that it is one of the principal means which professional assistance is capable of affording for preventing puerperal convulsions, and for insuring an undisturbed labour. He also recommends a warm bath in labours rendered complex by convulsions, and this upon a long and extensive experience. He says that when convulsions have continued or increased, notwithstanding copious bleeding and the use of all other rational means, the patient may be put into the warm bath, in which she may remain a considerable time, if the convulsions are suspended while she is in it. In instances where a warm bath could not be procured, or while it was preparing, he has directed flannels wrung out of hot water to be applied over the whole of the abdomen.

Dr. Denman* mentions that he has seen the patient relieved from that state of irritation immediately preceding the convulsion, by dipping feathers in cold water, and dashing it with force over the woman's face, as this roused her, and interrupted the progress of the fit. Where the further application of cold may be deemed necessary and appear advisable, we may throw water over the pa-

* See his Introduction to the Practice of Midwifery.

tient's head, bringing this over the side of the bed, and holding an empty pail underneath to receive it. It should be done on the approach of the fit, which may be ascertained by attending to the vibrations of the intercostal muscles.

In all cases of puerperal convulsion, after having paid due attention to the lessening of the cause which has given rise to it, we should uniformly exert our best endeavours to deliver the woman as expeditiously as possible where it is practicable, without violence. When we find that the os uteri begins to relax and open, and which may take place although there be no labour pains, we must introduce the hand slowly, dilate it, and deliver the child.

Where convulsions continue after the uterus is emptied of its contents, all that we can do is to keep the brain unloaded, the bowels open, and the irritability of the system counteracted by opium, joined with other antispasmodics, such as musk and æther. Where the disorder continues many hours, we may apply a large blister to the head, and if benefit is not obtained by the next day, one may also be applied to the inside of each leg. These, by exciting an irritation upon a part distant from the seat of the disease, may tend to diminish the diseased action, and thereby afford some relief.

To prevent puerperal convulsions from supervening, as they are in every instance to be considered as highly dangerous, particularly at an advanced stage of pregnancy, it will be prudent, in robust and plethoric habits, to pay an early attention to a use of the lancet during the progress of pregnancy, by drawing off a sufficient quantity of blood at different periods, taking care at the same time, and particularly near the termination of pregnancy, to keep the body open by cooling purgatives. In women of an irritable constitution, all exciting causes should be carefully avoided, and the habit be strengthened as much as possible, and thereby be rendered less susceptible of disagreeable or ready impressions.

ABORTIONS.

By abortion is to be understood the expulsion of the contents of the gravid uterus at a period of gestation so early as to render it impossible for the foctus to live. It is an accident or disease of frequent occurrence, which is always attended with disagreeable circumstances, and which, although it seldom proves immediately fatal, may still be productive of much mischief at a future period.

Abortions may happen at any period of pregnancy, but they take place most frequently about the third or fourth month.

From the end of the third month to the period of quickening, there is a greater susceptibility in the uterus to have its action interrupted than either before or afterwards, which is the reason of more miscarriages happening at that time than at any other, and

ABORTIONS.

points out the necessity of redoubling our vigilance in watching and guarding against the operation of any of the causes from the tenth to the sixteenth week, that may be likely to excite abortion.

When a woman happens to part with her burden before the seventh month, she is said to have miscarried or aborted; but when delivered of it after this time, the term labour is usually applied.

Children born at the end of the seventh month are seldom reared, and when they are, they usually prove small and weakly; but those of eight months are frequently preserved by bestowing proper care on them.

In consequence of an imperfect conception, it sometimes happens that moles or substances of a fleshy nature (which upon being cut open contain not the smallest vestige of a child) are formed in the uterus; and these at length becoming detached, give rise to a sonsiderable degree of hemorrhage.

As some women menstruate during the first months of pregnancy, it will be necessary to distinguish between an approaching miscarriage and a visitation of the menses, which may readily be done by inquiring whether or not the hemorrhage has proceeded from any evident cause, and whether it flows gently or is accompanied with unusual pains. The former generally arises from some fright, surprise, or accident, and does not flow gently and regularly, but bursts out of a sudden, and again stops all at once, and is also attended with severe pains in the back and bottom of the belly; whereas the latter is marked with no such occurrences.

Voluptuous women who are of a plethoric habit, as well as those who are of a weak and irritable frame, are most apt to miscarry; but accidents of this nature sometimes occur from a general defective constitution, or from a mal-conformation of the sexual organs.

The causes which give rise to floodings during a state of pregnancy are, violent exertions of strength, lifting some heavy weight, severe exercise, as dancing or much walking, the fatiguing dissipations of fashionable life, sudden surprises and frights, violent fits of passion, great uneasiness of mind, uncommon longings, overfullness of blood, partial spasmodic action about the os uteri, aloetic purges, profuse evacuations, excessive venery, former miscarriages, weakness in the parts immediately concerned, a diseased state of the uterus, general debility of the system, external injuries, as blows and bruises, strong acrid medicines, such as savin and hellebore, which are often taken for the express purpose of exciting abortion, and the death of the child.

A pregnant woman may be attacked with a flow of blood from the womb in consequence of any cause which is capable of separating a part of the ovum from the corresponding part of the uterus. The vessels which before passed straight from its internal surface into the membranes or placenta, and connected them together, now open, so as to allow the blood to escape between them, and to flow externally. This separation and consequent rupture may arise from any of the various causes just recited, but in a few instances it is occasioned by an implantation of a part of the placenta immediately over the os uteri, which cause is by far the most important, because it is the most dangerous, and the least likely to find a spontaneous remedy.

Abortions are sometimes induced by what is termed a retroversion of the uterus, in which the fundus uteri is retroverted and pressed down between the rectum and the vagina. This rarely occurs, however, beyond the first or second month of gestation, and is generally preceded by a difficulty in making water, and a conquent tumour of the bladder; a violent pain about the perinæum is thus caused, and a miscarriage is liable to follow.

Abortions are often preceded by a general sense of coldness, flaccidity of the breasts, slight pains in the loins, and lower region of the belly; and sometimes with a slight febrile state of the system. In plethoric habits, and where abortion proceeds from over-action or hemorrhagic action of the uterine vessels, the fever is idiopathic, and precedes the hemorrhage. After a short continuance of these symptoms, a slight discharge of blood ensues, coming away sometimes in clots, and at others, gushing out in a florid stream, then stopping perhaps for a short time, and again returning violently.

Sometimes nothing but coagulum can be perceived, that is so firm, and the globules and lymph so disposed as to make it assume, more especially if it has been retained for any time about the uterus or vagina, a streaked or fibrous appearance, which often gives rise to a supposition that it is an organized substance. When the contents of the uterus are expelled, a bloody discharge continues for a few hours, and is then succeeded by a serous fluid.

When the pregnancy is advanced beyond the third month, and abortion is likely to ensue, we have much bearing down, together with a derangement of the stomach, causing sickness and faintness, and we have likewise a most rapid discharge, owing to the increased size of the vessels. In this stage, the membranes often give way, and the fœtus escapes with the liquor amnii, whilst the rest of the ovum is retained for some hours, or even days, when it is at length expelled with coagulated blood. In some instances the whole ovum comes away entire. After the expulsion, the hemorrhage ceases, and is succeeded by a discharge somewhat resembling the lochia.

With regard to the symptoms and duration of abortion, there is a great diversity in different instances. In some cases, the pains are very severe and long continued; in others, short and triffing. Sometimes the hemorrhage is profuse and alarming; at other times, although circumstances may not be apparently very different, it is moderate or inconsiderable. Often the sympathetic effects of the stomach and bowels are scarcely productive of inconvenience; whilst in the greater number of instances they are very prominent

ABORTIONS.

745

symptoms. As there is a diversity in the symptoms, so there is also in the duration of abortion; for, whilst a few hours in many, and not above three days in the majority of cases, is sufficient to complete the process, we meet with other instances, in which it is threatened for a long time, and possibly some weeks elapse before the expulsion takes place.

Floodings are more or less dangerous according to the stage of pregnancy in which they happen. The farther a woman is advanced therein, the greater will be the risk, especially if unaccompanied by labour pains, as the mouths of the vessels which pour out the blood are much enlarged during the last stage of pregnancy, and of course a vast quantity will be discharged in a short space of time. Although miscarriages before the fifth month are seldom attended with immediate danger, the loss of blood being usually small, they nevertheless frequently lay the foundation of many grievous ailments by happening repeatedly. Some women are visited by habitual miscarriages, and observe a stated period for several successive pregnancies, which is more usually about the third month, than at any other time.

The danger of abortion is to be estimated by considering the previous state of health and habit of the patient, and by attending to the violence of the discharge, the duration of the complaint, the difficulty of checking it, the disposition to expulsion which accompanies it, the period of gestation at which it is threatened, the frequency of its occurrence, and its combination with spasmodic affections or convulsions.

Previous to my pointing out the best means for checking an abortion, and the method of conducting the woman through it when it cannot be avoided, it appears proper to notice those steps which should be taken for preventing miscarriages in those to whom they are rather habitual. In all such cases it will be highly necessary to attend to the history of such former accidents, to the usual habitudes and constitution of the woman, and to her condition when she becomes pregnant.

A woman that is subject to habitual abortions, and who is of a full plethoric habit, ought to be bled just before the usual time of her miscarrying. She should likewise keep her body perfectly open with gentle aperient medicines; use a spare diet, consisting principally of vegetables, and avoid all agitations of the mind, severe exercise, violent efforts, and such objects as may be likely to make a disagreeable impression on her. The sleep should be abridged in quantity, and not be taken on a bed of down, but on a firm mattress, preventing at the same time the accumulation of too much heat about the body. Every day she ought to take regular and moderate exercise, being cautious at the same time not to carry it to the length of exciting fatigue.

To bridle the circulation in women of a full plethoric habit, that are subject to habitual abortions, in addition to drawing off a little blood from the arm when the pulse is full or inclined to throb it would appear advisable to give half a grain of digitalis twice or thrice a day, continuing this medicine until after the usual period of the woman's miscarrying.

In women of a weak lax habit, bleeding would be highly improper as a mean of preventing habitual abortion. For such, a nutritive and generous diet, moderate excercise in a carriage, cold bathing, and a course of chalybeates, with other tonics, will be necessary, the patient at the same time avoiding all exciting causes. Until gestation be far advanced, it would even be advisable to live absque marito. Indeed, in every instance of habitual abortion, whatever the condition may be that gives rise to it, it will be essential that the greatest attention be paid to the avoiding the exciting causes. In some cases it may even be necessary to confine the patient to her room until the period at which she usually aborts is past.

In those cases of habitual abortions accompanied with spasmodic pains in the uterus, or a disposition to convulsions, opium given in small doses twice a day might prove eminently serviceable.

Where nausea or vomiting prevails in a high degree, in addition to the means before pointed out, we may apply either an opium plaster, or a blister, to the region of the stomach.

An abortion being threatened in consequence of some slight separation of the placenta from the uterus, may frequently be stopped by immediately adopting proper steps, and the woman be enabled to go out her full time.

On the first appearance of a flooding, the woman should be confined to her bed, and be placed with her hips somewhat more elevated than her head, keeping her at the same time perfectly cool, debarring her of all food of a heating stimulant nature, and giving her cold liquors to drink sharpened with some agreeable acid.

With the view of moderating the symptoms attending the progress of a threatened abortion, and preventing it, if possible, from actually taking place, it may be proper in robust and plethoric habits, and where the pulse is in any degree full and frequent, to take away a little blood from the arm, after which, if the bowels are confined, we may administer a laxative clyster.

If the discharge is copious, it will be advisable to prescribe opiates in small and frequently repeated doses, so as to keep up a constant effect, and they may be combined either with refrigerants,* or with astringents,† or with both. To assist the effect of these medicines, anodyne clysters may be injected from time to time, and linen cloths wrung out in cold vinegar and water be kept constantly applied to the back and private parts.

 B. Infus. Rosæ Zjss. Potassæ Nitratis Zss. Tinct. Opii fft xv. M. ft. Haustus Ztia vel 4ta quaque hora sumendus. 	 R. Confect. Opii Dj. Aq. Menth. Virid. Zjss. Tinct. Catechu Kino ãã 3ss. M. ft. Haustus. Vel
---	---

Astringent injections composed of a saturated solution of alum, sulphate of zinc, or the plumbi superacetas, or of a decoction of oakbark, are often employed in floodings; and where the hemorrhage is slight or remits for any length of time, they undoubtedly will prove beneficial, and ought therefore to be used as mentioned under the head of Menorrhagia : but in floodings unaccompanied by any remission, they are by no means likely to afford much relief.

In such cases it will be best to trust to the formation of a coagulum. Rest will be absolutely necessary, if we wish the woman to go out her full time; and therefore it is sometimes necessary to confine her for a few weeks perhaps to her bed, at the same time that we put her upon an effective course of digitalis,* giving her an anodyne at bed-time, but taking care to keep the bowels in a proper state by some gentle aperient medicine.

Where we cannot prevent the abortion, our study must be to conduct the patient safely through the process; and the point which first claims our attention, is the hemorrhage. Bleeding is an operation employed by some practioners to check this; but unless the vessels are above their natural force and strength of action, it is not likely to do any good. Indeed the fulness and strength of the pulse are lost much sooner in an abortion than can be explained by the mere loss of blood. Instead of bleeding, we had better therefore give the digitalis, if there is no irritation at the stomach. In protracted cases, where the discharge has continued long, this medicine will be highly proper.

When the means above mentioned have been pursued without the desired effect, and the woman becomes exposed to imminent danger from great loss of strength, it will then be necessary to have recourse to powerful astringents,[†] such as zinci sulphas, cupri sulphas, and plumbi superacetas. Of this last we may give one, two, or even three grains, repeating the dose every three or four hours,

R. Aluminis gr. xv. Gum. Kino gr. v. Opii gr. ss. Confect. Ros. q. s. M.

ft. Bolus 6ta hor. sumendus cum Cochl. iij. Infusi Rosæ.

Vel

R. Aluminis gr. xij. Terr. Catechu gr. vj. Confect. Opii gr. xv. M. ft. Bolus.

^o R. Pulv. Digital. Purp. Opii ãã gr. ss. Confect. Ros. gr. xij. M. ft. Bolus 4ta quaq. hora sumendus.

Vel

R. Tinct. Digital. Purp. M. xx. 4ta quaq. hor. ex quovis vehiculo. Vel

B. Fol. Digital. Purp. Recent. Zij. Coque ex Aq. Pur. Oj. ad Colat. Zvijss. et adde

Tinct. Cardam. 3ss. Sumat ægra semiunciam 4tis horis.

- R. Cupri Sulphat. gr. v. Aq. Rosz Zviij. Tinct. Opii M. L. M.
 - ft. Mistura cujus sumat Cochl. j. 3tia vel 4ta quaq. hora.
 - R. Zinc. Sulphat. gr. ij.-v. Confect. Ros. Jss. Opii gr. ss. M.
 - ft. Bolys Ata hora sumendus.

according to the urgency of the case. As soon however as the hemorrhage has ceased, a gentle purge of the oleum ricini should be administered, in order to prevent any bad effect from the action of these remedies on the coats of the stomach and intestines. Astringents used internally have however been thought by some to possess little effect, unless they excite sickness, which is a different operation from what is expected from them.

The application of linen cloths dipped in cold water to the back and external parts will have a much better effect than internal astringents, and ought therefore never to be neglected. The introduction of a small piece of smooth ice into the vagina has often a very speedy effect in retarding the hemorrhage. A snow-ball wrapped in a bit of soft linen will have the same effect; but neither of these should be continued so long as to produce pain, or much and prolonged shivering. The heat of the surface may also be moderated, by covering the bed lightly with clothes, and admitting a free circulation of air.

The most effectual local method however of stopping the hemorrhage is by plugging up the vagina;* and this is best done by taking a pretty large piece of soft cloth, dipping it in oil, and then wringing it gently. This is to be introduced with the finger, portion after portion, until the lower part of the vagina be well filled. The remainder is then to be firmly pressed on the orifice, and held there for some time. This acts by giving time to the effused blood to coagulate. In obstinate cases, previous to the introduction of the plug, we may insert a little pounded ice, tied up in a rag, if to be procured.

To recapitulate the means which we are to employ for restraining the hemorrhage: if the pulse be full, hard, and frequent, bleeding is to be resorted to; but if not, we are to trust to digitalis; the application of cold to the external parts; keeping the heat of the body at a low temperature; absolute rest, and which must be continued during the whole process, however long it may be; cold acidulated liquors for ordinary drink, light food taken in small portions at a time, and plugging up the vagina.

Where any sickness or great feebleness attends on an abortion, the body is to be kept at rest with the head low; and we may at the same time give small quantities of some stomachic cordial, such as a few drops of æther in a little cinnamon-water, or a little peppermint-water with fifteen or twenty drops of the tincture of opium. In very urgent cases, Madeira or diluted brandy may be given, but these are not to be frequently repeated. Where spasmodic contractions attack the stomach, producing sudden and violent pain, a full dose of the tincture of opium conjoined with æther, must be ordered immediately. Spasms about the intestines are also to be relieved by opium in some form or other.

Where abortion is accompanied by strong hysteric paroxysms,

* See Mr. Burn's Treatise on Abortions.

besides attending to the state of the discharge, the best practice is to keep the woman very cool, and to give her thirty or forty drops of tinctura opii, with about two drachms of tinctura valerianæ ammoniata in a little peppermint-water every four or six hours. A clyster composed of cold water, with the addition of two drachms of the tincture of assafœtida, is also sometimes of service.

In all cases where a considerable hemorrhage has begun, but particularly at an advanced stage of pregnancy, the first thing of importance to be enquired into and ascertained, is its cause, and this can hardly be done too early; for as long as the accoucheur allows himself to act without this piece of essential information, his practice must necessarily be uncertain, and the life of his patient be exposed to danger. In such cases, it will, therefore be of the utmost importance to subject the woman to an examination, and in effecting this it will be necessary to introduce the hand into the vagina, passing one finger without the os uteri. This will be preferable to the common mode; for in presentations of the placenta, this part does not always adhere close to the orifice of the womb. but is sometimes attached inward to the collum uteri, and if we trust to the common mode of examination, we shall be liable to fail in feeling the placenta, even when its presentation is the cause of the flooding.

If the placenta is in the right place, it is probable, at any rate it is possible, that the hemorrhage may subside permanently by the aid of an horizontal posture, a low diet, the application of cold, and a use of the other means before noticed; but if on the contrary, the placenta be placed over the mouth of the womb, however these remedies may afford a temporary relief, we may be assured that the discharge will return, for the next time that a dilatation of the os uteri takes place, and which must recur sooner or later, a fresh portion of the placenta will become detached, and other bleeding vessels unavoidably be opened. Our practice ought therefore to be determined by the result of the examination. If it appears that the placenta is in the right place, the means and remedies before pointed out may be trusted in, unless the symptoms be so alarming as to compel us to deliver the woman; but on the contrary, if the placenta is discovered over the mouth of the womb, or very near thereto, even should there have been only one considerable discharge, we should watch the patient with the greatest vigilance, and proceed to deliver her as soon as the parts are sufficiently dilatable to allow the introduction of the hand without improper force.

In all cases during the last stage of pregnancy, where our endeavours to stop or repress the hemorrhage prove abortive, and the life of the woman becomes endangered by its severity, it will be advisable to deliver her as soon as possible, although we may encounter some difficulty, unless somewhat assisted by the coming on of the natural labour pains. If the ovum be still entire, and the pregnancy considerably advanced, the expulsive action is to be excited by rupturing the membranes. It sometimes happens in abortions, that the whole ovum does not come away at once, but only the fœtus, and that either a part, or the whole of the secundines remain behind. These by long retention give rise to an offensive discharge from the vagina, and a febrile state accompanied with hysterical affections. In such instances, instead of endeavouring to extract the remains of the ovum, either with the forceps or fingers, which would be productive of irritation, it will be advisable to keep the parts clean, by injecting an infusion of chamomile flowers with a small quantity of oxygenated muriatic acid; to keep the bowels open with gentle laxatives or clysters; to support the strength by light nourishment with small portions of wine frequently repeated, and plenty of subacid fruit; whilst at the same time we procure rest, or allay irritation, by opiates, if necessary.

After every abortion the woman should be confined to bed for a few days, as getting up too soon is apt to produce a debilitating discharge. Should any morbid symptoms present themselves, they are to be obviated by a suitable treatment. If the patient continues weakly for any time, the use of a cold bath, with bark and other tonics, a generous diet, and pure air, will be necessary.

It has been before observed, that miscarriages are sometimes induced during the first or second month of gestation by the fundus uteri being retroverted and pressed down between the rectum and the vagina: in which case they are preceded by a difficulty of making water, and a consequent tumour of the bladder, together with a violent pain about the perinæum or rectum. On such occasions draw off the urine with a catheter, and inject an enema with sixty drops of the tincture of opium, if it can be done. Should these symptoms recur after the miscarriage, a wax candle, or a pessary, made by rolling some emplastrum plumbi spread on linen, may be introduced into the rectum, and worn as a compress to prevent the return for a few days, till the parts recover their strength. See Dr. Hunter's Tables of the gravid Uterus, and London Medical Observations, vol. iv. p. 388.

DISEASES OF THE PUERPERAL STATE.

PARTURITION, it is well known, is a natural process, and cannot therefore be considered as a disease; but still it often lays the foundation of many distressing complaints, and is now and then attended suddenly even with fatal consequences.

On the separation of the placenta, and on the sudden removal of pressure on the expulsion of the uterine contents every parturient woman encounters some degree of risk: the latter is indeed not unfrequently a source of danger, which has not been sufficiently insisted upon, and practically attended to.

A woman sometimes appears safely put to bed after an easy and natural labour; she has suffered no unusual loss of blood on the

separation and removal of the placenta : the uterus, on the application of the hand, is found well contracted, and the patient, thus far at least, appears in a fair way to do well; but notwithstanding these favourable appearances, and perhaps, even during the congratulations of her friends upon the termination of her sufferings, she complains of a degree of faintness, attended with an inexpressible sensation of sinking; this is followed by restlessness, with an anxious depressed countenance, and occasionally by pain and a sense of constriction at the pit of the stomach; and expressions of alarm for approaching dissolution are not unfrequently repeated. Shortly afterwards the restlessness increases, the countenance becomes more dejected and ghastly, the pulse gradually sinks and fails in its stroke, the oppressive constriction on the epigastrium becomes intolerable, so as considerably to affect respiration; and if relief to these symptoms be not speedy, she becomes shortly a corpse.

That a woman may die suddenly from the rupture of a vessel in the brain, or in the thoracic or abdominal cavities, during the violent efforts of labour is a conclusion sufficiently natural; but in accidents of this nature, there would be symptoms of pressure on the sensorium in the one instance, and of internal hemorrhage in the other; and the cause of death, on inspection would be apparent.

To theorize, or reason on a parturient women suddenly falling into deliquium animi, and almost immediately expiring is inconsistent with the nature of this work, but it has been attributed to the removal of pressure from the parietes of the abdomen, and the contents of its cavity.

At the commencement of faintness without loss of blood, we should have recourse to the exhibition of brandy, or other spirits, undiluted or diluted, according to the urgency of the symptoms, and the rapidity of their progress, and in such quantity as may seem adequate to answer the intended purpose. That being attained, and the patient relieved, the medicated stimuli, as æther, volatile spirit, cordial tinctures, &c. may be substituted. Moderate pressure upon the abdomen with the hand, or a bandage applied round the body, will assist the general intention; and the patient ought, on no consideration, to be allowed to raise herself from the recumbent posture, till she be so far recovered as to warrant security from the recurrence of the symptoms of alarm and danger.

The most usual complaints however which occur after delivery, and which demand the attention and assistance of the medical practitioner are as follow, viz.

AFTER-PAINS.

SHORTLY after delivery, these usually come on, and with some women prove remarkably severe. The quicker the labour has been, the slighter will they prove in general. Women with their first child are seldom much troubled with after pains; but as the uterus contracts less readily after each future labour, so they are

more liable to suffer from them in any succeeding delivery, than in the first.

When after-pains prove so troublesome as to deprive the patient of her rest, it will be necessary to have recourse to opiates joined with other antispasmodics.* Heated cloths or bladders filled with warm water may be applied as an external fomentation. These means are to be assisted by keeping up a sufficient pressure on the belly at the same time, by means of a broad bandage.

COSTIVENESS.

THIS is apt to prevail after delivery, and should always be removed by a laxative clyster, or some gentle purgative, such as a solution of some neutral salt and manna, or about an ounce of the oleum ricini.

FLOW OF THE LOCHIA.

In all women, a certain degree of hemorrhage usually takes place after delivery, produced by the removal of the placenta, which thereby lays bare the mouths of the blood-vessels in the inside of the uterus; and this commonly continues until the womb contracts to such a size as to close them up again. The discharge for the four or five first days consists usually of florid blood, after which time it assumes a mucous appearance, and so ceases gradually.

In weak and relaxed habits, it sometimes happens, that, instead of saturating a cloth now and then, as is natural to all women, the blood gushes out with such rapidity and violence as to run quickly through all the bed-clothes, and even to soak through the bed itself; in which case, the patient will be reduced to a state of great debility, if the hemorrhage is not soon restrained. To effect this, the means recommended under the heads of Menorrhagia and Abortions must be adopted.

Where a suppression of the lochia ensues before the accustomed period, the discharge ought again to be promoted, if possible, by plentiful dilution, and the application of warm fomentations to the parts. Should these means prove ineffectual, gentle evacuations must be made.

• R. Aq. Cinnam. Zj. Tinct. Opii M. xxxv.—L. Castor. 3ss. Syrup. Violæ Zij. M. ft. Haustus hora somni sumendus. Vd

R. Castorei gr. v. Camphoræ gr. iij. Opii gr. jss. Confect. Rosæ q. s. M. ft. Bolus.

THE MILK FEVER.

About the third or fourth day after delivery, the breasts generally become turgid and painful, from the secretion of milk which then takes place in them. When this is moderate and free, no inconvenience will be experienced; but when copious, and accompanied by any obstruction in the lactiferous tubes, in consequence of the use of some repellent application, or of an exposure to cold, the breasts will then become hard, swelled, and painful, and a small fever will arise, accompanied by nausea, restlessness, pains in the head and back, and a considerable degree of thirst.

To prevent any consequences of this kind, it will always be advisable to apply the child to the breasts at a very early period after delivery. By delaying to do so immediately on the secretion of milk commencing, the breasts are not only apt to become much enlarged and distended, but the nipples are often so much retracted, that the child cannot lay hold of them without the greatest difficulty.

Where the mother's health will not admit of her suckling the child, or any other thing happens to prevent it, she should be careful to have her breasts drawn three or four times a day by some other person; and with the view of preventing a copious secretion of milk, she should use a very spare diet, keep her body perfectly open with laxative medicines, and abstain as much as possible from all liquids. This mode of proceeding will be far preferable to the use of repellent applications to dry up, or put a stop to the secretion.

If any degree of fever arises, besides confining the patient to a spare diet, keeping her very quiet, and obviating costiveness by means of cooling laxatives, we may give her small and frequently repeated doses of antimonials, together with refrigerants, such as the nitrate of potass, as advised under the head of Simple Fever.

INFLAMMATION AND TUMOURS IN THE BREASTS.

FROM exposure to cold, and neglect to put the child at an early period to the breasts, or to get them drawn by some other person, accidents of this nature happen very frequently to lying-in women.

With respect to the mode of treating these kind of tumours, practitioners differ very much; some asserting that discussion should always be attempted, and others, that they ought to be allowed to suppurate; as, when the discussion does not succeed, there may be some danger of inducing a scirrhous affection of an obstinate nature. I think the same practice should be adopted in this case of inflammation as in every other, and that the discussion of the tumour ought by all means to be attempted on its first appearance; the distress and pain which always attend on a suppuration of the mamma being very great. When the inflammation and swelling have been of such long standing as to show an evident tendency to suppurate, any attempt to discuss the tumour will not be advisable.

Where discussion is proper, recourse should be had at a very early period to a strict pursuance of the antiphlogistic plan. The strength is to be supported by a cool spare diet; the body is to be kept perfectly open with mild laxatives; febrile heat is to be. abated by refrigerants, such as the nitrate of potass, with the aid of frequent small doses of some antimonial, such as the pulvis Jacobi, pulvis antimonialis, or solution of tartarised antimony; pain and irritation are to be allayed by sufficient doses of opium; and the inflammation, when considerable, is to be abated by means of leeches applied to the part, as likewise by the constant application of linen cloths dipped in some sedative lotion.* To assist the effect of these means, the breasts are to be evacuated frequently throughout the course of the day, but more particularly the one diseased, either by the infant or some other person accustomed to the business. When they are so much swelled as not to allow of laying hold of the nipple, the proper glasses made for that purpose should be employed.

If the tumour proceeds to suppuration, notwithstanding we may have used every endeavour to prevent it, we should then assist the operations of nature by the application of emollient poultices and fomentations. As soon as the suppuration is completed, the tumour should be opened, after which it may be dressed with dry lint, and a pledget spread with some kind of digestive ointment be laid over all. Should any fresh suppuration ensue, which not unfrequently happens, the same mode of treatment must be adopted; and that proper pus may be formed, the bark of cinchona, with a moderate quantity of wine, will be necessary.

EXCORIATIONS OF THE NIPPLES.

FROM the constant state of moisture in which these parts are kept with those who give suck, such occurrences are very apt to happen. When excoriations do arise, the parts should be washed two or three times a day with a diluted solution of alum, the superacetate of lead, or a few drops of the liquor plumbi acetatis, in rose-water,

> * R. Liquor. Ammon. Acetatis Spirit. Rectif. Aq. Distillat. āā Zij. M. Vel

R. Ammon. Muriat. 3ij. Acidi Acetic. 3ij. Spirit. Camphoræ 3ss. Liquor. Plumbi Acet. M. xxv. M.

and then be sprinkled with a little powder of calamine or tutty, or they may be dressed with a little of what is recommended below,* thinly spread on lint, and so applied to the parts. To prevent the sore from being aggravated by sticking to the woman's clothes, a little cup made of wax may be laid over the nipple, which is the part most apt to suffer. If only one nipple is affected, the child may be confined to the other; but if both are affected, and the pain occasioned by its suckling is too great to be borne, the woman must then desist from the duties of a mother until the excoriations are somewhat healed, taking care however to have her breasts drawn regularly twice or thrice a day. As long as we are under the necessity of applying any of the preparations of lead to the nipples of the mother, it will be prudent not to suffer the child to suck her, as there is reason to fear that it might be materially injured by so doing. Where this cannot however be dispensed with, the part should be well washed with a little warm water each time previous to giving the child the breast.

When great soreness of the nipples has taken place, it has been proposed, with the view of protecting them, to use an artificial teat, by which the child will be able to suck tolerably well, and the nipple itself being undisturbed, to heal soon. The way in which one of these substitutes is prepared, is to procure a fresh teat from a heifer, and scooping out the inside to well steep it in cold water, then put it into spirits, till an hour or two before using it, when it must be again laid in water to take away the spirituous taste. The teat is then to be wiped dry, and sewn closely and firmly at the edges to the row of holes made in the shield. Such shields are usually made of silver, and may be procured from Mr. Savigny, the instrument maker; but ivory ones turned on the same model will answer equally well. The teat ought to project somewhat longer than the shield, that it may the more readily vield to the infant's mouth. Great attention should be paid to washing the whole thoroughly after suckling, and to keep it constantly in cold water. A woman is often capable of giving milk with a flat, or even concave surface, by drawing out the nipple with a glass tube, that has a small ball to it, by which a vacuum is produced, the instant the glass is removed; the child being put to the breast will keep it out by sucking until satisfied.

MILIARY ERUPTIONS.

In consequence of keeping women very warm, and of using a heating diet, it not unfrequently happens that miliary eruptions, attended with some degree of fever, arise during a puerperal state.

> * R. Sodæ Boracis 355. Mellis 355. Farinæ Tritic. q. s. ad consistentiam idoneam. M.

Sometimes they are dispersed over the whole body, but they are more usually observed about the neck and chest.

To conduct the patient with safety through the disease, the practitioner must have recourse to the means advised under the head of Miliary Fever. Should the eruptions strike in suddenly, and the pulse sink, blisters, with cordial sudorific medicines and wine will be proper.

Affections of this nature may however be avoided in general by an attention to diet, by keeping the patient's body perfectly open and her bed lightly covered with clothes, and by admitting a proper ventilation through her chamber.

PHLEGMATIA DOLENS FUERPERARUM, OR THE PAINFUL INTUME-SCENCE OF THE LOWER EXTREMITY INCIDENT TO LYING-IN WOMEN.

ALTHOUGH this disease must have existed as long as most of the others to which lying-in women are subject, still it seems to have been only slightly noticed by any of the ancient writers. Mr. White's Inquiry into its nature and causes, which made its appearance in the year 1784, was the first regular treatise on it in this country, and it excited the attention of other practitioners to the complaint. In the year 1792, Mr. Trye, of Glougester, published a small essay on the subject, and at different periods since that time Dr. Ferriar and Dr. Hull, of Manchester, have written on it.

Phlegmatia dolens appears, however, to be a disease of no frequent occurrence; for Mr. White mentions that out of 1897 women delivered at the Westminster General Dispensary, five only were attacked with it: and of 8000 women delivered at the Manchester Lying-in Hospital, and their own houses, no more than four were seized with it. During a practice of forty years, only two cases have fallen under my care. When we find practitioners giving in a report of numerous cases which came under their observation, we may, therefore, naturally presume that they have mistaken other diseases for it, such as anasarca, phlegmon, erysipelas, abscess, rheumatism, peritonitis, and puerperal fever. The disease, however, to which in my opinion, it bears the strongest resemblance, is the glandular affection of the thigh and leg, noticed under the head of Elephantiasis.

The characteristic of phlegmatia dolens is a firm, glossy, warm, tense, elastic, painful, sudden swelling, of a pale white colour, which attacks the hypogastric region, the loins, nates, groin, labium pudendi, thigh, leg, and foot of a lying-in woman some days after delivery, or miscarriage at an advanced period of pregnancy. Mr. White looks on the swelling of the labium pudendi as an invariable symptom of the disorder, and he asserts that, when one limb only is affected, the intumescence is confined so exactly to the labium pudendi of that side, that if a line were drawn from the

navel to the anus it would be found never to go beyond that line in the smallest degree. We are told, however, by Dr. Hull, that the swelling of the labium pudendi is to be considered rather as marking the extent, than serving to characterize the complaint; and he positively denies that this particular symptom is always to be met with; for some cases had fallen under his care in which it did not exist. On this point as well as on most others relating to the nature and causes of phlegmatia dolens these gentlemen do not agree in opinion.

Mr. White attributes the proximate cause of the disease in question to an obstruction, detention, and accumulation of lymph in the limb, and imagines the lymphatics to be obstructed as high up at least as where they enter the pelvis under Poupart's ligament, in consequence of some accident happening during labour, or some state peculiar to childbed. He conceives it might probably arise from the continued pressure of the lymphatic vessels by the head of the foctus on the pelvis, which, he says, is often rough and sharp on its ridge, and might be followed by a rupture of these vessels in some part of their course.

The disease has been attributed by Mr. Trye to an obstruction of the lymphatics; but he apprehends that this originates in the inflammation of the trunk or trunks of these vessels, which inflammation may be excited by pressure or the absorption of some acrimonious matter.

Dr. Denman entertains sentiments pretty similar to those of Mr. Trye ; for he believes the disease to arise first in the inguinal glands, by the absorption of some irritating principle in the discharge, the consequence of an unhealthy secretion from the uterus.

Dr. Ferriar is of opinion* that phlegmatia dolens may exist independently of every circumstance regarding parturition, † and he does not think it impossible for it to take place before delivery. The violent pressure on the internal iliacs, and the accompanying veins and nerves, which takes place during labour, must undoubtedly, be considered as a powerful occasional cause of lymphatic inflammation, quite sufficient to account for the phenomena without the supposition of a rupture of the vessels.

He adds, that the constitution is much more irritable, more liable to febrile and inflammatory complaints, after than before delivery. The balance of the circulating fluids is suddenly and violently changed; there are new determinations, new sympathies produced in a state of debility, agitation, and anxiety. It cannot, therefore, surprise us, that, under circumstances so peculiar, a set of vessels, commonly exempted from inflammatory affections, should take on an unusual disposition.

* See his Medical Histories and Reflections, vol. iii.

† It certainly may; for I had a case lately under my care in an aged woman, and of course unconnected with parturition.

These theories are rejected by Dr. Hull, as being inadequate to explain the various phenomena of the disease; and he offers the following, which he conceives to be more consonant to its real nature.* As predisposing and exciting causes to it, he enumerates --1st, the increased irritability and disposition to inflammation which prevail during pregnancy, and in a still higher degree for some time after parturition. 2dly, The over-distended or relaxed state of the blood-vessels of the inferior part of the trunk, and of the lower extremities. 3dly, Contusions, or violent exertions of the muscles about the pelvis and thighs. 4thly, Plethora, occasioned by a suppression or dimunition of the lochia, or of the secretion of milk. 5thly, Food taken too freely; and 6thly, Standing or walking too much or too early.

The proximate cause he supposes to consist in an inflammatory affection, producing suddenly a considerable effusion of serum and coagulable lymph from the exhalents into the cellular membrane of the limb; and he thinks that there exists a close connection between phlegmatia dolens, puerperal fever, peritonitis, and some other disorders.

Such a conclusion, in my humble opinion, is not well founded; for phlegmatia dolens is a disease as distinct from either puerperal fever or peritonitis as it is possible to be. Little or no inflammatory tendency prevails in the system in this complaint, neither are any of the abdominal viscera nor their peritoneal covering occupied by inflammation. The disease appears to be of a local nature, and confined to the lymphatics of the limb on the side affected. The slight temporary derangement which takes place in the system appears to be induced wholly by the local affection, pain, and distention.

Phlegmatia dolens generally takes place on one side only at first, and commonly begins in the hypogastric or inguinal region, or in the hip, or top of the thigh, and corresponding labium pudendi, preceded by rigors, and followed by pyrexia. In this case the patient perceives a sense of pain, weight and stiffness, in some of these parts, which are increased by every attempt to move the pelvis, or lower limb. If the part be carefully examined, it generally is found rather fuller or hotter than natural, and tender to the touch, but not discoloured. After a little time, the pain increases, always becomes severe, and in some cases is highly excruciating : it extends along the thigh, and at length the top of the labium pudendi becomes greatly swelled and distended; but on this happening, the pain is usually somewhat alleviated in these parts. It however extends down to the knee, and is generally most severe on the inside and back of the thigh. When it has continued for some time, the whole thigh becomes in its turn swelled, and the pain extending down to the leg and foot, these parts also swell; but on the swelling taking place, there is a considerable abatement of

* See his Essay on Phlegmatia Dolens.

pain, and the woman does not experience much except she moves the limb.

The extremity being now swelled throughout its whole extent, appears perfectly or nearly uniform, and is not perceptibly lessened by an horizontal position like an ædematous limb. It is whiter than the natural colour, is hotter than usual, excessively tense, and exquisitely tender when touched. When pressed by the finger in different parts, it is perceived to be elastic, little, if any, impression remaining, and that only for a short time. If a puncture or incision is made into the limb, in some instances no fluid is discharged; in others, a small quantity of fluid escapes, which does not coagulate, but the whole of the effused matter cannot be drawn off in this way. The swelling of the limb varies both in degree and in the space of time requisite for its full formation. In most instances, it arrives at double the natural size, and, in some cases. at a much greater. In lax habits, and in patients whose legs have been very much affected with anasarca during pregnancy, the swelling takes place more rapidly than in those who are differently circumstanced; it sometimes, in the former class of patients, arrives at its greatest extent in twenty-four hours, or less, from the first attack.

After some days, generally from two to eight, the febrile symptoms diminish, and the swelling, heat, tension, weight, and tenderness of the lower extremity begin to abate, first about the upper part of the thigh, or knee, and afterwards in the leg and foot. Some inequalities are found in the limb, which, at first, feel like indurated glands; but, upon being more strictly examined, their edges are not so well defined as those of conglobate glands, and they appear to be occasioned by the effused matter being in different degrees of consistence in different points. The conglobate glands of the thigh and leg are sometimes felt distinctly, and are tender to the touch, but are seldom much enlarged; and as the swelling subsides, it has happened that an enlargement of the lymphatic vessels in some part of the limb has been supposed to be felt.

The febrile symptoms having gradually disappeared, the pain and tenderness of the limb being much relieved, and the swelling and tension considerably diminished, the patient is much debilitated, and the extremity feels stiff, heavy, benumbed, and weak. It seldom, if ever, returns to its former size, but usually is considerably enlarged for the remainder of life, being always more easily affected by cold than the other, and, after exercise, it will be more stiff and weak than the sound extremity. It sometimes happens, that after the disease abates in one limb, the other is attacked in a similar way, goes through the same stages, and continues much about the same time as the first.

Phlegmatia dolens is often slow in its progress, and tedious in its cure; but it is rarely followed either by suppuration or gangrene; and still more rarely does it terminate fatally; the extrava-

I.

sated fluid being at length taken up, and returned into the circulation, although, from the great distention of the limb, there is usually much tenderness, pain, and a febrile disposition. We are told by Mr. White, that, when not complicated with any other disease, he has never known it to have a fatal termination; neither has he ever observed the skin to be so discoloured, as to point out the presence of local inflammation: on the contrary, it is of a paler white than ordinary, which circumstance has induced him to name the disease Phlegmatia alba dolens Puerperarum. By Dr. Hull we are, however, informed, that he has seen cases which have terminated in suppuration, as also in death.

With respect to the treatment of phlegmatia dolens, much must be left to the discretion of the practitioner, who ought to prescribe according to circumstances. Should the disease be complicated with any other, such as phlegmon, erysipelas, anasarca, thoracic inflammation, puerperal fever, or peritonitis, then the means which are advised under these heads must be resorted to, in addition to paying a proper attention to the complaint itself.

When a woman, who is of a robust plethoric habit, is attacked shortly after delivery with a painful tense swelling of one of the lower extremities, accompanied by much heat, thirst, restlessness, and other symptoms of pyrexia, the antiphlogistic plan ought certainly to be pursued. Bleeding from the system in a moderate quantity, keeping the body open with saline purgatives, so as to procure one or two motions daily; administering small and frequently-repeated doses of some antimonial preparation, to promote a regular and gentle determination to the surface; giving plentifully of diluent liquids; confining the patient to bed; covering her lightly with bed-clothes, and keeping her chamber of a proper coolness, will undoubtedly be highly proper in all such cases. Where nausea exists at the commencement of the attack, an emetic may likewise be advisable, but otherwise it appears unnecessary.

If the irritability or excitability (adopt which term you may) of the system is much increased, and, from the severity of the pain in the limb, the patient is deprived of rest for a succession of nights, we may, with safety and much advantage, having premised proper evacuations, employ opium. The best mode of administering it will be, to combine it with some diaphoretic,* and, probably, the pulvis ipecac. compos. may be as good a medicine as we can use.

> * R. Liquor. Ammon. Acet. 3iij. Misturæ Camphoræ 3j. Syrup Papav. 3ij. M.
> ft. Haustus hora somni sumendus. Ved
> R. Tinct. Opii M. xl. Vin. Antimon. M. xv. Aq. Puræ 3j. Syrup. Simpl. 3ij. M.

Along with the remedies before enumerated, warm bathing, or the semicupium, may possibly be of service.

Such is the general treatment to be adopted in phlegmatia dolens, when arising in a robust or plethoric habit, and where the febrile symptoms run very high; but the antiphlogistic plan would certainly be improper for a woman of lax fibres, and who has already been much debilitated by floodings, or other evacuations. In all those cases which are marked with general debility, and impoverished state of the blood, and a diminution of the tone and action of the heart and arteries, we should pursue the following course.

To remove the affection of the system, and, at the same time, expedite the cure of the local complaint, we should endeavour to restore proper energy to the constitution, as well as improve the state of the blood; and this is to effected by bitters, chalybeates, and other tonic medicines, a nutritious diet, with a moderate allowance of wine, daily exercise on horseback or in a carriage, but more particularly the latter, and by cold bathing. To assist in carrying off the effused fluid, it may likewise be advisable to employ diuretics, such as the supertartrate of potass, squill, digitalis, &c. combined with cinchona, cascarilla, and other tonics. See Anasarca.

Mercury has been recommended both by Mr. Trye and Dr. Hull in phlegmatia dolens; but I think it is a remedy from which no benefit is likely to be derived, and particularly in debilitated habits.

Our attention is next to be directed to the local treatment. When the limb and labium pudendi are occupied by much pain, and any degree of inflammation, the application of two or three leeches will be proper; after which, the parts may be well fomented with flannel cloths wrang out in hot vinegar, renewing these as often as they become cold. This simple mean, unassisted by any other than merely keeping the bowels regular, with gentle aperients, such as the neutral salts, has, I understand, been adopted in all cases of phlegmatia dolens, with invariable success, in one of the best regulated lying-in hospitals in London. Should it fail, however, in other hands, some more powerful sedative, or discutient, may be substituted, such as a solution of muriated ammonia in vinegar, or a diluted solution of the liquor plumbi acetatis. A liniment, composed of a drachm of camphor, dissolved in an ounce of olive-oil, with about ten grains of powdered opium, and used night and morning, will be a good application. Much relief has been received by surrounding the limb with a soft poultice, composed of bran, olive-oil, with the addition of half an ounce of tinctura opii, and a sufficient quantity of warm water to give it a proper consistence, renewing it morning and night.

To drain off some of the fluid effused in the limb, it will be advisable, in an early stage of the disease, to apply a blister to the calf of the leg, renewing the application from time to time in the neighbourhood of the former, when it ceases to produce the desired

effect. In some instances, coagulation quickly succeeds the effusion, and, therefore, neither scarifications nor punctures would be likely to prove beneficial.

Notwithstanding every attention, the complaint often leaves considerable weakness in the leg, requiring a bandage or laced stocking, avoiding, at the same time, much standing or walking. To increase the action of the absorbents in the limb, frequent frictions, with rubefacient liniments, or simply with the hand, flannel, or a flesh-brush, may be employed, the effects of which may be assisted by topical cold bathing, or by cold water, fresh or salt, dashed upon the parts, and by electricity. Probably the application of heat in the manner advised for anasarcous limbs, might also prove serviceable. See Anasarca.

HYSTERITIS, OR AN INFLAMMATION OF THE UTERUS.*

In natural labours, as well as in those of a difficult sort, many causes of injury to the uterus and the peritonæum which covers it, will be applied. The long-continued action of the uterus on the body of the child, and the great pressure made by its head on the soft parts, will farther add to the chance of injury. Besides these, an improper application of instruments, or an officiousness of the midwife in hurrying the labour, or extracting the placenta, may have contributed to the violence. To these causes may be added exposure to cold, by taking the woman too early out of bed after delivery, and thereby throwing the circulating fluids upon the internal parts, putting a stop to the secretion of milk, or occasioning a suppression of the lochia.

An inflammation of the womb is sometimes perfectly distinct, but it is more frequently communicated to the peritonæum, Fallopian tubes, and ovaria: and having once begun, the natural functions of the organ become much disturbed, which event greatly adds to the disease.

It is oftener met with in women of a robust and plethoric habit, than in those of lax fibres and a delicate constitution, particularly where they have indulged freely in food of a heating nature, and in a use of spirituous liquors. It never prevails as an epidemic, like puerperal fever, for which it has, probably, often been mistaken; and to this we may, with some reason, ascribe the difference in the mode of treating the disease which has taken place among physicians.

An inflammation of the uterus shews itself usually about the second or third day after delivery, with a painful sensation at the

^{*} This disease, as well as the two which succeed, belong properly to the class of Pyrexiæ; but as the two first do not often occur in the unimpregnated state, and the last is a disease confined to that of the puerperal. I have judged it most proper to insert them all here.

bottom of the belly, which gradually increases in violence without any kind of intermission. On examining externally, the uterus appears much increased in size, is hard to the feel, and, on making a pressure upon it, the patient experiences great soreness and pain.

Soon afterwards there ensues an increase of heat over the whole of the body, with pains in the head and back, extending into the groins, rigors, considerable thirst, nausea, and vomiting. The tongue is white and dry, the secretion of milk is usually much interrupted, the lochial discharge is greatly diminished, the urine is high coloured and scanty, and if the inflammation has extended to the bladder, it becomes totally obstructed; the body is costive, and the pulse is hard, full, and frequent.

These are the symptoms which usually present themselves when the inflammation does not run very high, and is perfectly distinct; but when it is so extensive as to affect the peritonæum, those of irritation generally succeed, and soon destroy the patient.

Uterine inflammation is always attended with much danger, particularly where the symptoms are violent, and the proper means for removing them have not been timely adopted. In such cases, it may terminate either in suppuration, scirrhus, or gangrene and mortification.

Frequent rigors, succeeded by flushings of the face, quickness and weakness of the pulse, great depression of strength, delirium, and the sudden cessation of pain and soreness in the region of the abdomen, denote a fatal termination: on the contrary, the ensuing of a gentle diarrhœa, the lochial discharge returning in due quantity and quality, the secretion of milk recommencing, and the uterus becoming gradually softer and less tender to the touch, with an abatement of heat and thirst, prognosticate a favourable issue.

When shiverings attack the patient after several days continuance of the symptoms, but little relief can be afforded by medicine, the event being generally fatal. In this case, the woman emaciates, and loses her strength, becomes hectic, and sinks under colliquative sweating or purging.

Upon opening the bodies of women who have died of this disease, and where it existed in a simple state, little or no extravasated fluid is usually to be met with in the cavity of the abdomen. In some instances, the peritoneal surfaces have been discovered free from the disease; while, in others, that portion which covers the uterus and posterior part of the bladder has been found partially inflamed. The inflammation has been observed in some cases to extend to the ovaria and Fallopian tubes, which, when cut open, are often loaded with blood. The uterus itself usually appears of a firm substance, but it is larger than in its natural state, and when cut into, a quantity of pus is often found. Gangrene and mortification are seldom, if ever, to be met with.

By an early attention to the disease on its first approach, we may often subdue it, and prevent the inflammation from proceeding to

any great height. Our immediate and speedy care ought therefore to be directed towards diminishing the quantity of the circulating fluids, and weakening the action of the heart and arteries; and this is to be done by drawing blood from the system, regulating the quantity which we take away by the violence of the symptoms, the state of the pulse, and the age and habit of the patient. In repeating the operation, we are to be governed by the same circumstances, and by the effect produced by the former evacuation. In phlethoric habits, a second or a third repetition may be necessary; but in those who are less robust, if the inflammatory symptoms are not entirely carried off by the first bleeding, it may be more advisable to draw off blood by the application of six or eight leeches to the belly, than to make use of the lancet again.

To remove the tension, and alleviate the pain and soreness, flannel cloths wrung out in a warm decoction of bruised poppyheads and chamomile-flowers, with an addition of about an eighth of spiritus camphoræ, may be kept pretty constantly applied throughout the course of the day, to the abdominal region, and at night it may be anointed with a little of the linimentum camphoræ. In using fomentations, due care must however be taken that they are not applied so wet as to run about the bed, and thereby occasion inconvenience to the patient.

Evacuation by purging would be improper in this inflammation; but it would be right to preserve the regular motion of the bowels, by giving from time to time, as may be found necessary, some gentle laxative, or by administering emollient aperient clysters, which perhaps may be the preferable way of procuring stools, as they not only unload the intestines, but likewise act as fomentations.

In most internal inflammations, blisters prove a useful remedy; but in that of the uterus, their application is attended with the risk of increasing the irritation in the system, and of adding to the inflammation, by affecting the bladder and kidneys. Whenever they are made use of in this disease, with the hope of affording relief, they ought to be sprinkled with camphor, and the patient should drink plentifully of diluting mucilaginous liquors, to guard against such consequences. Diluents will indeed be proper, whether we have recourse to blistering or not.

To determine to the surface of the body, and excite a gentle perspiration, which often proves highly serviceable in this inflammation, it will be advisable to give diaphoretic medicines. As such, we may employ the pulvis ipecac. composita, in the quantity of eight or ten grains, repeated every four hours; or the pulvis antimonialis, in the quantity of about two grains, and half a grain of opium, made into a bolus, with a little of the confectio rosæ rubræ. These may be washed down with two or three spoonfuls of a saline mixture.

In order to alleviate the pain, (which alone would greatly aggravate the disease,) procure rest, and prevent symptoms of irritation from arising, the use of opium is indispensably necessary, and its

dose ought to be increased until the desired effect is procured. Opium is, however, not to be prescribed in hysteritis until the inflammation has been subdued by venesection and aperient medicines.

Should a diarrhœa arise spontaneously in the course of this disease, it ought by no means to be checked, unless it proceeds with such violence as to exhaust the woman's strength. Under such circumstances, the mistura cretæ, with an addition of a small quantity of tinctura opii, may be given with advantage. Should the remedy not be found sufficiently powerful in lessening the number of evacuations, three drachms of the tinctura kino, or catechu, may be added to about six ounces of the mixture.

Where the inflammation has extended to the bladder, and occasioned a suppression of urine, we must employ the catheter.

Throughout the whole course of the disease, the patient is to be supported by food of a light nutritive nature, and such as is easy of digestion, carefully avoiding all kinds of fermented liquors.

In chronic inflammation of the uterus or state of scirrhosity, the repeated application of several leeches above the pubes or to the perinæum, the use of gentle laxatives, emollient clysters, and fomentations and blisters to the lower part of the abdomen, frequent immersion of the lower parts of the body in a warm slipper bath, with an antiphlogistic regimen, and detaining the patient as much as possible in an horizontal posture, appear to be the most probable means of affording relief at an early period. Hyoscyamus and conium, joined with cinchona and opium, both by the mouth and in the form of clyster, more particularly the latter, to assuage pain, together with injections of tepid water and milk, or of some gently astringent liquor, together with warm bathing, may be the most advisable remedies in the advanced or carcinomatous stage of the disease. In order to prevent excoriation from the acrimony of the discharge, some simple ointment should be applied to the parts over which it passes.

Too much caution cannot be observed by women in guarding against any exposure to cold after delivery, as they are thereby apt to bring on diseases, which, if they do not prove quickly fatal, not unfrequently leave effects behind them, of which they will be sensible the whole future period of their life.

PERITONITIS, OR INFLAMMATION OF THE PERITONÆUM.

THE peritonitis of the puerperal state appears to be only the common inflammation of the peritonæum attacking a woman already labouring under debility, and being somewhat conjoined thereby with puerperal fever.

Peritonæal inflammation frequently occurs in women after delivery, and is produced by the same causes which give rise to an inflammation of the uterus—viz. tedious and difficult labours; offici-

ousness in the midwife; the use of instruments; the application of cold, and administering heating liquors to excess. The disease has by some authors been called puerperal fever; but this seems improper, as it neither is attended with contagion, nor ever prevails epidemically; and therefore the term is more properly applicable to the disorder treated of under that particular head.

In some cases of peritonitis the inflammation attacks only a small portion of the membrane at first, and is afterwards communicated to the whole of it; and in others it occupies the whole at once. The patient usually is seized with rigors and shiverings, thirst, fever, and an accelerated pulse, and soon feels considerable pain with soreness, either in a particular part of the abdomen, or over the whole of it. The uneasiness and pain increasing rapidly, the abdomen becomes puffed up and swelled to a size nearly equal to what is was before delivery. From the inflamed state of the parts, and the exquisite pain which prevails, the very weight of the bed-clothes becomes irksome and insufferable; and in order to support it, the patient is obliged to lie on her back with her knees bent in towards her belly. She is, moreover, incapable of bearing the least motion.

The stomach in most cases is much affected, and a constant sickness with a vomiting of bilious matter ensues. The state of the intestines is variable; sometimes costiveness prevails, at others a purging, and sometimes the body is perfectly regular. The bladder likewise becomes affected, and there arises a constant inclination to make water, but which comes away, however, in a very small quantity at a time.

As the disease advances, and the tumefaction augments, great difficulty of breathing ensues; and in consequence of the general determination to the bowels, the secretion of milk becomes much diminished, and is at last entirely stopped; the breasts are flaccid and empty, and the lochial discharge is perhaps wholly suppressed.

The system is usually affected with a mixture of general inflammation, and symptoms of irritation; the pulse is frequent, small, and contracted, beating about 120 or 180 in a minute; the skin is dry and hot, with flushing of the face and redness of the eyes: the tongue is white and dry, with the prevalence of great thirst; the appetite is diminished, but not wholly lost; and the patient is restless, uneasy, and gets little or no sleep.

The disease continuing to proceed in its course, all the symptoms become highly aggravated, and at last a total cessation of pain ensues; the pulse becomes still smaller, but is at the same time more frequent; cold clammy sweats break out; the urine and fæces come away involuntarily; the extremities are cold, and the patient is carried off in the course of the sixth, seventh, or eighth day.

We may regard the following appearances in a favourable light: The pulse becoming fuller and less frequent, the skin moister and cooler, the respiration less laborious, the urine being voided

in a proper quantity and less frequently, the return of the milk in the breasts, the re-appearance of the lochial discharge, a gradual diminution of the pain and tension in the abdomen, with the ability of remaining in a sitting posture, and the coming on of a gentle diarrhœa towards the close of the disease. On the contrary, we are to consider the sudden cessation of pain, with a sinking pulse, effusion, and tumefaction, as fatal symptoms.

Peritonæal inflammation is to be distinguished from enteritis by the pain being permanent; by its being increased by pressure, even before any tension has taken place on the abdomen; by its producing no inclination to go to stool: and by its not being diminished if this evacuation should take place spontaneously.

The appearances on dissection have been those of inflammation in the peritonæum covering the different viscera, as the stomach, liver, spleen, omentum, intestines, &c.; but that which covers the uterus and bladder is usually found in a higher state of inflammation than any other part. Moreover, there is generally perceived in the cavity of the abdomen, a large quantity of a fluid resembling serum, mingled with pus, and intermixed with shreds of coagulable lymph, or portions of solid matter, similar to what is mentioned under the head of Puerpereal Fever. It seldom happens that gangrene or mortification of any of the viscera is to be observed, but the intestines are usually greatly distended with air.

In the cure of this disease, nearly the same mode of treatment which has been advised for an inflammation of the uterus must be adopted. Bleeding from the system to about sixteen or twenty ounces should therefore be had recourse to at a very early period, particularly where the patient is of a robust plethoric habit, and with such it may be necessary to repeat the operation within twelve hours. In those cases where there is no mixture of phlegmonous inflammation with the symptoms of irritation, drawing blood a second time by the application of a dozen leeches applied to the abdomen, may be preferable to taking it away from the arm.

In the pure peritonitis, local blood-letting should never be solely trusted to, and indeed ought not to be advised until there appears some diminution of pain from general bleeding, or till the constitutional effects occasioned by the local inflammation are partly removed, and the disorder thereby reduced to a state more nearly approaching to a simple topical affection.

An occasional irregularity in the complaint sometimes occurs, which is liable to mislead the practitioner: and that is, at the very first attack there is sometimes so great a degree of prostration of strength, accompanied likewise by a pulse scarcely perceptible at the wrist, as might induce us to consider the patient nearly at the point of death, and unequal to undergo the treatment here recommended. These appearances, however, may be supposed to arise from the inflammation extending to the peritonæal coat of the stomach and intestines. Here the pain on pressure must be the chief criterion to determine our practice, and if it should be found exquisite, no accidental symptom should lead us from trusting chiefly to the lancet. Such a decision will soon be justified by a freedom in the action of the arterial system, by an abatement of the languor, and by a diminution of the pain.

Emollient and antispasmodic fomentations, composed of a decoction of equal parts of chamomile flowers, bryony, and bruised poppy-heads, with a small addition of rectified spirit or spiritus camphoræ, will be proper remedies in all cases of peritonitis, and ought therefore not to be neglected.

Some cases are recorded in a late publication,* attesting the good effects of cold applications by linen cloths dipped in camphor mixture and water in this disease.

Under an apprehension that the application of a blister to the abdomen might prove injurious by its irritating effect, some physicians have objected to advise it in peritonitis, while others again have recommended it to be employed, under the idea that its determining the inflammation to the external parts, and thereby lessening it on the internal ones, will greatly counterbalance any excitement it may occasion. When the constitutional effects occasioned by the local inflammation are partly removed by general bleedings, and the disorder is reduced to a state more nearly approaching to a simple topical affection, there can be no doubt, I think, of the propriety of blistering the abdomen.

To empty the bowels freely, it will be necessary to employ active purgatives from time to time. A pill composed of three or four grains of the submuriate of mercury, followed by a full dose of an infusion of senna with sulphate of magnesia, or of castor oil, will not fail to afford relief by promoting several evacuations of fetid and dark stools.

Emollient clysters may be administered during the intervals of our employing purgatives, as they will not only assist in keeping the bowels open, but will act likewise as internal fomentations.

Should there prevail great irritation at the stomach, with frequent vomiting, the patient should be directed to drink freely of diluted mucilaginous liquors, taking every two or three hours a saline draught in the act of effervescence, with an addition of about twelve or fifteen drops of the tinctura opii.

In order to determine the circulating fluids to the surface of the body, and excite a slight degree of perspiration, we should administer small and repeated doses of some diaphoretic; † and in order

* See Observations on Peritonitis by T. Sutton, M. D.

+ R. Pulv. Antimonialis gr. ij. Confect. Rosæ gr. x. M. ft. Bolus.

Vel

R. Pulv. Jacob. gr. v. Opii. gr. ss. Confect. Rosze q. s. M. Vel

R. Pulv. Ipecac. Comp. gr. x. pro dos.

to procure sleep and alleviate pain, having previously bled sufficiently, we may make an addition of opium, increasing the quantity according to its effects. These may be washed down with two or three table-spoonfuls of the mistura camphoræ, which will be likely to prove a serviceable medicine.

Where the urine becomes suppressed by the inflammation having extended in a high degree to the bladder, a warm bath, with an occasional use of the catheter, may be necessary.

In the early stage of the disease, where phlegmonous inflamma tion simply prevails, it might be of service to make use of the nitrate of potass and other refrigerants; but at a more advanced period, and where symptoms of irritation arise, they would be improper. When these ensue, the cinchona bark, with a moderate quantity of wine, ought to be given. Should the stomach not be capable of retaining the powder, a decoction or infusion may be tried, with a small addition of the tinctura columbæ.

If a gentle diarrhœa should come on in the course of the disease, it is by no means to be checked, unless when violent, as it may prove critical.

Throughout the whole period of the disorder the patient is to be supported by food of a light nutritive nature, administered in small quantities at a time, and repeated frequently, so as never to overload the stomach.

Where effusion in the cavity of the abdomen with tumefaction takes place, no relief can be obtained by medicine: death is the infallible consequence.

FEBRIS PUERPERARUM, OR PUERPERAL FEVER.

GREAT soreness, pain, and tension of the abdomen, short anxious breathing, uncommon quickness of the pulse, increased temperature of the body, tensive pain over the forehead, peculiar wildness of the eyes, prostration of the vital powers, suppression or diminution of the milk and lochia, a flaccid state of the mammæ, and an unnatural condition of the excrements, accompanied by diarrhœa, may be regarded as the pathognomic symptoms of puerperal fever.

It is a disease peculiar to women after delivery, particularly in hospitals, and is supposed to occasion the death of nearly one-half of those who die in childbed. Until of late it has not been much noticed by medical writers, and even now various opinions are entertained with regard both to its nature and the causes producing it. Some have doubted if it deserves the title of specific, or ought to be regarded as of a particular genus; and these have been accustomed to look on it as only a simple modification of the known species of fever, taking its origin from the leaven of the prevailing epidemic constitution, whether inflammatory or putrid, modified by the habit of body, the mode of living, the age and temperament of the patient, the preceding causes, the season of the year, and temperature of the air, &c. Others again have considered the disease as uterine and peritoneal inflammation, accompanied in its progress by fever of a low malignant nature, or typhoid type.* Indeed the diagnosis between puerperal fever and the more common forms of pertioneal and uterine inflammation which occur in the puerperal state, is still obscure and undetermined : the limits bounding some of these cases are so indistinctly marked, that the one case seems to pass imperceptibly into the other.

A stoppage of the lochia has been assigned as one of the causes of puerperal fever; but the circmstances of their being sometimes absent, and sometimes present at the attack, and during the progress of the disease, shows their perfect independence of each other. Others again have thought that puerperal fever is produced by the absorption of a putrid sanies arising from dead parts of the omentum or mesentery, or some other putrid material in the abdomen or uterus.

By a few physicians it has been represented as owing its existence to an undue secretion of milk; while others have supposed that it derived its origin either from a redundancy, or too great acrimony of the bile, the secretion of which appears to be much interrupted during the time of gestation. The late Dr. Young, professor of midwifery at Edinburgh, was of opinion, that the puerperal fever. strictly so called, is in every instance the consequence of contagion : but he contends, that the contagious matter of this disease is capable only of producing its effects, in consequence of a peculiar predisposition given by delivery, and its consequences. In support of this doctrine he remarks, in a paper read in the Philosophical Society of that city, that for many years the disease was altogether unknown in the lying-in ward of the Royal Infirmary at Edinburgh; but that after it was once introduced into the hospital, almost every woman was, in a short time after delivery, attacked with it; although prior to delivery, she may have lain even for weeks together, not only in the same ward with the infected, but even in the very next bed. He further remarks, that it was only eradicated from the hospital in consequence of the wards being entirely emptied, thoroughly ventilated, and new painted. After these processes, puerperal females in the hospital remained as free from the disease as formerly.

The real cause of puerperal fever is obscure and not yet satisfactorily ascertained. It is however certain, that it has a strong tendency to the typhoid type, although at its commencement it is frequently attended with inflammatory symptoms, and even with topical inflammation in the abdominal viscera, but more particularly the peritoneum, or membrane which envelopes them.

The period at which women are attacked with this disease is un-

* See facts and observations relative to the Fever commonly called Puerperal, By J. Armstrong, M. D.

certain, as in a few instances it has arisen at the distance of a week after delivery : but the most usual time of its attack is on the third or fourth day after that event. The patient is seized at first with a slight coldness and shivering, succeeded by pains in the head, ringing in the ears, flushings in the face, great anxiety and restlessness. As the disease advances, the whole abdomen becomes affected, is highly painful to the touch, and much tumefied. She likewise feels great pain in the back, hips, and sometimes in the legs, and she performs respiration with difficulty, the breathing being short and laborious, from the pressure against the diaphragm, as well as from an organic affection of the chest itself. If the milk has been previously determined to the breasts, it suddenly disappears on the approach of the disease; but if the attack of fever commences sooner, the milk does not appear. The lochia are altered both in quantity and appearance; the urine is turbid, small in quantity, and voided with pain, and a tenesmus often arises. The skin is hot and dry, the pulse weak and frequent, the number of pulsations being often from 110 to 130 in a minute; thirst prevails, and there is vast prostration of strength, with anxiety, depression of spirits, a disinclination to suckle, carelessness about her child, and watchfulness. To these symptoms are added a tensive pain over the forehead, and a peculiar wildness of the eyes.

A vomiting not unfrequently attacks at the same time, and in so high a degree as to prevent the smallest quantity of food or medicine from being retained on the stomach. The matter thrown up is of a dark porraceous colour, and often of a disagreeable smell. The functions of the primæ viæ are likewise much disturbed. At the commencement, they usually go on well; but in the progress of the disease, a severe purging often ensues, particularly in those cases where the abdomen has been much distended, and the dejections are abundant, serous, and putrid. It seldom happens that any violent delirium arises, but the patient is apt to fall into a low comatose state, wishing by no means to be disturbed.

After one or two days continuance of these appearances, the fever often acquires a malignant and typhoid tendency, particularly in hospitals and confined situations, or when the state of the atmosphere predisposes to diseases of that nature; the lips, teeth, and tongue are covered with a dark brown fur; aphthæ beset the whole internal surface of the mouth, tongue, uvula, tonsils, and pharynx; the breath is highly offensive; the stools are fetid, of a dark brown colour; and pass off involuntarily; and in a few cases purple spots appear on different parts of the body.

Such in general is the course of a puerperal fever; the symptoms of which, however, may be often varied, according to the constitution of the patient, the degree of the disease, and its earlier or later invasion.

Puerperal fever is readily to be distinguished from that affection known by the name of after-pains, by the intervals of ease which attend these last, and by the absence of fever and abdominal tension; whereas in the former there is fever with its concomitant symptoms; great soreness and swelling of the abdomen, and an almost uninterrupted continuance of pain throughout the course of the disease.

Many circumstances evince a dissimilarity between the puerperal and miliary fevers, notwithstanding the symptoms of anxiety and oppression are common to both. In the puerperal fever the rigor is more violent, of longer duration, and not interrupted, as in the other. The pulse at first is fuller and stronger; the skin is more hot; and the tongue, whether moist or dry, though generally the latter, is not of a white but brownish appearance.

Peritonæal inflammation is the disease which bears the strongest resemblance to puerperal fever, but it never arises from contagion, or prevails epidemically.

The progress of a puerperal fever is sometimes so very rapid, particularly in warm climates and hot seasons, as to destroy the patient in forty-eight hours. Even in cases seemingly the most favourable, we should look on the event as doubtful, as the complaint is apt to be accompanied with delusive remissions, and indications arise in its progress, which are by no means equal to the danger.

The risk seems however to be greater in proportion as the accession is sooner after labour. When the disease comes on at a late period after delivery, the depression of strength is usually less considerable, the tumefaction of the abdomen is less extensive, and the other symptoms are not so violent, and consequently there will be a greater chance for the woman's recovery.

The re-appearance of the lochia and a gradual subsidence of the abdominal tension, and soreness after copious stools, the pulse at the same time becoming slower, with a moist skin, may be regarded in a very favourable light. On the contrary, an extensive swelling of the belly, so as to sound on striking it with the fingers, sudden cessation of pain, irregularity in the pulse, coldness in the extremities, clammy moisture diffused over the whole body, frequent dark-coloured and fetid evacuations by stool, and an indifference to all external objects, denote certain and speedy death.

On a fair computation, three-fourths of the women who have been attacked with this disease, have fallen sacrifices to it.

The morbid appearances observed on dissection are usually confined to the abdomen. The first thing that often presents itself is a collection of whey like fluid in the cavity of the abdomen, which is sometimes so considerable in quantity, as to amount to several quarts; and it has a peculiarity of smell different from any other fluid to be met with in the human body, either in health or disease. Where it is large in quantity, the surfaces of the different viscera, and of the peritonæum, will usually be found covered with a crust formed of a solid part of this matter, resembling coagulated lymph. If there be any interstices between the intestines, or the other viscera, they are frequently filled with large masses of the same,

DISEASES OF THE PUERPERAL STATE.

adapted exactly to the shape and size of such interstices. In a few cases, a deposit of a caseous and serous nature has been discovered likewise in the head, breast, and external cellular membrane, as has before been observed. In most instances there is found a slight degree of inflammation in some part of the cavity; but it is not confined invariably to any particular place; as the uterus, ovaria, peritonæum, omentum, intestines and bladder, have all in their turn been observed in a state of inflammation. In many cases of dissection, a considerable quantity of purulent matter has been found in the cavity of the abdomen.

In a disease where the symptoms come on with such violence, where the progress is so very rapid, and the event so generally fatal, every assistance should be afforded as soon as possible. Unfortunately, however, there has prevailed a great diversity of opinion among physicians relative to the remedies to be employed during its first stage, some advising copious bleeding, and others highly disapproving of its being ever adopted. Under such a contrariety of opinion, which can only be accounted for by presuming that other complaints, such as an inflammation of the uterus or peritonæum, &c. have been mistaken for this, it will be best to pursue that plan which seems most congenial to the nature of the disease.

I shall consider puerperal fever as admitting of the same variety of treatment with other affections in which an inflammatory disposition may prevail on its first attack; but in which a typhoid and malignant tendency is to be observed after a continuance of one or two days.

During the first stage of puerperal fever, and which should not be considered as extending beyond twenty-four or six-and-thirty hours from its attack, I am of opinion that we may safely and advantageously resort to venesection, proportioning the quantity of blood that is drawn off to the habit of the patient, and the violence of the symptoms. In strong plethoric women, it should not be less than twenty ounces, nor ought it to exceed thirty. A repetition of the bleeding ought in general to be avoided; but if judged indispensable, a smaller quantity, not exceeding twelve ounces, should be taken away, after a short interval. It is only during the first stage of puerperal fever, however, that blood-letting is advisable ; this being usually marked by inflammatory symptoms; whereas characters highly typhoid become manifest during its second stage.

In a few instances of this fever, extreme debility and a typhoid tendency may be apparent, from its commencement. In these, it would be improper to draw blood from the arm; but where there is much abdominal pain with great soreness, the application of several leeches to the belly may be advisable. In some countries, the application of leeches to the vagina or hæmorrhoidal veins has been considered as the most effectual mode of bleeding in this disease.

The propriety of administering purgatives in puerperal fever has

admitted of as much doubt as that of venesection. Some physicians, observing that women who die of this fever are generally molested with a diarrhœa, have been induced to consider this symptom as of the most dangerous and fatal tendency, and which ought to be restrained by every possible means; whilst others, again, have regarded it rather as critical than symptomatical, and think it ought therefore to be moderately supported, instead of being restrained. To procure stools where costiveness prevails, and remove putrid feculent matter, it appears reasonable that we might employ purgative medicines at the commencement of the disease with advantage; and possibly a few grains of the submuriate of mercury, with a small quantity of rhubarb or jalap, would best answer these ends. Where the disease is in an advanced stage, and the patient reduced in strength, dislodging the contents of the intestines by means of gentle laxatives assisted by aperient clysters, appears to me to be the best mode of procuring evacuations, which at this period of the disease are usually of a dark brown colour, resembling coffee grounds, very copious, of the consistence of thick gruel, and with a fetid smell.

A very interesting account of a puerperal fever which was epidemic at Aberdeen, and published by Dr. Alexander Gordon, gives us to understand, that not only purgatives are useful in this disease, but likewise bleeding. He tells us that the disease was infectious; that it seemed to arise from the contagion that was carried by the accoucheur, or nurse, from one lying-in woman to another; and that it began with a violent unremitting pain of the abdomen on the day of delivery or the next, with shuddering, and a very quick pulse, often 140 in a minute. If he saw the patient within 12 or 24 hours of her seizure, he took away from 16 to 24 ounces of blood, which was always sizy. He then immediately gave a carthartic consisting of the submuriate of mercury and jalap. After this had operated, he prescribed an opiate at night, and so continued the purge and the opiate for several days.

He asserts that almost all those whom he was permitted to treat in this manner early in the disease, recovered, to the number of fifty, and that almost all the rest died; but that when two or three days were elapsed, the patients became too weak for this method; and the matter was already formed, which destroyed them.

It often happens that nausea and a vomiting of bilious matter attend an attack of this fever. In such cases we may recommend a gentle emetic of epicacuanha to be taken, with a view of cleansing the stomach: but I cannot agree with those who advise a repetition of it : as the operation of vomiting never fails to aggravate the pain, and likewise to exhaust the woman, besides endangering a great degree of irritation in the stomach, to which there is naturally too great a tendency.

Although I object to a repetition of ipecacuanha, or antimonials, given so as to produce an emetic effect, still I think they may be

DISEASES OF THE PUERPERAL STATE.

administered with some advantage at the commencement of puerperal fever, in such small doses, as to determine to the surface of the body. As a diaphoretic, I know of none preferable in the present instance to ipecacuanha, which may be prescribed in doses of about two grains, to be repeated every three or four hours; or perhaps it may be still more efficacious to give it combined with opium, as in the pulvis ipecacuanhæ compositus. Of this, about six grains made into a bolus, with a small quantity of confection of roses, may be taken as before mentioned, washing it down with a saline draught; and to make their diaphoretic effect the more certain, the patient should drink frequently of diluting liquors, such as whey, barley-water, &c.

To alleviate the soreness and distention of the abdomen, we may recommend the application of fomentations both inwardly and externally; inwardly, by injecting emollient clysters from time to time, and externally, by applying flannel cloths wrung out in a warm decoction of equal parts of chamomile flowers and bruised poppy-heads, with an addition of about one third of rectified spirit over the whole region of the abdomen; and these ought to be renewed as often as they become cold, taking due care that they are not so wet as to run about the bed and incommode the patient.

The warm bath has been recommended by some practitioners, and it often produces a calm and disposes to sleep; but this being the effect of exhaustion, it appears to be a doubtful remedy.

Where the abdominal cavity is highly painful to the touch, and is occupied by extensive inflammation, the application of cold to the parts by cloths dipped in camphor mixture and cold water, has been attended with a good effect.*

If the soreness and pain are not relieved by the means which have been suggested, then the application of a blister to the upper part of each thigh may be proper. Blistering the abdomen would not be advisable for the reasons assigned under the head of Peritonæal Inflammation.

Having employed gentle cathartics at an early period for the purpose of obviating costiveness and dislodging the putrescent matter from the bowels, we may then with safety have recourse to anodynes administered so as to keep up a constant effect.[†] The dose of opium must depend on the severity of the pain, and the age and constitution of the patient, and it may be repeated every four or six hours. Opium, when administered in puerperal fever, diminishes the irritability of the system, as well as that of the

* See Cases of Puerperal Fever, by T. Sutton, M. D.

* R. Aq. Cinnam. 3j. Tinct. Opii M. xv. Syr. Althææ 3j. Tinct. Lav. C. 3j. M. ft. Hanstus. stomach and intestines. It eases pain, produces sleep, and seems to excite a moderate diaphoresis. In a few instances, I think, I have observed it to obviate or relieve delirium in the same manner as in typhus.

Should there be any great irritation of the stomach, that prevents either medicine or nutriment from being retained, the saline draught, with a proper quantity of tinctura opii, may be given, so as that the effervescence shall take place after it is swallowed, as advised under the head of Simple Fever; and the strength must be supported by administering clysters composed of animal broths and other such nutritive liquids.

If a gentle purging arises in the first stage or commencement of the complaint, it ought not to be too hastily stopped, as the fever has in some instances been carried off by such a spontaneous evacuation; but if the disease is of some days standing, the stools very frequent, the patient much reduced, and no evident relief has been afforded by the diarrhœa, we must then give astringents,* joined with opium to restrain it; and for ordinary drink, she may take the mistura cornu usti. To support the strength, wine may be necessary; and this should be given diluted with water, as likewise mixed with the food consisting of preparations of barley, sago, panado, Indian arrow-root, tapioca, and the like, varied now and then for broths, beef-tea and milk.

It has been observed that this fever, after continuing a day or two, very often acquires a malignant and putrid tendency. Under such circumstances it will be right to have immediate recourse to the bark of cinchona joined with the mineral acids, but more particularly the muriatic, as noticed under the head of Typhus Gravior, and to exhibit it freely in as large doses as the stomach will bear. If the powder is readily retained, it ought to be preferred to any other preparation; but if not, a decoction or infusion may be substituled [‡] Should it be rejected in all these ways, it may then be given in clysters, with an addition of about five-andtwenty drops of tinctura opii to each. If it occasions any purging when taken by the mouth, a few drops of the tincture of opium may be added to each dose.

* R. Confect. Opii Əss—Əj. Aq. Cinnam. Zjss. Tinct. Kino Zij. Lav. C. Zj. M. ft. Haustus ter in die sumendus. Vel

R. Mistur. Cretæ Žiij. Aq. Pimentæ. — Cinnam. ää Žij. Tinct. Catechu Zij. — Opii M Ix. M.
ft. Mistura cujus sumat Cochl. ij. quarta horis.

† R. Decoct. Cinchonæ 3x. Tinct. Cascaril. 3ij. Acid Muriatic. Dilut. M. xx. M. ft. Haustus quartis horis adhibendus.

When there is no disposition to a putrid tendency it will be best to wait till a remission of the symptoms, or a partial subsidence of febrile action has taken place, before we prescribe a use of the cinchona.

A physician of eminence,* in treating on this disease, observes, that the cinchona, although given by him in the different stages of the complaint with remissions tolerably distinct, by no means answered the intention as a febrifuge; but that in a few cases where the intermissions were complete, it had succeeded. He likewise observes, that, as a supporter of the general strength, it has been found of less service than might have been expected, on account of the disturbed and very irritable state of the bowels, which it has a tendency to increase. Instead of cinchona, he advises the columbo-root in powder or infusion in doses to be repeated every four hours.

If hiccups and subsultus tendinum arise in the progress of the disease, recourse must be had to antispasmodics, such as musk, æther, and the like; although it is probable they will avail but little. When any unusual coldness of the extremities is felt, the application of stimulating cataplasms will be proper.

The carbonate of potass, is a medicine which is strongly recommended by Monsieur Guinoto in puerperal fever, as well as in all diseases connected with the secretion of milk in the female breast. He advises it to be given in doses of from ten or twelve grains three times a day, in any proper vehicle, and to employ at the same time alkalies externally, such as a solution of soap in a decoction of poppy-heads, taking care at the same time not to neglect other remedies indicated by the circumstances and symptoms of the case.

This alkaline treatment he recommends under the idea that the disease is occasioned by the predominance of an acid. Whether it acts by counteracting the acid, dissolving the clotted milk; by neutralizing the acid which may actually exist there; by its action on the organs of perspiration, or by inducing other useful crises, cannot be ascertained; but it appears to have proved very successful and advantageous with other practitioners besides Monsieur Guinot, and may therefore be tried at any early period of the disease. combination of the carbonate of potass with the cinchona bark might probably be useful in cases of puerperal fever complicated with malignancy.

* Dr. Denman.

§ See Extracts from his Memoir inserted in the third volume of the Medical and Physical Journal, pages 80, 165, 264, and 363.

† B. Pulv. Columb. 355. Opii. gr. ss. Confect. Rosæ q. s. M. ft. Bolus.

‡ R. Infus. Columb. 3x.

Tinct. Cort. Aurant. Ziss. Acid. Muriatic. gutt. xv .- xx. M.

ft. Haustus quarta quaque hora capiendus.

It would appear that the effluvia of a patient under puerperal fever is an animal poison sui generis, capable of acting on pregnant females, their situation giving the predisposition necessary for the operation of its influence. The usual mode of communicating the infection in private practice is by being delivered by some accoucheur who has lately been attending a woman labouring under puerperal fever, or her being visited by female friends, who have been where it prevailed. It therefore behoves every practitioner when he meets with the disease to observe every possible precaution in changing his clothes, and by careful ablution of his hands to guard against conveying infection to other parturient women: moreover all pregnant women should be excluded from the house; nor should the nurse, or other persons about the sick be permitted to go abroad, and visit women in a state of pregnancy.

To prevent the disease from occurring, it will be proper to keep the patient's mind, both before, during the time of labour, and afterwards, as free from every kind of uneasiness as possible, as anxiety might greatly predispose to an attack of it. She should likewise carefully avoid any exposure to the infection of fever before delivery, as well as to the occasional causes of it afterwards. Every woman lately delivered ought cautiously to guard against cold; but in doing this, her room should at the same time he kept of a proper temperature by allowing a sufficient ventilation.

It being a well known fact that puerperal fever has been chiefly confined to close apartments and small hospitals, and that since the lying-in chambers have been made more airy and commodious, and the hospitals larger, the disease seldom prevails epidemically or becomes general, due attention should be paid to a free ventilation; for it is by no means improbable that a cool air in a lying-in chamber will frequently prevent, and its opposite very often induce the phenomena of puerperal fever.

The patient should observe the strictest cleanliness both as to herself and the bedding. On the coming of the milk, her breasts ought to be drawn repeatedly throughout the course of the day by some person accustomed to the business, or by applying the child; her body should be kept perfectly open, and she should abstain from all food of a heating or irritating nature.

An upright posture will be most proper, in order to discharge more readily any putrescent matter that may be in the uterus.

When the disease prevails as an epidemic among puerperal women, or occurs in a lying-in hospital, all communication ought immediately to be cut off between those who are infected and such as have lately lain in, or expect shortly to do so; and in order to root out the disease and stifle contagion, we should have recourse to fumigations, as advised under the heads of Malignant Fever and Dysentery, and afterwards to painting, white-washing and a free ventilation.

In situations where puerperal fever has been prevalent, some advantage may be obtained by giving a decoction of the bark of

DISEASES OF THE PUERPERAL STATE.

einchona with tineture of opium and cordials immediately after delivery. These will in some measure enable lying-in women to resist the powers of contagion.

PROLAPSUS UTERI.

THIS complaint consists (as the name implies) in a change of the situation of the womb, by which this organ falls much lower than it ought to do. In some cases, it absolutely protrudes entirely without the vagina. The slighter cases are therefore named a bearing down, and the more violent ones a descent or falling down of the uterus. The complaint is met with in women of every rank and age: but more frequently in those who have had several children, than in such as have not had any.

Every disease which induces general debility, or local weakness in the passage leading to the womb in particular, may lay the foundation of this complaint; hence frequent miscarriages, improper treatment during labour, too early or violent exercise after delivery, immoderate venery, &c. are, in married women, the most frequent circumstances by which a bearing or falling down of the womb is produced. In the unmarried, it is apt to take place in consequence of violent exertions, such as jumping, dancing, riding, lifting heavy weights, &c. while out of order.

The disease comes on generally with an uneasy sensation in the loins whilst standing or walking, accompanied now and then with a kind of pressure and bearing down. By disregarding these feelings, the woman becomes at length incapable of making water without first lying down or pushing up the swelling which seems to impede the discharge of urine, and if the complaint continues to increase, the womb is actually forced out of the parts, and takes on the form of a bulky substance hanging down between the thighs. This severe degree of the disorder seldom occurs, however, among women in northern climates, except in those who have had many children, and are at the same time of a relaxed and feeble frame; but in warm climates it is very frequently to be met with, and particularly in negroes and mulattoes, among whom I often observed the protruded parts considerably ulcerated, and occasioned no doubt by a neglect of cleanliness, and external irritation.

Although prolapsus uteri is a local disease, it is frequently productive of several distressing symptoms which undermine the constitution. These principally arise from disturbed functions of the stomach and bowels, and an impaired condition of the nervous system. When of long-standing, it will be difficult to effect a cure.

In the treatment of this complaint, the means must be adapted to the degree of its violence. When the case is of a recent nature, and the descent inconsiderable, an invigorating diet with horse exercise, the daily use of a cold bath, both general and local, and

DISEASES OF THE PUERPERAL STATE.

the injection of some mild astringent liquor into the vagina (as advised in leucorrhœa) twice or thrice a day, may probably prove successful. But when the disease exists in a higher degree, or is of long standing, a course of tonics with the frequent use of some strong astringent wash* must be added to the means already mentioned.

If the disease resists these remedies, or it shall appear unnecessary to employ them from any idea of their inefficacy, the only relief that can be afforded unless the woman becomes pregnant, is to be obtained by wearing a pessary. This is usually made either of wood or ivory, and if properly adapted to the passage, and of a fit construction, may be worn without much inconvenience, or any pain. Whenever such an instrument is used, certain attentions will, however, be necessary. Thus, the pessary should never be allowed to remain in the passage above a few days at a time, otherwise it may become the source of some irritation. It ought therefore to be withdrawn occasionally on going to bed, be well cleaned, and re-introduced in the morning before the patient quits her bed.

Where a woman who is liable to prolapsus uteri becomes pregnant, there will be no occasion for the pessary after the third month, and by proper treatment, after delivery, a return of the complaint, may, probably, be prevented.

In married women whilst there remains a possibility of pregnancy, the hope of a radical cure remains, because the processes to which the vagina and parts connected with it are subjected after parturition, often produce a permanent reduction of the tumour. In these cases, the principal remedies therefore are pessaries. But the complaint frequently remains after the period of menstruation is over, and when all likelihood of a radical cure is done away. In cases of this nature, Dr. Hamilton, of Edinburgh, has attempted, by exciting artificial inflammation of the vagina, to procure an adhesion of its sides, and thus to form what he terms, a fleshy pessary. Unhappily Dr. Hamilton failed in the experiment which he made for this purpose.

A powerful stimulant is certainly required, to produce in the vagina and other canals lined with a mucous membrane, that kind of inflammation which forms coagulable lymph; for in these parts a slight degree of inflammation occasions pus to be poured forth, but a greater is demanded for the formation of lymph, exactly the contrary to what occurs in most other parts of the animal body.—

 B. Cort. Querci Zij. Aq. Puræ Oij.
 Coque ad dimidium et colaturæ adde Aluminis Ziss. Zinci Sulphat. Zss. M.
 ft. Injectio.

Vel

B. Aluminis Div. Plumbi Superacet. Dss. Aq. Rosæ Zx. M.

Mr. John Hunter says,* that he produced adhesive inflammation in the vagina of an ass, by injecting a strong solution of the oxymuriate of mercury. The remedy would by no means, however, be advisable in a woman.

DISEASES OF INFANTS.

MUCH attention and experience are required to treat the diseases of infants judiciously; close and repeated observation being the principal means of supplying the want of that kind of assistance which the personal information of adult patients generally affords. The disorders of early infancy are, however, more obvious than has been generally supposed; their number is comparatively smalf; their causes are uniform; and the treatment of most of them is simple and pretty certain.

Improper food, confined and unwholesome air, the want of due exercise and cleanliness, difficult dentition, and unhealthiness of the parents, are the most general causes of the diseases of infants. Others have indeed been enumerated both by ancient and modern writers, such as their general laxity, the greater irritability of their nervous system, and the delicacy of their muscular fibres, which may indeed be considered as so many predisposing causes.

The symptoms of the first diseases of infants (by which we also judge of their nature) are chiefly retention and excretion, sour belchings, sickness, vomiting, purgings, inquietude, crying, wakefulness, heaviness, loathing of the food, contractions and sharpness of the features, blueness about the mouth, turning up of the eyes, sudden startings from sleep, thirst, heat, the manner of breathing, and of crying, retraction of the lower extremities, hardness and distention of the belly, and pustules or eruptions, external or internal. To these may be added, the openness or firmness of the fontanelles and of the sutures, the strength and figure of the bones, and the relaxation or contraction of the skin in general, and of the scrotum in particular. The pulse and urine are less certain marks, in the greater number of their complaints, than they are in older children and adults.

Having thus briefly noticed the causes and symptoms of infantile diseases in general, I shall proceed to consider each separately. Small-pox, chicken-pox, measles, scarlatina, and such other eruptive diseases, together with croup, hydrocephalus, ophthalmia, whoopingcough, scrofula, rickets, tinea capitis, worms, and a great many other diseases, being equally liable to attack children of a maturer age, have already been noticed in the preceding pages of this work, in the class and order to which each belongs.—See the Index.

As it is always more desirable, as far as we are able, to prevent diseases, rather than to cure them, and to obviate the causes rather

* See his Treatise on the Blood. p. 240.

DISEASES OF INFANTS.

than to remove their effects, I beg leave, previous to my entering on the treatment of infantile diseases, to offer a few observations on the diet and proper management of young children.

During the first months of a child's life, the milk of its mother is unquestionably preferable to every other kind of nourishment, and even to the milk of another woman, provided the parent is in good health, and labours under no malformation of the nipples, or constitutional imperfection of importance. As, however, it is usually more convenient, and at times absolutely necessary, to bring up the child partly by the hand, as it is called, at the same time that it sucks, we should be careful to regulate the diet both with regard to quality and quantity, that its stomach may neither be disordered with what is improper, nor be oppressed with excess. The food which is prepared by art, should be thin and liquid, and be made fresh every day. It is to be offered to the infant frequently by little at a time, and at proper intervals, and not to be crammed down its throat as often as it awakes from sleep, or cries, as is the custom with many nurses. Instead of a spoon, a horn or glass bottle, covered with parchment, and perforated, so as to imitate a nipple, may be used. This gives occasion to some little exertion in sucking, imitative of what we see in nature, and is, moreover, attended with the advantage, that the infant will not be gorged, or induced to take more than it really wants.

At first, it will be sufficient to give infants occasionally, along with the breast, a little milk and water warmed to the temperature of the mother's milk, with a very small proportion of sugar, or we may substitute thin gruel made from pearl barley, grits, rice, or arrow-root, mixed with about a third of cow's milk, which may occasionally be changed for thin pap, made with bread or biscuit, with a due proportion of fresh milk; but all these should first be passed through a lawn sieve, to insure their being thin and smooth.

At the end of five or six months, the diet may be made a little stronger, consisting of plain mutton or chicken-broth, clear and free from fat, or beef-tea, and occasionally, some light pudding may be allowed. About the eighth or ninth month, a small portion of animal food may be given, particularly if nature has pointed out its propriety by early dentition. The animal food given to young children should be plainly roasted or boiled, hot or cold : fried and broiled meats, and what is heated a second time by hashing or mincing, being less digestible, ought to be avoided.

If teething commences soon, and goes on well, the infant may be weaned at about nine months old; but if dentition is late, or accompanied with much irritation, it may continue at the breast, for a whole year, provided the health of the mother will admit of it, or that she is not again pregnant. When the child is weaned, any kind of light plain animal food may be allowed it once a day with a due proportion of vegetables, consisting principally of the farinacea, as flour, rice, sago, &c.

From a mistaken expectation of strengthening weakly children,

some people give them animal food twice or thrice a day, but this is injudicious. The most proper drink for children will be plain water.

The practice of swathing infants with bandages is now judiciously laid aside, and deformity, as a consequence of dressing or clothing children improperly, is rarely to be met with. The rule to be observed with respect to the article of dress, ought to be, that a child have no more clothes than are necessary to keep it warm; that they sit easy and loose on its body; and that they be changed frequently, especially when they happen to be wetted. Dirty clothes not only gall and fret the tender skin of infants, but likewise give them an unpleasant smell, and are apt to produce cutaneous disorders, if not vermin; whereas, cleanliness, assisted by gentle friction with the hand over every part of the body morning and night, together with proper ablutions with tepid or even cold water, tends greatly to preserve the health of children, and promotes perspiration.

In dressing the infant, if the nurse observes the skin any where chafed, after washing the parts, and drying them well, let her apply a little common hair-powder to it by means of a puff; but if much galled, which will sometimes happen at the time of teething, particularly in very fat children, from the heat and sharpness of the urine, let her bathe them with a wash composed of two parts of common water and one of rectified spirit, and afterwards sprinkle them with a little calamine or Fuller's earth, powdered very fine. When cutaneous eruptions appear during dentition, no repellent application should be employed.

A young child should be amused through the day, and not suffered to sleep much during that time, that it may get the more rest by night. The curtains of its bed should not be drawn closely round, that it may breathe free and easily. It should be early accustomed to be much in the open air, for vigour of the body conduces to that of the mind; and as it is incapable of any exercise of itself, it should be the business of its nurse or other attendant, to toss it well about in her arms from time to time. If the season of the year will admit of it, bathing the child frequently in cold water will very much tend to strengthen and invigorate it.

The chamber which is appropriated for the nursery should be roomy, and it ought to be kept remarkably clean, sweet, and properly ventilated.

ASPHYXIA.

THE apparent cessation of life in new-born infants may be owing to various causes, such as universal weakness of the vital powers, collections of glairy matter in the vesicles of the lungs, the introduction of a quantity of the liquor amnii into the trachea, and a congestion of blood in the lungs, arising either from the neck of the child being tightly encircled by the os uteri or navel-string, or from the head being long detained in the passage.

When universal weakness of the vital powers seems to be the cause, we must be cautious not to suffer any effusion of blood from the umbilical cord. The communication between the child and the mother should be kept up as long as possible; for which reason, we should avoid any violent pulling at the cord, that the placenta may not be too soon detached; and we should likewise not be in a hurry to apply a ligature.

It not unfrequently happens, after a tedious labour, that the child is so weak and faint, as to shew little or no signs of life. In such cases, after cleansing it and wrapping it in flannel, we should stimulate its temples and nostrils with spirits of hartshorn, and rub its chest with brandy. If these means fail to excite the languid circulation, we should then introduce a pipe or catheter into its mouth, and thereby endeavour to inflate the lungs; which plan ought to be pursued for a considerable length of time, as there is great reason to suppose, that many children might be saved were we to adopt the means which have been pointed out, and continue them long enough. Stimulating the intestinal muscles to contraction, by pouring cold water on the child's thorax, so that air may rush in by the glottis, may likewise be tried. Besides inflating the lungs, and pursuing the other steps which have been mentioned, care should be taken that the child does not lose its heat; for which reason, it will be advisable to put it into a bath of warm water, and while this is preparing, it may be enveloped in warmed flannel.

From what has been observed on galvanism under the head of Suspended Animation in consequence of Drowning, it is probable that this remedy might prove a valuable auxiliary in many cases of asphyxia.

Where a portion of the liquor amnii gets into the trachea, and produces asphyxia, or the mouth of the infant is discovered to be filled with a glairy matter, rendering the respiration difficult, sonorous, and rattling, we must not only rinse the throat of the child, but likewise place it in an attitude which will fascilitate the diseharge of the liquor. Having done this, we should endeavour to re-animate the infant, by inflating the lungs, and then pressing out the air, imitating in this way, for a considerable length of time, natural respiration.

If a congestion of blood in the lungs, from the causes before mentioned, has occasioned the suspension of life, the most proper step to be pursued will be, to suffer a small quantity of blood to be lost from the end of the divided cord.

The same will be advisable after a tedious labour, where there is much stupor present, in order to lessen the determination of blood to the head.

Professional men being often called upon to give evidence before a court of judicature in cases of supposed infanticide, it seems right to mention, that much careful observation is required to discriminate between a child that is still-born, and one that has lived only a short space of time after its birth. Various appearances also, both internal and external, may be mistaken for marks of violent death. Even the swimming of the lungs in water, a test on which much reliance has been placed, is, on many occasions, found to be fallacious; for they will float in consequence of a putrefactive process having commenced, as well as when filled with air by respiration.

It may likewise happen, that an unmarried woman, on coming to her full time, and having concealed her condition, may be taken ill when by herself, and be delivered of a live child; but that, either from syncope ensuing speedily, or her being suddenly deprived of reason from a distracted state of mind, owing to a sense of the shame which will attach to her foible, she may be so overcome as to be rendered incapable of assisting the infant, whereby it may suffer suffocation under the bed-clothes. In other instances, it may happen, that although the child is born alive, still, from some injury in the birth, its universal weakness, or some other obscure cause, it may soon cease to breathe, without receiving any intentional injury from its mother. No doubt, occurrences of this nature do sometimes take place, and they clearly point out the impropriety of placing any reliance on the floating of the lungs in water, as a test of infanticide.

Justice undoubtedly requires from every medical practitioner, that his evidence before a coroner or jury should be regulated by truth; but humanity and mercy dictate to him, that he ought to have the fullest assurances of guilt, before he gives an opinion that may deprive a fellow-creature of life. On all such occasions, he should recal to mind the holy text which tells us, it were better that many guilty escape punishment, than that one innocent suffer. Those who wish to make themselves well acquainted with medical jurisprudence, will derive full information from Dr. Hunter's Remarks, inserted in the 6th volume of Medical Observations and Inquiries, p. 271; and from Dr. Farr's Translation of Joh. Fred. Faseli's Treatise on such Tokens in the Human Body as are requisite to determine the Judgment of a Coroner and Courts of Law, in Cases of Divorce, Rape, Murder, &c. London, Becket, 1788.

A pleasing writer* informs us, that at Copenhagen there is an hospital for the reception of pregnant women who have reasons for seeking concealment. They are received into it upon paying a small stipend; they enter at night in masks, and are never seen but by those who are necessary to their comfort, and even their names are not required. Since the establishment of this noble and humane institution, he gives us to understand that there has been a very visible diminution in the crime of infanticide.

Much, indeed, it is to be regretted, that no asylum on a similar

DISEASES OF INFANTS.

plan is to be found by unfortunate females in our united kingdom, and that so many of them annually suffer an ignominious death, for laying violent hands on their offspring in the moments of shame, anguish, and despair.

THE BLACK OR LIVID COLOUR OF INFANTS.

It sometimes happens, that immediately after birth, the face and neck of the infant put on a livid or black appearance, the lips become purple, and the breathing short; which symptoms either go off soon again, or terminate in death.

They are to be attributed either to some mal-formation of the heart or lungs, or to the vessels having imperfectly undergone those changes which are necessary for all animals who breathe the common air.

I know of no remedy likely to obviate these appearances.

A RETENTION OF THE MECONIUM.

A DARK-COLOURED viscid matter, known by the name of meconium, is contained in the bowels of all infants at their birth, and is usually discharged during the two or three first days, in consequence of the milk of the mother, which is first secreted, being somewhat of an aperient nature.

In general, this will be sufficient to bring off the meconium; but where it fails to do so in the course of a day or so, the aid of medicine may be necessary, and the best we can employ is about two drachms of the oleum ricini. Some give a solution of manna in water, or equal parts of oil of almonds and syrup. If these do not act readily, a clyster of thin gruel, with a little olive-oil and common salt, may be thrown up into the intestines.

The custom of drenching children with some drug or other the moment they are born, whether requisite or not, with the view of carrying off the meconium, is highly reprehensible, for, in most cases, the milk of the mother will of itself be amply sufficient.

THE YELLOW GUM, OR ICTERUS INFANTUM.

THIS is a species of jaundice, which affects many children at or soon after their birth, and which usually continues for some days.

It has generally been supposed to arise from an obstruction of the biliary ducts forcing the bile back upon the liver, from the meconium impacted in the intestines, or from mucus or viscid matter clogging the ductus communis.

The effects produced by it are, languor, indolence, a yellow tinge

of the skin, bilious urine, and a tendency to sleep, which is sometimes fatal, where the child is prevented from sucking.

For the most part the disease is easily removed by clearing the intestines by some mild laxative, such as the oleum ricini, where the mother's milk does not of itself prove sufficiently aperient.

The disease, in some instances, has been supposed to proceed from a viscid matter obstructing the gall-ducts. In these it may be necessary to give a gentle emetic consisting of a few drops of the tartarised wine of antimony, and on the succeeding day we may administer four or five grains of rhubarb. Should the yellowness continue after these means have been adopted, the emetic as well as the opening medicine may be repeated in the course of a few days. Dr. Underwood mentions that in those cases where an emetic has been objected to, and the attention devoted wholly to keeping the belly open, the yellowness not unfrequently will continue to the end of the mouth, accompanied with languor and other symptoms of debility.

We now and then meet with instances, where infants are affected with the true jaundice, distinguished by the skin being every where discoloured, as well as the whites of the eyes. Sometimes this appearance is of little importance, scarcely requiring any particular medical aid, and disappearing spontaneously; but in other cases, the infant appears to suffer much. In these, besides employing daily frictions to the stomach and belly, as well as a warm bath, we should administer saponaceous and other medicines as advised under the head of jaundice, (See this Disease.)

EXCORIATIONS AND ULCERATIONS.

FROM a neglect of proper cleanliness, children are very apt to become chafed in the wrinkles of the neck, behind the ears, and in the groins.

To remedy occurrences of this nature, it will be proper to bathe the excoriated parts twice or thrice a day with a little warm milk and water, and afterwards to sprinkle them with some absorbent powder, such as tutty or calamine, laying over all a bit of scorched linen rag. Where the excoriation is very considerable, a wash composed of two parts of rectified spirit and one of common water, may be used. A little of the ceratum plumbi superacetas spread upon fine lint may be employed as a dressing. In obviating excoriations, we are however to be cautious in drying up discharges behind the ears in infants, as very bad consequences have been observed to ensue from making use of repellent applications in such cases.

In some children of a gross habit of body, and particularly about the time of teething, a species, of excoriation extending low down in the neck is apt to take place, which at length degenerates into large deep sores, and not unfrequently has terminated in gangrene. Here fomentations of cinchona will be necessary, and we should at the same time administer its powder externally. Cases of this nature do not occur, however, very frequently.

Where ulcerations ensue, and they are large and painful, fomentations of poppy-heads boiled in milk will be likely to prove beneficial. Should they show no disposition to heal after such treatment, some mercurial application* may be made use of, and this may be laid on morning and evening spread on a bit of soft linen or fine lint. Where alteratives are thought necessary, small doses of the submuriate of mercury with the testacea may be given internally.

HICCUPS.

Some infants are much incommoded by hiccups, and they arise probably either from acidity in the stomach, or from some nervous irritation.

In the former case, a powder composed of a little prepared chalk and rhubarb (about eight grains of the former, with two or three of the latter) may prove beneficial. In the latter, it may be proper to give a few drops of the spiritus ammoniæ aromaticus, or the tinctura camphoræ comp. In some instances, a little plain vinegar has proved an effectual remedy. Where the complaint is severe, or returns frequently, it may be advisable to rub the stomach with soap liniment, to which a little tincture of opium has been added.

INFANTILE ERYSIPELAS.

THIS is a very dangerous species of the spurious or crysipelatous inflammation, which is not often met with, however, but in lying-in hospitals. The ordinary time of its attack being a few days after birth, it was, at the first of its being observed, thought never to appear later than the month; but this has since been found not to be the case. It seizes the most robust as well as delicate children, and in a very sudden manner; the progress is rapid; the skin turns of a purplish hue, and soon becomes much hardened.

The milder species appears often on the fingers and hands, or the feet and ankles, and sometimes upon or near the joints; forming matter in a very short time. The more violent kind is generally seated about the pubes, and extends upwards on the belly, and down the thighs and legs; though sometimes it begins in the neck, and is equally fatal. It seems indeed to be always less dan-

> ^{*} R. Hydrargyi Submuriat. Zj. Unguent. Sambuci Zj. M. Vel
> R. Unguent. Hydrargyr. Præcip. Alb. Zij. Cetacei Zvj. M.

gerous when confined to the extremities, than where it seizes on, or spreads to any other part of the body. The swelling is but moderate: but after becoming hard, the parts turn purple or livid, and very often sphacelate, especially in boys, when it falls on the scrotum; the penis swells, and the prepuce puts on that kind of emphysematous appearance, which it has been observed to do, when a stone sticks in the passage, or in the anasarca of the scrotum.

The disease often proves fatal in a few days.

Dissections of such children as have been destroyed by this disease have frequently discovered the contents of the abdomen glued together, and their surface covered with an inflammatory exudation, exactly similar to that found in women who have died of puerperal fever. In males, the tunicæ vaginales have been sometimes filled with matter, which has evidently made its way from the cavity of the abdomen, and accounts for the appearances of the organs of generation just now described. In females, the labia pudendi are affected in like manner; the pus having forced a passage through the abdominal rings.

We are informed by Dr. Underwood,* who since the days of Haller[†] seems to be the only physician that has distinctly noticed this complaint, that various means were made use of at the British Lying-in Hospital without success; though the progress of the inflammation seemed to be checked for a while by saturnine lotions and poultices, applied on the first appearance of the inflammation; but it soon spread, and a gangrene presently came on; or where matter had been formed, the tender inflat sunk under the discharge.

On a further acquantance with the disease, linen compresses wrung out of camphorated spirit, were applied in the place of the liquor plumbi acetatis, which we are given to understand have proved more successful in checking the inflammation in several instances. After the cinchona mixed with a little aromatic confection was made trial of internally, it appears that several children recovered. The cinchona ought therefore to be given as soon as possible either by the mouth or thrown up in a clyster, and we may add a little confectio aromatica to it.

Dr. Underwood observes, that in a few instances the disease has been attended with some varieties; for infants have not only come into the world with several hard and sublivid inflammatory patches and ichorous vesications about the belly and thighs, but with other spots already actually in a state of mortification. A large eschar has soon spread upon the spine of the tibia, with smaller ones about other parts of the legs, and on several of the toes and fingers. In such cases particularly, he says, the bark of cinchona and cordials must be exhibited liberally, and the inflamed and mortified parts be well fomented, and dressed with warm applications.

* See his Treatise on the diseases of Children, page 33, vol. 1.

† See his Chapter de Febre Erysipelacea.

CUTANEOUS ERUPTIONS.

CHILDREN at the breast are very subject to slight eruptions, particularly during the first month ; and these serve, no doubt, to relieve the body of some acrimonious humour. Of this kind is the red-gum, which consists in an efflorescence or small red spots, most usually confined to the face and neck, but in some cases extending to the hands and legs, and even over the whole body, appearing in large patches, and sometimes raised considerably above its surface. Now and then it shews itself in the form of small pustules, which are filled with a limpid, or sometimes a purulent or yellow fluid.

Every species of this eruption has generally been attributed to a predominant acid, but ought rather to be regarded as an exertion of nature to throw off something hurtful.

All that is generally necessary in this complaint is to give a little magnesia, or testaceous powder, according to the state of the bowels, and to keep the child moderately warm; otherwise by the rash striking in, the acrimonious humour will fall on the first passages, and be succeeded by sickness and purging, till perhaps the eruption appears again on the skin. In cases of nausea at the stomach, or any disposition to fits upon this eruption being repelled, some light cordial, such as a few drops of the spiritus ammoniæ aromaticus may be given twice or thrice a day, and the child's feet, or perhaps the whole body, be put into warm water. The state of the skin and bowels has a peculiar consent; and on this account infants whose first passages have been frequently disordered, are always benefited by eruptions on the skin. In such, peculiar care is therefore necessary to guard against their being repelled, as well as to invite their return.

Another species of eruption which is frequently to be met with in young children, is that to which medical writers have given the name of crusta lactea or lactumen. This often puts on a very unpleasant appearance, but is nevertheless of an innocent nature, and it has been observed that those children who have been much loaded with it, have usually been healthy, and have cut their teeth easily. A remarkable circumstance attending this eruption is, that however thick and long-continued the scabs may be, the crusta lactea never excoriates, nor leaves any scar on the parts.

The crusta lactea appears first on the forehead, and sometimes on the scalp; and then often extends half way over the face in the form of large loose scabs, which, as the disorder increases, appear not very unlike the small-pox pustules after they have become dry. It begins with white vesicles larger than the itch, which soon become of a dark colour and then scab, with an efflux of ichor and great itching of the parts affected.

The rash generally disappears of itself when the child has cut

three or four teeth, though it may sometimes continue for several months, and in a few instances even for years. In such cases, testaceous powders, the submuriate of mercury, and other alteratives, have usually been administered, but in general without success. The Harrowgate or other sulphureous waters might probably have a good effect. In very bad cases, a blister might prove serviceable.

During early dentition a rash very much resembling the measles is apt to make its appearance, and this usually continues very florid for three or four days, but it does not dry off in the manner of that disease. It is often preceded by nausea and vomiting, but is attended with little or no fever. During the continuance of the eruption, a few doses of the testaceous powders, with the addition of a little of the nitrate of potass will be the most proper medicines; and when it disappears, some gentle laxative may be advisable.

Other rashes, in which the spots are larger and often attended with some degree of fever, (occasioned probably by the irritation of teething,) are frequently to be observed during a more advanced stage of dentition, particularly while the double and eye teeth are cutting. These require only a proper attention to be paid to the state of the bowels, unless the fever is considerable; in which case we should pursue the steps recommended under the head of Dentition.

A slight species of essera or nettle-rash is another eruptive disease to which infants are liable; but this requires in general little attention, and often disappears in a few hours. When the body is much covered with eruptions, and they remain long out, attention should be paid to their not being repelled suddenly by any exposure to cold, or by any other improper treatment; but should they happen to strike in, we may then have recourse to the tepid bath and light cordials, in order to solicit their return to the surface of the body, which will be of the greatest consequence should the child suffer much from the repulsion.

An eruption very much resembling the itch is sometimes to be met with in infants at the breast; as likewise in children who have cut all their first teeth. It usually begins about the arms and thighs, but always spreads soon afterwards to the other parts, and not unfrequently extends from the head to the feet. In some places, it appears in very small eruptions like the points of pins, with watery heads; and in others, in as large ones as peas; and sometimes in foul blotches, which, after breaking, form sores and broad ugly scabs. These die away, and similar ones show themselves successively in other parts, sometimes for two or three months, leaving the skin of a dirty hue.

The external application of an ointment consisting of the unguentum sulphuris with a small proportion of the unguentum hydrargyri nitratis will seldom fail to remove the complaint, if assisted at the same time with the internal exhibition of the hydrargyrus cum creta or hydrargyrus cum sulphure. Washing the parts affected with about two drachms of the liquor potassæ mixed with a pint of water will often afford much temporary relief.

In all the eruptive complaints of infants, their taking cold ought carefully to be guarded against, and the belly should be kept open. If the child is sick at the stomach, a little magnesia or testaceous powder with a small addition of the pulvis contrayervæ compositus may be given now and then. Should the eruptions strike in suddenly, every mean should be used to reproduce them again on the surface of the body. Repellent applications should never be employed when eruptions appear during dentition.

In consequence of some bad quality in the milk of the person who nurses the child, it sometimes happens that an eruption comes out on different parts of its body. In all such cases the nurse should be changed. Constipation should likewise be obviated, and some gentle absorbent medicine be given once or twice a day.

ACIDITIES, GRIPES AND FLATULENCY.

COSTIVENESS, improper or too much food, bad milk, weak digestion, and that natural tendency there is in the stomach of all children to generate acidity, are the causes which give rise to these affections.

When the food becomes acid on the stomach, instead of being properly concocted and converted into chyle and blood, it is likely to give rise to continual crying, restlessness, drawing up of the legs forcibly to the body, hiccups, vomiting, diarrhœa, flatulency, sour eructations, griping pains, green stools, and a depression of strength; and where the irritation is very considerable, convulsions are apt to ensue.

If acidity prevails in a high degree, and the infant is troubled with sour belchings and much irritability at the stomach, it may be advisable to evacuate its contents by a weak solution of tartarised antimony, given in the quantity of one or two tea-spoonfuls every quarter of an hour, until a sufficient effect has been procured; after which, a few grains of rhubarb and magnesia may be ordered, to carry off the remaining offending matter.

To prevent any fresh accumulation of the same nature, it will be proper to give as circumstances may seem to require, a little of the mistura cretæ, but more particularly where any severe degree of purging attends. Together with these or other remedies, exercise, and frictions of the body, but of the abdomen in particular, should not be forgotten.

Acidities and flatulency sometimes prevail in so high a degree as to occasion severe griping pains, perfectly obvious by the infant's screaming, crying, and drawing its knees up to the belly, with the presence of abdominal tension. In such cases it will be necessary to dislodge the contents of the intestines, should costiveness prevail, by some gentle laxative; after which we may administer absorbents* and carminatives, the last of which we may give in a clyster as well as by the mouth; and where the pains seem very acute, and by no means relieved, we may make a small addition of opium. As opiates do not however agree well with children, they should not be resorted to on trivial occasions. Besides adopting these steps, it will be proper to apply warmth externally to the stomach and bowels by means of heated bran or chamomile-flowers put into a soft flannel bag, which probably will greatly assist in abating the pain.

Children that are partly brought up with the spoon, and who are very subject to flatulency, should always have a few caraway seeds boiled up with their food.

As acidities, gripes, and flatulency, seem frequently to originate in some error of the diet, the proper regulation of this ought to form a principle part of their cure. Sometimes it may be necessary to change it almost wholly, or at least to withdraw something from whatever farinaceous substances are used.

A costive habit of body is very apt to occasion flatulency and griping pains in infants. This ought therefore to be obviated by giving twice or thrice a week, as the occasion may require, a small quantity of the oleum ricini, or we may substitute a few grains of magnesia in a spoonful of the aqua anethi sweetened with a little syrup of roses, or manna, to which may be added a few drops of tinctura sennæ in order to render it warmer, and quicken its operation. Either of these will be preferable to rhubarb, as this possesses too restringent a power, which is not to be counteracted even by joining it with magnesia. To promote the peristaltic motion in costive habits, it will be advisable to rub the region of the stomach and belly several times a day with a piece of flannel or the hand somewhat warmed, in addition to using medicine.

Where flatulency is an attendant upon a lax state of the bowels and indigestion, its remedy will consist in a removal of these complaints, as advised under the heads of Diarrhœa and Dyspepsia.

Dr. J Clarke, of Dublin, observes[†], it is the general opinion of

t See his Treatise on the Properties attributed to human Milk, inserted in the Transactions of the Royal Irish Academy.

[•] R. Cret. Præparat. gr. xij. Aq. Menth. Pip. Zijss. Tinct. Lav. C. Zss. Spirit. Carui Zss. Syrup. Zingib. Zij. M.

ft. Mistura cujus sumat Cochl. minim. ij. † R. Decoct. Hordei Ziv. pro re nata. Adde si sit necessitas Tinct. Opii M. x. Ol. Oliva Zij. — Anis. M. iv.

Vel

B. Mistur. Cretæ Žij. Tinct. Columb. Zij. Liquor. Potassæ Subcarbonat. M. xv.—xx. M.
Capiat Cochl. minimum ter in die, B. Decoct. Hordei Ziv. Ol. Olivæ Zij. — Anis. M. iv. M, ft. Enema. Adde pro re nata Tinct. Opii M., viij.—x.

DISEASES OF INFANTS.

writers on the diseases of infants, that by far the greater number of these originate from acidity or coagulation of the milk, and that therefore absorbent and saponaceous medicines ought to be used, to counteract these morbid causes. From various considerations, he is induced to suppose that this opinion is founded on a fallacious analogy and superficial observation of the matters evacuated by infants. He finds, that healthy human milk suffers no coagulation from acids, ardent spirits, runnet, infusion of the stomach of a foetus, nor from any of the known coagulating substances; and that it contains little or nothing of that matter which constitutes curd, so that there can be no power in the stomach of an infant to separate curd from it: that though it is supposed prone to run into an acescent or acid state, it is far less so than that on which the young of ruminant animals are fed; a cow's milk acquiring greater acidity in thirty six hours than the human milk does in many days; and that cow's milk in moderate warmth becomes offensively putrid in four or five days, a change which human milk does not undergo in many weeks and sometimes months. He finds also that green faces, commonly ascribed to acidity, because bile is turned green by asids, cannot arise from acid milk, because it is only the mineral acids which produce that change of colour ; nor has the daily use of sour milk or vegetable acids any such effect on adults, and fæces of this colour are observed in cases where no acidity has been suspected.

Dr. Underwood, in speaking on the properties of human milk,* enters into a controversy with Dr. Clarke for alleging that this contained no sensible quantity of curdy matter. From the experiments made by the former of these gentlemen it appears that the human milk does really contain no inconsiderable portion of curdy or caseous matter, though its separation is attended with peculiar circumstances. He allows that neither runnets, acids, nor spirits, separate any very sensible quantity of this curd in the space of eight-and forty hours, as they constantly do in cow's milk; but that in a longer time it is afforded in evident quantity. It appears also that human milk has less tendency than other kinds to run into acescency or putridity. The length of time necessary for the separation of the curd seems to have been the cause, in Dr. Underwood's opinion, of Dr. Clark's denying its existence.

In a practical view this difference of sentiment on the subject does not seem very important. Although the coagulation of milk in the stomachs of infants labouring under disease, be granted, it does not follow, that the chief attention of the practitioner should be directed to the destruction of the acidity, as the means of preventing such coagulation. For the acidity itself is only an effect, arising from a diseased action of the stomach, which of course would engage his attention.

* See his Treatise on the Diseases of Children.

OF VOMITING.

WHEN what has been taken is returned crude and unaltered, it may be suspected to arise from over-feeding, and to require nothing more than temperance for its cure. Vomiting, however, is often an attendant on other complaints, and sometimes of itself constitutes an original disease.

Where there is a vomiting of digested food, it will be right to change the mode of diet, or to open the body by some gentle aperient. If these means do not answer, and the vomiting continues, it will be proper to clear the stomach by a gentle emetic, afterwards giving the saline medicine in an effervescing state, with a drop or two of the tincture of opium. We may at the same time apply a blister over the region of the stomach, or rub it well with an anodyne liniment.

OF A LOOSENESS OF THE BOWELS.

VARIOUS causes may and do occasion a diarrhœa in infants, and perhaps in the greater number of instances it is brought on, either by too much or unsuitable food, in which cases a diligent attention must be paid both to the choice and regulation of the diet.

In some instances, however, it may be symptomatic of other diseases, or may arise from an exposure to cold, or an increased secretion of bile. In the latter case, it may be advisable first of all to cleanse the stomach by a gentle emetic; but in all, it will be proper to clear the intestines by a few grains of rhubarb and magnesia, the operation of which being over, we may give a little of the prepared chalk,* joined with some aromatic twice or thrice a day.

When the stools continue to be more frequent than they ought to be, and are either slimy or tinged with blood, it will be necessary to repeat the rhubarb at proper intervals, and in the mean time

> * R. Cret. Præparat. 3ss. Aq. Anethi — Cinnam. āā Zjss. Tinct. Card. C. Zij. Syrup. Cort. Aurant. 3j. M. Capiat Cochl. j. Infantis bis terve in die.

> > Vel

R. Pulv. Cinnam. Comp. gr. ij. Cret. Præparat. gr. vj. M. ft. Pulvis ótis horis sumendus.

DISEASES OF INFANTS.

the infant may take something to control the complaint,* as well as proper nutriment to recruit its strength. Flour, sago, or rice boiled in milk, together with the jelly of a calf's foot or Isinglass, with a small addition of wine, will be good articles of diet under such circumstances.

In addition to these means it will be advisable to envelope the infant's body in flannel, so as to keep it of a proper temperature.

That form of diarrhœa which is attended by green stools and griping, may in general be removed readily by a brisk laxative, consisting of the submuriate of mercury and rhubarb, tollowed by small doses of magnesia and chalk. When obstinate, we may give half a grain of hydrargyri submurias each or every other night. The application of a small blister about the size of a crown piece, to the pit of the stomach, will sometimes produce a very good effect, where internal remedies have failed.

When the irritability of the intestines seems to be great, the fluid stools being thrown out with quickness and force, and the strength appears to be rapidly sinking, we may advise a clyster composed of starch, with a few drops of tinctura opii to be injected twice or thrice a day. The external application of opium by friction or plaster, is likewise useful. In such cases the application of a blister proves frequently of great use.

TRISMUS NASCENTIUM, T OR THE LOCKED JAW OF INFANTS.

This is a disease of very frequent occurrence in the West Indies, where many infants are carried off by it soon after birth, and especially negroes and those of colour, as they are usually called. It is well known, however, to prevail in other parts of the world, and is frequently met with in Minorca,[†] in Switzerland, some of the northern districts of Scotland, especially in the island of St. Kilda, and among the children of the Westmann islands|| near Iceland.

In most cases the disease is wholly confined to the jaw; but in a few a considerable contraction and rigidity of other muscles of the face, with strabismus and rolling of the eyes, together with subsultus tendinum, have been observed.

[†] Trismus Nascentium being a spasmodic disease, ought, in adhering to classification, to have been included among those of this nature; but as being peculiar to infants, is insorted here.

‡ See Cleghorn on the Diseases of Minorca.

§ - M'Kenzie's Travels in Iceland, p. 413.

* R Confect. Aromat. Jj. Aq. Puræ —— Cinnam. ää Zjss. Tinct. Catechu Zj. —— Opii M. xij. M. Cochl. unum Infantis mane, hora moridiana, et nocte snmendum.

It has been attributed to costiveness, and not purging off the meconium in the bowels; to dividing the navel-string with a blunt lacerating instrument; to not paying attention to its falling off, and consequent irritation from a neglect of the remaining sore; and to exposures to cold, and currents of air, negro women being usually permitted to lie in at their own houses, which are often in but very indifferent repair.

Dr. James Clarke, in his Treatise on the Yellow Fever and other West India Diseases, informs us, that from having observed the children born in large negro huts generally were exempt from any attack of the diseases, and that white children, or those of free people, who had their kitchens apart from their dwelling-houses. escaped the jaw-fall (the term by which the disorder is known in places where it is prevalent,) he suspected that the snoke from burning wood, which is the usual fuel in the West Indies, was the cause of it. In consequence of this, he gave orders that no fires should be allowed in the negro-houses where the lying-in women were, which effectually answered the purpose of preventing the disease. He adds, that he recommended a lying in-hospital to be built on every estate near the negro-houses with a planked floor, so that no fire could be kept in it; since which no children. who were born in these hospitals, and remained in them with their mothers for nine days, have ever been attacked with this disease.

I perfectly agree with Dr. Clarke that it is highly necessary every plantation should be furnished with a lying-in house, and it is what I strongly enforced to West India proprietors in a work* I published some years ago; but I must dissent from him in ascribing the smoke arising from a wood fire, as the sole cause of the trismus nascentium. Certain it is that infants are never attacked with it after the ninth day of their age, if even exposed to the influence of this cause; and it is therefore probable that it is not the real, and far less the sole one. I am much inclined to suppose that the diseases often arises in negro children from the want of attention to the falling off of the navel-string, and the consequent irritation from a neglect of the remaining sore. The period at which the disease occurs seems to correspond exactly with the falling of the funis, and the ulceration left behind. What makes strongly against Dr. Clarke's supposition is, that tetanus (of which trismus nascentium is a species) is most usually cured very readily when it arises from an exposure to cold, or any other cause than the irritation occasioned by a wound. When produced by this, it generally proves fatal. The disease in question terminating always in this manner, may with great propriety, therefore, be ascribed to a cause which is of a similar nature.

* See Medical Advice to the Inhabitants of Warm Climates, p. 10, of the Introduction.

Another argument, which shows the fallacy of Dr. Clark's supposition with respect to smoke from burning wood being the chief cause of trismus, is, that, during my practice in the West-Indies I met with some instances of the disease in white children, in whom it was impossible to have arisen from this cause, as no fire-places are to be found in the dwelling-houses of the white inhabitants, and the kitchen is always a detatched building, into which such infants never enter.

Trismus nascentium proves fatal in most instances.

No effectual means having yet been discovered for the cure of this disease, all that can be done is to avoid as much as possible the several causes which have been mentioned as being likely to give rise to it. Every lying-in woman ought therefore to be accommodated in a comfortable house, which is annoyed neither by smoke, rain, nor any partial current of air. On the birth of the infant, the navel-string should be divided with a pair of sharp scissors, after which the portion that remains should be wrapped up in a little scorched linen. No force whatever must afterwards be used to bring on its separation; it should come away spontaneously; and if any little ulceration is left behind, it ought to be attended to, and daily be dressed with some mild healing ointment, such as the unguent. cetacei or ceratum calaminæ, avoiding at the same time any great pressure upon it by bandages.

As I have supposed the disease to arise most commonly from the irritable state of the divided funis, might it not be advisable, by way of prevention to wet the part frequently with a watery solution of opium?

To remove costiveness, and carry off the meconium, which has been assigned by some practitioners as a probable cause, one or two tea-spoonfuls of the oleum ricini may be given to the child the day after its birth, which may again be repeated in two or three days, should the mother's milk not procure a sufficient number of stools.

On an attack of the disease, we ought certainly to have recourse to the means advised under the head of Tetanus, however unsuccessful they may be likely to prove. A few recoveries, it is said, have been effected by the warm bath.

FEBRIS INFANTUM REMITTENS, OR THE INFANTILE REMITTENT FEVER.

FROM the age of one year to five or six, children are liable to be attacked with a fever, that makes its advances very gradually, manifesting itself by irregularity in the bowels, which are sometimes too costive, and at others too much relaxed.

On its coming on, the child becomes fretful, his lips are dry, his hands hot, his breath short, the head painful, and his pulse

DISEASES OF INFANTS.

quick, being often 120 in a minute; he is unwilling to stir or speak, the sleep is disturbed by startings, and the food rejected: sometimes very little is discharged from the intestines; and at others too much, the stools being often mucous or slimy; some children are delirious, or lost and stupid; many for a time are speechless. In the course of the day there are several slight accessions of fever, during which the child is usually drowsy; in the intervals of these paroxysms he appears tolerably well, though at times more peevish than usual.

These symptoms probably manifest themselves, more or less, for eight or ten days, when all at once, a more violent paroxysm of fever will arise, preceded by a shivering fit, and by vomiting. The pulse rises to 140 in a minute, the cheeks are flushed, the drowsiness is much increased, and the child keeps picking almost incessantly at the skin of the lips and nose, and of the angles of the eyes.

This species of fever is mild at its commencement, slow in its progress, and very uncertain in its event. In some respects it resembles hydrocephalus acutus, and I apprehend is sometimes mistaken for it; but in the latter, there are occasional screamings, with much tossing of the hands above the head, intolerance of light, with more or less of squinting; whereas, in the remittent fever of infants, none of these appearances are to be met with. In this fever, the desire for food is destroyed, and the little patient will take neither aliment or medicine. In hydrocephalus, on the contrary, he will usually take whatever is offered to him without reluctance. The fæces are remarkably changed from their natural appearances in the remittent fever, being sometimes black, and smelling like putrid mud; and at others, they are curdled, with shreds of coagulable lymph, floating in a dark greenish coloured fluid. In hydrocephalus we meet with nothing similar in the motions.

The infantile remittent fever appearing to depend partly upon an irritation in the intestines, and perhaps partly upon an absorption of their putrid contents, the proper intentions of cure are to clear the bowels by purgatives, and then to restore the action of the stomach and intestines by tonics.

The first thing therefore to be done, is to administer some active purgative : I mention active, because the intestines are usually so torpid, that what would on another occasion be considered a full dose, will have no effect in this complaint. The submuriate of mercury combined with jalap or cathartic extract, may perhaps be preferable to other purgatives.

The bowels having been effectually cleared, they are afterwards to be kept open by a small quantity of some neutral salt, combined with manna, every other morning, as long as the fæces have an unnatural appearance.

To restore the proper action of the stomach and intestines, and

obviate debility, we may afterwards recommend a daily use of some tonic medicine.*

APHTHÆ, OR THRUSH.

THE thrush in children has generally been supposed to arise from acidities, or some other acrimonious humour lodged in the stomach and bowels. Various causes of derangement in the alimentary canal are certainly to be regarded as those which occasion aphthæ. One of the chief of these is worms, and it appears in this way that these two complaints are so frequently conjoined. Another occasional cause is had milk, which may be vitiated by whatever is injurious to the nurse's health, such as great anxiety, violent passions, poor diet, &c.

In some instances the thrush may possibly depend upon the natural habits of the infant as well as upon the mode of bringing it up, particularly in regard to food, air, and the state of the bowels. This seems a warrantable conclusion, inasmuch as the thrush is sometimes found to seize every infant in certain families, in whatever way the children may be managed, as well as to occur occasionally in others upon a want of proper attention to the state of the alimentary canal, where a great number of other children properly watched have uniformly escaped it.

The disorder generally appears first in the angles of the lips, and then on the tongue and cheeks, in the form of little white specks. These increasing in number and size, run together more or less according to the degree of malignity, composing a thin white erust, which at length lines the whole inside of the mouth from the lips even to the œsophagus, and is sometimes found to extend into the stomach and throughout the whole length of the intestines; producing also a redness about the anus. When the crust falls off, it is frequently succeeded by another of a darker colour, or livid hue; but this happens only in the worst kind of thrush, for there is a milder sort that is spread thinly over the lips and tongue, which returns a great many times, and always lasts for several weeks.

When the thrush is an original disease, it is never attended with any fever at its commencement, although the mouth is frequently so much heated as to excoriate the nipples of the nurse, and becomes so tender that the child is often observed to suck with reluctance and

* B. Decoct. Cinchon. Ziij. Tinct, Columb. 3ij. Acid. Sulph. Dilut. M. xij. M. Acid. Sulph. Dilut. M. xij. M. ____ Rhei gr. xij. Capiat Cochl. unum Infantis bis terve in Ferri Carbonat. 3ss. M. die.

Vd R. Pulv. Cascarillæ Zi. et in Chartulas xij. divide, quarum unam sumat mane et vespere.

caution; but when it has arisen in consequence of severe bowel complaints or other infantile disorders, it is then sometimes accompanied with fever and severe diarrhœa. Even in very bad kinds of thrush there does not appear, however, any evident fever at the commencement of the complaint; but towards the close it may be apparent, and is sure to be of the low kind. Violent hiccups, vomiting, sense of suffocation, great prostration of strength, severe diarrhœa, coma, the aphthæ being of a brown colour, and any of the symptoms of cynanche maligna attending, are to be considered as very unfavourable.

The disease, when recent, and confined to the mouth, may in general be easily removed; but when of long standing, and extending down to the stomach and intestines, it very frequently proves fatal. Among the French, and especially in their public hospitals, the thrush seems to be a much severer disease than in England.

To evacuate the stomach of acidities or other acrimonious humours, it will be proper on the first appearance of aphthæ to give a single emetic. This may be done even in slight cases; but where the specks are of a dark colour, and the inside of the cheeks are beset with them, the remedy, by emptying the stomach of the crude juices and acrid matter, will be likely to prove highly useful.

After the operation of the emetic we may recommend a course of the testaceous powders, giving a preference to the purest and softest. If the child is of a costive habit, a little magnesia may be advised; on the contrary, if its bowels are rather loose, and its frame delicate, we may then substitute two or three grains of the compound powder of contrayerva. The testaceous powders are to be administered for three or four days successively, and then we may prescribe something more laxative, to carry down the scales as they fall off from the ulcerated parts. In mild cases, rhubarb is regarded as the best medicine; but where the child is of a robust habit, and the disease is violent and has extended rapidly, it may be necessary to make an addition of a few grains of the submuriate of mercury.

When a child of a weak habit is attacked with thrush which appears of a malignant nature, and which from its dark appearance threatens to terminate gangrene, we should give a decoction of the bark of cinchona joined with a little aromatic confection. To render its efficacy the more certain, it may likewise be used in the form of clyster with the addition of a few drops of tinctura opii to prevent its passing off by stool.

In order to keep the infant's mouth clean and comfortable, and to prevent as much as possible any injury to the nurse, as well as to dispose the sloughs to fall off, and incline the parts underneath to heal, it is customary to make use of detergent applications in the form of gargles and lotions. In the gangrenous thrush it will be best to wash the parts frequently by means of a syringe, or a piece of soft linen rag rolled round the finger, with a strong decoction of cinchona bark rendered somewhat sharp with the diluted sulphuric acid; but in common cases of thrush unattended by any disposition to gangrene, we may employ either of the gargles recommended below.*

If the aphthæ extend to the intestines, it may be advisable to sheathe the parts by emollient clysters,[†] repeating them twice or thrice a day.

When an excess of purging attends, the medicines advised under the head of Diarrhœa will be necessary.

The other means and remedies directed for the cure of cachexia aphthosa, in the former part of this publication will likewise be proper in this species of thrush, to which head I must beg leave to refer the reader.

PROLAPSUS ANI, OR FALLING OF THE FUNDAMENT.

WE often meet with this disease in children of a weak habit, or who have been much afflicted with severe purgings.

In prolapsus ani, considerable advantages have been experienced from a frequent use of astringent injections,[‡] particularly of an infusion of galls or oak-bark; and when a small proportion of opium is added to the liquor, it tends greatly to lessen the irritation in the extremity of the rectum. The same may be used as a wash to the protruded parts, after which, they may be sprinkled with a little Armenian bole, powdered very fine, and then be reduced. Should great soreness be experienced by the reduction, the fingers employed on the occasion may be smeared with some of the ointment here directed.

With the view of strengthening the parts, the debility of which is, in general, to be considered as the sole cause of this disease, we should advise not only the cold bath in a general way, but likewise the throwing cold water more directly on the buttocks and back of

R.	Decoct. Hordei Ziv.
	Sodæ Borac. Djss3i.
	Mellis Rosæ 3ss. M.
it.	Gargarisma.
415	Vel
R.	Aquæ Rosæ Ziij.
	Sodæ Borac. Aij.
	Mellis Optim.
	Tinct. Myrrh. aa 3se. M.
	Vel
R.	Confect Rosae Zss.
	Aluminis 788.
	Aq. Paræ Zilj.
	Acid. Sulph, Dilut. M. xv. M.

- + R. Decoct. Avenæ Ziij. Gum. Acac. Pulv. Zi. Ol. Olivæ Zss. M.
 - ft. Enema octava quaque hora adhibendum.
- ‡ R. Cort. Querc. Contus. 3ij. Aq. Fontan. 3viij. Coque ad 3iv. Colaturæ adde Tinct. Opii. M. xv. M.
- § R. Pulv. Gallar. Zij. Adipis Preparat. Zj. Opii Purificat. Zss. M. ft. Unguentum.

the child; and besides these tonics, it should be put under a course of steel, myrrh, and the bark of cinchona. See these under the head of Dyspepsia.

ATROPHIA ABLACTATORUM, OR WEANING BRASH.

This disease occurs in children that are weaned too early, or such as are attempted to be reared without the breast, and also where improper food is given with or without suckling. It appears most frequently in children of a lax fibre, and whose constitutions at a more advanced stage of life might be supposed liable to the attack of strumous disorders.

It commences with frequent griping and purging, in which the stools are usually of a green colour, and is often accompanied with bilious vomiting. In the progress of the disease, the stools are sometimes ash-coloured and shining, and sometimes lienteric.— Atrophy succeeds to these symptoms, and convulsions often come on, and carry off the child.

A modern writer* supposes the exciting cause of this disease to be too sudden an alteration of the diet of a child at an unfit season.

The weaning brash, if attended to in time, may, in general be removed; but if neglected, it frequently proves fatal before the sixth or seventh week.

On dissection, the mesenteric glands usually appear either inflamed or enlarged. In some instances, tubercles have been found in the lungs. In others, the liver is firm, and larger than natural, and the gall-bladder is filled with dark green bile. Remarkable contractions of the diameter of the gut in several parts of the intestinal canal, have been perceived in some instances.

A proper attention to diet constitutes the first point to be attended to for the removal of the disease: and, above all, a return to the natural food, the mother's milk, where circumstances will admit of it. Where they do not, animal food, in the form of broth or jelly, should principally be employed. Vegetable food must be prohibited, as well as fruits, acids, and compositions, of which butter and sugar form a part. Pure air, exercise, gentle frictions, and frequent washings of the body with tepid or cold water will be good prophylatics. Flannel worn next to the skin, worsted stockings, and every precaution against cold irregularly applied, should be attended to. The employment of a warm bath, of a temperature from 90 to 100, twice or thrice a week, might prove advantageous.

For the cure of the disease, occasional gentle laxatives, such as rhubarb, with absorbents and aromatic medicines interposed, to

* See Essay on the Diseases of Children, by J. Cheyne, M. D. vol. i. p. 34.

DISEASES OF INFANTS.

gether with minute doses of ipecacuanha joined with the submuriate of mercury as prescribed below,* seem most advisable.

Where the disease arises in children of three or four years of age, we must have recourse to the means recommended under the head of Atrophia.

OPTHTHALMIA PURULENTA, OR PURULENT OPHTHALMIA.

THIS disease is noticed under the head of an Inflammation of the Eyes, p. 106 and 111.

TEETHING.

OF all the occurrences to which children are liable, not one is attended with such grievous and distressing symptons as difficult dentition. With regard to the time of their cutting teeth, no fixed or exact period can be laid down, as some cut their first tooth at three or four months old, while others again have not the smallest appearance of a tooth before the eighth or ninth month. Dentition generally commences, however, in the majority of children between the fifth and eighth month, and the process of the first teething commonly continues to the sixteenth at the least, but often much longer. The two fore-teeth, or dentes incisores of the under jaw. are those which usually appear first, and shortly after these are observed, two more come out in the upper one exactly opposite to the two former. These are succeeded by the four molares, then the canina, and the last of all, of an infant's first teeth, their antagonists, or the eye-teeth, making, in all, sixteen. This, it is well known, is the ordinary number of a child's first teeth, as they are called; but some infants cut four double teeth in each jaw instead of only two, making the whole number twenty.

In children who are healthy and strong, the process of dentition goes on as has just been described, and the teeth are cut soon and easily; but, in unhealthy and weak infants, the process is both slow and uncertain. Accordingly, children sometimes cut their teeth irregularly, both by the teeth appearing first in the upper jaw, and also at some distance, instead of being contiguous to each other, which has been accounted, and with some, reason, an indication of difficult or painful dentition. It may also be remarked, that the ease or difficulty of dentition may be guessed at by the circumstances under which the two first teeth shall happen to be cut,

> * R. Pulv. Ipecac. gr. j. ad ij. — Zingib. gr. iij. Hydrargyr. Submuriat. gr. ss. -- j. M. et in Chartulas iv. divide quarum sumat Infans j. singulis aut alternis noctibus.

the succeeding ones generally making their way in a correspondent manner.

At six or seven years of age, all children shed their teeth in a gradual manner, and get a fresh set, and about the age of one-andtwenty, four more come out, one in the corner of each jaw, which, from their appearing at that period of life, have been named dentes sapientiæ.

Dentition is usually preceded by, or accompanied with, various symptoms: the child drivels; the gums swell, spread, and become hot; there is often a circumscribed redness in the cheeks, with eruptions on the skin, especially on the face and scalp; a looseness ensues, with gripings, stools of a green, pale, or leaden blue colour, sometimes mucous, and often thick; and the child is watchful and peevish, starts during sleep, and seems convulsed in particular parts of its body. In almost all cases, the child shrieks often, and thrusts its fingers into its mouth. These symptoms are sometimes followed by a cough, difficulty of breathing, scrofula, marasmus, and hydrocephalus, and very frequently by much febrile heat, thirst, and convulsions.

When the child's body continues open, and none of the violent symptoms attendant on much irritation ensue, we need seldom apprehend any bad consequences from teething.

It has been observed, that infants cut their teeth more readily in winter than in summer; that such as are inclined to be lean, cut them more easily than those that are fat, and children whose bowels are regularly open, the most safely of all.

The system during dentition being disposed to inflammation, strong lusty children are much oftener attacked with fever than the tender and delicate; like athletic adults, who are more disposed inflammatory complaints than those who are of a colder, but less healthy temperament; and it is by acute fever or convulsions that infants are carried off, who are well known to survive various lingering and distressing complaints if their viscera are sound. The extremes of high health and of debility are both attended with some degree of danger; the one being exposed to acute fever or convulsions, the other to slow hectic or marasmus.

In those cases where the gum appears considerably swelled, and the child seems to suffer much from the stimulus of the tooth in working its way, it may be advisable to cut down upon it with a lancet or scarificator. Where no such appearances present themselves, and the child seems, nevertheless, to be very restless and uneasy, we can do little more than attend to the different symptoms.

If acidity prevails, it is to be obviated by the mistura cretæ, or small doses of magnesia; if flatulency and griping pains attend, carminatives, such as caraway-seeds, or a drop or two of the oleum anisi, are to be mixed with the food; if the body is costive, it must be opened with some mild laxative, as the oleum ricini; and if violent startings, with loud shrieks, and a disposition to convulsions takes place, opiates must be resorted to. As such, about a teaspoonful of the syrupus papaveris will be the most proper. The application of a blister between the shoulders may also be advisable.

In recommending opiates to be administered to children when there is reason to apprehend they will be attacked with fits, in consequence of the great irritation occasioned by the teeth working through the gums, I beg leave to observe at the same time, that nurses are too apt to employ some preparation or other of opium in the watchings of children, in order that their own rest may not be disturbed in the course of the night. This practice seldom fails to prove injurious to infants.

When a considerable degree of fever attends on dentition, it has been customary to bleed from the neighbourhood of the parts immediately labouring under pain and irritation, and with this view, blood has been drawn from the jugular veins, and leeches have been applied behind the ears. It is propable that the application of small blisters to the same parts might likewise be attended with a good effect. Gentle diaphoretics, particularly the vinum antimonii, or antimonium tartarizatum, in very small doses, together with diluting liquors, if the child does not suck, will also be proper. Where there is a retention of urine, the nitrate of potass and warm bathing should be resorted to.

A slight purging, arising during dentition, should not be hastily stopped, as this, and eruptions on the skin, when spontaneous, are the grand means of easy and safe dentition.

The practice hitherto adopted of giving children coral and other hard substances to put into their mouth during the period of teething, is highly improper, as they have a tendency to harden the gums. A piece of small wax candle, that will yield, in some measure, to whatever pressure is made upon it by the gums of the child, may be serviceable.

During dentition, children are sometimes troubled with ulcerated gums; but these may be easily cured by keeping the body open, and touching the parts affected with some astringent application. As much alum as will give a moderate roughness to a little honey, or a little sodæ boras and honey may be used.

Pure air, proper exercise, wholesome food, an open belly, and every thing that has a tendency to promote general health, and to guard against fever, will greatly contribute to the safety of dentition, as well as to the child's passing quickly through this hazardous period.

CONVULSIONS.

VIOLENT spasmodic affections sometimes attack infants without any apparent cause; but in general they are produced either by a lodgment of some acrid matter in the intestines, or wind pent up, or they arise from teething, worms, the sudden striking in of a rash, or the accession of some constitutional diseases, as for example, the small-pox, scarlatina, &c. Any trifling matter capable of irritating the nervous system will induce symptomatic convulsions in some infants; while others again will withstand a great deal. The younger and more irritable the infant is, the more liable will it be to symptomatic convulsion, especially from any considerable disturbance in the first passages.

We are informed by Dr. Clarke, of Dublin, that owing to mismanagement and bad air, an epidemic convulsive disease prevailed in the lying-in hospital of that city among the infants within the first nine days, which swept off great numbers of them annually, but that this was at length obviated by discovering the cause.

When convulsions proceed from any other cause than an eruption of the small pox (in which they are usually regarded as prognosticating a favourable species of it,) they are always dangerous, as well as alarming. A surer indication of danger is to be drawn from the distance of the paroxysm than from the forcible contractions of the muscles during the fit. Where the intervals are short, although the fit itself be not long nor violent, the disease is to be considered as more dangerous than where severe paroxysms are attended with long intervals.

In the treatment of convulsions in children, the chief object to be attended to is the removal, if possible, of the cause which has given rise to them. If they seem to be occasioned by improper food and indigestion, a gentle emetic may be given, and for this purpose we may employ a weak solution of tartarized antimony, of which a tea-spoonful may be administered every ten or fifteen minutes until the desired effect is procured. When supposed to proceed from a lodgment of acrid matter in the bowels, this ought to be removed by a laxative clyster, assisted by some gentle aperient given by the mouth, such as calomel, followed by an infusion of senna with a little tincture of jalap; if from flatulency, then carminatives, ought to be used, as advised under that particular head; and if from teething, whenever the tooth can be discovered working a passage through the gum, a slight scarification may be made with the edge of a lancet immediately over it; and this operation we may repeat for several successive days, till either the tooth makes its way, or the convulsions cease. If slight scarifications are not found to answer the purpose, we may cut boldly down to the tooth, and liberate it in every part; and this plan we may likewise adopt with all such as are manifestly making their way.

Worms having been looked upon as a frequent cause of recurring convulsions, we should always have recourse to the remedies which have been advised under that particular head, when from the prevailing symptoms we suspect them to have been excited by this cause.

Should convulsions have arisen from the sudden disappearance of

a rash, or the drying up of a discharge from behind the ears, small blisters ought to be applied, and warm bathing be used. Internally we may administer a few drops of the spiritus ammoniæ aromaticus, joined with sal succini.

When the disposition to convulsions continues and the bowels and stomach have been properly cleansed, but not before, we may have recourse to antispasmodics to allay irritation; such as castor, musk, the volatile tincture of valerian, rectified oil of amber, camphor, a small quantity of the syrup of poppies, or a few drops of the tincture of opium. Rubbing the spine, palms of the hands, and soles of the feet with the oleum succini or liquor ammoniae carbonatis, may likewise have a good effect. The application of cold fluids or ice to the scalp is asserted by Dr. Clarke,* from experience to be a very useful remedy in the case of convulsions. Where the fits are of long duration, warm bathing and the application of blisters will be necessary. To relieve the determination, to the head, if any exist, it may be necessary to take away blood by leeches, cupping, or opening the external jugular vein.

In those convulsive attacks which frequently precede an eruption of the small pox, nothing will be required but the free exposure of the child to cool air.

The liquor potassæ subcarbonatis given in doses of from five to fifteen drops, according to the age of the child, and repeated every ten minutes, has been known effectually to remove convulsive affections in young children, which had for a length of time resisted the powers of the oxyd of zinc, musk, extractum hyoscyami, clysters of assafætida, anodyne injections, with opium and blisters. It is probable, however, that in these cases the fits arose from severe griping pains in consequence of acidity.

Where a high degree of organic debility prevails, volatile alkali, viz. the spirit. ammoniæ succinatus in doses of a few drops, in some proper vehicle, may be substituted for the former. In clysters, the liquor vol. cornu cervi is likewise of avail in these cases in a greater or less dose, according to circumstances.

When convulsions are not preceeded by any of the usual symptoms, they may be regarded as idiopathic. In difficult labours, for example, the brain is often much compressed, and soon after delivery the child is attacked with fits. In such cases it will be advisable to let the navel-string bleed one or two tea-spoonfuls before it be tied. Thus the oppression of the brain will be relieved, and the disagreeable consequences will be prevented. But if this has been neglected, and fits have actually come on, we must then endeavour to make a revulsion, and empty the vessels of the head by opening the jugular vein, or by applying leeches to the temples; by procuring an immediate discharge of the meconium; by putting blisters behind the ears, or to the back; by bathing the feet in warm water; and by rubbing the soles with liquor ammoniæ carbonatis.

* See Commentaries on the most important Diseases of Children, by John Clarke, M. D.

Inward fits are much talked of by nurses, and some authors have indeed made mention of them; but more particularly Dr. Armstrong. Infants during the first month are said to be more or less liable to them. The symptoms are these : the child appears as if it was asleep, but the eyelids are not quite closed; and if you observe them narrowly, you will see the eyes frequently twinkle, with the white of them turned up. There is a kind of tremulous motion in the muscles of the face and lips, which produces something like a simper or smile, and sometimes the appearance of a laugh. As the complaint increases, the infant's breath seems now and then to stop for a time; the nose becomes pinched; there is a pale circle about the eyes and mouth, which sometimes changes to livid, and comes and goes by turns ; the child starts, especially if you stir it ever so gently, or if you make the least noise near it. Thus disturbed, it sighs or breaks wind, which gives relief for a while ; but presently it relapses into the dozing. Sometimes it struggles hard before it can break wind, and seems as if falling into convulsions ; but a violent burst of wind from the stomach, or vomiting, or a loud fit of crying, sets all to rights again.

For the removal of these, Dr. Armstrong recommends us to give antimonial wine in a few drops, according to the age of the infant; but all that appears to be necessary is, to take up the child when it sleeps too long, and the smile often returns, with any of the other symptoms just described, and to tap it gently on the back, rubbing its stomach and belly well before the fire. This gentle exercise will bring a little wind from its stomach (which is supposed to be the cause of the complaint,) and the child will then go quietly to sleep again. Should these simple means not prove sufficient, some carminative may be given to it, such as a drop or two of the oleum anisi or oleum carui on a bit of white sugar.

SYPHILIS INFANTUM, OR THE VENEREAL DISEASE IN INFANTS.

Although a child sometimes shows some appearances of syphilis at the time of its birth, still it more frequently happens that none are to be observed until after an expiration of at least ten or twelve days.

When the disease exists at the time of its birth, or shows itself soon afterwards, it makes its appearance in the form of an erysipelatous efflorescence dispersed over the whole body, the cuticle is in part or altogether destroyed, and a serous matter oozes from the skin. When it makes its appearance some days after the birth, irregular blotches of a light red colour and somewhat elevated arise about the anus, nates, and pudenda. Crusty eruptions appear in other parts of the body, and these in some places continue dry and scale off, but in others an acrid thin matter exudes from them. Although we may not be able to trace any marks of the existence of the disease, in either the father or mother of the child, still it may possibly be derived from them.

When children are born with the appearances just described, or several dead births have followed, we may for the most part attribute them to the parents labouring under some constitutional affection of syphilis, without their being probably aware of it. In all such cases it will be necessary to put both of them under a mercurial course.

To effect a cure in a child at the breast, it will in general be sufficient to give the necessary medicines to the woman who nurses it; which office should always be undertaken by the mother, as, by getting any other to suckle it, she would in all probability soon be infected likewise, as happened in a case which lately fell under my care. In the progress of the cure, the same rules and cautions are to be observed as have already been pointed out in the syphilis of adults. In instances of this nature, an alterative course long persisted in ought to be preferred to that of exciting any degree of salivation.

If it is found necessary to wean the child before the cure is completed, or to introduce mercury into the habit of the child from the very beginning, instead of giving it to the woman who suckles it, we may then direct that it shall take about a quarter of a grain of the hydrargyri submurias, every night and morning, mixed up in a little honey or thick syrup; which course ought to be continued for at least a week or ten days after the disappearance of all the symptoms. A VIEW

OF THE

FORMER AND PRESENT LONDON PHARMACOPCEIE,

TOGETHER WITH THE

5		
	Dublin Pharmacopecia.	Acetum Distillatum. Acidum Citricum Crystallis Concretum. Acidum Nitrosum. ————————————————————————————————————
OF THE DIFFERENT COLLEGES.	Edinburgh Pharmacopæia.	um Aceticum m Gitrieum m Gitrieum m Nitricum m Nitricum m Nitricum m Nitricum m Subhuricum go er Subhuricum er Subhuricus horiz Carbonas noni Tartarizatum monii Tartarizatum monii Tartarizatum er Ammoniz Carbonas horize Carbonas horize Carbonas horize Carbonatis e Ammonize Carbonatis horize Manonize Carbonatis hou Ammonize Carbonatis
SYNONYMS OF THE	Names in the New Pharmacopœia.	Acidum Aceticum Acidum Citricum Acidum Nitricum Acidum Nitricum Ether Sulphuricum Ether Sulphuricus Aloes vulgris Extractum Alumen Exsiccatum Antimon. Sulph. Præcipit. Oxydum Antimoniz Carbonas Antimonii Tartarizatum Liquor Aluminis Compositus Liquor Aluminis Compositus * NJ R Names of the New Articles are
Contract of Contract of Contract	Names in the Former London Pharmacopœia.*	Acerva Distillatum. Acidum Acetosum Acidum Acetosum Ditrosum Mitrosum Marugo Ether Vitriolicum Aloes Barbadensis Aloes Aloes A
		11

A VIEW OF THE FORMER, &c.

312	A VIEW	OF THE	FORMER	AN	D		
Dublin Pharmacopœia.	Aqua Calcis. Aqua Cinnamomi. Aqua Cinnamomi. Aqua Subcarbonatis Kali, Aqua Subcarbonatis Kali, Aqua Kali Caustici. Liquor Subacetatis Lithargyri. Dositus.	Gummi Arabicum. Argenti Nitras. Arsenicum.	Balsamum Copaibæ. Barilla. Benzoe. Sub-boras Sodæ.	Oleum Cajeput.	Acari Radix. Submurias Hydrargyri Sublimatum. Oxidum Antimonii Nitro-Muriati- cum.	Kali Causticum cum Calce. Submurias Hydrargyri Ammoniatus.	
Edinburgh Pharmacopeia.	Aqua Calcis Aqua Lauri Cinnamomi Aqua Potassæ	Gummi Mimosæ Niloticæ Argenti Nitras Arsenici Oxydum	Copaiferæ Officinalis Resinaliquida Carbonas Sodæ Impurus Styracis Benzoini Balsamum Boras Sodæ	Melaleucæ Leucadendri Ol. Vol.	Acorus Calamus Radix Hydrargyri Submurias	Potassa cum Calce	
Names in the New Fharmacopaia.)	Liquor Calcis Aqua Cinnamomi Liquor Cupri Ammoniati Potassæ Subcarbonatis Potassæ Potassæ Piumbi Acetatis Dilutus	Acaciæ Gummi Argenti Nitras Arsenici Oxydum	Balsamum Copaiba Soda impura Benzoinum Sodæ Boras	Cajaputi Olenm	Calami Radix Hydrargyri Submurias Antimonii Oxydum	Potassa cum Calce Hydrargyrus Præcipitatus Albus	
Names in the Former London Pharmacopecia.	Aqua Calcis —	Arabicum Gummi Argentum Nitratum Arsenicum	Balisamum Copaiva Barilla Benzoe Borax		CALANTS AROMATICUS Calomelas Calx Antimonii	Calx cum Kali puro Calx Hydrargyri Alba	

	PRESENT LONDON PHARMACOPELE.				
Dublin Pharmacopœia.	Canella Alba, Cortex. Cantharis. Carbo Ligni. Cassia Fistularis. Unguentum Calaminaris. Unguentum Sabinæ. Unguentum Sabinæ. Unguentum Sabinæ. Cerusa. Cerusa. Cerusa. Cerusa. Cornu Cervinum. Cornu Cervinum. Cornu Cervinum. Cornu Cervinum. Cornu Cervinum. Cornu Cervinum. Cornu Cervinum. Cornu Cervinum. Cornu Cervinum. Cornu Cervinum. Connu Cervinum.				
Edinburgh Pharmacopœia.	Canella Alba, Cortex Meloe Vesicatorius Carbo Ligni Cassiæ Fistulæ Fruct. Cassiæ Fistulæ Fruct. Cersiæ Plumbi Album Actur Simplex Oxidum Plumbi Album Actis Plumbi Cervi Elaphi Cornu Ant. Nobilis Flores Conii Maculati Folium Cervi Elaphi Cornu Ant. Nobilis Flores Conii Maculati Folium Cervi Elaphi Cornu Ant. Nobilis Flores Conii Maculati Folium Coreus Cacti Colombæ Radix Electuarium Opiatum Conserva Rosæ Caninæ Conserva Rosæ Caninæ Conserva Rosæ Calicæ Angustura				
Names in the New Pharmacopeia.	Canellæ Cortex Lytta Lytta Carbo Ligni Carbo Ligni Cassiæ Pulpa Cataplarna Fermenti Ceratum Lyttæ Ceratum Selinæ Geratum Sabinæ Geratum Sabinæ Geratum Sabinæ Ceratum Sabinæ Cortas Contis Florum Anthemidis Florum Anthemidis Florum Contento Opii Cinchonæ Lancifoliæ Cortex Potassa impura Confectio Auranti Confectio Auranti Cuspariæ Cortex				
Names in the Former London Pharmacopceia.	Cancha Alba Cantharis Casta Fistularis Cassia Fistularis Ceratum Cantharidis Ceratum Cantharidis Ceratum Cantharidis Ceratum Calaminaris Ceruss Calaminaris Ceruss Cornu Ceruss Cornu Ceruss Cornu Ceruss Cornu Ceruss Cornu Ceruss Cornu Ceruss Cornu Ceruss Cornu Ceruss Cornu Cornela Corter Angusture Cortex Angusture Cortex Angusture				

814	A VIEW	OF THE FORME	ER AND	
Dublin Pharmacopœia.	Tartarum Crystalli. Oxidum Antimonii Nitro-Muriaticum. Cuprum Annmoniatum. Cupri Sulphas. Dauci Sylvestris Semines.	Decoctum Cornu Cervi. Doliches, Setæ Leguminum.	Elaterium. Elect. Cassiæ. Elect. Sennæ. Emplast. Cantharidis. Emplast. Lithargyri.	
Edinburgh Pharmacopocia.	Supertartris Potassæ Impurus Ammoniaretum Cupri Cupri Sulphas Dauci Carotæ Semines	Dolichos Pruriens. Leguminis Pubes Rigida	Succus Spiss. Marmordicæ Elaterii Elect. Cassiæ Fistulæ Sennæ Emplast. Meloes Vesicatorii Emplast. Simplex Emplast. Oxidi Plumbi Semivitrei	
Names in the New Pharmacoposia.	Cinchonæ Oblongifoliæ Cortex Potassæ Supertartras Antimonii Oxydum <i>Cuprum Ammoniatum</i> Cupri Sulphas Rosæ Caninæ Dauei Radix	Mistura Cornu Usti Decoctum Malvæ Compositum Papaveris Uccotum Quercus Dolichi Pubes	Elaterii Extractum Confectio Cassiæ Emplastrum Lyttæ Emplastrum Lyttæ Ceræ Plumbi Oxydi Galbani Compositum	
Names in the Former London Pharmacopeeia.	Cortex Ruber Chrystalli Tartari Crocus Antimonii Cuprum Vitriolatum Cynosbatus	DECOCTUM Cornu Ccrvi ————————————————————————————————————	ELATERIUM Electuarium Cassiæ Emplastrum Cantharides ————————————————————————————————————	

PRESENT LONDON PHARMACOPELE.						
Dublin Pharmacopœia.	Emplast. Lithargyri cum Resina	Murias Ammoniæ et Ferri Ferri Carbonas Sulphas Ferri Acidum Benzoicum Sulphur Sublimatum Lotum Genista	Helleboraster Helleborus Albus Pulvis Hydrargyri Cinercus Oxydum Hydrargyri Murias Hydrargyri Corrosivum Oxydum Hydrargyri Nitricum			
Edinburgh Pharmacopecia.	Emplast. Hydrargyri Resinosum Succus Spissatus Atropæ Belladonnæ	Murias Ammoniæ et Ferri Carbonas Ferri Precipitatus Sulphas Ferri Acidum Benzoicum Sulphur Sublimatum Lotum	Veratrum Album Oxidum Hydrargyri Cincreum Murias Hydrargyri			
Names in the New Pharmacopeia.	Emplastrum Hydrargyri Emplastrum Acsinæ Extractum Opii Extractum Aconiti Extractum Belladonnæ Extractum Humuli Extractum Rhei	Ferrum Ammoniatum Ferri Carbonas Sulphas Acidum Benzoicum Sudphur Lotum Sbartii Cacumina 1	Hellebori fœtidi Folia Veratri Radix Hydrargyri Oxydum Ginereum Hydrargyri Oxydum Rubrum Oxymurias Nitrico Oxydum			
Names in the Former London Pharmacopeia.	Emplastrum e Hydrargyro e Resina Emplast. Picis Burgundicæ Comp	FERRUM Ammoniacale Ferri Rubigo Ferrum Vitriolatum Flores Benzoes Sulphuris lotij GENISTA	Rı Fœtidi Folia s Albus rus Calcinatus — Muriatus — Nitratus Ruber			

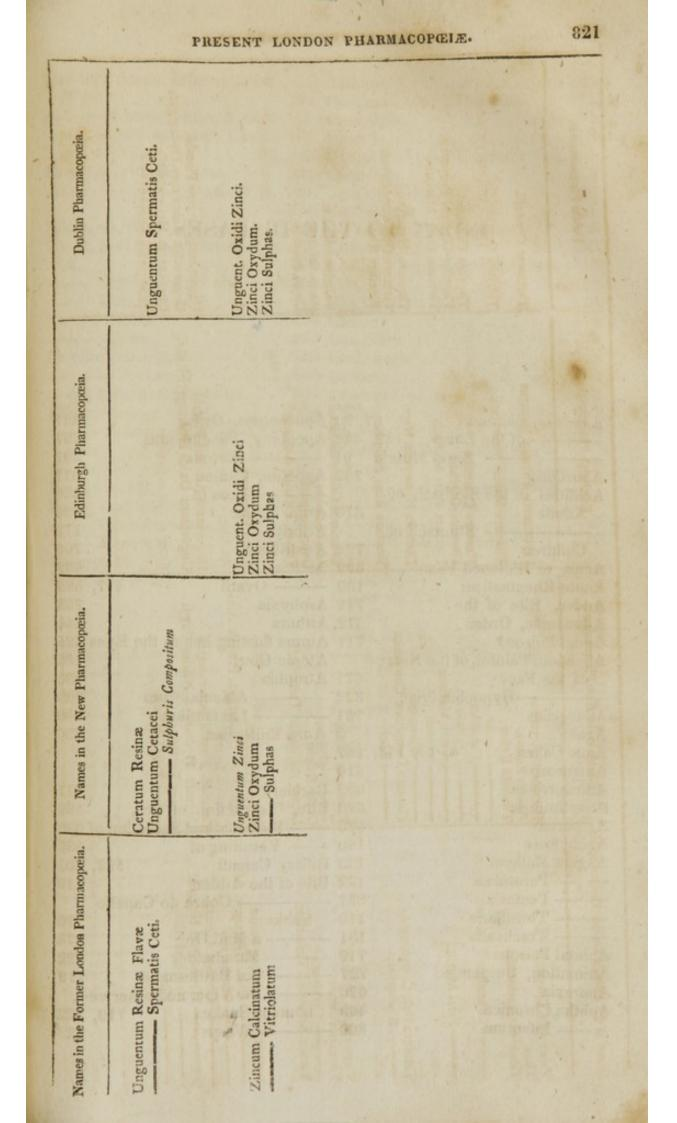
A VIEW OF THE FORMER AND					
Submurias Hydrargyri Sublimatum Hydrargyri Sulphuretum Rubrum]	Jalapæ Radix	Acetas Kali Subcarbonas Kali Kai Causticum Sulphuretum Kali Tartarum Crystalli Tartarus Kali Sulphas Kali	Lac Ammoniaci Lac Assafortidae Lac Amygdalae Calaminaris Oleum Camphoratuan		
	Convolvulus Jalapa, Radix	Acetis Potassæ Carbonas Potassæ Potassa Supertartris Potassæ Impurus Tartris Potassæ Potassæ Sulphas	Emulsio Amygdalæ Communis Carbonas Zinci Impurus Oleum Camphoratum	·····	
Hydrargyri Sulphuretum Rubrum	Jalapæ Radix	Potassæ Acetas Subcarbonas Potassa Fusa Potassæ Sulphuretum Supertartras Sulphas	Mistura Ammoniaca Assafoctidæ Assafoctidæ Guaiaci Calamina Linimentum Ammoniæ Carbonatis Linimentum Terebintbinø Linimentum Terebintbinø		
Hydrargyrus Sulphurctus Ruber	JALAPIUM	KALI Accratum ————————————————————————————————————	LAC Ammoniaci — Assafoctidæ — Amygdalæ — Guaiaci Lapis Calaminaris Linimentum Ammoniæ		
	Hydrargyri Submurias Sulphuretum Rubrum Hydrargyri Sulphuretum Rubrum	Hydrargyri Submurias Bubhuretum Rubrum Jalapæ Radix Jalapæ Radix Hydrargyri Sublimatum Hydrargyri Sublimatum Hydrargyri Sublimatum Hydrargyri Sublimatum Hydrargyri Sublimatum Hydrargyri Sublimatum Hydrargyri Sublimatum Hydrargyri Sublimatum	Hydrargyri Submurias Hydrargyri Submurias Hydrargyri Submurias Jalapæ Radix Jalapæ Radix Potassæ Acetas Potassæ Acetas Potassæ Subbarbonas Potassæ Subburbetum Potassæ Subburbetum Potassæ Subburbetum Potassæ Subpuretum Potassæ Po	Hydrargyri Suhmuria Hydrargyri Suhmuria Hydrargyri Suhmuria Buphuretuan Rubrun Jalapa Radix Hydrargyri Suhmuria Jalapa Radix Jalapa Radix Jalapa Radix Gonoleulus Jalapa, Radix Jalapa Radix Gonoleulus Jalapa, Radix Potassa Access Gonoleulus Jalapa, Radix Potassa Access Gonoleulus Jalapa, Radix Potassa Access Gonoleulus Jalapa, Radix Potassa Sulphuretum Gonoleulus Jalapa, Radix Matura Ammonika Gonoleulus Jalapa, Radix Matura Ammonika Gonoleulus Jalapa, Radix Matura Ammonika Goroleulus Jalapa, Radix Matura Ammonika Potasses Matura Ammonika Potasse Matura Ammo	

PRESENT LONDON PHARMACOPELE.				
Dublin Pharmacopeia.	Lithargyrum.	Magnesia. Magnesia Usta. Magnesia Usta. Magnesia Sulphas. Oxymel. Mentha Piperitis, Herba. Mentha Sativa. Mistura Camphorata. Mistura Cretæ. Mistura Cretæ. Mucil. Gummi Arabici. Carbonas Sodæ. Tartæras Sodæ et Kali. Sodæ Sulphas. Nicotiana. Nitrum.		
Edinburgh Pharmacopœia.	Plumbi Oxydum Semivitreum	Magnesiæ (sub) Carbonas Magnesia Magnesiæ Sulphas Mentha Piperita, Herba Emulsio Camphorata Portio Carbonatis Caleis Mucilag. Mimosæ Niloticæ Garbonas Sodæ Tartris Potassæ et Sodæ Sodæ Sulphas Nicotiana Tabacum Potassæ Nitras		
Names in the New Pharmacopœia.	Liquor Ansenicalis Liquor Ferri Alkalini Liquor Hydrargyri Oxymuriatis Plumbi Oxydum Semivitreum Acetocella	Magnesiæ (sub) Carbonas Magnesia Magnesiæ Sulphas Oxymel Mentha Piperita Mentha Piperita Mistura Camphoræ Mistura Camphoræ Mistura Camphoræ Mistura Camphoræ Sodæ Subcarbonas Sodæ Subcarbonas		
Names in the Former London Pharmacopecia.	Lythargyrus Lujula	MAGNESIA Alba Mel Acctum Mel Acctum Mel Acctum Mistura Camphorata Mistura Camphorata Mucilago Gummi Arabici Mucilago Gummi Arabici Narnos Przeparatum Vitriolatum Nicotiana Nitrum		

A VII	EW OF THE FORMER AND	
01. Succini Rectificatum Oxymel Æruginis.	Papaver Album, Papaver Erraticum, Pilulæ Scillæ cum Zingibere, Capsici Baccæ. Pix Burgundica. Pulvis Aloes cum Guaiaco, Pulvis Aromaticus, Raphani Rusticani Radix. Raphani Rusticani Radix.	
Ol. Succini Purissimum	psula tica ica ticus ticus ticus	
Oleum Succini —— Æthereum Linimentum Æruginis Sevum	feri Capsulæ Compositæ Myrrha i Submuriatis in Opio npositæ npositus i Compositus ositus i cum Opio	
Oleum Succinæ Rectificatum 	Paraven Album Papaverum Erraticum Pilulæ Opii Piper Indicum Pix Burgundica Pulvis Aloes cum Guaiaco — Aromaticus — Opiatus Rarmavrs Rusticanus Rhabarbarum	
	inæ Rectificatum Oleum Succini Æthereum Ethereum Ethereum Ethereum Eruginis Sevum	lia Rectificatun lia Rectificatun Edhereun

PRESENT LONDON PHARMACOPELE.				
Dublin Pharmacopœia.	Rosa Damascena. Rosa, Rubra ; Petala. Sal Ammoniacutm. Ammoniæ Carbonas, Sal Commune. Sal Commune ; Gummi Resina: Sal Commune ; Gummi Resina: Sereka. Serentaria Virginiana . Radix. Carbonas Sodæ. Sermaceti. Spermaceti. Spermaceti. Spermaceti. Anisi Compositus. Anisi Compositus. Sulphur Antimoniatum Fuscum. Sulphur Sublimatum.			
Edinburgh Pharmacopœia.	Rosæ Centifoliæ Petala Rosæ Gallicæ Petala Murias Ammoniæ Ammoniæ Carbonas Sodæ Murias Convolvulus Scammonia, Gummi Resina Polygala Senega, Radix Aristolochia Serpentaria, Radix Resina Polygala Senega, Radix Aristolochia Serpentaria, Radix Carbonas Sodæ Spermaceti Spiritus Ætheris Nitrosi Æther Sulphuricus cum Alcohole Alcohol Ammoniatum Aromaticum Tinctura Camphoræ Spira Cervina Suceus Spissatus Conii Maculati Antimonii Sulphuretum Præcipita- tum Sulphur Sublimatum			
Names in the New Pharmacopceia.	Rosa Centifolia Petala 			
Names in the Former London Pharmacopecia.	Rosa Damacense Rosa Damacense Rubra San Ammoniacus San Ammoniacus Scammonium Scammonium Scammonium Radix Serpentariae Virginianiae Radix Serpentariae Virginianiae Radix Serpentariae Virginianiae Radix Serpentariae Virginianiae Radix Serpentariae Virginianiae Radix Spiritus Etheris Nitrosi Spiritus Etheris Nitrosi Spirit			

820	A VIEW OF	THE FORMER AND	
Dublin Pharmacopœia.	Tartarum Crystalli. Tinctura Cantharidis. Tinctura Colombo. Tinctura Digitalis Purpureæ. Tinctura Ferri Muriatis. Tinctura Hyoscyami. Tinctura Opii Camphorata. Tinctura Rhei.	Valerianæ Radix. Zinci Sulphas. Cupri Sulphas. Adeps Preparata. Unguentum Acetatis Plumbi. Unguentum Subnitratis Hydrargyr. Unguentum Hellebori Nigri. Unguentum Picis Liquidæ.	
Edinburgh Pharmacopœia.	Supertartris Potassæ Impurus Tinctura Melocs Vesicatorij Tinctura Columbæ Tinctura Digitalis Tinctura Perri Muriatis Tinctura Hyoscyami Nigri Tinctura Rhei Palmati	Valerianæ Officinalis, Radix Zinci Sulphas Cupri Sulphas Vinum Tartritis Antimonfi Adeps Preparata Unguentum Acetatis Plumbi Unguentum Oxidi Hydrargyri Rubri	
Names in the New Pharmacopœia,	Potassæ Supertartras Abietis Resinæ Tinctura Lyttæ Capici Calumbæ Calumbæ Ferri Muriatis Humuli Tinctura Camphoræ Composita	Valerianæ Radix Zinci Sulphas Cupri Sulphas Liquor Antimonii Tartarizati Adeps Præparata Unguentum Hydrargyr. Præcip, Albi Ceratum Lyttæ Ceratum Lyttæ Ceratum Lyttæ Unguent. Hydrargyr. Nitrico Oxydi Unguent. Hydrargyr. Nitrico Oxydi	
Names in the Former London Pharmacopæia.	TARTARI Chrystalli Thus Tinctura Cantharides — Columbæ — Ferri Muriati Tinctura Opii Camphorata Tinctura Opii Camphorata	VALERIANA Sylvestris Vitriolum Album Vitriolum Antimonii Tartarizati Unguenrum Adipis Suillæ Unguenrum Adipis Suillæ Calc, Hydrargyr, Albi Cantharaids Cantharaids Centsææ Acctatæ Hydrargyri Nitratis Hellebori Albi Picis	



	PAGE	a weat of our as mental bit	1111
Abscess, common 8			PAGE 621
of the Lungs, 142			297
Psoas Muscle			
Abortions			297
	142	Appetite, Canine	617
Acidities in the Stomach of	010	Loss of	620
Adults	316	Ardor Urinæ	536
		Arthritis	172
Children		Ascarides	706
Acne, or Blotched Face		Ascites	489
Acute Rheumatism	189	Ovarii 477,	493
Adder, Bite of the	719	Asphyxia	783
Adynamiæ, Order	312	Asthma	364
Aerial Poisons	717	Atoms floating before the Eyes	325
Affection, Painful, of the Nerves	3	Atonic Gout	183
of the Face		Atrophia	438
Hypochondriac		Ablactatorum	803
After-pains		Lactantium	440
Agues		Aura Epileptica	335
Ague Cakes 4, 14, 158,			
Amaurosis	610	B	
Amenorrhœa	10000	Barbiers	311
Anaphrodisia			599
Anasarca		Bile, Obstruction of the	
Anchylosis		Preternatural Secretion of	
Angina Maligna		Vomiting of	398
Parotidæa		Biliary Calculi 599,	
Pectoris		Bite of the Adder	719
Fectoris	357	Cobra de Capello	
Tonsillaris	118	Snake	720
Trachealis	131	a Mad Dog	374
Animal Poisons		Moschetoes	722
Animation, Suspended	727	the Rattlesnake	719
Anorexia		the Viper and other ve	-
Aphtha Chronica	469	nomous Snakes 719,	
Infantum		Wasps	723

			1
Bladder, Acute Inflammation	PAGE	Cashanala	PAGE 95
of the	171	Carcinomatous Ulceration	
	111	Carcinomatous Olceration	017 674
ing, Induration, and Ulcera-		Cardialgia	317, 674 150
tion of the 172,	549	Cardins in the Hather	100
Bleeding from the Nose	960	Caruncies in the Urethra	552, 634
Bleeding from the Nose ————————————————————————————————————	519	Catarrhus	279
, rems, 5-24,	550	Genhalalaia	283
Blindness, Night	600	Cephalaigia	667
Blood, Involuntary Discharges	960	Chancres Challer Conceptions in C	534, 553
	264	Unalky Concretions in Go	outy
Vomiting of	967	Chicken Der	175, 181
Bloody Stools	986	Chicken Fox	226
		Chigre Chilblains	10-2
	500	Chinosanh	700
Blotches, Scorbutic	560	Chincough	
Brain Inflammation of the	100	Chalasa Manhua	636
Brain, Inflammation of the Breast, Cancer of the Inflammation of the Fe-	646	Cholera Morous	398
Inflammation of the Fe	040	Chorace Characti With	007, 041
male	759	Chorea Sancu VIII	339
Bronchitis	150	Chronic Inflammation of	ine
	661	Liver Bla	107, 100
Bronchocele Bubo, Pestilential	001	Bla	ader 542
			189
Phagedenic	550	Thrush	469
Venereal 537 Bulimia	, 009		ity 314
Bulimia Burns and Saalda	017	Clap Clavis Hystericus	536
Burns and Scalds	000		
C -		Cobra de Capello Snake,	200
		of the Colic, Bilious	720
Chabania AGianna			
Cachexia, Africana		Devonshire or Poict	
Aphthosa		Flatulent	388, 390
Cachexiæ, Class of		Hysteric	388, 390
		Comata, Order	297
Urinary		Conception, Imperfect	743
Cancer Call D. L. D. LOW		Concretions, Gouty	175, 177
			676
Chimney Sweep-			441
	and the second se	Pox	562
		Confluent Small-Pox	205
of the Eyes	645	Constipation, Obstinate	391
Lip	645	Consumption, Pulmonary	441
Nose		Nervous, or	
	, 649	phy	438
Pylorus		Contagion, Means for avoi	
Testicle		and destroying of 60,	
	, 658	TTT.	296, 778
		Continued Fevers	24
Canine Appetite		Simple Fever	24
Madness	374	Convulsions in Children	806

	PAG	-	PAGE
Convulsions, Hysterical		Diseases of Infants	781
in Pregnant Wo-		of Pregnancy	733
men		the Puerperal State	750
Cornea, Opacities of the		Distinct small Pox	205
Rupture of the	116	Dog, Bite of a Mad	374
Corpulence		Dolor Faciei Crucians	671
Costiveness	627	Dolorosi, Order	667
in Infants		Double Quartan	4
in pregnant Women			4
	735	Dracunculus	665
Cough, Whooping	350	Dropsy	477
Coup de Soleil	304	of the Belly	489
Cow-Pox		Brain	495
Cramp, different Species of the	342	Cellular Mem-	
in Hysterical Women	332	brane	478
in Pregnant Women	737	Chest	502
Cretinism	511	Ovaria	493
Croup	131	Tunica Vagina-	
Crustea Lactea in Infants	790	lis Testis	494
Cynanche Laryngæa	137		492
Maligna	123	Drowned Persons, Means for	
Parotidæa	122		727
Pharyngæa	138	Dry Belly-Ache	392
Tonsillaris			609
Trachealis	131	Dyscinesiæ, Order	721
Cystitis	171	Dysentery	286
the second s		Dysmenorrhœa	643
D		Dysorexiæ, Order	617
			314
Dance of St. Vitus	339	Dyspnœa 141, 149, 280,	364
Deafness	613	Dysuria 541,	629
Death Sudden, after Delivery	751	Piz Fr - Marmily Maria	
 Debility, Chronic	314	Е	
Defective Appetites, Order	617		
Deliquium Animi after Delivery	751	Ear, Pain in the	117
Dentition			117
Diabetes	407	Egyptian Ophthalmia, 105, 107,	114
Dyalyses, Order		Elephantiasis	577
		Emissions, Nocturnal	623
Diarrhœa in Adults	401	Limphy count	474
Infants	795	Emprosthotonos	343
Difficult Menstruation	643	Empyema 142,	
Difficulty of Breathing or Dys-		Encysted Dropsy 490,	493
pnœa 141, 149, 280,	364	Eneuresis 622,	
			153
		Ephemera Simplex	S
Digestion, Impaired		Ephidrosis	622
Dirt-eating		Epilepsia	\$32
		Epischeses, Order	627
		Epistaxis	260
Spine			315
			790
		1.114	

. . .

× -

LADEA 1	TO TH	IS DISEASES.	020
inplot stand ban Litt an	PAGE	The entriciality of	PAGE
Eruptions, Herpetic	692	Fluxes, with Pyrexia, Order	279
Miliary		Framboesia	573
		Frost-bitten	732
		Fundament, falling of the	802
		Fungus Hæmatodes	659
		Furious Madness	419
		Furor Uterinus	619
	6, 95		
Mercuriale	556		
Exanthemata, Order	205		
	622		, 601
Excoriations in Infants	787	Gangrene 8	
of the Nipples of		Hospital	94
Nurses		Gastritis	150
Eyes, Inflammation of the	104	Gastrodynia 319	-
and the second state of the second state		Gibraltar Fever	81
F		Giddiness or Vertigo	313
		Glands, Mesenteric, diseased	440,
Face, Cancer of the	645	AND A DESCRIPTION AND A DESCRI	531
Pimpled and Blotched	699	Gleet	552
Faciei Dolor Crucians	671	Globus Hystericus	328
Falling of the Fundament	802	Goitre	
Uterus	779	Gonorrhœa Dormientium	623
False Appetite	.617		536
Pains in Pregnant Women	1 738	Wome	n 538
Fainting 313	, 733	Gout	172
Febrile Diseases	1	Atonic 172, 176	, 183
Fever, Gibraltar		Misplaced 172	
Hectic 3		— Regular 172	
Inflammatory		Retrocedent 172, 176	
Intermittent			, 177
Miliary		Gravel and Stone	676
Milk		Green Sickness	636
		Gripes in Infants	792
Puerperal		Guinea Worm	665
Putrid or Malignant		Gum, Red, in Infants	790
Remittent		Yellow, in ditto	786
of Infants			704
Scarlet		Serena	610
Secondary of Small Pox			
Simple continued	24	H	
	62	States in the state in the second	
		Hæmaturia	269
		Hæmatemesis	267
Fevers, Different Species of		Hæmoptysis	264
Eruptive		Hæmorrhagiæ, Order	260
Fish, Poisonous		Hæmorrhois	275
Fistula in Ano, Incipient	315	Hair, Plaited, or Plica Polonica	
Flatulency in Adults			667
Infants		Head-ach with Plethora in Preg	
Floodings in Pregnant Women			
Fluor Albus			734
Flux or Dysentery	286	Head, Giddiness in the	313

Harring D'Coultr of		GE	Infants, Livid and Black Colour
Hearing, Difficulty of Heart-burn		2.4	
in Prognant	No-		of, on Birth 786 Infantile Erysipelas 97, 788
men	733. 73	35	
men Hectic Fever Hemiplegia	3. 44		Infection, how to avoid and de-
Hemiplegia	30		stroy 60, 243, 250, 296, 778
Hemorrhage from the An	us 21	75	Inflammation, different Species
Lu	nos 26	4	of 2k
No	se 26	50	Erysipelatous 85, 95
Pe	nis 54	12	Phlegmonous 85, 86
	543. 55	50	terminating in
Sto			
Tite	74	0	Adhesion or
Hernia, Strangulated Hernes	15	57	Gangrene 87, 91
arothon	1 1 1 1 1 1 1 1 1 1 1 1 1 1 1 1 1 1 1	1.12	
Hiccups	35		Resolution 87, 89
in Infants			terminating in
Hip Joint, Diseases of the	185, 197	7,	Scirrhus 87, 95
TT. 1110	19	19	terminating in
Hospital Gangrene		4	Suppuration 87, 90
Hydatids			of the Bladder 171
Hydrocele			Brain 100 Female
Hydrocephalus Hydrometra			
Hydrometra Hydrophobia	477, 49	2	
Spontaneous	01		
Hydrops	47		150
Hydro-thorax			Ear 117
Hypochondriasis			
Hysteria			Heart 150
in Pregnant Wom			
Hysteritis	172, 76	2 .	
		-	
I			
A CONTRACT OF A CONTRACT OF		-	
Icterus			
Infantum	780		dium 150
Iliac Passion			in Perineo 641
Impetigines, Order			of the Perito-
Impetigo Impotency	698		neum 172, 705
Incipient Phthisis	620	0 -	
Incontinency of Semen			Pleura 138
Urine			Prostate
Incubus or Night Mare	622, 738		Gland 542
Indigestion or Dyspepsia	431	h -	Spleen 167
Infanticide, Cantions to be	oh- 514	r -	Spongoid 659 of the Stomach 150
served in giving eviden	ce on 793	1	
Infants, Diseases of	781		
1.71	101		-543, 546

	PAGE		PAGE
Inflammation of the Throat		Leucorrhœa, how distinguished	A REAL PROPERTY OF A
Womb		from Gonorrhœa 539	
		Lip, Cancer of the	645
Inflammatory Fever		Lithiasis	676
Sore Throat	118	Liver, Acute Inflammation of	f
Influenza		the 157	
Inoculation for the Cow Pox	226	Chronic, Do. 157	
Measles		Suppuration in the	
Plague	253	Livid Colour of Infants	786
Small Pox	216	Local Diseases, Class of	609
Insanity	418	Lochia, Immoderate Discharge	3
Intermittent Fevers	3	, of the	752
Intestines, Inflammation of the	153	Suppression of the	752
Intumescence of the Lower Ex-	- set	Locked Jaw	343
tremities in Lying-in Women	756	in Infants	796
Intumescentiæ Order 472,	, 510	Longings in Pregnant Women	733
Intus-susceptio		the standard at an anni laurale -	735
Involuntary Discharges of Blood	d,	Looseness	401
Order		in Infants	795
Discharge of Urine	622,	Loss of Appetite	620
ana		Strength	314
Emission of Semen	623	Low Spirits or Vapours	622
Irregular Gout 172, 176, Ischuria 541,	183	Lues Venerea	562
Ischuria 541,	, 629	Lumbago 197	, 203
Ischias, or Disease of the Hip			148
Joint		Inflammation of the	141
ch		Hemorrhage from the	264
Itchings in Pregnant Women	737		414

J

Jaundice in Adults	599		
Infants	786	Madness	418
Pregnant Women	738	Canine	374
Jaw, Locked	343	Mal D'Estomach or Dirt-eating	467
in Infants		Malignant Fever	51
A REAL PROPERTY AND A REAL		Sore Throat	123

K

Kidney, Inflammation of the Stone in the 168, King's Evil

L

LactumenMeans for preserving the HealthLarynx, Inflammation of the790 of Europeans in Warm Cli-Laugh, Sardonic342 Means for preserving the HealthLepra Mercurialis556 of Seamen on board of ShipsLeprosy581 Means for ResuscitationLethargy304 Measles

Μ

099		
786	Madness	418
738	Canine	374
343	Mal D'Estomach or Dirt-eating	467
	Malignant Fever	51
	Sore Throat	123
	Mammæ, Inflammation of the	
	Female	753
168	Mania	418
676	Marcores, Order	438
	Means for obviating Infection,	
	and destroying Contagion	60
	243, 250, 296,	778
	Means for preserving the Health	1
790	of Europeans in Warm Cli	
137		81
342	Means for preserving the Health	1
556	of Seamen on board of Ships	591
	Means for Resuscitation	727
	Manalos	997

12.23 ······	PAGE	PAGE
Manalas Incompation for the	and the second sec	Night Mare, or Incubus 437
Measles, Inoculation for the		Nipples, Excoriation and Ul-
Meconium, Retention of the	419	
Melancholia		Nocturnal Emissions 623
Menorrhagia Menses, Immoderate Flow of		Nodes, Venereal 563, 569
	271	Nodocities, Gouty 175, 181
the Interruption of the		Nose, Cancer of the 645
Retention of the		— Hemorrhage from the 260
Suppression of the		Nostalgia 467
Menstruation, Cessation of		Nyctalopia 609
Difficult		Nymphomania 619
Mercurial Course, Rules to be	010	inj mpholitaina oro
observed during a	564	0
Mercurial Erythema	556	Lot a local for an in the second second
Mesenteric Glands, Diseased		Obesitas, or Corpulence 472
State of the	440	Obstipatio 627
Miliary Fever		Obtructed Perspiration 279
Eruptions in Lying-in		Obstruction in the bowels 392
Women	755	of the Menses 635
Milk Fever		
Mineral Poisons		nal 538, 548
Miscarriages		Odontalgia 669
		Œdematous Swellings in the
Monsters		Extremities 478
Morbilli		in Preg-
Mort de Chien	400	nant Women 783, 737
Mortification, Inflammation ter-		Opacities of the Cornea 113
minating in		Ophthalmia, Common 104
Mortification of the Feet and		Egyptian 105, 107,
Toes	93	114
Buttocks		Purulenta of In-
and Nates	436	fants 106, 111, 804
Mucus, how distinguished from		Scrofulus 112, 517
	416	Syphilitic 105, 563,
Mumps	122	570
Muscæ Volitantes	235	Tarsi 111, 112,
Moschetoes, Bites of	722	Opisthotonos 343
and another a		Otitis 117
N		Ovaria, Dropsy of the 477, 493

Nausea and Vomiting in Preg-P nant Women 733 Negro-Cachexy 467 Pain in the Bowels 388 Nephritis 168 — Ear 117 Nervous Consumption 438 — Head 40 — Stomach 667 ------ Fever, or Typhus ------ Head-ach 319, 674 322, 328 Painful Affection of the Nerves Nettle Rash 259 of the Face 671 Neuralgia 671 Pains, After, in Lying-in Women 751 Neuroses, Class 297 — Gouty 609 — Rheumatic 172 Night Blindness 189

Pains, Venereal	PAGE	Damin	PAGE
Palpitations	362		394
Palsy	905		226
Paracusis			220
Paralysis			205
			226
Paraplegia 537,			562
Passion, Iliac	303	Pregnancy, Diseases attendant	-
Pemphigus	391		733
	200	Profluvia, Order, or Fluxes with	11
	549	Pyrexia	279,
Hemorrhage from the	542	Prolapsus Ani	802
Pericarditis 043,			779
The second se	150	Prostate Gland, Diseased State	1. 11
Peristaltic Motion, Inversion of	001	of the 542, 629, 634,	
the N d			695
Peripneumonia Notha	149		739
Vera			769
Perineum, Tumour in the			137
Peritoneum, Inflammation of		State, diseases of the	750
the 172,	705		441
Pernio	705		401
Pertussis	350		398
Pestis	245	Purulent Ophthalmia of Infants	106
Phagedenic Ulcerations 555,	561	111,	
interesting and	570	Pus, how distinguished from	
Pharynx, Inflammation of the	138	Mucus 91, 2	416
Phlegmasiæ, Order	84	Putrid Fever	51
Phlegmatia Dolens Puerpera-			123
rum		Pylorus, Scirrhosity of the 152,	314
Phlegmon	86	Pyrexiæ, Class	1
Phrenitis	100	Pyrosis 319,	356
Phthisis Pulmonalis	441	advise a second and the second s	
Phymosis 537,	540	Q	
Pictonum Colica	392	Sea The sea of the sea	
Piles	275	Quartan Ague	4
			4
Pimpled Face	699		
Plague	245	R	
Inoculation for the	253		
Mode of preventing the	250	Rabies	374
Plica Polonica	585	Rachitis	510
Pleuritis	138	Rash, Nettle	259
Pneumonia			790
			719
Podagra		Regular Gout 172,	174
Poisons in general		Remittent Fever	18
— Aerial			798
———— Animal		Resolution, Inflammation termi-	
——— Mineral	710		87
Vegetable		Restlessness in Pregnant Wo-	
Polysarchia	472		737
- ory set ound	OF T	and the second s	

The strange for	PAGE 727	Scirrhus of the Testicle 645,	PAGE 648
Resuscitation, Means for Retention of the Meconium in		Womb	647
	786	Scorbutic Eruptions	599
Infants Menses		Scorpions, Bite of	723
Detrouglant Gout 172, 176.	186	Scrofula	517
Refrozented Uterus 736.	750	Scrotum, Cancer of the 645, 649,	658
Rheumatism	189	Scurvy	588
Rickets		Mode of preventing the	591
Ring Worms	698	Semen, Nocturnal Emissions of	
Risus Sardonicus		the	723
LISUS DIL UOITOUS		Serous Apoplexy	297
nose, or on minory s and		Serpents, Bite of Venomous	719
Rubeola		Shingles	97
Rules for avoiding Infection,		Sibbens	572
and destroying Contagion	60,	Sight, Dimness of	610
243, 250,		Simple Continued Fever	24
Rules to be observed by Euro-			350
peans in warm Climates for			205
the prevention of Diseases	81		216
Rules to be observed during a		Snake, Bite of the Rattle	719
Mercurial Course 564,	566		719
Rules for keeping Seamen heal-		Sphacelus	87
thy on board of Ships, and		Spongoid Inflammation	659
for preventing the Scurvy	591		
for preventing the bourty		Spasmi, Order	327
S			392
Alar - Line - Constant de			264
St. Anthony's Fire 85	. 95	Splenitis	167
		Sprains	675
		Sore Throat, Inflammatory	123
Salivation, how to avoid		Putrid	123
how to promote			149
			621
		Stomach, Inflammation of the	150
Sarcoma		———— Pain in the 319,	674
Medullary		Cramp in the	332
Sardonic Laugh		Gout in the 172,	
Scalled Head		Stones, Biliary 599,	
Scalds and Burns		— Urinary	676
Scarlet Fever		Strabismus	621
Means for pre-			157
venting the Contagion of			629
		Strictures in the Urethra 538,	
		Styes on the Eyelids	104
of the Liver		Suppuration, Inflammation ter-	
Female Breast	645	minating in	87
		in the Liver	164
Prostate Gland	539	Suppression of the Lochia	752
A lostate Gland	640	Menses	641
		Urine by	OTA
			, 676
opicen	14	Graver 023,	, 0.0

	PAGE		PAGE
Suppression of the Urine by		Typhus, Gravior	51
Inflammation 171,	629	Icterodes	62
Urine by Spasm		Mitior	40
and the second second second	633		
the Urine by		U	
Stricture 538,			
Urine in Preg-			123
nant Women		Prostate Gland	542
Suspended Animation			787
			1-
Swelling of the Lower Extremi			, 569
ties in Lying-in Women		Ulcers, Obstinate	684
same in Preg-		Ulcerations, Carcinomatous	644
		Phagedenic	555
in Perineo		Urethra, Strictures in the 538	, 548
Swine Pox		Urinary Calculi	676
Syncope	313	Urine, Bloody	269
Anginosa	357	Difficulty in voiding 538	
Synocha	36		, 629
Synochus	24	Involuntary flow of 622	, 738
Biliosa	3	Muco-purulent 171, 172,	270,
Syphilis	533	537	, 542
of Infants	809	Scalding in making	536
			1
Т		629	, 676
		Inflam	-
Tabes	438	mation 171	. 629
Tabes Tænia, or Tape Worm	438 706	mation 171	. 629
		mation 171	. 629
Tænia, or Tape Worm	706 804	mation 171	, 629 552,
Tænia, or Tape Worm Teething	706 804 286 706	mation 171 Spasm Urticaria Uterinus, Furor	, 629 552, 633
Tænia, or Tape Worm Teething Tenesmus Teres	706 804 286 706	mation 171 Spasm Urticaria Uterinus, Furor	, 629 552, 633 259
Tænia, or Tape Worm Teething Tenesmus Teres Tertian Ague	706 804 286 706 4	mation 171 Spasm Urticaria Uterinus, Furor Uterus, Cancer of the	, 629 552, 633 259 619
Tænia, or Tape Worm Teething Tenesmus Teres Tertian Ague Testicle, Scirrhus of the 645,	706 804 286 706 4 648	mation 171 Spasm Urticaria Uterinus, Furor Uterus, Cancer of the Dropsy of the 477	, 629 552, 633 259 619 647
Tænia, or Tape Worm Teething Tenesmus Teres Tertian Ague Testicle, Scirrhus of the 645, ————————————————————————————————————	706 804 286 706 4 648	mation 171 Spasm Urticaria Uterinus, Furor Uterus, Cancer of the ————————————————————————————————————	, 629 552, 633 259 619 647 , 492 779
Tænia, or Tape Worm Teething Tenesmus Teres Tertian Ague Testicle, Scirrhus of the 645, ————————————————————————————————————	706 804 286 706 4 648 546	mation 171 Spasm Urticaria Uterinus, Furor Uterus, Cancer of the —— Dropsy of the 477 —— Falling of the —— Inflammation of the 172	, 629 552, 633 259 619 647 , 492 779 2, 762
Tænia, or Tape Worm Teething Tenesmus Teres Tertian Ague Testicle, Scirrhus of the 645, ————————————————————————————————————	706 804 286 706 4 648 546 342	mation171SpasmUrticariaJuterinus, FurorUterus, Cancer of the171Dropsy of the477477Falling of theInflammation of the 172Retroversion of the 736	, 629 552, 633 259 619 647 , 492 779 2, 762
Tænia, or Tape Worm Teething Tenesmus Teres Tertian Ague Testicle, Scirrhus of the 645, ————————————————————————————————————	706 804 286 706 4 648 546 342 692	mation171SpasmUrticariaSpasmUterinus, FurorUterus, Cancer of theDropsy of the477Falling of theFalling of theInflammation of the 172Retroversion of the 736Scirrhosity of the	, 629 552, 633 259 619 647 , 492 779 2, 762 5, 750
Tænia, or Tape Worm Teething Tenesmus Teres Tertian Ague Testicle, Scirrhus of the 645, ————————————————————————————————————	706 804 286 706 4 648 546 342 692 118	mation 171 Spasm Urticaria Uterinus, Furor Uterus, Cancer of the Dropsy of the 477 Falling of the Inflammation of the 172 Retroversion of the 736 Scirrhosity of the Varicella	, 629 552, 633 259 619 647 , 492 779 2, 762 , 750 647
Tænia, or Tape Worm Teething Tenesmus Teres Tertian Ague Testicle, Scirrhus of the 645, ————————————————————————————————————	706 804 286 706 4 648 546 342 692 118 469	mation171	, 629 552, 633 259 619 647 , 492 779 2, 762 , 750 647
Tænia, or Tape Worm Teething Tenesmus Teres Tertian Ague Testicle, Scirrhus of the 645, ————————————————————————————————————	706 804 286 706 4 648 546 342 692 118 469 800	mation 171 Spasm Urticaria Uterinus, Furor Uterus, Cancer of the Dropsy of the 477 Falling of the Inflammation of the 172 Retroversion of the 736 Scirrhosity of the Varicella	, 629 552, 633 259 619 647 , 492 779 2, 762 5, 750 647 226
Tænia, or Tape Worm Teething Tenesmus Teres Tertian Ague Testicle, Scirrhus of the 645, ————————————————————————————————————	706 804 286 706 4 648 546 342 692 118 469 800 671	mation171	, 629 552, 633 259 619 647 , 492 779 , 762 , 750 647 226 738
Tænia, or Tape Worm Teething Tenesmus Teres Tertian Ague Testicle, Scirrhus of the 645, ————————————————————————————————————	706 804 286 706 4 648 546 342 692 118 469 800 671 694	mation171	, 629 552, 633 259 619 647 , 492 779 2, 762 5, 750 647 226 738 205
Tænia, or Tape WormTeethingTenesmusTeresTertian AgueTesticle, Scirrhus of the 645,——Inflammation andSwelling of the 537, 543,TetanusTettersThroat, Inflammation of theThrush, Chronic——in InfantsTic DouloureuxTinea CapitisTongue, Cancer of the 649,	706 804 286 706 4 648 546 342 692 118 469 800 671 694 658	mation 171 Spasm Urticaria Uterinus, Furor Uterus, Cancer of the ————————————————————————————————————	, 629 552, 633 259 619 647 , 492 779 2, 762 , 750 647 226 738 205 220
Tænia, or Tape WormTeethingTenesmusTeresTertian AgueTesticle, Scirrhus of the 645,——Inflammation andSwelling of the 537, 543,TetanusTettersThroat, Inflammation of theThrush, Chronic——in InfantsTic DouloureuxTinea CapitisTongue, Cancer of the 649,Tooth-ach	706 804 286 706 4 648 546 342 692 118 469 800 671 694 658 669	mation 171 Spasm Urticaria Uterinus, Furor Uterus, Cancer of the Dropsy of the 477 Falling of the 477 Falling of the 477 Retroversion of the 172 Retroversion of the 736 Scirrhosity of the Varicella Varicose Veins in Pregnant Women Variola Variola Variola Vegetable Poisons Venereal Disease	, 629 552, 633 259 619 647 , 492 779 , 762 , 750 647 226 738 205 220 715
Tænia, or Tape Worm Teething Tenesmus Teres Tertian Ague Testicle, Scirrhus of the 645, ————————————————————————————————————	706 804 286 706 4 648 546 342 692 118 469 800 671 694 658 669 734	mation 171 Spasm Urticaria Spasm Uterinus, Furor Uterus, Cancer of the — Dropsy of the 477 — Dropsy of the 477 — Falling of the 477 — Scirrhosity of the 736 786 — Scirrhosity of the 786 Varicella Varicose Veins in Pregnant Women Variola Variola Variola Venereal Disease — — in Infants	, 629 552, 633 259 619 647 , 492 779 2, 762 , 750 647 226 738 205 220 715 533 809
Tænia, or Tape WormTeethingTenesmusTeresTertian AgueTesticle, Scirrhus of the 645,—Inflammation andSwelling of the 537, 543,TetanusTettersThroat, Inflammation of theThrush, Chronic——in InfantsTic DouloureuxTinea CapitisTongue, Cancer of the 649,Tooth-ach—in Pregnant WomenTrichoma	706 804 286 706 4 648 546 342 692 118 469 800 671 694 658 669 734 585	mation 171 Spasm Urticaria Uterinus, Furor Uterus, Cancer of the ————————————————————————————————————	, 629 552, 633 259 619 647 , 492 779 2, 762 , 750 647 226 738 205 220 715 533 809
Tænia, or Tape Worm Teething Tenesmus Teres Tertian Ague Testicle, Scirrhus of the 645, ————————————————————————————————————	706 804 286 706 4 648 546 342 692 118 469 800 671 694 658 669 734 585 343	mation 171 Spasm Urticaria Uterinus, Furor Uterus, Cancer of the Dropsy of the 477 Falling of the 477 Falling of the 477 Retroversion of the 179 Scirrhosity of the 736 Scirrhosity of the 736 Varicella Varicose Veins in Pregnant Women Variola Variola Variola Vegetable Poisons Venereal Disease in Infants Venery, uncommon Desire for, in Women	, 629 552, 633 259 619 647 , 492 779 , 762 , 750 647 226 738 205 220 715 533 809
Tænia, or Tape Worm Teething Tenesmus Teres Tertian Ague Testicle, Scirrhus of the 645, ————————————————————————————————————	706 804 286 706 4 648 546 342 692 118 469 800 671 694 658 669 734 585 343 671	mation 171 Spasm Urticaria Uterinus, Furor Uterus, Cancer of the Dropsy of the 477 Falling of the 477 Falling of the 179 Retroversion of the 179 Scirrhosity of the 736 Scirrhosity of the 736 Scirrhosity of the 736 Varicella Varicella Varicose Veins in Pregnant Women Variola Variola Variola Variola Venereal Disease in Infants Venery, uncommon Desire for, in Women Vermes	, 629 552, 633 259 619 647 , 492 779 2, 762 7 762 7 762 7 762 7 762 7 762 7 762 7 750 647 226 7 38 205 220 7 15 5 33 809 619 7 06
Tænia, or Tape Worm Teething Tenesmus Teres Tertian Ague Testicle, Scirrhus of the 645, — Inflammation and Swelling of the 537, 543, Tetanus Tetters Throat, Inflammation of the Thrush, Chronic — in Infants Tic Douloureux Tinea Capitis Tongue, Cancer of the 649, Tooth-ach — in Pregnant Women Trichoma Trismus — Dolorificus — Nascentium	706 804 286 706 4 648 546 342 692 118 469 800 671 694 658 669 734 585 343 671 796	mation171SpasmUrticariaUterinus, FurorUterus, Cancer of the——Dropsy of the477—Falling of the—Inflammation of the 172—Retroversion of the 736—Scirrhosity of theVaricellaVaricose Veins in PregnantWomenVariolaVariolaVegetable PoisonsVenereal Disease——in MomenVermesVermesVermesVerrucæ, Syphiliticæ 538, 547	, 629 552, 633 259 619 647 , 492 779 2, 762 7 762 7 762 7 762 7 762 7 762 7 762 7 750 647 226 7 38 205 220 7 15 5 33 809 619 7 06
Tænia, or Tape Worm Teething Tenesmus Teres Tertian Ague Testicle, Scirrhus of the 645, ————————————————————————————————————	$\begin{array}{r} 706\\ 804\\ 286\\ 706\\ 4\\ 648\\ 546\\ 342\\ 692\\ 118\\ 469\\ 800\\ 671\\ 694\\ 658\\ 669\\ 734\\ 585\\ 343\\ 671\\ 796\\ 644\\ \end{array}$	mation 171 Spasm Urticaria Uterinus, Furor Uterus, Cancer of the Dropsy of the 477 Falling of the 477 Falling of the 179 Retroversion of the 179 Scirrhosity of the 736 Scirrhosity of the 736 Scirrhosity of the 736 Varicella Varicella Varicose Veins in Pregnant Women Variola Variola Variola Variola Venereal Disease in Infants Venery, uncommon Desire for, in Women Vermes	, 629 552, 633 259 619 647 , 492 779 , 762 , 750 647 226 738 205 220 715 533 809 619 706 , 570

Varianian Eruntian	PAGE 256	Water in the Uterus	PAGE 492
Vesicular Eruption		Weakness, Chronic	314
Viper, Bite of the		Weaning-Brash	
· ACTIVAL ······		Whites	803
Vitus's, St. Dance of		and the second se	623
Vomiting of Blood		how distinguished	
in Pregnant Women		Gonorrhœa	539
and Purging		Whooping Cough	350
in Infants		Womb, Cancer of the	647
Voracious Appetite	617	Dropsy of the	477, 492
		Falling of the	779
W		Inflammation of the	172, 762
<i>P</i>		Scirrhosity of the	647
Walcheren Fever	17	Worms	706
Warts, Venereal 538, 547	7, 570	Guinea	665
Wasps, Bites of		Ring	698
Wasting of the Body, or Atroph			
Water-Brash 319	and the second s	Y	
in the Abdomen	and the second second second	And the state of the	
Cellular Mem-		Yaws	573
brane		Yellow Fever	62
Chest		Means for p	
———— Head		venting the	81
		Gum in Infants	
Scrotum		Guni in Iniants	786
- Derotum	494		

THE END.

٠

APPENDIX.

BY DAVID HOSACK, M. D.

Observations on Fever.

F ROM the earliest period to the present day, the subject of fever, more than any other disease to which the human frame is liable, has received the attention of physicians. Yet, looking into our obituaries, we find that fever and febrile diseases still constitute the great outlets to human life, and are at this day almost as fatal as they were in the time of Sydenham, who calculated that fevers, properly so called, make up nearly two-thirds of the diseases which prove fatal to mankind, and that eight out of nine of all who die are cut off by febrile complaints. However minutely, therefore, we may be acquainted with the symptoms of fever in its various forms and stages; however extensive may be our knowledge of its predisposing and exciting causes, we certainly are very deficient in our acquaintance with the proximate cause of fever, or its treatment would be more distinctly defined in its various stages, than it appears to be in any of the great practical works that have fallen under our notice. Whence, then, has arisen the discordant, and, we may almost say the empirical practice, that fills the pages of the best writers on fevers, and that are even to be found in the truly valuable works of Boerhaave, Cullen, Fordyce, Wilson, and others? We answer; it is in a great degree ascribable to the local views of the animal economy to which some of those writers have been limited by their own hypotheses, and which practitioners relying upon the authority of great names have hastily adopted.

Boerhaave's exclusive attention to the humoral pathology gave him necessarily but a limited and partial view of the nature of fever, and its operations upon the various parts of the animal economy; he, consequently, neglected all those indications in the treatment, that a more extensive view of the *nervous system*, as taken by Hoffman and Cullen, would have pointed out. But his successor Cullen, on the other hand, by avoiding Scylla ran on Charybdis. The nervous system, according to his view, had been too much neglected; but in restoring it to its merited notice, he again, in a great degree, lost sight of all the other parts of the human frame, pronouncing the *humoral pathology* in particular a creation of the imagination, and in its application to practice altogether hypothetical.*

The still more recent writings of Brown, Beddoes, Darwin, Girtanner, Clutterbuck, Rush, and others, have been too successful in spreading these partial views of the human structure, and, consequently, limited pathology of the diseases to which it is liable. Even the learned and elaborate work of Wilson is calculated to diffuse the same erroneous doe-

> * See preface to his First Lines. 105

trines; nor is the more independent and philosophical Fordyce altogether exempt from this charge, although he professes to be totally guided by facts, regardless of hypotheses. Fever, in the opinion of the writer of these remarks, is a disease of the whole system; it appears no less in all the faculties of the mind than in all the functions of the body ; it shows itself in every organ of our frame, and affects every nerve and fibre of the system; the absorbing, the circulating, and excreting systems of vessels, are all affected by it; it shows itself in all the various fluids of the body as well as in the solids; in a word, it is omnipresent; it has no one pathognomonic symptom, but is constituted by a concourse of symptoms, and these variously combined in the various forms that fever assumes, depending upon the causes from whence it proceeds, and the condition of body in which it occurs. If this view of the subject be correct, it will necessarily lead the physician to more extensive principles of practice ; it will lead him, at the bed-side of the patient, to pay due regard to the neryous system, the phenomena it exh bits, and the indications thence arising : but at the same time it will lead him to notice the changes which may be induced in the secretions and excretions, and the circulating mass from whence they proceed. We offer these remarks for the purpose of calling the attention of the reader to the too long neglected pathology of the fluids :# at the same time that we invite the attention of the practitioner to some points of practice, not in our opinion sufficiently attended to in the treatment of fevers. It is proper here to remark, that, when speaking of fevers, we have in view the continued type of fevers properly so called, not referring to the phlegmasiæ or other pyrexious diseases; yet, in many instances, the principles we wish to inculcate, and the practical deductions thence arising, will be no less applicable in the typhoid state of many of the phlegmasiæ, and other febrile diseases, than they are to the advanced stage of typhus fever itself.

It will be acknowledged, that fever cannot long continue without inducing debility in the heart and arteries, in common with all the other parts of the system, and that the sensibility to impressions must be proportionally increased. They are, consequently, predisposed to be more readily acted upon even by the natural stimuli of the system; the heart and vessels are accordingly excited to preternatural frequency, even operated upon by the blood and other fluids of the system in their natural and healthy condition, as we see daily illustrated in the progress of all fevers, and in convalescence from fever : We contend that fever, long continued, not only wastes the power of the solids, rendering them more irritable, but by the derangement in the functions and excretions, perhaps by the action of the blood-vessels themselves upon their contents, and especially by the retention of those materials which should have been thrown out of the system as noxious, which in health are constantly ejected, the circulating fluids become changed and vitiated, and thereby become additional sources of irritation to the heart and arteries, whose susceptibility of impression, as we have just observed, is also morbidly increased. From this view of the more irritable state of the circulating system, and the vitiated condition of the fluids, we infer, that unless by some salutary power inherent in the system itself, or by some means suggested by art, the greater irritability of the whole system, and of the heart and arteries in particular, be diminished, or the morbid changes induced in the fluids they circulate, be counteracted, these causes of fever, mutu-

* See Dyckman, on the Pathology of the Fluids, and the review of the same Dissertation in the Amer. Med. and Phil. Reg. vol. 4.

APPENDIX.

oily operating upon each other, must increase, and fever be continued until the vital principle itself be totally expended. How far, then, we ask, is the attention of physicians directed to these two cardinal objects, in the treatment of the advanced stage of fevers ? how far is their practice calculated either to impart vigour to the system, and thereby to lessen the morbid sensibility of the nervous and moving fibre, or to counteract the septic tendency of the circulating fluids which obtains in most fevers of the continued type ?

Are we not hereby led to condemn that indiscriminate and long continued use of the debilitating evacuants, usually prescribed at this advanced period of fevers and febrile diseases, in as far as they are calculated to add to that waste of excitement, and that very vitiation, to which we have referred ? Is not the abstinence, too, usually enjoined by physicians in the typhoid stage of fever, for the same reasons, no less to be reprobated ? Are we not led, upon the same principle, to condemn the prescription of camphor, musk, opium, digitalis, and other powerful sedatives, so frequently directed in this stage of fever? We refer to the ordinary mode and quantity in which these narcotics are administered in fevers, by the greater part of practitioners; and who, forsooth, by a strange misnomer, denominate them slimulants !*

The indiscriminate practice of purging, as advised in typhus fevers by Dr. Hamilton,+ of Edinburgh, is, in our opinion, no less dangerous by the debility it induces, and is not prescribed with sufficient caution by that distinguished practitioner, for whose opinions and practice, on most occasions, we entertain, and beg leave to express, our highest respect. Even the long-continued exhibition of the various preparations of mercury and antimony, is, in the opinion of the writer, a no less dangerous and fatal practice in this advanced stage of fever. On the contrary, if the views we have taken be correct, after the indications which arise in the first stage of continued fevers have been fulfilled, in the means of accomplishing which most physicians are agreed; after the necessary evacuations by the lancet and other depleting means have been made, which are frequently called for, both in the invasion and in the progress of fever; after the stomach and bowels have been cleansed, and due attention has been paid to the no less important function performed by the skin, our attention should next be given to the two following objects, and which the practitioner should never lose sight of when the typhoid state of fever has actually arrived : 1st. To preserve the natural powers of the system, and carefully to guard against every further waste of excitement; 2d. By suitable antiseptic nourishment, and other means, including external applications as well as internal remedies, to preserve the circulating fluids from those morbid changes to which they constantly and rapidly tend in all fevers of the continued type, especially in those arising from contagion, which, in a peculiar manner, depresses and exhausts the vital powers. In this advanced or typhoid state of fever, characterized by a disturbed state of the brain and nervous system, showing itself in delirium, watchfulness, or irregular and interrupted sleep, frequent sighing and subsultus tendinum ; attended with an increased but feeble circulation, hurried and irregular respiration, with its usual consequences, an increased heat of the body and dryness of the surface; characterized also, by a deranged

* For the evidence of the sedative effects of opium, see Dr. Bard's Inaugural Dissertation, Edinburgh, 1765; Monroe's Experiments on opium; see also the late important ob-servations of Orfila on Poisons.

† See his valuable work on the use of Purgatives.

state of the secretions and excretions, exhibiting themselves in an offensive breath, turbid urine, frothy and offensive discharges from the bowels, a foul sordes about the teeth and gums, discoloured lips, and a brown or a black state of the tongue; and, perhaps, added to these, a cadaverous and offensive smell of the whole body ; in this condition of the system, the means of fulfilling the indications before mentioned, are, 1st, To supply the patient with the most powerful stimuli both diffusible and permanent : viz. the volatile alkali, æther, wine,* wine whey, porter, yest, bark, Virginia snake-root, bitters, and the mineral acids, preferring each or either of these according to the peculiar circumstances of the case. We are aware that this practice is reprobated by many physicians as improper in this state of excitement, whatever may be the stage of the disease, or the circumstances that may have induced it. This leads us to observe that many physicians are not sufficiently attentive to discriminate between the simple excitement of the early stages of fever, which is characterized by the symptoms of inflammatory action and is kept up by considerable vigour of the system; and the complicated excitement, which appears when the powers of life are greatly exhausted, and the disease has been long protracted. A corresponding want of discrimination appears in their practice; they, therefore, condemn in the last stage those means of excitement which are injurious in the first; and they approve in the last the continuance of the same depleting and debilitating means that have been found useful in the first : what ! say they, administer wine, bitters, or bark in this quickened circulation attended with a hot and dry skin? We answer, that in such typhoid state of body, in this exhausted state of the vital powers, the remedies that have been enumerated are among the most effectual means of reducing that very heat of skin, and of diminishing that increased excitement of the whole system, which, as we have before remarked, are frequently ascribable to the morbid sensibility of the heart and vessels to their vitiated contents; and that this sensibility being counteracted, the circulation is necessarily reduced in frequency, the respiration becomes less hurried, and that the heat of the system, which is ever in proportion to the circulation and rapidity of respiration, is, consequently diminished.

But, 2dly, We should be no less attentive to the state of the fluids than we are to counteract the morbid excitement of the solids: with this view, attention should be daily given to the bowels for the purpose of evacuating their offensive contents, especially of the lower tract of the intestinal canal; for these malcontents being retained, not only in some instances become the sources of irritation to the intestines themselves, producing diarrhea, but by their return into the mass of circulating fluids, which are thus rendered still more malignant, they necessarily constitute fresh sources of febrile excitement. Evacuations from the bowels, however, are not to be obtained at that expense of the powers of the whole system, which the means recommended by Dr. Hamilton are calculated to produce; on the contrary, at this advanced period of fever, we should just as readily think of putting a lancet into the patient's arm as emptying his bowels by the active purges he has directed : these, too, we suppose to have been already administered in the first stages of the disease. Enemata, or at most, the occasional use of small doses of rhubarb and magnesia, or some other mild aperient, are only, in our opinion,

* The reader will find some pertinent practical remarks on the quantity of wine which may be safely and advantageously administered in this stage and character of fever, in Moore's Med. Sketches, p. 13, 509, 517, &c.

APPENDIX.

admissible at this period of the disease. For the united purposes of preserving the surface in a perspirable state, of diminishing its temperature when excessive, and of removing the offensive materials which are excreted by the skin and constantly accumulated upon it, the body should be regularly cleansed once or twice in the day, by ablutions of vinegar and water, which should be applied either tepid or cold, according to the temperature of the body;* and should the skin remain dry, after such ablutions have been made, fomentations of vinegar and water applied to the extremities, and steadily persisted in, are among the most effectual means of relaxing the surface, at the same time that they are calculated to allay much of that distressing restlessness which attends this stage of the disease. Upon the same principle of correcting the state of the fluids, the nourishments directed should be exclusively of the vegetable kind, as best calculated to resist that putrescent tendency which manifests itself in this state of body ; for this purpose, arrow-rool, sago, tapioca, Indian or oat-meal gruel, rendered palatable by the plentiful addition of wine, and some of the most grateful aromatics, should be hourly administered in this exhausted state of the system. The bedding and the dress of the patient, especially if he wears flannel next the skin, which is the preferable clothing in this form of fever, should also be frequently renewed. For the purpose of controlling that restlessness which usually appears in the evening exacerbation, and of procuring sleep, an occasional anodyne may, in many instances, be administered with the most beneficial effects; but the indiscriminate use of opium or laudanum, throughout the day, and through the whole progress of the fever, with the view to their supposed stimulant effects, cannot be too severely reprobated; nor have we ever witnessed the stimulant and salutary effects ascribed to the fashionable camphorated julep, and other preparations of camphor so often had recourse to ; but we can indeed say, that, we have in very many instances, witnessed its debilitating, and, as we believe, its fatal effects, in the typhoid state of fever. Such is the practice the author of these remarks has pursued, for many years past, in the typhus fever of this city, the typhoid stage of scarlatina, peripneumonia typhodes, and in other febrile diseases; and he can bear the most unequivocal testimony in favour of its safety and success.

Notwithstanding what has been thus advanced relative to the treatment of fevers of the typhoid character in general, I am induced to offer a few additional remarks on that peculiar mixed type of disease, which has appeared in various districts of the United States, but more particularly in the eastern and middle sections of the Union : and, which under the different names of malignant pleurisy, petechial or spotted fever, bilious epidemic fever, bilious pneumonia, &c. has given origin to such discordancy of opinions as to its nature, and which disorder, wherever it has prevailed, has been accompanied by a most alarming mortality. The name peripneumonia typhodes, seems to me to convey a more accurate idea of its character than any other appellation by which it has been designated, and I shall accordingly notice it under that denomination.

Peripneumonia Typhodes.

'This disease is not a "new calamity" an "unknown epidemic" as it has been represented by some writers : On the contrary, it has been well.

* See Currie and Jackson on cold bathing in fevers,

described by Sauvages," Huxham, and others : by the former, under the very appropriate appellation of peripneumonia lyphodes. Nor is this a new disease in the United States : In the first volume of the American Medical and Philosophical Register, the late Dr. John Bard, of this city, has given an account of a disorder which prevailed on Long-Island; in the winter of 1749, and which in its essential symptoms, corresponds with the epidemic lately prevalent in this state. Dr. Bard has termed the complaint the "malignant pleurisy." In the second volume of the Medical Repository (first series) the same disease is noticed by Dr. Hugh Williamson, as it prevailed in North Carolina, in the year 1792. In the southern states, it is commonly called " pleurisy in the head," in consequence of the violent pain in the head, which frequently attends the discase in that climate. Malignant Pleurisy, or rather typhus peripneumonia, well expresses the mixed character of this disease; for at the same time that it is attended with inflammation of the lungs, and in some instances with inflammation of the brain, the general affection of the whole system is certainly that of lyphus fever.

That inflammation of the lungs frequently constitutes a part of the disease is manifest, not only from the presence of those symptoms usually attendant upon pneumonic inflammation, viz. cough, pain in the chest, especially upon taking a full inspiration, expectoration tinged with blood in the early stage of the complaint; but it is also evident from the phenomena presented upon an examination of the body after death; the overloaded state of the vessels of the lungs, the large effusion of serum, and sometimes purulent matter, the adhesions found between the membranes covering the lungs, and those lining the chest, all clearly show that the patient has been destroyed by such inflammation.+ In like manner, in some cases, the whole force of the disease is vented upon the brain, producing similar phenomena in that organ; on the other hand, the usual symptoms of a putrescent state of body, the petechiæ, blotches, hemorrhagies in the latter stage of the disease, the offensive state of the excretions in general, and great prostration of the powers of life, which rapidly ensues, no less declare the enfeebled and vitiated state of the whole habit. There are therefore two opposite conditions of body to contend with; local inflammation on the one hand, and a typhoid state of the whole system on the other. The causes of the disease are no less compounded than the disease itself. The local inflammatory affections are probably occasioned by the sensible changes of the atmosphere, while the typhoid character of the disease is derived from an epidemic constitu of the air, the same which has given rise to the typhus petechialis, or spotted fever, which has prevailed for some time past in our northern and eastern states, and which is doubtless a similar disease, with the exception, that peripneumonic epidemic is complicated with the symptoms of local inflammation of the chest, brain, throat, &c. the effect of cold at the season of the year when it prevails. With this view of the mixed nature of the disease, and of the combined causes which have produced it, we are prepared to expect, the various and opposite opinions and modes of practice, which have been adopted by different physicians. We accordingly find some prescribing the strict antiphlogistic treatment by large and repeated blood-letting, active cathartics, and other depleting

* See Nosologia Methodica vol. I.

⁺ See Report of the Mass. Med. Society, and Dr. Hudson's letter on the prevailing epidemic ; see also Dr. Low's account of this disease, as it lately prevailed in Albany-American Medical and Philosophical Register, vol. 4:

APPENDIX.

remedies, treating the disease as purely inflammatory. On the other hand, we find another class of practitioners, pursuing the opposite course of exciting the system by the most powerful and diffusible stimuli, to counteract the putrescent state of body; alledging, that it is exclusively a putrid disease, and only to be controlled by antiseptics, and the avoidance of all those means which are calculated to debilitate the system. As far as I have seen the disease, they are both wrong; the indiscriminate use of the lancet recommended by some, is, in my opinion, an additional source of the mortality of the disease.

On the other hand, the practice of administering brandy and other ardent spirits, in the quantity they have been lately prescribed, is truly adding fuel to the flame that is already consuming the patient, and cannot be justified, either by principle or practice. But the prudent physician will avoid both these extremes. In the young and athletic, he will prevent the brain from being inundated with blood, by the early and judicious use of the lancet, blisters, and other means usually prescribed for diminishing inflammation; keeping in view, the age, strength, constitution of his patient, and the general symptoms indicating a putrescent state of the system. On the contrary, in feeble old age, in the habit debilitated by disease, or intemperance, in which those inflammatory symptoms are less violent, and the tendency to putrefaction is most predominant, he will depend chiefly on those means usually resorted to, for the purpose of promoting the perspiration, and other excretions at the same time, that, by suitable antiseptic drinks and nourishment, he will guard against that debility, which so rapidly ensues in this condition of the system. He will in such cases, of course, carefully abstain from the use of blood-letting and other depleting remedies. But he will certainly not effect the first purpose, by the excessive use of brandy and ardent spirits. So far from promoting the excretions of the system, they actually restrain those very evacuations which it should be our object to promote, and by which alone, we are enabled to counteract the typhoid state of body, in this, or any other febrile disease.

As a substitute, therefore, for this stimulant mode of treatment in those cases where this typhoid tendency prevails, and we are forbidden the use of the lancet and other depleting remedies, or where the symptoms of local inflammation are so mild that they are not indicated, let me recommend after emptying the bowels by an enema, or *mild* purgative, to make free use of the *marm bath*, *fomentations* of vinegar and water to the extremities, the liberal use of the infusion of *snake-root*, the *eupatorium*, and wine whey in very debilitated habits, or where the powers of life are much reduced, in order thereby to procure a plentiful perspiration. By this evacuation we not only counteract the general viliated state of the fluids, but we at the same time diminish, and in some cases, totally remove the local irritation, which affects the lungs or other organs involved in the disease.

For further information on the subject of the pneumonia typhodes, see the luminous Report of the Massachusetts Medical Society, an abstract of which may be found in the American Medical and Philosophical Register, vol. 1. Dr. Low's account of the Epidemic in vol. 4. of the same work, and the Report of the Saratoga County Medical Society.

Observations on Contagion.

Communicated in a Letter to Dr. Colin Chisholm, of (Clifton) England; dated NewYork, July 16, 1808.

DEAR SIR,

AGREEABLY to my promise in a former communication, I shall now state to you the result of my observations on contagion, a subject which has created so much dispute in the medical world, and which divides our profession in the western as well as in the eastern hemisphere. As far as I have examined this subject, it appears to me to be more a dispute about words than facts. The abuse of the terms contagion and infection, and the neglect of writers in not annexing to them a precise definition of the manner in which they severally employ them, have, I believe, been the source of our medical warfare, relative to the contagiousness of yellow fever, and some other diseases : e. g. the greater number of medical writers enumerate, in the list of contagious diseases, all those which are in any way communicable from one person to another, whether by contact, fomites, atmosphere, &c. without designating the circumstances attending these several modes of communication.

Lind, in his papers on contagion and infection, (which he considers as synonymous terms,) is guilty of this error, in which he has been followed by most writers upon the subject of fever, &c. The late Dr. R. Bayley, in his account of the yellow fever which prevailed in New-York in 1795, proposed a distinction between contagious and infectious diseases. He made use of the first term to denote such as are communicated under any circumstances of atmosphere, whether pure or impure, as small pox, measles, &c. Infectious diseases he denominated those which are communicated in consequence of an impure or vitiated state of the atmosphere; *i. e.* that the *impurilies* of the atmosphere communicate the disease, not that the air contains any specific material derived from the patient, except such as may be occasioned by the want of cleanliness. This distinction, proposed by Dr. Bayley, is, in my opinion, an approach nearer the truth than any of his predecessors have advanced, but it does not present us with a view of the whole truth, upon the subject. The visitor or attendant contracts disease from one of two sources, either from the filth of the sick room, or from a specific something issuing from the body of the sick, the consequence of the peculiar disease under which he labours. If a person visiting another ill of the yellow fever or plague, derives his disease from the impure atmosphere of the apartment, I ask how it happens, that in all instances he contracts the same disease with that of the person whom he visits ? Why is his disorder not an intermittent, a remittent, jail ver, or dysentery, which are considered the usual produce of filth? If he derives any thing specific from the sick, his disease is then assuredly not to be considered as occasioned by the atmosphere, but depending on the peculiar condition of the fluids, or state of the system, induced by the action of a specific poison; in other words, it is to be considered a contagious disease. The distinction proposed by Dr. Bayley, inasmuch as it does not account for the communication of the peculiar form of fever or disease which is thus propagated, I, therefore, consider to be insufficient to account for the circumstances attending the communication of those diseases to which it is applied. That I may not be misunderstood, I will suppose A to be ill of dysentery, a disease well

APPENDIX.

known to be attended with a peculiar train of symptoms ; he is in a small, confined apartment, his person is neglected, the atmosphere around him is rendered impure and offensive; under these circumstances B visits him, and a few days after is also taken sick with the same disease, attended in all respects with the same dangerous symptoms which characterize the disorder of A. Dr. Bayley, and those who adopt the doctrine of infection as opposed to contagion, consider the disease of B to proceed from the impurities of the chamber, and not from any thing peculiar emanating or secreted from the body of A. But as we may, without hazard, visit an equally filthy chamber where C lies ill of cholera morbus, or D with a broken limb, I therefore ascribe the disease of B to something more than the impure air of the chamber of A. I ascribe it to a peculiar virus generated in his system by the disease under which he labours, and communicated by his excretions to the surrounding atmosphere, rendering it thus capable of producing the same disease in those who may be exposed to its influence.

The communication of this virus from the sick to the well, in whatever form it may be conveyed, as uniformly produces the same disease as inoculation excites the small pox, or vaccination conveys the vaccine virus. So far, then, there is something in common in the communication of contagious or infectious diseases, which should be accordingly expressed in the language we employ—some of those diseases are conveyed in one form, others in a different; we should then be equally careful to mark those circumstances in which they differ, as well as those which they possess in common.

Such an arrangement appears to me not only practicable, but, at the same time, calculated, in some degree, to harmonize the differences of opinion which now separate the contagionists and non-contagionists. Under these impressions, I propose to arrange those diseases which are communicable from one to another under three heads. First, those which are communicated *exclusively* by *contact*. In this class I enumerate

The Itch, Syphilis, The Sibbens of Scotland, The Laanda of Africa, Frambœsia, or Yaws, Elephantiasis, or Leprosy, Hydrophobia, and The Vaccine virus.

⁶ Neither of those diseases can be communicated in any other way than by contact; they are, therefore, contagious diseases, in the strict etymological sense of the term. It is also to be remarked, that these diseases are never conveyed through the medium of the *atmosphere*; actual contact alone can communicate them from one person to another.

These diseases, acknowledged by all to be contagious, and so denominated by all writers, have a law of communication peculiar to themselves. But there is a second class of diseases also considered as contagious, which are communicated under different circumstances, governed, in this respect, by different laws of communication.

Those to which I now allude are such as are communicated both by contact and by the atmosphere. In this class I arrange

Small pox, Measles, Chicken pox, 106

Hooping cough, Scarlet fever, and Cynanche maligna.

Contact, or the close approach to the sick, labouring under these diseases, will communicate them to those who are susceptible of their influence—but they are no less communicable through the medium of the almosphere. A second law, which governs the communication of this class of contagious diseases, is, that they are communicable in every season, in the heat of summer, as well as in the cold of minter—in a pure as well as in an impure air, though more readily by the latter than the former. A third law of communication in this class of diseases, is, that the persons afflicted with them are not generally susceptible of a second attack. I say generally, because exceptions are related upon very respectable authority.

This second class of contagious diseases is, therefore, abundantly distinguished from the first; but they are still associated by most medical writers under the same head of contagious diseases, without assigning to each class its discriminating characters.

The same want of discrimination has, in my opinion, occasioned the numerous disputes among physicians relative to the contagiousness and non-contagiousness of those fevers which I enumerate as the *third class* of diseases that are communicable from one person to another. Under this head I arange

> Plague, Yellow fever, Typhus, jail, ship, hospital, or lake fever, and Dysentery.

These diseases are only, in general, communicable through the medium of an *impure* atmosphere: in a pure air, in large and well ventilated apartments, when the dress of the patient is frequently changed, all excrementitious discharges immediately removed, and attention paid to cleanliness in general, these diseases are not communicated, or very rarely so, from one to another. But in an *impure* air, rendered so by the decomposition of animal and vegetable substances, as takes place in low marshy countries, or by concentrated human effluvia, as in camps, jail, hospitals, or on shipboard, they are rendered not only extremely malignant and mortal in themselves, but become communicable to others who approach the sick, or breathe the same atmosphere, which has become *assimilated* to the poison introduced, insomuch that the same specific disease is communicated, whether it be the plague, yellow fever, typhus, or dysentery.

Hence we account for the fact stated by Sydenham and other writers on epidemics, that the prevailing disease swallows up all other disorders, *i. e.* that during the prevalence of an epidemic plague, typhus, dysentery, or other diseases of this class, every indisposition of a febrile sort readily assumes the character of the prevailing disorder. We know this to be experienced in the diseases of other countries, and we see it daily exemplified in our own : both in our cities and in the country towns, when, after heavy showers of rain, and the action of a hot sun, a decomposition of vegetable and animal substances takes place, and dysentery or typhus fever is produced, it assimilates the air to itself, whatever may be the acting poison. But under other circumstances of weather and season, the disease thus originating from some local circumstances, or from a peculiar habit of body in the person so affected, does not extend beyond the family in which it first occurred, or, perhaps, the individual in whom it originated.

This class of diseases, therefore, like the former, has a law peculiar to itself; *i. e.* the diseases composing it are communicable, or otherwise, depending upon the *condition of atmosphere* in which they occur or are introduced—whereas those of the second class are conveyed from person to person, through a *pure* as well as an *impure* medium: but they also are rendered more virulent and malignant in an atmosphere charged with miasmata, than in that which is free from such ingredients.

It is also, I believe, generally true of the diseases of the *third class*, not perhaps excepting the *plague* and *yellow fever*, that they may be taken a *second time*. This has been advanced by the advocates for the domestic origin of yellow fever, as an argument against the contagiousness of this disease.

But, upon the same principle, they must deny the contagiousness of all those disorders which I have enumerated in the *first* class, as *itch*, *syphilis*, &c. for most of them are also to be taken a second time; yet they are acknowledged by all to be *contagious diseases*. In the same manner, many persons make the *small pox* a standard, and conclude that yellow fever is not contagious, because it is not communicated under the same circumstances of atmosphere and season, and governed by the same laws with that disease.

They might with the same propriety conclude, that the scarlet fever is not coutagious, because it is not attended with the pustules of small pox. This teaches us the importance of correct language to convey the several degrees of contagion which have been noticed; and that, while we may make use of the terms now in use, we should annex to them such explanations as will convey those different laws of communication which have been enumerated. With those precautions in the use of the language we employ, I believe, the contagionists and non-contagonists will find themselves very much in the situation of those theologians of whom Pascal speaks, and ready to adopt the expresson of one of them, when he observes,

"La difference qui est entre nous est si subtile, qu'à peine pouvons nous la marquer nous mêmes."

We would then be ready to admit, that the yellow fever is a contagious or communicable disease, in an *impure* atmosphere; but not generally so where the air is preserved pure and free from noxious materials.

This doctrine, too, I believe, will better account for the apparently contradictory facts, which have been urged by the advocates of the two opposing opinions, than any system that has been adopted.

It will also lead to a system of police regulations, which will best insure us against the ravages of yellow fever when introduced, at the same time it will teach us carefully to guard against the introduction of it from abroad.

I shall treat this subject more at length upon another occasion, in connection with the evidences of the importation of the yellow fever into the United States.

I am, with sentiments of high respect, your's DAVID HOSACK.

DR. CHISHOLM.

In 1809, Dr. Chisholm did me the honour to reply to the foregoing observations, expressing his entire approbation of the two first classes, but objecting to the third. After enumerating his several objections, he requests me to re-consider my third division, which appears to him to be the only objectionable one. This I have done, and now submit the result of a further examination of this subject, and a detail of the facts by which I have been led to my conclusion relating to the laws of communication, which I have more particularly assigned to the febrile diseases enumerated in the third class.

Waving for the present all inquiry relative to the nature or properties of the contagious principle secreted by the diseased body, or the chemical qualities of the atmosphere deemed necessary for its propagation, or the manner in which the contagion diffuses itself. I proceed to observe that the history of each disease enumerated in the third class, viz. *plague*, *dysenlery*, *typhus*, in all its forms, and *yellow fever*, furnishes evidence of the correctness of the remark, that they are governed by a law peculiar to themselves, that they are contagious or communicable in a *foul* atmosphere, but that they are never or very rarely so in a *pure* air, where the sick enjoy the benefits of cleanliness and ventilation.

The same evidence, I trust, will demonstrate another truth, that these diseases are, in no instances, *epidemic*, as they have been improperly denominated by most practical writers, but that their sphere of operation is, with very few exceptions, confined within the limits to which the vitiated atmosphere extends, in which they may be engendered, or into which they may be introduced: and that, in this respect, they differ from ordinary epidemics, "which appear in different and distant parts of the same place, and at the same time."

That the plague, when once generated, whatever may be the sources whence it derives its origin, is communicated by a peculiar virus secreted by the diseased body, will not, I trust, be questioned at this day. Independently of the facts contained in the writings of Thucydides, Lucretius, Mead, Dr. Patrick Russell, and others, showing the contagious nature of the plague, the communication of this disease by inoculation, as performed by Mathias Deggio,* Dr. Whyte,† and the Russian surgeon, noticed by Sonnini,‡ have recently established the fact of its propagation by a specific secretion, beyond all possible controversy.

It has been observed by Assalini, that Dr. Desgenettes, while in Syria, had in vain endeavoured to inoculate himself with the virus of the plague; and by the same writer it is incorrectly added, that Dr. Desgenettes made the experiment under the persuasion that the disease was not contagious; but from the account of the facts as stated by Dr. Desgenettes himself, it appears that the experiment was not made under that persuasion. On the contrary, he expressly declares, that its contagiousness was demonstrated by a thousand examples, and observes, contrary to the opinion of many, that the same person was liable to a second attack of it, as was the case with the convalescents whom he employed to attend upon the sick: furthermore it appears, from his own account, that he inoculated himself with matter taken from a person who had the disease in its mildest form, what he denominates the first degree; in which the fever was slight, and the patient easily and promptly cured. Dr. Desgenettes adds, that it was an im-

* See Med. Com. vol. 8. p. 349.

+ See Wilson's Expedition to Egypt, and M'Gregor's Sketches.

\$ See Travels into Greece and Turkey, p. 497.

perfect experiment, and that it does not disprove the communication of the disease by contagion, and that he made the experiment for the purpose of quieting the fears of the French troops, and of inspiring them with confidence.*

But that the plague, in common with the other diseases I have associated with it, is only communicable through the medium of an impure or vitiated atmosphere, is an opinion which, although it has never been attended to by physicians, will be found to be verified by every writer on this disease. The plague of Athens, the first of which we have any authentic or satisfactory account, furnishes evidence of the truth. Whether that disease originated in the city of Athens, or was introduced into it from Æthiopia, the fact is established, that the circumstances under which it appeared in that city were peculiarly favourable to its diffusion. It appeared, according to Thucydides, in the beginning of the summer season, and first of all at the Piræus, the port and harbour of Athens, from whence it spread with increasing mortality into the upper part of the city. It appeared, too, at a time when Athens was so crowded with those who had fled thither from the adjacent country of Attica for safety from the invading armies of the Peloponnesians and their allies, that many of them were forced to lodge themselves within the turrets of the walls, or wherever they could find a vacant corner. "The city," says the historian, "was not able to receive so large a conflux of people :" " afterwards the long walls, and a great part of the Piræus, were portioned out to them for little dwellings; at the same time, too, the Athenians were fitting out, at the Piræus, a fleet of one hundred ships to infest Peloponnesus." Even the Pelasgic, a hitherto vacant spot of ground below the citadel, which it was thought profaneness to occupy, and the settlement of which the Pythian oracle had specially prohibited, they were constrained by urgent necessity, to turn into a dwelling-place. By this influx from the neighbourhood of Athens its number of inhabitants, as stated by a late writer, was suddenly increased from fifty thousand to more than four hundred thousand persons.+ In another place, Thucydides observes, "Those who had come in from the country had no houses, but dwelled all the summer season in booths, where there was scarcely room to breathe;" he adds, " The pestilence destroyed with the utmost disorder, so that they lay together in heaps, the dying upon the dead, and the dead upon the dying." Even in the public streets, some were tumbling one over another, or lay expiring round about every fountain, whither they had cropt to assuage their immoderate thirst; the temples, too, in which they had erected tents for their reception, were full of the bodies of those who had expired there. Thucydides proceeds, "In a calamity so outrageously violent, things sacred and holy had quite lost their distinction; all regulations observed before in matters of sepulture were quite confounded, since every one buried wherever he could find a place." He also observes, " it raged the most, and for the longest time, in Athens, but afterwards spread into the other towns, especially in the most populous, but never extended itself to Peloponnesus." We are told by the same historian, that "at the siege of Potidæa, which took place during the same season, the plague followed them even thither, and, making grievous havock among the Athenians, destroyed the army; and that even those soldiers that had been there before, and had, from the beginning of the siege, been in perfect health, caught the infection from the

* See Note A.

† Medical Repository, vol. 1. p. 16.

troops brought thither by Agnon. After a stay of forty days, having, in that time, lost one thousand and fifty out of four thousand men, he returned with his ships to Athens."*

With these facts before us; the season of the year in which the plague made its first appearance, the part of the city in which it commenced. the multitudes which crowded into it, and those, too, unaccustomed to the air of the town, having been habituated to active employment in the pure air of the country, the impure state of the atmosphere necessarily resulting from this condition of things, combining the evils both of pestilence and war; the disease itself being confined within the walls of the city, while, at the same time, it never extended itself to the neighbouring country, not even to the contiguous towns of Peloponnesus and Bœotia, we are led to the conclusion, that an impure atmosphere is the vehicle or medium by which this disease is propagated.

The circumstances attendant upon the plague, as it has appeared at different periods in the city of Rome, are no less demonstrative of this truth. I will only notice the more remarkable visitation of this disease which took place in the year of Rome 290, and four hundred and sixtyone years before Christ. "This," says Livy, "was a season of great distress; for during this year a pestilential disorder spread itself not only through the city, but over the country, affecting both men and cattle with equal malignity; the violence of the disorder was increased by admitting into the city the cattle and the inhabitants of the country who fled thither for shelter from the enemy's ravages: such a confused collection of animals of every kind suffocated the citizens by the unusual stench, while the country people, crowded together in narrow apartments, suffered no less from the heat, the want of rest, and their attendance on each other; besides, even contact served to propagate the infection."+ Baker's Livy.

Dionysius of Halicarnassus mentionst that the disease seized studs of mares, herds of oxen, and flocks of goats and sheep, doubtless denoting that this disease was remarkably fatal to those animals when collected in numerous bodies. Orosius in his account of the same pestilence, observes, " Many of the patricians were victims, but it was most fatal to the poor." Livy also has a similar observation, that many illustrious persons died, but that among those of inferior note the virulence of the disorder spread its ravages wide.

The history of the pestilence of modern times, the accounts of which are more minutely and satisfactorily detailed, no less proves that this disease, when once introduced, spreads its devastation by means of a vitiated atmosphere, more especially where such vitiation proceeds from confined human effluvia. Accordingly, in the plague of London, in 1665, at which time nearly one hundred thousand persons perished, we are told by Hodges, that while the better sort of people had various resources to avoid the dreadful consequences of this fatal distemper, it was entirely confined to the poor, insomuch that some gave it the name of the poor's plague.

* Smith's Translation of Thucydides, vol. 1. p. 153.

† Grave tempus et forte annus pestilens erat urbi, agrisque, nec hominibus magis, quam pecori; et auxere vim morbi, tenore populationis, pecoribus agrestibusque, in urbem acceptis. Ea colluvio mixtorum omnis generis animantium, et odore insolito urbanos, et agrestem confertum in arcta tecta, æstu ac vigiliis angebat, ministeriaque in vicem ac contagio ipsa vulgabant morbos. Tit. Liv. lib. 3. c. 6. § Lib. 2.

+ 1 Lib. 10.

The rich, says Mr. Howard, are less liable to the plague than the poor, both because they are more careful to avoid infection and have larger and more airy apartments, and because they are more cleanly and live on better food, with plenty of vegetables; and this I suppose is the reason why protestants are less liable to this distemper than catholics during their time of fasting; and likewise, why the generality of Europeans are less liable to it than Greeks and particularly Jews. He adds, I have heard of instances of *servants* in European families who, through imprudence and carelessness, have been attacked with the plague, while the rest of the family escaped it.*

We are told by Diemerbroeke, that it was a common practice in Italy and France, when the plague appeared in any large town, to drive out the poor immediately : so fully were the magistrates convinced that the disease was preserved and propagated by them. Upon the same principle, at the commencement of the plague at Marseilles, all beggars were ordered to quit the town.[†] "Indeed" says Dr. Blane, " it is a general remark in the history of all plagues, both in Asia and Europe, that they break out and prevail only among the lowest and poorest ranks of people, never becoming epidemic among the better sort."[‡] When the plague was last in England, upon its first entrance into Poole, in Dorsetshire, the magistrates immediately suppressed it by removing the sick into pest houses without the town.[§]

Lord Clarendon, in the history of his own life, relates, that when he and other people of condition, who had fled from the plague, returned to London, they hardly missed one of their friends or acquaintances, the mortality having been confined almost entirely to the lowest orders of the people. "At that time too, the streets of London," says Thornton, "were narrow, crooked, and incommodious, the buildings chiefly of wood, dark, close, and ill contrived, and by the several stories projecting beyond each other as they rose over the narrow streets, the circulation of the air was almost entirely obstructed. To these inconveniences, he adds, may in some measure be attributed the destruction which had been repeatedly made in the city by the visitation of the plague; for as the air was confined, so the noisome vapours and pestilential atoms were harboured and nourished. Though the destruction of London by the great fire in the succeeding year (1666) occasioned great temporary distress, yet, in the end, it proved of the utmost utility; for, by the rebuilding of the city, and the enlargement of the streets, the free circulation of air was admitted, the offensive vapours expelled, and the city freed from all pestilential disorders." It is also stated by Dr. Hodges, I that at the breaking out of this plague, the city was unusually full of people: he supposes that there must have been upwards of one hundred thousand persons more than usual in the city; and, according to Dr. Baynard, during the progress of this merciless pestilence, there was such a general calm and serenity of weather, as if both wind and rain had been expelled the kingdom, and that for many weeks together not the least breath of wind could be discovered.

It is also worthy of remark, that the city of Oxford, to which the parliament was removed during the prevalence of the disease, remained uninfected; which exemption is ascribed by Dr. Plott, to the draining and greater cleanliness of that city.**

• Account of Lazarettos, p. 25. ‡ Diseases of Seamen, 3d ed. p. 622. ¶ Thornton's History of London. ** History of Oxfordshire. + Ferriar's Med. Hist. & Reflect. vol. 1, 287. § Roberton's Med. Police, vol. 2. p. 149. ¶ De Peste. The great plague with which Marseilles was visited in 1720, and which destroyed upwards of sixty thousand of its inhabitants, presents us with a detail of facts which leads to the same conclusion. This disease, it is well ascertained, was introduced from the Levant by a ship which arrived at Marseilles from the coast of Syria. It appeared first among the sailors of the suspected ship; it was next taken by the porters engaged in opening and airing the merchandise in the Lazaretto; it was then introduced into the city, and spread among the poor, and first of all in a street which was only occupied by the lower class of people.*

In the commencement of the disease, Bertrand remarks, none but children and poor persons were attacked by it.[†] In a short time it extended to the neighbouring streets; it was also conveyed into the Hotel Dieu, by a person received as a patient from the street where the distemper first broke out; two of the nurses and the matron of that institution first died of the disease, when the infection spread with great mortality, destroying the physicians, surgeons, apothecaries, confessors, and all the other officers and servants of the house, with the whole of the poor in the hospital, including above three hundred foundlings.[‡]

Soon after, all intercourse was prohibited between the town and neighbouring country : the scarcity of provisions which ensued, independently of the crowded state of the city, greatly added to the mortality of the disease : the number of the sick increasing, an hospital was opened for the reception of the infected, where the disease proved fatal to all the attendants. But the disease was not only propagated in these public institutions, where great numbers were crowded together, and in the confined dwellings of the poor; other circumstances occurred which served greatly to diffuse the poison still more generally throughout the city. According to Bertrand, the streets were crowded with "the sick, the dying, and the dead;" and the vapours which arose from the putrid dead bodies, in every part of the city, served to infect the air and spread the contagion; indeed, it soon extended to places that before this had been inaccessible to it; monasteries, and houses shut up in the most exact manner, were no longer places of security; the whole city became more or less onc in firmary.

The infection too, was very much increased from another source not less dangerous. An opinion prevailed that the dogs received the contagion from contact with infected clothes, and thereby became the means of spreading it still more extensively; the consequence was an order to destroy them; in a few days the streets were strewed with their carcasses; a prodigious quantity were thrown into the water; these also were soon cast upon the shore, where, by the action of a hot sun, the air was filled with the most noxious vapours. Infected clothing and furniture were also continually thrown into the street from the windows of the houses in which the disease prevailed, and, if possible, still further to give wings to the poison, fires were injudiciously had recourse to, for the purpose of destroying the infection : " at hours appointed," says Bertrand, " the whole city appeared on fire, and the air became loaded with a thick black smoke, better calculated to retain than to dissipate the contagious vapour." In fact, these fires, he adds, appeared to relume that of the contagion; "they heated the air, already rendered suffocating by the heat of the season and climate; the pestilential poison became more active, and the disease acquired new force."¶

* Bertrand's Relation Historique, p. 414-‡ Ibid. p. 92. || Ibid. p. 74.

† Bertrand, p. 50. § Ibid. p. 145. ¶ Ibid. p. 75.

The plague of Aleppo, in 1760, 1761, and 1762, might also be cited upon this occasion, as well as many others, both anterior and subsequent to that period, to show that the epidemic influence of this disease is chiefly dependent upon the atmosphere into which it may be introduced. I cannot, however, pass over, without comment, the plague which the British and French troops suffered during the celebrated expedition to Egypt in 1800 and 1801, inasmuch as it will show that this disease, even in its *native* climate, is governed by the same laws of communication which have been observed when it has been introduced into other countries.

We are accordingly told, by the learned Dr. Wittman,* " that the disease is more prevalent at Rosetta than in any other town, or part of Egypt;" he adds, "the streets of Rosetta are extremely narrow and very dirty. The crowded manner in which the inhabitants live together would appear sufficient, in a stagnant state of the atmosphere, in most of their towns, to generate pestilential or malignant diseases. The very few comforts and conveniences which fall to the lot of the poorer class of the natives in Egypt, by far the most numerous, would lead one naturally to expect great mortality when the plague prevails among them. Dreadful examples are seen annually to happen." In another part of the same work, he is still more explicit on this point, showing that the plague " does not always possess the same activity and force;" and the necessity, as he expresses it, of some " powerful agent to put the contagion . into action, and to give it its full force." He then asks, " May this agent reside in the atmosphere? Does this peculiar constitution of the air consist in a superabundance, or diminution, of the ordinary proportion of oxygen in the atmosphere? or in the combination of some peculiar gas or gases diffused in it ?" He suggests that a series of eudiometrical and other observations, continued for several years, might throw some light on this subject : "Time alone," he adds, " may unfold this mystery."f But when we take into view the facts he has already stated, relative to Rosetta, and are told by the same author, that in Egpyt the plague prevails when the Nile is low, and of course the air loaded with the impurities thence arising ; that at Constantinople, the cold weather, in winter, puts a period to its progress, and the still more general observation, that the extremes both of heat and cold, are unfavourable to the propagation of plague: these facts, in connection with those already stated of this disease, as it has appeared at different times, and in different parts of the world, are certainly calculated to dissipate much of the mystery in which this subject has been enveloped. The remarks of Dr. M'Gregor, (now Sir James M'Gregor, principal of the medical staff,) that the plague varies its type according to the state of the air, and other circumstances, and that by ventilation, fumigation, and attention to cleanliness, the progress of the disease was arrested, ‡ also serve to confirm the correctness of the view which has been taken of this subject. Even the writings of Assalini, who disbelieves the communication of this disease by contagion, furnish additional support to the principle here contended for; for he admits, that when persons are shut up and crowded together, in infected places, the disease is readily contracted. In another place, he observes, " that if a person be exposed to breathe the infected air in the chamber of a patient, or should he stay too long in the same atmosphere, he will run a great risk of contracting the prevailing malady." He moreover proceeds ; in order to

• Travels in Egypt, p. 525. † Travels in Egypt, p. 533. ‡ Med, Sketches p. III.

§ Observations sur la Peste, || Observations, &c.

prevent all suspicion, and avoid all danger of carrying the disease where it has not been before, that they should take nothing with them but the necessaries of life ; they should avoid, as much as possible, halting in villages; and each time when they happen to encamp, they should expose their baggage and clothes to the air, which would not fail of dispersing every particle of contagion. As a further evidence, too, of the connection between the prevalence of the disease and the state of the air, he remarks, that during the epidemic, " the inhabitants residing near the sea were more exposed than those who were at some distance, and that there were several villages situated on the heights which had not even a single sick person." In many other parts of his work, he shows that his mind was not totally divested of belief in the communication of the plague, by contagion; and when danger approaches, like some modern professors in religion, he proves himself to be the practical infidel, by distrusting even his own doctrines; for he takes great pains to inform us of the various means he made use of to protect himself against the disease, and which are both as efficient and judicious as the most sturdy contagionist could possibly have employed. Imlac, in Rasselas, speaking of the appearance of departed spirits, says, " Some who deny it with their tongues, confess it by their fears." So with Assalini, and, indeed, the same may be said of many others who affect to disbelieve the doctrine of contagion.

In addition to the details cited from Thucydides, Livy, and from the writers of modern times, I might here introduce similar facts recorded of the plague of Florence, which appeared in that city in 1348.*

But to conclude upon this part of the subject, and in the language of Dr. Chisholm himself, " Every physician who has delivered his opinion of the origin of the plague maintains, that a peculiar state of the air is absolutely necessary to establish the powers of contagion, and give circulation to the imported infection."[†]

Another disease which I have placed in the same class with the plague, and have considered as governed by the same laws of communication, is *dysentery*. By this disease I mean not that *local* affection of the bowels which is frequently symptomatic of diarrhœa, and unaccompanied with fever, but that form of it which has been described by Pringle, Blane, and other practical writers, under the title of epidemic dysentery, or the dysentery of camps.

This disease, like the plague, appears also to derive much of its infectious character from the condition of the atmosphere in which it takes place : in pure air, where cleanliness and ventilation are attended to, it rarely extends beyond the individual in whom it first originates; but in a vitiated atmosphere, loaded with moisture, marsh effluvia, or the perspirable matter, and other excretions of the human body, especially where many persons are crowded together and in small apartments, dysentery communicates itself to the greater part of those who may be exposed to its influence. Zimmerman remarks, that "in general it appears to him that dysentery became contagious purely through nastiness and the crowding many people together in a small space, but was by no means so of itself."[†]

And as a further evidence that the disease was derived not from the noxious qualities of the atmosphere alone, but from contagion communi-

^{*} See Introduction to Boccacio's Decameron.

⁺ Essay on the Malignant Pestilential Fever, vol. 1. p. 286.

Zimmerman on Dysentery, p. 20.

cated through that vitiated medium, he also observes of the dysentery which occurred at Dettingen, in 1743, that such of the officers, among whom it was not so general as among the soldiers, as had lain wet at Dettingen were first attacked by it; the rest received it by contagion; but a regiment that had not lain in the damp, nor been exposed to the rain, remained perfectly free from it, at a small distance from the camp; though, excepting that they were not subject to the contagious effluvia of the rest, " they breathed the same air, ate the same provisions, and drank the same water."* And in the hospital in the village of Feckenheim, about a league from the camp, the dysentery being introduced, " the air became infected to such a degree that not only the rest of the patients, but even the apothecary, nurses, and the other servants, with most of the inhabitants of the village, were infected."+

Dr. Donald Munro, who, as an army physician, had frequent opportunities of observing the character and progress of dysentery, ascribes the greater violence of this disease to obstructed perspiration, moist and putrid vapours, the putrid steams of dead horses, of the privies, excrements not covered with earth, or to the unwholesome, moist, putrescent vapours of marshy or wet grounds, or pools of stagnating water acted upon by the heat of summer, and of other corrupted animal or vegetable substances, all which served to increase the infection. Hence he observes that in camps the more hot and rainy the season, the more wet and marshy the ground, and the more the air is replete with putrid vapours, the more frequent and the more fatal is the dysentery.

The remarks of Sir John Pringle are also in point on this subject. "Some dysenteries," he observes, "appear upon first taking the field, but the cases are never so bad nor nearly so frequent, as towards the end of summer; they then become epidemic and contagious. They have always been numerous and worst after hot and close summers, especially in fixed camps, or when the men lay wet after a march in warm weather." "In general the contagion does not suddenly spread; for whole towns and camps are never seized at once from the impurities of the atmosphere; but the infection is carried from one to another by the effluvia, or clothes and bedding, &c. as in the plague." " In camps the contagion passes from one who is ill to his companions in the same tent, and from thence, perhaps, to the next." " The foul straw," he adds, " becomes infectious, but the greatest sources of infection are the privies, after they have received the dysenteric excrements of those who first sicken. The hospitals likewise spread it, since those who were admitted with the flux not only gave it to the rest of the patients, but to the nurses and other attendants of the sick." And to show that this disease is not dependent on a general constitution of the atmosphere, but upon that which is impure, and to which the dysenteric taint has been communicated, he observes of the epidemic which raged at Nimeguen, in 1736, " that none of the neighbouring towns suffered, unless by their communication with the place infected." Similar facts, illustrative of the rapid extension of this disease, when introduced into ships of war, are recorded by Dr. Blane, in his valuable work on the Diseases of Seamen.

That the contagiousness of typhus fever is, also, in a great degree, ascribable to a similar condition of atmosphere as its pabulum, is demonstrated by facts recorded in almost every book of practice, more espe-

^{*} Zimmerman on Dysentery, p. 26.

Diseases of the Army, v. 1. p. 314-316. § Diseases of the Army, p. 218. cd. 7th. Ibid. 254

⁺ Ibid. 139.

cially in those relating to the diseases of the army and navy, which have ever been found to be nurseries of this disease. The observations made upon this subject by the Linds, Pringle, Blane, Percival, Smyth, Trotter, Haygarth, Ferriar, Currie, and others, relating to the spread of this disease, when introduced into hospitals and ships of war; its prevalence and diffusion among the poor of London, Edinburgh, Liverpool, and the manufacturing towns of Great Britain; the beneficial effects which have been derived from the establishment of fever wards, and houses of recovery, the advantages which have been experienced from the fumigating or oxygenating processes introduced by Dr. Johnstone, of Worcester, Guyton De Morveau, and Carmichael Smyth, in arresting the progress of the typhus fever, all irresistibly lead to the conclusion, that the impurities of the air constitute the fuel of this disease; and, to use the expressive language of Dr. Ferriar, of Manchester, in a late communication which I have received from that learned physician, that " dilution with atmospheric air is now ascertained to be the most effectual mean of destroying contagion, and of controlling the ravages of this disease."*

Were it necessary, I might adduce a volume of additional testimony on this subject. I cannot, however, omit the following pertinent remark of Dr. Haygarth, who, like another Howard, has devoted his life to the investigation of this interesting subject; and to whom Great Britain is indebted for the first establishment of institutions specially devoted to the important purpose of arresting the progress of contagious diseases. In his remarks on the nature of the contagion which produces putrid fevers, he observes, " I soon discovered that their infectious atmosphere was limited to much narrower extent than even the small pox. So manifestly I observed this to be the case, that in a clean, well-aired room, of a moderate size, the contagious poison is so much diluted with fresh air, that it very rarely produces the distemper, even in nurses exposed to all the putrid miasms of the breath, perspiration, fæces, &c. whereas, in the close, dirty, and small rooms of the poor, the whole family, generally, caught the fever. Hence we may conclude, that in well-aired and clean apartments, the air is seldom so fully impregnated with the poison as to acquire an infectious quality."+

The observations of the late Dr. Willan are also in point on this subject. "Formerly," says that accurate observer, "the typhus, with petechiæ, &c. often occurred in our prisons, and proved fatal to those who were under confinement in close cells, or who lodged in crowded apartments. Mr. Box, surgeon of Newgate, informs me that the fever has been rendered less frequent there, and less virulent, by removing the persons first affected, into airy rooms, or wards, and by a general attention to ventilation, cleanliness, &c. so that, at present, petechiæ do not appear in more than one case in thirty."[†] And of three hundred and seventy-nine patients committed into the London House of Recovery, says Dr. T. Bateman, nine only, or about one in forty-two, were affected with petechiæ.§

The facts which have been ascertained relative to the communication of *yellow fever*, furnish no less conclusive evidence that this disease, like those already noticed, is, or is not, generally contagious, depending on the qualities of the air to which it may be communicated. The history

- * See American Med. and Phil. Register, vol. 2.
- [†] Proceedings of the Board of Health in Manchester.-Letter from Dr. Haygarth to Dr. Percival, p. 8. [†] Willow of Contrast Di
 - * Willan on Cutaneous Diseases, p. 469. § Ibid.

of every visitation of this disease, in the United States, establishes this truth. It has not only regularly made its first appearance in our sea-port towns, and in those places where the air is most impure; at that season of the year, and in those seasons when such impurities acquire the greatest virulence; in those houses which are most crowded with inhabitants, and where there is the least attention paid to cleanliness; but, wherever the same disease has been thence conveyed to other parts of the same city, or town, or into the country, it either was propagated or extinguished, according to the *local* circumstances of the place to which it was so conveyed.

Dr. Lining, in his description of the yellow fever which was introduced into the city of Charleston in 1732, 1739, 1745, and in 1748, observes, that, although the infection was spread with great celerity through the town, yet, if any from the country received it in town, and sickened on their return home, the infection spread no further, not even so much as to one in the same house. He remarks, that the disease was generally more fatal to those who lay in small chambers not conveniently situated for the admission of fresh air.* The yellow fever with which the city of New-York was visited in 1791, and which was introduced by a vessel from the West Indies, and rendered memorable by the death of one of our most respected citizens, General Malcolm, who was the first victim to the epidemic of that season, is thus recorded by Dr. Jonas Addoms, in his excellent dissertation on that disease :

"About the middle of August, 1791, a contagious fever appeared in the city of New-York, which first discovered itself near Peck-slip, a part of the city thickly inhabited, its houses generally small, and badly ventilated; many of the inhabitants were in indigent circumstances, which is a frequent cause of the want of cleanliness. Here it raged a considerable time; it then began to spread, as some attendants on the sick became infected who lived in other neighbourhoods. By this means it was carried to other families, and most generally could be traced to this source. It likewise proved more particularly fatal near the place where it first appeared, than in any other part. Thus at length, it spread through the city, until about the middle of October, when the weather growing a little cooler, the disease greatly abated, and in a short time disappeared."[†]

Dr. Addoms, the author of that dissertation, since that time resided many years in St. Croix, and being associated with a celebrated physician of that island, the late Dr. Gordon, had ample opportunities of seeing the yellow fever in all its forms. During his last visit to this city, not long before his death, he informed me that the disease which he had seen in New-York in 1791, was precisely the same which he afterwards saw in St. Croix, and which frequently prevailed during his residence there, more especially among Europeans newly arrived within the tropics. He also remarked, at the same time, that this disease always acquired new virulence, and was rendered highly contagious, when introduced among soldiers crowded in barracks, or on shipboard.

In the yellow fever of 1793, which was introduced into the city of Philadelphia from the West Indies, it is conceded, on all sides, that the disease made its first appearance in Water street, and that all the cases of this fever were, for two or three weeks, evidently traced to that particular spot. It is also a fact well ascertained, that in the vicinity of the place where the infection was first received, the air was, at the same time,

^{*} Edin. Phys. and Lit. Essay, vol. 2. p. 408. 427.

⁺ Inaugural Dissertation on Yellow Fever, p. 7.

in a very offensive condition from a quantity of damaged coffee which was exposed upon the dock, and under circumstances favourable to its putrefaction and exhalation. From that place the disease gradually infected a considerable part of the city, the Northern Liberties, and district of Southwark, and did not subside until terminated by frost, after having been fatal to nearly five thousand persons.

It is also to be remarked, that its ravages were chiefly confined to the poor, and to those parts of the city where the houses were small, and the least attention given to cleanliness and ventilation. In the language of Mr. Carey, " it was dreadfully destructive among the poor. It is very probable that at least seven eighths of the number of the dead were of that class; the inhabitants of dirty houses have severely explated their neglect of cleanliness and decency by the number of them that have fallen sacrifices. Whole families, in such houses, have sunk into one silent, undistinguishing grave. The mortality in confined streets, small alleys, and close houses, debarred the free circulation of air, has exceeded, in a great proportion, that in the large streets, and well-aired houses. In some of the alleys a third or fourth of the whole of the inhabitants are no more. The streets in the suburbs that had the benefit of the country air have suffered little. It is to be particularly remarked that, in general, the more remote the streets were from Water-street, the less of the calamity they experienced."*

"Though the disease," says Dr. William Currie, "was highly contagious, the influence of the contagion was circumscribed to a narrowsphere."

As a further evidence that it did not depend on a general condition of atmosphere, the same author remarks, "that while this formidable disease was making such ravages in the city, the country, for some miles around, was never more healthy."[†] In another work Dr. Currie has very explicitly admitted the *qualified* contagiousness of yellow fever, observing, "that it is only contagious in situations where the air is confined, and the exhalations of the sick are permitted to accumulate, through neglect of frequently changing the bed and body linen of the patient,"^h

Similar facts are recorded of the visitation which New York experienced of the same disease in 1795. Upon another occasion I shall make public the evidence which is in my possession, indisputably proving the importation of the yellow fever of that season from Port-au-Prince. In that year the disease appeared upon the east side of the city, first affecting some seamen who had received the infection from a brig directly from Port-au-Prince; from thence it spread in the vicinity from Doverstreet to Peck-slip; but throughout that season it was confined in a great degree, to that part of the town where the local condition of the atmosphere was peculiarly favourable to its diffusion; for not only an unusual quantity of filth was accumulated in Peck-slip, but at that very time a great number of emigrant poor had arrived from England, Ireland, and Scotland, so that the numerous lodging houses, especially in that neighbourhood, were unusually crowded; add to this, that the weather was uncommonly moist, and thereby particularly calculated to spread the infection. According to the statement made by Dr. Bayley, it was particularly fatal to the emigrants of that very summer; for " out of nearly

· Carey's Account, 4th edit. p. 61, 62.

† Treatise on the Synochus Icterodes, p. 8.

‡ Ibid. p. 11.

[§] See Observ. on the Yellow Fever, in the Philad. Med. and Phys. Jour. vol. 2. part 1.

eight hundred persons who died," he observes, " not more than one hundred and fifty were citizens of New-York."*

In another part of the same statement he remarks; " so limited was the operation of the contagion that the number of those taken sick in low situations, compared with those residing in more elevated parts of the city, may be computed as twenty to one."+

In 1798 New-York was again visited with this scourge of our seaport towns: during the months of August, September, and October, about two thousand persons fell victims to this disease, at the end of which time a keen frost put an almost instantaneous termination to its progress. The disease of that season first appeared at the shipyards, in the neighbourhood of New-slip, and, as in former years, was introduced from the West Indies.[†] After cutting off several persons in the neighbourbood in which it commenced, the same vessel was removed to another slip, also on the east side of the city; from thence the disease was communicated by those who worked on board to a thickly-settled part of the city, where the houses are small, the streets narrow, and chiefly occupied by the poor; viz. Cliff-street, John-street, Ann-street, Fair-street, Eden's-alley, and Rider-street; at the same time, however, it still continued to extend its ravages in the vicinity of the place to which the poison had been first communicated; and to some other thickly-settled parts of the town, to which it was subsequently conveyed. In a short time afterwards it was introduced into Pearl-street, and in that part of it between Burling and Peck-slips, where it spread very extensively. In that season a number of circumstances concurred to diffuse the contagion in that part of the city : a great quantity of rain had fallen, so as to overflow the cellars in Pearl-street, which were, at the same time, stored with salted provisions; these were soon afterwards spoiled, and loaded the atmosphere with a highly offensive vapour; the disease raging at that time in that neighbourhood, acquired new virulence, and, for the most part, followed the course of the vitiated atmosphere ; " beyond the limits of which," says Mr. Webster, "the disease exhibited little infection :" indeed, the extension of this disease, as has already been frequently observed, was so circumscribed within the limits of this impure air that it became very generally believed that, in that season, whatever may have been the case in former years, the disease exclusively arose from those domestic sources, more especially from the putrid provisions. But that the yellow fever of that season did not derive its origin from the spoiled beef is evident, not only from the fact that the disease had already previously appeared in other parts of the town, and even in that very neighbourhood, before those heavy rains had fallen, and their pernicious effects were perceived ; but also, that those tainted provisions, unaccompanied with the specific poison of the disease, did not of themselves communicate infection to those who were constantly exposed to their effluvia.

Mr. Edmund Prior, the inspector-general of beef at that time, informed me, that of forty persons whom he had employed in examining the beef, and in removing and emptying such barrels as were found in a putrid state, not one was taken ill of the yellow fever. But Dr. Chisholm and Dr. Stewart have abundantly shown, that decomposed animal or vegeta-

See statement of facts on this subject by the Rev. Dr. M'Knight, in the Amer. Med. and Phil. Reg. vol. 3.

& See Note B.

^{*} See Bayley on the Epidemic of 1795, p.90. † Ibid. p. 80.—See also Letters to Dr. Buel by E. H. Smith.

ble matters will not, of themselves, produce the pestilence ;* and that this disease is generated in the human system, and communicated from one person to another, by a peculiar secretion from the morbid body. My object is to show that when such virus is introduced into a certain state of atmosphere, the disease is readily contracted, but that beyond that atmosphere it is rarely infectious.

Although the diseases which have been noticed are rarely communicable in pure air, and are not generally contagious in the country, it is not less true, that in some few instances, it appears, either that the virus, as secreted from the diseased body, is alone, in sufficient quantity, or possesses a sufficient degree of virulence, to reproduce such diseases; or, that by means of the impurities collected about the diseased individual, occasioned by inattention to cleanliness and change of clothing, the retention of his excretions, or the confined air of his apartment, the virus itself becomes multiplied, and thereby the means of communicating the disease from one to another are in the same degree increased: for it is a fact not to be questioned, that instances of yellow fever, as well as of the plague, dysentery, and typhus fever, have been occasionally infectious, even in the more pure air of the country, though it must be acknowledged that such cases are of rare occurrence.

It is observed by Dr. Rush, whose records of the several visitations of the yellow fever in the city of Philadelphia will be lasting monuments of the facts which they contain, as well as of the impressive and eloquent manner in which they are related, " that out of upwards of one thousand persons who have carried this disease into the country from our cities, there are not more than three or four instances to be met with of its having been propagated by contagion."+ Such instances, however, have occurred in New-Hampshire, as related by Dr. Spalding ;† in Connecticut, as stated by Dr. William Moore of this city ;o on Staten-Island, in 1798, as recorded by Dr. R. C. Moore; at Huntingdon, on Long-Island, in 1795 and 1798;¶ and at Germantown, in the vicinity of Philadelphia, as related by Dr. Wistar.** But these very exceptions, if they can with propriety be denominated exceptions, manifestly prove the specific character of those diseases, and that they are propagated by a specific secretion peculiar to each disease, whether it be plague, dysentery, typhus, or yellow fever. Indeed, to use the emphatic expression of the Edinburgh Reviewers on this subject, "In the present state of medical knowledge, it would not be at all more absurd to deny the existence of fever altogether than to maintain that it is not propagated by contagion."H But, in the language which Dr. Mead has applied to the plague, we may say of all the diseases of this class, " that a corrupted state of the air is, without doubt, necessary to give these contagious atoms their full force."It

If it were necessary, I might go on to cite every return of the yellow fever with which the United States have been visited, to show that the progress of the pestilential poison has ever been commensurate with the impurities of the atmosphere, and that when sufficiently diluted with pure air, it ceases to propagate itself.

It is probably owing to this impure condition of the atmosphere that

⁺ Observations on the Origin of the Yellow Fever of 1799, p. 12. * See Note C. 4 Med. Repos. vol. 3. p. 8.

[§] Addoms' Disser. p. 7. American Med. and Phil. Reg. vol. 3. p. 177.

Ibid. vol. 2. p. 22. ¶ Ibid. vol. 3. p. 191. ** Additional Facts and Observations by the College of Physicians of Philadelphia, p. 30. 11 Mead's Medical Works,

[#] Edinburgh Review, vol. 1. p. 246.

the various fevers, and the greater mortality of diseases in general, are to be ascribed, which physicians have frequently observed to precede the appearance of pestilential disorders, and to announce their approach, and which have led many to conclude that the pestilence itself was thus engendered by local circumstances, and not imported. Facts of this nature have served to mislead the editors of the Medical Repository, and many other late writers, who thus confound the *exciting* and *predisposing* causes of disease; who do not discriminate between the inflammable materials, and the spark which lights the flame; but have identified the domestic circumstances which have served to diffuse the poison of yellow fever, with the peculiar virus itself, by which that disease has been introduced into the various cities of the United States.

The same local circumstances, I believe, will go far in accounting for the "pestilential state of the air," the "secret constitution of atmosphere," so often recorded by writers on epidemics; at the same time that they teach us that the diseases now under consideration are only epidemic in as far as the vitiated state of the air is itself epidemic.

I, however, wish it to be understood, that I do not exclude the influence of bodily predisposition, the passions of the mind, and many other circumstances, in aiding the propagation of pestilential diseases.

Having, as I trust, shown, by the facts that have been adduced, that the plague, dysentery, typhus, and yellow fever, constituting the third class of contagious diseases, require an impure state of the air to diffuse and multiply them, the question next presents itself, in what manner does such impure air operate in spreading those diseases? Upon this part of the subject I have the misfortune to differ from Dr. Chisholm no less than I do as to the necessity of such an atmosphere to propagate the peculiar poison of each of those diseases. Dr. Chisholm observes, that if the proposition had been advanced, " that those diseases, particularly the pestilential yellow fever, are rendered more violent in their action under the circumstances stated, of an impure atmosphere, that no possible objection could be made to it, inasmuch as it is supported and proved by all experience ;" and he proceeds to express the opinion that such an atmosphere may have an effect " by rendering the system of the healthy person, who receives the poison from the sick, more susceptible at the moment of its introduction, of its peculiar action ;" but that this multiplying power does not proceed from any action of the air upon the peculiar virus of those diseases ; that " it does not proceed from the impure atmosphere becoming assimilated to the poison introduced."

That air, deprived of its due proportion of oxygen, and loaded with mephitic materials, especially the confined excretions of the human body, will vitiate the mass of circulating fluids, and impair the functions of the nervous system, cannot be denied; that the febrile diseases with which the system may be affected while in this state, will acquire an extraordinary degree of malignancy, will also be readily conceded; but that such condition, either of the atmosphere, or of the human system, increases its susceptibility to be acted upon by the virus of those contagious diseases, composing the third class, does not correspond either with the facts which have fallen under my own observation, or with those I have been enabled to obtain from the writings and observations of others.

The well known facts relative to the communication of juil fever to the judges presiding at the Black Assizes, in 1577,* and a similar infec-

[&]quot; Bacon's Works, vol. 2. Stowe's Chronicle .- See Note D.

tion being communicated to the judges on the bench, and other persons present, at the sessions held at the Old Bailey, in 1750, while the prisoners themselves remained in health, insensible to infection, furnish incontestible evidence of the effects of habit in diminishing the sensibility to the poison of fever: and with regard to the yellow fever, it assuredly has not been the case in the United States, that those who were most accustomed to the impure air of the place in which the disease prevailed, were more susceptible of the disorder than those who had recently arrived from the pure air of the country, or from the more elevated parts of the town. On the contrary, those who were least accustomed to the impure air of the city, or of the infected spot, were uniformly observed to be most susceptible of the contagion. Those, too, who enjoyed the most vigorous health, and the most robust constitutions, the reverse of that condition of body which would be the effect of a residence in impure air, were more readily infected upon coming into the atmosphere impregnated with the contagion, than those who had remained constantly exposed to its influence. Whatever differences of opinion have existed among the physicians of the United States, as to the origin of the disease, they are all perfectly agreed relative to the facts which I have just stated. Indeed, Dr. Chisholm himself inadvertently admits the same to be true : for he observes, that, in the West Indies, sailors, soldiers, and young men, especially those who had recently arrived from Europe, and are least accustomed to the climate, were more obnoxious to it than others.*

Dr. Gordon, and indeed, all the most distinguished practical writers on this subject, concur in the same observation. " New comers," says Dr. Gordon, in the appendix to Dr. Chisholm's late valuable letter to Dr. Haygarth, " were infected with the pestilential fever, while the old seasoned soldiers had only the common tropical remittents; and this was universally the case whenever both diseases were at the same time epidemic."⁺ A similar, and still more general, observation on the predisposition of those who are unaccustomed to impure air, is made by Dr. Blane. "Infection," says he, " like some other poisons, does not so readily affect those who are accustomed to it, and therefore those who are in the habit of being exposed to it, frequently escape its bad effects." For the like reason, he adds, " physicians and nurses are less susceptible than others; and strangers, who are accustomed to a pure air, are the most susceptible of any."[†] With these facts and observations before us, we are compelled to conclude, that the impure air necessary to propagate the contagion does not operate in the manner Dr. Chisholm supposes, by " increasing the susceptibility of the system to the action of the poison introduced." On the contrary, I believe that it produces its effects by some chemical combination with the peculiar virus secreted from the diseased body, and that thereby the contagion becomes more or less extensively multiplied, according to the extent and virulence of such vitiated atmosphere.

I shall not attempt to define the precise nature of the chemical union which takes place under such circumstances. But I wish it to be distinctly understood, that in such combination, I do not believe with those writers who contend that a lertium quid is produced ; or, as Dr. Adams of London, in his late publication on Epidemics, has reiterated the same idea, "that a new kind of air is generated." On the contrary, as far as I am enabled to view the subject in connection with the facts usually obser-

§ Adams on Epidemics, p. 11.

^{*} Chisholm's Letter to Haygarth, p. 182, &c. + Ibid. 220. 1 Diseases of Seamen, p. 223.

ved during the prevalence of the diseases which have been noticed, I am inclined to believe, that in this combination the peculiar virus of those diseases is in no way changed, but multiplied; and that this multiplying power is a process very analogous to that which we observe to take place in the assimilation of the fluids of the human body to the peculiar taint which may be introduced into the system, as, for instance, in small pox and syphilis; or, perhaps, that it more nearly resembles the process of fermentation, as it occurs in inanimate matter. By both these processes such an assimilation takes place in the fluids acted upon, whether of the living body or in dead matter, that they partake of the same properties with the virus or ferment introduced, and are thereby rendered capable of renewing the same process in other bodies under similar circumstances. This process has very properly been denominated by Dr. Walker, the assimilating fermentation,* and has been no less successfully employed both by him and by Mr. Cruikshank, † as well as by Dr. Cullen, to explain the changes which take place in the living system, acted upon by small pox, and the virus of other contagious diseases, than it has been by Sir. J. Pringle, 1 Macbride, 6 and Alexander, to the phenomena of fermentation, as it occurs out of the body. The history of plague, dysentery, and typhus fever, as well as the recent observations in animal chemistry, furnish a variety of facts which may be adduced in illustration of such fermentative process taking place in the atmosphere, and in watery fluids loaded with the excretions of the human body, or the vapours of vegetable and animal substances in a state of putrefaction.

Similar facts, illustrative of the fermentative process contended for, have been observed whenever the yellow fever has prevailed in any of the cities or towns of the United States. I have already stated that this disease has always prevailed in proportion to the presence of such fermentable materials. It is no less true, that whenever the disease has been introduced it has spread in the greatest degree in those seasons when the air was unusually moist: this was remarkably the case in New-York, in 1795** and 1798, H and in Philadelphia, in 1793 and 1798 : 11 and that the yellow fever has prevailed in the United States in those seasons when the heat, combined with moisture, was most favourable to such assimilating or fermentative process is also proverbially true. It is also to be observed, as universally admitted, that the same disease has uniformly been extinguished by the approach of frost, which destroys such fermentative process.

Another argument in favor of this explanation is derived from the fact that this disease has, in several instances, been introduced into our cities, without extending beyond the individuals who have introduced it ; manifestly owing to the active exertions of a vigilant police, at the same time that every attention was paid in preserving cleanliness about the persons of the sick. This was remarkably the case in the year 1804, when the yellow fever was introduced at the Wallabout, on Long-Island, and in 1809, when the same disease prevailed at Brooklyn. In each of those years the fever was introduced into this city by persons who had received the infection on Long-Island, but, owing to the circumstances just mentioned, it was not communicated to others: while the same disorder,

Diseases of the Army, Appendix.
Experimental Essays,
Experimental Essays and Experimental Enquiry.
See Note E.
See Bayley on the Yellow Fever of 1795.
Hardie on the Yellow Fever of 1798.

See Rush and Currie.

⁺ Anatomy of the Absorbing Vessels. § Experimental Essays. * Walker's Inquiry into the Small pox.

owing to local circumstances, spread in the vicinity of those places on Long-Island where it had first appeared.*

During the year 1811, the yellow fever was also introduced into the city of Amboy, New-Jersey, from the Havana, but did not spread beyond those persons who were first attacked in consequence of their immediate exposure to the air of the infected vessel. The local circumstances of Amboy, its elevated situation, its dry and sandy soil, its wide streets and spacious houses, their distance from each other, and the remarkable cleanliness of the town, most satisfactorily account for the sudden extinction of the disease, while the evidence of its importation must be admitted to be conclusive.[†]

But there is another circumstance which particularly merits attention : in every epidemic visitation of the yellow fever, several days, viz. from eight to twelve, or fourteen, have generally elapsed between the first cases that appeared, and the communication of it to other persons, even in the same neighbourhood ; insomuch that not only our citizens, but our physicians themselves, have been led to doubt the existence of the disease, and to stigmatize as alarmists those who first announced the deadly visitor.1 I can never forget the occasion, in 1795, when that venerable and experienced physician, the late Dr. John Bard, assembled the physicians of this city to announce to them the first cases of this disease which he had observed in the family of his friend, Mr. Jenkins. The physicians met, but declared they had seen no other fevers than what they had been accustomed to observe every year, and even doubted, on that occasion, the correctness of Dr. Bard's observations, relative to the nature and character of the disease to which he called their attention : but that accurate observer had been too familiarly conversant with the yellow fever as it appeared in New-York in 1743 and 1762, and too well knew the pathognomonic symptoms of that disease to confound it with the fevers of our own climate : he, accordingly, in the most emphatic language, replied to their doubts, "Gentlemen, within a fortnight you will all see and acknowledge the West-India yellow fever to exist in our city." The event is well known. The same interval between the first cases of the disease and its subsequent diffusion in the neighbourhood where it first made its appearance is noticed by almost every writer who has recorded the yellow fever in the United States.

A similar interval has been frequently noticed in the history of the plague. Dr. Russell, in his account of the plague of Marseilles, in 1720, observes, "that from the 12th of July to the 23d there was a deceitful pause, during which the popular apprehensions began to subside. The physicians were reproached with ignorance in having mistaken ordinary fevers for the plague. The disease, however, in this interval, had continued to spread in the Rue de l'Escale, where it made its first appearance."

It has also been remarked of the plague, as well as of the yellow fever, that the infection spread most rapidly when the atmosphere was not only heated and loaded with moisture, but when it was least agitated by wind or thunder storms. During those calms, when the air may be said to be relatively at rest, it has been uniformly remarked, that the

. 038

^{*} American Med. and Phil. Reg. vol. 2. p. 95, &c.

⁺ See American Med. and Phil. Reg. vol. 3, also Edinburgh Med. and Surg. Journal, and the Med. and Phys. Journal of London.—See Note F.

[‡] See Note G.

See Bayley and Hardie on the Epidemic of 1795 .- See also Currie on the Fever of 1799. History of the Plague.

contagion of the yellow fever has multiplied itself most extensively, as was always very apparent by the greater number that were seized within five or six days after such close weather had been observed, all which circumstances certainly conspire to promote the fermentative process that has been contended for.

This is not all : whenever the yellow fever has been introduced into the cities of the United States, its first extension has always been slow and gradual. Upon several occasions its boundaries have been accurately defined by our board of health. This, as I have stated on a former occasion, was remarkably the case in this city in 1805. The disease, in that year, was confined, for some weeks, to a small portion of the eastern side of the city, and, as stated by the board of health, " not a case occurred, in any part of the town, that was not referable to that as its source."* This fact being ascertained, the board accordingly forbade intercourse with the infected portion of our city, and ordered an abandonment of that part of the town, threatening violent measures if their orders were not immediately complied with. In a short time after, the infection extended a few streets further; the board of health again defined its limits, and again declared that still not a case had occurred that could not be traced to this part of the city as its source."

Will not the same assimilating or fermentative process furnish the most satisfactory solution of the fact noticed by Boerhaave, Cullen, Lind, Russell, and many others, that fomiles are more to be dreaded than the excretions alone proceeding from the diseased body ? Not, however, in the manner those authors suppose, that such fomites acquire greater virulence ; but, that by the same process the specific poison has been more extensively multiplied by means of the atmosphere and foul excretions which are involved in the clothing worn by the sick; and that by the same means the danger of the infection has been increased in the same degree that the poison has been multiplied. As a further evidence, too, that the contagion is multiplied, but not more concentrated, as those writers have imagined, it is a fact established by every writer on those contagious diseases, that the first cases of every epidemic are uniformly the most fatal; but that, as the season advances, the danger of taking the disease is increased, while the disease itself has, perhaps, become even milder than it was in the commencement.

Let me further ask, do not the processes lately introduced for disinfecting the air by means of the fumes of the acetic acid, the oxygenated muriatic acid gas, the nitric, and sulphuric acid vapours, operate by making new combinations with some of the ingredients constituting the tainted atmosphere, and thereby decomposing the morbid compound? According to Dr. Crawford, "the fluids which destroy the fætid odours most speedily are those which are acknowledged to contain the greater portion of oxygen, and it is, therefore, extremely probable that this change depends on the union of the oxygen with animal hepatic gas, or some one of its constituent parts." But the explanation which has been offered by the late Dr. Garnett, of the manner in which the oxygen thus employed combines with the hydrogen gas which holds the morbid secretions in solution, appears to me the most satisfactory explanation that has been given of those phenomena.[‡]

[‡] Proceedings of the Board of Health of Manchester, p. 40-42. Roberton's Treatise on Medical Police, vol. 2. p. 127. Robertson's Natural History of the Atmosphere, vol. 2. p. 352. See Note I.

^{*} Hardie's Account of the Malignant Fever of 1805.

⁺ Chisholm's Letter to Haygarth .- See Note H.

From these facts, I have been led to conclude,

1st. That an impure atmosphere is indispensably necessary to multiply and extend the specific poison, constituting *plague*, *dysentery*, *typhus*, and *yellow fever*.

2dly. That the impurities of the atmosphere do not produce their effects, in the manner suggested by Dr. Chisholm, by increasing the susceptibility of the system to be acted upon by the peculiar virus of those diseases.

3dly. That, instead of predisposing the body to be thus acted upon, the reverse is the fact; that the predisposition of those who are most exposed to such impure air is less, while those who reside in the pure air of the country are most liable to be infected when exposed to the contagion.

4thly. That the impurities of the atmosphere are fermentable materials, to be called into action by the specific ferment of those diseases, aided by heat, moisture, and a calm state of the atmosphere; and that as far as such atmosphere extends, and the circumstances favourable to such fermentative or assimilating process continue, so far those diseases become epidemic, but no further.

The same idea of an assimilating process appears to be expressed by Lucretius, when, speaking of the contagiousness of the plague, he observes,

> " Proinde, ubi se cœlum, quod nobis forte venenum, Conmovet, atque aer inimicus serpere cœpit; Ut nebula ac nubes paullatim repit, et omne, Qua graditur, conturbat, et immutare coactat. Fit quoque, ut in nostrum quom venit denique cœlum Conrumpat, reddatque sui simile, atque alienum." LUCRETIUS, de Nat. Rerum, lib. VI.

Or, as it has been rendered by that learned surgeon and accomplished scholar, John Mason Good, Esq.

> " But when the heaven, of poisonous power to us, First moves remote, its hostile effluence creeps Slow, like a mist or vapour : all around Transforming as it passes, till at length, Reach'd our own region, it the total scene Taints, and assimilates, and loads with death."

If the view which has been taken of this subject be correct, a still more important truth is the result; that, while by a rigid and well-executed system of quarantine laws we have it in our power to guard against the introduction of the spark that kindles the flame, we are also enabled, by means of domestic cleanliness and ventilation, to extinguish it when introduced. For this purpose our magistrates and guardians of the public health cannot be too attentive in their police regulations to have all noxious materials removed from our streets and our dwellings; and, at the same time that they are ornamenting our cities by the erection of magnificent buildings, and the introduction of other important improvements, they should also avail themselves of every opportunity which may present of widening our streets, and of reserving squares and other pieces of ground to be ever kept vacant, as among the most effectual means of preserving the health of our citizens, and guarding against the propagation of contagious diseases.

-το Πελασγικόν α εγόν αμεινον.

-" Best is Pelasgic empty"

was wisely expressed by the Pythian oracle; thereby denoting that every large and populous city, as well as Athens, should have its *pelas*gics, or vacant pieces of ground, as so many reservoirs of pure air for the purpose of counteracting the effects of contagion when introduced.

ILLUSTRATIVE NOTES.

1

NOTE A. (See page 845.)

'The American publishers of the New-York edition of Neale's translation of the work of Assalini on the plague of Egypt, in their introductory observations, have, among others, the following singular remark:

"The existence of such contagion [of the plague] has never been proved by the evidence of one of the senses. The contagion is a mere conceit of the mind; and all reasoning upon such a visionary and fancied agent can be but hypothesis, and have no better claim to our assent than the fluid of magnetism, and the ether of gravitation; as assumption not near so worthy of our assent, as if it had been said, that the invisible angel of destruction had literally and bodily descended, sword in hand, to execute a heavy jud gment of his Lord."

In refutation of these extraordinary and unwarrantable assertions, it were an easy matter to cite a volume of evidence. The following facts, selected from others of a similar kind, will, I trust, be sufficient for the purpose of demonstrating the fallacy of the doctrine of the American publishers referred to, and the correctness of the view that has been contended for, relative to the contagious character of the plague.

Dr. Guthrie, a celebrated physician of St. Petersburgh, in his inquiries relative to the contagiousness of the plague, observes :

"Chance threw in my way an excellent opportunity of examining into the merits of this opinion, by consulting the physicians and surgeons of the Russian army, lying in the conquered Turkish provinces of Moldavia and Wallachia, where the plague ever obtained more or less during the whole war, and at the beginning raged with destructive violence; and on addressing myself to Baron Ash, physician general, I had an answer that met my ideas on the subject.

"The difficulty of ascertaining the exact time when the infection is received, and, consequently, the interval that takes place before the attack of the pestilential fever, must appear upon the face of the case, except experiments were to be made on purpose, which is scarcely to be expected. However, the intrepidity of a single man has thrown some light upon the matter : this was Matthias Deggio, one of the surgeons of the hospital at Bucharest, a building appropriated to the cure of the plague in the Russian army.

"He, perceiving the gentlemen of his profession condemned, in a manner, to death, if punctual in their duty, had the resolution to inoculate himself for the plague, in the full confidence of its efficacy, and ever afterwards found himself invulnerable, whilst his companions around hims were falling victims to its fury. He produced the disease by inserting, with a point of a lancet, under the epidermis of his arm, matter from a pestiferous abscess, and followed the cold regimen observed in the small pox, as he had imitated its mode of inoculation; on the fourth day of the puncture the fever declared itself."

Dr. Guthrie adds "the Baron then said a great deal in favour of inoculation of the plague, and supported his opinion with the case of Mathias Deggio given above; and the analogy that has been observed between the plague, small pox," &c. (Medical Commentaries Edin. vol. 8.)

Another fact of a similar nature is recorded by Sir Robert Wilson: "That daring spirit of investigation into the causes and effects of those discases, whose principles are yet unknown, and which has so much distinguished the profession, was not to be intimidated by the menacing consequences of a bold examination into the powers and properties of the plague.

" Dr. Whyte, an English physician, determined to discover if this malady, so destructive to a large portion of the globe, and which filled with apprehension the remainder, could not be checked, or rendered less virulent, by the introduction of inoculation.

"Resolved to become the patient of his own speculation, during the time the plague raged again at Rosetta, (which it did towards the fall of the year, when numbers of Sepoys died,) he inoculated himself with matter taken from the buboes of an infected person. The attempt failed twice; the third proved fatal; in three days after the symptoms appeared, he died, falling a much-to-be-lamented victim to a disinterested zeal, benevolently and intrepidly directed for the benefit and happiness of the community." Wilson's Hist. of the British Expedition to Egypt, 4to. page 257.

The highly respectable Dr. M'Gregor, (see Medical Sketches of the Expedition to Egypt from India) relates the same fact more circumstantially as follows : " I know not that I can better describe the disease than by a short statement of the cases of some of the medical gentlemen who had the disease, most of whom wrote me accurately every thing that they felt. Dr. Whyte entered the pest-house at El Hammed, on the evening of the 2d of January, 1802. In a letter of that date he writes to me, ' I just now inoculated myself, by friction, with bubonic matter on the left thigh ;' on the 3d, he says, 'I have this morning inoculated myself, by incision, on the right fore arm.' Mr. Rice, then doing duty in the pest-house at El Hammed, gives the whole of the case. In a letter on the 3d of January, he writes to me, ' Dr. Whyte came here last night ; soon after he came in, he rubbed some matter from the bubo of a woman, on the inside of his thighs. The next morning, he inoculated himself in the wrist with a lancet, with matter taken from the running bubo of a Sepoy :' In subsequent letters Mr. Rice says, ' that Dr. Whyte continued in good health on the 5th, and all day on the 6th, till the evening, when he was attacked with rigors and other febrile symptoms. After sweating profusely, he was better in the morning of the 7th, but in the afternoon the shivering returned ; and after it had continued 30 minutes, a severe hot stage come on, then a profuse sweating followed, but with it much affection of the head, tremor of the limbs, particularly of the upper extremities, tongue black and dry, skin hot, pulse full, hard, and irregular, thirst, great prostration of strength, and anxiety. The head was the only place he complained of, and it seemed to be the principal seat of his disease : On the 8th, these symptoms continued and there was some delirium ; he begged to be removed from the pest-house

865

at El Hammed, to the old pest-house at Rosetta, under the charge of the Arabs. He was removed on the morning of the 9th, and died in the afternoon of that day very delirious."

Another instance of the same intrepid, but benevolent effort to diminish the sufferings of humanity, is recorded by Sonnini, (Travels into Greece and Turkey, London ed. p. 496.) " Every physician," says that writer, " has not the courage, or, to speak more correctly, the madness of that Russian surgeon, prisoner at Constantinople with a number of his countrymen, who took it into his head to inoculate these unfortunate beings with the plague, in order to render the contagion less destructive: by this means he killed two hundred of these prisoners; and, fortunately for the rest, the inoculator, after having performed the operation on himself, died of his own treatment."

M. Assalini has stated, in corroboration of his own opinion of the noncontagiousness of the plague, that M. Desgenettes, the chief physician to the army of the East, while in Syria, inoculated himself with the matter of the plague, without taking the disease, and that he made this inoculation under the persuasion that the plague was not contagious. The following observations, taken from the work of M. Desgenettes himself, will clearly show the incorrect statement of M. Assalini on this subject, and that Dr. Desgenettes considered the contagiousness of the plague as absolutely demonstrated.

" Ce fut pour rassurer les imaginations et le courage ébranlé de l'armée, qu'au milieu de l'hôpital je trempai une lancette dans le pus d'un bubon, appartenant à un convalescent de la maladie au premier degré, et que je me fis une légere piqure dans l'aîne et au voisinage de l'aisselle, sans prendre d'autres précautions que celles de me laver avec de l'eau et du savon qui me furent offerts. J'eus pendant plus de trois semaines deux petits points d'inflammation correspondants aux deux piqures, et ils étoient encore très sensibles lorsqu'au retour d'Acre je me baignai en présence d'une partie de l'armée dans la baie de Césarée. Cette expérience incomplete, et sur laquelle je me suis vu oblige de donner quelques détails à cause du bruit qu'elle a fait, prouve peu de chose pour l'art ; elle n'infirme point la transmission de la contagion, démontrée par mille exemples; elle fait seulement voir que les conditions nécessaires pour qu'elle ait lieu ne sont pas bien déterminées :" And, as a further evidence that this experiment, if it deserves the name of an experiment, was made for the purpose, as Dr. Desgenettes declares, of inspiring the troops with confidence, he adds, " Je crois avoir couru plus de danger avec un but d'utilité moins grand, lorsqu'invité par le quartier-maître de la soixante-quinzieme demi-brigade, une heure avant sa mort, à boire dans son verre une portion de son breuvage, je n'hésitai pas à lui donner cet encouragement." (Histoire Médicale de l'Armée d'Orient, par le Medecin en Chef, R. Desgenelles, a Paris, an x. 1802.)

In addition to the testimony of Dr. Desgenettes, I subjoin the following interesting extract of a letter from Alire R. Delile, M. D., who accompanied the French army in their expedition to Eypt, and who, as a member of the Institute, had the most ample oportunity of obtaining correct information relative to the opinions of the medical staff on this subject.

DEAR SIR,

I AM happy of any opportunity which reminds you of me, and on the subject upon which you desired an anwer, I am ready to give it to you.

Comparisons have been made between contagious diseases, viz. the plague of the east, and the yellow fever of America. Opinions have been deduced from the examination of facts in different cases; but facts have not always been sufficiently ascertained for us to rest our opinions indiscriminately upon them.

I was in Egypt a witness to many facts which I recollect perfectly. A report that the inoculation of the plague had been attempted in vain must have originated from letters sent from Syria to France, and notes spread afterwards through Europe and America.

From several of my friends and colleagues of the commission of arts. namely, M. Coquebert and M. Champy, who died of the plague, M. Pothier, who recovered, having been attended by M. Desgenettes, I have had strong reasons to convince myself of the contagiousness of the plague. The quarantine laws established of old, with a great deal of severity in France, after many distressful events, the preventive means used by the Europeans settled in the cities of the east, who, by shutting themselves and their families in houses, and by avoiding contact with people, and with every thing from out of doors, except when well washed, and who are never attacked with the disease; while the loss of those who have remained exposed to the contagion, often lamented, have been sufficient examples to convince me early of the truth of that opinion. Further I cannot say any thing from my own experience. The French physicians differed in their opinions whether the plague was indigenous or accidentally imported in Egypt, but none of them denied its contagiousness. Owing, perhaps, to the same opinion that I had, and to the natural propensity to imitate what others did with success, in avoiding, as much as they could, communication and contact, I escaped the danger, and I am happily placed in the situation to express to you the sentiments of esteem with which I remain,

Sir, your most obedient,

humble servant, ALIRE R. DELILE.

Dr. HOSACK.

Without further enlarging on this head, we are, I believe, prepared to conclude, with the learned Dr. Parr, "That those who have suggested and disseminated doubts of the contagiousness of plague, are answerable for the lives of thousands, and, in some instances, have paid the forfeit with their own." London Medical Dictionary.

NOTE B. (See page 855.)

I have remarked in the text as an evidence, among others, that the yellow fever which prevailed in New-York in the year 1798, was not produced by putrid beef, that those persons who were employed in removing such putrid provisions from the city escaped the yellow fever. The same respectable gentleman, Mr. Edmund Prior, who furnished me with that fact, has also informed me, that of *forty* persons who were engaged in that particular service, under his immediate inspection, *thirty-eight* were attacked with a complaint of a very different character, the *dysentery*; which disease it is well known to all practical writers, frequently arises from decomposed animal and vegetable matter, as its exciting cause.

The remaining two persons who had been thus employed by Mr. Prior, escaped the dysentery, with which their comrades were afflicted; but upon leaving that service, and being afterwards exposed to the contagion

of *yellow fever*, while working on board of ships, they fell victims to that disease; a circumstance which clearly shows that dysentery and yellow fever derive their origin from different sources : for additional particulars on this head, see Sketch of the Rise and Progress of the Yellow Fever, &c. by William Currie, Philadelphia, 1800.

That the yellow fever, of 1798, did not proceed from the putrid beef, to which many physicians ascribed its origin in that year, is also evident from the facts stated in the following extract from a letter which I received from the Rev. Dr. M'Knight of New-York, dated November, 6th, 1809.

" In the year 1798, Melancthon Smith, and another man whose name I do not recollect, were the two first instances of the yellow fever in New-York. They had both been on board the ship Fame, as she came up to the New Slip in the East River, where she unloaded her ballast, and emptied her bilge water. The stench occasioned thereby was so intolerable, that, the wind being south, the inhabitants on the north side of the dock had to shut up their doors and windows, and some of them left their houses. To my knowledge, as many as twelve or fifteen died in that neighbourhood, in the course of two weeks, several of whose funerals I attended. This same vessel was afterwards removed to a dock in the vicinity of the Coffee-House: there several persons, who wrought on board of her, who resided in Eden's Alley, took the fever, and carried it up into that part of the town. Just at this time, there was a very heavy rain, which filled most of the cellars, in the lower part of the city. The fever raged with alarming violence on Golden Hill. It assumed the appearance of the plague."

Thus, then, it appears that many cases of the fever of that year, existed in the city, before the heavy fall of rain took place, and its effects upon the stored provisions were perceived; consequently, the yellow fever of that season did not proceed from those putrid materials as its source. That the foul state of the air which ensued lent wings to the contagion, I trust will by all be admitted.

NOTE C. (See page 856.)

To employ the language of that distinguished medical philosopher, Dr. Chisholm, it has become a kind of axiom in medical physics, that the effluvia of decomposed animal bodies are the most certain and frequent cause of malignant and pestilential fevers.

This opinion, which has been promulgated from age to age, and which has been so generally received, because it has not been investigated, has, at length, been most ably examined and refuted by Dr. Chisholm. See his learned and elaborate essay on this subject in the Edinburgh Medical and Surgical Journal; also, his letter to Haygarth.

It is also a proof of the innocence of dead animal matter and of the communication of the plague by a specific secretion from the living body, that the corpses of those who die of plague do not convey the disease.

" It is remarkable" says Mr. Howard, "That when the corpse is cold of a person dead of the plague, it does not infect the air by any noxious exhalations. This is so much believed in Turkey, that the people there are not afraid to handle such corpses. The governor at the French hospital in Smyrna told me, that in the last dreadful plague there, his house was rendered almost intolerable by an offensive scent, (especially if he opened any of those windows which looked towards the great burying ground, where numbers every day were left unburied;) but that it had no effect upon the health either of himself or his family. An opulent merchant in this city likewise told me, that he and his family had felt the same inconvenience, without any bad consequences." Howard on Lazarettos, 2d ed. Lond. 4to, page 25.

- Rondeletius, as quoted by Sennertus, asserted that he had dissected bodies dead of the plague in presence of many of his pupils with perfect safety. Much interesting information on this subject will be found in the first volume of Dr. Ferriar's Medical Histories and Reflections. Dr. Ferriar remarks.

" It is a general opinion, that pestilential disorders are occasioned by the effluvia of dead bodies, but there is reason to question the truth of this. When plague has appeared in the neighbourhood of places where many bodies had remained unburied, after general engagements, other causes can be pointed out as more likely to have produced it. But many instances can be produced in which thousands of dead bodies have been left to putrefy on the field of battle, without causing pestilential distempers. This was not unnoticed by the attentive Diemerbroek. " Cadavera, sive hominum," says he, " sive aliorum animalium putrescentia pestem non generare, docent multæ magnæ strages, in quibus talis cadaverum inhumatorum putrefactio nullas pestes induxit. Anno 1642 in agro Juliacensi, maxima strages facta est, et ad minimum 8000 militum, occisa fuerunt præter majorem adhuc famulorum, rusticorum, aurigarum, puerorum & mulierum numerum, atque equorum copiam innumerabilem; corpora inhumata sub diu computruerunt, nulla tamen pestis insecuta est. Hic in Germania, durantibus his nostri ævi crudelissimis bellis, etiam plurimæ maximæ strages factæ sunt, post multas tamen illarum nulla peste subsequente." (P. 31.) These facts are strengthened by a wellknown circumstance, that in no case could the origin of a putrid fever be ever traced to the effluvia of dead bodies in a dissecting room. Nor have fevers been observed to originate, or to rage more severely in houses surrounding church-yards, in the middle of large towns, though the stench of the putrid bodies, over-heaped in such receptacles, is often insufferably offensive."

It has also been stated, that decomposed vegetable matter is not, as contended for by many physicians, the cause of yellow fever. The following fact, stated by Dr. John Stewart, of Grenada, abundantly proves that vegetable filth has no more agency in the production of that peculiar type of fever than putrid animal substances. "That vegetable and animal matters in a state of putrefaction do produce disease is not to be denied; but that vegetable matter in a state of corruption is, on many occasions, harmless, is evident, from the very offensive heaps of cotton-seed, and the pulpy covering of the coffee-berry, which are daily to be met with in Demerara, without being considered as a cause of fever ; nor should this circumstance be omitted, that when fever does prevail, it is at a season when those causes do not act powerfully." See Observations on the Nature and Treatment of the Malignant or Yellow Fever which prevailed in the island of Grenada, (W. I.) in the years 1793, 1794, and 1795, in a Letter to David Hosack, from John Stewart, M. D., &c. &c. Amer. Med. and Phil. Register, vol. 3. p. 183.

It may also be remarked as an additional testimony to that stated by Dr. Stewart, to prove that the yellow fever does not derive its origin from decomposed vegetable matter, that whenever that disease has prevailed in the United States, it has not appeared in the country where such vegetable matter is most abundant; but has been chiefly confined to our largest

cities, and those towns which are situated on our seaboard; a fact totally inexplicable upon the principle that the yellow fever is the product of vegetable putrefaction. I am fully aware the opinion has been entertained that this form of fever prevails in the interior of our country, and especially in the vicinity of the lakes; but whoever will consult the statements furnished by physicians residing there, and who have had the best means of obtaining correct information, will find ample refutation of that opinion. See Frisbre's Sketch of the Medical Topography of the Military Tract of the State of New-York; and Brown's Sketch of the Country natered by the Mohawk River, & Amer. Med. and Phil. Register vol. 4.; Needham's Sketch of the Medical Topography of Onondaga, state of New-York. See Barton's Med. and Phys. Journ. 1st supplement.

But we need not confine ourselves to European writers for information on this subject. Similar facts have been observed in our own country, and in this city in particular, and equally show the absurdity of resorting to vegetable or animal putrefaction as the source of the malignant fever with which the United States have been recently visited.

Adverting to the condition of the city of New-York anterior to the American revolution, and before a regular system of police regulations was adopted; to the offensive state of the town during the revolutionary war, when inhabited by the British troops; to the immense collection of foul materials of every sort in the cellars of the numerous buildings destroyed by the great fire of 1776, during the whole of which period this city enjoyed a total exemption from the pestilential fever, we must be convinced of the limited and incorrect views of those who look no further for the origin of this evil. In like manner, the offensive state of our slips, our wharves, and our market-places, until within a very few years : the putrefactive processes attendant upon our tanneries, morocco, starch, and glue manufactories, slaughter-houses, tallow-chandleries, sugar-houses, &c. &c. the filthy and neglected condition of our streets, and, we may add, of many of our burial grounds, furnish incontestible evidence that these are innocent when considered as the primary causes of the mortal epidemics which have desolated our cities. The influence of such an impure state of the atmosphere, resulting from these various causes, as a secondary agent in multiplying and diffusing the poison of fever when introduced, has already, I trust, been made sufficiently manifest.

Mr. Howard, in his remarks on the plague, (see History of Lazarellos, p. 43.) adverting to the opinions of those who questioned the contagiousness of that disease, asks, "Have not some of our professors sullied their names with such dangerous doctrines? From no other cause," he continues, "than the errors of physicians, who continually maintained that the disease, then epidemic, was not contagious, happened that terrible visitation which, in 1743, ravaged the city of Messina and its vicinity, with the loss of above forty-three thousand individuals, in the short space of only three months."

May it not with equal propriety be asked, can the physicians of the United States, who shall carefully have reflected upon the facts which have just been stated, and others of a similar nature which might easily be adduced, persist in the belief they have expressed, that the pestilential fever that has appeared in our cities and seaport towns is the product of decomposed animal and vegetable matter?

NOTE D. (See page 857.)

The following statement fully illustrates the principle, that those who are accustomed to breathe an impure air frequently escape disease, while those who from their better condition in life enjoy the more pure atmosphere, are readily attacked with contagious fever when exposed to its exciting cause.

"The most pernicious infection," says Lord Bacon, "next the plague, is the smell of the jail, when the prisoners have been long, and close, and nastily kept; whereof we have had in our time experience twice or thrice, when both the judges that sat upon the jail, and numbers of those who attended the business, or were present, sickened upon it and died. Therefore, it were good wisdom that in such cases the jail were aired before they be brought forth." Nat. Hisl. exp. DCCCCXIV.

In Stowe's Chronicle a more particular account is given of the same circumstances, as occurring at the fatal assizes held in the year 1577, in the following words: " On the 4th, 5th, and 6th days of July were the assizes held at Oxon, where was arraigned and condemned Rowland Jenkins for a seditious tongue; at which time there arose amidst the people such a damp, that almost all were smothered. Very few escaped that were not taken. Here died in Oxon three hundred persons; and sickened there, but died in other places, two hundred and odd." " Of the same kind of infection," says Sir John Pringle, " we have an unhappy instance so fresh in our memory, that I needed not to have mentioned it here, had it not been for such as live at a distance, or those who are to come after us. In the year 1750, on the 11th of May, the sessions began at the Old Bailey, and continued for some days; in which time there were more criminals tried, and a greater multitude was present in the court, than usual. The hall in the Old Bailey was a room of only about thirty feet square." " The bench consisted of six persons, viz. the lord mayor, three of the judges, one of the aldermen, and the recorder, whereof four died, together with two or three of the counsel, one of the under-sheriffs, several of the Middlesex jury, and others present, to the amount of above forty; without making allowance for those of a lower rank, whose death may not have been heard of; and without including any that did not sicken within a fortnight after the sessions."

Similar instances of infection are related to have taken place at the Black assizes, at Taunton, and at those of Exeter, in 1586. See Rees's Cyclopædia art. Contagion.

Facts of a like nature have fallen under the notice of that accurate observer, Sir Gilbert Blane. An extract from his letter on this subject is here inserted.

Extract of a Letter from Sir Gilbert Blane, M. D. &c. to the Hon. Rufus King, Esq. Minister at the Court of St. James from the United States of America, dated

London, 26th November, 1798.

SIR,

I sit down to perform the promise I made you this morning, of putting on paper some remarks on the nature of the yellow fever, and the means of preventing it.

In doing this I shall chiefly confine myself to those views of it in which the magistrate is concerned. The adopting of measures for the prevention of disease is one of the most important duties of a wise and

patriotic government; and the discovery of these means, as well as the efficiency of the steps to be taken, must depend on a thorough knowledge of the causes by which it is excited and influenced. My opportunities upon actual service in the West Indies in the late war, when physician to the fleet under the command of Lord Rodney and Admiral Pigot, and my present official duty as a member of the Medical Board of the Navy, have necessarily brought to my knowledge a number of facts relating to this subject, and I shall be extremely happy if the communication of some of the most important of them can throw any light, which may prove useful to the American government in checking an evil so afflicting and calamitous.

The first question that occurs with a view to preventive measures is, whether this disease be infectious, and under what circumstances it is so?

In those situations in which I observed it in the West Indies it was evidently so. There was the most incontestible evidence of this, both on board of ships and at Hospitals, and the doubts which have been started on this point, seem to have arisen from the operation of infection being blended with that of other causes, which must concur with it in order to give it effect.

But whatever doubts there may be on this subject in the West Indies, there can be none in the climate of North America. This will be best proved and illustrated by an example.

On the 16th of May, 1795, the Thetis and Hussar frigates captured two French armed ships from Gaudaloupe on the coast of America. One of these had the yellow fever on board, and out of fourteen men sent from the Hussar to take care of her, nine died of this fever before she reached Halifax on the 28th of the same month, and the five others were sent to the hospital sick of the same distemper. Part of the prisoners were removed on board of the Hussar, and though care was taken to select those seemingly in perfect health, the disease spread rapidly in that ship, so that nearly one third of the whole crew was more or less affected by it.

This fact carries a conviction of the reality of infection, as irresistible as volumes of argument; and it further affords matter of important and instructive information, by proving that the infection may be conveyed by the persons or clothes of men in health. Blane's Diseases of Seamen, p. 605-607. 3d edit.

The principle which we have endeavoured to illustrate relative to the operation of febrile infection upon individuals unaccustomed to its influence has, in several instances, been strikingly exemplified by circumstances which have occurred in the Debtor's Prison, and in the Bridewell of New-York. The following memorandum, made at my request by Dr. J. W. Francis, is in point on this subject.

"In the month of September, 1811, a febrile disorder of the typhoid character make its appearance in the Debtor's Prison of this city: its origin was owing to causes similar to those which usually produce a vitiated state of the atmosphere in confined apartments, the want of pure air, and the crowding of a large number of persons together, &c. &c. The contagion thus engendered was observed to operate with peculiar severity upon those individuals who were suddenly introduced into this vitiated air. About the 16th of July, 1814, several cases of the *typhus* carcerum occurred in the Bridewell of New-York. The disease was first observed to exist in an apartment of the institution commonly called the

eastern wing, a room about fifty feet long and twenty-five broad. Within a very few days after, the complaint became more general; and out of eighty-five individuals at that time confined in this part of the building, nearly forty were taken ill with symptoms characteristic of typhoid fever. The disease, in this instance, as in the former, was produced from the local circumstances of the place; the crowded condition of the ward, the want of cleanliness about the persons and in the clothing of the prisoners, and the neglect of free ventilation. The increased impurities of the atmosphere of the apartment seemed to give additional activity to the virulence of the disease : of the persons thus affected, a large majority were those who had come from a pure air, and were but recently subjected to the noxious air of the place, several not more than thirty or forty hours, and many not more than three or four days. The infection was more readily communicated to those, too, who were naturally possessed of vigorous and robust constitutions, and its effects were, in most cases, more violent upon persons of this description than upon others. That the sphere of the infection was confined within certain limits, as affirmed by Dr. Lind of the malignant fever at the naval hospital at Haslar, and lately most satisfactorily shown by induction from wellattested facts concerning typhoid infection in general, (See Letter of Dr. Haygarth to Dr. Percival,) was abundantly manifest from the healthy condition of the prisoners in other apartments of the Bridewell. The progress of the disease, which I have thus briefly noticed, was arrested by the removal of the sick, and the materials impregnated with the morbific poison; by the introduction of pure air, by ablution, and by other means now most generally had recourse to for the purification of feverwards and houses of recovery, as recommended by Dr. Ferriar.

"It has again and again been observed, by the keepers of our prisons, that those criminals who have long been accustomed to breathe the vitiated air of the crowded apartments of these institutions very frequently escape febrile contagion: the poison itself might, at first view, appear to have lost a portion of its virulence; but it has with more propriety been maintained that the individuals thus inured to its influence are, from habit, exposed to it with impunity; while, on the other hand, the reverse is the case with the unassimilated, when subjected to the operation of an impure air, deriving its noxious properties from concentrated human effluvia. It is a remark of most writers, that the infection of typhus, whether occurring in jails, ships, or elsewhere, becomes concentrated, and consequently, more active by the cold of winter. This opinion is strengthened by the well-known fact, that a greater number of deaths takes place from fevers of this nature, in our prisons, during the winter than in the summer season."

NOTE E. (See page 859.)

I HAVE expressed the belief that the changes which the atmosphere undergoes during the prevalence of certain pestilential disorders are ascribable to a fermentative or assimilating process. I am strengthened in this opinion, which I have for many years maintained, by the recent and elaborate investigations of MM. Gay-Lussac, De Saussure, and other distinguished chemists, which have thrown much light upon the subject

of fermentation, and also by some interesting observations lately published in the Edinburgh Review. See Edinburgh Review for April, 1814.

For a perspicuous elucidation of the manner in which the poison of diseases of specific contagion operates upon the human constitution, in assimilating the mass of fluids to its own peculiar nature, the reader may consult an Essay published by Dr. J. W. Francis, late Professor of Materia Medica in the University of the State of New-York, and inserted in the American Medical and Philosophical Register, (vol. 4, p. 476-519,) also a valuable Dissertation on the Pathology of the Human Fluids, by Dr. Dyckman, of New-York.

NOTE F. (See page 860.)

There is scarcely to be found on record a series of facts which so conclusively prove the specific character of the pestilential or yellow fever, or points out the circumstances under which it is propagated or extinguished, as those referred to in the text : e. g. we have seen this disease introduced at the Wallabout on Long Island in the summer of 1804, and the poison diffusing itself in that neighbourhood as far as the impurity of the air extended; while the same disease conveyed from the Wallabout into the city of New-York, was instantly extinguished by means of the relative purity of the atmosphere, the effect of the rigid system of police then observed. See American Med. and Phil. Register, vol. 2.

In like manner, in the summer of 1809, (See Statement by Dr. Gillespie, Amer. Med. and Phil. Register, vol. 1.) the yellow fever was introduced and spread in the village of Brooklyn, Long Island; at the same time that the city of New-York, within eight hundred yards' distance, enjoyed the most perfect exemption from it; a fact which at once disproves the dependence of yellow fever upon a general constitution of atmosphere which many physicians believe to be necessary both for the origin and propogation of this form of fever. We are led to the same conclusion by a perusal of the report relative to the introduction of the yellow fever into the city of Amboy, New Jersey, in the summer of 1811. See Amer. Med. and Phil. Register, vol. 3.

NOTE G. (See page 861.)

The following extract of a letter from the Rev. Dr. Samuel S. Smith, the late president of Princeton College, shows that the fact I have stated of an interval having taken place between the first and subsequent cases of fevers is of so frequent occurrence, that it even attracts the notice of those who are unconnected with the medical profession.

Princeton, July 24th, 1808.

DEAR SIR,

I have not any doubt but that yellow fever contains a specific contagion, essentially variant from that of small pox, with which it has so often been compared in order to deny contagion being incident to it. It requires a certain putrid state of the atmosphere as a conductor, in order to impart it; and it may inoculate and assimilate any confined portion of atmosphere which has been exposed to the requisite causes of contamination, so that every part of it shall have power to communicate the poison. In the pure atmosphere of the country the poison is commonly so diluted, that it is too weak to excite the fever, except under peculiar circumstances.

In every instance in which yellow fever has been introduced into Philadelphia, one circumstance has invariably taken place : after the persons who

have first taken the disease have either died or recovered, there has been an interval of health for several days, usually from ten to thirteen or fourteen, before the alarm has been renewed. From this circumstance, I have concluded, that during that space of time the infection secretly works in the blood before it appears in fever. Often there is a second interval of apparent health, but not of so long a continuance. I hope that your view of the subject will carry more conviction with it than we have hitherto perceived; and I hope it will even contribute, among the more sensible part of the profession, who do not think merely by authority, to unite jarring opinions and to settle common principles.

SAMUEL S. SMITH.

By physicians who have recorded our epidemics such interval has been repeatedly observed. In Dr. Caldwell's Essay on the Yellow Fever of Philadelphia of 1805, it is very circumstantially noticed by that ingenious and able writer.

NOTE H. (See page 861.)

In the official document of the Board of Health of New-York, published on the 14th of September, 1805, they thus addressed the inhabitants of this city : " The Board have formed a decided opinion, that the principal seat of the prevailing disease [the malignant epidemic fever] is that part of the city included between Burling-slip and Old-slip as far west as Pearl-street. Almost all the cases of disease which have occurred, can be distinctly traced to a communication with that part of the city. It is a matter of extreme regret, that the repeated admonitions of the board, to remove from this quarter, have been disregarded by a number of individuals who have remained the self-devoted victims of disease and death. They conceive it their duty again to enjoin it upon their fellow citizens, who have continued there, to remove immediately." Again, and in the same address . " All persons who do not comply forthwith with this advice of the board, to remove from the above described part of the city, which is deemed the principal seat of the disease, and which does not contain more than thirty-three acres, will be considered guilty of a wanton exposure of their lives, and will justify the board in resorting to compulsory measures." The epidemic fever which prevailed in Philadelphia in 1793, spread in a similar manner, according to Dr. Rush and others. "For a while," says Dr. Rush, "this fever was confined to the above-mentioned part of the city, but the disorder is spreading, and now appears in other places, so that several are affected in other parts of Waterstreet; some in Second-street; some in Vine-street; some in Carter's-alley; some in other streets; but, in most cases, the contagion can be traced to Water-street." Proofs of the same kind might be taken from the most authentic accounts of the yellow fever as it has prevailed at other seasons, and in other cities and seaports of the United States : proofs wholly irreconcilable with the assertions of those who have declared that the malignant yellow fever arises at " distant and unconnected points :" that " no relation is observed between the source of the supposed contagion and the spreading of the disease to individuals or families;" and who have maintained that there " never was any successful attempt to trace, in regular series, the propagation of it to any number of persons from the first case, or from any single point of infection." See Rush's Account of the Bilious Remitting Yellow Fever as it appeared in Philadelphia in 1793; Account of the Yellow Fever of New-London in 1798; Hardie on the Malignant Fever of New-York in

1805; Chisholm's Letter to Haygarth; Official Documents published by the Board of Health of New-York; Amer. Med. and Phil. Register, &c. &c.

NOTE I. (See page 862.)

Hints on Purifying the air of Infected Apartments, by the late Dr. T. Garnett, Professor in the Royal Institution, &c.

"If the air contained in a phial, be rendered offensive by putrid animal and vegetable substances, it may almost instantly be made sweet by dropping into the phial a few drops of *oxygenated muriatic acid*; or more effectually still, by introducing into it a small quantity of oxygenated muriatic gas.

"This experiment may be easily made; and it will be found that the air will, in this way, be deprived of the most putrid taint possible. Morveau and Berthollet have found, that if oxygenated muriatic gas be disengaged in a dissecting room, the bad smell from the subject will be corrected for a time; and that if the subject be washed with oxygenated muriatic acid, it will exhale no bad smell for a considerable time. These curious, but wellascertained facts, naturally lead us to inquire into the action of the oxygenated muriatic acid, in correcting the putrid effluvia.

"It is now well known, that almost all the putrid smells disengaged by putrifying substances, are owing to the extrication of inflammable air, or hydrogen gas, loaded with some or all of the three following substances, sulphur, phosphorus, or ammonia; and these substances do not give out any very disagreeable smell, except when dissolved in hydrogen gas; but in that state we know the smell to be very unpleasant.

"Sulphurated hydrogen gas, or hepatic air, smells very disagreeably, but the hydrogen gas in which phosphorus has been dissolved, often smells most intolerably, resembling the refuse of blubber. The superabundant oxygen of the muriatic acid, unites with the hydrogen, and forms water; and the sulphur and phosphorus being no longer in a state of solution, become concrete, and the bad smell disappears.

"Though it is not yet proved, it seems very likely, from the experiments of Mr. Wall, and others, that the effluvia from the human body communicating infection, is hydrogen gas, charged with some animal substances.

" Is it not natural, from analogy, to conclude, that if these were deprived of their solubility in hydrogen gas, they would become innocent? and may we not reasonably suppose, that the oxygenated muriatic gas will deprive them, as well as other putrid effluvia, of their solubility?

"It certainly, I think, deserves a trial, which may be made at a very small expense, in the following manner:

"Take an ounce of the black oxyd of manganese in powder, and mix with it a quarter of a pound of common salt; put this mixture into an earthern vessel, and place it upon a chafing dish of coals in the room where the person labours under an infectious complaint; then pour upon it two ounces of sulphuric (vitriolic) acid, diluted with the same quantity of water.

"Oxygenated muriatic acid gas will be instantly disengaged, and perceived in all parts of the room, and will at least destroy any putrid or offensive smell; and I am inclined to hope, that it will likewise correct the contagious effluvia.

"When this gas is extricated in too great quantity, it will excite a cough; but I think that it will not be the case with the quantity I have mentioned; if it should, a less portion must be used, or the mixture may

be made without heat; but we know that bleachers are continually inhaling this gas in considerable quantity, without any disagreeable consequences. I should think there could be no difficulty in doing it in the house of any poor person; but it certainly might be very easily done in a fever-ward."

As connected with the same subject and illustrative of the condition of atmosphere produced by the introduction of an infectious ferment, and the means of destroying the noxious compound, I subjoin the following valuable communication from Samuel Bard, M. D. LL. D. the venerable and learned President of the College of Physicians and Surgeons, in the University of the State of New-York.

Hyde Park, July 27, 1808.

DEAR SIR,

I have read, with great pleasure, your arrangement and explanation of contagious diseases, and am, by your arguments, confirmed in the opinion I have always entertained of the agency of a ferment, sui generis, in the propagation of contagious and infectious diseases. I use these terms here indiscriminately : indeed, I believe the analogy between fermentation and its various products, and the progress and fomes of contagious distempers, applies more closely, and to a greater extent, than has been generally supposed.

For instance; under certain circumstances of heat and moisture, all vegetable and animal matters run into fermentation; that of vegetables passes through the stages of vinous and acetous to a species of putrefactive; that of animals likewise has its stages, as is evident in the fermentation of milk; and its products differ conspicuously according as flesh, fish, fat, blood, or eggs are the subjects of it.

An increased degree of heat always increases the rapidity with which fermentation goes on; and other circumstances of the atmosphere, a greater or less degree of moisture and dryness, a violent storm, thunder and lightning, moonlight, and probably many other less evident causes combining with the heat, variously change, hasten, or retard the process of fermentation, as every person conversant with these subjects well knows.

Again, the different constitutions, (or, if you please, a certain predisposition in vegetable and animal substances,) have the same effect in hastening, retarding, and variously modifying the products of fermentation: thus rich vegetable juices readily assume, and stop at, the vinous stage, and with difficulty can be made to go on to the acetous; poor and crude vegetable juices can hardly be arrested at the vinous stage, but run rapidly into the acetous; and cabbages, and all vegetables of that class, can hardly be made to produce either wine or vinegar, but quickly run into a kind of putrefactive fermentation. Fish putrefies more readily than flesh; and there is a great difference in this respect between the flesh of different animals.

All these circumstances are hastened, rendered more certain, and variously modified, by the addition of a ferment; and, lastly, a certain degree of cold prevents all fermentation, and stops it where it has already begun. So it is with infectious epidemics; certain degrees of heat and moisture in the atmosphere are necessary to their production; high degrees of heat always increase the spread, and add to the malignancy of the disease; filth, and other qualities of the atmosphere less known, vary their types and exalt their grades; the constitution of the patient renders him more or less susceptible of particular diseases; the addition of a ferment (which is found wherever the disease exists) most certainly communicates and characterizes it; and lastly, under certain circumstances of purity and temperature of the atmos-

phere, it is found almost impossible to propagate those diseases, even by the aid of a ferment; and this observation applies, in some measure, even to small pox, measles, &c.

The sentiment, therefore, which you express, and so well illustrate, that the contagious diseases of your third class, although they may originate in circumstances of heat, moisture, and filth, and some other less evident qualities of the atmosphere, yet are unquestionably, and with more certainty, produced and propagated by the introduction of a ferment characterizing the type and grade of the disease, is, I believe, strictly and literally true; and upon this opinion only can a well-regulated police and quarantine laws be founded. The question you ask, why A after visiting B, ill of dysentery, plague, yellow fever, &c. is seized with the identical disease of B, when you consider the universality of the fact, is decisive as to the existence of a peculiar virus, or fomes sui generis, producing that particular form of disease; and the observation of Sydenham, that the prevailing epidemic swallows up all other diseases, confirms it; and I think you treat the non-contagionists with too much lenity, when you say they differ from us only in terms : far from it; they differ in fact, and most dangerously so; for, by denying the generation of a peculiar ferment in and about the bodies of the sick, and the propagation of contagion from patient to patient, they deny the utility, and are led to the neglect, of some of the most important precautions against the introduction, importation, and propagation of such diseases.

Your first class of contagious diseases is strictly and clearly defined; they can be communicated by contact only: is not the materies morbi of these diseases always generated within the body; and whether it consists of animalculæ, or a chemical mixt, are they to be found anywhere else?

The fact that the diseases of the second class are communicable at every season of the year, during the heat of summer as well as during the severest cold of winter, in a pure as well as an impure atmosphere, forms the best distinction between this class and the third. But in as far as it is true that none of the second class can be suffered more than once in a lifetime, I am almost led to conclude, that in these too, the materies morbi can be generated only in the bodies of the sick : the first origin of these diseases, and their occasional re-appearance in places where they had not been seen for years before, I confess forms a difficulty, but I do not think a contradiction to this opinion; the materies morbi in these seems to be of a grosser nature, not so readily assuming a very elastic æriform state as that of the diseases of the third class ; and hence the circle of contagion is much more restricted near the bodies of the sick.

Of the third class the fomes may certainly be, in some instances, in the first place, generated in the atmosphere, and for that reason requires particular circumstances of heat, moisture, &c. but finding materials in the bodies of the sick to act upon, it readily assimilates a large portion to its own nature, which being very elastic and æriform, spreads to a wider extent, and contaminates the atmosphere, particularly a foul atmosphere, in which similar ingredients are found to a great extent.

Your's sincerely, SAMUEL BARD.

Dr. HOSACK.

Though my observations on fever and febrile contagion have already extended to a greater length than I anticipated, yet I am induced to add the following letter from Dr. Francis, the Professor of the Institutes of Medicine in the University of the State of New-York, communicated to me during his residence in London in 1816. It is interesting on many accounts, but chiefly as making known the important decisions of two of the most learned and distinguished medical bodies of Europe on this momentous subject.

London, June 16, 1816.

DEAR SIR,

Within a few days I set out for Bristol, and in all probability this is the last letter you will receive from me dated London. The present communication might be devoted to many interesting subjects medical and philosophical; but I am induced from many considerations to restrict my attention particularly to one. You have long been acquainted with the important controversies that have existed on that grand subject of medical disputation, contagion ; with the various and contradictory opinions that have been promulgated as to its nature and effects; and with the manner in which those controversies have been conducted, especially by American physicians. The question of contagion and infection has also occupied, as you well know, a large share of the attention of the medical writers of Great Britain, especially within the last few years. Much less diversity of sentiment, however, exists in this country than in our own and in the discussion much less of asperity has been manifested. A single exception occurs in the case of Dr. Bancroft in his late "Essay on the Disease called Yellow Fever:" a work intended by the author to prove that this form of fever is occasioned by the operation of marsh miasmata and is non-contagious; and of which performance it is due to the talents of the author to admit that he has displayed great learning and research. As one practically acquainted with the disease during its visitations in America for a period of more than twenty years, your own ample experience will have enabled you at once to perceive the fallacy of such speculations. Indeed, the volume of Dr. Bancroft has most materially aided in the establishment of the very doctrines which it was his object to overturn. Few writers seem to have entered the field of controversy with stronger prejudices and perhaps none have communicated their thoughts with less deference to authority and in more illiberal language. It would appear to be the opinion of Dr. Bancroft, judging from his conduct, that gross invective and personal abuse may supply the place of well authenticated fact and legitimate deduction.

The revival in England of the controversy relative to the specific form and contagious nature of yellow fever has been the means of giving birth to several works of great practical value and in my opinion of deciding the great question; if indeed any thing had been wanting after the laborious investigations of yourself and of other American physicians. The volumes of Sir James Fellowes and Dr. Pym have just made their appearance here and may not yet have reached you. The former author has published the results of his practice under the title of Reports of the Pestilential Disorder of Andalusia, which appeared at Cadiz in the years 1800, 1804, 1810 and 1813: with a detailed account of that fatal Epidemic as it prevailed at Gibraltar during the autumnal months of 1804, &c. : the latter under the name of Observations upon the Bulam Fever which has of late years prevailed in the West-Indies, on the coast of America, at Gibraltar, Cadiz, and other parts of Spain : with a collection of facts proving it to be a highly Contagious Disease. As officers of high trust in the medical Department of the Army, they have enjoyed opportunities of unwonted observation : the manner in which they have drawn up the respective accounts of their labours is highly satisfactory, and the accuracy of each work is fully confirmed by official documents. Sir James Fellowes, as long ago as 1795, had numerous opportunities of witnessing the pestilential fever which committed such ravages among the British soldiery of St. Domingo, and he describes the peninsular

fever as appearing under a similar form of malignity and showing many of the strongly marked characters of the St. Domingo fever. His history of the origin and progress of the disease clearly points out that there is a real foundation for the distinction between fevers arising directly from the miasmata of marshes and decomposed vegetable matter and those that are the offspring of human effluvia or specific contagion. The account furnished by Dr. Bancroft under this head is clearly proved to be erroneous, and his statements, deficient as they are in the most essential requisites, will have little weight when compared with the judicious relation of the Spanish Professor Arejula. In his observations on the disorder called the Walcheren fever, which prevailed so fatally among the troops of Zealand in 1809, and after their return to Great Britain, Sir James maintains that it possessed no contagious property, at least no evidence existed that the complaint ever had been propagated or communicated to those in attendance upon the sick. "This fact," says he, " was confirmed by my own experience, and by the testimony of all the medical officers of the army." " On the other hand" adds Sir James "the numerous facts which have been recorded of the contagious nature of the pestilential fever of Spain are incontrovertible ; they are detailed with simplicity and truth, and they must speak for themselves."

Dr. Pym, in his Observations, has attempted to prove that the fever of Gibraltar was the same as the Bulam fever, so happily described by the learned and distinguished Chisholm ; that it is a disease totally distinct from the Bilious remittent fever of warm climates; that it has no connection with or relation to marsh miasmata; that it appears in the West Indies only under peculiar circumstances; that it is contagious, and under a certain degree of temperature may be propagated from one country to another; that it attacks in a comparatively mild form, natives of a warm climate or Europeans whose constitutions have been assimilated to a warm climate; and that it differs from all other fevers, in having its contagious powers increased by heat and destroyed by cold or even by a free circulation of moderately cool air. According to Dr. Pym, under the name yellow fever, have been confounded, three fevers, which he considers as totally distinct. The agency of marsh effluvia, I have already observed, he wholly rejects as a cause of the Bulam, Gibraltar, or real yellow fever. This you will perceive is striking at the root of that most pernicious error that has been so zealously and so widely propagated, notwithstanding the evidence of facts to the contrary, and the happy nosological distinctions made long since by such authors as Blane, Chisholm, Jackson, Lempriere, Clark of Dominica, Stewart, Bard, and numerous other practical observers of undoubted veracity. For I believe you will agree with me that from the want of a due discrimination on the part of many writers who have professed to describe the fevers of the United States, as they have prevailed in our sea-port towns and in different inland places of our country, have proceeded most of the dissentions that have existed on this subject. This want of discrimination too may justly be considered adequate to the production of many of the histories of the diseases of America that have appeared, and in which we find confounded fevers arising from dissimilar causes, characterised by different train of symptoms and varying most essentially in the methods of treatment they require. Dr. Pym's is no feeble attempt to counteract the influence which the unwarrantable opinions of Dr. Bancroft may have had in relation to this point.

But I have to solicit your attention to a much more important circumstance made known in the volumes of Dr. Pym and Sir James Fellowes, and to communicate which this letter has been written. Dr. Pym, who had the advantage of seeing the disease not only in Europe but in the West Indies, contends, that the Bulam fever attacks the human frame but once; and supports

this position with the strongest proof. I will not do injustice to his statements by attempting to abridge them. Irrefragible evidence is advanced by Dr. Pym, that the Gibraltar, West India or Bulam fever, are the same disease. In a subsequent essay, Dr. Pym has enlarged on the subject of the disease affecting the human body but once. I must be indulged in one or two extracts.

"At Gibraltar, during the prevalence of the disease in the years 1810, 1813, 1814, there was no well authenticated instance of a second attack: every person escaped it, who had had it at any former period: and this fact is now so well established there, that among the quarantine regulations against the introduction of the disease this year, (1815.) all the troops who have not passed it are encamped, while those who have passed it are doing the duty of the town. At Cadiz, Carthagena, and Malaga, the fact of persons not being liable to a second attack of this disease, is considered to be as firmly established as it is in the small pox."

"Two more proofs of the Bulam fever not attacking a second time, were in the 70th and 55th regiments. The first suffered severely from the disease in the West Indies, in the year 1794, and returned to that climate from Europe in the year 1800, filled up with new officers, with the exception of six, viz. Col. Dunbar, Major Elliot, Captains Johnstone, Lawrence, Hutchinson, and Boat, who had had the fever at a former period in the West Indies, and who now escaped it, although the corps buried ten of the newly appointed officers in a very short time."

"Upon a moderate computation, there were one hundred and fifty officers (civil and military,) at Gibraltar, who had not had the disease before, and twenty-five who had passed it in the West Indies; and making an allowance for one or two doubtful cases, where the disease was so mild as not to confine the patient to bed, one hundred and forty-five at least out of the one hundred and fifty were attacked by it, while every individual of the twenty-five who had it before, escaped it." Appendix to Dr. Pym's Observations.

This same peculiarity marked the pestilential fever of Spain. According to Sir James Fellowes, it never has been known to attack the same person a second time in that country. "This fact," says Sir James, "which was first observed by the native practitioners, has now been confirmed by the experience of several years, and by the concurrent testimony of all the surviving inhabitants of those places, where the disorder had most prevailed." Introduction, p. xxiii.

I have dwelt so long on the performances of Sir James Fellowes and Dr. Pym, as almost to be deterred from referring to any other authority; yet I cannot forbear making a short extract from an account of the epidemic fever which occurred at Gibraltar, and for which the public are indebted principally to Dr. Gilpen, one of the inspectors of the hospitals. The paper throughout is of singular merit and eminently calculated to do away the doubts of the sceptical and strengthen the faith of the wavering. It is gratifying to the philanthropist to read the answer given by Dr. Gilpen to the eighteenth query, addressed him by the Medical Board of the army.

"At the commencement of the disease" replies Dr. G. "last year, it was calculated that there were about five thousand persons within the walls who had previously passed through it; and, after careful inquiry, there does not appear to be one well authenticated case of a person's having received the infection a second time. I heard, indeed, of three or four; but as the nature of the *previous* fever could not be exactly known, these exceptions have but little weight in so momentous a question. The exemption from a second attack, I am credibly informed, is firmly believed in Spain. At Cadiz, last year, though the fever put on the very worst symptoms, and

destroyed the patient frequently inforty eight hours, the deaths did not exceed, in a population of upwards of seventy thousand, fifty a day; and these were chiefly strangers. The Spaniards are so fully convinced they cannot receive the infection a second time, that having passed the disease is matter of great rejoicing among them : and a medical certificate of the fact, is a sufficient passport into an infected town, which they enter without the smallest apprehension." Consult the Transactions of that active and distinguished association, the Medical and Chirurgical Society of London, vol. 5, for more ample details.

The immunity of the constitution from a second attack of yellow fever, is a peculiarity so strikingly characteristic of most disorders of an acknowledged specific nature, and of such great practical interest both in a social and political point of view, that it is extraordinary it should have met with so little notice before Professor Arejula made mention of it in the year 1806. " The yellow fever of Andalusia," says Arejula, (I avail myself of the translation of his account in Sir James Fellowes' Reports, p. 67,) " attacks person but once in their lives, and it is of great importance to the physicians to know this, in order to form his prognosis and his plan of cure, as well as for the individual who may have passed through this disorder, that both of them being assured of this fact, may step forward without fear to the relief of their fellow creatures who may hereafter be afflicted with so dreadful a malady." Dr. Pym, however, enjoys the reputation of being the first English physician who promulgated this principle. I have not the sources of information at hand to enable me to determine how many of the writers on the malignant fever as it has prevailed in our country, have entertained this opinion, though I well recollect Dr. Lining to have been one; as may be seen in his account of the fever of Charleston, published more than sixty years ago in the Edinburgh Physical and Literary Essays, volume second. In the interesting correspondence on the yellow fever which was maintained a short time anterior to this period by Dr. John Mitchell, of Virginia, and Lieutenant Governor Colden, of New-York, nothing is alluded to from which we might infer their knowledge of this law of the disorder. See the American Medical and Philosophical Register, vol. 1st and 4th. In the Facts and Observations of the College of Physicians of Philadelphia, on the nature and origin of the pestilential fever, after establishing the identity of the yellow fever which existed in that city in 1793, 1797, and 1798, with the West India pestilence, the College state, that it is a circumstance that deserves particular attention, that " very few if any of the Creole French in this city, [Philadelphia,] suffered from the contagious malignant fever which prevailed here in 1793, 1797, and 1798, though the disease was introduced into their families; and children born in this country of Creole parents, died with it last autumn, while the parents and the children born in the West Indies were entirely exempt from it." We look in vain, if my memory serves me, for any thing of the same sort in the Additional Facts and Observations, a subsequent publication of the College of Philadelphia.

In his sketch of the malignant contagious fever as it appeared in the same city in 1793, Dr. Cathrall observes, "it does not appear to affect the same person twice. Although careful enquiry" adds he, "has been made by several of my medical friends and myself, it only appears that some of the patients had a slight relapse of fever, but without any of the distinguishing symptoms of the disease, and very soon recovered." It is much to be regretted that the several histories of this disease published by that able medical annalist, the late Dr. Rush, should have been so confused and unsatisfactory on so momentous a matter. In his account of the bilious yellow fever of 1793, you will, nevertheless, find, that the refugees from the French 111

881

West Indies "universally escaped the disorder." On the other hand, Dr. Currie of Philadelphia, in his treatise on the Synochus Icterodes, states, that several instances occurred of the disease affecting the same individual a second time, and under circumstances so unequivocal that it could not be fairly ascribed to a relapse. This assertion, you will see, is not strongly made, and may be deemed rather matter of opinion than matter of fact. But at present I am not duly prepared to enlarge on this point, by reference to American authorities.

Dr. Pym has referred me to a passage in Sauvages on this disease, in which it is asserted that it operates upon the constitution but once. "Typhus icterodes contagiosus est. Albos tantum, maxime peregrinos ex regionibus frigidis advenas, Indos, Hybridos, mulatros omnes, exceptis infantibus, una tantum vice afficit: nigri vero ab eo morbo nunquam afficiuntur." See Nosologia Methodica, tom. 1. p. 316. of the quarto edition of 1768. Does your own extensive experience in the malignant epidemics of New-York, agree with the opinion that the human constitution is invulnerable to a second attack of yellow fever, and corresponding in this respect with small pox, and other specific disorders? In answer to this question which has been frequently put to me by practitioners of medicine in England, I have uniformly ventured to assert that it holds good as a general fact. Those who have once had the disease are certainly less susceptible of its influence a second time.

Permit me now to make known to you the important results of the recent deliberations of two of the most distinguished medical associations of this kingdom. The decisions of the Royal College of Physicians of London, and of the Army Medical Board are at length brought to a close. These two learned bodies, alike distinguished for scientific attainment and practical knowledge, have been for a considerable time past devoted to a consideration of all the facts connected with the nature and character of the yellow fever, particularly as it has of late years appeared in Spain. The Royal College have pronounced that the yellow fever is a highly contagious disease. which decision they have reported to the Lords of the Privy Council. With respect to its attacking the human frame but once, they say they think it extremely probable, but that upon a point of such importance they cannot venture to give a decided opinion. The Army Medical Board, at the head of which presides Sir James M'Gregor, have also given it as their opinion, that the yellow fever is in its nature contagious; and they further add their conviction, that the fever of Spain is not only strictly contagious, but that like other disorders of a specific character, it affects the human frame but once. I have been kindly favoured with an abstract of these proceedings and I herewith enclose an extract from the official report upon Dr. Pym's publication, by the Army Medical Board. The operation of climate, soil, and other local causes, in adding virulence to febrile contagion, may be considered almost an axiom in physic; and the necessity of a strict adherence to your improved system of quarantine laws and all municipal regulations for the purposes of domestic cleanliness, cannot be too strongly enforced. On this subject the Royal College and the Army Medical Board are united in opinion.

(COPY.)

Extract from the Report upon Dr. Pym's publication by the Army Medica-Board.

" Army Medical Board Office, 6th May, 1816.

" It is due to Dr. Pym to state, that we consider him to have been the first English medical man who promulgated the opinion, that the disease in ques-

882

tion, (the Bulam fever,) is capable of attacking the human frame but once; and if that opinion be correct, which we believe it to be, it is certainly an important fact, and led Dr. Pym to employ those persons as attendants on the sick, who had undergone the disease, and therefore were not likely to be affected by the contagion of it, and thus probably saved many lives. Under these impressions, we beg leave to recommend the industry and research displayed by Dr. Pym in his book, to Lord Palmerstone's favourable consideration.

" Signed,

"J. M'GREGOR, "W. FRANKLIN, "W. SOMERVILLE."

The advocates for the unity of disease will, I believe, find it insuperably difficult to reconcile with their theory, the facts which I have thus hastily communicated to you; while the fundamental principle, that there is a radical difference between remitting fever and yellow fever, between fevers depending upon marsh miasms as their source, and those that take their rise from human contagion; in short, that yellow fever is a distinct idiopathic disease acquires additional support. It may not therefore be of disservice to make known the purport of this letter. The doctrine maintaining that different fevers are of one common origin is in reality so unfounded in fact and so pernicious in its consequences that the sooner it is discarded, the better will it be for the interests of humanity.

Before I conclude, permit me to add a few lines on a subject not wholly foreign to the nature of this letter, the *plague*. The account of the origin and progress of the plague in the island of Malta, in the year 1813, drawn up by Dr. Calvert, physician to the forces, and printed in the 6th volume of the Transactions of the Medical and Chirurgical Society of London is a document of great value. The reasoning of the author, deduced from the evidence which a faithful narrative affords, seems to be very satisfactory. Contact, he maintains, is the most certain mode of communicating the disease, but he is inclined to deny that it is essential to the propagation of the contagion. "It appears to me, says Dr. Calvert, that this contagion or principle of plague is diffusible in the atmosphere to a distance greater or less from an infected hody, according to the climate and season of the year, and possibly to other peculiar states of the atmosphere, with which we are unac-

quainted: that in the spring or summer season a single infected person is sufficient to contaminate the air of a whole city; and that those who happen to be then exposed to febrile causes or otherwise predisposed are the first to become its victims. That these newly infected persons generate a fresh supply of poison, increasing its strength and influence, till at length it becomes so powerful, that nothing but the winter season will entirely put a stop to it."

The various reports that have been so industriously circulated concerning the contagiousness and non-contagiousness of the plague, especially as it prevailed in the army of the East, and the contradictory statements that have been made relative to Baron Desgenettes, induced me, while in Paris in the spring of 1816, to seek an interview with that gentleman, in order to ascertain the truth on this interesting subject. The Baron distinctly declared that it had ever been his settled opinion that the plague was a contagious disorder; that his extensive experience as an officer of the medical staff, had only served to confirm him in that opinion; and further expressed much surprise, that any account should have been made public representing his views in a different light. The Baron innoculated himself with the matter of *

plague, though he felt persuaded that the disease was of a specific character, and had almost hourly evidence of its contagious effects : but more fortunate than the incredulous Whyte, he did not fall a victim to the experiment.

I am aware how confidently the case of Dr. Whyte has been denied. So far however from any doubt being entertained by the medical philosophers here, as to the accuracy of the statement of his inoculating himself with the matter of plague, it is well known that his preconceived notions of the nature of that pestilence, were the cause of his rashness and premature death. Of this I have been assured by personal communication with Sir Gilbert Blane and Sir James M'Gregor.

When I took pen in hand, I did not expect to produce so long and tedious a letter. My apology must be the nature of the subject, interesting, beyond all others, to an American physician.

With due respect I remain dear Sir,

Your friend

JOHN W. FRANCIS.

DR. DAVID HOSACK.

Since the receipt of the foregoing letter from Dr. Francis, stating the decisions of the Royal College and the Army Medical Board, I have made the enquiry among those physicians who have been most conversant with the yellow fever, as it has appeared in the cities of New-York and Philadelphia, more especially since the year 1791, and in no satisfactory instance, have I found a practitioner who has met with the disease a second time in the same individual. During a visit made to Philadelphia in October 1816, I had an opportunity of conversing on this subject with Dr. Kuhn, the President of the College of Physicians of Philadelphia: that venerable physician informed me, that he had never seen an instance, in which the same person experienced a second attack of yellow fever, and added, that in several instances, those who had been affected with that disorder, when it prevailed in Philadelphia in 1762, altogether escaped it in its late visitations, although they were exposed to the contagion in their own families, and particularly so in their own personal and unremitted attentions to the poor, particularly in the fatal epidemic of 1793. Dr. Kuhn cited among others, the names of Thos. Penrose and Wm. Clifton, as the most distinguished of the good Samaritans that administered to the relief of the poor on that memorable occasion.

Mr. John Vaughan, with his characteristic activity and benevolence, was in like manner exposed to the contagion during the last mentioned epidemic, and altogether escaped its influence : this exemption he believes was to be ascribed to an attack of the disease which he had long prior to this time suffered in Jamaica, W. Indies. Dr. Wistar, the Professor of Anatomy in the University of Pennsylvania, believes the same principle to be generally or rather almost universally true :—he has met with a few instances which he considers well authenticated cases, in which the individuals suffered a second attack, but such instances he concludes are of equally rare occurrence as a second attack of small pox, or of other diseases of acknowledged specific contagion.

Dr. William Currie, of Philadelphia, concurs in the opinion, that the yellow fever affects the human frame but once.

In an answer to a letter, recently addressed to Dr. Griffiths, of Philadelphia, the following facts are communicated to me. "Respecting the question of re-infection in the disease called yellow fever (but which I call the ship fever of tropical climates) my mind has been long made up. I have never seen an instance of its occurring twice in the same person, during the seven periods of its occurrence amongst us; and as I was absent from the city only

two weeks in 1793, whilst it was prevalent, and at no other time, my opportunities of making observations of this kind were abundant."

Similar will be the result of an examination into the character of the yellow fever, as it has prevailed in New-York : many of my fellow practitioners who have observed the disease have assured me, they have never attended the same individual in a second attack of it.—I have personally witnessed the ravages of the pestilence during its occurrence at different years in this city, since 1795 inclusive : nor have I at any time been absent during its most alarming mortality. I suffered an attack of the disorder in 1798, and have since escaped its influence. Among the memoranda I have made of the fever of 1795, 1796, 1797, 1798, 1801, 1803, and 1805, the years it was most fatal, not a solitary case do I find of a second attack in the same person. I think we may safely and legitimately conclude, that the constitution is invulnerable to the operation of the contagion of yellow fever a second time.

Croup or Hives.

Croup, according to the definition given of it by Dr. Cullen consists "in an inflammation of the glottis, larynx, or the upper part of the trachea, whether it affects the membranes of these parts or the muscles adjoining." In one particular, this definition is defective, as the disease is not confined to the upper portion of the trachea, but also most usually extends itself throughout the whole of the windpipe, even into the bronchiæ, and to a degree over the whole surface of the lungs. The effusion of the lymph, or other materials, constituting the membrane, which is the effect of this disease, also very frequently extends into the bronchiæ, though of a less firm texture than that part of it which is found in the upper portion of the trachea. Some preparations in the anatomical museum of Columbia College shew this fact. My late distinguished colleague, Dr. John Augustine Smith, the former professor of Anatomy and Surgery in the University of New-York, also informs me, that in a case of croup, lately met with by him, in which he was called upon to examine the parts after death, he observed the membrane to extend as far as the bronchiæ could be traced by the knife.

Conversing also on this subject with Dr. Bard, the President of the college of Physicians and Surgeons of this City, and who has probably been more conversant with this disease than most practitioners, he informs me, that he has commonly observed in those cases which he has examined after death, that the membrane extended into the bronchiæ as well as into the trachea.

Dr. Bard also remarks, that the disease is not even limited to the trachea and bronchiæ, but that the lungs, throughout their whole substance, to a certain degree, participate in the affection; insomuch that he has seen those organs rendered so dense and solid, that they exhibited in their appearance a great resemblance to the firm and dense structure of the liver, instead of the spongy, loose texture which the lungs naturally present. The appearances upon dissection, related by Dr. Cheyne, in the last edition of his valuable work on this subject, correspond with the observations made by Dr. Bard.

Dr Cullen very properly observes, that croup may arise, "first in these parts, and continue to subsist in them alone, or it may come to affect these parts from the cynanche tonsillaris or maligna spreading into them." This observation was long since made by Dr. Cullen, and has been abundantly established by the cases and dissections published by Dr. Bard, whose treatise is referred to in the Nosology of Dr. Cullen, under the head of cynanche maligna. Other writers however do not appear to have paid sufficient attention to this distinction. Dr. Bard informs me, that since the publication of his Essay in 1771 he has frequently observed this disease as the sequela of cynanche maligna. Two cases of croup (supervening as an accessory disease in ulcurated sore throat are also related by Dr. Ferriar in his valuable paper on that subject. "Though there were large ulcerations in the tonsils," he observes, "there was nothing uncommon in the symptoms till the inflammation extended to the trachea, when faint, shrill coughing, hissing respiration, and restlessness came on, which were soon followed by death." Croup also, in some instances, is the attendant upon scarlatina.

In Dr. Cheyne's treatise before referred to, a case of scarlet fever is recorded which proved fatal, in which the membrane was actually formed as in croup, and was removed after death by Dr. Rollo, Surgeon of the Woolwich Hospital. In some instances, especially where ulcerations take place in the larynx, croup also succeeds to *measles*. In a case related by Dr. Cheyne, it also succeeded to the secondary fever of small pox; and by Dr. Underwood it has been known as the attendant upon the *putrid thrush*. Croup also, says Dr. Cheyne, very often supersedes a common catarrhal affection. In a singular instance, Dr. Ferriar also observes, that he has seen pneumonic inflammation converted into a croup on the tenth day of the disease. Dr. Rush remarks, "I have seen it accompany as well as succeed the small pox, measles, scarlet fever, and apthous sore-throat. In the late Dr. Foulke it succeeded acute rheumatism. The late Dr. Sayre informed me he had seen it occur in a case of yellow fever in the year 1798."

With these facts before us, therefore, there appears to be just ground for dividing this disease into two species, viz. *idiopathic* and *symptomatic* croup: *idiopathic* where the disease is primarily and exclusively seated in the trachea, bronchiæ and surface of the lungs; *symptomatic*, where it is the consequence of other previous diseases.

It is asserted by some writers, but denied by others, that cynanche trachealis is an infectious disease. As the cynanche maligna and scarlatina are communicated by contagion or infection, doubtless they may also be so in their consequences; and in this way croup may be transferred by those diseases as the vehicle of communication. The cases related by Von Rosenstein, in evidence of the infectious nature of croup, were probably cases of cynanche maligna, similar to those described by Dr. Bard. We hence see the propriety of Dr. Cheyne's observation, that " when a physician has to visit more than one, with a croupy affection, in a family or neighbourhood, he ought carefully to examine the state of the fauces." But that idiophatic cynanche trachealis is infectious, I believe there can be no ground for supposing. I should as readily believe that an inflammation of the brain or of the pleura should be thus communicated, as an iuflammation of the membrane lining the trachea; and I believe it may be safely asserted that the fact is otherwise. In the numerous families in which I have prescribed for this disease, I have never known it to be thus communicated, either to the attendants upon the sick or to the other children, even though sleeping in the same room, and frequently in the same bed : but I have more than once been called in the same night, to two children in the same family, both having been exposed to the same cause, and especially where there is a great predisposition to attacks of this disorder, as is the case in particular families. In these instances, as Dr. Thomas remarks, the attacks are generally less severe. I have never visited a child upward of twelve years of age in this complaint, except where it had suffered previous attacks of it; yet in some instances, adults are the subject of this disease. An instance of this which can never be forgotten, is that which deprived our country and world of one of their most illustrious citizens, George Washington.

Of the treatment to be adopted for the cure of croup : writers upon this subject differ as widely as they do about the nature or character of the disease; but none in my opinion, appear to have sufficiently discriminated between the different stages, in which the remedies they severally recommend ought to be employed : even Dr. Cheyne's late valuable work, which contains the best pathology of this disease, is in some degree defective in this respect. I have been led at the bedside to distinguish three distinct stages in croup : the first may be denominated the forming stage of the disease ; in this the affection is local ; the irritation has not yet extended to the whole system; the child even sits laughing and playing upon the lap of its mother, manifesting a very unusual but morbid degree of exhilaration ; its skin is cool and moist, its pulse not perceptibly accelerated ; but its hoarse, hollow sounding, and frequently returning cough, its wheezing inspiration, its restlessness, and especially its cries after a fit of coughing, all denote to the physician and parent acquainted with the disease, the consequences that will soon ensue, if active means be not employed to prevent the second, or febrile stage. In this stage the whole system partakes of the irritation ; the pulse is frequent, the skin hot and dry, the respiration hurried, the tongue covered with the usual white fur indicative of inflammation, the lips and cheeks remarkably florid, the cough frequent, but attended with a more acute sound than that of the first stage ; every inspiration too is attended with more uniform wheezing than that which appears in the first, when occasionally an interval occurs in which the child breathes as if in health. But in this second stage no such interval is perceived ; the trachea, bronchiæ and lungs become so surcharged by the circulating fluid, that the child has not even a momentary relief from its oppression ; and in a short time, if left to itself, especially if the patient be plethoric, the countenance exhibits a purple, livid colour, not unlike that of apoplexy, and is even attended with a degree of stupor, or propensity to sleep. If the patient be now neglected, or the evacuations be sparing and insufficient, &c. effusion from the exhalent vessels opening into the windpipe, bronchiæ, and surface of the lungs, inevitably takes place. In the two former, the effused matter assumes a membranous appearance, probably owing to the forcible passing and repassing of the air through those preternaturally constricted tubes ; but in the lungs themselves it appears in the form of a viscid fluid, partly resembling both phlegm and pus. When this effusion has actually taken place, the febrile symptoms sensibly abate, and sometimes disappear altogether, the child is also apparently free from pain, but it suffers violent paroxysms of cough and difficult breathing, attended with an irregular and spasmodic respiration, as in asthma, or dropsy of the chest, and with similar intervals of ease. These paroxysms, in young children, continue but a few hours before dissolution. But in children arrived at eight or ten years of age, they frequently continue several days.

In some cases the impediment to inspiration, and the distress attending the paroxysms are so great, that the only position in which the patient can respire, is with the head thrown back. In this situation the trachea is extended, and thereby its capacity increased, and adapted to the membrane which it encloses. In some instances before death, general convulsions ensue, which speedily terminate the sufferings of the patient. This stage, in which the membranous effusion takes place, I denominate the *membranous*, or *purulent stage*: from this advanced state of the disease recovery is so rare, that it is not to be expected; it might almost be denominated the *fatal* stage of croup. These distinctions, it is, in my opinion, important for the practitioner to keep in view, as they lead to important conclusions in practice.

They teach us, during the first or forming stage of this disease, to adopt the most active means of restoring the suppressed secretions of the trachea and surface of the lungs, and by open bowels and perspiration to guard against the general excitement of the system. For this purpose, when called to a patient labouring under the first symptoms, in which the disease appears to be confined to the parts primarily affected, it is my practice to administer an emetic composed of tartarized antimony and ipecacuanha. To a child under two years of age I direct from one to two grains of the emetic tartar, with from five to ten grains of ipecacuanha every fifteen minutes, until it operates to such a degree as to induce a plentiful secretion from the trachea and lungs. When the emetic has no other effect than to produce vomiting, I immediately direct the bowels to be emptied by the common injection, and a dose of calomel from five to ten grains to be given, unless the child may be completely relieved : for it frequently happens that an emetic alone, by restoring the excretions from the windpipe and lungs, and the other evacuations by perspiration and stool which it creates, affords immediate relief, especially if the physician be called early in the disease.

But it too frequently happens, that many of the common family prescriptions are in the first instance employed, and much valuable time lost before the physician is called upon; in that case, if the febrile symptoms have already manifested themselves, other remedies are indicated. In this second stage of croup, such is the determination of the circulating fluids to the part affected, and such the general febrile excitement of the system, that the most efficient means of diminishing the plethora of the blood vessels, and of diverting the irritation from the part affected, become necessary. With this view, the patient should be bled freely, in proportion to its age and powers of constitution; say for a child under two years, from two to four ounces; from two to six years, from four to six or eight ounces, and to be repeated as the urgency of the symptoms may require. Most writers recommend the blood to be taken from the jugular veins : as I have never, even in the youngest children, experienced any difficulty in opening a vein upon the back of the hand, and of drawing a sufficient quantity of blood from that part, especially after immersing the hand a short time in warm water, I have never had occasion to open a vein in the neck ; and as the child is generally very restless in this disease, and there is on this account more hazard in opening one of the jugular veins than those on the back of the hand, I have uniformly preferred the latter. It is also preferable on other accounts : it is difficult to ascertain the quantity of blood drawn from the jugular; the vein cannot be so readily closed, and the orifice is apt to open afresh by a violent fit of coughing. After blood-letting generally some partial relief is immediately obtained; respiration is less frequent; the peculiar noise of inspiration is also diminished, the cough becomes more loose and yielding ; the skin is rendered moist, and the pulse less tense and frequent. But these favourable symptoms are oftentimes deceptive, and of short duration : the cough, laboured respiration, and heat of skin, are perhaps all renewed in the course of an hour. In that case the antimonial emetic must be immediately employed. Although the force of the disease may have been greatly subdued by bloodletting, the alarming symptoms so frequently return, that I am now in the constant practice of prescribing the emetic immediately after blood-letting has been performed, without waiting to ascertain the effects which the bleeding alone might produce; if, however, after the operation of the emetic, the symptoms still continue violent, I usually repeat the bleeding, immerse the patient in a warm bath, apply a large blister to the throat, covering the larynx and trachea, and administer a cathartic of calomel, from five to ten grains, repeating this medicine every two hours, until it produces some sensible effect in this respect, at the same time soliciting its operation upon the bowels by injections occasionally administered.

These several remedies having been employed, and having failed completely to subdue the febrile symptoms, and to divert the irritation from the trachea and lungs, I next direct small doses of calomel and James' powder, from two to five grains of each, to be given every two hours to a child under four years of age; but when sufficient evacuations from the bowels may have been procured, I frequently prescribe the antimonial wine, or a solution of tartar emetic, in such doses as to excite a considerable degree of nausea and relaxation; with these I occasionally blend a small portion of laudanum, where it may be indicated either in consequence of the profuse evacuation by the bowels, or when the cough may be very harrassing to the patient, which is sometimes the case when the febrile symptoms are greatly moderated; in other respects laudanum should be administered with great caution in this disease.

The physician is sometimes called upon at a late period of the disease, where the means which have been described have not been employed; or if they have been, may not have succeeded, and in which the third stage of the disease has become apparent. Respiration, as in the two preceding stages, is still laborious, accompanied with the same wheezing noise upon every inspiration ; the cough also continues violent, without the least expectoration, and returns in paroxysms, in which the patient is threatened with immediate suffocation ; the countenance exhibits a blueish livid appearance, at the same time that the patient manifests the greatest anxiety and distress; occasionally, however, it has intervals of ease, in which its sufferings are apparently inconsiderable; but these intervals are of short duration, and afford no prospect of relief, for the effusion before mentioned, and the consequent formation of a membranous matter lining the trachea and bronchiæ, has already taken place. In this stage of the disease, it has occasionally happened that portions of the membrane have been thrown off by coughing, by which the patient has happily been preserved.

Calomel, in small but repeated doses, squills, the syrup of onions, the seneka snake-root, ammoniac, and assafeetida, and the vapour of vinegar and water, are the medicines upon which I am inclined to place most reliance at this advanced period of the croup. As they are a class of remedies calculated to excite the secretion from the lungs, without impairing the general powers of the system, they afford, if steadily persisted in, the best means of loosening and of ejecting the membranous matter, as well as the fluid materials effused over the surface of the lungs. A case, related by Dr. Rush, of the good effects of calomel in the advanced stage of croup, should incite us to the diligent use of this remedy, even after the effusion of the matter constituting the membrane has been ascertained to have taken place.

But these stimulant remedies, excepting calomel, the use of which, in the first stages of croup, has already been noticed, should, in my opinion, be confined to the *third* stage of this disease.

Dr. Archer, of Maryland, has rendered an important service to medicine by introducing into general use the polygala senega, as a remedy in croup. Hitherto, however, it has certainly disappointed the expectations of most practitioners, because it has been prescribed indiscriminately in every stage of the disease; whereas, for the very reason that it is so useful in exciting the vessels of the trachea and lungs to a powerful excretion of the materials oppressing them in the last stage of croup, it is certainly a hazardous prescription when those organs are preternaturally excited, as they are both in the forming and febrile stages of this disease. For the same reason that stimulant remedies are thus indicated, blood-letting, emetics, the warm bath, and

112

such other medicines as relax and debilitate the system, and which were indicated during the two first stages, ought in this to be prohibited ; for in this debilitated state of the system they not only diminish the power of secretion, but of ejecting the matter secreted. If circumstances, however, should indicate an emetic in this stage of the disease, and the decoction of seneka should prove insufficient, the sulphate of zinc or copper is certainly preferable to that of antimony or ipecacuanha, the former being less debilitating, while they afford all the advantage which can be obtained from the mechanical operation of vomiting, and which is all that can be desired at this advanced period of the disease ; at this time it is also necessary to sustain the strength of the patient by more nutritious food than is proper in the first stages ; a cup of sago, arrow-root, chicken soup, or weak wine whey, is now indicated ; but the latter should be carefully abstained from during the inflammatory stages of this disease, when the patient should be confined to such drinks and nourishment as are least calculated to excite the system. Seeing then, that so little remains to be done in the third stage of croup, we are taught the importance of very active treatment during the first and second stages of the disorder.

In a case of idiopathic croup which fell within the practice of Dr. Francis of this city, upon the afternoon of the third day of the disease, the salutary operation of the vitriolic emetics was happily manifested, even under the most discouraging circumstances. The patient was a female child about two years of age; through neglect the disorder had uninterruptedly run its course and had advanced to what I have termed the third stage, marked with all the symptoms mentioned as characteristic of that stage of croup. Little or no hopes being entertained of its recovery, a strong solution of the sulphate of zinc and afterward of the sulphate of copper were freely and repeatedly given, and the excitement of the system roused by blisters, a stimulating warm bath, and enemata. These means were persisted in by Dr. F. for twenty hours, when the membrane was finally detached in pieces and thrown up by vomiting; after which the patient was rapidly restored.

The sulphuret of potash, commonly called hepar sulphuris, has recently been strongly recommended in France as successful in the treatment of croup. It is a remedy upon which I am inclined to place but very little dependence.

Generally speaking, I consider croup in its early stage as much under the controul of the remedies which have been enumerated, as a pleurisy or any other inflammatory disease. But as Dr. Ferriar justly remarks, "if the alarming symptoms are not mitigated during the first six hours, the disease will generally prove fatal." Med. Hist. and Reflections, Vol. 3.

Enteritis.

In the treatment of this disease, the author justly places his great dependence upon the free and frequent use of blood-letting. When obstinate costiveness exists, calomel combined with small portions of opium, may be given to a large extent, and mild enemata administered. I am inclined to place little reliance upon injections of tobacco smoke, and should be extremely guarded in the use of *cold* applications. Indeed in all cases of local inflammation, they seem calculated only to augment the existing evils : tepid fomentations of vinegar and water, may be used with beneficial consequences. See further remarks on this subject in Amer. Med. and Philosopical Register vol. 4.— Sometimes in enteritis an obstinate obstruction of the bowels takes place and a vomiting of feculent matter, arising from a peculiar mal-formation of the

intestines. A singular case of this sort occurred in our practice and is related by Dr. Francis, in the Amer. Med. and Philsophical Register vol. 1st. in which a portion of the intestine, attaching itself to the umbilicus, formed a union between it and part of the intestinal canal : this appendix was observed to be a *diverticulum* from the ilium : the cure of cases of this nature, is beyond the power of medical aid,

Gout,

Gout may justly be placed among the class of phlegmasiæ, and as far as I have seen the disease, in its various forms, I have been led to the following conclusions.

1st. That gout is not an hereditary disease in the sense in which it is usually considered ; that it is only hereditary as far as fortune, and it attendants, ease, indolence, luxury, habits of intemperance, both in eating and drinking, and that predisposition which arises from from a strong and vigorous constitution, are hereditary. Accordingly, it is observed by Hoffman, that "many have lost their gout with their fortunes," being compelled to obtain their subsistence by the sweat of their brow. Similar facts are related by Van Swieten and Schenckius. Hence too, females, who rarely indulge in the excess either of the bottle or the table, are as rarely the subjects of this disease ; and when they are so, it is usually after the cessation of the menses, and is then, for the most part, induced by the excessive use of wine or ardent spirits. It has also been observed, that in those families where it is pronounced to be hereditary, that it is uniformly earned by the descendant, and that it is not an exclusive patrimony : accordingly it happens that not only the females, but such of the male members of the same family, as lead lives of temperance and industry, escape the disease. For the same reason, gout never appears in early life, except when induced by indolence, intemperance and dissipation.

2d. That gout takes place for the most part in the sanguine temperament, in the plethoric habit of body, and is exclusively an inflammatory disease of the whole system, as well as of the part affected.

3d. That its associate or vicarious diseases, apoplexy, palsy, asthma, habitual catarrh, eruptions on the skin, obstructed viscera, and dropsy, arise from the same habit of body, and from the same causes.

4th. That the deposits of saline or earthy matter, which take place upon the joints in gout and rheumatism, in the kidneys and bladder occasioning stone and gravel, in the brain of apoplectics, in the arteries of persons advanced in life, in the coronary vessels, and valves of the heart, as frequently attendant upon angina pectoris and other diseases of that organ,* have the same common origin, and that these extravasations are usually the effects of an overloaded state of the blood-vessels.

5th. That although the same earthy or saline materials exist in the blood in a state of health, and are constantly passing off in our excretions, as appears from the observations and experiments of Scheele, Woollaston, Brande, Pearson and others, they are in no instances the cause of gout, but when deposited upon the joints in that disease, or upon other parts of the body, that such deposits are the effects of plethora, the parent of both.

6th. That the *predisposing* causes of gout are the excessive use of wine, ardent spirits, animal food, the condiments of the table, and the neglect of the exercise necessary to counteract their effects upon the constitution. While

* See Warren's valuable work on the Disease of the Heart : See also Baillie's Morbid Anatomy. the check of the excretion by the cold of autumn and winter, or the sudden impetus given to the circulation by the returning spring, prove the most usual exciting causes of this disease. Hence we find gout, like rheumatism and other inflammatory diseases, to be the attendants upon autumn, winter, and spring, but rarely to be met with during the summer season, when our diet consists of a large proportion of vegetable food, and the excretions, especially by the surface, are most abundant; hence too, it is observed, that persons who are remarkable for their excessive discharges by the skin, are rarely the subject of gout, even though the usual causes of this disease are at the same time indulged in to a great degree.

7th. That as the causes of gout are *intemperance* and *indolence*, the best means of preventing this disease, may be summed up in their immediate antidotes, *temperance* and *exercise*; but where the patient has not resolution enough to withstand the temptations of the table, and is unable to take the necessary exercise, that occasional evacuations by the lancet, and other means of diminishing the fulness and excitement of the vessels, should be employed.

8th. That the most effectual means of removing the inflammatory action attendant upon the first stage of the paroxysm of gout, consist in depletion by the *lancet*, *cathartics*, and such remedies as operate by restoring the excretions from the surface of the body, the physician paying due regard, in the use of these means, to the constitution of the patient, his time of life, and season of the year. That in correspondence with the use of these remedies, both the diet and the regimen of the patient, should be simple and strictly antiphlogistic.

9th. That during the febrile stage of the paroxysm, the part or parts affected should be lightly covered with soft flannel, or carded cotton, for the purpose of soothing the existing irritation, and of promoting a perspiration from their surface; but that both the practice of loading the limb with the accustomed strata of flannel, and thereby of adding to the heat and inflammation of the parts, and that of applying cold water or other cold applications to the affected limb, are alike prejudicial and dangerous, and are equally to be reprobated.

10th. That at the termination of the febrile or inflammatory stage of gout, as of other inflammatory diseases, the same means of restoring the tone of the system are indicated, viz. chalybeates, bitters, the moderate use of animal food, wine, porter, exercise, and in the summer season sea bathing.

The eau medicinale of Husson, which has been employed by some practitioners in the treatment of gout, seems already to have lost much of the renown it so lately acquired, as a safe and successful remedy in this disorder. Like certain other vigourous remedies, it is frequently uncertain in the extent of its operation : in many cases it has produced injurious effects, and in others, it appears to have occasioned death. Instances of its fatal effects have been published in the London and Edinburgh Journals, by Mr. Ring.— I am not aware that the use of this nostrum in this country, has in any instance of gout been followed by so serious a result, though I am assured it has occasionally produced a considerable aggravation of the disease, but more frequently proved altogether inadequate to a mitigation of its symptoms.

I am aware that the opinions which I have expressed, both as to the exclusive inflammatory character of gout, and especially the mode of treatment I have advised, will be considered as heresies by physicians in general, as well as by their patients; I would however observe, that the treatment recommended has not only been pursued in my own private practice, with the most salutary effects, but that the use of bloodletting in particular, which it is more particularly my object to recommend in the treatment of gout, has long since been sanctioned by the truly respectable names of Sydenham,

Huxham, Cullen, Musgrave, Macbride, Hamilton of Lynn, and our late distinguished countryman Dr. Rush.

Measles.

The author adverts to a spurious form of this disease noticed by the late Dr. Willan, and to cases of an analagous nature which formerly appeared in New-York. An eruptive disease in many respects resembling the measles, again prevailed to a considerable extent in this city in the earlier part of the summer of 1813, as published in the Quarterly Reports on the diseases of New-York for that time. (Amer. Med. and Phil. Register, vol. 4.) Such was the resemblance this affection bore to measles in its invasion, the character and extent of the eruption, that by many it was called the French measles. It however differed from the measles (rubeola vulgaris) in several particulars. The fever preceding the eruption was very inconsiderable in degree and of short duration, not more than twenty-four hours; and in some few cases the eruption appeared without any preceding fever : the eruption itself generally disappeared at the end of the second or beginning of the third day : the eyes were rarely affected with it as in measles. and in no case as in the latter disease, was it attended with a cough or oppression, excepting such as are attendant upon most febrile complaints. In several cases this disease occurred in children, who sometime afterwards were attacked with the measles attended with all its characteristic symptoms ; and in other instances, adults who were certainly known to have had the measles in early life, were the subjects of this eruptive complaint. It was doubtless the same species of disease that has been noticed by Dr. Willan under the appellation of rubeola sine catarrho, " which" says that author, " does not appear to emancipate the constitution from the power of contagion, nor to prevent the accession of the rubeola vulgaris at a future period, for" he adds, " two instances of this recurrence being among my own children, and at an interval of two years, I can decidedly answer." It is probably the same species of rubeola that has been observed by Rosen, Morton, Tozzetti, Robordiere, and Professor Spielman, and which has given rise to the opinion that the real measles, rubeola vulgaris, may be taken a second time.

Apoplexy.

In this climate numerous opportunities occur of seeing this disease, and cases of it are of most frequent occurrence during the great heat of summer and the severe cold of winter. Beside the usual depletion had recourse to, it is worthy of remark, that immediately after the lancet, cupping, and other means have been employed to diminish the pressure on the brain, the powers of life have in many instances been restored by the free use of the volatile alkali given internally and applied externally so as to excite vesications. The dissections noticed by Mr. Abernethy in his work on the Diseases of the Head, induce the belief that even in sanguineous apoplexy, where extravasation may have taken place, as is proved by the apoplectic cells found in the brain after death, that recovery is not to be despaired of. In the spring of 1813, I had occasion to see a fatal case of this disease in a gentleman whom in conjunction with Dr. Francis I had attended for three preceding years in repeated and violent attacks. The following appearances observed upon dissection, clearly show both the exciting cause of his last fatal illness, and the impressions left by the paroxysms he had formerly sustained. Dr. J. A. Smith, late Professor of Anatomy in the College of Physicians and Surgeons, who, at particular request examined the brain, favoured me at the time with the following memoranda :

"The vessels of the pia mater contained less blood than usual; a considerable effusion had taken place between that membrane and the tunica arachnoidea. The substance of the brain was softer than I ever recollect to have seen it in a person so recently dead : he was examined about six hours after his death. There was rather more water than usual in the ventricles. In the middle of the right hemisphere of the cerebrum a cell was discovered like those described by Mr. Abernethy, and a much larger one of the same kind was afterwards found in the middle lobe of the cerebrum on the opposite side. The plexus choroides adhered slightly to the left thalamus, which appeared of a dusky red colour, and upon cutting into it there was found a considerable quantity of effused, coagulated blood. This had, no doubt, been the cause of the patient's death. The effusion and cell, last mentioned, are completety shown in a preparation which I have made of the parts."

Dyspepsia.

Under this head, as well as that of gastritis, the author mentions a scirrhosity of the pylorus. This most distressing condition of the digestive organ exists, I believe, more frequently than is generally supposed: it doubtless is the result of inflammation, but other causes than ardent spirits are capable of producing it : a scirrhus state of the pylorus has been found in individuals of great feebleness of constitution, who have at all times been guarded in the choice of food; who have lived chiefly upon plain broths and milk, and have never been addicted to the use of spiritous and malted liquors. In a paper in the first volume of the Transactions of the Literary and Philosophical Society of New-York, the reader will find two cases recorded which contain some important observations as to the diagnostic symptoms of the early stage of the disease. More may be said in favour of the oxyde of bismuth in dyspepsia than what Dr. Thomas has advanced.

Epilepsy.

In a majority of the cases of this disease which have fallen under my care, I have found the use of the lancet attended with advantage, particularly in those instances where general plethora existed. Much too may be done by an antiphlogistic diet, and in few disorders is it expedient to be more guarded in the avoidance of animal food and the more stimulant articles of diet. When tonics are indicated, I have placed a greater dependence upon the use of chalybeates and the argentum nitratum than upon any other remedies.

Angina Pectoris.

Of the various theories which have been maintained as to the nature and cause of angina pectoris, Dr. Parry's seem still to continue the most popular. Many circumstances, however, might be stated, which completely overthrow his opinion : some of these are noticed by Dr. Thomas. From all I have observed of angina pectoris, I am induced to believe that it proceeds from a plethora of the blood vessels, more especially from a disproportionate accumulation in the heart and larger arteries. The large accumulations of fat, the effusion of water in the thorax and pericardium, the distended state of the vessels, and even the bony deposits occasionally met with in the valves and vessels of the heart, may be considered the effects of such plethora. In further confirmation of this view, almost every writer on this

disease has observed, that the persons most liable to angina pectoris are those of advanced life, of corpulent and gouty habits, with short necks. The season at which the first attack comes on, though not recorded with the same particularity, when noticed, has most generally been in the winter and spring of the year. Hemorrhages or spontaneous discharges of blood from different parts of the body, anxious and oppressive breathing, numbness of the extremities, and giddiness, have been observed in persons subject to this complaint, and are all evidences of an overloaded state of the blood vessels. The treatment of angina pectoris which has proved to be most successful, the beneficial effects which have been derived from the use of issues and other evacuations, leave no doubt of the connection of this disease with plethora.

The remedies which may be prescribed with most advantage are those which are calculated to diminish the fulness of the system : for this purpose recourse must be had to repeated and copious blood letting, active cathartics, as jalap, calomel, gamboge and other evacuants; and for the removal of the spasm, palpitation of the heart, and coldness of the extremities, æther, volatile alkali, the compound spirits of lavender, and other diffusible stimuli are to be exhibited. Opiates, by lessening and occasionally suspending the spasm, are also used with advantage, especially after blood letting has been freely employed. Warm bathing and friction of the extremities are also useful by promoting the circulation in the extremities and a determination to the surface of the body, and thereby proportionably diminishing the fulness of the heart and larger vessels. Diet and regimen will materially aid us in preventing the returns of the disease. The diet of the patient should be plain, easy of digestion, and composed of a due proportion of animal and vegetable food : but the use of wine, ardent spirits, and especially malt liquors, and the usual condiments of the table should be carefully avoided or very sparingly taken : late suppers should be altogether prohibited. Regular and daily exercise, flannel worn next the skin and frequently renewed, by their effects in promoting the excretions no less contribute to counteract the plethora to be guarded against.

I might further remark on this alarming and formidable disease. The views I have thus briefly offered of its nature, are the result of pathological investigation, and the utility of the treatment now recommended, has been confirmed by the successful issue of many cases which have come within my own practice. The reader will find this subject ably treated in Dr. Bogart's Inaugural Dissertation, and in the elaborate and practical volume of Dr. Dyckman, on the Pathology of the Human Fluids. See also Med. and Phil. Register, vols. 2d and 4th.

Cholera Morbus.

This and bilious cholic are among the most frequent of the disorders of our summer season: they often arise from imprudent exposure when heated to a stream of cold air, and to the sudden changes of weather. Although generally observed as complaints of the bowels, they may with more propriety be considered as diseases of the whole system, and frequently as connected with a febrile state of the body, and in many instances with plethora of the blood-vessels. The habits of body most subject to attacks of this sort, viz. those of a gross, lax fibre, who live a sedentary life, are accustomed to full feeding, and to the free use of stimulanting drinks: the symptoms which precede an attack of this disease, such as pains in the head, vertigo, propensity to sleep, with a sense of numbness in the extremities, the exciting causes, viz. excessive heat, exposure to a stream of air, or cold applied to the extremities when the body is heated, the sudden removal of an accustomed piece of clothing, as flannel next the skin; the immense discharge of fluids from the liver and serous vessels opening into the intestinal canal, which constitutes cholera, the irritation of the abdominal vicera in bilious cholic, all lead to the opinion that they are frequently diseases of the whole system venting themselves by these evacuations. The excessive hemorrhages which frequently take place from the liver, stomach, and intestines during the hot season of the year are no less favourable to this opinion.

The observations made by Dr. Henry Dewar,* upon the connection which subsists between disorders of the bowels and other diseases, such as pneumonia, rheumatism, and eruptive complaints, and their alternate operation upon the system, serve to show that the former like the latter are dependent upon the general condition of the blood-vessels. Blood-letting is also found. as in cases of hemorrhage, among the most effectual means of restraining those excessive bilious and serous secretions which occur at this season of the year. It is not to be understood that the lancet is to be had recourse to indiscriminately in every case of cholera. The prostration of strength induced by the evacuations spontaneously produced, as in cases of hemorrhage. will forbid the use of this remedy. But where the disease occurs under the circumstances before stated, in a full habit of-body, and the physician is called before great debility has come on, blood-letting as in restraining sanguineous discharges from the larger vessels, will frequently produce immediate relief, by diminishing the excessive evacuation which takes place from the liver and serous vessels of the intestinal canal in these diseases. Cases of this sort have frequently fallen under my observation, in which I have been compelled to employ the lancet, where the remedies ordinarily prescribed, viz. rhubarb, magnesia, emetics, &c. have been administered without success. In those cases attended with great pain in the stomach and bowels, or with spasmodic affections of this organ, the warm bath and blisters have also been applied, in conjunction with the lancet, with manifest advantage, and probably have afforded relief upon the same principle, by diverting the irritation from the internal organs to the external surface of the body.

Diabetes.

As far as experience enables me to decide, Diabetes depends primarily upon a diseased action of the digestive organs or a want of tone in the assimilating powers of the system : the kidneys are secondarily affected. The stomach may become impaired from various causes : in four cases out of five of diabetes which have come under my notice, this condition of the stomach was produced by the intemperate use of ardent spirits : and in three other patients, by the immoderate use of fruits and confinement to a vegetable diet. Sydenham was the first who considered it a disease of debility, in which the system was unable to assimilate the nourishment to itself, a *fault* in the assimilating process; but he did not consider it an idiopathic affection. Dr. Ferriar adopted the same belief, that it is a disease of pure debility, but supposed at the same time some *local* disorder in the kidneys :—in the hast communication I received from him he retracts this opinion.

That the kidneys, because they are the channel or outlet of the disease, are the seat of its proximate cause, is far from conclusive reasoning. We do

* See observations on Diarrhœa and Dysentery, as they appeared in the British Campaign of Egypt, in 1801.

396

not infer that the kidneys are diseased, because in *jaundice* they pour out more or less of bile.

The most successful treatment of diabetes is that originally proposed by Sydenham : the use of animal food, and abstinence from all vegetables and fruits. In his letter to Dr. Brady he even particularizes the meats ; viz. such as are of easy digestion, "veal, mutton, and the like." Upon the principle of correcting the acetous or fermentative process in the stomach, Dr. Rollo has recommended the hepatized ammonia. But this medicine is so nauseating and debilitating to the already debilitated stomach, that it cannot but fail of doing more harm than good. Ferriar judiciously prescribes, beside animal food, various tonics, as bark, bitters, chalybeates, &c. and in the 4th vol. of his Med. Histories and Reflections, he has published details of thirteen cases of which he kept minutes; ten of these recovered and two were relieved. In the case of a child recently under my care, the disease was removed by animal food alone.

In the third volume of the Medico-Chirurgical Transactions, Dr. Bostock of Liverpool, has offered some interesting observations on *Diabetes Insipidus*. This disorder, though but seldom noticed, Dr. Bostock is inclined to believe is of more frequent occurrence than is generally imagined. In the case, the particulars of which are related in the work just mentioned, Dr. Bostock effected a cure by the use of preparations of iron and the warm bath.

Phthisis Pulmonalis.

The chapter of our author on pulmonary consumption is upon the whole extremely satisfactory ; though it is to be wished he had more forcibly insisted upon the division of the disease into two stages, a principle all-important for the practitioner to keep in view. The older as well as the more modern writers have attempted to describe various species of the disorder unnecessary here to enumerate : In my opinion the best distinction that can be made in pulmonary consumption will be to divide it into two stages, the acute and the chronic, analagous to the arrangement of Morton into the incipiens and confirmata. Acute and chronic are preferable terms as they convey a correct idea of the nature of the inflammation attending upon the first stage of phthisis, and of the termination of such inflammation in the last stage, in which, either ulceration or an excessive excretion of pus takes place. For this reason too I have thought proper to give it a place among the phlegmasiæ, instead of considering it as one of the hemorrhagies, in which order it is arranged by Dr. Cullen.

The causes of phthisis pulmonalis are pretty amply noticed by Dr. Thomas; and, from all that can be adduced, I think the disorder on the increase in our own country as well as in Great-Britain. These causes, however, are not exactly in both countries the same ; with the increase of manufacturing establishments in England, we find an increase of the evils which induce pulmonary disorders; and of these evils scrofula may properly be considered among the principal. In the United States scrofula is comparatively little known; but while we admit the influence of particular employments and modes of living in inducing consumption, this disease in most instances in this country, may be ascribed to the sudden vicissitudes we experience in this climate, particularly on the seaboard ; to imprudence in dress, and improprieties in the use of ardent drink, and other species of dissipation. A common catarrh, especially if frequently renewed, may be placed at the head of the causes of the disorder in this country; it is one of those causes too, which, while it attracts the least attention commonly does the greatest mischief.

The inflammatory character of the forming stage of pulmonary consumption, cannot be too constantly kept in view, and the treatment indicated for the removal of other inflammatory affections of the chest will be found to be most successful in this more insidious disease. In the quarterly reportson the diseases of this city, I have already noticed this point of practice. "We have in many instances employed blood-letting with the most happy effects in many cases of incipient phthisis, even where strong hereditary predisposition existed. Indeed, we are induced, from some late observationson this subject, to express the opinion, that in the commencement of phthisis, as in peripneumony, blood-letting is not sufficiently employed, but is too frequently neglected until the inflammation has so far extended that suppuration becomes inevitable. Nor do physicians in general appear to have been sufficiently attentive in describing the symptoms characteristic of the first or inflammatory stage of phthisis, and consequently, have been regardless of that active antiphlogistic treatment which alone can prevent the tuberculousor suppurative stage. Inasmuch as suppuration, or a purulent secretion from the lungs necessarily implies preceding inflammation, we conceive too early attention cannot be given to the premonitory symptoms which announce the inflammatory stage, but which are frequently so inconsiderable, being seated in the less sensible, the cellular portion of the lungs, that both physician and patient are alike regardless of the present symptoms, and of the consequences to which they lead. Instead, therefore, of trusting to surups, anodynes, pectorals, ptisans, the Iceland moss, or the divine alcornogue, to allay the hacking cough and pains of the chest which indicate the first approach of the disease, we earnestly recommend the same active treatment by blood-letting, blisters, and other means of diminishing excitement, as are employed in the treatment of a pleurisy, or any other acute inflammation ; and we could add, in confirmation of this view of the subject, many recent cases in which the practice here recommended has been attended with the most beneficial results."-Vide Amer. Med. & Phil. Reg.

Much might here be said of the utility of mild emetics in the forming stage of phthisis, given occasionally after blood-letting, and other evacuants have been employed. But recommended as they are by Dr. Reid, indiscriminately in all stages of the disease, they cannot fail to do serious mischief.

The reader will advert with practical advantage to "Thoughts on Pulmonary Consumption" by Dr. Rush, in the Medical Inquiries and Observations.

Dropsies.

Of the disorders arising from a general plethora of the system, the various species of dropsy may be mentioned. Experience has long since taught me that morbid accumulations of watery or serous fluids arise as often, nay, more frequently, from increased exhalation, the effect of an overloaded state of the blood-vessels, than from diminished absorption occasioned from a loss of tone in the absorbent vessels, and consequently that dropsy may and frequently does proceed from the want of blood-letting as well as from the excessive use of that evacuation. I have seldom if ever attended a case of hydrothorax that did not arise from increased exhalation : the same may be said of the hydrocephalus, which is almost always, I consider, preceded by, or accompanied with, inflammation.

Did the limits to which these notes are restricted permit, it were easy to relate many instances of hydrothorax, ascites, and anasarca, produced by such fulness of the vessels, relieved by blood-letting, calomel and squills.

898

and other depleting remedies; and the powers of the system again restored by chalybeates and other tonics. Digitalis, so generally and so freely administered in dropsies, can only be serviceable when the disorder is in its forming state. In the secondary stage of the disease, when symptoms of fulness or preternatural excitement do not exist, this active narcotic cannot fail to do harm.

Hydrocephalus, in its acute form, is an affection of frequent occurrence in this city : in three cases for which I not long since prescribed, a cure was effected by blood-letting, active cathartics, and blisters, all which were made use of during the inflammatory stage of the disease, before the symptoms of effusion had taken place. In another case the disease proved fatal notwithstanding the repeated use of the lancet, cupping, and other evacuations. In a later instance mercury, in the form of calomel, was not administered except as a cathartic in combination with large doses of jalap. This fact reminds us of the remark of Dr. Rush, that in consequence of his unsuccessful use of mercury in dropsy of the brain, he has declined the use of that medicine altogether in this disease, except when combined with some purging medicine, and that he administers it in this form, chiefly with a view of dislodging worms. Query. Does not mercury, by the excitement it produces, add to the inflammation which characterizes the first stage of hydrocephalus ?--Mercury, in my opinion, has oftentimes been the exclusive cause of this disease.

In the fourth volume of the Medical Histories and Reflections, the author, Dr. Ferriar, appears to have been solicitous to find a more certain hydragogue than any of those now in use; and from the successful results of his own ample experience he recommends an extract of the elaterium as surpassing every other medicine in the power of removing serous accumulations, and as affording astonishing relief in the dyspnœa arising from hydrothorax and ascites. Pliny, as stated by Dr. Ferriar, though he was not acquainted with the power of the elaterium in dropsical complaints considered it highly valuable, "ad magnos mortalium usus." Dr. Ferriar has briefly related the particulars in twenty cases in which the elaterium was prescribed with various success. Upon its first exhibition to a patient it is nearly as active and as dangerous, if incautiously given, as arsenic.

"The sensible effects of the elaterium are severe and constant nausea, frequent watery stools, and, in considerable doses, vomiting. It does not uniformly increase the urine, and for this reason it is generally proper to combine it with more certain diuretics. After continuing the use of the medicine for some days, the patient will sometimes bear a considerable increase of the dose. I have gone to the extent of five or six grains a day in this manner, without producing any inconvenience. But it is always proper to begin with the lowest dose, which is the sixteenth part of a grain of the extract."

Doctor Yeats of London, in his letter to Dr. Wall, has lately published some highly interesting observations on dropsy of the brain. In his Dissertation on the Pathology of the Fluids Dr. Dyckman has also treated at some length of dropsies arising from plethora of the vessels.

Venereal Disease.

Notwithstanding all our author has so ingeniously said to the contrary, it is deemed unnecessary here to attempt to show that gonorrhœa, or urethritis as I have denominated it, and lues venerea, are diseases of a different nature; that each originates from different causes and that the modes of treatment each requires is different.

In the treatment of gonorrhœa regard must ever be had to the stage of the disorder. The usual prescription, especially among young practitioners, is lead water: many years since I became acquainted with the pernicious consequences of that injection. Indeed in every case of gleet following gonorrhea, for which I have ever been consulted, the disease has been, without a single exception, traced to the debilitating sedative effects of that metal. Most cases too of the inflamed testis, which I have seen attendant upon gonorrhea, have been produced by the same cause, viz. the too early and sudden check of the secretions of the urethra by the use of lead injections. In gonorrhœa as in inflammation of the eyes, the treatment of the first stage consists chiefly in abstinence from stimulant drinks and animal food; the free use of barley water, lemonade, and other diluents, mild cathartics, and other evacuants where they are indicated, bathing the part affected with warm water, or the use of the warm bath; and after the pain, ardor uringe, and other symptoms of inflammation have somewhat subsided, the use of an injection of a solution of the sulphate of zinc, from two to four grains, in proportion to the sensibility of the parts affected, to an ounce of rain water, employed six or eight times a day until the purulent discharge has totally disappeared. In like manner in the treatment of an inflamed testis, which I may remark I have never seen produced by the vitriolic injection, as stated by Dr. Thomas, instead of cold saturine applications, I have for many years past prescribed in addition to the usual antiphlogistic means, tepid fomentations of vinegar and water with the most beneficial consequences. Were not the remarks in some degree misplaced, I might here consider the treatment frequently adopted with regard to inflammation when affecting other parts, as inflammation of the eyes, &c. In the inflammation of the capsular ligaments, the effect of strains, the practice just stated may be safely recommended, until the pain, tumour, and inflammation are removed. When debility alone remains and the parts are free from irritation, cold applications of vinegar, water, or spiritous liniments may then be advantageously prescribed ; but with many practitioners a different practice prevails. Instead of warm, cold applications are directed from the very commencement of the injury, and which rarely fail to stiffen the joint, to increase the pain, and ultimately to add to, instead of diminishing, the inflammation. Mercury is wholly unnecessary in the treatment of gonorrhœa.

In the constitutional disease called syphilis, as a general rule I have found the internal preferable to the external use of mercury, and the mercurial salt which from experience I recommend as combining most advantages, and as agreeing best with the greatest number of cases, is the corrosive sublimate or oxymuriate of mercury. This salt either in the form of pill or solution I have uniformly employed with success for the cure of syphilis, not only when the disease may have been recently contracted, but in the most malignant form which it assumes when it has been neglected or injudiciously managed. A valuable auxiliary will also be found in the decoction of the lignum guaraci and the radix sarsaparillæ, as powerful alterations. Here I cannot but protest against the salivating system by friction with mercurial ointment, and the use of calomel so commonly had recourse to. It is true that those forms of exhibiting mercury very soon affect the gums, but it is no less true, that when mercury exerts its influence upon the salivary glands, in proportion as this influence is manifested, it ceases to operate upon the other excretions of the system, and consequently is less active in eliminating from the body the poison of the disease. Salivation, it is now well ascertained, is wholly unnecessary in the treatment of syphilis, and the knowledge of this truth, cannot be too extensively circulated in a country, where, notwithstanding the present respectable state of its medical science, many of the most pernicious errors of some of the older practitioners are still sedulously inculcated.

As the introduction of the corrosive sublimate is calculated to remove many absurdities in the present practice of treating syphilitic disorders in this country, I am induced to make a quotation of some extent from an Essay on this subject inserted in the Amer. Med. and Phil. Register. I am aware that in certain of the public hospitals of Great Britain as well as of the United States, the corrosive sublimate is rigidly proscribed as inefficient for the cure both of the primary and secondary stages of lues venerea ; -but it deserves to be recollected, that this form of mercury still retains throughout the European continent, the high celebrity it acquired long since as an anti-venereal. In the Venereal Hospital at Paris, the largest and one of the best conducted establishments of Europe, the corrosive sublimate is the only form of mercury employed, and Professor Cullelier, after the most ample experience at this charity, knows not an instance of failure with this remedy, or one in which it has produced injurious effects. In the essay just alluded to, after having considered the modus operandi of mercury upon the human constitution, and the abuse of this medicine as an article of the Materia Medica, Dr. Francis observes :

" Among the principal advantages which the corrosive sublimate (the oxymuriate of mercury.) possesses over that of every other preparation of mercury are, that, judiciously administered, it is particularly mild and safe in its operation, will admit of a more extensive use in all the various forms of lues venerea, and subject the patient to fewer inconveniences : that it readily enters into the general circulation, becomes miscible with the several fluids of the body, the soonest arrests the progress of the complaint, and eliminates the morbid matter through those emunctories best calculated for that purpose : that it supersedes the necessity of salivation, by its action on all the secretions, and by promoting especially the cuticular discharges, and the evacuations from the kidneys: that it is the only preparation to be depended on in those peculiar habits of body so susceptible to become salivated by every other form of mercury now in use : that in its ultimate effects upon the constitution, it is attended with comparatively no injury. These facts are indeed truly important, and many of them are granted by those who altogether reject the use of this preparation.

"It is not a little unfortunate for the advocates of other combinations of mercury, that the objections which have been brought against the corrosive sublimate are so dissimilar. It has been assigned as a reason against the preparation itself, that it has failed of its salutary effects by being given in too small doses. By some its anti-venereal properties are said to be lost on account of its too readily exciting the cuticular discharge ; by others it is owing to its defective action on the secretions of the skin and mouth. By some it is admitted to be beneficial in the primary stage of the disease, and by others it is contended that it is calculated to remove only secondary symptoms. It is also declared that it is violent and uncertain in its operation, and that it does not render the cure permanent.* Some of these objections are, indeed, weighty, and, were they well founded, would fully justify the abandonment of this peculiar combination of mercury ; but if the least reliance is to be placed upon the experience and observation of those who have employed the corrosive sublimate with the most disinterested and honourable views, and solely to determine upon its anti-venereal powers, evidence sufficient to prove the fallacy of these objections, and derived from indubitable sources, might be adduced. The testimony of Dr. Locher, of the Vienna hospital,

* Hunter, Howard, Pearson, Mathias, and others.

is so full and explicit, that it were an omission not to insert it. Having witnessed the 'horrid calamities' arising from salivation and other abuses which existed in that institution in the management of venereal patients, upon the recommendation of Van Swieten, he made trial of the corrosive sublimate. From the year 1754 to 1762, he cured by it no less than four thousand eight hundred and eighty persons, without inducing salivation; and testifies, that 'no persons died, or experienced the least painful and dangerous symptoms, in consequence of this remedy.'* In the cases in which the same preparation was recommended by Pringle,† the cures that were effected were permanent, and from the repeated experience of many other distinguished practitioners, the same result ensued. Multa nobis exempla visa sint luis venereæ, mercurio sublimato corrosivo perfectè sanatæ.t " To enter into a consideration of the treatment of the various symptoms which characterize lues venerea in its simple and in its more confirmed state, is not deemed necessary, nor will it here be attempted. Fully convinced, as the writer is, of the decided advantage which the corrosive sublimate, as an anti-venereal remedy, possesses, in most cases, over other mercurial preparations, he cannot forbear adding a few further observations for the purpose of recommending to more general use this combination of mercury.

"A very forcible reason why a preference ought to be given to the corrosive sublimate as an anti-venereal remedy, is the mildness of its operation when compared with most other mercurial preparations. In the mind of the judicious practitioner, there need exist no apprehensions of the severity of its action ; few articles of the materia medica can be more readily accommodated to the peculiar condition of the patient and the nature and stage of the disease. The evidence of its mildness may be adduced from the salutary effects which it produces in the constitutions of delicate children, and even of infants. In not a single instance, within the recollection of Dr. Hosack, has it ever been followed by pernicious consequences, though long employed by him in many cases in which the patient laboured under some hereditary taint, obstinate cutaneous eruption, or other symptoms indicating an alterative course of remedies. The destructive effects which have been mentioned as attending its administration, such as excessive pain and frritation of the stomach and bowels, headach, fever, &c. may, in certain cases, arise from some peculiarity of constitution obnoxious to mercurial remedies, but are doubtless, in general, to be attributed either to the improper preparation of the corrosive sublimate, or to its having been given in undue quantity. It has been asserted that this mercurial salt is particularly injurious to those labouring under pulmonary affections. That this objection is ideal, or rather that, of all mercurial preparations, it applies with least force against the corrosive sublimate, must be evident upon considering the general operation of this form of mercury. Every combination of this mineral may prove more or less injurious in the forming stage of consumption, on account of the active inflammation which is then present, and the additional irritation attendant upon mercurial action. For it may be laid down as a general principle, that mercury is in itself injurious when administered to any considerable extent during the existence of inflammation and febrile excitement, and before the employment of blood-letting or other evacuants.

" From the mild operation of the corrosive sublimate, properly prepared, may be inferred the utility of its employment in persons of delicate habit, and in those cases especially where the constitution is materially impaired. In

902

^{*} Locher's Observat. Pract. as quoted by Van Swieten, Commentaries, vol. 17. p. 294. -

<sup>f Gorden, Lond. Med. Obs. and Inq. vol. 1. p. 365. vol. 2. p. 73.
‡ Ratio Medendi, pars secunda, p. 229. See also Medica Clinica, by Christian Gott</sup>lieb Selle. Berlin, 1802.

cases of this kind its exhibition is followed with the best effects. That the tonic powers of the system may, however, in certain instances, be so far weakened as to render the employment of every form of mercury not only inefficacious in the removal of syphilitic complaints, but productive of the most distressing symptoms, and consequently, that the use of the oxygenated muriate will at times be the cause of much inconvenience and real suffering, there is left no room to doubt. In irregular cases of this nature, the remedy necessarily fails of producing its ordinary beneficial effects; and as it becomes an additional source of irritation, it greatly increases the debility which already prevails. These effects, as has just been remarked, do not result from the exclusive employment of any particular form of mercury ; they seem to arise less frequently from the corrosive sublimate, but are common to all mercurial preparations. For if the constitution has not the power to support the action of mercury, vain is the attempt to eliminate from the system the virus of lues venerea. Hence, in the treatment of certain diseases of hot climates, especially in unhealthy situations, it is not an uncommon practice to administer the bark daily during the whole course, for the purpose of enabling the constitution to bear a sufficient quantity of mercury to subdue the complaint.* Upon the same principle that learned physician and distinguished writer, Dr. Chisholm, maintains, that in the management of disease a reduction of plethora at the commencement, and the augmentation of the vis vitæ in the advancement, are to be particularly attended to, in order to ensure the successful administration of mercury.[†] Dr. Ferriar has observed instances in which the venereal disease itself assumed a peculiar character owing to debility, where the de! bility so far prevailed that the constitution had not power to form a genuine syphilis. When this happens, mercury will not effect a cure. 'Under these circumstances,' adds Dr. Ferriar, 'I have advised with success a course of tonics without mercury, to raise up the constitution to a higher level. Mercury may then be expected to cure. +' "-Again, says Dr. F.

"That the corrosive sublimate, of all mercurial preparations, soonest affects the system and arrests the action of the venereal virus, is a truth grounded upon the concurring experience of the most distinguished practitioners.

"It is but proper to state, that the preparation of mercury now recommended, has been employed for the last twenty years in the private practice of Doctor Hosack, and during his attendance at the N. York State Prison, New-York Hospital, and the Alms-House of this city, as physician of these institutions. It has invariably been found to be the remedy best calculated for the removal of lues venerea, both in its primary and secondary stages; and not a single case is recollected in which the cure has not been permanent. Those injurious effects upon the stomach and bowels, which are so much apprehended, were avoided by a cautious employment of the medicine, and by a due consideration of the peculiarities in the constitution and state of the patient. From this form of mercury, salivation scarcely ever was induced ; and while under its influence, the employment of the decoct. guaiac, et sarsaparil. was found to be an excellent auxiliary in recent cases ; and in the secondary stage of the disease, where the patient had been neglected, or when improprieties in the cure had been committed, it was almost indispensible.

"Though satisfied that the oxymuriate of mercury possessed full claims to the title of a powerful anti-venereal remedy, from a perusal of the testimony published in its favour, and from a personal knowledge of the result of several cases in which it had been employed; with the view of more fully de-

^{*} Vide Clark on the Disease of Long Voyages.

⁺ Essay on the Malignant Pestilential Fever, vol. 1.

t Med. Hist. and Reflect. vol. 3. p. 253.

termining so important a matter, and to ascertain, as far as practicable, whether the objections which have been stated against it, particularly those of the distinguished Mr. John Pearson, were founded in reality, at the suggestion of the writer, the use of the corrosive muriate of mercury was adopted in the spring of the year 1811, in the New-York Hospital. From the extensive charity which this excellent institution afforded, there was abundant opportunity of seeing almost every form of this disease, from the more mild to the most aggravated; cases of recent infection and those of long standing. After a careful examination of the histories of a great variety of cases, a selection was made of several of those patients who were affected with the primary, and of others labouring under the secondary stages of this disease. The corrosive sublimate was given in some instances in the form of the spirituous solution, and in other instances made into pills ; the decoction of guaiacum and sarsaparilla was employed as an auxiliary, and occasional recourse was had to the application of the lunar caustic ; but the external use of every preparation of mercury was omitted. In no one instance were unpleasant effects produced by the action of this mercurial salt; and, contrary to the opinion entertained by Mr. Pearson, of the efficacy of this remedy, the result of these several cases was attended with complete success.

"To multiply further arguments, or offer additional proofs in favour of the oxygenated muriate of mercury does not seem necessary. It may be confidently pronounced a safe, convenient, and efficacious remedy in lues venerea. How far a too ready acquiescence in the force of authority may be assigned as the cause of that want of confidence in the virtues of the corrosive sublimate, and of that apprehension of its pernicious qualities which at present prevail among many practitioners, it is impossible to ascertain. It is evident that the opinions of Mr. Pearson, are those chiefly which have been adopted and reiterated by every subsequent writer who has opposed the use of this mercurial combination. But the success attendant upon the administration of the oxymuriate of mercury furnishes the most satisfactory answer that can be given to those who have denied its efficacy. Upon the successful result of the cases of lues venerea which existed in the New-York Hospital in 1811, the corrosive sublimate again became the principal antivenereal remedy in that extensive establishment. This form of mercury, since that period, has also been in general use in the New-York Alms-House, in the treatment of syphilis in its different stages; and in most instances it is now employed for the same purpose by the physicians of the City Dispensary. The observation and experience of the writer during the last three years, in a number of unequivocal cases of lues venerea, have tended to corroborate the favourable opinion he formerly expressed, and induce him to recommend with increased confidence a more extended application of this preparation of mercury.

"Various are the forms in which the corrosive sublimate has been used in the different stages of lues venerea, and in other disorders indicating an alterative course of remedies. Its external application, in the form of ointment, has been recommended by some; but against this practice many forcible objections might be brought. The internal use of the spirituous solution of Turner, in which the proportion of ardent spirits to the mercurial salt was remarkably small, has justly been accused as the source of much mischief. The formula of Van Swieten deserves a decided preference; for the muriated quicksilver dissolved in spirits and exhibited in doses limited to the quantity of one eighth of a grain, two, or, at most, three times in twenty-four hours, seldom produces the least nausea, or any derangement of the stomach or bowels.

" The corrosive sublimate, dissolved in common brandy, in the proportion of

two grains of the salt to one ounce of the liquid, is a valuable and convenient preparation for delicate children. It may be given with the greatest safety, in a little sweetened water, to the amount of three or four drops to a child of one year, and repeated three times a day; and to a child of two or three years old six or eight drops three times a day. After its employment two or three days the dose may be increased to ten or twelve drops.

"A solution of the oxymuriate of mercury in common distilled water, with the addition of a little muriated ammonia, (sal ammoniac,) is also a judicious and safe pharmaceutical combination.

"But the best form of administering the corrosive sublimate is that in which this mercurial salt, united by solution with the muriate of ammonia, is made into a mass with the crumb of wheat bread, and then divided into pills.

R. Oxymuriat. Hydrarg.

Muriat. Ammon. aā gr. xv.

Aq. distillat. vel font. 3iss. Solutioni addatur

Panis medul. sic. q. s.

Ut fiat massa, in pil. cxx. dividenda.

"Every pill in this prescription contains, if the materials be uniformly combined, the eighth of a grain of the corrosive sublimate. The dose can therefore easily be regulated with the greatest accuracy. Of these pills one is to be taken every night and morning, though, in some aggravated cases, another pill may be taken in the middle of the day with additional advantage. In this manner a quarter of a grain of this preparation of mercury will, in ordinary cases, be taken in twenty-four hours; and in the more severe form of lues venerea the additional eighth of a grain. Instances may occur in which it may be adviseable to administer half a grain daily. Mr. Bell has given a grain of the corrosive sublimate divided in four or five doses, but has not been able to continue this quantity for more than two or three days together.

"The corrosive sublimate to the amount of one quarter of a grain a day, and, in some cases, an additional eighth of a grain, in pills, may be continued for a long time without producing the least inconvenience in the stomach and bowels, and with greater certainty and more beneficial effects than the same quantity of this salt in the form of the spiritous solution. The use of the corrosive sublimate ought to be continued two or three weeks after the disappearance of the disease, in order more effectually to accomplish a radical cure.

" It has already been observed, that the oxygenated muriate of mercury operates more readily on the constitution than any other form of this mineral, and that even in very small quantity it soonest arrests the progress of venereal symptoms, and, by its general action, eliminates the poison of the disease. It deserves to be stated, that during the use of this preparation, all those precautionary measures with regard to diet and regimen, which are generally recommended by writers, need not be regarded with the same scrupulous attention, while in the use of the corrosive sublimate, as during the employment of other mercurial medicines. For as the corrosive sublimate rarely affects, to any considerable degree, the salivary glands, those subjected to its use are not rendered so susceptible to the influence of cold, and the physician is seldom under the necessity of devising means for the purpose of obviating the pernicious consequences of salivation. Instances of peculiarity of constitution may occur which require much management and discretion in the use of this remedy. Mr. Bell has observed, that opiates have not the same influence in preventing an undue action of the oxymuriate of mercury upon the stomach and intestinal canal which they com-114

AFPENDIX.

monly have with other mercurial preparations.* The limited experience of the writer has not in any case corroborated this opinion : on the contrary, he has found an occasional recourse to small quantities of opium highly serviceable.

"As some one or more articles of the vegetable kingdom are, in general, employed in those cases in which the corrosive sublimate is administered, it perhaps would not be irrelevant to examine how far they are entitled to particular confidence. It may be proper to remark, that of the many substances which have been employed as auxiliary remedies, or are now in use, the *lignum guaiaci* and the *radix sarsoparillæ* unquestionably claim the first notice. They are acknowledged to be useful during the administration of the oxymuriate of mercury, in cases of recent affection; and in the secondary symptoms of the disease, for the removal of the evils which have taken place from the injudicious employment of mercury, &c. their salutary operation has been uniformly evinced.

"The compound decoction of guaiacum and sarsaparilla may readily be prepared in the following manner:

R. Rasur. ligni guaiac.

Rad. sarsapar. fissæ aā. 3i.

Coq. in aq. font Ibiij. ad Ib ij.

"Of this decoction the above quantity, taken warm, ought to be drunk within the twenty-four hours. Of its effects as a powerful alterative for the removal of some of the most painful symptoms of lues venerea and obstinate cutaneous affections, indubitable evidence exists in the pages of the old and in those of the most eminent modern authors.[†] During a period of more than forty-five years its virtues for these purposes have been tested in the practice of that learned and distinguished physician, Dr. Samuel Bard, and for more than twenty years in the practice of Dr. David Hosack. Its salutary properties appear to be owing chiefly to the general excitement which it produces, and to its action as a diaphoretic. When had recourse to, while in the use of mercury, particularly in the treatment of those cases where the disease is of long continuance, it proves eminently useful by promoting the natural tendency which the corrosive sublimate possesses to increase the cuticular discharge.

"The compound decoction of the guaiacum may be taken with success for the removal of many of the morbid effects produced by the improper employment of the different preparations of mercury, and for restoring the constitution to its wonted vigour. The advantages arising from the use of the *Rob Anti-syphilitique*,[‡] for which so enormous a consideration is demanded, may with confidence be attributed principally to the sarsaparilla which enters into its composition."

For further information the reader is referred to the improved edition of Bell on the Venereal Disease, edited by Drs. Low and Beck of Albany; and to the papers on Mercury, published in the American Medical and Philosophical Register, vols. 3d. and 4th.

Obstipatio.

I have no experience of the effect of carbon or charcoal for the removal of costiveness. When the ordinary means have failed, I have always had recourse to calomel, given in small and frequent doses, until the gums have

t Vide Aphrodisiacus, Ed. Boerhaavii. Also, Hunter, Bell, &c.

t Vide M'Neven's Account, of the Rob of Laffacteur, in the New-York Med. and Phil. Journal, Vol. 3. p. 23.

.

^{*} Treatise on Gonor. and Lues. Ven. vol. 2. p. 248.

become affected. In the Annals of Medicine for 1796, published at Edinburgh, I inserted a case of obstinate constipation of the bowels, which continued twenty-two days, and was finally removed by calomel. The patient took, besides other medicine, this preparation of mercury to the extent of four hundred and eighty grains.

Scirrhus and Cancer.

One of the most frequent errors in the operation for scirrhus and cancerous affections, is the non-removal of the entire gland, the seat of the disease; and our author does well when he so forcibly recommends the complete extirpation of the whole glandular substance of the breast, in order to secure against a relapse. With the exception of a single instance, I have uniformly taken out the whole mamma, however small may have been the portion affected with cancer, and I have hitherto had reason to be satisfied with this practice, first recommended, as I believe, by Professor Richter.

Arsenic most lamentably is too frequently and too freely employed for the removal of tumours of a supposed cancerous nature. It is not long since, that a very respectable citizen of New-York fell a victim to this empirical method of treatment. An encisted tumour existed on the side of the neck, and arsenic, in the form of an unguent, was applied for the purpose of removing it. The removal of the tumour was indeed effected, but the patient, by the long continuance of the application, lost the use of his right arm, and the muscles of the back of his neck, and also those on that side of it from which the tumour was taken. In consequence of this paralysis, his head to a considerable degree was thrown upon his breast, from an inability in the muscles necessary to elevate it. This distressing affection constantly increased, and finally terminated in the sudden death of the sufferer. Similar facts have frequently come within my knowledge, of the injurious effects arising from the application of this mineral, as employed for the purpose of removing supposed cancerous tumours.

The process by mechanical pressure, lately adopted by Samuel Young, of the Middlesex Hospital, for the cure of scirrhus and cancer, and which Dr. Thomas notices at sufficient length, has not been, as I am creditably informed, attended with the success its author anticipated : an inference, indeed, very obvious to one in any wise acquainted with the pathology of the disorder.

Tic Douloureux, or Neuralgia.

This disease seems to be nearly allied to rheumatism, but is considered by most physicians as idiopathic. Professor Chaussier has very correctly denominated it Neuralgia. As a distinct disease affecting the nervous system, it attracted the attention of physicians at a period much earlier than is generally supposed. It was noticed as such by Dr. Daniel Ludwig in 1673,* by John Hartmann Degener, a practitioner at Nimeguen, in 1724 ;† by Andree, a French surgeon, in 1756,[‡] and by Dr. John Fothergill of London, in 1776;§ by the latter it is described under the appellation of a painful affection of the face.

* Miscel. Nat. Cur. Dec. 1, Ann. 111. Observ. 252, " de dolore superciliari acerbissimo." † Acta Natur. Curios. " de dolore quodam perraro acerboque maxillæ sinistræ partes occapante et per paroxysmos recurrente," vol. 1. p. 347.

t Observations Practiques sur les Maladies de l'urethre et sur les plusieurs faits convulsifs, a Paris, 1756, p. 318, &c.

§ Med. Obs. & Ing. vol. 5th.

By most physicians who have written upon this disease, and even by systematic writers, it has been generally considered as seated in the second branch of the fifth pair of nerves, or in the portio dura of the seventh.

Mr. Abernethy, however,* has related a case which was seated in the nerves of the ring finger of the left hand. Mr. Home, in his Croonian lecture, † has also related, some instances of this disease, the effect of an injury to the thumb. In the Edinburgh Medical and Surgical Journal, a case is recorded by Dr. Verpinet as occurring in one of the nerves of the fore arm, the consequence of a wound from a knife.

The first case of this disease which fell under my notice was that of the late Mr. Charles Apthorpe, of New-York, in 1794. The disease was seated in the lower as well as the upper jaw, and occasionally, as in the case of Mr. Bosworth, related by Mr. Leigh Thomas, + embraced all the three branches of the fifth pair of nerves. Previously to this affection of the face and head, Mr. Apthorpe had suffered many years from regular gout. In this case the neuralgia affection was probably induced by the same cause, as the gout was totally suspended upon the appearance of the latter disease. Mr. Apthorpe had then passed the 60th year of his age. In three other cases the disease occurred in females between thirty and forty years of age : in all three the nervous temperament was strongly marked, and predisposed them to the complaint; in one the ophthalmic branch of the fifth pair of nerves was exclusively the seat of the disease, each paroxysm being attended with violent action of the muscles of the eye, a compression of that organ and a copious discharge of tears : this lady for several years previous to this affection, had suffered repeated attacks of acute rheumatism, which never recurred after the appearance of her new complaint. In the second, the nerves extending over the side of the head, as in hemicrania, were the seat of the disease. In the third it commenced in the fifth pair, but soon involved the whole nervous system, producing convulsions, to subdue which required the most liberal use of opium and æther. In all of these cases the patients suffered repeated returns of the disease, especially in the fall, winter, and spring ; but by the use of tonic medicines, exercise, the cold bath, and attention to diet and mode of life, at the same time avoiding exposure to the changes of the weather, they have for some years past escaped the usual visitations of this distressing malady. Another lady, far advanced in life, in consequence of an injury of the extremity of the fore-finger of the right hand, has endured for several years the most severe paroxysms of this complaint, not only affecting the branch of the injured nerve, but those distributed upon the fore arm and occasionally extending to those of the neck. In August, 1813, I was called upon to visit Mrs. S. aged about 52; she was confined to her room by an attack of neuralgia seated in the fourth toe of the left foot. She was first affected with this disease about three years before ; but knows no cause to which she can ascribe it. She has made use of blood-letting, opium, warm bathing, and fomentations without effect ; and upon one occasion the pain was so acute that she plunged the part affected in boiling water, but without relief-I directed the toe to be involved in a blister, which was continued to the part twenty-four hours, but this, like the other means that had been resorted to, was of no avail. As there is a manifest resemblance between the severe pain frequently suffered in acute rheuma-

* Surg. Observ. vol. 1. p. 244. † Phil. Trans. for 1801.

t The very interesting case of Mr. Bosworth the reader will find recorded by Dr. Darwin, in which all the three branches of the fifth pair and the several branches of the auditory nerve were successively divided before the patient obtained relief. See Zoonomia, 3d. edit. Lond. vol. 3. p. 218.

tism, and that of neuralgia, it occurred that benefit might be obtained by the use of the volatile tincture of guaiac; a tea-spoonful of this medicine was accordingly directed to be taken every two hours in half a glass of wine. After taking a few doses, the patient experienced more relief than from any other medicine she had taken -Since that time, whenever she has the least irritation in the affected part, she has immediate recourse to the tincture, and uniformly with relief.

From these facts it also appears that neuralgia is not confined to the nerves of the face, as most physicians have supposed; but that it is frequently connected with the general condition of the nervous system, and that we are not in all instances to rely upon the division of the nerve affected for the cure, but to direct our remedies according to the temperament of the patient, the peculiar condition of body and vice of the habit from whence the disease may have originated. Dr. J. Fothergill in some instances traced it to a cancerous or vitiated habit of body, and in three cases has removed the disease by the use of hemlock : some French physicians have cured it by mercury,* believing that in some cases it may have arisen from a syphilitic taint; others, treating it as rheumatism, have employed calomel and opium with success.† As the complaint for the most part occurs late in life, and in females most generally after the natural cessation of the menses, or, if in early life, from the suppression of the evacuation, may it not also derive its origin from the state of the blood-vessels, an arthritic humour, or that condition of body which induces rheumatism, t especially in persons of the nervous temperament, who are generally the subjects of neuralgia? In cases of this nature, the lancet, warm bathing, alterative drinks, and the vol. tinct. guaiac, with other means calculated to operate upon the whole system, may, according to the peculiar circumstances of the case, take the place of the knife, now resorted to for the division of the nerve affected, and which, in some instances, disappoints both the patient and practitioner .- Dr. Jackson, of Boston, has published an excellent paper on neuralgia in the New-England Journal of Medicine and Surgery, vol. 2, p. 165.

Phlegmatia Dolens.

The inflammatory nature of this disease seems to me hardly questionable : it may, and frequently does arise from causes similar to those which produce inflammation, and of these causes, cold may be mentioned as one : the complaint sometimes comes on after the cessation of the lochial evacuation : this discharge, therefore, in these instances, could have no agency in the production of the disorder. In the treatment of phlegmatia dolens regard must be had to the state of the disease, and those means employed which are calculated for the removal of local and general excitement. I have found benefit from tepid fomentations and poultices to the part affected, and the use of calomel and squills internally, a grain of each in powder night and morning : or calomel and small doses of antimon. calc. phos. In the secondary stage of the disorder, the lax state of the limb will be advantageously restrained by the use of a flannel bandage. I never knew phelegmasia dolens terminate fatally.§

^{*} See Recuèil periodique de Medicine, Paris, 1702, tom. iv. See also Edin. Med. & Surg. Journal, vol. 3. p. 273. † Edin. Med. & Surg. Journ. vol. 4, p 306. ‡ See two cases thus induced related by Dr. Pearson, do. vol. 3, p. 272.

[§] See Dr. Bard's Compendium of Midwifery.

The Black or Livid Colour of Infants.

The disease to which Dr. Thomas alludes under this name, is doubtless that complaint of infancy which Underwood has given a sketch of, as proceeding from "an imperfect closure of the foramen ovale." As Dr. Thomas states, that he knows of no remedy for this disorder, I am induced to offer the following account of two of several cases which I have had under my care, with the mode of treatment that proved successful; more especially, as Dr. Underwood also, even in the last edition of his work on the Diseases of Infants, has not given us a satisfactory history of this formidable disorder.

Case I.—On the morning of the 30th of October, 1797, I was sent for to visit a child of N. P. of this city: it was seven days old, of apparently good constitution, and had been in perfect health from its birth.

I was informed it had been suddenly taken ill in the night, and that it awoke with an unnatural screaming, which was the first symptom of its indisposition. Mrs. P. considering its complaint to proceed from some disorder in the bowels, gave it a dose of castor oil, which operated freely, but without any abatement of its symptoms : a drop of laudanum was then administered, but without the smallest benefit: the child still continued screaming every few minutes, but after each fit it was perfectly quiet, and apparently free from pain; but would not take the breast. Finding no relief from the oil or opiate, Mrs. P. became alarmed, and early in the morning I was called to visit it. In a few minutes after I had entered the room, it suddenly screamed out two or three times. I at once perceived that this was not the natural cry of the child, and took a seat with the view to examine its symptoms more particularly. The fits of screaming returned about every ten or fifteen minutes ; immediately after each fit, the countenance appeared natural, both as to the complexion and composure of its features, and the pulse beat with its usual frequency; but in the course of about five or six minutes, respiration became entirely suspended ; the eyes now assumed a vacant stare ; the countenance changed its colour ; instead of the natural florid hue, it became of a dark livid bluish colour : this change was first perceived about the upper lip and chin, and was apparent to every by-stander; the pulse became less frequent, and very irregular; in about eight or ten minutes the blueness was extended over the whole face; the extremities underwent a similar change of colour, attended with some coldness : at this time the pulse was scarcely to be perceived ; in a word, the child, at this moment, manifested every symptom of approaching death. In this critical state of things it again suddenly screamed, throwing out its arms and legs as in convulsions, and took two or three violent inspirations : after these efforts, respiration was again entirely suspended ; but, notwithstanding, its circulation was again for a short time restored, the leaden colour of its countenance disappeared, and its natural complexion, for the moment, perfectly returned. These last favourable symptoms did not continue : as before, in a few minutes, respiration being entirely suspended, the countenance became livid and blue ; the circulation became slower and very irregular, and the extremities lost their heat. Such was the condition of the child, until another fit of screaming restored the respiration for a moment, which gave new energy to the circulation. I was now satisfied that the bowels had no connection with its present complaints. Having seen the disease in three other children, I readily recognized it; but as, in all those, it proved fatal, I had not the smallest hope of its recovery. In those cases evacuations were first employed, and afterwards anodyne medicines were

administered, upon the principle that the disease was of a spasmodic nature ; but as these remedies were not attended with any relief or advantage, I resolved to try the effect of a stimulant mode of treatment. Accordingly, I applied a small blister upon the breast, and two others behind the ears ; cataplasms, composed of rye meal, vinegar and mustard, to the soles of the feet ; bathed its whole body with warm brandy—afterwards, with diluted spirits of sal. ammoniac ; and, from time to time, we attempted to give it a spoonful of wine whey, but to no purpose, as it was incapable of swallowing. This treatment was pursued for two or three hours : in the beginning it appeared to promise relief ; the fits of screaming did not return so frequently ; respiration continued a longer time, and the circulation became more vigorous. In about four hours the blisters produced their effect ; upon their operation we had great reliance ; but they produced no sensible alteration in the state of the disease : the fits still continued to return as in the beginning, and with the same succession of symptoms as above described.

Six hours had now elapsed; the cries of the child became more feeble; respiration was suspended for a greater length of time than in the commencement of the disease, and the circulation became less vigorous : these, with the greater coldness of the extremities, confirmed us in our fears of the event.

Having frequently employed a stimulating bath, prepared with bark and spirits, in the latter stages of malignant fevers, and diseases of great debility, I determined, as a last resource, to give it a trial in the present case. I therefore directed four ounces of powdered Peruvian bark to be boiled for a few minutes, in about two gallons of water; to this, when fit for use, a pint of Jamaica spirits was added: when it was cooled to a temperature rather above that of the body, the child was immersed in it up to its neck; and to render the bath more stimulating, I added, from time to time, a small quantity of the spirits of sal ammoniac.

In a very short time a favourable and very apparent change took place; respiration, while the child remained in the bath, was perfectly restored; the circulation became vigorous and active; the countenance resumed its lively hue; the eyes recovered their natural expression; the power of swallowing returned, and, in every respect, the child manifested symptoms of relief. In this state of things we removed it from the bath, wrapped it in warm dry flannels, and put it to the breast. To the great joy of its mother, it returned to it with eagerness; it remained composed, and free from complaints a considerable time, perhaps for the space of half an hour. At the end of that time, respiration became irregular, and was again interrupted, followed with the same change in the circulation and in the colour of the skin as has already been described. The bath was employed a second time, and with the same relief as before. It now fell into a sleep remained so for an hour, breathing freely ; its circulation regular, and the child, to all appearance, freed from its complaints. At the end of this time we were again alarmed with the same distressing symptoms of screaming, and interrupted respiration, with which it was first attacked; but the bath as readily relieved it a third time. As far as I can recollect, it had two or three more paroxysms, but they were of shorter duration, returned after long intervals, and were uniformly relieved by the use of the bath. Since that time the child has had no return of the disease, and is at present in perfect health.

Case II.—In the month of December, a child of my brother, Doctor Alexander Hosack, was suddenly seized with the same disease, and attended with precisely similar symptoms : it was six weeks old, of good constitution, and had been remarkably healthy. I was immediately called to visit it, and upon entering the room, was told that I had come too late, and that the child was dying, At this time respiration was completely suspended, the face of a dark bluish colour, the circulation weak, and very irregular, and the extremities were almost cold. I instantly directed a bath to be prepared in the same manner as I had done Mr. P's. child : in the meantime the disease underwent nearly the same change and succession of symptoms as were described in the preceding case. When the bath was prepared, the child was immersed in it: in a short time, the respiration became regular : the child was continued in the bath about fifteen minutes, but was by no means relaxed, as by the operation of the bath of warm water alone. When it was removed, it appeared to be perfectly relieved, and remained so for the space of twenty minutes, or half an hour ; when the fit returned, but was of shorter continuance, and less violent : the bath was employed a second time, which completely removed all complaint. The child is now living, and in good health.

Cholera Infantum.

Cholera Infantum is a disorder of a very fatal nature in this climate, especially in the summer and fall months. It may properly be considered as similar to the autumnal remittent of adults. Dr. Mann of Wrentham, (Mass.) in his valuable prize dissertation on the autumnal diseases of children, has taken a similar view of the disease; accordingly, instead of prescribing anodyne and astringent mixtures to lessen the discharges by the bowels, which are probably the effect of the severe excitement of the system occasioned by the heat of the season, and frequently the additional irritation of teething, we more rationally direct those remedies calculated to allay the general febrile excitement, and thereby to remove the irritations of the intestinal canal. Accordingly, it has been found, that the most successful mode of treatment is in the first instance to empty the stomach and bowels with small doses of ipecacuanha and rhubarb. Calomel and antimonial medicines are also frequently prescribed with good effect in this stage of the disease. When the stomach and bowels are freely evacuated by these means, if the fever continues, small doses of ipecacuanha may still be continued with advantage for the purpose of preserving a perspirable state of the surface of the body. Warm bathing is also at this time made use of with advantage. When the febrile symptoms are removed, weak brandy and water, or port wine and water, beef tea, the liquor of clams or oysters, are most grateful, and also most useful in restoring the tone of the stomach and bowels. But if the irritations of the intestinal canal continue after the febrile symptoms are removed, the chalk julep of the dispensatory, with the addition of laudanum or paragoric elixir is very advantageously prescribed. In some instances where the diarrhœa is attended with tenesmus, severe gripings, and the discharges are tinged with blood, small injections, composed of starch and laudanum, are more effectual in relieving the sufferings of the patient than anodynes administered by the stomach, while they are less apt to disturb the functions of that organ : in other instances astringent remedies are indicated to restrain the profuse liquid evacuations from the bowels. For this purpose, nothing will be found more effectual than an infusion of the root of the marsh rosemary, the statice limonium of Linnæus. But of all the remedies prescribed either for the purpose of preventing or of curing this disease, I know of none so effectual as removal to the cool air of the country, particularly near the sea shore, where the atmosphere is not only cooler, but in a peculiar manner restores the appetite and strength of the patient. " It is

extremely agreeable, says Dr. Rush, to see the little sufferers revive as soon as they escape from the city air and inspire the pure air of the country."* But among the means of prevention may be recommended the use of flannel worn next the skin ; this preserves the action of the vessels on the surface, at the same time that, as a non-conductor, it guards the tender infant from the extreme heat and vicissitudes frequently experienced in the hot season of the year. Warm bathing at this season, by lessening the effects of heat upon the system, is no less useful to children than to adults.

Syphilis Infantum.

Many authenticated cases have been published of small pox communicated to the foetus in utero; and in Dr. Pearson's paper in the Medical Commentaries of Edinburgh, the reader will find abundant evidence of this truth. Two cases of this sort occurred to me while I practised physic in Alexandria, Virginia.

The fœtus in utero, may, and occasionally does become affected with the venereal disease, derived from the mother labouring under the disorder of a constitutional form. The ulcers which at times occur in the mouths of children, the offspring of such infected mothers, have produced the same disease upon the nipples of nurses, by whom they have been suckled. These women have imparted the affection to other children, and these children again to other nurses. Facts of this nature most satisfactorily established the principle that not only the blood itself may be vitiated by the matter of certain diseases, but that the secretions themselves are capable of communicating the virus of certain specific affections to the healthy constitution. It were easy to relate the particulars of several cases for which I have prescribed, the pathology of which is capable of being explained upon no other principle. Two instances came under my notice the last year, and several are recorded upon respectable authority. It ought, therefore, no longer to be a disputed point with writers on medical jurisprudence.

The mode of treating these affections of infants is satisfactorily stated by Dr. Thomas. The corrosive sublimate in solution made in the manner already mentioned, (see p. 905) is the form I constantly use. It may be given to the mother or nurse, and produce all the salutary effects desired on the constitution of the child; it may likewise be administered to the child itself with perfect security.

Mineral Waters of Ballston.

I have considered it not wholly foreign to the object of these Notes to add a few remarks on the Medicinal properties of the Ballston Springs. No mineral waters in the United States enjoy an equal celebrity with those of Ballston, and as none are more generally resorted to by invalids, perhaps none are more indiscriminately used. Correctly to ascertain their properties becomes, therefore, an object of importance to every physician.[†]

^{*} Med. Inquir. & Observ. vol. 3, p. 370.

t The Yellow Springs of Virginia and the waters of Stafford spring in the state of Connecticut might be noticed among the mineral waters of the United States. The Schooley's Mountain Waters in the state of New-Jersey have lately attracted a considerable degree of attention, and been resorted to by many. A minute and interesting analysis of these waters has been published by Dr. M'Neven, Professor of Chemistry, in the Transactions of the Literary and Philosophical Society of New-York, vol. 1.—This water seems to be chiefly valuable in calculous complaints.

Several analyses of the Ballston waters have been communicated to the public; the one upon which the greatest reliance may be placed is that made by Mons. Caizalet, teacher of chemistry at Bordeaux. According to this distinguished chemist, the mineral waters of Ballston contain,

1. Carbonic acid, three times its volume.

2. Muriate of soda,

- 31 grains.
- 3. Super-saturated carbonate of lime, 22 grains.
- 4. Muriate of magnesia,
- 5. Muriate of lime,
- 6. Carbonate of iron,

 $12\frac{1}{2}$ grains. 5 grains.

4 grains.

The Ballston waters have been long known to yield a great quantity of *fixed air*, and to hold in solution a large portion of *iron*. By the analysis now given, it appears that they yield a much larger proportion of fixed air, and that they contain a greater quantity of iron, than any other mineral water that has hitherto been discovered, not excepting that of Vichy, one of the strongest chalybeate waters in Europe. But it appears, that they also contain another substance, viz. the *muriate of lime*, which, with the other ingredients with which it is associated, promises to be of great and extensive utility.

We are accordingly from this analysis induced to ascribe more virtues to the Ballston waters than physicians have generally believed them to possess. Although much is due to exercise, change of air, and an agreeable occupation of the mind, which the amusements of watering places usually afford, I have no doubt, from the sensible effects produced upon the system by the waters themselves, that they are also productive of great good in a variety of diseases, some of which I shall now briefly enumerate.

1st. From the effects of the Ballston waters, as a strong *chalybeate*, they may be employed with advantage in most diseases of debility, whether directly or indirectly such. But in those complaints which are attended with an increased excitement of the whole system, or with local inflammation, they are manifestly prejudicial. These principles are deducible from the qualities of the waters alone : but they are also confirmed by the experience and observation of physicians who have attended to their operation.

Accordingly in intermittent fever, dropsy, dyspepsia, hypochondriasis, and hysteria, connected with, or proceeding from debility of the digestive organs; in paralysis, chronic rheumatism, gout in its chronic state, chlorosis, fluor albus ; in suppression of the menses when arising from weakness, in worms, and in other diseases of debility, whether of the intestinal canal, or of the whole system, the Ballston waters have been long and justly celebrated. On the other hand, in a plethoric state of the system, as in pregnancy, in consumption of the lungs, inflammation of the liver, acute rheumatism, dysentery, and other diseases of an inflammatory nature, in which they are oftentimes resorted to, they invariably do injury. We may, perhaps, except from this remark a species of consumption which arises in females about the time of puberty, in which, from want of energy in the system, menstruation does not take place at the period in which it usually appears ; dyspepsia ensues, followed with general irritation of the nervous system, pain in the breast, cough, sometimes hæmorrhage from the lungs, and ultimately terminating in confirmed consumption. These consequences have frequently been prevented by a course of iron, and vegetable tonics, aided by generous diet, and exercise, especially riding on horseback. Under similar circumstances I have no doubt that the Ballston waters may be serviceable in this species of phthisis in its incipient state; but they should never be employed in diseases of this nature, without the advice of a physician.

2d. From the saline impregnation of these waters, and their operation upon the urinary organs, as well as by perspiration, they are indicated in diseases of the kidneys and bladder, in gout, chronic rheumatism, and eruptions upon the skin, all which diseases are most frequently produced by, or connected with a morbid condition of the fluids, and an impaired state of the secretions. In these complaints, I have repeatedly prescribed these waters with the best effects.

But according to the foregoing analysis, they contain an ingredient of great value besides those already enumerated; I mean the muriate of lime. It appears upon the authority of Dr. Beddoes, Dr. R. Pearson, Dr. Wood, and Dr. Schraud of Vienna, that this substance has lately been discovered to be a remedy for scrofula, which hitherto has been the opprobrium of our profession. It is true, cases have been recorded by Russell and others of the cure of this disorder by the use of sea water. But as it has been ascertained by chemists, that the muriate of lime enters into the composition of sea water, it is very possible that much of the efficacy of the latter, in that disease, may be derived from the muriate of lime which it has been found to contain.

But as scrofula is usually attended with a general debility of the system, as well as a morbid condition of the fluids, the Ballston waters will probably be found peculiarly serviceable, inasmuch as they possess the means of invigorating the system, at the same time that they contain the antidote to the peculiar virus of that disease.

But to obtain the benefits of the Ballston waters in any of the diseases which have been noticed, it is necessary that in the use of them, as it regards the time of taking them, the quantity taken, the stage of the disease, and other circumstances which must govern their exhibition, the directions of the physician be particularly attended to. As well might the patient make use of any other article of the materia medica without medical advice, as drink these waters in the manner in which they are usually taken. It is but a short time since that a very valuable life was destroyed by the imprudent use of them during a state of pregnancy. I was lately consulted by two gentlemen who had left the springs much worse than they had gone to them. The one laboured under dyspepsia, attended with habitual costiveness. Neglecting to relieve his bowels, he commenced the use of the waters ; the consequences were, an aggravation of his disease, followed with fever, acute pain in the head, and other symptoms of general excitement. The other person referred to, had come from Virginia, on account of an obstinate chronic diarrhœa, attended with great debility, and general emaciation. Without advice, he immediately began to drink the waters to the quantity of several quarts daily. The consequences may readily be imagined ; an increase of his disease, and a degree of debility from which he with difficulty recovered .- See Amer. Med. and Philos. Reg. vol. 1.

FINIS.

COLLINS & Co. HAVE FOR SALE,

THE FOLLOWING MEDICAL AND CHEMICAL BOOKS.

- ABERNETHY'S Surgical Works Darwin's Zoonomia complete, three complete, 4 vols. bound in two.
- Abernethy on Injuries of the Head, Dorsey's Elements of Surgery, 2 and on Miscellaneous Subjects, Svo.
- Accum's Chemistry, 2 vols. 8vo.
- Anatomy, (System of) from Encyclopædia, with plates, 8vo.
- American Medical and Philosophical Dyckman on the Human Fluids. Register, edited by a Society of Physicians in New-York-4 vols. Fyfe's Anatomy, 2 vols. 12mo.
- Baillie's Morbid Anatomy, 8vo.
- and improved by Dr. Dewees, of Philadelphia, with plates 8vo.
- Bell on the Venereal, 2 vols. 8vo.
- Bell's (Benjamin) System of Surge-
- Bell's Anatomy, 4 vols. 8vo.
- Bell on Diseases of the Urethra.
- Bell's Engravings of the Arteries.
- Bichat on the Membranes.
- Bard's Compend of Midwifery.
- Burns's Midwifery, by James.
- Burns on Inflammation, 8vo.
- Bree on Asthma.
- Boyer on the Bones.
- Blumenbach's Physiology, 8vo.
- Burden's Medical Studies, 3 vols. Svo.
- Bryce on Cow-Pox, 8vo.
- Bateman on Cutaneous Diseases.
- Cooper's Surgical Dictionary, by Dorsey, 2 vols. 8vo.
- Coxe's Medical Dispensatory. This Parke's Chemical Catechism, 8vo. work has been generally received, Pemberton on the Viscera, 8vo. and adopted as a standard for Quincy's Medical Lexicon, 8vo. Pharmacy in the United States, Richerand's Elements of Physiology, 8vo, new edition much improved. Cullen's Practice.
- Cullen's Materia Medica, 8vo. by Dr. Barton.
- Currie on the Climate and Diseases Rush's Sydenham. of the United States, 8vo.
- Currie's Reports on Water in Fe- Swediaur on the Venereal, a new vers, 8vo.
- Conversations on Chemistry.
- Coxe's Philadelphia Medical Dictionary, compiled from the best Wilson on Fevers, 2 vols. authorities, ancient and modern, Wistar's System of Anatomy, 2 vols. Svo.
- Cullen's Nosology, 8vo.

- parts bound in two.
- vols.
- Desault's Surgical Works on the Soft Parts, and the Diseases of the Urinary Organs and Passages. 2 vols. 8vo, plates.
- 8vo.
- Fox on the Teeth, 4to many plates.
- Baudelocque's Midwifery, abridged Gregory's (Professor of Edinburgh) Dissertation on the Influence of Climate, in the Cure of Diseases, translated by Barton, just published.
 - ry, with many plates, 4 vols. 8vo. Hooper's Surgeon's Vade Mecum, 12mo.
 - Hooper's Anatomist's Vade Mecum, 12mo.
 - Hooper's Medical Dictionary.
 - Hooper's Examinations, 18mo.
 - Henry's Chemistry, by Silliman, 2 vols. 8vo. new edition.
 - Johnson on Cancers.
 - London Dissector.
 - Murray's Materia Medica and Pharmacy, with Notes by Professor Chapman, 2 vols. 8vo, just published.
 - Monro's Anatomy, with Physiology, 3 vols. 8vo.
 - Murray on the Arteries.

 - now complete, translated by De Lys, with notes and illustrations by Dr. Chapman.
 - Rush's Works, 2 vols. 8vo.

 - Scarpa on the eye.
 - and much improved edition, by the author, translated by Dr. Hew
 - son, just published.

 - 8vo.

CHARACTER OF DR. THOMAS'S WORK

ON THE MODERN PRACTICE OF PHYSIC,

By Professional Critics.

The following extracts, taken from some of the many critical notices of Dr. Thomas's Practice of Physic, will show in what estimation the Work is held by practical men both in Great Britain and in the United States.

From British Journals.

"A treatise nearly universal in its object, has been particularly desirable, and Dr. Thomas hav-ing had opportunities of actually observing the diseases and practice of different countries, but espe-cially those of hot climates, and being conversant with the writings of our best modern authors and teachers, may be considered as well qualified to undertake so important a task. We think that Dr. Thomas has acquitted himself of his undertaking in a manner highly creditable to him as a man of research, and as a Practical Physician, and that his Work deserves to stand high in the catalogue of this kind of compilation."—London Medical Review.

"In compilations of this sort, it is sufficient that, in addition to a clear and methodical ar-rangement, due diligence be employed in collecting from the proper sources, and judgment in discriminating between real and pretended discoveries. In these respects, we think the author of the present work has not been deficient. It is a Compendium of the existing Doctrines and Practice

of Medicine."—Medical and Chirurgical Review. "This is a judicious compilation of facts, from the best writers, which may be perused with great advantage by students, because the different subjects are treated with brevity and perspicuity. The Author has chiefly followed Dr. Callen, both in the classification of diseases, and in his text; but it is necessary to add, that Doctor Thomas does not prove a servile copyist. He has abridged with judgment, has added modern opinions and discoveries, has frequently introduced the result of his own experience, and his performance thus becomes an useful Compendium of the present State of Medical Practice "—Monthly Review

Medical Practice."—Monthly Review. "We have read this Work with great satisfaction, and think it a concise but judicious abstract of the Practice of Medicine. The Author's description of diseases is clear and characteristic ; his. remedies appropriate and well chosen. His description of the Yellow Fever is peculiarly accurate."— Critical Review.

" Books of this kind, when properly executed, containing the opinions of the best writers on the several discases, abridged and placed together before the reader, may serve for occasional reference to refresh the memory, and save the trouble of turning over numerous volumes; they may be useful also to students, prior to their entering on a more severe course of study; or to persons whose avocations do not permit them to consult more elaborate treatises. The style of Dr. Thomas is clear and unaffected, and the arrangement of his Work sensible and convenient."-British Critic.

From American Authorities.

The subjoined paragraph shows in what high estimation "Thomas's Practice of Physic" was held by the late Dr. Edward Miller, of New-York ; who, by an extensive practice of many years, united with his superior judgment, was peculiarly well qualified to decide on the merits of a work on Medicine.

" The preceding work is executed with a degree of ability and judgment which reflects much honour on the talents of the author. In Great Britain, it stands so high in public estimation as to have passed through several editions within a short period; and is considered by competent judges as the most comprehensive and judicious compend of medical practice now extant. The propriety, therefore, of presenting an American Edition of a work of such character, calculated to diffuse so

therefore, of presenting an American Edition of a work of such character, calculated to diffuse so great a mass of knowledge in so condensed a form, can scarcely be questioned; and indeed it is to be regretted that the task was not earlier undertaken." The slight examination only which we have been able to bestow upon Dr. Thomas's work, leads us readily to coincide in the opinion expressed by Dr. Miller, that "it is executed with a degree of ability and judgment which reflects much honour on the talents of the author."—American Medical and Philosophical Register, Vol. 2. Dr. Thomas, in this work, has condensed more facts and more precepts for the management of dis-eases than any modern medical writer we have met with.—New York Medical Deresidery, Vol. 2.

eases than any modern medical writer we have met with .- New York Medical Repository, Vol. 3, third series.

COLLINS & Co.

Have for sale a valuable collection of Works on the various branches of Science, among which are the following :--

The CHEMICAL CATECHISM, with Notes, Illustrations, and Experiments, by SAMUEL PARKES, F. L. S. member of the Geological Society, author of the Rudiments of Chemistry, and proprietor of the Aqua-Fortis Works and Chemical Manufactory in Goswell-Street, London, from the Sixth English edition, with Emendations and considerable additions.

The ELEMENTS OF EXPERIMENTAL CHEMISTRY. By WILLIAM HENRY, M. D. F. R. S. Member of the Royal Medical and Wernerian Societies of Edinburgh, &c. The third American from the sixth English edition; greatly enlarged by the author, and illustrated with nine plates :--to which are added, notes on various subjects, by B. SILLI-MAN, professor of Chemistry in Yale College.

ELEMENTS OF CHEMISTRY, by M. J. A. CHAPTAL. The fourth American edition, with great additions and improvements, by JAMES WOODHOUSE, M. D. professor of Chemistry in the University of Pennsylvania, &c.

System of THEORETICAL AND PRACTICAL CHEMIS-TRY. In two vols. with plates. By FREDRICK ACCUM, Operative Chemist, Lecturer on Practical Chemistry, and on Mineralogy, &c. With an Appendix containing a View of the late late Doctrines and Discoveries in Chemistry, by THOMAS COOPES, ESQ. professor of Chemistry in Dickinson College, Carlisle, Pennsylvania.

ELEMENTS OF AGRICULTURAL CHEMISTRY, in a Course of Lectures for the Board of Agriculture. By Sir HUMPHRY DAVY, L. L. D. F. R. S. L. & E. M. R. I.

ELEMENTS OF CHEMICAL PHILOSOPHY, By Sir HUMPHRY DAVY.

CONVERSATIONS ON CHEMISTRY; in which the Elements of that Science are familiarly explained and illustrated by Experiments, and Plates. To which are added, some late Discoveries on the Fixed Alkalies, by H. Davy, Esq. of the Royal Society.

An Outline of MINERALOGY AND GEOLOGY intended for the use of those who may desire to become acquainted with those Sciences ; especially of Young Persons : illustrated by four plates. By WILLIAM PHILLIPS, Member of the Geological Society.

A MANUAL OF MINERALOGY. By ARTHUR AIKIN, Secretary to the Geological Society. First American edition.

THE AMERICAN MINERALOGICAL JOURNAL: being a collection of Facts and Observations tending to elucidate the Mineralogy and Geology of the United States of America. Together with other information relating to Mineralogy, Geology and Chemistry, derived from Scientific sources. Conducted by ARCHIBALD BRUCE, M. D. professor of Materia Medica and Mineralogy in the Medical Institution of the State of New-York and Queen's College, (N. J.) Member of the American Philosophical and Linnman Societies of Philadelphica

mayo





