Contributors

Brentford and Chiswick (England). Borough Council.

Publication/Creation

[1943?]

Persistent URL

https://wellcomecollection.org/works/gxg7wrz6

License and attribution


You have permission to make copies of this work under a Creative Commons, Attribution, Non-commercial license.

Non-commercial use includes private study, academic research, teaching, and other activities that are not primarily intended for, or directed towards, commercial advantage or private monetary compensation. See the Legal Code for further information.

Image source should be attributed as specified in the full catalogue record. If no source is given the image should be attributed to Wellcome Collection.



Wellcome Collection 183 Euston Road London NW1 2BE UK T +44 (0)20 7611 8722 E library@wellcomecollection.org https://wellcomecollection.org



1942.

....

R.C. LEWNING, M.B., B.S., (Lond), M.R.C.S., L.R.C.P., D.P.H., R.C.S., (Eng).

Medical Officer of Health, School Medical Officer.

220454 1. 01 11 0 K J 1 R 5 J 2 ----the date the date of the A transmission of the second state of the seco The first of a the second manufacture of the 1.00 2 AN ALTERNAL 11

BOROUGH OF BRENTFORD & CHISWICK

PUBLIC HEALTH DEPARTMENT,

TOWN HALL, CHISWICK,

To the Mayor, Aldermen and Councillors of the Borough of Brentford and Chiswick.

L.DIES AND GENTLEMEN,

This report as in other war time reports consists entirely of tables indicating the work that has been undertaken without comment or elaboration.

It will be noted that attendances at the Clinics increased but did not reach the pre-war standard with the exception of the Immunisation Clinic (figures on pages 7, 8 & 21)

The general health of the district is indicated by the Tables on pages 3, 4, 5, 16, 19 & 20.

The incidence and distribution of infectious and notifiable diseases is shown on pages 16,17,18 & 20, where it will be noted that the cases of <u>Scarlet Fever</u> were moderate in number and there were no fatal cases. <u>Diphtheria</u>, 35 cases, were confined to those who had not been immunised, and there were three fatal cases. <u>Measles</u> was epidemic in April, May, June and July, and there were two fatal cases. <u>Chickenpox</u> took on an epidemic form in November and December. <u>Whooping-Cough</u> was present in moderate numbers through the year, with one death. <u>Mumps</u> was epidemic from February to July. Also, there was considerable increase in Scabies, especially during the colder months of the year.

It is to be regretted that the <u>Infantile Mortality</u> figure (calculated on 53 deaths under 1 year) showed an increase over last year, viz., from 51 to 67. This was caused by the increased number of deaths from Gastro-Enteritis (15) and Pneumonia (9).

There were two <u>Maternal Deaths</u> registered, as against nil in 1940 and 1941.

<u>Tuberculosis</u> continues to be very prevalent, especially between the ages of 15 and 35. The figures for the last two years of new notified cases of all types are: 1941 - 83 cases with 42 deaths, and 1942 - 87 cases with 28 deaths.

It is with very sincere regret that I have to record that our Junior Clerk, James Friar, was killed in action in North Africa on November 15th. He was a Staff Sergeant Pilot, and at one time the youngest member of the R.A.F. with "Wings". As the pilot of a Spitfire he saw considerable operational service over the North Sea and France. He went with the Expeditionary Force to North Africa, where he gave his life for his Country. He was a very bright cheery youth and will always be remembered with honour and affection by his colleagues. Mr. R. James, the Senior Clerk and Assistant Sanitary Inspector joined the Airborne Section of the R.A.M.C., at the beginning of the year.

its etti barettai taira an ananana et tai indee oo an etti tiin aan eena tiin va eena tai ataa etti tai tai taira tai taa aan aanaa tai taanaa tai piqaa ji baa etti

and and an and a second s

Arrita en la la de la la de la

the second se

I am, Ladies and Gentlemen,

Your obedient Servant.

ALL AND ALL ALL ALL AND ADDED

. the the diameter

R.C. LEANING. Medical Officer of Health.

EXTRACTS FROM VITAL STATISTICS:

The number of live-births, still-births, and deaths are those REGISTERED (but excluding re-registered) during the calendar year, adjusted for inward and outward transfers. Non-civilian deaths and non-civilian notifications are excluded.

LIVE BIRTHS	BI	RTHS.	95. 28585 DOD 2450-
3980 1 308	TOTAL	MALE	FEMALE
TOTAL	787	394	393
Legitimate	142	370	372
Illegitimate	.45		21
STILL BIRTHS		· · · · · · · · · · · · · · · · · · ·	NILLO ADTOL TODO
3-1 Heat est	TOTAL	MALE.	FEMALE .
TOTAL	23	- 14	9
Legitimate	(22	13	Live Pilone and
Illegitimate	1		the December of an and
14	<u>DE</u>	ATHS	and Lainers-name of
	TOTAL	MALE	FEMALE
Deaths (all cau	uses) 651		309
Deaths from Puerperal caus	ses -		a saine annone mites a
DEAT S OF INFAI	NTS UNDER 1 YEAR	CF AGE.	105 Gab Later and 5 G
	TOTAL	MALE	FMALE
TOTAL	53		19
Legitimate 4	. 52		19
Illegitimate	1	l i	APRICE SHOLE
DEATH RATE OF	INFANTS UNDER L	YEAR OF AGE.	The second s
Legitimat	e infants per 1.	e births 000 legitimate bi 1,000 illegitimat	rths 70
Deaths from Me Deaths from Wh Deaths from Di	asles (all ages) ooping Cough arrhoea (under 2	at all ages)	1 17

Total deaths from the seven principle zymotic diseases

TABLE "IT"

Sto Deven

4 Pain -Am

and with as PARTICULARS OF BIRTHS AND DEATHS AS SUPPLIED BY THE REGISTRAR-GENERAL FOR THE YEAR 1942.

· · · · · · · · · · · · · · · · · · ·		
CAUSE OF DEATH	MALES	FEMALES
11 Causes	342	309
 Typhoid Fever etc. Cerebro-Spinal ^sever Scarlet Fever Scarlet Fever Scarlet Fever Scarlet Fever Scarlet Fever Diphtheria Tuberculosis of respiratory system Other forms of Tuberculosis Syphilitic Diseases Influenza Measles Acute Polio-Myelitis and Polio-Encephalitis Acute Inf. Encephalitis Cancer of Stomach and Duodenum Cancer of Breast Cancer of all other sites Diabetes Intra-Cranial Vascular lesions Pheumonia Other Mespiratory diseases Other Mespiratory diseases Nephritis Other digestive diseases Nephritis Congenital Malformation, Birth Injury, Infantile Disorders Suicide Road Traffic accidents Other violent causes All other causes 	13 - 31 - 1 - 185 - 4 - 104 - 1890 M - 1805 - 4 - 104 - 1890 M - 1	1 1 1 1 1 1 1 1 1 1 1 1 1 1 1 1 1 1 1
ALL CAUSES:	342	309

DESC. CONTRACTOR AND

TABLE 11.

INFANTILE MORTALITY DURING THE YEAR 1942.

Net deaths from stated causes at various ages under one year.

CAUSE OF DEATH	Under one week	1 - 2 weeks	2 - 3 weeks	3 - 4 weeks	Total under 4 weeks	1 - 3 months	3 - 6 months	5 - 9 months	9 - 12 months	fotal under
 Smallpox Chickenpox Measles Scarlet Fever Whooping Cough Diphtheria or Croup Erysipelas Meningitis (non T.B.) Abdominal Tuberculosis Other Tuberculosis Diseases Tuberculosis Meningitis Convulsions Convulsions Laryngitis Bronchitis Bronchitis Bronchitis Bastritis Gastritis Rickets Atelectasis Atelectasis Atrophy; Debility & Marasmus Congenital Malformation Premature Birth Pemphigus Neonatorum 	1110001H11111H111H1111H10011		1111111111111111111111111				111111111111110161111140114	111111111111111111111111111111111111111		1111112111119151111170915
TOTALS :	13	1	1	4	19		18	5	1	53
BIRTHS: Legitimate 742 Illegitimate 45 INFANTILE MORTALITY			1	4 .	iil	egit	imat	e		
						- 513				

Loute dijetabion of hearts Chrolles Rammaoid corpities then it a sotien of this P.M. Detends following suptic encometrizie with chrolidae of Status and value. Decensed douch herealt whiles this conthe projume.

SECTION B.

GENERAL PROVISION OF HEALTH SERVICES IN THE BOROUGH.

(a) Separation of Civil Ambulance Service from Fire Brigade Control.

The Home Office, Fire Service Department, Circular No.79/1941 laid it down that it would not be possible for the National Fire Service to carry out any ambulance duties as previously carried out by Local Fire Brigades.

The Ministry of Health Circular No.2502 dated 19th November, 1942 drew attention to this fact, and suggested that the Civil Ambulance Service should be attached to the Civil Defence Ambulance epots within the area.

After full consideration of the matter, the Council decided to put such suggestion into operation and that one Civil Ambulance should be stationed at C.D. Ambulance Station No.1 at Brentford and two Civil Ambulances at the C.D. Ambulance Station No.2. In the Chiswick area. They further decided to engage the services of four full time ambulance drivers for this service; and to rely on the Civil Defence personnel to supply attendants and relief driver's when necessary and possible. After the completion of the necessary details of organisation in regard to telephones, housing etc., the actual transfer took place in April, 1942, and the Service came under the control of the Medical Officer of Health.

(b) Work of Civil Ambulances during the year.

Number of public calls dealt with during 1942 = 646 Number of private calls dealt with during 1942 = 463

Maternity & Child Welfare (Table attached) Ante-Natal (Table attached) Supply of Milk and Food (Table attached) Maternal Mortality -

Maternal Mortality -

Two maternal deaths were reported during the year .*

the second se	and the second consideration of the	
	. Died from Sepsis	Died from other causes connected with pregnancy.
1933 ·····	3	
1935 1936 1937.	2 2	in sidentiti in simme
1939 1940		Stant Stante
1941 1942	A MERICEAN MEL	2*
TOTALS	8	14

The following table shows the number of maternal deat s connected with pregnancy during the last 10 years:-

and the second a second to the second second at the * Cause of death :- Acute dilatation of heart. Chronic Rheumatoid carpitis. Caesarian section at term. P.M. Tetanus following septic endometritis with abrasions of uterus and vagina. Deceased douched herself whilst three months pregnant. P.M. Accidental death.

	BRENTFORD AREA			•	CHISWI	Grand	Grand	1		
<u> </u>	Monday Clinics.	Wednesday Clinics.		Wednes. Clinics.	Thurs. Clinics	Friday Clinics	TOTAL.	- Totals 1942	Totals 1941	-
Number of new Members enrolled during the year:-			Children'	Report.						-
Under 1 year	112	100	212	-	217	128	345	557	454	
Over 1 year	21	25	46	-	101	60	161	207	235	
Totals	133	125	258	-0.55	316	187	506	764	689	+
Number of children attending and weighed :-										
Under 1 year	1500	1871	3371	1 1 <u>2</u> 428	3213	2187	5400	8771	7373	
Over 1 year	1032	1832	2864		1054	1009	2063	4927	4140	
Totals	2532	3703	6235	1	4267	3196	7463	13698	11513	
Number of children seen by Doctor:-	and Surg		a director			igni:	inter The first		alpeis jo d•	+
Under 1 year	453	437	890	The part	720	529	1249	2139	1681	1
Over 1 year	274	397	671		331	384	715	1386	1449	
Totals	727	834	1561		1051	913	1964	3525	3130	1

DISTRICT	Number Clinics held during year.	s e: ma a'	umber of xpectant others ttending or the irst time.	Total number of expectant mothers attending.	Number of post-natal mothers attending.	Total number of attendances made.	Average attendances per session.
BRENTFORD.	50		195	210	5	845	17
HISWICK	103	18	442	478	28	2289	22
TOTALS	153		637	688	33	3134	20.
		100	115 573			483 - 289 283 - 289	529
The man presidence and a		ANALISAN.	- 19604		1010 S 	THE THE	TANT TANTA TANTA

SUPPLY OF MILY AD FCCD. (other than under the National Lilk and Vitamins Subene).

T mas of supply	Milk			. Meals a	su tolied a	Other Food.*			
	Expect- ant Mothers.	Nursing Mothers.	Children under 5 years of age.	Expect- ant Mothers.	Nursing Mothers.		Expect- ant Mothers	Nursing Mothers	
Free, or at less than cost price in necessitous cases.	YES	YES	YES	NO	NO	.NO	YES	YES	YES
At cost price in other cases (e.g., & le of dried milk at Centres).	YES	YES	YES	NO	NO	NO	YES	YES	YES

* Cod liver oil and malt, Virol, Bemax, etc.

Health Vi itors:-

Five Nurses and one temporary are on the statif for this and the School Medical Service.

The following table sets out a brief so mary of the work of the Health Visitors during the year :-

(a) To expectant mothers:

First visits 308 Total visits 474

(b) To children under 1 year of age:

(d) Ophthalmic visits 7

(e) Other visits:

Measles and German Measles 17	
Whoeping Cough 10	
Infant Life Protection visits 112	
Post-Natal	
The first over one me of the state of the st	
Infant Mortality 10	

TOTAL..... 4827

Child Life Brotection (under the Public Health Act, 1936).

The following table sets out particulars of registration during the year -

(1) Number								1
		beginni						
(b) At	the	end of	the ye	ar	 	• • •	 	23

(2) Number of children on the Register:-

(a)	At the beginning of the year 2	21
b)	At the end of the year a	- /
	Who died during the year No	
	On whom inquests were held during the year Ni	

Day Nursery :-

Record of attendances during the year, 1942:-

Whole-days 11,155 Half-days 1,294

-10-

SECTION 'C'

The figure set out in the tables included in this section give details of work directly connected with Public Health.

(1) SANITARY INSPECTION OF THE AREA:

Tabular Statement of the Work of the Sanitary Department, 1942.

INSPECTIONS.

Number of Premises inspected on complaint	584
Number of primary inspections	1926 1059
Number of re-inspections	

ACTION TAKEN (other than Housing Act, 1936).

Cautionary or intimation notices served	377
Statutory Orders issued (under Public Health Acts)	Nii
Summonses served	At ale ste
issued to Tenants.	1
Number of Clearance Certificates issued to owners	2

Particulars of Sanitary Defects referred to in Notices served, and other matters.

(a) DRAINAGE OF EXISTING BUILDINGS:

New W.C's provided, repaired, supplied with water or otherwise improved Percentage of houses provided with waterclosets	105 100
DRAINS: Tested (smoke) Unstopped, repaired, trapped etc	19 30 37
Waste pipes, rainwater pipes disconnected, repaired etc New soil pipes and ventilating shafts fixed New sinks provided Disconnecting traps and chambers inserted	1
Reconstructed (whole system) Reconstructed (connections) Percentàge of houses draining into sewers Surface water drains reconstructed Surface water drains repaired	99.9

(b) WATER SUPPLY AND WATER SERVICE:

Draw taps on main				9
Percentage of houses	supplied fro	n Public Water	Service	99.9

(c) REFUSE.

96 Number of complaints received - Dealt with by Engineer's Department. Method of disposal: Barging away to controlled tip.

(d) SUNDRY MUISANCES.

Overcrowding (Urgent cases reported to Housing Committee.) Smoke - Minor complaints only Accumulation of refuse Foul ditches, ponds etc., and stagnant water Dampness Yards repaired or repaved. Leaky roofs and eaves guttering Premises repaired and cleansed Other nuisances	1 91 129 133 301
<pre>(e) DISINFECTION: Premises disinfected: Ordinary notifiable diseases Phthisis Cancer Other diseases Rooms stripped and cleansed (Section 167, Public Health</pre>	17
(f) SLAU HTERHOUSES: Number on Register (including one Knacker's Yard)	Sector Decision
Contraventions of bye-laws ,,	
Slaughter of Animals Act, 1933. (vide Livestock (Restriction on Slaughter) Order 1940)	00:5m
Number of licences to slaughter animals issued during the y New Licences	All also also
FOOD & DRUGS ACT, 1938.	
MILK (SPECIAL DESIGNATIONS) ORDER 1936.	
MILK & DAIRIES ORDER, 1926.	aszañ
Nomogr of Dreminoco ou redance	21
the the deside the second the soliday	8 0 0 0 0 0 S
(a) Tuberculin Tested Milk	50. <u>-</u> 122
BAKEHOUSES.	(36 () ()
Number in district in use	16

Now bias seconded i second of the second sec

UNSOUND FOOD:

F uit & Vegetables (Fresh)

P. GLU C. VERCOUDID (PRODAL)	
Apples Savoy Greens Carrots Potatoes Peas	134 lbs 11 tons 4 cwt. 19 cwts 6 lbs. 179 lbs 1 ton 19 cwt 2 crts.
Catfish Cod Whiting Smoked Mackerel Soft Roes. Haddock Smoked Fillets General Provisions etc.	21 stone 42 stone 3 stone 5 stone 24 stone 12 stone
Bacon Cheese Chickens Sugar Tea Eggs	265 158 3785 158 87 158 332158 22 158 156 5 18 ars 494 158 165 158 51 158 32 158 10 jars 1 15 1 58 10 jars 1 15 1 58 10 jars 1 15 10 jars 1 jar 1 jar
Chopped Ham Tongues Pease Pudding Beetroot Steak & Kidney Pudding	146 lbs 176 lbs 852 lbs 1,323 tins 5 tins 66 tins 188 pkts 79 okts 79 okts 79 okts 2 tins 2 tins

Spaghetti 2 tins Pressed Brisket 20 lbs Evaporated Milk 3,414 tins

Tinned Foods (contd)

	Timed Foods (control)	
	Beans 237 Steweć Steak 6,004 Veretables	tins tins tins tins tins tins tins tins
	OFFENSIVE. TRADES:	
	Number of premises in district 3 Nature of Trades: One soap boiler, 2 rag and bone dealers	ning 124 55 125 11
	(a) and a second s	12-1904
	CANAL BOATS:	Lubiqo.
1	Number of Boats on Registers.	
	Motor propelled boats	7
	PETROLEUM ACTS:	
	Number of applications received for licences to store and sell petroleum spirit	
	Number of applications received for licences to store and sell petroleum. mixture 14	
1	Number of applications received for licences to store and sell carbide of calcium 9	

-14--

meating state

PETROLEUM ACT: (contd)

Number of gallons of petroleum spirit covered by licences 200,808

Quantity of carbide of calcium covered by licences ... 42,468 lbs

HOUSING.

The difficulty experienced by builders in obtaining labour and necessary materials, the usual routine house-to-house inspection in the Borough was suspended.

Housing Act 1936.

The position in regard to the progress of programmes under this Act is exactly the same as that shown for the preceding war years.

Where cases of over-crowding have occurred these have been referred to the Council's spatial Housing Department and satisfactorily dealt with.

SECTION 'D'

PREVALENCE OF, AND CONTROL OVER, INFECTIOUS AND OTHER DISEASES.

A .. + NOTI TABLE DISEASESDURING THE YEAR.

Disease.	Total Cases notified	Cases admitted to lospital.	Total Deaths.
Small-pox Scarlet Fever Diphtheria Enteric Fever (including Paratyphoid) Ophthalmia Neonatorium Pneumonia Erysipelas Measles Whooping Cough Cerebro-Spinal Fever Acute Polio-encephalitis Dysentery Malaria	- 53 35 - 14 5 313 44 6 *	- 325 - 1 4 18024 14 1	- 3 - 38 - 2 - - - - - - - - - - - - - - - - -
* 3 Cases Non-Civi Ø 1 Case Non-Civil B OPHTHALMIA NEONATORUM.	lian inclu ian includ	nded. led.	

Cases Notified	Cases treated at Home	Cases treated in Hospital	Vision un- impaired	Vision impaired	Total Blind ness	Deaths
-	-	-	-	-	-	-

-16--

							NUMBER	OF CA	SES NO	PIFIED				
DISEASE	At all	11 At Ages - Years									19			
anna (againean). Anna (againean)	Ages	Under 1	- 1	2	3	.4	5 and under 10	10 and Uder 15	15 and under 20	20 and under 35	35 and under 45	45 and under 65	65 and over	
Small-pox	-	-	-	-	-	-	-	-	-	-		-		
Scarlet Fever	53	-	11	3	6	5	26	6	2	3	1	-	-	
Diphthéria	35	1	2	4	-	4	10	4	4	5	1	-		
Enteric Fever(includin Paratyphoid).	· - ·		-	-	-	-	-	-	-	-	-	-	-	
Ophthalmia Neonatorium	-	-	-		-	-	-	-	-	-	-	-	-	
Pneumonia	14	-	-	-	-	-	1	-	1	1	-	6	5	
Erysipelas	. 5	-	-	-	-	-	-	-	-	-	-	4	1	
Cerebro-Spinal Fever	3	-	-	-	-		1	-	-	1	-	1	-	
Acute Polio-encephalit	s -	-	-	-	-	-	-	-	-	-	-	-		
Dysentery	3	-	-	-	-	1	1	-	-	1	-	-	·	
Measles	313	8	29	28	36	38	161	8	1	2	2	-	1.	
Whooping Cough	44	4	2	4	4	6	20	3	1		-		17-1-	

-17-

OTI FLABLE DISEASES	NUMBER OF CASES NOTIFIED									
A Manufacture Control Statements of	Brentfor East	d Brentford Central	Brentfor West	l Bedford Park	Chiswic Park	k Grove Park	Gunners bury	- Old Chiswick	Turnham Green	
Scarlot Fever	-	3	10	2	15	2	3	10	. 8	
piphtheria .Ø	3	1	6		5	8	4	5	3	
Interic Fever (including Paratyphoid)	-	-		-	-	-	-	-	-	
phthalmia Reonatorium				-	-	-	-	-	-	
neumonia	3	3	3		2	1	-	1	1	
hysipelas		-			1	1	1	1	1	
erebro-Spinal Fever *	-			-	l	11	1	-	-	
leasles	22	61	61	16	51	17	23	41	21	
hooping Cough	2	2	4	5	2	3	9 -	12	5	
cute Polio-encephalitis		_			-	-	-	-	-	
ysentery ≠	-		-	-		3			-	
Ialaria (induced)	-	-	-	-	-	-	-	T 12	: -	
Tuberculosis:			1.29							
Respiratory	4	13	7 7	3	14	6	7	10	14	
		1	. 3	1 1	2	1	1			


D. - CASES OF INFENTIOUS DISEASES MOTIFIED DURING THE YEAR 1942 CLASSIFIED IN WARDS.

7.7	110 2521	PROTT	OSIS.
20.	4020	LIERO UL	COTIO .

Ander 1 year to 5 years 5 to 15 years 15 to 25 years	3	1 2		- 2	-	1	-	-
5 to 15 years	-	2	-	2				
	3	_			- 1	-	-	-
15 to 25 years			-	l	-	-	-	-
	.91	15	l	3-	: 2	3		l
25 to 35 years	10	13	-	-	4	4	-	-
35 to 45 years	7	. 2	-	l	1	2	-	-
15 to 55 years	7	1	-	-	1	-	-	-
55 to 65 years	3	-	-	-	4	2	-	-
5 a d over	3	: 2	-	ì	2	-	- 1	1
TOTALS	42	36	1	8	14	12	-	2

The following Table sets out a record of the bacteriological work during the year, all of which was carried out in the Council's Laboratory.

Suspected Disease	· Resul	Totals	
	Positive	Negative	
Diphtheria	15	279	294
Tuberculosis	6	64	70
Cerebro Spinal Meningitis	-	73	73
Other Diseases	1	6	7



JOINT COMMITTEE FOR EDUCATION IN BRENTFORD AND CHISWICK.

ANNUAL REPORT

ON THE

MEDICAL INSPECTION OF


ELEMENTARY SCHOOL CHILDREN

FOR THE

YEAR ENDING 31ST DECEMBER, 1942.

R.C.LEANING., M.B., B.S., (Lond), M.R.C.S., L.R.C.P., D.P.H., R.C.S (Eng).

School Medical Officer.



-20-

BOROUGH OF BRENTFORD & CHISWICK.

EDUCATION ACT, 1921. REPORT OF THE MEDICAL INSPECTION AND TREATMENT OF ELEMENTARY SCHOOL CHILDREN FOR THE YEAR ENDING 31ST DECEMBER, 1942.

To the Chairman and Members of the Education Committee.

Ladies and Gentlemen,

1 1 / 1 1 1 1 1 .

I beg to submit tables indicating the work of the School Medical Service during 1942.

The Nursery Schools at Belmont, Strand and Lionel Road, were opened during war time Nursery hours for the children (of Nursery School age)of mothers engaged in essential war work.


The incidence of Infectious Disease in the schools is indicated in the following table :-

1942 ACTUAL CASES.

Jan.Feb.Mar.Apr.May.Jne.Jly.Aug.Sept.Oct.Nov.Dec. Total

... ..

Scarlet Fever	2	9	4	3	2	l	3	-	3	3	8	10	48
Diphtheria	7	9	9	1	2	1	3	-	-	-	-	2	34
Chicken-pox	8	9	2	1	2	10	2	-	1	6	36	88	165
Measles	-	2	2	66	97	85	58	-	25	14	18	4	371
Whooping Cough	8	5	7	11	13	23	22	-	3	l	5	14	112
Mumps	7	65	87	51	111	111	74	-	4	5	23	10	548
Ringworm	1	-	-	-	-	-	1	-	-	-	l	l	4
Impetigo	2	4	5	6	3	6	2	-	9	16	19	12	84
Exzema	-	-	-	-	l	1	-	-	-	-	l	-	3
Verminous	9	5	9	8	10	6	6	-	9	9	9	5	85
Scabies	43	35	23	27	24	13	18	-	29	24	27	28	291
Other Skin	1	-	1	-	1	1	-	-	1	2	-	2	, 9
Totals	88	143	149	174	266	258	189	-	84	81	147	176	1755



The following figures and tables of work in this service are in addition to the Statutory Tables issued to the Board of Education:-

ORTHOPAEDIC CLINIC .-

UNITED IS OBTING	A Contraction
Total number of attendances	656 50
Surgeon	
Total number of attendances Number of individual children	617 108
SUN-RAY CLINIC	
Total number of attendances	686 70
RHEUMATISM CLINIC	
Total number of attendances Number of individual children	284 83
MINOR AILMENT CLINIC	
Total number of attendances Number of individual children Total number of exclusions Total number of re-admissions Number of Special cases Number of Special cases re-inspected	11073 1538 989 631 1129 746
OPHTHLIMIC CLINIC	
Number of attendances New cases Retinoscopy Glasses prescribed Glasses issued Other cases Individual children	621 194 196 136 113 301 268
IMMUNISATION CLINIC	
Number of attendances (School) Number of attendances (Welfare)	3309 3526
PERSONAL HYGIENE -	
Number of visits to schools Average number of visits to schools Number of examinations Number of individual chil men derective Number of re-examinations	276 12•3 23729 296 886
VISITS -	
Total number by School Nurses	832
* This number includes all children attending the Clinic number of those actually treated was 640. The remain	. The

number of those actually treated was 640. The remainder were those referred to other clinics, to their own doctor, to hospital - those given advice or kept under observation.

are in addition to the Statutory Tables issued to the Board of where individual on line brite the two were Surroon.- Tobe of attendings a survey and a survey attending as survey attending a survey -----Agg...... 11 Sector and to and to send to the sector of t This manhar by sector introduced birthing a sector the Clinic. The sector the Clinic The sector the control of the sector the sector

BOARD OF EDUCATION .

MEDICAL INSPECTION AND TREATMENT RETURNS.

YEAR ENDED 31ST DECEMBER, 1942.

TABLE 1.

MEDICAL INSPECTIONS OF CHILDREN ATTENDING PUBLIC ELEMENTÁRY SCHOOLS. A.-ROUTINE MEDICAL INSPECTIONS.

(1) No. of Inspections:

Entrants... 458..Second Age Group ... 320..Third Age Group .270

the second se

TOTAL ...

1048

(2) No. of other Routine Inspections... 171

GRAND TOTAL... 1219

B.-OTHER INSPECTIONS.

14 3.

No. of Special Inspections and Re-inspections: 2063

TABLE 11.

CLASSIFICATION OF THE NUTRITION OF CHILDREN INSPECTED DURING THE YEAR IN THE ROUTINE AGE GROUPS.

Number of Children Inspected	A (Exce No.	ilent) %	(No No.	B. ormal) %	(Sligh subno No.	C. tly rmal) %		D. ad) %
Entrant 458 Second 320 Third 270 Other 171 Total 1219	177 115 96 66 454	38.6 35.9 35.5 38.6 37.2	232 183 148 90 653	50.7 57.2 54.8 52.6 53.6	47 22 25 15 109	10,3 6.9 9.5 8.8 8.9	2 1-1-1-10	0.4 0.4 0.2

TABLE 111.

GROUP I. - Treatment of Minor Ailments(excluding uncleanliness).

Total Number of Defects treated or under treatment during the year under the Authority's Scheme 640

GROUP II .- Treatment of Defective Vision and Squint.

.

in the second second	Under the Authority's Scheme.	
ERRORS OF REFRACTION(including squint)	196	
Other defect or disease of the eyes (excluding those recorded in Group I)	Sunta Loonal Ve alaunal Sunta (5)	
No. of Children for whom spectacles were (a) Prescribed	Under the Authority's Scheme. 136	
(b) Obtained	113	

GROUP III .- Treatment of Defects of Nose and Throat.

Au	Under the athority's Scheme.
Received Operative Treatment	102
Received other forms of Treatment	61
Total number treated	163
TABLE 1V	
DENTAL INSPECTION AND TREATMENT.	
 (1) Number of children inspected by the Dentist (a) Routine age-groups	1109
(2) Number found to require treatment	1918
(3) Number actually treated	1345
(4) Attendances made by children for treatment	3824
(5) Half-days devoted to:-	
Inspection	1914 <u>37914</u> <u>3984</u>
(6) Fillings:-	
Permanent Teeth Temporary Teeth	2093 596 2689
(7) Extractions:-	RADO HANDARD
Permanent Teeth	<u>364</u> <u>1893</u> <u>2257</u>
(8) Administrations of general anaesthetics for extractions	942
(9) Other Operations:-	
Permanent Teeth Temporary Teeth	885
	885
TABLE V.	
 Average number of visits per school made durin year by the School Nurses Total number of examinations of children in the Schools by School Nurses. Number of individual children found unclean. Number of individual children cleansed under Section 87(2) and (3) of the Education Act, 192 	10 23729 296

(5)	Number of cases in which legal proceedings were	5
	 (a) Under the Education Act, 1921. (b) Under School Attendance Byelaws 	

TABLE VI

Number of totally or almost totally blind and deaf children who are not at the present time receiving education suitable for their special needs. The return should relate to all such children including evacuees resident in the Authority's area.

	I. At a Public Elementary School	2. At an institution other than a Special School.	At no School or Institution
Blind Children	-	-	-
Deaf Children	-	-	-

t a Public at an institution to no

Special School.

Augher of totally of almost totally bland and deaf children who are not at the present time receiving education suitable for their special needs. The feturn should ret to be all such children including evacuees resident in the athenity's area.

Ι.,

