[Report of the Medical Officer of Health for Southgate].

Contributors

Southgate (London, England). Municipal Borough.

Publication/Creation

[1943]

Persistent URL

https://wellcomecollection.org/works/d2prztw5

License and attribution

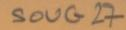
You have permission to make copies of this work under a Creative Commons, Attribution, Non-commercial license.


Non-commercial use includes private study, academic research, teaching, and other activities that are not primarily intended for, or directed towards, commercial advantage or private monetary compensation. See the Legal Code for further information.


Image source should be attributed as specified in the full catalogue record. If no source is given the image should be attributed to Wellcome Collection.



Wellcome Collection 183 Euston Road London NW1 2BE UK T +44 (0)20 7611 8722 E library@wellcomecollection.org https://wellcomecollection.org







To the MAYOR, ALDERMEN and COUNCILLORS of the

BOROUGH of SOUTHGATE.

Y and the alt alt all

Mr. Mayor, Ladies and Gentlemen,

ente all mollicants I beg to present to you the Annual Report of the Medical Officer of Health for the year 1942. As Dr. Harvey did not join the Forces until early in a set January 1943, the work recorded in this report was done under his administration, and my only connection with it is to submit the Report.

The Report is a short one, in accordance with the instructions of the Ministry of Health, and gives little more than a bare record of the activities of the Council's Medical Services and some statistics of the results achieved. The record is a satisfactory one, and the chief vital statistics show improvement on the corresponding figures for the previous year. The Birth Rate is higher and the Death Rate, Infantile Mortality Rate and Maternal Mortality Rate all lower. The incidence of infectious disease was considerably lower than in the previous year, and there was no serious epidemic at any period of the year.

Good use appears to have been made by the community of the health services provided by the Council, and there is to my mind no evidence in the Report of any deterioration in the general health such as one might naturally expect after three years of war.

> I am, Mr. Mayor, Ladies and Gentlemen, Your obedient Servant,

M. MANSON.

Acting Medical Officer of Health.

Southgate Town Hall, N. 13.

October, 1943.

-1-

ert .M. i selfi

PUBLIC HEALTH COMMITTEE at December 31st, 1942.

Alderman G. Peverett (Chairman) His Worship the Mayor (Councillor C. William Skinner, J.P. Alderman V.J. Westlake (Vice Chairman) Councillor W.A. Clarke Councillor Victor Dover Councillor Mrs. E.L. Mason Councillor J. Owers - Sincy Councillor Mrs. C.M.A. Vandy The lot when the trained and the stand of the MATERNITY AND CHILD WELFARE COMMITTEE at December 31st, 1942. and the product Bart Councillor Mrs. C.M.A. Vandy (Chairman) His Worship the Mayor (Councillor C.William Skinner, J.P.) Alderman C. Peverett Councillor Mrs. D.M. Gipp (Vice Chairman) Councillor A.S. Gray Councillor J.W. Kimber Councillor A.E. Lauder Councillor Mrs. E.L. Mason Councillor W. Saxon CO-OPTED MEMBERS. it is wat to little distances - The section of the section Miss H.M. Corry Mrs. E. Forward And and balls the wall and all a Mrs. G. Pheasey Dr. L. Westlake

-2-

HOSPITAL JOINT MANAGEMENT COMMITTEE at December 31st, 1942.

SOUTHGATE REPRESENTATIVES

Alderman G. Peverett (Chairman) Councillor W.A. Clarke Councillor J. Owers Councillor Mrs. C.M.A. Vandy

TOTTENHAM REPRESENTATIVES

and a second second

.3.

The second second

His Worship the Mayor (Alderman R.H. Warren, J.P.) Alderman A.R. Turner Councillor C.J. Hurd Councillor Mrs. G.E. Morrison

PUBLIC HEALTH STAFF

Ø Medical Officer of Health and Medical Superintendent,
Isolation Hospital: W.C. Harvey, M.D., Ch.B., D.P.H.
(Full time)
Ø Assistant Medical Officer of Health: Marjorie K. Hall,
M.B., B.S. (Lond), D.P.H. (Lond) (Full time)
Ø Senior Sanitary Inspector (No. 1 District): L. Skeeles,
Cert.R.San.I., M.S.I.A., Cert.R.San.I.Meat Inspection.
Ø Sanitary Inspector (No.2 District): H.Hill, M.R.San.I.
A.M.Inst.S.E., M.S.I.A., Cert.R.San.I.Meat Inspection.
Ø Sanitary Inspector (No.3 District): A.E.Gooday, Cert.R.
San.I., M.S.I.A., Cert.R.San.I.Meat Inspection, A.R.P.S.
Chief Clerk: P.E. Barber
Clerk: Miss M. Munch
Clerk: Miss K. Stoten
Health Visitors: Ø Miss E.M.Hart, S.R.N., S.C.M., H.V.
(Maternity & Ø Miss M.Maddock, S.R.N., S.C.M., H.V.
Child Welfare) Ø Miss A. Joy, S.R. N., S.C. M., R.F. N., H.V.
Ø Miss B.M.Finnegan, S.R.N., S.C.M., H.V.
(Appointed 31.8.42)
Health Visitor: Miss B.E.Wellman, S.R.N., S.C.M., H.V.
(Public Health A.R.San.I.
and General)

Disinfector A. G. Bates Assistant Disinfector B. Latter.

Full-time Assistant (Maternity Centres) Miss N. Freeman

STATISTICS OF THE AREA

3.764 Area (in acres) Registrar-General's estimate of Resident Civilian Population, 1942 65,790 Number of inhabited houses (end of 1942) according to Rate Books 20,478 Rateable Value (1942) £925.597 Sum represented by a penny rate (1942) £3,787 EXTRACTS FROM VITAL STATISTICS OF THE YEAR. Total Male Female 461 893 432 LIVE (Legitimate 32 15 17 BIRTHS (Illegitimate Totals 925 476 449 Birth Rate per 1,000 of the estimated population .. 14.06 STILLBIRTHS (Legitimate 19 13 (Illegitimate 3 --6 3 Rate per 1,000 total (live and still) births23.23 - 4 -

DEATHS from al and at all		Total 702	Male 330	Female 372
Death Rate per	• 1,000 of the e	stimated po	pulation	10.67
1. 1.1 10679,00	erperal causes: De	Raths. to	te per l tal (liv ill) bir	e and
From other pue	sepsis peral causes ants under 1 year	0	1.05 0.00	
a in a injutio	Legitimate Illegitmate	Tota1 31 <u>3</u>	15 2	Female 16 <u>1</u>
Infant Death F	the second s	<u>34</u>	17	17
Legitimate -	per 1,000 live b per 1,000 legit - per 1,000 ille	imate live egitimate	births births	36.75 34.71 93.75
11 11 23	easles (all ages nooping cough (al arrhoea (under 2 ===== <u>POP</u>) maama of	ala Tanana ang ang Garago da Sara	te sta 1 te 1 te state
The Re	gistrar General the Borough at t	estimated the middle	the civi of 1942	lian
was 925, an ir	ett total births herease of 278 of e males and 449	n the prece	eding yea	r Of

females were illegitimate).

- 5 -

The birth-rate for the year was 14.06 per 1,000 of the population. The birth-rate for England and Wales for 1942 was 15.8 and for the administrative County of London, 14.0.

During 1942, the number of births recorded was 223 greater than the number of deaths, whereas in 1941 there were 124 fewer births than deaths.

The total number of births actually registered in the district during the year amounted to 982, of which 9 were unnotified. The percentage of births notified was therefore 99.08 as compared with 98.46% in 1941. Two hundred and fifty-one births were notified by midwives.

MORTALITY

GENERAL MORTALITY AND DEATH RATE - The nett number of deaths accredited to this district was 702, a decrease of 69 as compared with the previous year.

This gives a death-rate of 10.67 per 1,000 of the population, a decrease of 0.61 on the rate for the previous year, which was 11.28.

The rate for England and Wales (1942) was 11.6 and for London 13.9.

INFANT MORTALITY. - There were 34 (3 illegitimate) deaths of infants under 1 year of age, which gives an infantile death rate of 36.75 per 1,000 births registered, as compared with 25 deaths and a rate of 40.91 in the preceding year.

The corresponding rates for England and Wales and London were 49 and 60 respectively.

- 6 -

Of the 34 infant deaths during 1942, 20 or 58.8 occurred within the first week of life, while the total deaths under 1 month numbered 24 or 70.6%

Eight of these deaths were due to prematurity, 4 to pneumonia, 3 to enteritis and 1 to pemphigus neonatorum.

STILLBIRTHS. - Twenty-two stillbirths, (3 illegitimate) were accredited to the district for 1942. This is equal to a death-rate of 23.23 per 1,000 (live and still) births registered, the corresponding figures for 1941 being 22 stillbirths, with a rate of 34.75.

MATERNAL MORTALITY.- The maternal mortality rate i.e. the number of mothers dying as the result of childbirth per 1,000 total (live and still) births was 1.05 for 1942, representing a total of 1 death. In 1941 there were 2 deaths, with a corresponding rate of 3.16.

MORTALITY OF "TODDLERS" .- Six deaths occurred amongst

children of the age group 1 - 5 years during 1942. This represents a death-rate of 0.09 per 1,000 of the population, and 0.85 per cent of the total deaths for the year, at all ages. In 1941 there were eight deaths giving a death rate of 0.12 and a percentage of 1.04.

MORTALITY OF PERSONS OVER THE AGE OF 65.

397 or 56.55% of the total deaths during the year were persons over the age of 65. Of these, 124 died at ages between 80 and 90 years, while a further 17 were over that age, (9 males, the eldest being 91 and 8 females, the eldest being 99).

ZYMOTIC MORTALITY (including deaths from the seven principal zymotic diseases, viz: smallpox, scarlet fever, diphtheria, typhoid fever, measles, whooping cough and diarrhoea (in children under 2 years of age)). There were 5 deaths in this category; 1 from diphtheria, 1 from whooping cough and **5** from infantile diarrhoea.

The zymotic death-rate for the year was therefore 0.07 per 1,000 of the population. There were no deaths attributable to these diseases during 1941. - 7 - CAUSES OF DEATH DURING THE YEAR 1942.

Caucos of Death	Malo	Femalo	Total
All Causes (Civilians only)	330	372	702
Typhoid & Paratyphoid fevers Cerebro-spinal fever Scarlet Fever Whooping Cough Diphtheria Tuberculosis, Respiratory system ", Other forms Syphilitic diseases Influenza Measles		- 1 - 12 - 12 - - - - - - 	- 1 1 25 2 4 9
Ac. Poliomyelitis & Polioencephalitis Ac. Inf. Encephalitis Cancer, oesoph.(M) uterus (F) "stomach & duodenum "breast "other sites Diabetes Intra-cran: vasc.lesions Heart Disease Other Circulatory diseases Bronchitis Pneumonia Other Respiratory diseases Ulcer, stomach or duodenum Diarrhoea under 2 years Appendicitis Other Digestive diseases Nephritis Puerperal sepsis Other Maternal causes	- 1 4 11 - 55 2 30 87 10 15 13 2 4 3 1 4 11 - - - - - - - - - - - - - - - -	3 54 95 22 8 16 4 1 - 1 13 12 1	83 5 84 182 32 23 29 6 5 3 2 17 23 1 -
Premature birth Con: Malformations, Birth injuries, etc. Suicide	. 13 2 1 3	2	19 4 3 11

GENERAL PROVISION OF HEALTH SERVICES.

HOSPITALS.- General Hospitals - The arrangements set out in the Annual Reports for 1930 and 1938 relating to the provision of general and special hospital accommodation, together with the provision of maternity beds for the inhabitants of Southgate, remain unaltered. They still appear satisfactory, having due regard to present circumstances.

ISOLATION HOSPITAL. - As stated in previous Annual Reports, every effort has been made to maintain the hospital in a state of efficiency, and no essentials have been neglected.

CLINICS and TREATMENT CENTRES.

MATERNITY AND CHILD WELFARE (Southgate Council). At 31st December, 1942.

Infant Welfare: -

Methodist Church, The Bourne, Southgate. Monday 2-4 Methodist Church, Palmerston Road, Bowes Park. Tuesday 2-4 Combined Clinic, Bowes Road,

Methodist Church, Green Lanes, De Bohun School Clinic, Green Road, Southgate. Friday 2-4

Toddler Clinics: -

Methodist Church, Green Lanes, Winchmore Hill. Tuesday 2-4 Methodist Church, Palmerston Road, Bowes Park. Thursday 2-4

0

Pre-Natal. Combined Clinic, Bowes Road, New Southgate. Methodist Church, Palmerston Road, Bowes Park. Wednesday 10-12 Thursday 10-12

Post-Natal.

Combined Clinic, Bowes Road, First Tuesday in New Southgate. each month, 10-12

IMMUNISATION (against diphtheria) CLINIC -(Southgate Council) Town Hall, Palmers Green. Thur

Thursday 2-4

The Tuberculosis, Venereal Disease and School Clinics (Middlesex County Council) continue as set out in the Report for 1938.

INSTITUTIONAL PROVISION for unmarried mothers, illegitimate infants and homeless children. No change from the arrangements in the Report for 1930.

AMBULANCE FACILITIES. - The details set out in the Annual Report for 1935, as amended by the alterations referred to in the Reports for 1936 and 1939 still obtain.

MORTUARY.- During 1942, 49 bodies were deposited in the Council's mortuary situated at the rear of the Town Hall. Forty-nine post-mortem examinations were held.

LABORATORY FACILITIES. - The following tables set out the work carried out at the Council's laboratory, and at other laboratories to which material was sent during 1942.

Work carried out a	t the	Council'	s laborator	y :
A IVE		PITAL tive Negative	BOROU Positi N	
Swabs for Diphtheria bacilli Swabs for Haemolytic	204	2244	6	196
Streptococci Sputa for Tubercle	-	3	-	5
bacilli Total		4 2,789	(1941, 2,3)	<u>119</u> 89)
Specimens sent to Cli	nical	Research.	Association	n:
Faeces for Typhoi " " Dysent " " Food P Blood " Typhoi Nasopharyngeal sw	ery oison: d abs		Negative Positive Negative Negative Positive Negative	6 4 9 1 3 2 5
Specimens sent to lab Wales's Hospital.	orator	y at Prin	nce of	
Cerebro-spinal fl Nasopharyngeal sw Faeces for Typhoi Swabs for virulen Swabs for haemoly Urine Pleural fluid	abs d ce to: tic st	Negative	Negative Negative Negative Positive swabs ti Negative	3 2 1 7 11 25 4 1 1
		1 1 1 1 1 1 1 1 1 1 1 1 1 1 1 1 1 1 1		1* ····

-11-

MATERNITY AND CHILD WELFARE SERVICES.

STATISTICS OF ATTENDANCES AND WORK DONE AT THE WELFARE CENTRES DURING 1942.

Number on Registers:-	Under 1 year	Over 1 year	Totals 1942	1941
January 1st, 1942-	448	960	1408	1085
December 31st, 1942-	1279	1365	2644	2320
New cases during	831	405	1236	1235

99 of the new cases under 1 year were¹ "removals" into the district. The remaining 732 represent 79.13 per cent of the total births credited to the district.

ATTENDANCES AT CENTRES. 1942.

-12-

	Under 1 year	Over 1 year	Totals	Sess- ions
The Bourne	2204	1804	4008	48
Bowes Park	3233	2071	5304	51
Combined Clinic	2349	1334	3683	50
Winchmore Hill	3221	1669	4890	52
De Bohun	1917	1572	3489	50
Totals 1942 1941 Average 1942 1941	12924 9266 51.49 36.92	8450 8977 33.66 35.76	21374 18243 85.15 72.68	251 251
TODDLER CLINICS. 19 Winchmore Hill Bowes Park	42.		erage 17.3 22.0	3. 12 97. 13

STATISTICS OF ATTENDANCE AND WORK DONE AT PRE-NATAL CENTRES.

1941. 1942.
82
110 159
428 472
106 117
2508 2872
23.66 24.55

POST NATAL CLINIC.

The Post Natal Clinic referred to in the last Annual Report was continued throughout the year. The following figures give details of the attendances.

••••	Attendances Sessions Average	152 12 12.66				
	· · · · · · · · · · · · · · · · · · ·					

and a second second of the second second

-13-

TABLE OF VISITS MADE BY THE HEALTH VISITORS UNDER THE NOTIFICATION OF BIRTHS, MATERNITY AND CHILD WELFARE, AND PUBLIC HEALTH ACTS.

Children First visits Under 1 year of age Over 1 year of age Visits re	547 953(In add	<u>1941</u> . <u>426</u> lition) 890 t visits)3162
Deaths under 5 years	and the second second	J
of age	4.7	10
Stillbirths	- 7 -	. 4
Ophthalmia Neonatorum		100 M
Dental cases	-	-
Pre-Natal visits	347	422
Clinics attended	831	763
Special visits (test feeds,		
following up special		
cases seen by M.O. at		
Centres, failing	200	1 512
lactation, etc.)		513
Totals	6260	6190
	Product of the Produc	Margarit advantations

CHILD LIFE PROTECTION - The following is a summary of the work carried out in this connection during 1942.

Number	of	registered Foster Mothers	29
Number	of	Foster children on register	
		during the year	45
Number	of	Foster children at end of year	30
Number	of	visits paid by Health Visitors	189

No unsatisfactory conditions were met with throughout the year.

DENTAL TREATMENT.	NAS STR
Number of "Council" patients actending the Eastman Dental Clinic, 1942Children Mothers Cost of such cases HOME HELF SCHEME The following table sets out the details of the work carried out under the above-sch during 1942.	15 £36
Total cases dealt with 59	1942 48
No. provided free of charge27 u u $@$ 1/- per day15 u u $@$ 2/- u u u u $@$ 3/- u u u u $@$ 3/- u u u u $@$ full charge6	13 6 8 3 18
The Home Help worked for 28 days in 1 case. """"""""""""""""""""""""""""""""""""	657
" cost (1942) £102. 2. 0. (1941) £195. 2. 6. Average No. of Home Helps on Council's roll 8	.5
ente entre such distribution de la serie d	

-- 15 -

MATERNITY OUTFITS. - Sterilized maternity outfits were supplied to expectant mothers during 1942, as follows.

Total 113 (1941, 87)

INSPECTION AND SUPERVISION OF FOOD.

MILK SUPPLY. - No registration of retailers or producers has had to be refused under the provisions of the Milk and Dairies (Amendment) Act, 1922 (Milk and Dairies Order, 1926).

One additional retailer was registered during the year.

Under the Milk (Special Designations) Order, 1936, 29 Dealers' Licences, 21 Supplementary Licences, and 1 Pasteuriser's Licence were granted.

MEAT AND OTHER FOODS. - Butchers' shops are visited frequently and the bakehouses, fish, fruit and grocers' shops are kept under observation.

Since the commencement of the war, there has been little or no slaughtering of animals for human consumption at the 4 private slaughterhouses in the Borough which have continued to be licenced for this purpose.

The premises at Winchmore Hill which were taken over as a distributing depot of the London Meat Market, continue to be extensively used, and are visited almost daily.

_ 16 _

SANITARY INSPECTIONS 1942.

Housing Inspections & Re-inspections. 547 Registered premises, including factories, workshops, bakehouses, milk shops and other food shops - Visits & Inspections. 2,592 Infectious Disease - Visits & Inspections. 3.101 Miscellaneous Visits & Inspections, including various complaints. Rats & Mice Destruction Act, ditches and ponds, non-notifiable diseases, etc. 13,785 Visits re Verminous premises 189 Visits re nuisances from flies etc. 8,055 28,269 SERVICE OF NOTICES.

Total informal sanitary notices served1,179Total informal dustbin notices served368Total informal notices served1,547Total informal notices complied with1,027Total statutory notices served9Total statutory notices complied with9

HOUSE-TO-HOUSE INSPECTIONS.-

One hundred and forty-seven houses were inspected and recorded under the Housing Acts as compared with 161 in 1941.

ESTABLISHMENTS FOR MASSAGE OR SPECIAL TREATMENT.

a state of the second sec

Under the bye-laws governing this class of establishment, nine existing licences were renewed during 1942.

and the second second second second second as the second s

PREVALENCE OF AND CONTROL OVER INFECTIOUS AND OTHER DISEASES.

Seven hundred and ninety-six cases of infectious disease were notified during the year, as against 1,278 in 1941, 591 in 1940 and 147 in 1939.

The Infectious Sickness Rate for the district was 12.1, as against 19.69 in 1941, 8.88 in 1940 and 2.17 in 1939.

SMALLPOX. No cases of smallpox occurred in the district during 1942.

SCARLET FEVER. Ninety-five cases were notified during 1942, as compared with 67 in 1941.

DIPHTHERIA. Six cases of diphtheria were notified during 1942, as against 12 in 1941 and 21 in 1940. All the cases were removed to the Isolation Hospital, as were 1 diphtheria "carrier" and 6 suspected cases.

There was one death.

IMMUNISATION: (a) against Diphtheria .-

1,762 persons attended for immunisation during 1942 at the weekly clinic held at the Town Hall, or at the schools visited during the year. This compares with a total of 2,440 during 1941.

It is calculated that at the 31st December, 1942 52.6% of children in Southgate below the age of 5 years, have been immunised and that 63.1% of children between 5 & 15 years of age have been similarly protected.

The total number of persons attending the Clinic for immunisation from the commencement of the scheme in March 1933, until December 31st, 1942, is 7,874.

(b) against Colds

Inoculation against the common cold has been offered to members of the Town Hall Staff for several years past. The number of persons inoculated during 1942 was 30.

TYPHOID FEVER (including Paratyphoid). One case of typhoid fever was notified during the year, as against 5 in 1941.

PUERPERAL PYREXIA. Twenty-four cases of puerperal pyrexia were notified during the year, as against 6 in 1941. In addition to these notified cases, the Registrar General reported one maternal death which occurred in an institution outside the district.

The somewhat considerable rise in this type of notification was due to a large number of maternity cases being transferred to a hospital in the district from certain London hospitals.

ERYSIPELAS. Twelve cases of erysipelas were notified during the year, compared with 20 in 1941 and 22 in 1940.

TUBERCULOSIS. Sixty cases of pulmonary and 12 cases of non-pulmonary tuberculosis were notified during the year, the corresponding figures for 1941 being, pulmonary 57, non-pulmonary 13. In addition to these notified cases, 23 patients (22 pulmonary) were entered in the register, including 4 restored to the register; these cases, with the exception of those restored to the register, being new residents in the district, previously notified elsewhere.

SCABIES AND LICE. During 1942, 150 patients were sent to the Hornsey Cleansing Station, 133 for treatment for scabies and 17 for head vermin. While the arrangements for the treatment of these cases have so far proved satisfactory, the question of the establishment of a treatment centre in the district was dealt with early in 1943. DISINFECTION AND DISINFESTATION. The following is a summary of the work carried out under this heading during the year:

Total	number	of rooms disinfected	160
Total	number	of articles of bedding	
	etc.	disinfected	2,114
Total	number	of articles destroyed	121
		of library books	
		disinfected	276

Number of verminous houses disinfested97Number of rooms disinfested254

In addition to the above, a large number of blankets and pillows used by the Casualty Services and Fire Guard Personnel have been regularly disinfected.

ISOLATION HOSPITAL.

The number of patients treated in hospital during 1942 was 475, as against 393 during 1941, and 381 during 1940. (This number comprises all patients admitted during the year, together with those in hospital on 1st January, 1942).

The following table sets out the number of patients admitted to the hospital during 1941 & '42 and the areas from which those patients were admitted:

1941.	1942.
119	116
223	284
cil 1	15
13	20
and a second	1. 1. 1. 1. 1. 1. 1. 1. 1. 1. 1. 1. 1. 1
356	- 435
	119 223 cil 1

20 -

The diseases for which the 435 patients were admitted during 1942 were as follows:

Scarlet fever & Mumps Scarlet fever & ? Mastoid Diphtheria Diphtheria "Carriers" Diphtheria & Mumps Diphtheria & Chicken pox Erysipelas Poliomyelitis Encephalitis Lethargica Cerebro-spinal Meningitis Cerebro-spinal Meningitis Carrier Dysentery Puerperal Pyrexia Baby with Mother Pneumonia Measles Measles & Bronchitis Measles & Pneumonia Measles & Mastoid Whooping cough Whooping cough & Pneumonia Whooping cough & Bronchitis	1133141484323114441
Whooping cough & Pneumonia	4 1 7 16 5 23

DEATHS. Eight deaths took place during the year, as compared with 16 in 1941. These 8 deaths occurred from the following diseases:

Diphtheria				
(Tottenham	patient,	aged	4)	
(Tottenham	patient,	aged	4)	
(Southgate	patient,	aged	34)	

3

Pneumonia (Southgate patient, aged 50)

Cerebro-spinal meningitis (Southgate patient, aged 3)

Pneumococcal meningitis (Tottenham patient, aged 11) (Tottenham patient, aged 71)

Puerperal Fever (East Barnet patient, aged 26) (Admitted from Southgate)

These 8 fatal cases give a mortality rate of 1.68% of the total cases treated.

OPERATIONS. Five operations for the removal of tonsils and adenoids were performed at the Isolation Hospital during 1942.

7

1

2

17.

NUMBERS IN HOSPITAL. The daily average of patients treated in hospital during each month of 1942 was as follows:

January	27.45	July	35.84
February	32.17	August	29.51
March	34.12	September	28.03
April	27.3	October	35.03
May	25.35	November	43.63
June	25.56	December	50.35

Daily average for the year 1942 32.92

The highest and lowest numbers of patients in hospital on any one day during 1942 were as follows

Highest	(December 7th)	59
Lowest	(Several dates	
in	May, June. & Sept)	21

22

	Noti		l Cas	es c	of Ir	nfect	ious	s Dis	sease	s, 1	.942.			
Diseases.	202	day.	eo.	Mar.	A.D.N.	Way	June	Juza	440.	10°00	ock.	·AOA	Jec.	0.42
Diphtheria Scarlet fever Typhoid fever	6 95 1	: 6 :	11	1 (0 1	- 1 -	141	27	13.	151	1 22 1	21	2 16 -	13	1
Dysentery Malaria Puerperal Pyrexia Erysipelas	- 1 24 12	1 1 22 22	13	- I I 2	- 1 . 3	1 1 20 1	1 1 2 3	- 1 6 1	1 1 1 1	1 1 02 1	- - - -	1 1 01 1	- - 1 1	
Ophthalmia Neonatorum Measles Whooping Cough	371 156	4 31	- 1 28	- - 9 32	- 27 9	- 7 18	- 6 13	- 35 11	- 50 10	46 1	1 4 2 34 2	- 28 1	124	
Acute Polio- myelitis	2	1			1	-	1	I	-	1	1	-		l
Cerebro-spinal meningitis Encephalitis	2	-	l	1	1		-	-	-	1	-	1	• -	l
Lethargica Pneumonia	54	11	 6	15	6	- 2	: - 1	1 1	- 3	1	4	ī	1 4	29"
Tuberculosis - Pulmonary Non-Pulmonary	60 12	1	61	7	62	32	6	5 1	32	6	5	42	8	25
Totals	796	58	58	73	56	39	41	62	73	58	70	56	152	61

" Including all forms of pneumonia, notifiable & non-notifiable.

REGISTER OF TUBERCULOSIS CASES.

		onary F	Non- Pulmo M	nary	Totals
Cases on Register 1. 1. 42	139	119	32	32	322
Cases Notified for first time,1942	35	25	7	5	72
Cases Restored to Register	4	-	-	-	4
Other cases added	10	8	-	1	19
Cases Removed from Register	30	28	5	4	67
Remaining on Register, 31.12.42	158	124	34	34	350

- 24 -

		/ New	Cases		1	Dea	ths	
Age Periods	Pulmonary M F		Non- Pulmonary M F		Pulmo. M	nary F	Non Pulmo M	
Under 1 yr	-	-	-	-	-	-	-	1
1 - 5 yrs	l	-	l	l	-	-	-	-
5 -10 "	-	1	-	2	-	-	-	-
10-15 "	2	l	l	-	-	1	-	-
15-20 "	4	5	2	l	-	l	-	-
20-25 "	6	6	-	-	l	1	1	-
25-35 "	15	10	-	-	4	3	-	-
35-45 "	8	3	1	2	l	2	-	-
45-55 "	8	4	1	-	3	l	-	-
55-65 "	5	3	l	-	3	2		-
65 & over		-	-	-	l	l	-	-
Totals	49	33	7	6	13	12	1	1

TUBERCULOSIS, 1942.

"These figures include all cases previously notified elsewhere and noted by the Tuberculosis Officer and others as having removed into the district.

