Contributors

Greenwich (London, England). Board of Works.

Publication/Creation

[1860]

Persistent URL

https://wellcomecollection.org/works/jdznm9rn

License and attribution

You have permission to make copies of this work under a Creative Commons, Attribution, Non-commercial license.

Non-commercial use includes private study, academic research, teaching, and other activities that are not primarily intended for, or directed towards, commercial advantage or private monetary compensation. See the Legal Code for further information.

Image source should be attributed as specified in the full catalogue record. If no source is given the image should be attributed to Wellcome Collection.



Wellcome Collection 183 Euston Road London NW1 2BE UK T +44 (0)20 7611 8722 E library@wellcomecollection.org https://wellcomecollection.org

GRE74

BOARD OF WORKS

FOR THE

GREENWICH DISTRICT.

ANNUAL REPORT

FOR THE YEAR ENDED 25th MARCH, 1860.

Report of Medical Officer;

Statement of Surveyor;

22

" of Contracts entered into;

of Arrears of Calls and other Moneys and Liabilities, of the said Board, on the 25th March, 1860.

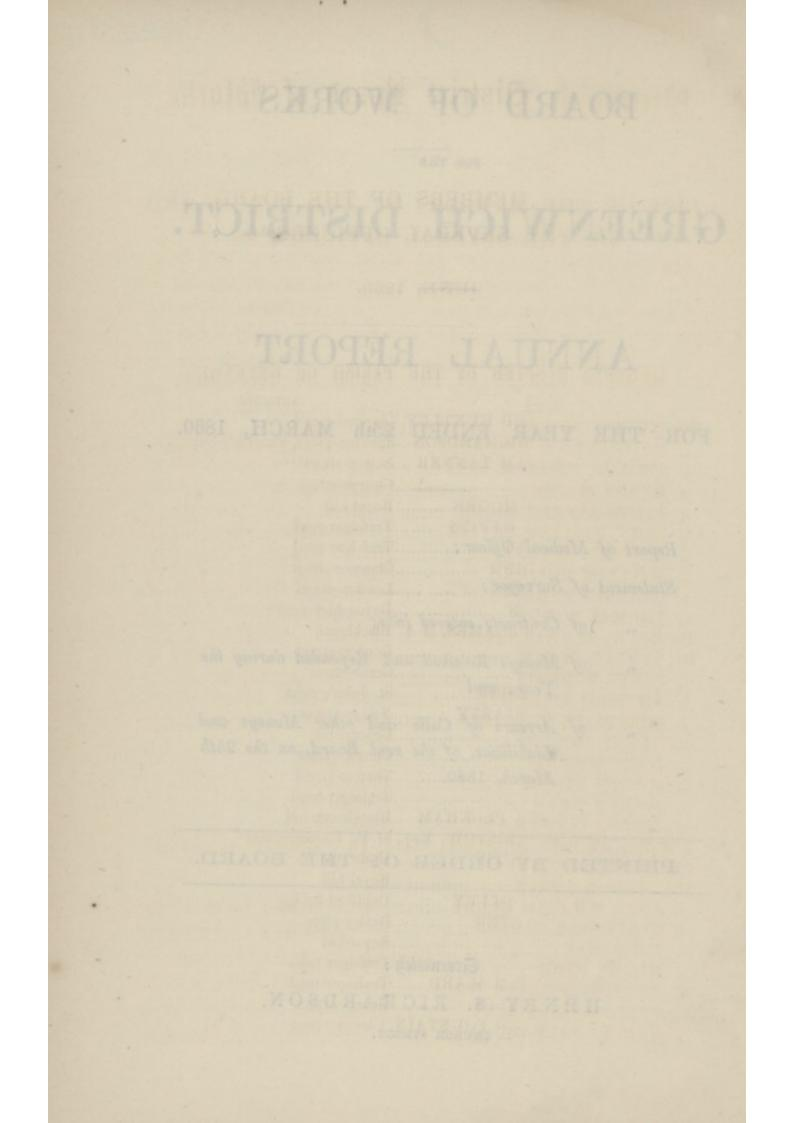
PRINTED BY ORDER OF THE BOARD.

Greenwich :

HENRY S. RICHARDSON,

CHURCH STREET.

[,] of Moneys Received and Expended during the Year; and



Greenwich District Board of Morks.

LIST OF THE MEMBERS OF THE BOARD, AND OF THE SEVERAL OFFICERS, &c.

JUNE, 1860.

MEMBERS ELECTED BY THE PARISH OF GREENWICH.

home a level

MARIA	ADDRESS.
Mr. THOMAS RICHARD HUNTLEY,	Clarence-street
" GUILDFORD B. RICHARDSON	Stainton-place, Shooter's-hill-road
" THOMAS WILLIAM TANNER	Nelson-street
" HENRY MAJOR	.Church-street
" JAMES ALFRED MOORE	Royal-hill
,, JOHN WILLIAM DAVIES	.Trafalgar-road
" EDWARD BRYANT	.Trafalgar-road
" WILLIAM HOLDING	.Clarence-street
" CHARLES HARDING	
" THOMAS BURTON	.Devonshire-road
The Rev. W. ALDWIN SOAMES, M.A.	Blackheath
Mr. SAMUEL NOBLE	
" JAMES ROBERTS	Crane-street
" RICHARD GILLESPIE	.St. John's-road
" CORNELIUS MORIARTY	.Nelson-street
" HENRY MORLEY	.Crooms-hill
" JOHN ROBERTS	.Church-street
" JOSEPH BISHOP	.Thames-street
" JOSEPH MEAD	.Trafalgar-road
" JOSEPH COOPER PECKHAM	.Blackheath-hill
ALFRED RHODES BRISTOW, Esq.,	M. P., London-street
Captain EDWARD ROUTH	.Hyde-vale
Mr. GEORGE REEVE	
" JOHN WILLIAM OLLEY	.Deptford-bridge
" BLACKNELL CARTER	.Bexley-place
" JOHN MAY	
" HENRY PARR	
" FRANCIS WILLIAM WARD	.Trafalgar-road
" FREDERICK MORLEY	
" ROBERT BARNARD FOUNTAIN	, Church-street

MEMBERS ELECTED BY THE PARISH OF ST. PAUL, DEPTFORD, (INCLUDING HATCHAM.)

NAME. ADDRESS.	
Mr. THOMAS NORFOLKDeptford-bridge	
" BENJAMIN DUVALLBroadway	
" WILLIAM CRANEBrockley-lane	
" SIMEON SHOLEChurch-street	
" WILLIAM GEORGE ARMITAGE, Florence-terrace, New-cross-ros	d
" JAMES CROSSLEYChurch-street	
" JOHN ASHFORDHigh-street	
" JOHN WADEEvelyn-street	
" FRANCIS BRYANEdward-street	
" JAMES WILSON HALSEY Broadway	
" WILLIAM GEORGE HOLLOWAY, Broadway	
,, CHILMAN AVERYGrove-street	
" WILLIAM BROWNCold Blow Farm	
The Rev. AUGUSTUS KERR BOZZI	
GRANVILLE, M.AParsonage-house, Hatcham	
Mr. CHARLES JESSOP High-street	
" JAMES MORISONHigh-street	
,, ALEXANDER DICKSONHigh-street	
" WILLIAM MASON Lower-road	
" DAVID HOPECounter-hill	
" THOMAS WAGSTAFFE CANDLER, Loampit-hill	
" HENRY PARRYBroadway	

MEMBERS ELECTED BY THE PARISH OF ST. NICHOLAS, DEPTFORD.

Mr. WILLIAM MASLENCreek-road
" WILLIAM ANDREWS
Rev. ALEXANDER E. SKETCHLEY, D.D., The Vicarage
Mr. BENJAMIN AVERYGibraltar-row, Evelyn-street
" THOMAS WATSON
" JAMES EMPSONOld King-street

CLERK,

Mr. EDWARD WOOLFORD JAMES, Crooms-hill, and 1A, Burney-street, Greenwich

TREASURER,

Mr. ROBERT MOLINE.....London and County Bank, Nelsonstreet, Greenwich

MEDICAL OFFICER OF HEALTH, Mr. HENRY NORTHOVER PINK .. Crooms-hill, Greenwich

SURVEYOR,

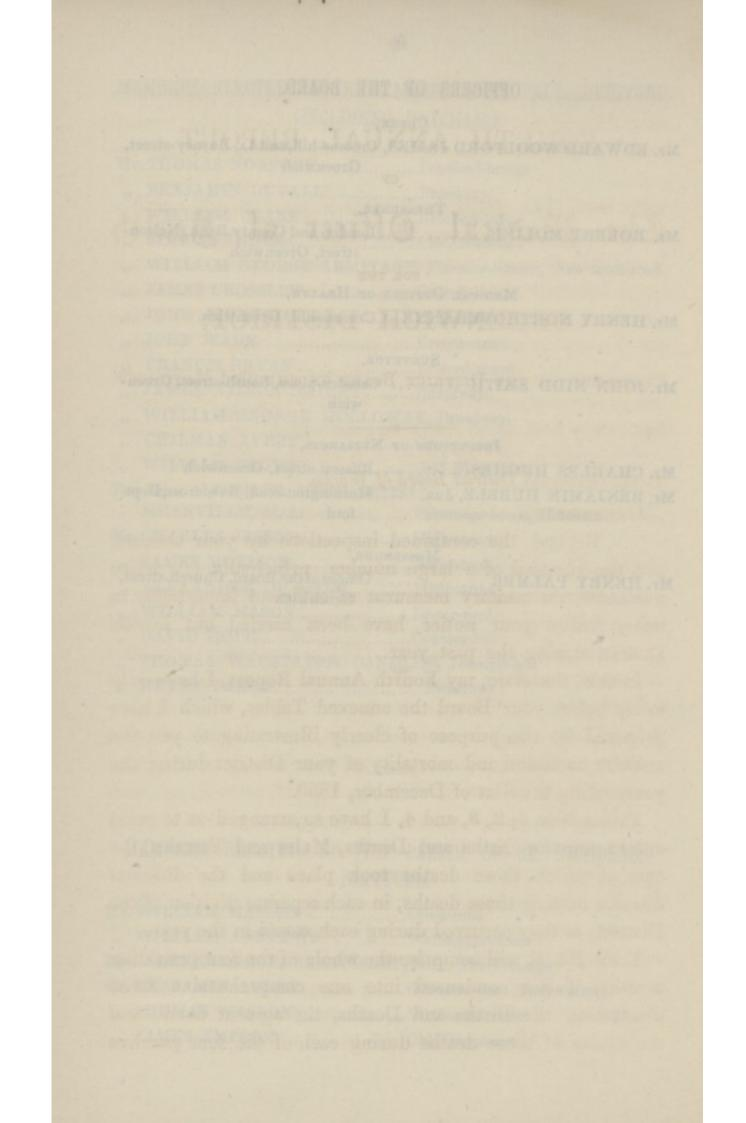
Mr. JOHN NIDD SMITH Camden-place, South-street, Greenwich

INSPECTORS OF NUISANCES,

Mr. CHARLES HUGHES......Blissett-street, Greenwich Mr. BENJAMIN HUBBLE, Jun.Mornington-road, New-cross, Deptford

MESSENGER,

Mr. HENRY PALMER Offices of the Board, Church-street, Greenwich



FOURTH ANNUAL REPORT

The Medical Officer of Bealth

FOR THE

GREENWICH DISTRICT,

PRESENTED TO THE DISTRICT BOARD ON THE 23rd MAY, 1860.

To the Greenwich District Board of Works.

GENTLEMEN,

Beyond the continued inspections by your Officers, and the removal of a large number, principally of surface nuisances, no sanitary measures of sufficient importance to bring before your notice, have been carried out in the District during the past year.

In this, therefore, my Fourth Annual Report, I have only to lay before your Board the annexed Tables, which I have prepared for the purpose of clearly illustrating to you the sanitary condition and mortality of your District during the year ending the 31st of December, 1859.

Tables Nos. 1, 2, 3, and 4, I have so arranged as to point out to you the Births and Deaths, Males and Females, the ages at which those deaths took place and the different diseases causing those deaths, in each separate division of the District, as they occurred during each *month* in the year.

Table No. 5, will comprise the whole of the four preceding monthly Tables condensed into one comprehensive form, illustrating the Births and Deaths, the ages at death, and the causes of those deaths during each of the four *quarters* of the year. In this Table you will be able to compare one quarter with another, and one division of the District with another, in respect to the varied mortality during the different seasons of the year.

Table No. 6, comprises the total Births and Deaths for the past year, condensed in such order as to show you at a glance the actual numbers to be assigned to each division of the District; the numbers dying at certain specified ages; and the number of deaths to be attributed to each particular cause or disease throughout the several divisions of the District.

Table No. 7, will illustrate a comparative statement of the Births, and Deaths, the ages at which death took place, and the causes of those deaths during the past three years.

Table No. 8, will show you the comparative number of Deaths in the District caused by Epidemic Diseases, during the past four years.

Table No. 10, is so arranged as to show the Death-rate per 1000 during the past year, inclusive and exclusive of the Hospital and Union Workhouse, taking the population according to the census of 1851. These figures will, of course, exhibit a higher Death-rate than actually exists. Since the year 1851 the population of this District has increased by many thousands, partly by the increase of Births over Deaths, but more particularly on account of the influx of population from the Metropolis and other Districts; of such increase of population it is impossible to form a correct estimate.

We must therefore await the result of the next census before we can arrive at a correct estimate of the healthiness or unhealthiness of this District as compared with all the Metropolitan and Country Districts.

Table No. 11, will show the comparative Death-rate per 1000 inhabitants during the past four years. This Death-rate shows an increase of mortality throughout the whole District with the exception of the division of Greenwich West. Table No. 12. In this Table is condensed a comparative statement of the number of Births that have been registered in the several divisions of the District during the past four years.

In laying these Tables before you I have unfortunately to announce a gradually increased Death-rate, the past year especially numbering 81 deaths over the preceding year.

In their general import they agree very nearly with those of the previous two years as far as relates to the ages at which the deaths took place, (infantile mortality being still somewhat excessive over former years,) and also as relates to the causes of those deaths, with the exception of Epidemic Diseases, which for the past year will show a very considerably increased mortality. In a former Report I remarked that in this District we had to refer chiefly to Epidemic and Chest Affections for the real sanitary condition of the District, as it was to those diseases that the predominating mortality of particular Districts and seasons was to be attributed. It is therefore with regret that I have to point to the heavy mortality arising from those causes. I have on former occasions, and more particularly in my last Annual Report, examined and dwelt minutely on such facts as are set forth in these Tables. I have already stated to you that the causes of this still heavy mortality, and more particularly the mortality arising from Epidemic influences, are susceptible in the highest degree of being mitigated or almost entirely removed under an efficient sanitary system; and were I to make further detailed comments on the Mortality Tables of the past year, as now handed down to you, I should be doing little else than making a repetition of arguments and facts already submitted to your consideration.

I have therefore most respectfully to request that you will give the annexed materials your particular notice, and in your future deliberations and decisions at the Board give me that assistance in working out the various propositions which must naturally arise from the perusal of those Tables, and which I may have the honour to suggest for the well-being of your District, and which are at present so much required. It belongs to me, it belongs to you, to take deliberate cognisance of each and every specific cause or origin of disease and of every influence exerting the slightest tendency towards the production of disease; and it equally belongs to us all to devise such appropriate remedies as shall appear conducive to the removal or prevention of each and every cause of disease.

We have had severe and malignant Epidemics in former years; we have had severe Epidemic Diseases during the past year; we shall assuredly have a repetition of such Epidemics in years to come :--when that recurrence may take place, what may be the duration of, or what malignant character they may assume, no human being can foretel. Having pointed out to you the dangers that are likely to arise, so it is my duty, to the best of my ability, to state to you the remedy and the means of prevention.

Whether it be that a house to house inspection may be recommended, whether it be the completion of the sewerage of your District, the more stringent removal of surface nuisances, or the more systematic drainage of all the houses in the District, rest assured that the benefit to be derived, and the exemption from disease that will accrue to your homes, will be well worth the expenditure that must naturally be entailed by adopting such necessary sanitary measures.

I remain,

Your obedient Servant,

HENRY N. PINK.

Crooms Hill, May 23rd, 1860.


10

1859.

TABLE No. 1.

1000.											+	A	Ъ	Г	T	-			Т	•															
		BI	RTH	s.	DE	ATE	IS.		AGE	S A'	T TI	IME	OF	DE	ATH										CA	USI	ES.								_
DISTRICTS.	Population	м.	F.	Total.	М.	F.	Total.	Under 5.	5 to 10	10 to 20	20 to 30	30 to 40	40 to 60	60 to 80	80 to 90	90 and upwards.	Scarlatina.	Measles.	Hooping Cough.	Small Pox.	Diarrhea & Dysentery.	Fever.	Phthisis.	Heart and Chest Discoses, beside Phthisis,	Croup.	Intestinal Affections.	Brain Diseases.	Diphtheria.	Puerperal Fever.	Atrophy & Old Age.	Influenza.	Cholera.	All other Diseases.	Inquests.	Total.
JANUARY. Greenwich East Greenwich Hospital Union Workhouse Greenwich West Dreadnought Hospital St. Paul, Deptford St. Nicholas, Deptford		21 57 12	31 51 14	52 108 26	25 28 9	24 38 5	49 66 14	2- 14 34 5	 4 2	2 4 4 1	 4 2 2 1 2	$\begin{array}{c}1\\1\\2\\2\\1\end{array}$	2 2 5 6 2 4 	3 10 4 11 14 2 44	1 4 2 1 3 1	1	 12 1	 1 1	1 2 1		2 1 	1 2 2 2	2563151	4 1 16 4 19 1		2 1 1	6 1 6 1	····· 1	-	3 5 2 4			3 1 9 2 12 5		12 18 18 39 10 66 14
Total		100	112	218	95	82	177	59	7	13	11	9	21	22	12	1	13	2	4		5	7	23	47		4	19	1		16			35	1	177
FEBRUARY. Greenwich Hospital Union Workhouse Greenwich West Dreadnought Hospital St. Paul, Deptford St. Nicholas, Deptford		23	31	 54 111	25 	 19 32	44	 16 	 1 4 1	1 1 4 4 1	1 2 2 5 	$2 \\ 1 \\ 2 \\ 1 \\ 2 \\$	3 37 17 2	2 14 9 3 5 1	1 1 2 3 2	·····	1 2 11 2	1 2		 1 1	2	2	1 2 6 	9 3 13		2	3 6 1 3 			1 8 4 1 5 1	· · · · · · · · · · · · · · · · · · ·	••••	4124173	3	17 17 15 36 8 60 10
Total		121	112	233	94	69	163	59	6	11	10	9	24	34	9	1	16	3		2	6	7	16	40		2	24		2	20			22	3	163
MARCH. Greenwich East Union Workhouse Greenwich West Dreadnought Hospital St. Paul, Deptford St. Nicholas, Deptford		20 57 17	31 44 10	51 101 27	30 27 5	 16 29 4	46 56 9	1 17 26 4	 1 			1 3 2 2 4 1	6 5 4 1 6	4 10 10 9 6 1	1 5 4 1	····· ····	2 1 6	 1			2 1	3		6 8 1 12 1 8 3 39	 1 4 	2 2 3 	3 4 1 7 6 1 22		1	4 2 18			4 1 2 6 1 11 2 27	1	21 15 19 39 7 56 9
Total		116	100	216	95	71	166	96	7	3	12	13	22	40	13		11	1	3		3	0	22	09	0	1	22		1	10			21	0	100
FIRST QUARTER. Greenwich East Greenwich Hospital Union Workhouse Greenwich West Dreadnought Hospital St. Paul, Deptford St. Nicholas, Deptford	12628 2600 1000 18607 193 24899 7071	64	 93 	157 320	80 	 59 	182	3 47	2 2 13 3	2 1 3 8 11 2	1 6 8 10 4	3256582	$11 \\ 3 \\ 13 \\ 17 \\ 4 \\ 17 \\ 2$	9 34 23 23 23 	3 10 4 8 7 2	2	3 4 1 29 3		 1 5 1	1	 6 4 3 2	1 7 2 5 2	4 21 3	14 18 2 37 8 40 7	 1 	2 2 4 4 1	$9 \\ 12 \\ 2 \\ 16 \\ 1 \\ 23 \\ 2 \\ 2$		1 1 	1 11 1			11 5 5 19 4 30 10		50 52 114 25 182 33
Grand Total	66998	343	324	667	284	222	506	174	20	27	33	31	67	118	34	2	40	6	7	2	15	17	61 1	126	5	13	65	1	3	54		•••	84	7	506

в1




1859.

TABLE NO. 2.

											-		-			-			~	•			_		_										
	1	BI	IRTE	IS.	DI	ATI	IS.	1	AGE	S A	тт	IME	OF	DE	ATH	ι.									CAT	JSE	s.								
DISTRICTS.	Population	м.	F.	Total.	м.	F.	Total.	Under 5.	5 to 10	10 to 20	20 to 30	30 to 40	40 to 60	60 to 80	80 to 90	90 and upwards.	Scarlatina.	Measles.	Hooping Cough.	Small Pox.	Diarrhea & Dysentery.	Fever.	Phthisis.	Breat and Clored Diamores, beside Phithiaia,	Croup.	Affections.	Brain Diseases,	Diphtheria.	Puerperal Fever.	Atrophy & Old Age.	Influenza.	Cholera.	All other Diseases.	Inquests.	Total.
APRIL. Greenwich East Greenwich Hospital Union Workhouse Greenwich West Dreadnought Hospital St. Paul, Deptford St. Nicholas, Deptford		35 68 6	20 67 14	55 135 20	 19 54 11	22 39 4	41 93 15	54 3	 1 4 1	 3 2 1	1 3 1 5 3	1 4 4 7	2 1 8 2	8 13 6 7 11 3	1 3 3 3 1 2		 3 8 2	 6	2		2 	 1 2	22 23 23 45 23 11 22	6 1 17 5	1 1		5 5 2 8 1 24 2	····· ···· ····		1 9 5 6			4		31 19 15 36 5 93 15
Total		131	128	259	126	88	214	91	6	6	14	17	18	48	13	1	19	6	3		3	3	29	41	3	5	47	1	1	27			23	3	214
MAY. Greenwich East Greenwich Hospital Union Workhouse Dreadnought Hospital St. Paul, Deptford St. Nicholas, Deptford		24	31 52	55	25 40	19 	44	229	1 4 3	1 1 2	1 1 4 3 7 	2 2	5 1 6 4 2 15 6	1 19 8 3 3 	2 2 4 2 4 2 2 1		4 6 	 5			····· ···· ····	1 3 1 1 6	3554922	2 . 12 . 5 . 2 . 11 3 .		3		···· ··· 1	1	4			5 4 3 7 1	1 1	23 26 22 34 10 70 15
Total		123	127	250	118	82	200	68	8	4	16	10	39	42	13		14	5			1	12	33	43	1 1	1	33	1	1	20			23	2	200
JUNE. Greenwich East Greenwich Hospital Union Workhouse Greenwich West Dreadnought Hospital St. Paul, Deptford St. Nicholas, Deptford		23	22 47	45 101		 7 	22	6 8 12 3	 1 1 1 2 1	1		1 3 1 2 5 2	$\begin{array}{c}1\\3\\3\\2\\1\\6\\1\end{array}$	3 16 5 2 7	 3 2 1 		 1				2	3 2 2	1 5 4 1 	-			1			5			4 4 7	2	12 22 17 17 5 39 8
Total		110	99	209	71	49	120	30	5	6	8	14	17	33	7		2		3 .		3	7	28	21 .		2 1	18	2		14 .			22	3	120
SECOND QUARTER. Greenwich Haspital. Union Workhouse Greenwich West Dreadnought Hospital St. Paul, Deptford St. Nicholas, Deptford	12628 2600 1000 18607 193 24899 7071	82 185	73	155 351	120 59 .111 25	48		2 6 31 102	1 1 6 9 2	1 1 4 1 8 1	$\begin{smallmatrix}&2\\1\\&3\\&6\\14\\&4\end{smallmatrix}$		7 3	12 48 19 17 3 21 3	3 8 9 6 . 4 3	····· ···· ····	11 9 13 2		3			1 6 4 1 10 	12 10 5 35		1		3 . 17 . 39 .	2		6 .			9 5 2 11 7 27 7	5 1 1 1	66 67 54 87 20 202 38
Grand Total	66998	364	354	718	315	219	534	189	19	16	38	41	74 1	123	33	1	35	11	6.		7	22	85 1)5	4 1	5 5	98	4	2	61 .			68	8	534
в 2	_	-					-		-			-			-			-		-		-	T	-	-		-								-

10.1




1859.


TABLE No. 3.

		BI	RTH	s.	DE	ATE	IS.		AGE	S A'	r TI	ME	OF	DEA	ATH.										C.	LUS	ES.								
DISTRICTS.	Population	м.	F.	Total.	м.	F.	Total.	Under 5.	5 to 10	10 to 20	20 to 30	30 to 40	40 to 60	60 to 80	80 to 90	90 and upwards.	Scarlatina.	Measles.	Hooping Cough.	Small Pox.	Diarrhea & Dysentery.	Fever.	Phthisis.	Heart and Chest Diseases, beside Plathists,	Croup.	Intestinal Affections.	Brain Diseases.	Diphtheria.	Puerperal Fever.	Atrophy & Old Age.	Influenza.	Cholera.	All other Discases.	Inquests.	Total.
JULY. Greenwich East Greenwich Hospital Union Workhouse Greenwich West Dreadnought Hospital St. Paul, Deptford St. Nicholas, Deptford Total	· · · · · · · · · · · · · · · · · · ·	24 63 11	25 60 11	49	18 18 21 8	 7 26 6	25 47	1 8 24 7	 1 2 3		1 2 1 2	3 1 2 5 		8 9 6 4 4 2 33	1 4 2 1 8				····· ····			1	3 3 2 3 1 4 1 17	3	2	2 7 1 13	3 2 1 2 8			3				 1 2 1 1 5	
AUGUST. Greenwich East Greenwich Hospital Union Workhouse Dreadnought Hospital St. Paul, Deptford St, Nicholas, Deptford Total		22 39 55 17	23 32 63 16	45 71	53 32 39 6	64 17 34 9	107 49 73 15	29 1 2 15 50 9	4	1 1 1	2 4 4 3 1	2 1 3 5 2 1	10 3 2 3 2 4 4	7 18 16 9 7 57	1 4 2 1 3 2 13	1	 1 12	 1			28 4	2 1 1 2 2 8	511323	5 3 2 2 5	2	1 6	3 7 6 9 2	 1 2 1		3 6 2 7 1 19		4	7 5 3 10 1 8	····· 3 2 ·····	
SEPTEMBER. Greenwich East Greenwich Hospital Union Workhouse Dreadnought Hospital St. Paul, Deptford St. Nicholas, Deptford Total		34 51 11	32 37 18	 66	 19 27 9	18 33 10	37 60 19	6 12 30 11	1 3 	2	2 1 3 2 1 9	3 3 2 4 1 14	4 2 1 6 1 9 4 27	6 13 19 9 2 6 1 56	1 5 1 4 1 19	···· i ····	 1 6		····· 1 ···· 1	· · · · · · · · · · · · · · · · · · ·	$ \begin{array}{c} 16 \\ 1 \\ 13 \\ 4 \\ 3 \\ 10 \\ 4 \\ 51 \end{array} $	1 1 1 1 1 5	3 5 3 3 3 9 4 27		1	 4 2 7	3 4 3 4 1 12 1 28	3		10 2 7	· · · · · · · · · · · · · · · · · · ·	· · · · · · · · · · · · · · · · · · ·	1.2	 1 1 1 3	42 25 37 30 7 60 19 220
THIRD QUARTER, Greenwich East Greenwich Hospital Union Workhouse Greenwich West Dreadnought Hospital St. Paul, Deptford St. Nicholas, Deptford	12628 2600 1000 18607 193 24899 7071	97	 89 160	120 186 329 84	69 	42	 111 180	1 9 35	5 1 1 9 	6124352	2 2 6 9 6 4	8 5 3 5 6 11 2	6 10 4	$21 \\ 40 \\ 41 \\ 22 \\ 2 \\ 17 \\ 3$	3 15 7 2 9 4	2		····· ···· 1	1 1	1	49 5 23 14 3 8 7	2 3 1	9693	3.7	3 2 1	3 10 4 5 12 1	9 11 3 12 23 3	1 3 3 1		8	····· ····· 1	····· 4	16 9 7 20 6 21 11		125 69 71 87 24 180 48
Grand Total	66998	361	358	719	325	279	604	238	16	23	29	40	70 1	146	40	2	29	2	3	1	139	18	60	65	6	35	63	8		67	1	4	90	13	604

вЗ



1859.										3	Г∠	1]	BJ	L]	E	N	10	١.	4																
		BI	RTH	s.	DE	ATE	IS.		AGE	s A	тт	IME	OF	DE	ATH	.									C.	AUS	ES.								
DISTRICTS.	Population	М,	F.	Total.	м.	F.	Total.	Under 5.	5 to 10	10 to 20	20 to 30	30 to 40	40 to 60	60 to 80	80 to 90	90 and upwards.	Scarlatina.	Measles.	Hooping Cough.	Small Pox.	Diarrhea & Dysentery.	Fever.	Phthisis.	Beart and Chest Diseases, beside Phthisis,	Croup.	Intestinal Affections.	Brain Diseases.	Diphtheria.	Puerperal Fever.	Atrophy & Old Age.	Influenza.	Cholera.	All other Diseases.	Inquests.	Total.
OCTOBER. Greenwich East Union Workhouse Greenwich West Dreadnought Hospital St. Paul, Deptford St. Nicholas, Deptford			21	39 75	 12 16	 8 	20 31	14 1 1 5 8 6	3 1 3	1 2 1	1 3 1 6 1 2	 1 4	3 2 6	6 8 8 3 6 1	1 2 3 1 1	····· ···· ····					3 1 4 1 1 1 1	 1 1 	$\begin{smallmatrix}1&&&\\&2\\&4&&2\\&1&&6\\&2\end{smallmatrix}$	8 3 2 6 2	 1 	2 1 1 1 1 	1 2 1 2 1 5 	1		1 1 6 3 3 3			312	2	29 12 18 14 6 31 12
Total		88	80	168	71	51	122	35	7	4	14	5	16	32	8	1	8	2	1		12	3	18	21	1	6	12	1	1	17			13	6	122
NOVEMBER. Greenwich Hast Greenwich Hospital Union Workhouse Breadnought Hospital St. Paul, Deptford St. Nicholas, Deptford .		25 59 15	29 39 8	54 98 23	11 11 16 9	 14 20 5	25 36 14	 3 	1 3 1	1 1 2 	1 3 4 3	5 1 2 1 1	3276	3 9 4 5 6 1 28	1 9 2 2 5 1 20	·····	9 1 1					3 	23 5 1 2	6 8 7 3 11 4		1 1	1 6 3 1 3 5		1	22222			5 7 2	····· 2	$29 \\ 21 \\ 13 \\ 20 \\ 5 \\ 36 \\ 14$
Total DECEMBER, Greenwich Hospital Union Workhouse Greenwich West Dreadnought Hospital St. Paul, Deptford St. Nicholas, Deptford . Total		33 80 15	23 33 78 14	66 158 29	47 26 40 6	31 22 40 11	48	11 10 40 7	9 1 1 3	4 1 1 1 1 4	12 1 3 5 4 16	10 1 4 1 5 1 12	24 8 2 5 6 2 13 4 40	8 12 10 12 59	1 10 3 2 4 20	••••	2 2 1		····· ···· ···· ···· ···· ····	1	3 1 1 1 5 1 10	6 1 2 2 4 	13 2 1 7 5 7 1 23	39 10 10 16 1 21 4 62	1	4 1 2 3 2 9	22 7 6 2 11 3 29			13 2 10 3 26				2 1 2 6	138 31 24 23 39 9 80 17 223
FOURTH QUARTER. Greenwich East Greenwich Hospital Union Workhouse Dreadnought Hospital St. Paul, Deptford St. Nicholas, Deptford Grand Total	12628 2600 1000 18607 193 24899 7071 66998	76 178 43	83 153 33	159 331 76	 72 22	44 75 21	93	1 2 18 57 20	8 3 7 1 19	3 2 1 5 1 1 12	6 5 14 9 5	2	14 5 15 14 25 5 80	17 29 22 20 24 7	3 21 8 5 9 2 48	 1 2		1 12 	····· 2 2	2	7 2 5 2 6 2 1 25		6 16 7 1 14	25 4 38 10	 1 2 	2 1 2 3 4 5 2 19	9 14 4 7 2 19 8 63	1	2	18 8 19			11 6 5 15 2 15 9 63	3 1 2 6 2 14	89 57 54 73 20 147 43 483
в4																						1												_	_



1859.											T.	A	в	L	E	I	JC).	5																
		BI	RTE	IS.	DI	EATI	IS.	1 :	AGE	S A	тт	IME	OF	DE	ATH										CA	USI	zs.								-
DISTRICTS.	Population	м.	F.	Total.	М.	F.	Total.	Under 5.	5 to 10	10 to 20	20 to 30	30 to 40	40 to 60	60 to 80	80 to 90	90 and upwards.	Scarlatina.	Measles.	Hooping Cough.	Small Pox.	Diarrhœa & Dysentery.	Fever.	Phthisis.	Heart and Chest Diseases, beside Plathisis,	Croup.	Affections.	Brain Diseases.	Diphtheria.	Puerperal Fever.	Atrophy & Old Age.	Influenza.	Cholera.	All other Diseases.	Inquests.	Total.
FIRST QUARTER. Greenwich East Greenwich Hospital Union Workhouse Greenwich West Dreadnought Hospital St. Paul, Deptford St. Nicholas, Deptford		64 173 46	93 147 35	157 320 81	80 83 20	 59 99 13	139 182 33	3 47 91 14	2 13 3	3 8 11 2	6 8 10 4	3256582	11 3 13 17 4 17 2	9 34 23 23 25 4	4 8 7 2	2	1 29 3	1 4 1	1 5 1	 1 1	 6 4 3 2	1 7 2 5 2	$ \begin{array}{r} 3 \\ 7 \\ 12 \\ 11 \\ 4 \\ 21 \\ 3 \end{array} $	18 2 37 8 40 7	 1 	22 24 4 1		···· ···· 1	1	21 10 1 11			19 4	1 3 1 1 1	50 50 52 114 25 182 33
Total SECOND QUARTER. Greenwich Hospital Union Workhouse Greenwich West Dreadnought Hospital St. Paul, Deptford St. Nicholas, Deptford		66 82 	72 73 	138 155 351	284 120 59 111 25	67 48 91	187 107 202	34 2 6 31	20 1 9 2	1	33 2 1 3 8 6 14 4	31 4 2 4 8 7 14 2	67 9 6 11 7 3 29 9	118 12 48 19 17 3 21 3	3	2		6 11		2	2	17 1 6 4 1 10	6 13 12 10 5	9 23 7 19 3 6	1	1 6	10 15 3 17 3 39	1	1	54 10 6 23 9 11 2			27	 1 1 2	66 67 54 87 20 02 38
Total THIRD QUARTER. Greenwich East Union Workhouse Greenwich West Dreadnought Hospital St. Paul, Deptford St. Nicholas, Deptford		56 97	64 89 	120 186	315 146 69 87 23	119 42 93	265 111 180	62 1 9 35	19 5 9	6	38 2 2 6 9 6 4	41 8 5 3 5 6 14 2	$ \begin{array}{r} 74 \\ 18 \\ 7 \\ 6 \\ 10 \\ 4 \\ 19 \\ 6 \end{array} $	123 21 40 41 22 2 17 3	33 3 15 7 2 9 4	1	35 3 2 21 3	11 1 1	6 1 1 		7 40 5 23 14 3 38 7		85 11 9 6 9 3 16 6	16 14 3 7 2 18	3	3 10 4 5	98 9 11 3 12 2 23 3	3	2		1	4	6	1 6 4 2 1	25 69 71 87 24 80 48
Total FOURTH QUARTER, Greenwich East Union Workhouse Greenwich West Dreadnought Hospital St. Paul, Deptford St. Nicholas, Deptford		62 76 	58 83 	120 159	72	74 44 	200 93 147	36 1 2 18		23 3 2 1 5 1		40 5 6 3 10 2	70 14 5 15 14 25 5	146 17 29 22 20 24 7	21	2	29 17 4 3			1	139 7 2 5 2 6 2 1	3 2 3 3 1	5 6 16 7 1 14	21 . 25 4 . 38		2 1 2 3 4	63 9 14 4 7 2 19 8	1	2	18 8 19	1		11 6 5 15 2 15	3 1 2 6 1	89 57 54 73 20 47 43
Total Greenwich East Greenwich Hospital Union Workhouse Greenwich West Dreadnought Hospital St. Paul, Deptford St. Nicholas, Deptford Grand Total	12628 2600 1000 18607 193 24899	244 319 705 159	243 338 626 156	487 657 1331 315	269 493 257 353 90 1193	311 193 358 72	804 	151 4 20 131 354 75	16 2 12 38 6	12 2 3 13 13 29 6	42 8 1 15 25 37 39 17	20 9 13 25 21 43 8	21 45 48 13 90 22	59 151	48 12 54 28 21 29 11 155	2	24 34 15 1 67 11 128	2 2 36 2	5	1	56 8 28 24 13 46 11	6 19 8 4 26	25 35 46 37 13 86 18	63 76 12 88 17 32 30	1 4 9 •···	7 14 8 18 4	37 52 12 52 . 52 . 8 04 24	1 3 1 3 6 1 	1 1 	29 23 81 33 1 60 11	· · · · · · · · · · · · · · · · · · ·	···· ···· ···· ····	65 1 19 1 93 1 37	0 .3223 31507	<u>C2</u>

- в 5

~																		
- Sand																		

-																		
APADORE																		
and the second																		
1. 2.28																		
AN AN AN																		
1.58																		
1																		

TABLE NO. 6.

		BI	RTH	s.	DE	ATE	IS.	1	IGE	S A	г ті	ME	OF	DE	ATH.										C/	USI	ES.								
DISTRICTS.	Population	м.	F.	Total.	м.	F.	Total.	Under 5.	5 to 10	10 to 20	20 to 30	30 to 40	40 to 60	60 to 80	80 to 90	90 and upwards.	Scarlatina.	Measles.	Hooping Cough.	Small Pox,	Diarrhœa & Dysentery.	Fever.	Phthisis.	Heart and Chest Diseases, beside Phthisis,	Croup.	Intestinal Affections.	Brain Diseases.	Diphtheria.	Puerperal Fever.	Atrophy & Old Age.	Influenza.	Cholera.	All other Diseases.	Inquests.	Total.
Greenwich East	12628	244	243	487	493	311	804	151	16	12	8	20	52	59	12		34	2	3	1	56	7	25	63	4	7	37	3	4	29			47	10	330
Greenwich Hospital.	2600																				8									23			25		243
Union Workhouse	1000							20	2	3	15	13	45	105	28						28	19	46	12	1	8	12	3		81			19	3	231
Greenwich West	18607	319	338	657	257	193	450	131	12	13	25	25	48	82	21	4	15	2	5	2	24	8	37	88	4	18	52		1	33			65	11	361
Dreadnought Hospital	193									13	37	21	13	5			1				13	4	13	17		4	8	6		1		4	19	5	89
St. Paul, Deptford	24899	705	626	1331	353	358	711	354	38	29	39	43	90	87	29	2	67	36	8	3	46	26	86	132	9	29	104		1	60			93	10	711
St. Nicholas, Deptford	7071	159	156	315	90	72	162	75	6	6	17	8	22	17	11		11	2	2		11	6	18	30		5	24	1		11	1		37	3	162
		-	-	-	-			-	-		-	-				-			-				-	-			-	-	-	_	-	-	-		-
Total	66998	1427	1363	2790	1193	934	2127	735	74	78	142	139	291	506	155	7	128	42	18	6	186	76	260	418	18	85	289	14	7	238	1	4	305	42	2127

TABLE NO. 7.

IN THE YEARS							1									80													
1857	1461 1396 2857	1083 818 19	01 654	38	76	140	116	256	478	129	14	22	12	29	11	116	.98	240	411	12	109	287		3	209	4	2	252	83 1901
1858	1251 1194 2445	1161 885 20	46 728	84	95	152	144	251	448	139	7	92	66	50	4	95	90	261	493	21	65	227	4	12	227			307	32 2046
1859	1427 1363 2790	1193 934 21	27 735	74	78	142	139	291	506	155	6	128	42	18	6	186	76	260	418	18	85	289	14	7	238	1	4	305	42 2127

в 6

1859.

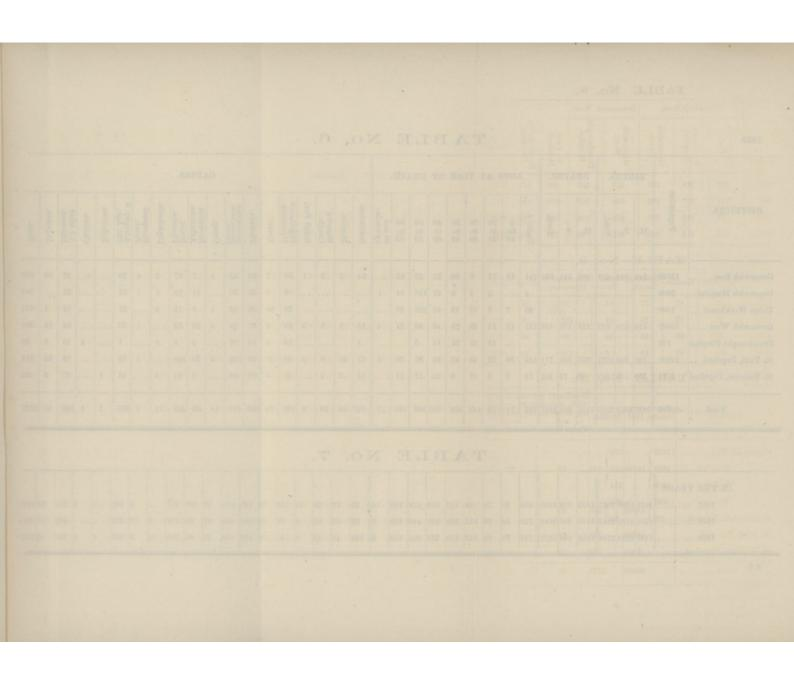


TABLE No. 8.

	Gre	enwich E	ast.	Greenwi	ich West.			
	Greenwich East.	Greenwich Hospital.	Greenwich Union.	Greenwich West.	Dreadnought Hospital.	St. Paul, Deptford.	St. Nicholas, Deptford.	Total.
1856	240	239 -	187	330	100	608	143	1897
1857	234	217	188	326	100	670	166	1901
1858	248	236	202	462	105	658	135	2046
1859	330	243	231	361	89	711	162	2127

TABLE No. 9.

	Scarlatina.	Measles.	Hooping Cough.	Small Pox.	Diarrhœa & Dysentery.	Fever.	Total.
1856	24	47	77	14	90	79	331
1857.	22	12	29	11	116	98	288
1858	92	66	50	14	95	90	407
1859	128	42	18	6	186	76	456

TABLE No. 10.

Districts.	Population, Census, 1851.				1000, includ- ing Hospitals and	Death-rate P 1000, exclud- ing Hospitals and Union House.	
Greenwich East	12628		330				
", Hospital	2600	16228	243	804	49	26	
,, Union	1000		231)			
", West Dreadnought Hospital	18607 193	18800	361 89	450	23	19	
St. Paul, Deptford		24899		711	28	28	
St. Nicholas, Deptford		7071		162	22	22	
Total		66998	~	2127	31	23	

в7

TABLE No. 11.

	Greenwich East.		Greenwi	ich West.		
	Including Hospital and Union House.	Excluding Hospital and Union House.	Including Hospital.	Excluding Hospital.	St. Paul, Deptford.	St. Nicholas, Deptford.
1856	41	19	25	21	24	22
1857	39	18	22	17	26	23
1858	42	19	30	24	26	19
1859	49	26	23	19	28	22

TABLE No. 12.

	Greenwich.	St. Paul, Deptford.	St. Nicholas, Deptford.	Total.	
1856	1194	1232	300	2726	
1857	1250	1266	341	2857	
1858	1090	1105	250	2455	
1859	1144	1331	315	2790	