Discover the mysteries under your skin: Gunther von Hagens' Body Worlds: the anatomical exhibtion of real human bodies: California Science Center, July 2, 2004 to January 23, 2005 / California Science Center.

Contributors

California Science Center.

Publication/Creation

Los Angeles: California Science Center, 2004.

Persistent URL

https://wellcomecollection.org/works/f7y4hsz8

License and attribution


Conditions of use: it is possible this item is protected by copyright and/or related rights. You are free to use this item in any way that is permitted by the copyright and related rights legislation that applies to your use. For other uses you need to obtain permission from the rights-holder(s).



Wellcome Collection 183 Euston Road London NW1 2BE UK T +44 (0)20 7611 8722 E library@wellcomecollection.org https://wellcomecollection.org



A Body of Knowledge, **Exploration**, and Fun!







The BODY WORLDS exhibit fills 20,000 square feet of the California Science Center. But if that seems larger than life, check out Tess, the 50-foot body simulator in our BodyWorks Theater. She's just one of the many ongoing adventures that take you to worlds as small as the atom, as vast as the universe. Here you learn by doing. The California Science Center promises a day of fun and learning for the whole family. Enjoy the journey.

The California Science Center's exhibit galleries are open daily 10 a.m. to 5 p.m. Admission to the Science Center is free (except BODY WORLDS and IMAX Theater). Special extended hours for BODY WORLDS are listed to the right.

The Science Center is closed on Thanksgiving, Christmas and New

The taking of photographs or video in the exhibition is prohibited. Adult

The Human Body An IMAX Film Experience

This is the perfect companion experience to BODY WORLDS. Watch things as tiny as a red blood cell magnified onto the seven-story-high IMAX screen!

Combination ticket prices for BODY WORLDS exhibit and IMAX film The Human Body*

Adults (Reg. \$19.50)	\$17.50
Seniors/Students (Reg. \$15.00)	\$13.00
Child (Reg. \$10.25)	\$8.25
Control of the Contro	

Groups (minimum 15)

Schools		\$7.75
Youth	(adult chaperones in groups age 18 and older pay \$14.25)	\$7.75
Adult		\$14.25

California Science Center Exposition Park 700 State Drive Los Angeles, CA 90037

Special Extended Hours for BODY WORLDS

BODY WORLDS Tickets

Adults	\$12.00
Seniors (60+) and Students (13+ with LD.)	\$9.50
Child (age 4-12) (children under 4 free)	\$5.75
Adult guidance is required for children under the age	of 13.

Group	s (minimum 13)	
School	ls	\$5.50
Youth	(adult chaperones in groups age 18 and older pay \$10.00)	\$5.50

We recommend that group reservations be made in advance by calling (213) 744-7540.

Members
For big savings and free BODY WORLDS tickets, call (213) 7447504 to become a Science Center Member today!

We recommend purchasing individual tickets (less than 15) in advance at www.californiasciencecenter.org. Tickets for individuals and groups may be purchased by calling (213) 744-7540. Tickets are also available at the box office subject to available; Tickets purchased via our website can be conveniently printed at the convenient printed at the conve home. Evening hours recommended.

Audio Tour

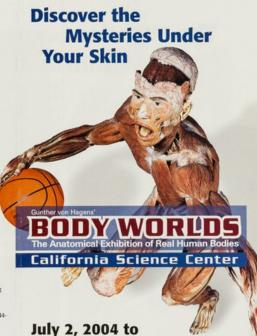
Acoustical tour guides for adults and children are available in English and Spanish. Cost is \$4.00 for adults, \$2.00 for seniors, students, children and groups.


For information on hosting a private event, including exhibition viewing, please call (213) 744-7523.

Additional Information

For further information on BODY WORLDS please visit our web-site at www.californiasciencecenter.org or the BODY WORLDS website at www.bodyworlds.com.

BODY WORLDS Rathausstrasse 11 69126 Heidelberg, Germany www.bodyworlds.com





January 23, 2005

Within human body.

The Wonders At BODY WORLDS, you experience the power and vulnerability of the wondrous

> Authentic specimens convey the intricacies and individuality of the body that simply don't translate with constructed models. Perhaps most striking are the exhibit's whole-body plastinates-many displayed in dynamic poses. The Runner strides purposefully toward you, with muscles splayed to show their sinewy strength. The Muscleman's skeleton stands next to its own impressive musculature. The bone structure of the Expanded Body is pulled apart to display internal organs. The wide range of specimens shows how the body works when it's healthy and how it breaks down when it's not. Compare healthy lungs with those of a smoker, a disease-free liver with one showing hepatocirrhosis. Guests often leave with a new respect for their bodies and a new commitment to adopt healthy habits.





"This exhibit gives the public an opportunity usually reserved for medical professionals. Viewers get a chance to look inside their own bodies and experience the wonder and respect for what it means to be human."

Prof. Dr. Hans-Martin Sass Kennedy Institute of Ethics Georgetown University



From **Plastination** to Fascination

It takes an average of 1,500 hours to transform a cadaver into a full-body plastinate.

But the resulting specimen is everything that a man-made model is not-an intricate and authentic representation of the once living human body. Plastination is a vacuum process in which a body's water and fat content are replaced by fluid plastic, which later hardens to retain all tissue structures. The German anatomist Dr. Gunther von Hagens invented plastination in 1977. The technique allows the general public to enjoy fascinating insights previously available only to medical students in dissection rooms.



Spirit of the Renaissance



The development of plastination marks the beginning of a new era in anatomy, a field of study that can be traced to the times of the pharaohs.

In the 15th century, Leonardo da Vinci produced realistic sketches of the dissected human body, and in 1543 Andreas Vesalius pioneered modern anatomy with his precise drawings. These masters plumbed the mysteries of bodily interiors when external beauty was most revered. BODY WORLDS connects with this spirit of enlightenment by presenting a new look at the human body that is both tangible and accessible.

THANK YOU

ical, religious and ethics professionals who reviewed the BODY WORLDS exhibit and offered recommendations that aided in its presentation.

We would like to the commendations that aided in its presentation.

We would like to thank the body donor volunteers, individuals who be-questived during their lifetime that upon their death, their bodies would be used in an exhibition for public education.

